The Galois/Counter Mode of Operation (GCM)

David A. McGrew Cisco Systems, Inc. 170 West Tasman Drive San Jose, CA 95032 mcgrew@cisco.com John Viega Secure Software 4100 Lafayette Center Drive, Suite 100 Chantilly, VA 20151 viega@securesoftware.com

Contents

1	Introduction	1	
2	Definition	2	
	2.1 Inputs and Outputs	. 2	
	2.2 Notation	. 3	
	2.3 Encryption	. 4	
	2.4 Decryption	. 7	
	2.5 Multiplication in $GF(2^{128})$. 7	
3	The Field $GF(2^{128})$	8	
4	Implementation	10	
	4.1 Software	. 10	
	4.2 Hardware	. 13	
5	Using GCM	15	
6	Properties and Rationale	16	
7	Security	22	
A	A GCM for 64-bit block ciphers 2		
B	AES Test Vectors	27	

1 Introduction

Galois/Counter Mode (GCM) is a block cipher mode of operation that uses universal hashing over a binary Galois field to provide authenticated encryption. It can be implemented in hardware to achieve high speeds with low cost and low latency. Software implementations can achieve excellent performance by using table-driven field operations. It uses mechanisms that are supported by a well-understood theoretical foundation, and its security follows from a single reasonable assumption about the security of the block cipher.

There is a compelling need for a mode of operation that can efficiently provide authenticated encryption at speeds of 10 gigabits per second and above in hardware, perform well in software, and is free of intellectual property restrictions. The mode must admit pipelined and paralellized implementations and have minimal computational latency in order to be useful at high data rates. Counter mode has emerged as the best method for high-speed encryption, because it meets those requirements. However, there is no suitable standard message authentication algorithm. This fact leaves us in the situation in which we can encrypt at high speed, but we cannot provide message authentication that can keep up with our cipher. This lack is especially conspicuous since counter mode provides no protection against bit-flipping attacks.

GCM fills this need, while no other proposed mode meets the same criteria. CBC-MAC [1, Appendix F] and the modes that use it to provide authentication, such as CCM [2], EAX [3], and OMAC [4], cannot be pipelined or parallelized, and thus are unsuitable for high data rates. OCB [5] is covered by multiple intellectual property claims. CWC [6] does not share those problems, but is less appropriate for high speed implementations. In particular, CWC's message authentication component uses 127-bit integer multiplication operations whose implementation costs exceed those of even AES counter mode at high speeds, and it has a circuit depth that is twice that of GCM. In contrast, the binary field multiplication used to provide authentication in GCM is easily implemented at a fraction of the cost of counter mode at high speeds.

GCM also has additional useful properties. It is capable of acting as a stand-alone MAC, authenticating messages when there is no data to encrypt, with no modifications. Importantly, it can be used as an incremental MAC [7]: if an authentication tag is computed for a message, then part of the message is changed, an authentication tag can be computed for the new message with computational cost proportional to the number of bits that were changed. This feature is unique among all of the proposed modes.

Another useful property is that it accepts initialization vectors of arbitrary length, which makes it easier for applications to meet the requirement that all IVs be distinct. In many situations in which authenticated encryption is needed, there is a data element that could be used as a nonce, or as a part of a nonce, except that the length of the element(s) may exceed the block size of the cipher. In GCM, a nonce of any size can be used as the IV. This property is shared with EAX, but no other proposed mode.

This document is organized as follows. Section 2 contains a complete specification of GCM, and is the only normative part of this document. Section 3 contains an overview of finite fields and a detailed description of the field representation used in GCM. Implementation strategies are described in Section 4, along with a discussion of their performance. A summary of the mode's properties and a rationale for its design is offered in Section 6, along with a detailed performance comparison with other modes. The security analysis is summarized in Section 7. Appendix A describes the use of GCM for 64-bit block ciphers. Test data that can be used for validating AES GCM implementations is contained in Appendix B.

2 Definition

This section contains the complete definition of GCM for 128-bit block ciphers. The mode is slightly different when applied to 64-bit block ciphers; those differences are outlined in Appendix A.

2.1 Inputs and Outputs

GCM has two operations, authenticated encryption and authenticated decryption. The authenticated encryption operation has four inputs, each of which is a bit string:

- A secret key *K*, whose length is appropriate for the underlying block cipher.
- An initialization vector *IV*, that can have any number of bits between 1 and 2⁶⁴. For a fixed value of the key, each IV value must be distinct, but need not have equal lengths. 96-bit IV values can be processed more efficiently, so that length is recommended for situations in which efficiency is critical.
- A plaintext *P*, which can have any number of bits between 0 and $2^{39} 256$.
- Additional authenticated data (AAD), which is denoted as *A*. This data is authenticated, but not encrypted, and can have any number of bits between 0 and 2⁶⁴.

There are two outputs:

• A ciphertext *C* whose length is exactly that of the plaintext *P*.

• An authentication tag *T*, whose length can be any value between 0 and 128. The length of the tag is denoted as *t*.

The authenticated decryption operation has five inputs: K, IV, C, A, and T. It has only a single output, either the plaintext value P or a special symbol **FAIL** that indicates that the inputs are not authentic. A ciphertext C, initialization vector IV, additional authenticated data A and tag T are authentic for key K when they are generated by the encrypt operation with inputs K, IV, A and P, for some plaintext P. The authenticated decrypt operation will, with high probability, return **FAIL** whenever its inputs were not created by the encrypt operation with the identical key.

The additional authenticated data *A* is used to protect information that needs to be authenticated, but which must be left unencrypted. When using GCM to secure a network protocol, this input could include addresses, ports, sequence numbers, protocol version numbers, and other fields that indicate how the plaintext should be handled, forwarded, or processed. In many situations, it is desirable to authenticate these fields, though they must be left in the clear to allow the network or system to function properly. When this data is included in the AAD, authentication is provided without copying the data into the ciphertext.

The primary purpose of the IV is to be a nonce, that is, to be distinct for each invocation of the encryption operation for a fixed key. It is acceptable for the IV to be generated randomly, as long as the distinctness of the IV values is highly likely. The IV is authenticated, and it is not necessary to include it in the AAD field.

Both confidentiality and message authentication is provided on the plaintext. The strength of the authentication of P, IV and A is determined by the length t of the authentication tag. When the length of P is zero, GCM acts as a MAC on the input A. The mode of operation that uses GCM as a stand-alone message authentication code is denoted as GMAC.

An example use of GCM for network security is provided in Section 5, which shows how the inputs and outputs can be used in a typical cryptographic application.

2.2 Notation

Our notation follows that of the *Recommendation for Block Cipher Modes of Operation* [8]. The two main functions used in GCM are block cipher encryption and multiplication over the field $GF(2^{128})$. The block cipher encryption of the value X with the key K is denoted as E(K, X). The multiplication of two elements $X, Y \in GF(2^{128})$ is denoted as $X \cdot Y$, and the addition of X and Y is denoted as $X \oplus Y$. Addition in this field is equivalent to the bitwise exclusive-or operation, and the multiplication operation is defined in Section 2.5.

The function len() returns a 64-bit string containing the nonnegative integer describing the number of bits in its argument, with the least significant bit on the right. The expression 0^l denotes a string of *l* zero bits, and $A \parallel B$ denotes the concatenation of two bit strings *A* and *B*. The function $MSB_t(S)$ returns the bit string containing only the most significant (leftmost) *t* bits of *S*, and the symbol {} denotes the bit string with zero length.

2.3 Encryption

Let *n* and *u* denote the unique pair of positive integers such that the total number of bits in the plaintext is (n - 1)128 + u, where $1 \le u \le 128$. The plaintext consists of a sequence of *n* bit strings, in which the bit length of the last bit string is *u*, and the bit length of the other bit strings is 128. The sequence is denoted $P_1, P_2, \ldots, P_{n-1}, P_n^*$, and the bit strings are called data blocks, although the last bit string, P_n^* , may not be a complete block. Similarly, the ciphertext is denoted as $C_1, C_2, \ldots, C_{n-1}, C_n^*$, where the number of bits in the final block C_n^* is *u*. The additional authenticated data *A* is denoted as $A_1, A_2, \ldots, A_{m-1}, A_m^*$, where the last bit string A_m^* may be a partial block of length *v*, and *m* and *v* denote the unique pair of positive integers such that the total number of bits in *A* is (m - 1)128 + v and $1 \le v \le 128$.

The authenticated encryption operation is defined by the following equations:

$$H = E(K, 0^{128})$$

$$Y_0 = \begin{cases} IV || 0^{31}1 & \text{if } \text{len}(IV) = 96 \\ \text{GHASH}(H, \{\}, IV) & \text{otherwise.} \end{cases}$$

$$Y_i = \text{incr}(Y_{i-1}) \text{ for } i = 1, \dots, n$$

$$C_i = P_i \oplus E(K, Y_i) \text{ for } i = 1, \dots, n-1$$

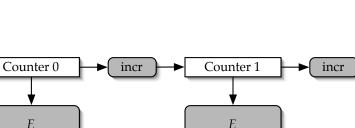
$$C_n^* = P_n^* \oplus \text{MSB}_u(E(K, Y_n))$$

$$T = \text{MSB}_t(\text{GHASH}(H, A, C) \oplus E(K, Y_0))$$
(1)

Successive counter values are generated using the function incr(), which treats the rightmost 32 bits of its argument as a nonnegative integer with the least significant bit on the right, and increments this value modulo 2^{32} . More formally, the value of $\operatorname{incr}(F||I)$ is $F||(I + 1 \mod 2^{32})$. The encryption process is illustrated in Figure 1.

The function GHASH is defined by $GHASH(H, A, C) = X_{m+n+1}$, where the inputs A and C are

Counter 2



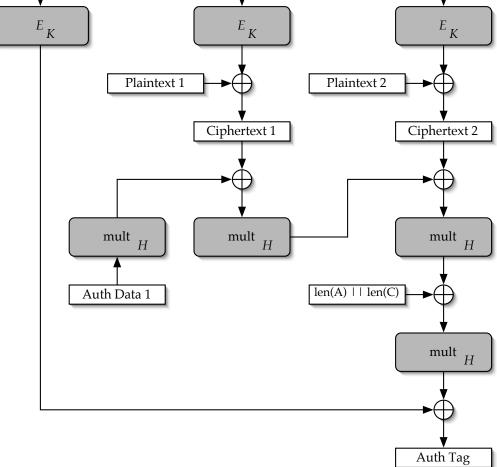


Figure 1: The authenticated encryption operation. For simplicity, a case with only a single block of additional authenticated data (labeled Auth Data 1) and two blocks of plaintext is shown. Here E_K denotes the block cipher encryption using the key K, mult_H denotes multiplication in $GF(2^{128})$ by the hash key H, and incr denotes the counter increment function.

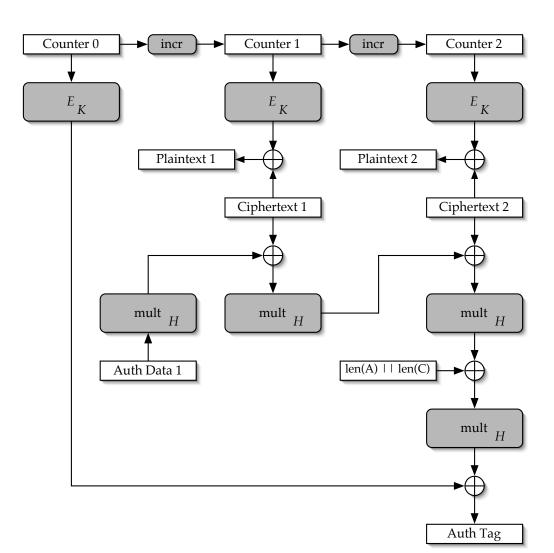


Figure 2: The authenticated decryption operation, showing the same case as in Figure 1.

formatted as described above, and the variables X_i for $i = 0, \ldots, m + n + 1$ are defined as

$$X_{i} = \begin{cases} 0 & \text{for } i = 0\\ (X_{i-1} \oplus A_{i}) \cdot H & \text{for } i = 1, \dots, m-1\\ (X_{m-1} \oplus (A_{m}^{*} \| 0^{128-v})) \cdot H & \text{for } i = m\\ (X_{i-1} \oplus C_{i}) \cdot H & \text{for } i = m+1, \dots, m+n-1\\ (X_{m+n-1} \oplus (C_{m}^{*} \| 0^{128-u})) \cdot H & \text{for } i = m+n\\ (X_{m+n} \oplus (\text{len}(A) \| \text{len}(C))) \cdot H & \text{for } i = m+n+1. \end{cases}$$
(2)

2.4 Decryption

The authenticated decryption operation is similar to the encrypt operation, but with the order of the hash step and encrypt step reversed. More formally, it is defined by the following equations:

$$H = E(K, 0^{128})$$

$$Y_0 = \begin{cases} IV || 0^{31}1 & \text{if } \text{len}(IV) = 96 \\ \text{GHASH}(H, \{\}, IV) & \text{otherwise.} \end{cases}$$

$$T' = \text{MSB}_t(\text{GHASH}(H, A, C) \oplus E(K, Y_0))$$

$$Y_i = \text{incr}(Y_{i-1}) \text{ for } i = 1, \dots, n$$

$$P_i = C_i \oplus E(K, Y_i) \text{ for } i = 1, \dots, n$$

$$P_n^* = C_n^* \oplus \text{MSB}_u(E(K, Y_n))$$

The tag T' that is computed by the decryption operation is compared to the tag T associated with the ciphertext C. If the two tags match (in both length and value), then the ciphertext is returned. Otherwise, the special symbol **FAIL** is returned. The decryption process is illustrated in Figure 2.

2.5 Multiplication in $GF(2^{128})$

The multiplication operation is defined as an operation on bit vectors in order to simplify the specification. This definition corresponds to the particular choice of the field representation used in GCM. Section 3 provides background information on this field and its representation, and Section 4 describes some strategies for efficient implementation.

Each element is a vector of 128 bits. The *i*th bit of an element *X* is denoted as X_i . The leftmost bit is X_{0} , and the rightmost bit is X_{127} . The multiplication operation uses the special element $R = 11100001 \| 0^{120}$, and is defined in Algorithm 1. The function rightshift() moves the bits of its

Algorithm 1 Multiplication in $GF(2^{128})$. Computes the value of $Z = X \cdot Y$, where X, Y and $Z \in GF(2^{128})$.

```
Z \leftarrow 0, V \leftarrow X

for i = 0 to 127 do

if Y_i = 1 then

Z \leftarrow Z \oplus V

end if

if V_{127} = 0 then

V \leftarrow \text{rightshift}(V)

else

V \leftarrow \text{rightshift}(V) \oplus R

end if

end if

return Z
```

argument one bit to the right. More formally, whenever W = rightshift(V), then $W_i = V_{i-1}$ for $1 \le i \le 127$ and $W_0 = 0$.

3 The Field $GF(2^{128})$

A finite field is defined by its multiplication and addition operations. These operations obey the basic algebraic properties that one expects from multiplication and addition (commutativity, associativity, and distributivity). Both operations map a pair of field elements onto another field element. In a polynomial basis, the multiplication of two elements *X* and *Y* consists of multiplying the polynomial representing *X* with the polynomial representing *Y*, then dividing the resulting 256-bit polynomial by the field polynomial; the 128-bit remainder is the result. We describe this operation in more detail below. The field polynomial is fixed and determines the representation of the field. GCM uses the polynomial $f = 1 + \alpha + \alpha^2 + \alpha^7 + \alpha^{128}$.

The addition of two elements X and Y consists of adding the polynomials together. Because each coefficient is added independently, and the coefficients are in GF(2), this operation is identical to the bitwise exclusive-or of X and Y. No reduction operation is needed. Subtraction over $GF(2^{128})$ is identical to addition, because the field GF(2) has that property.

To describe multiplication, we take the small first step of showing how to multiply a field element X by the field element P defined by

$$P_i = \begin{cases} 1 & \text{for } i = 1\\ 0 & \text{otherwise,} \end{cases}$$
(3)

then we show how to use this method to multiply any two field elements. The element *P* corresponds to the polynomial α . The multiplication of a polynomial by α is simple; it corresponds to a shift of indices:

$$\alpha \cdot (x_0 + x_1 \alpha^1 + x_2 \alpha^2 + \ldots + x_{127} \alpha^{127}) = x_0 \alpha + x_1 \alpha^2 + x_2 \alpha^3 + \ldots + x_{127} \alpha^{128}.$$
 (4)

If $x_{127} = 0$, then the product is a polynomial of degree 127. Otherwise, we must divide the result by the field polynomial f to find the remainder. To find the remainder of a polynomial $\alpha^{128} + a$, where $a = a_0 + a_1\alpha + a_2\alpha^2 + \ldots + a_{127}\alpha^{127}$ is a polynomial of degree 127, we need to find polynomials q and r such that $\alpha^{128} + a = q \cdot f + r$, where the remainder r has degree 127. We can solve this equation for r when q = 1:

$$r = \alpha^{128} + a - f = a + 1 + \alpha + \alpha^2 + \alpha^7.$$
 (5)

The highest term of f is canceled away (since addition is over GF(2)), and the net effect is just to add the lowest terms of f to a. To compute $Y = X \cdot P$, we combine the two steps of shifting coefficients and adding in the lowest terms of f if the highest term of X is equal to one. In bit operations, this can be expressed as

if
$$X_{127} = 0$$
 then
 $Y \leftarrow \text{rightshift}(X)$
else
 $Y \leftarrow \text{rightshift}(X) \oplus R$
end if

where R is the element whose leftmost eight bits are 11100001, and whose rightmost 120 bits are all zeros.

In order to multiply two arbitrary field elements X and Y, we can express Y in terms of P, then use the method described above. This method is used in the following algorithm, which takes X and Y as inputs and returns their product.

```
Z \leftarrow 0, V \leftarrow X
for i = 0 to 127 do
if Y_i = 1 then
Z \leftarrow Z \oplus V
end if
V \leftarrow V \cdot P
end for
return Z
```

In this algorithm, *V* runs through the values of $X, X \cdot P, X \cdot P^2, \ldots$, and the powers of *P* correspond to the powers of α , modulo the field polynomial *f*. This method is identical to Algorithm 1, but is defined in terms of field elements instead of bit operations.

4 Implementation

Implementing GCM is straightforward in both hardware and software given an implementation of the underlying block cipher and the multiplication operation over $GF(2^{128})$. In this section, we provide an overview of efficient hardware and software implementations, and a detailed description of the multiplication operation in software.

The number of block cipher invocations needed to encrypt an *p*-bit plaintext with AES GCM is equal to $\lceil p/128 \rceil + 1$. The same number of multiplications over $GF(2^{128})$ are needed. An additional block cipher invocation is needed to compute the hash key *H* if it is not stored. If there are an additional *q* bits of data to be authenticated, then an additional $\lceil q/128 \rceil$ multiplications are needed. The decrypt operation is similar to the encrypt operation and shares its performance characteristics. We provide more detailed performance data for the implementation methods discussed below.

4.1 Software

Multiplication in a binary fiend can use a variety of time-memory tradeoffs. It can be implemented with no key-dependent memory, in which case it will generally run several times slower than AES. Implementations that are willing to sacrifice modest amounts of memory can easily realize speeds greater than that of AES.

The operation $H \cdot X$ is linear in the bits of X, over the field GF(2). This property can be exploited to make efficient table-driven implementations, in which tables computed for a particular value of H can be used to multiply H by an arbitrary element X. The simplest method computes $Z = X \cdot H$ as

$$Z = M_0[byte(X,0)] \oplus M_1[byte(X,1)] \oplus \ldots \oplus M_{15}[byte(X,15)],$$
(6)

where byte(X, i) denotes the i^{th} byte of the element X.

To show how this method works, we introduce a decomposition of a field element into a sum of field elements which have only eight nonzero bits. We denote as S the set of elements in $GF(2^{128})$ that have the rightmost 120 bits equal to zero. For any element $A \in S$, multiplying A with any other element $H \in GF(2^{128})$ is relatively simple. For a fixed element H we can construct a table M such that the product $A \cdot H$ can be computed easily. Because there are only $2^8 = 256$ elements in S, the table can be constructed by looping over all 256 cases and computing each result.

Our decomposition of *X* is described by the equation

$$X = \bigoplus_{i=0}^{15} x_i \cdot P^{8i}, \text{ where } x_i \in \mathcal{S} \text{ for all } i,$$
(7)

where *P* is the element associated with α and defined in Equation 3. In this decomposition, the element x_i has the i^{th} byte of *X* as its nonzero part. The product $H \cdot X$ can be expressed as

$$H \cdot X = \bigoplus_{i=0}^{15} x_i \cdot H \cdot P^{8i} = \bigoplus_{i=0}^{15} M_i[byte(X,i)].$$
(8)

Each table M_0, M_1, \ldots, M_{15} is initialized before the multiplication algorithm is run so that its entries satisfy the equation $M_i[byte(X,i)] = x_i \cdot H \cdot P^{8i}$. Each of the 16 tables holds 256 values, each of which is 16 bytes long, for a total of 65,536 bytes. When this table is used in GGM, it is keydependent and must be computed at key initialization time and stored along with the key. To conserve memory, we could instead decompose X into 32 components with four bits each, for a total of 8,192 bytes.

With a small increase in the amount of computation, we can reduce the storage requirements considerably, as described by Shoup [9]. We can use only the table M_0 defined above to multiply an arbitrary element $X \in GF(2^{128})$ by H as follows. We first express the product as

$$H \cdot X = H \cdot \bigoplus_{i=0}^{15} x_i \cdot P^{8i} = \bigoplus_{i=0}^{15} (x_i \cdot H) \cdot P^{8i},$$

This equation leads to the following simple algorithm:

$$Z \leftarrow 0$$

for $i = 15$ to 0 do
 $Z \leftarrow (Z \oplus (x_i \cdot H)) \cdot P^8$
end for
return Z

Note that *i* loops from 15 down to zero so that the rightmost byte is associated with the lowest power of P^8 . In order to use this method, we need an efficient way to compute $X \cdot P^8$ for an arbitrary element *X*. We make use of the decomposition in Equation 7 again, and express the product as

$$X \cdot P^8 = \bigoplus_{i=0}^{15} x_i \cdot P^{8(i+1)}.$$
(9)

The expression $x \cdot P^{8(i+1)}$, for $x \in S$ and $0 \le i < 15$, corresponds to a simple bit-rotation of the element x to the right by eight bits. The expression $x \cdot P^{128}$ is not so simple, but can be computed

Algorithm 2 Computes $Z = X \cdot H$ using the tables M_0 and R.

```
Z \leftarrow 0
for i = 15 to 0 do
Z \leftarrow Z \oplus M_0[byte(X, i)]
A \leftarrow byte(X, 15)
for j = 15 to 1 do
byte(X, j) \leftarrow byte(X, j - 1)
end for
Z \leftarrow Z \oplus R[A]
end for
return Z
```

Method	Storage requirement	Throughput (cycles per byte)
Simple, 8-bit tables	65,535 bytes/key	13.1
Simple, 4-bit tables	8,192 bytes/key	17.3
Shoup's, 8-bit tables	1024 bytes + 4096 bytes/key	32.1
Shoup's, 4-bit tables	64 bytes + 256 bytes/key	69.3
No tables	16 bytes/key	119

Table 1: The throughput of GHASH using various different methods for the Galois field multiplication on a Motorola G4 processor.

using a table, as we did above. In the following, we assume that there is a table *R* containing these products. Algorithm 2 details how these methods can be combined.

The table M_0 requires only 4096 bytes of storage. Each elements of the table R has its rightmost 112 bits equal to zero. In practice, those bits need not be stored, so that table contains 1024 bytes. It is not key-dependent. Storage requirements can be reduced further by using a decomposition into four-bit elements, so that M_0 and R consume 256 bytes and 64 bytes, respectively.

The performance of these methods is outlined in Table 1, which gives the throughput for a C implementation of GHASH using the strategies discussed above on a Motorola G4 processor (a 32-bit RISC CPU). These times should be compared to that of the OpenSSL [10] optimized C version of AES, which ran at 33.0 cycles per byte on the same platform, and requires 4096 bytes + 160 bytes/key of storage. The GNU C compiler (gcc version 3.3) was used in all cases.

Because the computation of the tables used in multiplication introduces a delay between the time that a key is provided and the time that the key can be used, it is desirable to minimize amount of time required for that computation. Below we outline a novel method for computing table M_0 quickly. The efficiency in this method comes from the use of the information contained in the parts of the table that have already been computed to find the remaining entries. Each table

entry that has an index that is a power of two contains a product of H times a power of P. The other elements of the table can computed by summing together these elements. For example, M[128] = H and $M[64] = H \cdot P$. The index 192 (decimal) has a binary decomposition of 11000000, so $M[192] = H \oplus H \cdot P = M[64] \oplus M[128]$. The table can be computed using Algorithm 3, which makes a single pass over the data, using only 247 field additions and eight 'multiply by P' operations. The other tables M_1, M_2, \ldots, M_{15} can be computed using similar algorithms.

Algorithm 3 Computes the table *M* given an element $H \in GF(2^{128})$.

```
M[128] \leftarrow H, i \leftarrow 64
while i > 0 do

M[i] \leftarrow M[2i] \cdot P
i \leftarrow \lfloor i/2 \rfloor
end while

i \leftarrow 2
while i < 128 do

for j = 1 to i - 1 do

M[i + j] = M[i] \oplus M[j]
end for

i \leftarrow 2i

end while

M[0] \leftarrow 0^{128}
```

4.2 Hardware

In this section, we outline a pipelined hardware design, which is illustrated in Figure 3. The trapezoids at the top and bottom denote inputs and outputs, respectively. The rhomboids denote the points at which data paths are switched. There are three inputs: data that is authenticated-only (AAD), the IV, and the plaintext. The IV is fed into the increment function, which then outputs successive counter values that are fed into the block cipher pipeline, shown as E_K in the figure. The first encrypted counter is sent to encrypt the GHASH output (path 3), then the output of that function is switched so that the other encrypted counters are exored with the plaintext to form the ciphertext (path 2). The authenticated-only data is fed into the GHASH function (path 1), then the input of that function is switched to the ciphertext (path 2). After all of the data input to GHASH has been processed, the output of that function is exored with the fist encrypted counter, producing the authentication tag. In this design, the tag-generating pipeline and ciphertext-generating pipelines are independent, except for the tag-encryption step. These two pipelines can be made completely independent by adding another AES engine dedicated to the encryption of the GHASH output.

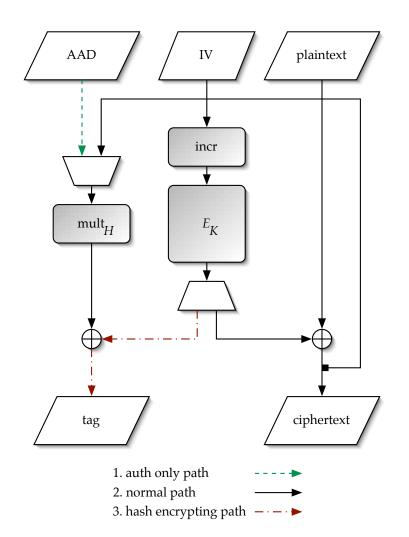


Figure 3: A hardware implementation of GCM, showing the different data paths through the circuit.

Binary Galois field multiplication is especially suitable for hardware implementations. Many implementation strategies are discussed in the literature. Parr [11] summarizes the efficiency of various finite field multiplication methods for $GF(2^q)$ as follows:

Method	Time	Area
Parallel	1	$\mathcal{O}(q^2)$
Digit Serial [12]	q/D	$\mathcal{O}(qD)$
Bit Serial	q	$\mathcal{O}(q)$
Super Serial [13]	qE	$\mathcal{O}(q/E)$

The bit serial method is a direct implementation of Algorithm 1. The parallel method computes the product in a single clock; it essentially unwinds the q loops of the bit serial method. The other methods trade off circuit area against computation time. With q = 128, the parallel method is practical, and it can keep up with any pipelined implementation of AES. In many cases, the digit serial method may provide a worthwhile tradeoff; it has performance parameters between the serial and parallel methods. Algorithm 2 is structurally similar to a digit serial circuit, though a hardware design would use a dedicated circuit rather than a table.

The multiply operation can be performed in a single clock, or a small number of clocks, without its area cost dominating the total cost of the GCM circuit. Thus a straightforward implementation using a single digit serial or parallel multiplier appears to be useful. Alternately, it is possible to parallelize the multiplication step, as observed in [6]. For example, there can be two multipliers, one of which works on the even blocks X_0, X_2, X_4, \ldots , and one of which works on the odd blocks X_1, X_3, X_5, \ldots in Equation 2. This method follows from the fact that

$$\left(\left(\left(\left(\left(X_5 \cdot K \oplus X_4 \right) \cdot K \oplus X_3 \right) \cdot K \oplus X_2 \right) \cdot K \oplus X_1 \right) \cdot K \oplus X_0 \right) \cdot K = \\ \left[\left(\left(X_5 \cdot K^2 \oplus X_3 \right) \cdot K^2 \oplus X_1 \right) \cdot K^2 \right] \oplus \left[\left(\left(X_4 \cdot K^2 \oplus X_2 \right) \cdot K^2 \oplus X_0 \right) \cdot K \right] \right] \right]$$

5 Using GCM

This section illustrates some uses of GCM. An example use for protecting a network packet flow is shown in Figures 4 and 5, which include a typical cryptographic encapsulation, modeled after the IEEE 802 Media Access Control Security draft standard [14]. A data field is encrypted and authenticated, and is carried along with a header and a sequence number. The header is authenticated by including it in the AAD. The sequence number is included in the IV. The authentication tag is carried along with the encrypted data in an Integrity Check Value (ICV) field. Note that there is no need to pad the plaintext, since any length can be provided as an input. In the authentication decryption operation (Figure 5), these fields provide the inputs. The plaintext is the output, unless the authentication check failed. In that case, the decrypt operation would return **FAIL** rather

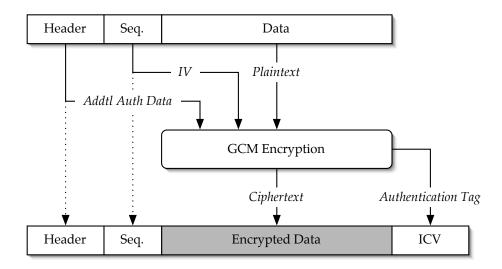


Figure 4: Using GCM to encrypt and authenticate a packet, showing how the fields of the security encapsulation map onto the inputs and outputs of the authenticated encryption mode.

than the plaintext, and the decapsulation would halt and the plaintext would be discarded rather than forwarded or further processed. After the operation, the header and sequence number can be checked, and their values can be trusted.

By including the sequence number in the IV, we can satisfy the requirement that IV values be unique. If that number is less than 96 bits long, it can be concatenated with another value in order to form the IV. This other value could be constant, such as a string of zeros, or it could be a random string, which adds to the security of the system because it makes the inputs less predictable than they would be otherwise. The data needed to form the IV has to be known to both the encrypt side and the decrypt side, but it need not all be included in the packet.

In some situations, it may be desirable to have the same GCM key used for encryption by more than one device. In this case, coordination is needed to ensure the uniqueness of the IV values. A simple way in which this requirement can be met is to include a device-specific value in the IV, such as a network address.

6 **Properties and Rationale**

The important properties of GCM are summarized in Table 2. Its primary motivation is the need for an authenticated encryption mode that can be efficiently implemented in hardware at very high data rates, achieves high performance in software, is provably secure, and is free of intellec-

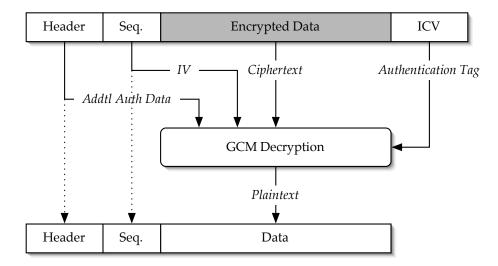


Figure 5: Using GCM to decrypt and verify the authenticity of a packet.

tual property restrictions. These goals are important for high-speed network security, especially at the link layer. This point is underscored by the fact that the IEEE 802.1 MAC Security Task Group has proposed to use mode as the standard's mandatory-to-implement cryptoalgorithm [14].

Defining a mode using generic composition (encrypt-then-authenticate [15]) is a simple way to achieve a provably secure mode of operation, as long as the underlying components for encryption and authentication are provably secure. Our strategy, similar to that of CWC and EAX, was to start with generic composition and then modify the algorithm in provably secure ways that better address other requirements.

Counter mode is the obvious choice for the foundation of any authenticated encryption mode, since it is the one well-known encryption-only mode that is fully parallelizable. Our choice of MAC represents the best available solution between hardware efficiency (particularly, parallelizability and memory requirements), software efficiency, security bound and intellectual property restrictions. Like CWC, we chose a parallelizable MAC based on the Carter-Wegman design [16] that uses polynomial hashing. However, we used a binary Galois field rather than a 127-bit integer field because of the ease and efficiency with which binary fields can be implemented in hardware. Because our primary motivation is to achieve high data rates, the choice of a field with hardware-friendly multiplication operations is natural. Perhaps surprisingly, the binary field makes it easier to realize high-speed software implementations, as shown below.

In hardware, GCM adds a negligible amount of overhead compared to a pipelined AES implementation. OCB would share similar properties, except that it requires both an AES encryption and AES decryption engine. CWC, on the other hand, has an expensive message authentication func-

Security Function	Authenticated encryption	
	51	
Error Propagation	None	
Synchronization	Same IV used by sender and recipient	
Parallelizability	Encryption - block-level	
	Authentication - bit-level	
Keying Material Requirements	One block cipher key	
IV Requirements	Each IV must be distinct, for each fixed key	
-	IV can have arbitrary length from 1 to 2^{64} bits	
Memory Requirements	Same as block cipher	
Pre-processing capability	Keystream can be precomputed	
	Fixed parts of <i>IV</i> or <i>A</i> can be processed in advance	
	Effective methods available for accelerating authentication;	
	recommended methods (Section 4.1) use 256b to 64 Kb	
Message Length Requirements	Arbitrary message up to $2^{39} - 256$ bits	
	Arbitrary additional authenticated data up to 2^{64} bits	
	No padding	
Ciphertext Expansion	Ciphertext length is identical to plaintext length	
	0 to 128 bits required for the authentication tag	
Other Features	Can be used as a stand-alone MAC	
	Can be used as an incremental MAC	
	On-line (message lengths need not be known in advance)	
	Minimal circuit depth	

Table 2: A summary of the properties of GCM.

tion. While it is capable of high speeds, the implementation is significantly more expensive than an AES encryption unit. A typical fully pipelined implementation of a single AES counter mode encryption engine requires approximately 90K gates. In the same environment a straightforward implementation of GCM requires only an additional 30K gates for the binary field hash function, by our estimation. In contrast, CWC mode requires the same number of gates for encryption, but requires over 100K gates for its integer-based hash function [6].

We worked hard to ensure that GCM would never unnecessarily stall data pipelines. In a highspeed network implementation, it is essential to minimize the circuit depth in order to preserve performance on short packets or frames. A pipelined implementation of AES will have a latency of about ten clock cycles, since each round can be computed in a single clock (this latency can be reduced, but only with significant cost). A typical high-speed cipher implementation processes 128 bits per clock cycle. At a clock rate of 200 megahertz, it runs at 25 gigabits per second. Stalling the pipeline for ten clock cycles would consume as much time as is required to process 1280 bits of data - resulting in a 50% performance degradation for 160 octet packets. The circuit depth of GCM is essentially that of the block cipher, assuming that the hash key has been computed and stored. In contrast, the CWC mode of operation has a circuit depth that is longer by an additional application of the block cipher, due to an additional post-processing step [6, Step 1 of Section 2.5]. This additional delay significantly impacts its performance on short packets or frames. Unfortunately, this problem cannot be fixed with a simple change to CWC. It needs the post-hashing block cipher invocation to allow the authentication tag to have a size less than the block width of the cipher, because the integer field does not have the same properties as does the binary field.

The field definition was chosen as follows. The field polynomial was chosen to have low weight and terms of low order, properties that promote efficient implementations; the polynomial was referenced from the table of low weight binary irreducible polynomials of Seroussi [17]. We chose to use a 'little endian' definition of the field, in which multiplication proceeds from left to right. This property allows a multiplier to process data as it arrives, using the algorithms described above, whenever the width of the data bus is less than 128 bits.

We allow the IV to have an arbitrary length, but we include an important optimization that ensures that pipeline stalls are avoided when the length of the IV is 96 bits. Otherwise the encryption pipeline could stall until the initial counter value Y_0 is computed. However, even in environments where a larger IV is used, it is possible to take advantage of precomputation to minimize or eliminate pipeline stalls. We believe in giving the user an option to have an arbitrary-sized IV, because it eases the job of using the mode. When application and protocol designers specify an IV format for our mode, they don't need to adopt the procrustean approach of fitting their data into a small, fixed number of bits. Importantly, GCM is secure even if IVs of different length are used with the same key, as long all IV values of the same length are distinct.

Also helping to avoid pipeline stalls is the fact that GCM is on-line, meaning that it does not need

to know the length of a message in advance. Instead, it can calculate the length of the message as it arrives. CCM does not have this property, which can be a particular problem with large messages, as hardware implementations may find it expensive to provide the memory necessary to buffer the largest feasible messages.

GCM uses only the forward (encrypt) direction of its block cipher for both encryption and decryption. This fact simplifies the implementation of AES GCM. In software, it is not necessary to include the code and tables that are needed for AES decryption, and in hardware, there is no need to design or include an AES decryption circuit. This property is shared by the CWC, CCM, and EAX modes, but not OCB, which uses both the forward and backward directions of its cipher.

The choice of a 128-bit field allows message authentication with that level of security. The use of a smaller field would have resulted in a modest reduction in the computational cost of the multiplication operation. However, we found that the use of field elements that match the AES block size simplifies implementations considerably, avoiding complex byte-shifting in software and potential data buffering issues at high speed. To have used a smaller field would have added complexity without much gain in performance, and would have reduced the security level. This design choice reflects knowledge gained by implementation experience with CWC, the hash function of which operates on 96-bit blocks.

GCM is also suitable for software implementations. It is simple to build a portable implementation of GHASH that outperforms AES on all platforms, with a modest amount of key-dependent precomputation. In contrast, the efficiency of CWC implementations varies depending on the performance and characteristics of the underlying multiplication operation. It usually requires a substantial effort to get a software-based CWC implementation to run as quickly as AES on 32-bit platforms. On 16-bit and 8-bit platforms, CWC's performance drops to unacceptable levels, requiring a minimum of 48 multiplies and nearly as many additions on a 16-bit platform, and an unacceptable 192 multiplies on an 8-bit platform. CWC's dependence on multiplication does lead to it being a bit faster than GCM on 64-bit platforms. A well-optimized OCB implementation will always be faster than CWC, and will generally be faster than GCM, with the exception of small messages (see Table 3). The software speed advantage of OCB is slight, and the speed of both modes are dominated by that of the underlying block cipher. This relative advantage for OCB is probably outweighed by GCM's other advantages, including its lack of intellectual property restrictions.

The software performance for various modes of operation is captured in Table 3. We started with reference versions of each algorithm and then modified them to all use the same underlying AES implementation. The GCM implementations were our own, the OCB implementation was written by Ted Krovitz and the remainder of the implementations were written by Brian Gladman. All of the performance times were found experimentally on a G4 processor, using the GNU C compiler version 3.3 with the options -03 -funroll-loops -ftracer -fnew-ra¹. For comparison,

¹The option -funroll-loops was not used for CWC, since it degraded the performance of that algorithm. Interest-

Mode	Message size (bytes)				
	16	64	256	1024	8192
CBC-HMAC-SHA1	1270	342	124	68.4	51.2
CCM	159	75.6	54.5	49.2	47.6
CWC	227	102	72.7	63.3	61.2
EAX	239	93.8	59.4	51.1	48.0
GCM, 64Kb storage	60.8	44.8	36.1	36.6	38.1
GCM, 8Kb storage	89.9	51.9	42.9	43.0	40.1
GCM, 4Kb storage	118	69.1	46.5	54.1	53.5
GCM, 256b storage	179	108	89.5	85.4	84.6
OCB	89.4	43.3	31.4	29.3	29.0

Table 3: Software performance for various different AES modes of operation, expressed in clock cycles per byte.

we include a generic composition of CBC with HMAC-SHA1, which is a common method for achieving authenticated encryption. Each of the implementation methods for GCM discussed in Section 4.1 is included, labeled by the amount of state that it requires. OCB is the fastest, except on messages of 64 bytes or smaller, where GCM with 64K storage has the same or greater speed. For large messages, the simple implementation strategy for GCM never runs in more than 4/3 the time of OCB, even when storage is limited to 8K. EAX, CCM, and CBC-HMAC-SHA1 are slower, especially on shorter messages. GCM with 4K storage is faster than those modes on messages less than 1024 bytes in length, and GCM with 256 byte storage is faster than CBC-HMAC-SHA1 on the same messages. For storage comparison, the performance-optimized implementation of the generic composition requires 180 bytes of storage per key (for the AES expanded key and a single SHA1 context). These results clearly establish the viability of GCM for high-speed software implementations.

Only a single key is input into GCM. The hash key is derived from this key, and is used both for message authentication and for IV-processing. By using the same key for both purposes, we reduce the amount of storage needed. The use of a single key simplifies the interface to the mode, and also reduces the storage requirement by allowing implementations to store only the block cipher key and derive the hash key from it during the encryption or decryption operations.

GCM can be used as a stand-alone message authentication code, if authentication but not encryption is needed, simply by having the plaintext *P* be zero-length. OCB, which cannot accept additional authenticated data whose size exceeds the block length of the cipher, cannot be used in this way. GCM also has the useful property that it can be used as an incremental MAC [7]. Such constructions can be used in applications in which a large and dynamic data set must be authenticated such as a remote database, file system, or network storage. In such situations, a conventional

ingly, the new compiler options -ftracer and -fnew-ra improved AES performance considerably, raising the relative performance of CCM and EAX, which call AES twice per message block.

MAC is often unworkable. The only other incremental MAC [18] of which the authors are aware is the subject of patent claims. None of the other proposed modes have this property.

Our mode inherits several desirable properties from counter mode. The ciphertext has minimal expansion; it will be exactly the same length as the plaintext. The only expansion in message size comes from the authentication tag. The IV need not be random, as it must be with CBC mode; a sequential IV value is sufficient. This weaker requirement is easier to satisfy, since randomness is often a precious resource in a cryptomodule. We are aware of more than one CBC implementation whose security suffered from a poor choice of IV selection.

Counter mode can be implemented in many different ways; we have followed current practice in order to simplify adoption. The counter format and increment function that are used matches that in the proposed IPsec ESP Counter Mode standard [19]. This format avoids the need to implement a 128-bit integer increment in hardware (which has a high circuit complexity at high speeds) or an LFSR in software (which would take about eight times as many clock cycles on a 32-bit CPU).

Software implementations of network security protocols often favor cryptographic encapsulations that allow the receiver of a bogus message to discard it before encryption, in order to avoid that step. GCM has that property, since the ciphertext, not the plaintext, is authenticated.

7 Security

GCM is secure in the concrete security models introduced by Bellare, Killian, and Rogaway [20] for message authentication, and Bellare, Desai, Jokipii, and Rogaway for confidentiality [22], against adversaries that can adaptively choose the plaintext, the additional associated data, and the IV (as long as the requirements on these inputs are respected). Its security relies on the fact that the underlying block cipher cannot be distinguished from a random permutation, an assumption which is common in cryptographic designs and which appears to be valid for the AES.

The security of its basic components are well established. The use of universal hashing for provably strong message authentication was introduced by Carter and Wegman in 1981 [16], and that method has been an element in the design of many cryptosystems since that time. Counter mode was suggested in 1979 by Diffie and Hellman [21], and was shown to be secure in a strong, concrete sense by Bellare et. al. [22]. While the proof of security for GCM rests on those proofs, there are some differences. The derivation of the hash key *H* from the block cipher key *K*, the hashing of the IV, and the use of that key for both IV-processing and message authentication are important details. More information is available in separate security analysis [23]. The results of this analysis show that GCM is secure whenever the block cipher is indistinguishable from random and the condition $q^2l^22^{-142} + q^2l^32^{-147} \ll 1$ is met, where *q* is the number of invocations of the authentication encryption operation and *l* is the maximum number of bits in the fields *P*, *A*, and *IV*.

References

- [1] DES Modes of Operation. *Federal Information Processing Standards Publication 81*, December, 1980.
- [2] D. CBC-Whiting, Ferguson, R. Housley. Counter with N. and MAC (CCM). Submission NIST, 2002. Available online to at http://csrc.nist.gov/CryptoToolkit/modes/proposedmodes/.
- [3] M. Bellare, P. Rogaway, and D. Wagner, A conventional authenticated-encryption mode. 2003. Available online at http://eprint.iacr.org/2003/069/.
- [4] T. Iwata, K. Kurosawa. OMAC: One-Key CBC. Available online at http://csrc.nist.gov/CryptoToolkit/modes/proposedmodes/.
- [5] P. Rogaway, M. Bellare, J. Black, and T. Krovitz. OCB: a block-cipher mode of operation for efficient authenticated encryption. ACM CCS, 2001.
- [6] T. Kohno, J. Viega, and D. Whiting. The CWC-AES Dual-use Mode. Internet Draft, Crypto Forum Research Group, May 20, 2003. Work in progress. Available online at http://www.zork.org/cwc/draft-irtf-cfrg-cwc-01.txt.
- [7] M. Bellare, O. Goldreich, and S. Goldwasser. Incremental cryptography: the case of hashing and signing. *Advances in Cryptology - Proceedings of CRYPTO '94*.
- [8] M. Dworkin, Recommendation for Block Cipher Modes of Operation: Methods and Techniques, NIST Special Publication 800-38A.
- [9] V. Shoup, On Fast and Provably Secure Message Authentication Based on Universal Hashing, Advances in Cryptology - Proceedings of CRYPTO '96, 1996.
- [10] Multiple authors. OpenSSL: The Open Source toolkit for SSL/TLS. www.openssl.org.
- [11] C. Parr, Implementation Options for Finite Field Arithmetic for Elliptic Curve Cryptosystems. ECC '99.
- [12] L. Song, K.K. Parhi, Efficient Finite Field Serial/Parallel Multiplication. 1996 International Conference on Application-Specific Systems, Architectures, and Processors (ASAP '96), August, 1996.

- [13] G.Orlando and C.Paar. A super-serial Galois field multiplier for FPGAs and its application to public key algorithms. *Proceedings of the IEEE Symposium on Field-programmable custom computing machines (FCCM '99)*, pages 232-239, 1999.
- [14] A. Romanow, Ed. Media Access Control (MAC) Security. *IEEE 802.1AE*, Draft Standard. Work in progress.
- [15] H. Krawczyk. The Order of Encryption and Authentication for Protecting Communications. In Lecture Notes in Computer Science, volume 2139, 2001.
- [16] M. Wegman and L. Carter. New hash functions and their use in authentication and set equality. *Journal of Computer and System Sciences*, 22:265279, 1981.
- [17] G. Seroussi. Table of Low-Weight Binary Irreducible Polynomials. HP Labs Technical Report HPL-98-135, Computer Systems Laboratory, August, 1998.
- [18] M. Bellare, R. Guerin, and P. Rogaway. XOR MACs: New methods for message authentication using finite pseudorandom functions. *Advances in Cryptology - Proceedings of CRYPTO* '95.
- [19] R. Housley, Using AES Counter Mode With IPsec ESP. *IETF Internet Draft* draft-ietf-ipsec-ciph-aes-ctr-05.txt. Work in Progress.
- [20] M. Bellare, J. Killian, and P. Rogaway. The security of the cipher block chaining message authentication code. *Journal of Computer and System Sciences*, Vol. 61, No. 3, Dec 2000, pp. 362–399.
- [21] W. Diffie and M. Hellman. Privacy and Authentication: An Introduction to Cryptography. *Proceedings of the IEEE*, Volume 67, Number 3, March, 1979.
- [22] M. Bellare, A. Desai, E. Jokipii and P. Rogaway. A Concrete Security Treatment of Symmetric Encryption: Analysis of the DES Modes of Operation. *Proceedings of 38th Annual Symposium on Foundations of Computer Science, IEEE*, 1997.
- [23] D. McGrew and J. Viega. Flexible and Efficient Message Authentication in Hardware and Software. Unpublished draft. Available online at http://www.cryptobarn.com/.

Appendices

A GCM for 64-bit block ciphers

While GCM is clearly designed for use with AES, it may be desirable to use it in applications that require block ciphers with 64-bit blocks. Unlike other dual-use modes that are based on counter mode, the way that GCM processes its nonce lends itself to practical implementations in such an environment: the same IV format can be used with both the 128-bit and 64-bit versions. In this section, we define GCM for 64-bit block ciphers, which has some slight but important differences. The notations used in this section follow that of Section 2, with the exception that the blocks P_i , C_i , and A_i are 64 bits long. The length u of the final blocks P_n^* and C_n^* is no greater than 64 bits, as is the length v of the final block A_n^* .

GHASH has several minor differences. First, it uses a field polynomial appropriate to the block size: $1 + \alpha + \alpha^3 + \alpha^4 + \alpha^{64}$. Second, the way that the lengths are handled is slightly different. GHASH64(*H*, *A*, *C*) is defined by the following equations:

$$X_{i} = \begin{cases} 0 & \text{for } i = 0\\ (X_{i-1} \oplus A_{i}) \cdot H & \text{for } i = 1, \dots, m-1\\ (X_{m-1} \oplus (A_{m}^{*} \| 0^{64-v})) \cdot H & \text{for } i = m\\ (X_{i-1} \oplus C_{i}) \cdot H & \text{for } i = m+1, \dots, m+n-1\\ (X_{m+n-1} \oplus (C_{m}^{*} \| 0^{64-u})) \cdot H & \text{for } i = m+n\\ ((X_{m+n} \oplus \operatorname{len}(A)) \cdot H \oplus \operatorname{len}(C)) \cdot H & \text{for } i = m+n+1. \end{cases}$$

The authenticated encryption operation for 64-bit ciphers is defined by the following equations:

$$H = E(K, 0^{64})$$

$$Y_{0} = \begin{cases} 0^{32} || IV & \text{if } len(IV) = 32\\ \text{GHASH64}(H, \{\}, IV) & \text{otherwise.} \end{cases}$$

$$Y_{i} = \text{incr}(Y_{i-1}) \text{ for } i = 1, \dots, n$$

$$C_{i} = P_{i} \oplus E(K, Y_{i}) \text{ for } i = 1, \dots, n-1$$

$$C_{n} = P_{n} \oplus \text{MSB}_{u}(E(K, Y_{n}))$$

$$T = \text{MSB}_{t}(\text{GHASH64}(H, A, C) \oplus E(K, Y_{0}))$$

The equations for the authenticated decryption operation for 64-bit ciphers are:

$$H = E(K, 0^{64})$$

$$Y_0 = \begin{cases} 0^{32} || IV & \text{if } \text{len}(IV) = 32 \\ \text{GHASH64}(H, \{\}, IV) & \text{otherwise.} \end{cases}$$

$$T' = \text{MSB}_t(\text{GHASH64}(H, A, C) \oplus E(K, Y_0))$$

$$Y_i = \text{incr}(Y_{i-1}) \text{ for } i = 1, \dots, n$$

$$P_i = C_i \oplus E(K, Y_i) \text{ for } i = 1, \dots, n$$

$$P_n = C_n \oplus \text{MSB}_u(E(K, Y_n))$$

B AES Test Vectors

$\begin{tabular}{ c c c c c } \hline Value & Value \\ \hline K & 000000000000000000000000000000000$			
$\begin{tabular}{ c c c c c c c c c c c c c c c c c c c$		Variable	Value
$\begin{tabular}{ c c c c c c c c c c c c c c c c c c c$		K	000000000000000000000000000000000000000
$\begin{tabular}{ c c c c c c c c c c c c c c c c c c c$		P	
$\begin{array}{c c c c c c c c c c c c c c c c c c c $		IV	000000000000000000000000000000000000000
$ \begin{array}{c c} E(K,Y_0) \\ len(A) len(C) \\ GHASH(H,A,C) \\ C \\ T \\ \hline 58e2fccefa7e3061367f1d57a4e7455a \\ 000000000000000000000000000000 \\ 000000$		H	66e94bd4ef8a2c3b884cfa59ca342b2e
$\begin{array}{c c c c c c c c c c c c c c c c c c c $	Test Case 1	Y_0	000000000000000000000000000000000000000
$\begin{array}{c c c c c c c c c c c c c c c c c c c $		$E(K, Y_0)$	58e2fccefa7e3061367f1d57a4e7455a
$\begin{array}{c c c c c c c c c c c c c c c c c c c $		$\operatorname{len}(A) \operatorname{len}(C)$	000000000000000000000000000000000000000
$T = 58e2fccefa7e3061367f1d57a4e7455a \\ \hline Variable & Value \\ \hline K = 000000000000000000000000000000000$		$\operatorname{GHASH}(H, A, C)$	000000000000000000000000000000000000000
$\begin{tabular}{ c c c c c c c c c c c c c c c c c c c$		C	
$\begin{tabular}{ c c c c c c c c c c c c c c c c c c c$		T	58e2fccefa7e3061367f1d57a4e7455a
$\begin{tabular}{ c c c c c c c c c c c c c c c c c c c$			
$\begin{tabular}{ c c c c c c c c c c c c c c c c c c c$			
$\begin{array}{c c} P \\ 0000000000000000000000000000000000$		Variable	Value
$\begin{array}{c ccccccccccccccccccccccccccccccccccc$		K	000000000000000000000000000000000000000
$\begin{array}{c c} H \\ Y_0 \\ \hline \\ Fest {\rm Case} 2 \\ \hline \\ E(K,Y_0) \\ E(K,Y_0) \\ \hline \\ E(K,Y_1) \\ end{tabular} \\ \hline \\ E(K,Y_1) \\ end{tabular} \\ \hline \\ \\ E(K,Y_1) \\ end{tabular} \\ \hline \\ \\ \\ \\ \\ \\ \\ \\ \\ \\ \\ \\ \\ \\ \\ \\ \\ $		Р	000000000000000000000000000000000000000
$\begin{array}{c c} & & & & & & & \\ & & & & & & & & \\ & & & & & & & & \\ & & & & & & & & \\ & & & & & & & & \\ & & & & & & & & \\ & & & & & & & & \\ & & & & & & & & \\ & & & & & & & & \\ & & & & & & & & \\ & & & & & & & & \\ & & & & & & & & \\ & & & & & & & & \\ & & & & & & & & \\ & & & & & &$		IV	000000000000000000000000000000000000000
$\begin{array}{c c} \textbf{Test Case 2} & E(K,Y_0) \\ F(K,Y_0) \\ Y_1 \\ (00000000000000000000000000000000000$		H	66e94bd4ef8a2c3b884cfa59ca342b2e
$\begin{array}{c cccc} Fest Case 2 & Y_1 & 00000000000000000000000000000000000$		Y_0	000000000000000000000000000000000000000
$\begin{array}{c cccc} Y_1 & 00000000000000000000000000000000000$	Test Case 2	$E(K, Y_0)$	58e2fccefa7e3061367f1d57a4e7455a
$\begin{array}{c c} X_1 \\ len(A) len(C) \\ GHASH(H,A,C) \\ C \\ \end{array} \begin{array}{c} 5e2ec746917062882c85b0685353deb7 \\ 000000000000000000000000000000000 \\ 538cbb1ad69223dcc3457ae5b6b0f885 \\ 0388dace60b6a392f328c2b971b2fe78 \\ \end{array}$	lest Case 2	Y_1	000000000000000000000000000000000000000
$\begin{array}{c c} len(A) len(C) \\ GHASH(H, A, C) \\ C \end{array} \begin{array}{c} 000000000000000000000000000000000000$		$E(K, Y_1)$	0388dace60b6a392f328c2b971b2fe78
$\begin{array}{c c} {\rm GHASH}(H,A,C) \\ C \end{array} \begin{array}{c} {\rm f38cbb1ad69223dcc3457ae5b6b0f885} \\ {\rm 0388dace60b6a392f328c2b971b2fe78} \end{array}$		X_1	5e2ec746917062882c85b0685353deb7
C 0388dace60b6a392f328c2b971b2fe78		$\operatorname{len}(A) \operatorname{len}(C)$	000000000000000000000000000000000000000
		$\operatorname{GHASH}(H, A, C)$	f38cbb1ad69223dcc3457ae5b6b0f885
$T \mid$ ab6e47d42cec13bdf53a67b21257bddf		C	0388dace60b6a392f328c2b971b2fe78
		T	ab6e47d42cec13bdf53a67b21257bddf

	Variable	Value
	K	feffe9928665731c6d6a8f9467308308
	P	d9313225f88406e5a55909c5aff5269a
		86a7a9531534f7da2e4c303d8a318a72
		1c3c0c95956809532fcf0e2449a6b525
		b16aedf5aa0de657ba637b391aafd255
	IV	cafebabefacedbaddecaf888
	H	b83b533708bf535d0aa6e52980d53b78
	Y_0	cafebabefacedbaddecaf8880000001
	$E(K, Y_0)$	3247184b3c4f69a44dbcd22887bbb418
	Y_1	cafebabefacedbaddecaf8880000002
	$E(K, Y_1)$	9bb22ce7d9f372c1ee2b28722b25f206
	Y_2	cafebabefacedbaddecaf8880000003
	$E(K, Y_2)$	650d887c3936533a1b8d4e1ea39d2b5c
Test Case 3	Y_3	$\verb cafebabefacedbaddecaf8880000004 $
	$E(K, Y_3)$	3de91827c10e9a4f5240647ee5221f20
	Y_4	$\verb cafebabefacedbaddecaf8880000005 $
	$E(K, Y_4)$	aac9e6ccc0074ac0873b9ba85d908bd0
	X_1	59ed3f2bb1a0aaa07c9f56c6a504647b
	X_2	b714c9048389afd9f9bc5c1d4378e052
	X_3	47400c6577b1ee8d8f40b2721e86ff10
	X_4	4796cf49464704b5dd91f159bb1b7f95
	$\operatorname{len}(A) \operatorname{len}(C)$	000000000000000000000000000000000000000
	$\operatorname{GHASH}(H, A, C)$	7f1b32b81b820d02614f8895ac1d4eac
	C	42831ec2217774244b7221b784d0d49c
		e3aa212f2c02a4e035c17e2329aca12e
		21d514b25466931c7d8f6a5aac84aa05
		1ba30b396a0aac973d58e091473f5985
	<i>T</i>	4d5c2af327cd64a62cf35abd2ba6fab4

		r
	Variable	Value
	K	feffe9928665731c6d6a8f9467308308
	P	d9313225f88406e5a55909c5aff5269a
		86a7a9531534f7da2e4c303d8a318a72
		1c3c0c95956809532fcf0e2449a6b525
		b16aedf5aa0de657ba637b39
	A	${\tt feedfacedeadbeeffeedfacedeadbeef}$
		abaddad2
	IV	cafebabefacedbaddecaf888
	H	b83b533708bf535d0aa6e52980d53b78
	Y_0	cafebabefacedbaddecaf88800000001
	$E(K, Y_0)$	3247184b3c4f69a44dbcd22887bbb418
	X_1	ed56aaf8a72d67049fdb9228edba1322
	X_2	cd47221ccef0554ee4bb044c88150352
	Y_1	cafebabefacedbaddecaf8880000002
	$E(K, Y_1)$	9bb22ce7d9f372c1ee2b28722b25f206
Test Case 4	Y_2	cafebabefacedbaddecaf88800000003
	$E(K, Y_2)$	650d887c3936533a1b8d4e1ea39d2b5c
	Y_3	cafebabefacedbaddecaf88800000004
	$E(K, Y_3)$	3de91827c10e9a4f5240647ee5221f20
	Y_4	cafebabefacedbaddecaf88800000005
	$E(K, Y_4)$	aac9e6ccc0074ac0873b9ba85d908bd0
	X_3	54f5e1b2b5a8f9525c23924751a3ca51
	X_4	324f585c6ffc1359ab371565d6c45f93
	X_5	ca7dd446af4aa70cc3c0cd5abba6aa1c
	X_6	1590df9b2eb6768289e57d56274c8570
	$\operatorname{len}(A) \operatorname{len}(C)$	000000000000000a000000000000001e0
	$\operatorname{GHASH}(H, A, C)$	698e57f70e6ecc7fd9463b7260a9ae5f
	C	42831ec2217774244b7221b784d0d49c
		e3aa212f2c02a4e035c17e2329aca12e
		21d514b25466931c7d8f6a5aac84aa05
		1ba30b396a0aac973d58e091
	<i>T</i>	5bc94fbc3221a5db94fae95ae7121a47

	Variable	Value
	K	feffe9928665731c6d6a8f9467308308
	P	d9313225f88406e5a55909c5aff5269a
		86a7a9531534f7da2e4c303d8a318a72
		1c3c0c95956809532fcf0e2449a6b525
		b16aedf5aa0de657ba637b39
	A	${\tt feedfacedeadbeeffeedfacedeadbeef}$
		abaddad2
	IV	cafebabefacedbad
	H	b83b533708bf535d0aa6e52980d53b78
	N_1	6f288b846e5fed9a18376829c86a6a16
	$len({}) len(IV)$	000000000000000000000000000000000000000
	Y_0	c43a83c4c4badec4354ca984db252f7d
	$E(K, Y_0)$	e94ab9535c72bea9e089c93d48e62fb0
	X_1	ed56aaf8a72d67049fdb9228edba1322
	X_2	cd47221ccef0554ee4bb044c88150352
	Y_1	c43a83c4c4badec4354ca984db252f7e
Test Case 5	$E(K, Y_1)$	b8040969d08295afd226fcda0ddf61cf
	Y_2	c43a83c4c4badec4354ca984db252f7f
	$E(K, Y_2)$	ef3c83225af93122192ad5c4f15dfe51
	Y_3	c43a83c4c4badec4354ca984db252f80
	$E(K, Y_3)$	6fbc659571f72de104c67b609d2fde67
	Y_4	c43a83c4c4badec4354ca984db252f81
	$E(K, Y_4)$	f8e3581441a1e950785c3ea1430c6fa6
	X_3	9379e2feae14649c86cf2250e3a81916
	X_4	65dde904c92a6b3db877c4817b50a5f4
	X_5	48c53cf863b49a1b0bbfc48c3baaa89d
	X_6	08c873f1c8cec3effc209a07468caab1
	$\operatorname{len}(A) \operatorname{len}(C)$	000000000000000a000000000000001e0
	$\operatorname{GHASH}(H, A, C)$	df586bb4c249b92cb6922877e444d37b
	C	61353b4c2806934a777ff51fa22a4755
		699b2a714fcdc6f83766e5f97b6c7423
		73806900e49f24b22b097544d4896b42
		4989b5e1ebac0f07c23f4598
	<i>T</i>	3612d2e79e3b0785561be14aaca2fccb

	Variable	Value
	K	feffe9928665731c6d6a8f9467308308
	P	d9313225f88406e5a55909c5aff5269a
		86a7a9531534f7da2e4c303d8a318a72
		1c3c0c95956809532fcf0e2449a6b525
		b16aedf5aa0de657ba637b39
	A	feedfacedeadbeeffeedfacedeadbeef abaddad2
	IV	9313225df88406e555909c5aff5269aa
		6a7a9538534f7da1e4c303d2a318a728
		c3c0c95156809539fcf0e2429a6b5254
		16aedbf5a0de6a57a637b39b
	Н	b83b533708bf535d0aa6e52980d53b78
	N_1	004d6599d7fb1634756e1e299d81630f
	N_1 N_2	88ffe8a3c8033df4b54d732f7f88408e
	N_2 N_3	24e694cfab657beabba8055aad495e23
	N_4	d8349a5eda24943c8fbb2ef5168b20cb
	$len({}) len(IV)$	00000000000000000000000000000000000000
	Y_0	3bab75780a31c059f83d2a44752f9864
	$E(K,Y_0)$	7dc63b399f2d98d57ab073b6baa4138e
Test Case 6	Z(11, 10) X_1	ed56aaf8a72d67049fdb9228edba1322
	X_2	cd47221ccef0554ee4bb044c88150352
	Y_1	3bab75780a31c059f83d2a44752f9865
	$E(K, Y_1)$	55d37bbd9ad21353a6f93a690eca9e0e
	Y_2	3bab75780a31c059f83d2a44752f9866
	$E(K, Y_2)$	3836bbf6d696e672946a1a01404fa6d5
	Y_3	3bab75780a31c059f83d2a44752f9867
	$E(K, Y_3)$	1dd8a5316ecc35c3e313bca59d2ac94a
	Y_4	3bab75780a31c059f83d2a44752f9868
	$E(K, Y_4)$	6742982706a9f154f657d5dc94b746db
	X_3	31727669c63c6f078b5d22adbbbca384
	X_4	480c00db2679065a7ed2f771a53acacd
	X_5	1c1ae3c355e2214466a9923d2ba6ab35
	X_6	0694c6f16bb0275a48891d06590344b0
	$\operatorname{len}(A) \operatorname{len}(C)$	00000000000000a000000000000001e0
	$\operatorname{GHASH}(H, A, C)$	1c5afe9760d3932f3c9a878aac3dc3de
	C	8ce24998625615b603a033aca13fb894
		be9112a5c3a211a8ba262a3cca7e2ca7
		01e4a9a4fba43c90ccdcb281d48c7c6f
		d62875d2aca417034c34aee5
	<i>T</i>	619cc5aefffe0bfa462af43c1699d050

	Variable	Value
	K	000000000000000000000000000000000000000
		00000000000000
	P	
	IV	000000000000000000000000000000000000000
Test Case 7	H	aae06992acbf52a3e8f4a96ec9300bd7
Test Case 7	Y_0	000000000000000000000000000000000000000
	$E(K,Y_0)$	cd33b28ac773f74ba00ed1f312572435
	len(A) len(C)	000000000000000000000000000000000000000
	GHASH(H, A, C)	000000000000000000000000000000000000000
	C	
	T	cd33b28ac773f74ba00ed1f312572435

	Variable	Value
	K	000000000000000000000000000000000000000
		00000000000000
	P	000000000000000000000000000000000000000
	IV	000000000000000000000000000000000000000
	H	aae06992acbf52a3e8f4a96ec9300bd7
	Y_0	000000000000000000000000000000000000000
Test Case 8	$E(K, Y_0)$	cd33b28ac773f74ba00ed1f312572435
	Y_1	000000000000000000000000000000000000000
	$E(K, Y_1)$	98e7247c07f0fe411c267e4384b0f600
	X_1	90e87315fb7d4e1b4092ec0cbfda5d7d
	$\operatorname{len}(A) \operatorname{len}(C)$	000000000000000000000000000000000000000
	$\operatorname{GHASH}(H, A, C)$	e2c63f0ac44ad0e02efa05ab6743d4ce
	C	98e7247c07f0fe411c267e4384b0f600
	T	2ff58d80033927ab8ef4d4587514f0fb

	Variable	Value
	K	feffe9928665731c6d6a8f9467308308
		feffe9928665731c
	P	d9313225f88406e5a55909c5aff5269a
		86a7a9531534f7da2e4c303d8a318a72
		1c3c0c95956809532fcf0e2449a6b525
		b16aedf5aa0de657ba637b391aafd255
	IV	cafebabefacedbaddecaf888
	H	466923ec9ae682214f2c082badb39249
	Y_0	${\tt cafebabefacedbaddecaf8880000001}$
	$E(K, Y_0)$	c835aa88aebbc94f5a02e179fdcfc3e4
	Y_1	cafebabefacedbaddecaf8880000002
	$E(K, Y_1)$	e0b1f82ec484eea44e5ff30128df01cd
	Y_2	cafebabefacedbaddecaf8880000003
Test Case 9	$E(K, Y_2)$	0339b5b9b3db2e5e4cc9a38986906bee
Test Case 9	Y_3	$\verb+cafebabefacedbaddecaf8880000004+$
	$E(K, Y_3)$	614b3195542ccc7683ae933c81ec8a62
	Y_4	$\verb cafebabefacedbaddecaf8880000005 $
	$E(K, Y_4)$	a988a97e85eec28e76b95c29b6023003
	X_1	dddca3f91c17821ffac4a6d0fed176f7
	X_2	a4e84ac60e2730f4a7e0e1eef708b198
	X_3	e67592048dd7153973a0dbbb8804bee2
	X_4	503e86628536625fb746ce3cecea433f
	len(A) len(C)	000000000000000000000000000000000000000
	GHASH(H, A, C)	51110d40f6c8fff0eb1ae33445a889f0
	C	3980ca0b3c00e841eb06fac4872a2757
		859e1ceaa6efd984628593b40ca1e19c
		7d773d00c144c525ac619d18c84a3f47
		18e2448b2fe324d9ccda2710acade256
	T	9924a7c8587336bfb118024db8674a14

		1
	Variable	Value
	K	feffe9928665731c6d6a8f9467308308
		feffe9928665731c
	P	d9313225f88406e5a55909c5aff5269a
		86a7a9531534f7da2e4c303d8a318a72
		1c3c0c95956809532fcf0e2449a6b525
		b16aedf5aa0de657ba637b39
	A	feedfacedeadbeeffeedfacedeadbeef abaddad2
	IV	cafebabefacedbaddecaf888
	H	466923ec9ae682214f2c082badb39249
	Y_0	cafebabefacedbaddecaf8880000001
	$E(K, Y_0)$	c835aa88aebbc94f5a02e179fdcfc3e4
	X_1	f3bf7ba3e305aeb05ed0d2e4fe076666
	X_2	20a51fa2302e9c01b87c48f2c3d91a56
	Y_1	cafebabefacedbaddecaf8880000002
Test Case 10	$E(K, Y_1)$	e0b1f82ec484eea44e5ff30128df01cd
lest Case 10	Y_2	cafebabefacedbaddecaf8880000003
	$E(K, Y_2)$	0339b5b9b3db2e5e4cc9a38986906bee
	Y_3	cafebabefacedbaddecaf8880000004
	$E(K, Y_3)$	614b3195542ccc7683ae933c81ec8a62
	Y_4	cafebabefacedbaddecaf8880000005
	$E(K, Y_4)$	a988a97e85eec28e76b95c29b6023003
	X_3	714f9700ddf520f20695f6180c6e669d
	X_4	e858680b7b240d2ecf7e06bbad4524e2
	X_5	3f4865abd6bb3fb9f5c4a816f0a9b778
	X_6	4256f67fe87b4f49422ba11af857c973
	$\operatorname{len}(A) \operatorname{len}(C)$	000000000000000a000000000000001e0
	$\operatorname{GHASH}(H, A, C)$	ed2ce3062e4a8ec06db8b4c490e8a268
	C	3980ca0b3c00e841eb06fac4872a2757
		859e1ceaa6efd984628593b40ca1e19c
		7d773d00c144c525ac619d18c84a3f47
		18e2448b2fe324d9ccda2710
	<i>T</i>	2519498e80f1478f37ba55bd6d27618c

		
	Variable	Value
	K	feffe9928665731c6d6a8f9467308308
		feffe9928665731c
	Р	d9313225f88406e5a55909c5aff5269a
		86a7a9531534f7da2e4c303d8a318a72
		1c3c0c95956809532fcf0e2449a6b525
		b16aedf5aa0de657ba637b39
	A	feedfacedeadbeeffeedfacedeadbeef
		abaddad2
	IV	cafebabefacedbad
	H	466923ec9ae682214f2c082badb39249
	N_1	9473c07b02544299cf007c42c5778218
	$len({}) len(IV)$	000000000000000000000000000000000000000
	Y_0	a14378078d27258a6292737e1802ada5
	$E(K, Y_0)$	7bb6d647c902427ce7cf26563a337371
	X_1	f3bf7ba3e305aeb05ed0d2e4fe076666
	X_2	20a51fa2302e9c01b87c48f2c3d91a56
Test Case 11	Y_1	a14378078d27258a6292737e1802ada6
	$E(K, Y_1)$	d621c7bc5690a7b1487dbaab8ac76b22
	Y_2	a14378078d27258a6292737e1802ada7
	$E(K, Y_2)$	43c1ca7de78f4495ad0b18324e61fa25
	Y_3	a14378078d27258a6292737e1802ada8
	$E(K, Y_3)$	e1e0254a0f2f1626e9aa4ff09d7c64ec
	Y_4	a14378078d27258a6292737e1802ada9
	$E(K, Y_4)$	5850f4502486a1681a9319ce7d0afa59
	X_3	8bdedafd6ee8e529689de3a269b8240d
	X_4	6607feb377b49c9ecdbc696344fe22d8
	X_5	8a19570a06500ba9405fcece4a73fb48
	X_6	8532826e63ce4a5b89b70fa28f8070fe
	$\operatorname{len}(A) \operatorname{len}(C)$	00000000000000a00000000000001e0
	$\operatorname{GHASH}(H, A, C)$	1e6a133806607858ee80eaf237064089
	C	0f10f599ae14a154ed24b36e25324db8
		c566632ef2bbb34f8347280fc4507057
		fddc29df9a471f75c66541d4d4dad1c9
		e93a19a58e8b473fa0f062f7
	T	65dcc57fcf623a24094fcca40d3533f8

	Variable	Value
	K	feffe9928665731c6d6a8f9467308308
		feffe9928665731c
	P	d9313225f88406e5a55909c5aff5269a
		86a7a9531534f7da2e4c303d8a318a72
		1c3c0c95956809532fcf0e2449a6b525
		b16aedf5aa0de657ba637b39
	A	feedfacedeadbeeffeedfacedeadbeef
		abaddad2
	IV	9313225df88406e555909c5aff5269aa
		6a7a9538534f7da1e4c303d2a318a728
		c3c0c95156809539fcf0e2429a6b5254
		16aedbf5a0de6a57a637b39b
	H	466923ec9ae682214f2c082badb39249
	N_1	19aef0f04763b0c87903c5a217d5314f
	N_2	62120253f79efc978625d1feb03b5b5b
	N_3	b6ce2a84e366de900fa78a1653df77fb
	N_4	374ecad90487f0bb261ba817447e022c
	$len({}) len(IV)$	00000000000000000000000000000000000000
	Y_0	4505cdc367a054c5002820e96aebef27
Test Case 12	$E(K, Y_0)$	5ea3194f9dd012a3b9bc5103d6e0284d
Test Case 12	X_1	f3bf7ba3e305aeb05ed0d2e4fe076666
	X_2	20a51fa2302e9c01b87c48f2c3d91a56
	Y_1	4505cdc367a054c5002820e96aebef28
	$E(K, Y_1)$	0b4fba4de46722d9ed691f9f2029df65
	Y_2	4505cdc367a054c5002820e96aebef29
	$E(K, Y_2)$	9b4e088bf380b03540bb87a5a257e437
	Y_3	4505cdc367a054c5002820e96aebef2a
	$E(K,Y_3)$	9ddb9c873a5cd48acd3f397cd28f9896
	Y_4	4505cdc367a054c5002820e96aebef2b
	$E(K, Y_4)$	5716ee92eff7c4b053d44c0294ea88cd
	X_3	f70d61693ea7f53f08c866d6eedb1e4b
	X_4	dc40bc9a181b35aed66488071ef282ae
	X_5	85ffa424b87b35cac7be9c450f0d7aee
	X_6	65233cbe5251f7d246bfc967a8678647
	len(A) len(C)	000000000000000a000000000000001e0
	$\operatorname{GHASH}(H, A, C)$	82567fb0b4cc371801eadec005968e94
	C	d27e88681ce3243c4830165a8fdcf9ff
		1de9a1d8e6b447ef6ef7b79828666e45
		81e79012af34ddd9e2f037589b292db3
		e67c036745fa22e7e9b7373b
	<i>T</i>	dcf566ff291c25bbb8568fc3d376a6d9

	Variable	Value
	K	000000000000000000000000000000000000000
		000000000000000000000000000000000000000
	P	
Test Case 13	IV	000000000000000000000000000000000000000
	H	dc95c078a2408989ad48a21492842087
	Y_0	000000000000000000000000000000000000000
	$E(K, Y_0)$	530f8afbc74536b9a963b4f1c4cb738b
	$\operatorname{len}(A) \operatorname{len}(C)$	000000000000000000000000000000000000000
	$\operatorname{GHASH}(H, A, C)$	000000000000000000000000000000000000000
	C	
	T	530f8afbc74536b9a963b4f1c4cb738b

	Variable	Value
	K	000000000000000000000000000000000000000
		000000000000000000000000000000000000000
	P	000000000000000000000000000000000000000
	IV	000000000000000000000000000000000000000
	H	dc95c078a2408989ad48a21492842087
	Y_0	000000000000000000000000000000000000000
Test Case 14	$E(K, Y_0)$	530f8afbc74536b9a963b4f1c4cb738b
	Y_1	000000000000000000000000000000000000000
	$E(K, Y_1)$	cea7403d4d606b6e074ec5d3baf39d18
	X_1	fd6ab7586e556dba06d69cfe6223b262
	$\operatorname{len}(A) \operatorname{len}(C)$	000000000000000000000000000000000000000
	$\operatorname{GHASH}(H, A, C)$	83de425c5edc5d498f382c441041ca92
	C	cea7403d4d606b6e074ec5d3baf39d18
	<i>T</i>	d0d1c8a799996bf0265b98b5d48ab919

	X7 • 11	X7 1
	Variable	Value
	K	feffe9928665731c6d6a8f9467308308
	_	feffe9928665731c6d6a8f9467308308
	P	d9313225f88406e5a55909c5aff5269a
		86a7a9531534f7da2e4c303d8a318a72
		1c3c0c95956809532fcf0e2449a6b525
		b16aedf5aa0de657ba637b391aafd255
	IV	cafebabefacedbaddecaf888
	H	acbef20579b4b8ebce889bac8732dad7
	Y_0	cafebabefacedbaddecaf8880000001
	$E(K, Y_0)$	fd2caa16a5832e76aa132c1453eeda7e
	Y_1	cafebabefacedbaddecaf8880000002
	$E(K, Y_1)$	8b1cf3d561d27be251263e66857164e7
	Y_2	cafebabefacedbaddecaf8880000003
Test Case 15	$E(K, Y_2)$	e29d258faad137135bd49280af645bd8
lest Case 15	Y_3	cafebabefacedbaddecaf8880000004
	$E(K, Y_3)$	908c82ddcc65b26e887f85341f243d1d
	Y_4	cafebabefacedbaddecaf8880000005
	$E(K, Y_4)$	749cf39639b79c5d06aa8d5b932fc7f8
	X_1	fcbefb78635d598eddaf982310670f35
	X_2	29de812309d3116a6eff7ec844484f3e
	X_3	45fad9deeda9ea561b8f199c3613845b
	X_4	ed95f8e164bf3213febc740f0bd9c6af
	len(A) len(C)	000000000000000000000000000000000000000
	GHASH(H, A, C)	4db870d37cb75fcb46097c36230d1612
	C	522dc1f099567d07f47f37a32a84427d
		643a8cdcbfe5c0c97598a2bd2555d1aa
		8cb08e48590dbb3da7b08b1056828838
		c5f61e6393ba7a0abcc9f662898015ad
	T	b094dac5d93471bdec1a502270e3cc6c

	Variable	Value
	K	feffe9928665731c6d6a8f9467308308
		feffe9928665731c6d6a8f9467308308
	P	d9313225f88406e5a55909c5aff5269a
		86a7a9531534f7da2e4c303d8a318a72
		1c3c0c95956809532fcf0e2449a6b525
		b16aedf5aa0de657ba637b39
	A	${\tt feedfacedeadbeeffeedfacedeadbeef}$
		abaddad2
	IV	cafebabefacedbaddecaf888
	H	acbef20579b4b8ebce889bac8732dad7
	Y_0	cafebabefacedbaddecaf 8880000001
	$E(K, Y_0)$	fd2caa16a5832e76aa132c1453eeda7e
	X_1	5165d242c2592c0a6375e2622cf925d2
	X_2	8efa30ce83298b85fe71abefc0cdd01d
	Y_1	cafebabefacedbaddecaf8880000002
Test Case 16	$E(K, Y_1)$	8b1cf3d561d27be251263e66857164e7
1000 0000 10	Y_2	cafebabefacedbaddecaf8880000003
	$E(K, Y_2)$	e29d258faad137135bd49280af645bd8
	Y_3	cafebabefacedbaddecaf8880000004
	$E(K, Y_3)$	908c82ddcc65b26e887f85341f243d1d
	Y_4	cafebabefacedbaddecaf8880000005
	$E(K, Y_4)$	749cf39639b79c5d06aa8d5b932fc7f8
	X_3	abe07e0bb62354177480b550f9f6cdcc
	X_4	3978e4f141b95f3b4699756b1c3c2082
	X_5	8abf3c48901debe76837d8a05c7d6e87
	X_6	9249beaf520c48b912fa120bbf391dc8
	len(A) len(C)	000000000000000000000000000000001e0
	GHASH(H, A, C)	8bd0c4d8aacd391e67cca447e8c38f65
	C	522dc1f099567d07f47f37a32a84427d
		643a8cdcbfe5c0c97598a2bd2555d1aa
		8cb08e48590dbb3da7b08b1056828838
	Т	c5f61e6393ba7a0abcc9f662
	1	76fc6ece0f4e1768cddf8853bb2d551b

		
	Variable	Value
	K	feffe9928665731c6d6a8f9467308308
		feffe9928665731c6d6a8f9467308308
	P	d9313225f88406e5a55909c5aff5269a
		86a7a9531534f7da2e4c303d8a318a72
		1c3c0c95956809532fcf0e2449a6b525
		b16aedf5aa0de657ba637b39
	A	feedfacedeadbeeffeedfacedeadbeef abaddad2
	IV	cafebabefacedbad
	IV H	acbef20579b4b8ebce889bac8732dad7
	N_1	90c22e3d2aca34b971e8bd09708fae5c
	$len({}) len(IV)$	000000000000000000000000000000000000000
	Y_0	0095df49dd90abe3e4d252475748f5d4
	$E(K, Y_0)$	4f903f37fe611d454217fbfa5cd7d791
	$L(\mathbf{R}, \mathbf{R}_0)$ X_1	5165d242c2592c0a6375e2622cf925d2
	X_2	8efa30ce83298b85fe71abefc0cdd01d
	Y_1	0095df49dd90abe3e4d252475748f5d5
Test Case 17	$E(K, Y_1)$	1a471fd432fc7bd70b1ec8fe5e6d6251
	Y_2	0095df49dd90abe3e4d252475748f5d6
	$E(K, Y_2)$	29bd481e1ea39d20eb63c7ea118b1792
	Y_3	0095df49dd90abe3e4d252475748f5d7
	$E(K, Y_3)$	e2898e46ac5cada3ba83cc1272618a5d
	Y_4	0095df49dd90abe3e4d252475748f5d8
	$E(K, Y_4)$	d3c6aefbcea602ce4e1fe026065447bf
	X_3	55e1ff68f9249e64b95223858e5cb936
	X_4	cef1c034383dc96f733aaa4c99bd3e61
	X_5	68588d004fd468f5854515039b08165d
	X_6	2378943c034697f72a80fce5059bf3f3
	len(A) len(C)	00000000000000a00000000000001e0
	$\operatorname{GHASH}(H, A, C)$	75a34288b8c68f811c52b2e9a2f97f63
	C	c3762df1ca787d32ae47c13bf19844cb
		af1ae14d0b976afac52ff7d79bba9de0
		feb582d33934a4f0954cc2363bc73f78
		62ac430e64abe499f47c9b1f
	<i>T</i>	3a337dbf46a792c45e454913fe2ea8f2

	Variable	Value
	K	feffe9928665731c6d6a8f9467308308
		feffe9928665731c6d6a8f9467308308
	P	d9313225f88406e5a55909c5aff5269a
		86a7a9531534f7da2e4c303d8a318a72
		1c3c0c95956809532fcf0e2449a6b525
		b16aedf5aa0de657ba637b39
	A	feedfacedeadbeeffeedfacedeadbeef
		abaddad2
	IV	9313225df88406e555909c5aff5269aa
		6a7a9538534f7da1e4c303d2a318a728
		c3c0c95156809539fcf0e2429a6b5254
		16aedbf5a0de6a57a637b39b
	H	acbef20579b4b8ebce889bac8732dad7
	$\overline{N_1}$	0bfe66e2032f195516379f5fb710f987
	N_2	f0631554d11409915feec8f9f5102aba
	N_3	749b90dda19a1557fd9e9fd31fed1d14
	N_4	7a6a833f260d848793b327cb07d1b190
	$len(\{\}) len(IV) $	00000000000000000000000000000000000000
	Y_0	0cd953e2140a5976079f8e2406bc8eb4
	$E(K, Y_0)$	71b54d092bb0c3d9ba94538d4096e691
Test Case 18	X_1	5165d242c2592c0a6375e2622cf925d2
	X_2	8efa30ce83298b85fe71abefc0cdd01d
	Y_1	0cd953e2140a5976079f8e2406bc8eb5
	$E(K, Y_1)$	83bcdd0af41a551452047196ca6b0cba
	Y_2	0cd953e2140a5976079f8e2406bc8eb6
	$E(K, Y_2)$	68151b79baea93c38e149b72e545e186
	Y_3	0cd953e2140a5976079f8e2406bc8eb7
	$E(K, Y_3)$	13fccf22159a4d16026ce5d58c7e99fb
	Y_4	0cd953e2140a5976079f8e2406bc8eb8
	$E(K, Y_4)$	132b64628a031e79fecd050675a64f07
	X_3	e963941cfa8c417bdaa3b3d94ab4e905
	X_4	2178d7f836e5fa105ce0fdf0fc8f0654
	X_5	bac14eeba3216f966b3e7e011475b832
	X_6	cc9ae9175729a649936e890bd971a8bf
	len(A) len(C)	00000000000000a000000000000001e0
	GHASH(H, A, C)	d5ffcf6fc5ac4d69722187421a7f170b
	C	5a8def2f0c9e53f1f75d7853659e2a20
	-	eeb2b22aafde6419a058ab4f6f746bf4
		0fc0c3b780f244452da3ebf1c5d82cde
		a2418997200ef82e44ae7e3f
	T	a44a8266ee1c8eb0c8b5d4cf5ae9f19a
		· · · · · · · · · · · · · · · · · · ·