

National Cultural Facilities

1.National Theatres

http://www.ntj.jac.go.jp/

National Theatre of Japan and National Engei Hall

Mainly aiming at the preservation and promotion of traditional art performances, it makes effort to release them as original form. It also trains successors' conducts research, collects information.



4-1 Hayabusa-cho, Chiyoda-ku, Tokyo 102-8656

Tel: 03-3265-7411

Performance Schedule in the FY 2007

Kabuki performances
4 performances 94 times

Bunraku performances 4 performances 132 times

Nihon Buyo (Traditional Japanese Dance performances)
4 performances 7 times

Hogaku (Traditional Japanese Music performances)
4 performances 6 time
Gaqaku (Japanese Court Music)

2 performances 2 times
Syomyo (Japanese Buddhist Chant)
1 performance 1 times

Japanese Folk performances
3 performances
7times

Engei performances 59 performances 286 times

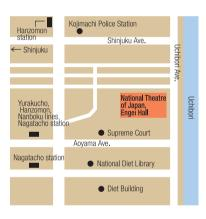
Special programmes

2 performances 3 times
Kabuki performances for Beginners
3 performances 107 times

Bunraku performances for Beginners, 1performance 24 times

5-min. walk from Hanzomon subway station (Hanzomon line)

10-min. walk from Nagatacho subway station (②④exit Yurakucho, Hanzomon or Nanboku line) Large Theatre 1,610seats
Small Theatre 590seats
National Engei Hall 300 seats
Traditional Performing Arts
Information Centre



National Noh Theatre

Aiming at dissemination of Noh and getting new spectrum of people as audiences, it holds performances of Noh and Kyogen. It also trains successors, make investigation, and collects materials



4-18-1 Sendagaya, Shibuya-ku, Tokyo 151-0051 Tel: 03-3423-1331

Performance Schedule in the FY 2007

Regular Performances
24 times

Popular Noh Performances 13 performances 13 times
Special programmes of Noh Performances 13 performances 15 times
Noh performance for Beginners

1 performance 10 times





5min. walk from Sendagaya station (JR line) 5min. walk from Kokuritu Kyogijyo subway station A4 exit(Oedo line)

National Bunraku Theatre

Mainly Ningyo Jyoruri is staged. The performance aims to preserve and pass the arts in the Kyoto-Osaka area to the next generation. The theatre also conducts training for successors, investigation, and collecting materials.



753 seats
159 seats

Performance Schedule in the FY2007

Bunraku performances		
4 performances	189 times	
Nihon Buyo (Traditional Japanese Dano	ce performances)	
1 performance	2 times	
Hogaku (Traditional Japanese Music performances)		
1 performance	1 time	
Engei performances		
8 performances26 tii	mes	
Bunraku performances Beginners		
1 performance	32 times	
Special programmes		
2 performances	2 times	



1-min walk from Nipponbashi subway station (②exit Sakaisuji, Sennichimase, Kintetsu line)

1-12-10 Nipponbashi, Chuo-ku, Osaka-shi, Osaka 542-0073 Tel: 06-6212-2531

National Theatre Okinawa http://www.nt-okinawa.or.jp/

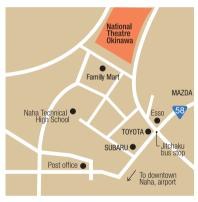
It aims to become the base of exchange with Asia-Pacific region through traditional culture. It shows Okinawa's traditional arts such as Kumiodori, conducts training successors and investigation, and collects materials.



Large Theatre	632 seats
Small Theatre	255 seats

Performance Schedule in the FY2007

Regular performances	
22 performances	25 times
Special programmes	
7 performances	13 times
Research performance	
1 performance	1 time



By Bus: 10 min. walk from Jitchaku bus stop By Taxi: 30 min. from Naha airport

4-14-1 Jitchaku, Urasoe-shi, Okinawa 901-2122 Tel: 098-871-3311

New National Theatre, Tokyo http://www.nntt.jac.go.jp/

It aims to disseminate modern theatrical performances, and presents performances, such as opera, ballet, drama, etc. It also conducts training for successors of modern theatrical arts, investigation, and collects materials.



Opera House 1,814 seats
Playhouse 1,038 seats
The Pit 468 seats
Stage Set & Design Centre

Performance Schedule in the FY2007

Opera	10 performances	50 times
Ballet	5 performances	26 times
Contemporary Dance		
	5 performances	21 times
Drama	8 performances	117 times
Opera for Beginners		
	2 performances	12 times



1 min. walk from the central exit of Hatsudai station(Keio new line, which sharing trackage with Toei-Shinjuku line)

By car: Parking lot is available for about 860 cars. At the intersection of Yamate Avenue and Koshu Road. Near the off-ramp of the Metropolitan Expressway No.4

1-1-1 Hon-machi, Shibuya-ku, Tokyo 151-0071 Tel: 03-5351-3011

2. National Museums of Art

The National Museum of Modern Art, Tokyo http://www.momat.go.jp/

The National Museum of Modern Art, Tokyo opened in 1952, and was the first national museum of fine arts. It collects, houses, exhibits, and researches works of modern and contemporary art, films, and other relevant materials

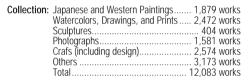
In addition to the Art Museum, the Crafts Gallery (opened in 1977), National Film Center (opened in 1970), and National Film Center Sagamihara Annex (opened in 1986) have been established.



Hours: 10:00AM-5:00PM (last admission: 4:30PM) Extended 10:00AM-8:00PM (last admission: 7:30PM) hours Extended hours apply only to the Museum on

Closed: Every Monday (or the following day if a national During replacement, New year's period (Art Museum: Dec. 25, 2007 – Jan.1, 2008, Crafts Gallery: Dec 29, 2007 – Jan.1, 2008)

Number of 998,000 (as of fiscal 2006, including visitors to visitors: the National Film Center)



Art Museum

3-1 Kitanomaru Koen, Chiyoda-ku, Tokyo 102-8322

Tel: 03-3214-2561

Crafts Gallery

1-1 Kitanomaru Koen Chiyoda-ku, Tokyo 102-0091

Tel: 03-3211-7781 National Film Center

3-7-6, Kyobashi, Chuo-ku, Tokyo 104-0031

Tel: 03-3561-0823 Sagamihara Anney

3-1-4, Takane, Sagamihara-shi, Kanagawa 229-0021

Tel: 042-758-0128



Art Museum



Craft Gallery

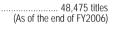
(National Film Center)

Hours: Cinema 1/ Tue-Fri: 3:00PM, 7:00PM /Weekends& public holidays: 1:00PM, 4:00PM Cinema2/ Used for various programs Exhibition Gallery/ Tue-Sun :11:00AM-6:30PM (last admission: 6:00PM)

Closed: Every Monday

During preparations for a new show New Year's period (Dec.28, 2007-Jan.4, 2008)

.... 48,475 titles





National Film Center



3 min. walk from 1bExit of Takebashi subway station (Tozai line), or a 10 min. walk to the Crafts Gallery



1-min. walk from Exit1 of Kyobashi subway station(Ginza line) 1-min. walk from Exit A4 of Takaracho subway station(Toei-Asakusa line

10-min, walk from Yaesu-minami exit of JR Tokyo station

The National Museum of Modern Art, Kyoto http://www.momak.go.jp/

Established in 1963 as the Kyoto Annex Museum of the National Museum of Modern Art, Tokyo, this museum became independent in 1967 and was renamed The National Museum of Modern Art, Kyoto. Its original building underwent renovation and the present building opened in October of 1986.

The museum collects, houses, exhibits, and researches artworks and other materials related to modern art.



Hours: 9:30AM-5:00PM (last admission: 4:30PM) Extended 9:30AM-8:00PM (last admission: 7:30PM) hours: Extended hours only apply on August 16 (Thurs.) and Fridays from April 27 to September 14 during special exhibitions.

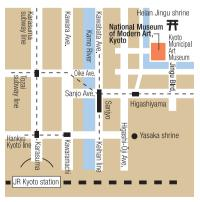
Closed: Every Monday (or the following day if a national holiday falls on a Monday) New Year's period(Dec 25-Jan4)

Number of 724,000 (as of FY2006)

visitors:

Collection: Japanese and Western Paintings...1,359 works Watercolors, Drawings, and Prints 2,821 works Sculptures.....98 works Sculptures.....Photographs.....1 1,693 works Crafts (including design)......2,050 works
 Others
 607 works

 Total
 8,628 works
 Total..... (As of the end of FY2006)



5-min. walk from Higashiyama Station of Kyoto City subway Tozai Line

Okazaki Enshoji-cho, Sakyo-ku, Kyoto 606-8344 (Within Okazaki Park) Tel: 075-761-4111

The National Museum of Western Art http://www.nmwa.go.jp/

This museum was established in April of 1959, upon the occasion of the return of the Matsukata Collection to Japan, and its Main Building opened two months later in June. The facilities have since been expanded by the addition of a new wing in November of 1979 and special exhibition wing in December of 1997.

This museum collects, houses, exhibits, and research results and other materials concerning Western art including those in the Matsukata Collection returned by the French Government.



Hours: 9:30AM-5:30PM (last admission:5:00PM): from the spring thematic exhibition's first day until the autumn thematic exhibition's closing day

Extended hours: days

9:30AM-8:00PM (last admission:7:30PM)

Closed: Extended hours apply only on Fridays only

Every Monday (or the following day if a national

9:30AM-5:00PM(last admission:4:30PM): Other

holiday falls on a Monday)

Number of visitors: New Year's period (Dec 28-Jan 1)

Collection: 612,000 (as of FY2006)

Western Painting	JS	368 works
Watercolors, Drawin	igs, and Prints	3,853 works
Sculptures		101 works
Crafts (including		
Others		166 works
Total		
	(As of the e	end of FY2005)

Tokyo Met. Art Museum

Fountain Tokyo Nat'l Museum

Fountain Tokyo Nat'l Museum

Tokyo Met. Festival Hall

Veno no Mori Art Museum

Veno no Mori Art Museum

To Okachimachi

Park Exit

Ueno station

Ueno subway station(Hibiya& Ginza line)

1 min. walk from JR Ueno station 7 min. walk from Keisei Ueno station 8 min. walk from Ueno subway station (Ginza, Hibiya line)

7-7 Ueno-Koen, Taito-ku, Tokyo 110-0007 Tel: 03-3838-5131

The National Museum of Art, Osaka http://www.nmao.go.jp/



4-2-55, Nakanoshima, Kita-ku, Osaka 530-0005 Tel: 06-6447-4680

Founded in 1977, the National Museum of Art, Osaka, utilizes the building and facilities of the Expo Museum of Fine Arts built for the 1970 World Exposition. It moved to Nakanoshima, the central district of Osaka, in November, 2004. This museum collects, houses, exhibits, and research results and other materials related to fine arts that are necessary for illuminating the relations between the development of fine arts in Japan and the rest of the world.

Hours: Hours: 10:00AM-5:00PM (last admission:4:30PM)

Closed: Every Monday (or the following day if a national holiday falls on a Monday) New Year's period (Dec.28 – Jan. 4)

Number of visitors: 515,000 (as of FY2006)

Collec

tion:	Japanese and Western Paintin	gs5	45 works
	Watercolors, Drawings, and Pr	ints 2,8	60 works
	Sculptures	2	57 works
	Photographs		
	Crafs (including design)		
	Others	5	50 works
	Total	5,7	53 works
		(As of the end of	FY2006



10-min. walk from Higobashi station (Yotsubashi subway line) 15-min. walk from Yodoyabashi station (Midosuji subway line or Keihan Railway) 10-min. walk from the Fukushima station (JR Osaka Loop line) or Shin-Fukushima station (JR Tozai line)

The National Art Center, Tokyo http://www.nact.jp/



7-22-2 Roppongi, Minato-ku, Tokyo 106-8558 Tel: 03-6812-9900

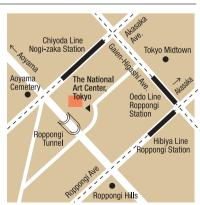
The National Art Center, Tokyo is the national government's fifth art institution to be organized under the umbrella of the Independent Administrative Institution National Museum of Art. It was established in Roppongi, Tokyo in July, 2006 and opened in January, 2007.

The National Art Center is a unique and innovative art exhibition facility: Instead of maintaining a permanent collection, it makes the most of a total of 14,000 square meters of exhibition space, the largest in Japan, and focuses on serving as a venue for various art exhibitions. The Center also promotes outreach activities through its educational programs, and the Art Library serves to collect and disseminate information related to art.

Hours: (For exhibitions organized by the Center) 10:00AM-6:00PM (last admission: 5:30PM) 10:00AM-8:00PM on Fridays during the exhibition period (last admission: 7:30PM) (For Artist associations' exhibition) 10:00AM-6:00PM

Closed: Every Tuesday (or the following day if a national holiday falls on a Tuesday) New Year's Period (Dec. 25, 2007 – Jan.8, 2008)

Number of visitors: 499,000 (FY2006)



Directly linked to Exit 6, Nogizaka Station (Tokyo Metro Chiyoda Line) 5-min walk from Exit 4a, Roppongi Station (Tokyo Metro Hibiya Line) 4-min walk from Exit 7, Roppongi Station (Toei Oedo Subway Line)

3. National Museum

Tokyo National Museum http://www.tnm.jp/

This museum was launched as Japan's first museum on 1871, following an exposition held at the Confucian temple named Daiseido in Yushima, Tokyo. Named the Imperial Museum in 1889, it was renamed the Tokyo National Museum in 1952.

As Japan's most comprehensive national museum, the Tokyo National Museum collects, houses, and holds a public exhibition of artworks, archeological artifacts, and other tangible cultural properties of the East Asian region, with a focus on Japan. It also gathers books on fine arts, stone rubbings, photographs and other materials, makes such materials accessible to researchers, and also conducts associated research, training, and public education programs.



13-9 Ueno Koen, Taito-ku, Tokyo 110-8712 Tel: 03-3822-1111

Hours: 9:30AM-5:00PM (last admission: 4:30PM)

Extended hours 9:30AM-8:00PM (last admission : 7:30PM; only on Fridays during special exhibitions) 9:30AM-6:00PM (last admission: 5:30PM; only on Saturday, Sunday, and national

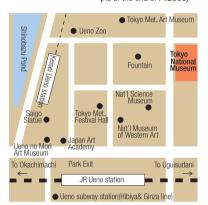
holidays from April to September)

Closed: Mondays (if a Monday is a national or other holiday, the museum opens that Monday and closes on the following Tuesday), New Year's Period(Dec. 28-Jan. 1, 4)

*The museum is open in principle during Golden Week and Bon Festival (Aug. 13-15).

Number of visitors: 1,414,000 (as of FY2006)

Collection:	Paintings	11,498 works
	Books, Manuscripts, and Historical Documents	22,973 works
	Sculptures	1,236 works
	Sculptures' Archaeological Items	28,594 articles
	Crafts	30,311 works
	East Asian Art and Archaeological Items	18,226 works
	Others	1,596 works
	Total	114,434 works
		(As of the end of FY2006)



15 min. walk from JR Ueno station, 15 min. walk from Keisei Ueno station, and 14 min. walk from subway Ueno station of Ginza or Hibiya lines

Kyoto National Museum http://www.kyohaku.go.jp/

The Kyoto National Museum first opened in 1897 as the Kyoto Imperial Museum, after a decision was made in 1889 to establish an imperial museum in Kyoto. It was donated to the city to commemorate the marriage of the Crown Prince and renamed the Kyoto Imperial Gift Museum in 1924. In 1952, the jurisdiction of the museum was returned the national government and given its current name.

The Kyoto National Museum exhibits, houses, and collects works of art and historical artifacts from temples and shrines in the Kyoto area, focusing primarily on objects made in the early capital from the Heian to Edo periods. It also conducts research related to its collection and exhibitions. The Conservation Center for Cultural Properties on the museum grounds was established for the conservation, restoration, and replication of National Treasures and Important Cultural Properties.



527 Chayamachi, Higashiyama-ku, Kyoto 605-1151 Tel: 075-541-1151

Hours: 9:30AM-5:00PM (last admission : 4:30PM)
Extended hours: Extended hours during special exhibition
Fridays 9:30AM-8:00PM (last admission: 7:30PM)
Other days 9:30AM-6:00PM (last admission: 5:30PM)

Closed: Every Monday (if a Monday is a national or other holiday, the museum opens that Monday and closes on the following Tuesday)

New Year's period

Number of visitors: 557,000 (As of FY2006)

C.

Collection:	Paintings	3,904 works
	Books, Manuscripts, and Historical Documents	2,577 works
	SculptureArchaeological Items	382 works
	Archaeological Items	1,137 articles
	Crafts	4,451 works
	Others	
	Total	12,504 works
	(As of the end of FY2006)	




Station (Keihan Railway)
1-min. walk from the
Hakubutstukan & Sanjusangendo
bus stop of the 206 or 208 bus
that leaves the D2 bus stop in front
of Kyoto station (JR or Kintetsu line)

7-min. walk east from Shichijo

Nara National Museum http://www.narahaku.go.jp/

After the decision to establish an imperial museum in Nara was reached in 1559, the Nara Imperial museum opened in 1895. It adopted its present name of Nara National Museum in 1952.

The museum collects and houses cultural properties with a focus on Buddhist art, holds public exhibitions and conducts research. It has an attached facility where cultural properties are restored and preserved, and replicas of cultural properties are produced. In addition to its Permanent Collection Exhibition featuring masterpieces of Buddhist art, the museum holds Special Exhibitions, the Shosoin Exhibition, Special Displays, and other exhibitions open to the public.



50 Noborioji-cho Nara-shi 630-8213

Tel: 0742-22-7771

Hours: 9:30AM-5:00PM (last admission: 4:30PM)
Extended hours: 9:30AM-7:00PM (last admission: 6:30PM) on Fridays from last Friday of April to last Friday of October, on the second Monday of January, and on the Feb.3, Mar.12, Aug.15, and Dec.17

Closed: Every Monday (if a Monday is a national or other holiday, the museum opens that Monday and closes on the following Tuesday)
New Year's period (Dec.28 – Jan.1)

Number of visitors: 478,000 (As of FY2006)

Collection	Paintings	858 works
	Books, Manuscripts, and Historical Documen	ts467 works
	Sculptures	
	Archaeological Items	944 articles
	Crafts	
	Others	
	Total	3,747 works
		(as of the end of EV2006)



15-min walk from Kintetsu Nara Station

1-min. walk from the Himuro Shrine &National Museum bus stop of the Nara Kotsu bus that makes a loop within Nara City

Kyushu National Museum http://www.kyohaku.com.pr/

Opened on Oct.16, 2005. Adopting a new approach of "interpreting the formation of Japanese culture from the perspective of Asian history, " this museum collects, exhibits, investigates, and researches cultural properties from the standpoint of the creation of Japanese culture through "exchange "with the greater Asian region from the Paleolithic age until the end of the Tokugawa period (1868)



4-7-2 Ishizaka, Dazaifu-shi, Fukuoka 818-0118 Tel: 092-918-2841

Hours: 9:30AM-5:00PM (last admission: 4:30PM)

Closed: Mondays (if a Monday is a national holiday, the museum opens that

Monday and closes on the following Tuesday)

Number of visitors: Number of visitors 1,193,000 (as of FY2006)

 Collection: Paintings
 274 works

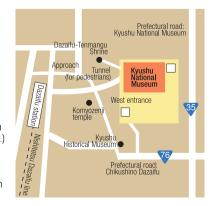
 Books, Manuscripts, and Historical Documents
 254 works

 66 works
 65 works

 861 works 119 works (as of the end of FY2006)



JR line: From Hakata station, take the Kagoshima Honsen to Futsukaichi station (15min.) then take a taxi (15min.)

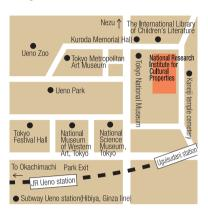


National Research Institute for Culural Properties, Tokyo http://www.kokken.go.jp/



13-43 Ueno-Koen, Taito-ku, Tokyo 110-8713 Tel: 03-3823-2241 The Institute is engaged in surveys and research primarily on Japanese and Oriental fine and performing arts, scientific investigation regarding the conservation of cultural properties, and research on the development of conservation materials and techniques.

10-min. walk from Ueno or Uguisudani station of JR line. 15 min. walk from Ueno subway station (Ginza or Hibiya line), 20-min. walk from Keisei-Ueno station of Keisei line. 15-min. walk from Nezu subway station (Chiyoda line)



National Research Institute for Cultural Properties, Nara http://www.nabunken.go.jp/



2-9-1 Nijo-cho, Nara-shi, Nara 630-8577 Tel: 0742-34-3931 The Institute is engaged in surveys and research on historical artifacts, works of fine art, and architectural structures, and in excavation and research of the ruins of Heijokyo and Asuka-Fujiwara palaces



10-min. walk from Yamato-Saidaiji station of Kintetsu line.

4. National Cultural Facilities

$National\ Institute\ for\ Japanese\ Language \\ \qquad \text{http://www.kokken.go.jp/}$



10-2 Midori-cho, Tachikawa-shi, Tokyo 190-8561 Tel: 042-540-4300 The Institute conducts scientific investigations and research concerning the Japanese language, its role in the daily lives of Japanese people, and Japanese education for non-Japanese.

5-min. walk from Takamatsu station of Tokyo Tama Intercity Monorail By bus:1-min.walk from "Jichidaigakko/Kokuritsu Kokugo Kenkyusho"(Local Autonomy Cellege/The National Institute for Japanese Language)

National Institute for Japanese Language) (2nd gate of bus terminal from North Exit of Tachikawa station)

