Waves of Leaves Shawl



All patterns are for personal use only. One copy permitted for personal use only. No further duplication permitted without expressed written consent from the author. For more information email malcolmandmarcus@gmail.com.

Waves of Leaves Shawl

Materials:

Yarn: Prism Merino Mia, 2 skeins.

Needle: size 6 circular needle, at least 24 inches

long.

Tapestry/yarn needle.

Finished size: approx 55 inches wide, by 22 inches

long

Key:

Yo: yarn over

K2tog: knit two stitches together

Skp: slip one stitch knitwise, knit one, pass slipped stitch

over

S2kp: slip 2 stitches knitwise, knit one, pass slipped

stitches over

Sk2p: slip 1 stitch purlwise, knit 2 stitches, pass slipped

stitch over

Instructions:

CO 7 sts.

Foundation Rows:

Row 1: k2, yo, k1, yo, k1, place marker, yo, k1, yo, k2.

Row 2 and all even rows: k2, p to last 2 sts, k2

Row 3: k2,* yo, k3, yo*, k1, repeat from * to *, k2.

Row 5: k2, *yo, k5, yo*, k1, repeat from * to *, k2.

Row 7: k2, *yo, k7, yo*, k1, repeat from * to *, k2.

Row 9: k2, *yo, k9, yo*, k1, repeat from * to *, k2.

Row 11: k2, *yo, k11, yo*, k1, repeat from * to *, k2.

Row 13: k2, *yo, k13, yo*, k1, repeat from * to *, k2.

Row 15: k2, *yo, k15, yo*, k1, repeat from * to *, k2.

Row 17: k2, *yo, k17, yo*, k1, repeat from * to *, k2.

Row 19: k2, yo, k5, yo, k3, s2kp, yo, k8, yo, k1, yo, k8,

yo, s2kp k3, yo, k5, yo, k2.

Row 21: k2, yo, k7, yo, k2, s2kp, k5, yo, k4, yo, k1, yo,

k4, yo, k5, s2kp, k2, yo, k7, yo, k2.

Beginning Pattern:

Row 1: k2, yo, k2tog, k4, yo, k3, yo, k1, s2kp, k4, yo, k3, yo, k1, skp, yo, k1, yo, k2tog, k1, yo, k3, yo, k4, s2kp, k1,

yo, k3, yo, k4, skp, yo, k2.

Row 3: k2, yo, k1, k2tog, k3, yo k5, yo, sk2p, k3, yo, k5, yo, skp, k1, yo, k1, yo, k1, k2tog, yo, k5, yo, k3, sk2p, yo, k5, yo, k3, skp, k1, yo, k2.

Row 5: k2, yo, k2, k2tog, k2, yo, k1, yo, k5, s2kp, k2, yo, k1, yo, k5, skp, k2, yo, k1, yo, k2, k2tg, k5, yo, k1, yo, k2, s2kp, k5, yo, k1, yo, k2, skp, k2, yo, k2.

Row 7: k2, yo, k1, yo, skp, k2tog, k1 yo, k3, yo, k4, s2kp, k1, yo, k3, yo, k4, skp, k2tog, yo, k1, yo, k1, yo, k1, yo, skp, k2tog, k4, yo, k3, yo, k1, s2kp, k4, yo, k3, yo, k1, skp, k2tog, yo, k1, yo, k2.

Row 9: k2, yo, k1, yo, k1, skp, k2tog, yo, k5, yo, k3, s2kp yo, k5, yo, k3, skp, k2tog, k1, yo, k1, yo, k1, yo, k1, yo, k1, yo, k1, skp, k2tog, k3, yo, k5, yo, s2kp, k3, yo, k5, yo, skp, k2tog, k1, yo, k1, yo, k2.

Row 11: k2, yo, k1, yo, k2, skp, k2tog, k5, yo, k1, yo, k2, s2kp, k5, yo, k1, yo, k2, skp, k2tog, k2, yo, k1, yo, k1, yo, k1, yo, k2, skp, k2tog, k2, yo, k1, yo, k5, s2kp, k2tog, k2, yo, k1, yo, k5, skp, k2tog, k2, yo, k1, yo, k2.

Row 13: k2, yo, k3, yo, k1, skp, k2tog, k4, yo, k3, yo, k1, s2kp, k4, yo, k3, yo, k1, skp, k2tog, k3, yo, k1, yo, k1, yo, k1, yo, k3, skp, k2tog, k1, yo, k3, yo, k4, s2kp, k1, yo, k3, yo, k4, k2tog, skp, k1, yo, k3, yo, k2.

Row 15: k2, yo, k5, yo, skp, k2tog, k3, yo, k5, yo, s2kp, k3, yo, k5, yo, skp, k2tog, k3, yo, k2, yo, k1, yo, k2, yo, k3, skp, k2tog, yo, k5, yo, k3, s2kp, yo, k5, yo, k3, skp, k2tog, yo, k5, yo, k2.

Row 17: k2, yo, k1, yo, k5, skp, k2tog, k2, yo, k1, yo, k5, s2kp, k2, yo, k1, yo, k5, skp, k2tog, k2, yo, k4, yo, k1, yo, k4, yo, k2, skp, k2tog, k5, yo, k1, yo, k2, s2kp, k2tog, k5, yo, k1, yo, k2, skp, k2tog, k5, yo, k1, yo, k2.

Row 19: k2, yo, k3, yo, k4, skp, k2tog, k1, yo, k3, yo, k4, s2kp, k1, yo, k3, yo, k4, skp, k2tog, k1, yo, k6, yo, k1, skp, k2tog, k4, yo, k3, yo, k1, s2kp, k4, yo, k3, yo, k1, s2kp, k4, yo, k3, yo, k1, skp, k2tog, k4, yo, k3, yo, k2.

Row 21: k2, yo, k5, yo, k3, skp, k2tog, yo, k5, yo, k3, s2kp, yo, k5, yo, k3, skp, k2tog, yo, k8, yo, k1, yo, k8, yo, skp, k2tog, k3, yo, k5, yo, s2kp, k3, yo, k5, yo, skp, k2tog, k3, yo, k5, yo, k2.

Main Body Pattern:

Row 1: k2, yo, [k2tog, k5, yo,(k1, yo, k2, s2kp, k5, yo) 3 times, k1, yo, k2, skp] yo, k1, yo, [k2tog, k2, yo, k1, (yo, k5, s2kp, k2, yo, k1) 3 times, yo, k5, skp], yo, k2.

Row 3: k2, yo, k1 ((k2tog, k4, yo, k1 (k2, yo, k1, s2kp, k4,

yo, k1) 3 times, k2, yo, k1, skp, k1)) yo, k1, yo ((k1, k2tog, k1, yo, k2, (k1, yo, k4, s2kp, k1, yo, k2) 3 times, k1, yo, k4, skp, k1)) yo, k2.

Row 5: k2, yo, [k2, k2tog, k3, yo, k2, (k3, yo, s2kp, k3, yo, k2) 3 times, k3, yo, skp, k2] yo, k1, yo, [k2, k2tog, yo, k3, (k2, yo, k3, s2kp, yo, k3) 3 times, k2, yo, k3, k2tog], k2, yo, k2.

Row 7: k2, yo, [k3, k2tog, k2, yo, k1, yo, k1, (k4, s2kp, k2, yo, k1, yo, k1) 3 times, k4, skp, k3] yo, k1, yo, [k3, k2tog, k4, (k1, yo,k1, yo, k2, s2kp, k4) 3 times, k1, yo, k1, yo, k2, skp, k3], yo, k2.

Row 9: k2, yo, [k4, k2tog, k1, yo, k3, yo, (k4, s2kp, k1, yo, k3, yo,) 3 times, k4, skp, k4,] yo, k1, yo, [k4, k2tog, k4, (yo, k3, yo, k1, s2kp, k4,) 3 times, yo, k3, yo, k1, skp, k4,] yo, k2.

Row 11: k2, yo, [k1, yo, k2, skp, k2tog, yo, k5, (yo, k3, s2kp, yo, k5,) 3 times, yo, k3, skp, k2tog, k2, yo, k1,] yo, k1, yo, [k1, yo, k2, skp, k2tog, k3, yo, (k5, yo, s2kp, k3, yo,) 3 times, k5, yo, skp, k2tog, k2, yo, k1,] yo, k2.

Row 13: k2, yo, [k3, yo, k1, skp, k2tog, k5, yo, (k1, yo, k2, s2kp, k5, yo,) 3 times, k1, yo, k2, skp, k2tog, k3, yo, k1,] yo, k1, yo, [k1, yo, k3, skp, k2tog, k2, yo, k1, (yo, k5, s2kp, k2, yo, k1,) yo, k5, skp, k2tog, k1, yo, k3,] yo, k2. Row 15: k2, yo, [k5, yo, skp, k2tog, k4, yo, k1, (k2, yo, k1, s2kp, k4, yo, k1,) 3 times, k2, yo, k1, skp, k2tog, k4, yo, k1,] yo, k1, yo, [k1, yo, k4, skp, k2tog, k1, yo, k2, (k1, yo, k4, s2kp, k1, yo, k2,) 3 times, k1, yo, k4, skp, k2tog, yo, k5,] yo, k2.

Row 17: k2, yo, [k2, yo, k4, skp, k2tog, k3, yo, k2, (k3, yo, s2kp, k3, yo, k2,) 3 times, k3, yo, skp, k2tog, k3, yo, k3,] yo, k1, yo, [k3, yo, k3, skp, k2tog, yo, k3, (k2, yo, k3, s2kp, yo, k3,) 3 times, k2, yo, k3, skp, k2tog, k4, yo, k2,] yo, k2.

Row 19: k2, yo ((k2, yo, k5, skp, k2tog, k2, yo, k1, yo, k1, (k4, s2kp, k2, yo, k1, yo, k1) 3 times, k4, skp, k2tog, k2, yo, k5)) yo, k1, yo, ((k5, yo, k2, skp, k2tog, k4, (k1, yo, k1, yo, k2, s2kp, k4) 3 times, k1 yo, k1, yo, k2, skp, k2tog, k5, yo, k2)) yo, k2.

Row 21: k2, yo, [k4, yo, k4, skp, k2tog, k1, yo, k3, yo, (k4, s2kp, k1, yo, k3, yo,) 3 times, k4, skp, k2tog, k1, yo, k7,] yo, k1, yo, [k7, yo, k1, skp, k2tog, k4, (yo, k3, yo, k1, s2kp, k4,) 3 times, yo, k3, yo, k1, skp, k2tog, k4, yo, k4,] yo, k2.

Row 23: k2, yo ((k6, yo, k3, skp, k2tog, yo, k5, (yo, k3, s2kp, yo, k5) 3 times, yo, k3, skp, k2tog, yo,

k9)) yo, k1, yo ((k9, yo, skp, k2tog, k3,yo, (k5, yo, s2kp, k3, yo,) 3 times, k5, yo, skp,k2tog, k3,yo, k6)) yo, k2.

Rows 25 thru 48: Work the same as for rows 1-24 with the following changes to the odd rows:

K2, yo, k1, [work same, (work same) 5 times, work same] k1, yo, k1, yo, k1, [work same, (work same) 5 times, work same] k1, yo, k2.

Rows 49 thru 60: Work the same as for rows 1-11 with the following changes to the odd rows:

K2, yo, **k2**, [work same, (work same) **7 times**, work same] **k2**, yo, k1, yo, **k2**, [work same, (work same) **7 times**, work same] **k2**, yo, k2.

Edge Pattern:

Row 1: k2, yo, k1, yo, sk2p, repeat fr to last 2 stitches before center: skp, yo,k1, yo, k2tog,yo, sk2p, repeat fr to last 3 sts, k1, yo, k2

Row 3: k2, yo, k2, *yo, sk2p. Repeat fr * to last 2 stitches before center: k2, yo, k1. Yo, k2, *yo, sk2p. Repeat fr * to last 4 stitches, k2, yo, k2.

Row 5: k2 yo, k3, *yo, sk2p. Repeat fr * to last 4 stitches before center st: k3, yo. K1, yo, k3, *yo, sk2p. Repeat fr * to last 5 stitches: k3, yo, k2.

Row 7: k2, yo, k1, *yo, sk2p. Repeat fr * to last st before center st: k1, yo. K1, yo, k1, *yo, sk2p. Repeat fr * to last 3 stitches: k1, yo, k2.

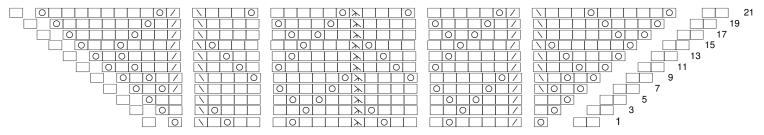
Row 9: k2, yo, k2, *yo, sk2p. Repeat fr * to last 3 stitches before center: k2, yo, k1. Yo, k2, *yo, sk2p. Repeat fr * to last 4 stitches, k2, yo, k2.

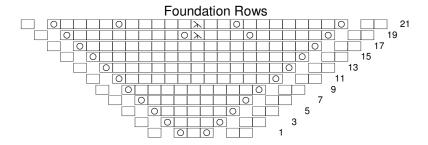
Row 11: k2 yo, k3, *yo, sk2p. Repeat fr * to last 4 stitches before center st: k3, yo. K1, yo, k3, *yo, sk2p. Repeat fr * to last 5 stitches: k3, yo, k2

Repeat rows 7-11 until edging measures approximately 3 inches.

Bind off loosely, weave in ends, block to shape.

Beginning Pattern

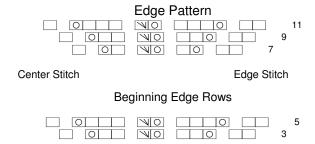




Key:			
	= knit	\Rightarrow = slip 2 sts knitwise, k1, pass slipped stitches over	$/ = k2 \log$
0	= yarn over	\square = slip 1 st knitwise, k1, pass slipped stitch over	= slip 1 purlwise, k2, pass slipped stitch over

IMPORTANT NOTES:

- 1. Both halves of the main body of this shawl are mirror images of each other. When you reach the center stitch, work the line of the chart backwards, reversing the k2tog and skp. Be sure to work the center stitch only once.
- 2. Work all even rows as follows: k2, p to last 2 sts, k2.
- 3. For rows 25-48 of Main Body Pattern, work chart the same as for rows 1-24, but insert a k1 at the *.
- 4. For rows 49-60 of Main Body Pattern, work chart the same as for rows 1-12, but insert a k2 at the *.
- 5. Both halves of the edge pattern are identical, work to center stitch and then repeat chart, being sure to move edge stitches to end of row and to not repeat the center stitch..



foundation row: k2, yo, k1, *yo, sk2p, repeat fr to last 2 stitches before center: skp, yo, **k1**, yo, k2tog, *yo, sk2p, repeat fr to last 3 sts, k1, yo, k2.

