

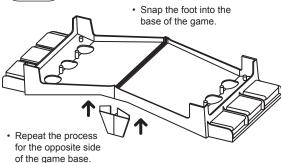
Introduced in the early 1970's, Gnip Gnop was a smash hit game for kids of all ages. Now it's back and better than ever. This game takes traditional ping pong and turns it inside out. Are you ready to Gnip Gnop?

Game Play: Begin with three balls of the same color in each player's court. One player yells go. Then, smash the buttons as fast as possible to send the balls flying through the divider into your opponent's court. The first player to get all six balls into the opponent's court wins the round. The first to win three rounds in a row wins the game.

Variation: Play by rounds and the first to win 10 rounds total wins the game. Take turns calling out the start of each round before you play.

Assembly Step 2

(2 base feet needed for this step) •



Assembly Step 4

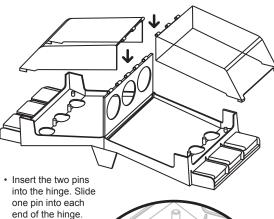
they fully

snap into

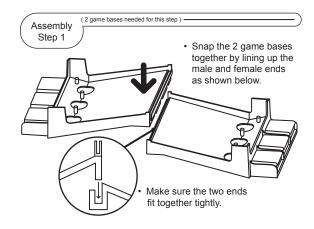
the hinge.

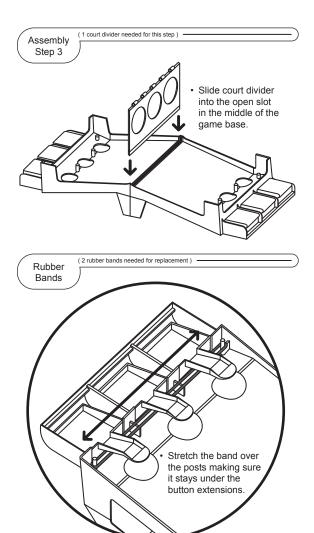
(2 covers & 2 hinge pins needed for this step)

Place the clear cover onto the game, lining up the hinge on the cover and the hinge on the court divider.



Press firmly so





· Over time the rubber bands in your game will wear down. To keep the balls flying at top speeds periodically change the rubber bands by taking off the old bands and sliding on new ones.



©2005 Fundex Games, Ltd. • P.O. Box 421309 • Indianapolis, IN 46242 MADE IN CHINA

Questions or comments? Write to us at the address above, call 1.800.486.9787 or email customerservice@fundexgames.com • www.fundexgames.com