## LINE SEIKI

# **EP** SERIES

### **MECHANICAL PRESET COUNTER**

- REVOLUTION TYPE
- **5 DIGITS DISPLAY, 1 LEVEL PRESET**
- DOUBLE SIDED INPUT SHAFT
- BUILT-IN MICROSWTICH
- EASY PRESETTING
- PUSH BUTTON RESET









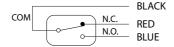
#### SPECIFICATIONS

Display	Count: 4.3 x 2.5mm (White on Black Background) / Preset: 3.0 x 1.6mm (Yellow on Black Background)
Preset Range	1 - 99999
Input/Count Method	Shaft rotation
Starting Torque	0.010N m (102gf-cm)
Count Speed	2000 revolution / min. max.
Output	Microswitch - Type 1C (AC250V 10A max.)
Reset	Push Button
Operating Temperature	-5°C - +40°C (Non-Freezing)
Operating Humidity	85%RH maximum (Non-Condensing)

#### WIRING

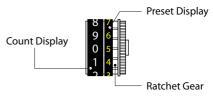
This counter has a built-in Microswitch. The leadwires of these can be seen at the back side of the counter.

The below diagram shows the corresponding microswitch connection with respect to the leadwire colors.



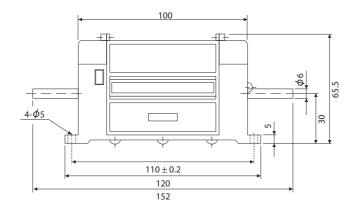
#### **SETTING THE PRESET VALUE**

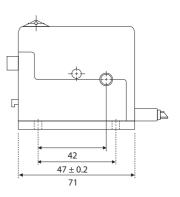
- Reset the counter by pushing the reset button. Make sure that the Count Display (White on Black background) is positioned to all "0".
- 2. Lift the cover of the counter.
- 3. To set the preset valuel, use the included plastic lever to move the Ratchet Gear by sliding it upward or downward.
- 4. The desired preset value, as displayed by the Preset Display, of the particular digit being set should be aligned with the "0" of the Count Display. See diagram below.
  - Do the same for the rest of the digits.
- 5. After the desired number is set, close the cover and reset the counter again by pushing the reset button.



#### **DIMENSIONS**

EP-15





This catalog was last revised Jun. 10, 2013.

\*Subject to change without prior notice.
All Rights Reserved, Copyright © 2013, LINE SEIKI CO., LTD.



Address: 37-7, Chuo-Cho, 2-Chome, Meguro-ku Tokyo 152-0001 JAPAN Contacts: Tel: +81-3-3716-5151 Fax: +81-3-3710-4552

Contacts: Tel: +81-3-3716-5151 Fax: +81-3-3710
E-mail: webtrade@line.co.jp
URL : http://www.lineseiki.com