

RY SERIES MARC SERIES MEASURING COUNTER

RY series

MWC series

DESCRIPTION

These measuring counters are suitable for measuring cloth, paper, etc. Rolling 1/3 meter (or yard) wheels make the counter additive or subtractive, and reset to zero can be done easily by knob. Both RY and MWC series can stand high speed of rotation. RY series are heavy duty type, and MWC is economy type.

ROTATION FOR ADDITIVE

RY series	RY-3:10-4(I)RY-3:10-5(I)RY-3:100-4(I)RY-3:100-5(I)))))))))))))))))))))))))))))))))))))))	RY-3:10-4(II)RY-3:10-5(II)RY-3:100-4(II)RY-3:100-5(II)))))) (Top-coming)
MWC series	MWC-3:1-5 (I) MWC-3:10-5 (I)	(Clockwise)	MWC-3:1-5 (II) MWC-3:10-5 (II)	(Anti-clockwise)

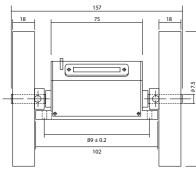
SPECIFICATIONS

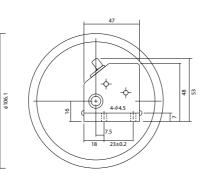
Models	Figures	Rotations for Additive	Unit of Measurements	Measuring Range	Maximum Count Speed	Starting Torque	Color of Figure	Weigth
RY-3:10-4 (I)	4	Top-going	0.1 meter (yard)	0.1 - 999.9m (yard)	300 meter (yard)/min	0.015N m(153gf-cm)	First figure is Vellow	680 g
RY-3:10-4 (II)	4	Top-coming	0.1 meter (yard)	0.1 - 999.9m (yard)	300 meter (yard)/min	0.015N m(153gf-cm)	First figure is Yellow on Black background.	680 g
RY-3:10-5 (I)	5	Top-going	0.1 meter (yard)	0.1 - 9999.9m (yard)	300 meter (yard)/min	0.015N m(153gf-cm)	Others are White on	730 g
RY-3:10-5 (II)	5	Top-coming	0.1 meter (yard)	0.1 - 9999.9m (yard)	300 meter (yard)/min	0.015N m(153gf-cm)	Black background.	730 g
RY-3:100-4 (I)	4	Top-going	0.01 meter (yard)	0.01 - 99.99m (yard)	30 meter (yard)/min	0.020N m(204gf-cm)	First and second	680 g
RY-3:100-4 (II)	4	Top-coming	0.01 meter (yard)	0.01 - 99.99m (yard)	30 meter (yard)/min	0.020N m(204gf-cm)	 Black background. Others are White on 	680 g
RY-3:100-5 (I)	5	Top-going	0.01 meter (yard)	0.01 - 999.99m (yard)	30 meter (yard)/min	0.025N m(255gf-cm)		730 g
RY-3:100-5 (II)	5	Top-coming	0.01 meter (yard)	0.01 - 999.99m (yard)	30 meter (yard)/min	0.025N m(255gf-cm)		730 g
MWC-3:1-5 (I)	5	Clockwise	1 meter (yard)	1 - 99999m (yard)	300 meter (yard)/min	0.015N m(153gf-cm)		545 g
MWC-3:1-5 (II)	5	Anti-clockwise	1 meter (yard)	1 - 99999m (yard)	300 meter (yard)/min	0.015N m(153gf-cm)	All figures are on	545 g
MWC-3:10-5 (I)	5	Clockwise	0.1 meter (yard)	0.1 - 9999.9m (yard)	30 meter (yard)/min	0.015N m(153gf-cm)	Black background.	545 g
MWC-3:10-5 (II)	5	Anti-clockwise	0.1 meter (yard)	0.1 - 9999.9m (yard)	30 meter (yard)/min	0.015N m(153gf-cm)		545 g

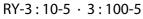
2 pieces of wheels are furnished as standard accessories. When you order, please specify type of wheels (meter or yard). Please pay attention to the copy products in the market.

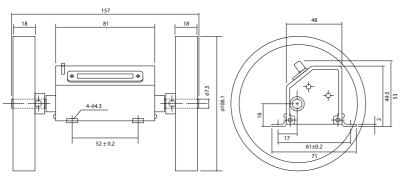
DIMENSIONS AND WEIGHT

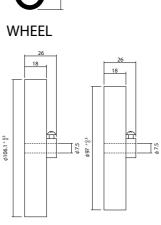
RY-3:10-4 · 3:100-4









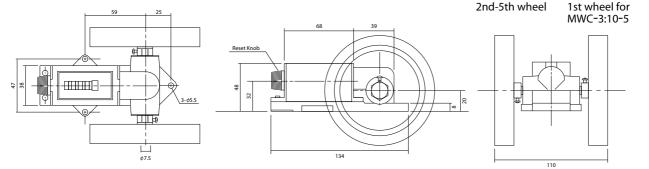


Rubber pulleys are subject to slip for wear in the long usage. It will cause measuring discrepancies. Please check the pulleys sometimes and exchange to new ones.

Meter Wheel Yard Wheel

UNIT OF MEASURE	MODEL	TYPE OF SURFACE	MATERIAL OF SURFACE
Meters	MRM096	Plain	Elastomer
Yard	MRM097	Plain	Elastomer

MWC-3:1-5 MWC-3:10-5



This catalog was last revised Jun 10, 2013. *Subject to change without prior notice. All Rights Reserved, Copyright © 2013, LINE SEIKI CO., LTD.

2nd-5th wheel

4.5

1st wheel for MWC-3:1-5

_

	LINE	SEIKI CO.,LTD.
\smile	Address :	37-7, Chuo-Cho, 2-Chome, Meguro-ku Tokyo 152-0001 JAPAN
		Tel: +81-3-3716-5151 Fax: +81-3-3710-4552 E-mail: webtrade@line.co.jp
	URL :	http://lineseiki.com/