COMMITMENT TO EXCELLENCE




FL®RIDA STATE 2012 SOCCER





TABLE OF CONTENTS



2012 FLORIDA STATE SEMINOLES

Table of Contents
FSU SOCCER
This Is FSU Soccer
University & Athletic Administration4
Soccer Quick Facts
2012 Roster6
Roster Breakdown
Season Outlook
PLAYERS
Tiana Brockway10
Ines Jaurena
Tiffany McCarty14
Jessica Price16
Casey Short18
Taylor Vancil20
Kelsey Wys21
Kassey Kallman
Marta Bakowska-Mathews24
Dagny Brynjarsdottir25
Jamia Fields26
Kristin Grubka
Hikaru Murakami
Newcomers
2011 Photo Roster
COACHING STAFF
Head Coach Mark Krikorian34
Assistant Coach Mike Bristol38
Assistant Coach Morinao Imaizumi39
Director of Soccer Ops. Nathan Minion40
Director of Sports Medicine Robin Gibson40
Support Staff41

2011 REVIEW

2011 Scason III Review
2011 Final Stats44
2011 Game Results45
2011 Box Scores46
2011 ACC Season In Review48
2011 ACC Stat Leaders
OPPONENTS
2012 Opponent Info50
All-Time Opponent Series Records51
THE RECORD BOOK
Florida State Record Book54
Seminole Soccer Complex60
Seminole Streaks61
Honors & Awards
First Team All-Americans
Endowed Scholarships70
All-Time Letterwinners71
All-Time Career Player Stats72
Season Recaps (1995-2011)75
NCAA Tournament History83
MEDIA INFORMATION
Florida State Media Information88

MISSION STATEMENT

The mission of the Department of Intercollegiate Athletics at The Florida State University shall be to produce National Collegiate Athletic Association (NCAA) Division I programs for men and women that are characterized by excellence. In addition, the Department strives to be recognized as a campus leader in terms of its ethics, nondiscrimination, and unquestioned fiscal integrity.

Excellence in intercollegiate athletic programs is determined by academic achievement; and the development of character, maturity, and a sense of fair play in athletic programs. It, moreover, engenders support for the University among its many constituent groups, including students, faculty, alumni, and friends at the local, state, and national levels. In striving to become a leader among our peers, the Department subscribes fully to the philosophy and regulations set forth by the National Collegiate Athletic Association and operates within the fiscal regulations and non-discriminatory procedures established by the Florida State University Board of Trustees and the Florida Legislature.

It is the explicit philosophy of the Department that our student-athletes will be strongly encouraged and supported in their endeavors to progress toward a degree while simultaneously participating in an intercollegiate athletic program whose environment is consistent with the highest standards of academic scholarship, sportsmanship, ethics, and institutional loyalty. Finally, the decisions and priorities of the Department should always focus on our student-athletes—first, as individuals; second, as students; and third, as athletes.

SEMINOLE SOCCER CAMPS

The primary focus of the Seminole Soccer camps will be on the technical application of the sport with dedicated training in specific areas including passing, shooting techniques, receiving, dribbling and team tactics.

It is Florida State's goal that every player leaves camp with a feeling of accomplishment, a better understanding of the game and an intensified passion for soccer.

To learn more information about Seminole Soccer Camps and the dates and times of when the camps are offered, please go to www.seminolesoccercamps.com

ALMANAC CREDITS

The 2012 Seminole Almanac is a publication of the Florida State University Sports Information Office. Written and edited by Jason Leturmy, editing and research assistance by Elliott Finebloom, Maryjane Gardner, Ashley Gardner and Mike Liotta. Covers elements by Summit Athletic Media. Page template designed by Grant Hawkins Design, College Station, Texas. Page layout designed by Jason Leturmy. Featured Photograhers: Ryals Lee, Larry Novey, Ross Obley and Mike Olivella. Contributing Photographers: Don Feria - isiphotos, isiphotos, U.S. Soccer, Cheryl Treworgy, Tom Casazza and the ACC. Printing by the FSU UPS Store.





THIS IS FLORIDA STATE SOCCER



FLORIDA STATE ADVANCED TO THE 2011 COLLEGE CUP IN KENNESAW, GA.

ONE OF THE NATION'S BEST PROGRAMS

- Florida State soccer has come a long way since the program played its first game in 1995 blossoming into one of the top collegiate powers in the nation.
- Entering its 18th season as a varsity sport, Florida State has become one of the premiere destinations for many of the best women's soccer players in the United States and throughout the world.
- With College Cup appearances in 2003, 2005, 2006, 2007 & 2011, FSU is one of only three programs in the nation, and the only school in the ACC, to play in soccer's version of the 'Final Four' five times in the last nine seasons.
- Since 2000, the Seminoles have made 12 straight NCAA Tournament appearances, played in 10 'Sweet 16's' and advanced to the quarterfinal round seven years in a row the longest active streak in the nation.
- In 2007, FSU played in the national championship game for the first time in school history.
- The series of firsts continued in 2011 when Florida State captured its first ACC Championship defeating Wake Forest 3-1 in a penalty kick shootout. Seminole goalkeeper Kelsey Wys was

- named the Tournament MVP after stopping three of four Wake Forest penalty kicks.
- FSU boasts an all-time postseason record of 34-11-2, good for a .745 winning percentage, the fourth highest winning percentage and the eighth most wins all-time in NCAA Tournament history.
- Over the last nine years, Florida State has turned out 14 first team All-Americans from 11 different student-athletes, two National Freshman of the Year, a CoSIDA Academic All-American and a MAC Hermann Trophy winner.
- Six former Seminoles went on to play in the Women's Professional Soccer League. Becky Edwards became the first Seminole drafted by the league since its inception in 2009 as she was taken by FC Gold Pride with the 12th overall pick in the 2010 draft. Edwards went on to win two WPS titles in her first two years with the league one with the Pride (2010) and the other with Western NY Flash (2011).

ACC POWERHOUSE

• Florida State, Duke and North Carolina are the only teams in the ACC to play in multiple College Cups since 1992. The Seminoles lead the league with the most College Cup appearances (5) since 2003.

ACC WINS SINCE 2000	ACC FINALS SINCE 2000	COLLEGE CUP APPEARANCES	SWEET 16'S SINCE 2000	OVERALL WINS SINCE 2000
UNC89	UNC10	UNC25	UNC12	UNC262
FSU 64	FSU6	FSU5	FSU 10	FSU197
UVA64	UVA2	DUKE2	UVA10	UVA170
DUKE51	WF2	NCSU2	BC7	BC164
WF50	CLEM1	BC1	DUKE5	WF151
BC38	DUKE 1	UVA1	CLEM3	DUKE149
MD35	MD1	WF1	MD3	CLEM119
CLEM33	VT1			MD118

- Over the last 12 seasons only one school in the ACC has more overall wins and has won more games against conference foes than Florida State.
- FSU has registered 10 top four finishes in the ACC since 2000 and has finished in the top four of the league standings 10 times over the last 11 seasons.
- The Seminoles became just the fifth school in league history to win an ACC title claiming their first conference championship with a victory over Wake Forest in 2011. FSU has played for the conference championship six times in school history.
- In 2009, Florida State captured its first ACC regular season title finishing league play with a record of 7-2-1 en route to earning the No. 1 seed in the conference tournament.
- Among the other schools in the ACC, Florida State is second all-time in College Cup appearances (5), has the second highest all-time postseason winning percentage (.745) and is tied for the second most appearances (10) in the NCAA Round of 16 since 2000 including a string of seven consecutive trips.

PLAYING ON THE BIGGEST STAGE

- At the 2007 College Cup in College Station, Texas, FSU and Southern California squared off in the national championship game in front of a sold out crowd of 8,225 fans.
- The Tallahassee community continually fills the Seminole Soccer Complex with energy unlike any in the nation as single-game attendance



BECKY EDWARDS WITH FC GOLD PRIDE



THIS IS FLORIDA STATE SOCCER

has surpassed stadium capacity on 15 different occasions since 2000 including a school-record crowd of 4,582 on September 8, 2006 to watch Florida State defeat intra-state rival Florida.

 The Seminoles have ranked among the nation's attendance leaders for 12 consecutive years drawing more than 10,000 fans to the Seminole Soccer Complex six times in the last 10 years including a school record 17,399 fans in 13 games in 2006.

ONCE IN A LIFETIME OPPORTUNITIES

- In the summer of 2004, the Seminole soccer team spent two weeks traveling through Australia playing three games against the Australian Olympic team while visiting the Sydney Opera House, surfing the waters of the Gold Coast, hanging out with the koala bears and kangaroos and exploring the waterfalls of Springbrook National Park.
- During the summer months, many Seminoles continue to hone their skills in leagues across the country playing for a variety of teams in the W-League and Women's Premier Soccer League.
- Many Seminoles have gone on to represent their country at the international level including 2007 MAC Hermann Trophy winner and consensus All-American Mami Yamaguchi (Japan), Erin McNulty playing in goal for Team Canada as they captured the gold medal at the 2008 CONCACAF Qualifier and Tiffany Mc-Carty, Toni Pressley and Casey Short winning gold for the U.S. U-20 team at the 2010 CON-CACAF championship followed by Kassey Kallman leading the U.S. U-20 team to gold at the 2012 CONCACAF qualifier.
- Playing soccer at Florida State also means making memories on the field that will last a lifetime...

- -- Remembering the game-winner scored on a diving header at home in double overtime to defeat Connecticut in 2007 sending FSU to its third consecutive College Cup...
- -- Remembering what it felt like as you counted off the last five seconds at Percy Beard Stadium, knowing you just defeated the Gators on their home turf to advance to the school's first ever College Cup in 2003...
- -- Taking the field for the national championship game in 2007, a game televised to millions of homes on ESPN.

NATION'S BEST FACILITIES

- The Mary Ann Stiles & Barry Smith team building is the home of the Florida State Soccer and Softball teams. The recently renovated building (completed in July of 2009) houses coaches' offices, locker rooms for both players and coaches, visiting team locker rooms, and training and equipment rooms, as well as a 'Tradition Room,' video edit suite and a 598 square foot classroom complete with the latest electronic equipment.
- The Moore Athletics Center is home to the Florida State Athletic Department housing all of FSU's support services under one roof from Academic Support to Student Services, allowing Seminole student-athletes a central location where they can get the help they need to thrive in all aspects of life.
- The Roger Holler Champions Training Center is a 15,000 square foot training room with custom-built equipment, platforms and weights.
- Student-Athlete Academic Support focuses on all phases of academic and professional development, culminating with graduation and job placement or graduate school. SAAS personnel strive to provide programs that develop meaningful standards of scholarship, leader-

ship, integrity and self-responsibility.

 The Don Fauls Athletic Training Room is used by all 20 Seminole varsity teams and features a 4,000 square foot rehabilitation room, an 8' x 40' in-ground workout pool, a 9' x 16' inground warm and cold whirlpool and nine extremity whirlpools.

ALL-ACC FIRST TEAM **SELECTIONS** (since 2000) Florida State......24 Virginia......21 Wake Forest......11 Boston College8 ALL-ACC FRESHMEN TEAM **SELECTIONS** (since 2000) Duke 19 Virginia......19 Wake Forest14 Clemson.....9 Virginia Tech......9 ALL-TIME **NCAA TOURNAMENT** WINNING PERCENTAGE Florida State......745 Duke.......560 Maryland......560 Boston College556 Virginia......529 Wake Forest......500 Virginia Tech..........444 NCAA TOURNAMENT **ROUND OF 16** (since 2000) UCLA......11 Florida State10 Notre Dame9 Penn State.....8 Stanford.....8 Texas A&M8 **TOP FOUR FINISHES**

IN THE ACC (since 2000)

 North Carolina
 12

 Florida State
 10

 Virginia
 9

 Clemson
 5

 Duke
 5

 Boston College
 4

 Wake Forest
 4





UNIVERSITY & ATHLETIC ADMINISTRATION



DR. ERIC J. BARRON PRESIDENT



RANDY SPETMAN DIRECTOR OF ATHLETICS



PAMELA L. PERREWE' FACULTY ATHLETICS REPRESENTATIVE

2012-13 FLORIDA STATE **BOARD OF TRUSTEES**



Allan Bense, Chair



Edward E. "Ed" Burr



Susie Busch-Transou



Joseph L. Camps



Emily Fleming Duda



Joseph Gruters





Mark



James E. Kinsey, Jr.



Sandra Lewis



Margaret A. "Peggy" Rolando



Sembler



Rueben Stokes



MONK BONASORTE SENIOR ASSOCIATE ATHLETIC DIRECTOR



VANESSA FUCHS SENIOR ASSOCIATE ATHLETIC DIRECTOR/SWA



KEVIN TERRY SENIOR ASSOCIATE ATHLETIC DIRECTOR/CFO



SOCCER QUICK FACTS

SID INFORMATION			2012 SCHEDULE
Soccer SID	Fri	Aug. 17	at Minnesota8:00 p.m.
Phone Number (850) 644-3920	Sun	Aug. 19	at Marquette2:00 p.m.
Fax Number	Fri	Aug. 24	at UCF7:00 p.m.
Cell Phone(850) 228-7568	Fri.	Aug. 31	Florida7:00 p.m.
Press Box Number(850) 645-3240			
Email Addressjleturmy@fsu.edu	Sun	Sept. 2	College of Charleston1:00 p.m.
Mailing AddressFlorida State Sports Information	Fri	Sept. 7	Cal State Fullerton
403 Stadium Drive West Room D0107	Sun	Sept. 9	at Arkansas
Tallahassee, FL 32306	Thurs	Sept. 13	Duke
Athletic Websitewww.seminoles.com	Sun	Sept. 16	Wake Forest1:00 p.m.
Soccer Twitter@FSU_Soccer	Fri	Sept. 21	Jackson State
Conference Soccer SIDSteve Phillips	Thurs	Sept. 27	at North Carolina
Email Addresssphillips@theacc.org	Sun	Sept. 30	at NC State1:00 p.m.
Conference Websitewww.theacc.com	Thurs	Oct. 4	Clemson
LINITY FOR THE OPERATION	Thurs	Oct. 11	Virginia Tech
<u>UNIVERSITY INFORMATION</u>	Sun	Oct. 14	Virginia
LocationTallahassee, FL	Thurs	Oct. 18	at Boston College7:00 p.m.
Symbol	Sun	Oct. 21	at Maryland1:00 p.m.
Colors Garnet and Gold	Thurs	Oct. 25	at Miami7:00 p.m.
Enrollment	Sun	Oct. 28	ACC Tournament First Rd (Campus Sites)*TBA
President Dr. Eric J. Barron	Our	000.20	1100 Tournament First Ha (camp as cites) mil 211
Athletic Director		ACC Tournar	ment - Cary, N.C. (WakeMed Soccer Complex)
Senior Associate Athletic Director/Soccer Oversight Monk Bonasorte	Fri-Sun	Nov. 2-4	ACC TournamentTBA
Conference Atlantic Coast Conference			
National Affiliation (Division)	* denote	es ACC Tourn	nament first round hosted by higher seeded team
COCCED INFORMATION			; (bold denotes home match)
SOCCER INFORMATION Home Field/CapacitySeminole Soccer Complex/1,500			
Head CoachMark Krikorian			<u>11 FINAL ACC TEAM STATS</u>
Alma Mater	Goals		55 (t-2nd)
Record at Florida State 126-35-14 (Eighth Season)	Assists.		
Career Coaching Record294-84-20 (.764 win % in 18 Seasons)			
National Championships			
Assistant Coach			
Assistant Coach Morinao Imaizumi (Second Season)			ge1.06 (7th)
Director of Soccer Operations			
Soccer Office Phone Number	Shutout	S	
oocci once i noie i vanisei		DI	ETURNING STAT LEADERS
TEAM INFORMATION	Goals		Tiffany McCarty (18)
2011 Overall Record18-7-1			Jessica Price (9)
2011 Conference Record/Finish5-5-0/6th			Tiffany McCarty (42)
2011 ACC TournamentChampions			Tiffany McCarty (80)
Defeated North Carolina 1-0 (20t)			
Defeated Virginia 2-1			ge
Tied Wake Forest 1-1 (20t) - won 3-1 pks	004101	igamot 11vera	ge
2011 NCAA TournamentCollege Cup			2012 TOP RETURNEES
Defeated Samford 2-0	Tiana B	rockway	Senior Defender
Defeated Portland 3-1		•	rSophomoreMidfielder
Defeated Louisville 2-0			SophomoreForward
Defeated Virginia 3-0			SophomoreMidfielder
Lost to Stanford 3-0			Senior Defender
Letterwinners Returning/Lost			Defender
Starters Returning/Lost8/3			Redshirt Senior Forward
All-Time School Record (Yrs)237-125-30/.643 (17)		•	Redshirt SeniorForward
All-Time ACC Record (Yrs)67-61-14/.521 (17)			Redshirt Senior Midfielder
All-Time NCAA Record (Yrs)34-11-2/.745 (12)			Redshirt JuniorGoalkeeper

2011 ACC CHAMPIONS ~ 2009 ACC REGULAR SEASON CHAMPIONS

2012 ROSTER

NUMERICAL ROSTER

No.	Name	Pos.	Ht.	Yr.	Hometown/Last School
1			5-7	SR	Youngsville, N.C./Louisville
2	Ines Jaurena	D	5-3	SR	Charenton le Pont, France/Lycée Louis Bascan HS
3					Naperville, Ill./Naperville Central HS
4	Jamia Fields	F	5-4	SO	Alta Loma, Čalif./Los Osos HS
5					Lakeland, Fla./George Jenkins HS
6					Libertyville, Ill./Vernon Hills HS
7					Hella, Iceland/Garðabaer College
8					Titusville, Fla./Titusville HS
9	Kassey Kallman	D	5-8	JR	Woodbury, Minn./Woodbury HS
10					Vestmannaeyjar, Iceland/Menntaskólinn í Kópavogi
11					
12	Dria Hampton	MF	5-6	SR	Piedmont, Okla./University of Oklahoma
13					Melbourne, Fla./Melbourne HS
14					Laurel, Md./St. John's College HS
15					Tacoma, Wash./Stadium HS
16					Fleming Island, Fla./St. Johns Country Day School
17					Canberra, Australia/Merici College HS
18					Nagoya, Japan/Tomioka HS
19	Kelsey Wys	GK	5-9	R-JR	Coral Springs, Fla./Marjory Stoneman Douglas HS
20	Nora Kervroëdan	MF	5-5	FR	
21	Marta Bakowska-Mathews	MF	5-9	SO	Herne Bay, Kent, England/St. Michaels University
22	Kirsten Crowley	F/MF	5-5	FR	Panama City Beach, Fla./J.R. Arnold HS
23					Lakeland, Fla./George Jenkins HS
24	Nicole Fischer	MF	5-1	FR	Orlando, Fla./Bishop Moore Catholic HS
27	Rylee Hart	D	5-4	FR	Pace, Fla./Pace HS

COACHING STAFF

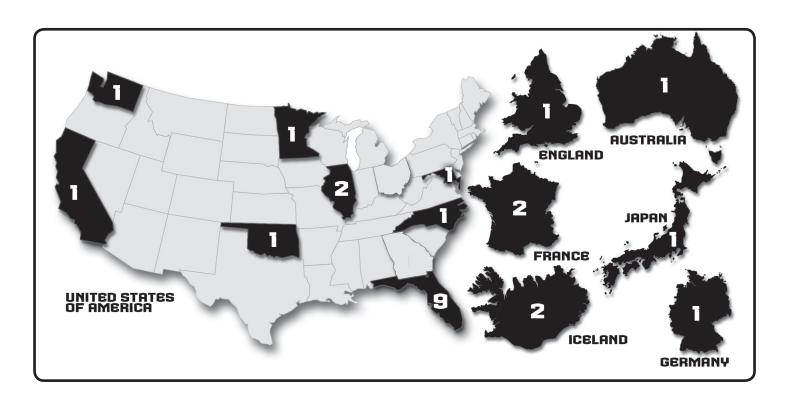
Head Coach: Mark Krikorian (8th Season)	St. Anselm College (1983)
Assistant Coach: Mike Bristol (4th Season)	
Assistant Coach: Morinao Imaizumi (2nd Season)	
Director of Operations: Nathan Minion (1st Season)	LSU (2010)
Team Manager: Courtney Costello (2nd Season)	,

ALPHABETICAL ROSTER

ALPH	ADETICAL ROSTER				
No.	Name	Pos.	Ht.	Yr.	Hometown/Last School
23			5-8	FR	Lakeland, Fla./George Jenkins HS
21					Herne Bay, Kent, England/St. Michaels University
15					Tacoma, Wash./Stadium HS
7					Hella, Iceland/Garðabaer College
22					Panama City Beach, Fla./J.R. Arnold HS
4					Alta Loma, Calif./Los Osos HS
24	Nicole Fischer	MF	5-1	FR	Orlando, Fla./Bishop Moore Catholic HS
13	Kristin Grubka	D/MF	5-10	SO	Melbourne, Fla./Melbourne HS
8					
12	Dria Hampton	MF	5-6	SR	Piedmont, Okla./University of Oklahoma
27	Rylee Hart	D	5-4	FR	Pace, Fla./Pace HS
17	Kahlia Hogg	D/MF	5-7	FR	Canberra, Australia/Merici College HS
2					Charenton le Pont, France/Lycée Louis Bascan HS
9					
20	Nora Kervroëdan	MF	5-5	FR	
14					Laurel, Md./St. John's College HS
18	Hikaru Murakami	MF	5-1	SO	Nagoya, Japan/Tomioka HS
16	Carson Pickett	D/MF	5-8	FR	Fleming Island, Fla./St. Johns Country Day School
6	Jessica Price	F	5-5	R-SR	Libertyville, Ill./Vernon Hills HS
5	Kacy Scarpa	D	5-4	FR	Lakeland, Fla./George Jenkins HS
11	Isabella Schmid	MF	5-6	FR	
3					Naperville, Ill./Naperville Central HS
10	Berglind Thorvaldsdottir	F	5-8	FR	Vestmannaeyjar, Iceland/Menntaskólinn í Kópavogi
12	Taylor Vancil	GK	5-7	SR	
19					Coral Springs, Fla./Marjory Stoneman Douglas HS



ROSTER BREAKDOWN



POSITION BREAKDOWN

Goalkeepers (2):	
Defenders (8):	Brockway, Grubka, Hart, Hogg, Jaurena, Kallman, Pickett, Scarpa
Midfielders (9):	.Bakowska-Mathews, Brynjarsdottir, Fischer, Hahn, Hampton, Kervroëdan, Murakami, Schmid, Short
Forwards (6):	Abnathy, Crowley, Fields, McCarty, Price, Thorvaldsdottir

EXPERIENCE BREAKDOWN

Seniors	
Juniors	2 - Kallman, Wys
Sophomores	5 - Bakowska-Mathews Brynjarsdottir, Fields, Grubka, Murakami
Freshmen	11 - Abnathy, Crowley, Fischer, Hahn, Hart, Hogg, Kervroëdan, Pickett Scarpa, Schmid, Thorvaldsdottir

WHERE ARE THEY FROM

WILKEAKE	THETTKOM
Florida (9): Abnati	hy, Crowley, Fischer, Grubka, Hahn
	Hart, Pickett, Scarpa, Wys
France (2):	Jaurena, Kervroëdan
Iceland (2):	Brynjarsdottir, Thorvaldsdottir
	Price, Short
Australia (1):	Hogg
	Fields
England (1):	Bakowska-Matthews
Germany (1):	Schmid
Japan (1):	Murakami
Maryland (1):	McCarty
	Kallman
	Vancil
Oklahoma (1):	Hampton
	Brockway

PRONUNCIATION GUIDE

PRONUNCIATION GUIDE					
Tori Abnathy	Ab-nath-ee				
Marta Bakowska-Mathews	Buh-cow-skuh				
Tiana Brockway	Tee-ah-nah				
	Dag-knee Brin-yas-daughter				
Kirstin Crowley	KEAR-stin				
Jamia Fields	Jah-MEE-uh				
Kristin Grubka	Grub-kah				
Kahlia Hogg	Call-EE-uh				
Ines Jaurena	EE-nis Jah-REE-nuh				
Kassey Kallman	Kass-E				
	Care-voo-EE-do				
Mark Krikorian	kruh-core-EE-an				
Morinao Imaizumi	More-uh-now uh-Mize-uh-may				
	HE-kah-ROO Muor-AH-kah-MÉ				
Kacy Scarpa	SCAR-pah				
Berglind Thorvaldsdottir	Burg-lind Thor-vals-daughter				
Kelsey Wys	Weiss				

2012 SEASON OUTLOOK

GENERAL OUTLOOK

- The Florida State soccer program enters its 18th season as a varsity sport in 2012 posting an all-time record of 237-125-30. The Seminoles have registered a mark of 34-11-2 in 12 trips to the NCAA Tournament good for a .745 winning percentage. FSU sits with the fourth highest winning percentage and eighth most wins all-time in NCAA Tournament history.
- The Seminoles return eight starters and 13 letterwinners from last year's squad that captured the school's first ACC Championship and advanced to the College Cup for the fifth time in school history.
- With five College Cup appearances since 2003, Florida State is one of only three programs in the nation, and the only school in the ACC, to play in soccer's version of the 'Final Four' five times in the last nine years. Since 2000, the Seminoles have made 12 straight trips to the NCAA Tournament, played in 10 'Sweet 16's' and advanced to the quarterfinal round seven years in a row the longest active streak in the nation.
- FSU returns five of seven players who recorded double-digit points last year including all-time leading scorer Tiffany McCarty (42 points), Jessica Price (17 points), Dagny Brynjarsdottir (13 points), Ines Jaurena (11 points) and Jamia Fields (10 points). Casey Short returns to the pitch after missing the entire 2011 campaign due to an injury.
- The Seminoles welcome 12 newcomers to Tallahassee in 2012. Eleven of the 12 student-athletes come in as freshmen including two who enrolled at FSU back in the spring of 2012 (Michaela Hahn and Kahlia Hogg) and four international standouts (Hogg, Australia; Berglind Thorvaldsdottir, Iceland; Isabella Schmid, Germany; Nora Kervroëdan, France).
- Mark Krikorian enters his eighth year as head coach of the Florida State soccer program amassing a record of 126-35-14. Krikorian has led the Seminoles to four College Cup appearances (2005-07 and 2011) and a berth in their first national title game in 2007. He claimed a share of the ACC regular season title 1 2009 and guided the Seminoles to their first league championship in 2011. Among active Division I coaches, Krikorian has the fifth highest winning percentage (.764) and ranks 12th in wins.

Krikorian on the upcoming season: "In terms of talent from top to bottom, we are probably as talented as we have ever been. We obviously lost some very good players last year, but I think with the collection of players that we have back as well as the new kids coming in that we have a pretty talented group. The expectations are always the same; it is to be playing in the last weekend of the season and to give ourselves a chance to compete for a national championship. All the non-conference, conference and conference tournament games matter but at the end of the day it's about competing for a national title. The hope is that we can get back to the College Cup and give ourselves a chance to win."

LEADERSHIP & EXPERIENCE

- This year's squad brings a wealth of experience as 13 letterwinners are back from last year's team that won an ACC title and advanced to the College Cup. Head coach Mark Krikorian will look to his seven-member senior class, the largest core of seniors he has had in his eight seasons at the helm of the program, to provide the needed leadership if his team wants to be one of the final four teams playing in San Diego come December. The 2012 senior class has combined for 288 points on 98 goals and 92 assists, 3629 minutes in goal with 198 saves and 10 shutouts all in 451 career appearances.
- Senior forward Tiffany McCarty and junior defender Kassey Kallman were named team captains for the 2012 season. After missing the entire 2010 season due to injury, McCarty made a grand return in 2011 as she led the team in points, goals, shots and gamewinning goals. The Laurel, Md., native is FSU's career leader in shots (220), goals (46) and points (111). Kallman has been a two-year starter for the Seminoles since arriving on campus in 2010. She will miss the first half of the season as she represents Florida State and the United States at the 2012 U-20 FIFA World Cup in Japan.
- Of the 13 letterwinners returning for the Seminoles in 2012, each player has made at least one career start.
 Eight have started at least 35 games including Tiana Brockway (71), Ines Jaurena (71), Tiffany McCarty (71), Kassey Kallman (48), Casey Short (47), Kelsey
 Wys (45), Jessica Price (42) and Taylor Vancil (38).
- A program-record eight student-athletes were named to the ACC All-Academic Team in 2011 with 21 players named to the team over the last three years. Tori Huster led the 2011 squad becoming the first Seminole soccer player to earn ACC Scholar-Athlete of the Year honors. Eleven Seminoles went on to earn ACC Academic Honor Roll accolades during the 2011-12 school year maintaining a 3.0 overall GPA as well as a 3.0 GPA each semester. Redshirt senior Jessica Price became the first Seminole to be named a five-time selection to the ACC Academic Honor Roll.

Krikorian on the overall experience of this year's team: "The veteran leadership that we have on this year's team is a very positive aspect for us. Certainly having Jess (Price), Tiff (McCarty) and Shorty (Casey Short) here for an additional year is big for us; obviously we missed them while they were out, but to have them back is a great benefit to our team. The maturity off the field and on the field is quite good. Even beyond the three redshirt seniors, I think we have a core of kids who have shown great commitment to the team. I just look at our group and think that we have a mature team. We spend a lot of time on leadership, leadership development and I think the investment that we have put into it is paying its dividends now."

THE ATTACK

Florida State returns 72.5 percent (124 of the 172 points) of its total scoring from last year including five student-athletes who registered double-digit points. FSU's all-time leading scorer Tiffany McCarty leads the attack after setting single-season careerhighs in goals (18), points (42), shots (80) and gamewinning goals (4) a season ago.

- Jessica Price heads into her senior season ranked second all-time at Florida State in game-winning goals (11) and assists (25). The Libertyville, Ill., native has led the Seminoles in assists two of the last three seasons tallying nine last year and 10 in 2009. She also ranks among the career leaders at FSU in points (6th 71) and goals (10th 23).
- Jamia Fields finished her freshman campaign in 2011 ranked seventh on the team with 10 points tallying two goals and six assists. She was one of three Seminoles that finished the season tied for second with six assists, while her four assists against ACC foes tied for the third-most in a single-season in school history.
- The Seminoles also bring in a lot of newcomers that will help vary the attack in 2012 as Tori Abnathy, Kirsten Crowley and Berglind Thorvaldsdottir will provide depth at the forward position.
- Last year, the Seminoles finished the season with 172 points on 55 goals and 62 assists. It marked the fifth-highest scoring campaign in the Mark Krikorian era and the sixth-most points in program history. The four most productive offensive seasons have come under the watchful eye of Krikorian (2007 233 points; 2009 204 points; 2008 194 points; 2005 188 points). Since 2007, the Seminoles are averaging over 62 goals and 61 assists a season.
- Eighteen different Seminoles contributed with at least one point in 2011, while 11 Seminoles scored at least one goal. Seven Seminoles finished the season with double-digit points with five returning for the 2012 season.

Krikorian on the attack: "We will have a variety of ways of attacking this year. The athletic quality that we have will present challenges to some teams but I think that the technical aspect of the team and the emphasis on keeping the ball and position play will also present some challenges to opponents. The hope is that we are not a one-dimensional group that we can score with different players in different ways in different situations and if that is the case then we will be dangerous."

THE MIDFIELD

- Of all the positions on the field, the midfield was hit
 the hardest by graduation as the Seminoles lost four
 players from last year including All-American Tori
 Huster, Janice Cayman, Ella Stephan and Katie Riley.
 Dagny Brynjarsdottir is Florida State's top returning
 midfielder from last year as she collected 13 points
 on five goals and three assists in 21 matches.
- Casey Short returns to the pitch in 2012 after missing the entire 2011 season due to an injury. The redshirt senior was a second team All-ACC honoree in 2010 and has appeared in 58 matches over her three-year career with 47 starts. The Naperville, Ill., native has recorded 28 career points on seven goals and 14 assists. Ten of her 14 career assists have come against ACC foes which ties her for first in the FSU career record books for assists in ACC play.
- Kristin Grubka, Hikaru Murakami and Mart Bakowska-Mathews also played valuable minutes in the midfield for the Seminoles last year. The trio has appeared in a combined 66 matches tallying a total of



2012 SEASON OUTLOOK

12 points on three goals and six assists. Look for a handful of newcomers including Nicole Fischer, Michaela Hahn and Dria Hampton as well as internationals Nora Kervroëdan, Isabella Schmid and Berglind Thorvaldsdottir to see action in the midfield.

Krikorian on the midfield: "From a coaching perspective, the midfield is the biggest question mark for our program because we did lose some talented players from last year including Tori Huster, Janice Cayman, Ella Stephan and Katie Riley. When you take them out of the mix, it is a significant loss, but I do think we have replaced them with some very good players. As I sit here during the preseason, I still don't have a handle on how the midfield will look come opening day. I'm not sure what kind of shape we are going to play in, which players are going to be in which positions, but what I do know is that we have some very talented players that will vie for playing time. If we as a coaching staff can figure it out and get the puzzle right, then we should be pretty good."

THE DEFENSE

- The Seminoles will once again have quality depth in the backline as three starters return including seniors Tiana Brockway and Ines Jaurena and junior Kassey Kallman, as the trio has started a combined 190 games. Look for sophomore Kristin Grubka and redshirt senior Casey Short as possible options to replace Toni Pressley and Ella Stephan in the backline. Newcomers Kacy Scarpa, Carson Pickett, Kahlia Hogg and Rylee Hart will vie for playing time as defenders as well in 2012.
- Florida State will be without the services of Kassey Kallman for the first seven games as the Woodbury, Minn., native will travel with the U.S. U-20 team to Japan for the FIFA Youth World Cup which runs August 19 September 8. Kallman started all five games, playing every minute of each match, for the U-20 team at the 2012 CONCACAF Tournament in Panama as the team won gold to clinch a World Cup berth.
- The Seminole defensive effort was a little uncharacteristic last year as opponents recorded 28 goals the most allowed under head coach Mark Krikorian and the most since giving up 28 goals in 2003. Despite the goals allowed, FSU still posted 12 shutouts to extend the school's streak of reaching double-digit shutouts to seven years in a row.

Krikorian on the defense: "We had a good collection of back players last year, but I don't think our positioning was precise enough in many different situations. We addressed some of those issues in the spring. Sometimes when you're attacking as much as we are attacking, you leave yourself susceptible to counter attacks. There is no secret, that is certainly a methodology teams will use against us, but hopefully we have worked enough on the way that we defend so we will minimize the opportunities by our opponents. We gave up far too many goals last year, some were very good goals, others we gifted and we need to do a better job of taking away those gifted goals."

THE GOALKEEPING

- Kelsey Wys and Taylor Vancil are back in net for the Seminoles in 2012 as the two combined to play over 2300 minutes between the posts in 2011.
- Wys started 23 matches last year and put together a record of 16-6-1 in leading the Seminoles to an ACC Championship and a berth in the College Cup. The Coral Springs, Fla., native was named the ACC Tournament MVP after finishing the championship with a 0.59 GAA and 10 saves. She made three more saves in four penalty kick opportunities during the final's shootout against Wake Forest to lead FSU to its first league title. Wys in the FSU career leader with eight shutouts in ACC play, while her career shutouts (20) and wins (32) rank tied for first and third, respectively, in school history.
- Vancil appeared in seven matches while making three starts in her first year at Florida State in 2011. The Youngsville, N.C., native went 2-1-0 with 15 saves and two shutouts in over 400 minutes of action. She allowed goals in just two of her seven appearances, while recording a career-high six saves on the road at Virginia.

Krikorian on the goalkeepers: "I'm sure that there are a lot of teams out there that would like to trade our two (goalkeepers) for their two or our two for their three. We feel as though that we have two of the best goalkeepers in the country. They both came back this fall fit and ready to go. They bring out the best in one another and I think (assistant coach) Mike (Bristol) is doing a great job with them as well."

THE NEWCOMERS

- Florida State adds 12 new players in 2012 including 11 freshmen and one transfer. Two student-athletes joined the Seminoles a semester early enrolling during the spring 2012 semester, while this year's class also includes four international players in Kahlia Hogg from Australia, Nora Kervroëdan from France, Isabella Schmid from Germany and Berglind Thorvaldsdottir from Iceland.
- Michaela Hahn and Kahlia Hogg got an early start to their collegiate career arriving on campus in January enrolling at Florida State for the spring semester. Both took part in off-season conditioning while collecting valuable minutes on the pitch during the Seminole spring season.
- Dria Hampton is the lone transfer in this year's class coming from the University of Oklahoma. As a Sooner, Hampton started every game over the last three years a span of 62 consecutive starts. She tallied 39 career points on 12 goals and 15 assists as she scored at least three goals all three years at Oklahoma. Hampton will provide a great deal of leadership and experience in the midfield for the Seminoles in 2012 as she led OU to the 2010 NCAA Tournament and served as team captain in 2010 and 2011.

Krikorian on the newcomers: "This year's class is a large collection of players much larger than we have had in the past. I think all the players will have different roles, some will come in and start, some will come in and give us minutes off the bench and some will take a little longer and have to develop over the course of time.

But my first impressions are that they are a hardworking group that wants to get better and are very open to the comments that we as a staff are providing to them."

THE SCHEDULE

- Twelve teams on the 2012 schedule recorded 10 or more wins a season ago. Eleven schools earned a bid to participate in the 2011 NCAA Tournament, while eight of those teams played into the third round of the tournament. This year's opponents posted a combined record of 224-132-33 in 2011 good for a .618 winning percentage.
- The Garnet and Gold will open the 2012 season on the road as FSU travels to face Minnesota followed two days later with a match against the Marquette Golden Eagles. This marks the third straight year Florida State has opened its season away from the friendly confines of the Seminole Soccer Complex as last year FSU defeated Oregon State in Corvallis, Ore. Florida State is 4-4-0 when beginning the season on the road.
- The Seminoles will be tested early as three of their first four opponents participated in postseason play including Marquette, UCF and Florida. Six of FSU's nine road contests in 2012 will come against schools that advanced to the NCAA Tournament last year.
- FSU will once again compete in a 10-game ACC schedule with five home and five away matches leading up to the ACC Tournament first round matches which will be held on the campus of the higher seeded team on Sunday, October 28. Florida State will open conference play at home against two schools that joined the Seminoles at the 2011 College Cup in Kennesaw, Ga. FSU will square-off against national runner-up Duke on Thursday, September 13 followed by Wake Forest on Sunday, September 16.

Krikorian on the schedule: "Starting the year on the road at Minnesota and at Marquette are two very difficult games early in the season. Those games will take us out of our comfort zone. I think that by the time we are done with preseason all the kids here will be very comfortable with our field, being in Florida and getting used to the weather. But by taking them into hostile environments will in the long term serve us well. Then you look at the ACC schedule and the proof is out there when NCAA Tournament time rolls around. The fact that the ACC had nine teams in the tournament and all nine teams won a first round match, then you have four in the Elite Eight and three in the College Cup. It's a credit to the quality of the institutions, the coaches, the players and their commitment to excellence. We continue to see good players out there that are really interested and excited to play in the ACC. There is a reason for it because you know every time you step on the field that the opponent is going to be a good opponent. I think the ACC schedule will be a great challenge for us."





15 • TIANA BROCKWAY

Defender • 5-6 • Senior Tacoma, Washington • Stadium HS

2011 HIGHLIGHTS:

- * Started all 26 games in leading FSU to its fifth College Cup appearance in school history.
- * Established single-season career-highs for points (8), goals (2), assists (4) and shots (22).
- * Scored her first collegiate goal at home against Mercer...found the back of the net in the 37th minute to give FSU a three-goal lead.
- * Tallied three points in the NCAA Tournament on a goal and an assist...scored on a beautiful individual effort in the first round against Samford to give FSU its winning margin at 2-0...assist came in the second round against Portland.
- * Assisted on goals in wins over Marquette, Florida and Miami.
- * Helped lead the Seminole defense to 12 shutouts, tied for the fourth most in school history, including three shutouts in the NCAA Tournament to tie a school record performed twice before the 2011 season.
- * Part of a defensive unit that allowed just two goals in three games over 305 minutes during FSU's run to its first ACC Championship.
- * Ranked third on the team in minutes played with 2,320... played every minute in 22 games in 2011.
- * Led the team in corners taken with 114...recorded a season-high 12 corners against Samford in the first round of the NCAA Tournament.
- * Registered a career-high three shots three times at UAB, at Duke and Samford.

2010 HIGHLIGHTS:

- \ast Played and started in 20 games during her sophomore campaign in 2010.
- * Tallied 1777 minutes on the pitch the fifth-most turned in by a Seminole in 2010.
- * Finished the season establishing career-highs for points (3), assists (3) and shots (5).
- * Two of her three assists came in ACC play assisting on goals against Duke and at NC State.
- * First point of the season came on an assist as she found Breezy Hupp for the final Seminoles' goal against Duke in the 69th minute.
- * Tied for fifth on the team in assists with three.
- * Registered the game-winning assist to Kassey Kallman in the NCAA Tournament second round victory over South Florida.
- * Served as the team's corner specialist throughout the

2010 season.

- * Helped lead the Seminoles to the top ranked defense in the ACC during the regular season allowing a league-low five goals against conference foes and 14 goals during the regular season.
- * Leader of a defensive unit that opened the season posting three consecutive shutouts only the second time it has happened in school history.
- * Part of a defensive unit that posted an ACC best 13 shutouts including a league best six shutouts in ACC play en route to a conference best 0.49 goal against average in ACC action.

2009 HIGHLIGHTS:

- * Played every minute of every game in her first season at Florida State, a span of 25 consecutive games...one of only two Seminoles to perform such a feat joining fellow freshman Ines Jaurena...started in the backline in each of those 25 games.
- * Part of a defensive unit that opened the season posting three consecutive shutouts while allowing just seven shots through the first three games including just three shots on goal...the three shutouts to open the season marks the first time it has happened in school history.
- * Part of a defensive unit that posted consecutive shutouts in the ACC Tournament for just the second time in school history.

HONORS & AWARDS

- * 2011 NSCAA South Scholar All-Region Third Team.
- * 2011 ACC All-Academic Team.
- * 11/1/11 Soccer America Team of the Week.
- * 11/14/11 TopDrawerSoccer.com Team of the Week.
- * ACC Academic Honor Roll (2010-11, 2011-12).
- * FSU Dean's List (Fall 2010, Spring 2011, Fall 2011, Spring 2012).



OVERA	LL CAREE	R					,	
	MP/MS	SHOTS	GOALS	ASSISTS	POINTS	GWG	GWA	
2009	25/25	4	0	2	2	0	1	
2010	20/20	5	0	3	3	0	1	
2011	26/26	22	2	4	8	0	0	
TOTAL	71/71	31	2	9	13	0	2	
ACC GA	MES ONLY	Y						
	MP/MS	SHOTS	GOALS	ASSISTS	POINTS	GWG	GWA	
2009	10/10	2	0	1	1	0	0	
2010	8/8	1	0	2	2	0	1	
2011	10/10	6	0	1	1	0	0	
TOTAL	28/28	9	0	4	4	0	1	
NCAA T	NCAA TOURNAMENT							
	MP/MS	SHOTS	GOALS	ASSISTS	POINTS	GWG	GWA	
2009	4/4	1	0	0	0	0	0	
2010	4/4	1	0	1	1	0	0	
2011	5/5	5	1	1	3	0	0	
TOTAL	13/13	7	1	2	4	0	0	



15 • TIANA BROCKWAY



- * Recorded her first collegiate point assisting on a goal by Rachel Lim, the eventual game-winner, in the second minute of play against UAB...it also marked her first career game-winning assist.
- * Registered her first career shot late in the second half against Florida...tallied a career-high two shots at Virginia back on October 30.
- * Played every minute in all 10 ACC contests including a season-high 110 minutes of action at Durham against Duke.
- * Helped the Seminoles stage a double overtime victory over North Carolina assisting on Amanda DaCosta's game-tying goal in the 85th...marked her first career points in ACC play.

ODP:

- * A Region IV ODP member in 2005, participated in Region IV regional camp for five years (2004-08).
- * Invited to U-14 ODP national camp in 2004 in Boston, Massachusetts and U-16 ODP national camp in Houston, Texas in 2006.
- * Member of the Washington State ODP (2004-08).


CLUB:

- * Member of Emerald City 89 and FC Royals 89 teams.
- * Played with the Pali Blues of the W-League during the summer of 2010 and the Seattle Sounders in 2011.

HIGH SCHOOL:

- * A four-year varsity player for Stadium High School... served as team captain for three years.
- * Garnered Team MVP accolades all four years...threetime Narrows League first team honoree...garnered Narrows League Player of the Year and first team 4A All-State accolades her senior season...named an ESPN Rise Fall All-America second team member in 2008...a four-time All-Area League first team honoree.
- * Honor Roll student all four years at Stadium High School and a member of the National Honors Society.
- * Student Athlete of the Month in Nov. of 2006.

- * Daughter of Robert and Beth Horne.
- * Brother Brandon plays soccer at UC-Santa Barbara.
- * Majoring in psychology, minor in family sciences.







2 · INES JAURENA

Defender • 5-3 • Senior Charenton le Pont, France • Lycee Louis Bascan

2011 HIGHLIGHTS:

- * Started all 26 games in leading FSU to its fifth College Cup appearance in school history.
- * Ranked sixth on the team with 11 points on four goals and three assists.
- * Finished the season with three game-winning goals second on the team and one game-winning assist; seven of her 11 points on the year went for game-winners.
- * Established single-season career-highs for points (11), goals (4), game-winning goals (3) and shots (27).
- * Helped lead the Seminole defense to 12 shutouts, tied for the fourth most in school history, including three shutouts in the NCAA Tournament to tie a school record performed twice before the 2011 season.
- * Part of a defensive unit that allowed just two goals in three games over 305 minutes during FSU's run to its first ACC Championship.

- * Tied a career-high with three shots twice in games at Wake Forest and against Maryland.
- * Six of her 11 points came during the ACC regular season as she tallied two goals and two assists...scored the game-winner in both matches against NC State and Miami, while her two assists came on the road at Clemson and Virginia.
- * Scored the game-winner on a penalty kick conversion in a win over Virginia in the quarterfinals of the NCAA Tournament.
- * Finished second on the team in minutes played with 2,340...played every minute in 23 games including a string of 19 straight contests.
- * Made her first appearance on the MAC Hermann Trophy as a semifinalist and joined Becky Edwards as the only defenders in Florida State history to be recognized as a semifinalist for the award.

HONORS & AWARDS

- * 2011 NSCAA Second Team All-American.
- * 2011 MAC Hermann Trophy Semifinalist.
- * 2011 NSCAA Southeast All-Region First Team.
- * 2011 All-ACC First Team.
- * 2010 All-ACC Second Team.
- * 2010 ACC All-Academic Team.
- * 2009 Soccer America Freshman All-American Second Team.
- * 2009 All-ACC Freshman Team.
- * ACC Academic Honor Roll (2009-10, 2010-11).
- * FSU Dean's List (Spring 2010).

2010 HIGHLIGHTS:

- * Played in 21 games with 20 starts.
- * Registered 1737 minutes of action on the pitch sixthmost minutes played on the team.
- * Scored six points on a goal and four assists tied for third on the team in assists.
- * Recorded first goal of the season against Auburn on a penalty kick to give the Seminoles a 1-0 lead.
- * Assisted Kassey Kallman during the 89th minute to push FSU into overtime against rival Florida in Tallahassee.





2 · INES JAURENA

JAURENA'S CAREER-HIGHS Points 2 (Eight Times) last: Virginia, 11/25/11 1 (Eight Times) last: Virginia, 11/25/11 1 (10 Times) last: at Virginia, 10/8/11 3 (Four Times) last: Maryland, 10/13/11 3 (South Alabama, 8/28/09)

- * Two assists came in ACC play found Janice Cayman in the second half of a 4-1 win at NC State and found Cayman again for a goal in a 3-0 victory over Clemson.
- * Final assist came during the NCAA Tournament in a 3-0 victory over Marquette in the third round.
- * Helped lead the Seminoles to the top ranked defense in the ACC during the regular season allowing a leaguelow five goals against conference foes and 14 goals during the regular season.
- * Leader of a defensive unit that opened the season posting three consecutive shutouts only the second time it has happened in school history.
- * Part of a defensive unit that posted an ACC best 13 shutouts including a league best six shutouts in ACC play en route to a conference best 0.49 goal against average in ACC action.

2009 HIGHLIGHTS:

- *Played every minute of every game in her first season at FSU, a span of 25 consecutive games...only one of two Seminoles to perform such a feat joining fellow freshman Tiana Brockway.
- * Started in the backline in each of those 25 games... collegiate debut came in the season opener against Jacksonville
- * Part of a defensive unit that opened the season posting three consecutive shutouts while allowing just seven shots through the first three games including just three shots on goal...the three shutouts to open the season marks the first time it has happened in school history.



- * Part of a defensive unit that posted consecutive shutouts in the ACC Tournament for just the second time in school history.
- * Finished the season leading all Seminole freshmen with nine points on three goals and three assists.
- * Six of her nine points in 2009 resulted in the gamewinning play - two game-winning goals (South Alabama and Miami) and two game-winning assists (Washington State and NC State).
- * Played every minute in all 10 ACC contests including a season-high 110 minutes against Duke.
- * Notched the game-winner in FSU's 4-1 victory over Miami.
- * Recorded a career-high three shots twice vs. South Alabama (8/28) and in the NCAA Quarterfinals against Notre Dame (11/27).

FRENCH NATIONAL TEAM:

- * Member of the French U-17 Women's National Team that competed in the 2008 FIFA U-17 Women's World Cup in New Zealand...started all three matches for France in leading her country to a 1-1-1 record in pool play.
- * Participated in the U-17 European Championship in 2007 and 2008...played for France in the U-18 World Cup in 2008.
- * Member of the U-19 French Women's National Team that went 3-0-0 in second qualifying round to clinch spot in finals of `09 U-19 European Championship held in Belarus in July...started in all three games in the qualifying round.
- * Participated with the French U-19 squad at the UEFA Championships that finished in first place with a 2-0-1 record...played in all three games to help France qualify for the FIFA World Cup.
- * Represented France at FIFA U-20 World Cup...led the French to a third place finish in Group A...played in all

three matches during pool play making starts against Colombia and Germany.

CLUB:

* Played for Vga Saint-Maur.

- * Daughter of Christian Jaurena and Yolande Gabelus.
- * Has an older sister Eva.
- * Majoring in international affairs.



OVERA	LL CAREEI	R					
	MP/MS	SHOTS	GOALS	ASSISTS	POINTS	GWG	GWA
2009	25/25	15	3	3	9	2	2
2010	21/20	9	1	4	6	0	0
2011	26/26	27	4	3	11	3	1
TOTAL	72/71	51	8	10	26	5	3
ACC GA	MES ONLY	Y					
	MP/MS	SHOTS	GOALS	ASSISTS	POINTS	GWG	GWA
2009	10/10	3	2	1	5	1	1
2010	10/10	6	0	2	2	0	0
2011	10/10	16	2	2	6	2	0
TOTAL	30/30	25	4	5	13	3	1
NCAA T	OURNAM	ENT					
	MP/MS	SHOTS	GOALS	ASSISTS	POINTS	GWG	GWA
2009	4/4	3	0	0	0	0	0
2010	4/4	0	0	1	1	0	0
2011	5/5	4	1	0	2	1	0
TOTAL	13/13	7	1	1	3	1	0





14 • TIFFANY McCARTY

FORWARD • 5-4 • R-SENIOR LAUREL, MARYLAND • ST. JOHN'S COLLEGE HS

- FSU career leader in shots (220), goals (46) and points (111).
- FSU career leader in ACC games in points (48), goals (18), multi-goal games (4), shots (91) and tied for first in assists (10).
- Among career leaders at FSU ranks tied for first in multi-goal games (9), sixth in game-winning goals (9) and tied for eighth in assists (19).

2011 HIGHLIGHTS:

- * Started all 26 games in leading FSU to its fifth College Cup appearance in school history.
- * First Seminole to be recognized as a Hermann Trophy semifinalist twice in her career at FSU.
- * Led the team in points (42), goals (18), shots (80), shots on goal (49) and game-winning goals (4).
- * Finished the year ranked second in the ACC in points, points per game (1.62), goals and goals per game (0.69) and tied for sixth in game-winning goals.
- * Ranked nationally in goals per game (28th), total goals (t-8th) and total points (t-12th).
- * Earned a spot on the All-ACC first team in 2011 becoming just the fifth Seminole to be named a two-time first team All-ACC honoree joining Amanda DaCosta, India Trotter, Selin Kuralay and Cindy Schofield.
- * Surpassed Cindy Schofield in 2011 as FSU's all-time points and goals leader...moved passed Mami Yamaguchi as the all-time shots leader in school history.
- * Led the ACC in points (17) and points per game (1.70) and tied for first in goals (7) and goals per game (0.70) against league foes during regular season competition.
- * Notched a career-high for goals scored in a season (18), points (42) and game-winning goals (4) surpassing her previous record of 17, 41 and three, respectively, set as a sophomore in 2009.
- * Registered at least one point in 19 games while scoring at least one goal in 15 games.
- * Became the 12th different Seminole to record a hat trick pouring in a career-high three goals in FSU's 6-2 victory at Clemson...tied a career-high for points in a game with six against the Tigers.
- * Opened the season scoring a goal in FSU's first two games notching the game-winner against Oregon State and the lone goal at Portland.
- * All four game-winning goals came on the road with three of those wins coming against ranked foes – at Oregon State, at Florida, at Clemson and at Virginia Tech.
- * Tallied first multi-point game of the season at Florida as she had a hand in all three goals in a 3-2 victory recorded two goals and an assist en route to earning ACC Player of the Week honors.
- * Recorded a goal and an assist in back-to-back home victories against Boston College and Miami.
- * Scored the equalizer in both games of the ACC Tournament in Cary, N.C., in leading FSU to its first ACC Championship...scored in the second half against Virginia in the semifinals and then with just over five minutes left in regulation in the finals against Wake Forest.
- * Tied for the team lead with six points during the NCAA Tournament...assisted on goals in wins over Samford and Portland...scored a goal against Louisville

and Virginia.

* Recorded a season-high seven shots in FSU's first round NCAA Tournament match against Samford.

2010 HIGHLIGHTS:

* Received a redshirt due to injury.

2009 HIGHLIGHTS:

- * Finished the season as the ACC leader in goals (17) and goals per game (0.68)...ranked second in points with 41 (17G, 7A).
- * Ranked nationally in goals per game (23rd) and points per game (26th).
- * Started all 25 games in 2009 playing over 1,800 minutes on the pitch.
- * Became the second Seminole in school history to be named ACC Offensive Player of the Year joining Mami Yamaguchi who won the award in 2007.
- * Became just the second player in the ACC to win POY honors a year after being named Freshman of the Year (North Carolina's Lindsay Tarpley 2002-03).
- * Seventeen goals tied for the fourth most in a singleseason at Florida State.
- * Partnered with Jessica Price as the fifth duo in school history to record double-digit goals in a single-season... combined with Price to score 33 goals in 2009, second highest scoring combination in one season in school history.
- * With 11 goals as a freshman and 17 as a sophomore, became the fourth Seminole to record double-digit goals in back-to-back seasons (Cindy Schofield, Selin Kuralay and Sanna Talonen).
- * FSU single-season record holder for points in ACC play with 20 (8G, 4A).
- * Had a career night against Clemson establishing a career-high in points (6) while tying career-highs for goals (2) and assists (2).
- * Four multi-goal games on the year scoring two goals in wins over Washington State, UAB, Clemson and Virginia Tech second all-time at FSU with seven career multi-goal games.
- * Very accurate in her shot selection in 2009 as she led the team in SOG% at .716...eight times in 2009 shots she recorded in a game were all on goal...recorded a season-high six shots twice (vs. Jacksonville & Texas A&M).
- * Opened ACC play with eight points on three goals and two assists in wins over Maryland, Boston College and Miami...scored the first goal in a 2-1 victory over Maryland, assisted on the game-winner against the Eagles, posted a goal and an assist in a win over the Hurricanes finished league play with 20 points on 8

HONORS & AWARDS

- * 2009, 2011 MAC Hermann Trophy Semifinalist.
- * 2010, 2011 MAC Hermann Trophy Watch List.
- * 2009 NSCAA First Team All-American.
- * 2011 NSCAA Second Team All-American.
- * 2009, 2011 Soccer America First Team MVP.
- * 2009 TopDrawerSoccer.com First Team, Team of Season.
- * 2009 ACC Offensive Player of the Year.
- * 2009, 2011 All-ACC First Team.
- * 2009, 2011 ACC All-Tournament Team.
- * 2009, 2011 NSCAA Southeast All-Region First Team.
- * 2010 TopDrawerSoccer Preseason Top 100 Women ranked #9 player overall.
- * 2008 ACC Freshman of the Year.
- * 2008 NSCAA Southeast All- Region Second Team.
- * 2008 NSCAA Freshman All-American First Team.
- * 2008 Soccer America Freshman All-American First Team
- * 2008 TopDrawerSoccer.com All-Rookie First Team.
- * 2008 Soccer Buzz Freshman All-American First Team.
- * 2008 Soccer Buzz National Freshman of the Year Finalist.
- * 2008 Soccer Buzz Southeast All-Region Freshman of the Year.
- * 2008 Soccer Buzz Southeast Region All-Freshman Team.
- * 2008 All-ACC Freshman Team.
- * 2009 ACC All-Academic Team.
- * ACC Academic Honor Roll (2008-09, 2009-10).
- * 2009 ESPN's All-Decade Girls' Soccer Team.
- * 9/29/09, 10/20/09, 9/13/11 ACC Player of the Week.
- * 9/30/09 NSCAA National Player of the Week.
- * 8/25/08, 9/29/09, 9/13/11 Soccer American National Team of the Week
- * 8/31/08, 9/28/09, 10/19/09, 9/12/11, 9/26/11 Top-DrawerSoccer Team of the Week.
- * 8/25/08 , 10/13/08 Soccer Buzz Team of the Week.
- * 8/31/08 SoccerFLA.com Player of the Week.

goals and 4 assists.

- * Scored a goal against Duke in a first round victory in the ACC Tournament.
- * Added her third game-winning assist on the year as she found Jessica Price for a goal as FSU defeated Texas A&M in double overtime in the third round of the NCAA Tournament...finished the postseason with three points scoring a goal in a second round victory over California.

2008 HIGHLIGHTS:

- * ACC Freshman of the Year first Seminole in school history to win top freshman honors in the league.
- * Named to the All-ACC Freshman Team one of three Seminole freshmen named to the team tying a school record set twice before in 2001 and 2005.
- * Recorded an outstanding freshman campaign leading the team in shots (73) and shots on goal (39), while rank-



14 - TIFFANY McCARTY

ing second in points (28) and goals (11) in 20 starts...tied for second on the team with two game-winning goals.

- * Ranked in the top 10 in the ACC in shots (3rd), shots per game (3rd), points (6th), points per game (7th), goals (7th) and goals per game (7th).
- * Led all freshmen in the ACC in goals, goals per game, shots, shots per game, points and points per game.
- * Set the freshman school record for shots in a season and ranked third in points and goals.
- * Tallied a career-high five points on two goals and an assist in just the second game of the season and on her first collegiate road trip in a 4-1 victory over Penn State.
- * Matched her career-high in points with two goals and an assist in a win at home against Duke.
- * Tallied four multi-point performances on the year including three two-goal games.
- * Registered a career-high two assists including her first game-winning assist in a 5-2 come-from-behind victory in the regular season finale at NC State.
- * Credited with game-winning goals against Miami and Mississippi Valley State in the first round of the NCAA Tournament.
- * Notched a career-high eight shots in a regular season victory over Virginia Tech.
- * Started all four games in the Seminoles' postseason run to the NCAA Quarterfinals.
- * Scored the first goal of the postseason for Florida State in a 7-0 victory over Mississippi Valley State... found the back of the net in the seventh minute of action for her first postseason goal...the goal would go down as the eventual game-winner.
- * Finished the NCAA Tournament with 13 shots including seven shots on goal...averaged 48.5 minutes on the pitch during postseason play.

U.S. NATIONAL TEAM:

- * Played for the U-16, U-17 and U-18 U.S. National Teams and was the leading goal scorer for the U-16 team in 2006 and the U-17 team in 2007.
- * Invited to participate in the U-20 camp in Chula Vista, Calif., in 2009...member of the 2009 U-20 squad that played in the 10 Nations Tournament in La Manga, Spain played in all three games with two starts.
- * Called into U-20 training camp in late May of 2009 in Carson, Calif...led the U.S. U-20 team to a 1-0-1 record during a two-game road trip in Germany in June of 2009...tallied two goals one each against England and Germany.

- * Participated in U-20 camp at the University of Colorado in July of 2009...guided the U.S. to a 2-0-0 record in a pair of friendly competitions against the Canadian U-20 team.
- * Called into camp with the U-20 squad in Sunrise, Fla., in late December of 2009.
- * Member of the U.S. U-20 team that captured gold at the CONCACAF Qualifier thus earning an automatic berth in the FIFA World Cup...played a full 90 minutes in games vs. Jamaica and Mexico...added a goal in USA's opening round victory over Jamaica...also got the start in the semifinal match against Costa Rica.
- * Led the U.S. U-20 squad to the Four Nations Cup title in La Manga, Spain in February of 2010...played in all three matches as the U.S. went 2-0-1.
- * Participated in U-20 training camp in Gainesville, Fla., from March 14-21, 2010, in Carson, Calif., from April 11-17, 2010 and in German in early June in preparation for the FIFA World Cup.

ODP:

- * Member of the Maryland state ODP squad (2002-07) and a member of the Region I Regional Team (2003-07).
- * Captain of the ODP Regional championship team in 2005...helped the Maryland squad to the 2006 ODP national championship.

CLUB

- * Striker for the Washington Freedom of the W-League for three seasons in 2007, 2008 and 2009 capturing the league championship in 2007...scored a goal in the championship match against the Atlanta Silverbacks.
- * Played for the Pali Blues of the W-League during the summer of 2011.
- \ast Earned W-League Team of the Week Honorable Mention honors in 2009.
- * Also played with the Freestate Shooters (2004-2008)... served as captain for the Freestate Shooters in 2007... captured the 2004 Maryland state cup championship,

the 2007 Region I Premier League championship and the 2007 US Club Soccer national championship with Freestate.

HIGH SCHOOL:

- * Finished her high school career at St. John's College as the all-time leading scorer in goals (191) and assists (74)...her 191 goals broke the Washington Metro area (including Washington D.C., Maryland and Virginia) scoring record held by Laurie Schwoy (188 goals).
- * Led the WCAC Conference in scoring for four straight years while guiding St. Johns to two of the last three WCAC Conference Championships.
- * 2008 PARADE All-American...a three-time NSCAA/adidas High School All-American and a two-time NSCAA/adidas Youth All-American...NSCAA/adidas South Regional All-American (2005-07) and State Player of the Year in the District of Columbia (2005-07)... named Gatorade Player of the Year in the District of Columbia in 2005, 2006 and 2007.
- * Was also a stand out track star at St. Johns College High School competing in a combination of sprint, hurdle and jump events.
- * Named a top 25 recruit by Soccer Buzz.
- * Earned first quarter achievement with honors (2004-05) and third quarter achievement with honors (2006-07)...was awarded achievement with honors in 2007.

- * Daughter of Vinson and Gloria McCarty.
- * Has three brothers Vincent, Britten and Ian; Ian played soccer at Hofstra.
- * Graduated in the fall of 2011 with a B.S. in psychology and a minor in child development; pursuing a Masters' degree in sport management.

OVERAL	LL CAREEI	3					
	MP/MS	SHOTS	GOALS	ASSISTS	POINTS	GWG	GWA
2008	23/20	73	11	6	28	2	1
2009	25/25	67	17	7	41	3	3
2011	26/26	80	18	6	42	4	2
TOTAL	74/71	220	46	19	111	9	6
ACC GA	MES ONLY	7					
	MP/MS	SHOTS	GOALS	ASSISTS	POINTS	GWG	GWA
2008	10/9	35	4	3	11	1	1
2009	10/10	24	8	4	20	1	2
2011	10/10	32	7	3	17	2	1
TOTAL	30/29	91	19	10	48	4	4
NCAA T	OURNAM	ENT					
	MP/MS	SHOTS	GOALS	ASSISTS	POINTS	GWG	GWA
2008	4/4	13	1	0	2	1	0
2009	4/4	10	1	1	3	0	1
2011	5/5	16	2	2	6	0	1
TOTAL	13/13	39	4	3	11	1	2
* did not play in	2010 due to redshirt						





6 · JESSICA PRICE

FORWARD • 5-5 • R-SENIOR LIBERTYVILLE, ILLINOIS • VERNON HILLS HS

• Among career leaders at FSU, ranks second in game-winning goals (11), tied for second in assists (25), sixth in points (71) and 10th in goals (23).

2011 HIGHLIGHTS:

- * Appeared in 24 matches for FSU making 12 starts.
- * Ranked third on the team with 17 points on four goals and nine assists.
- * Finished the season as the team leader in assists with nine...tied for fifth in the ACC with an assists per game average of 0.46.
- * Tallied a team-high four game-winning assists including two in the NCAA Tournament game-winners came at Oregon State, against New Mexico, Samford (NCAA) and Louisville (NCAA).
- * Recorded two game-winning goals on the year tied for the second most on the team...scored the gamewinner against Marquette and at North Carolina in double overtime of the ACC Tournament Quarterfinals.
- * Scored the golden goal in FSU's 1-0 victory over UNC in the ACC Tournament Quarterfinals handing the Tar Heels their first-ever loss in the ACC Tournament... became the first Seminole to register a golden goal in the ACC Tournament...with two career golden goals became the fourth Seminole to record multiple golden goals at Florida State.
- * Had a stretch of four straight games with a point New Mexico (1), North Florida (3), Marquette (2) and UAB (1).
- * Recorded a season-high three shots against Mercer.
- * Scored a goal and an assist in leading the Seminoles to their first ACC Championship...scored the game-winner against UNC and assisted on the game-tying goal in the finals against Wake Forest to force overtime and then eventually penalty kicks...earned a spot on the ACC All-Tournament team for her efforts.
- * Tallied two assists in the NCAA Tournament both game-winners against Samford and Louisville...active postseason leader in points, goals and assists.

2010 HIGHLIGHTS:

* Received a redshirt due to injury.



2009 HIGHLIGHTS:

- * Finished the season as the ACC leader in scoring with 42 points (16G, 10A), second in goals and tied for second in assists...led the league with eight game-winning goals.
- * One of only three players in the ACC to rank in the top 10 in all three major offensive categories (points, goal, assists).
- * Ranked nationally in points per game (24th).
- * Became just the second player in FSU history to record double-digit goals and assists in a single-season joining Mami Yamaguchi (24G, 18A in 2007).
- * Sixteen goals and 10 assists tied for the sixth and third-most, respectively, in a single-season at Florida State.
- * Became just the sixth player in school history and third in the last three years (Miami Yamaguchi & Katrin Schmidt in 2007) to reach double-digit assists in a single-season.
- * Partnered with Tiffany McCarty as the fifth duo in school history to record double-digit goals in a single-season...combined with McCarty to score 33 goals in 2009, second highest scoring combination in one season in school history.
- * Incredible run during the NCAA Tournament with four goals in three games accounting for all three game-winning goals...opened the tournament with three goals in two games and followed with the golden goal in double overtime in the third round against Texas A&M.
- * Moved into sixth place all-time for points (12) and tied for third in goals (5) in the postseason.
- * Registered eight game-winning goals on the year, an FSU single-season record (previously held by Leah Gallegos with 7 in 2003)
- * Recorded four game-winning goals in her last six games including three in her last four...tallied three game-winning goals in league play.
- * Registered her first career multi-goal game scoring twice in a 3-0 victory at Stetson...broke a scoreless tie during the early portion of the second half scoring in the 47th minute, the goal was the eventual game-winner.
- * Four multi-goal games on the year scoring twice in wins against Stetson, Washington State, Clemson and SE Louisiana.
- * Led the team with nine multi-point performances on the year including six games with at least one goal and one assist (South Alabama, Washington State, UAB, Miami, NC State and Virginia Tech in the ACC Tournament).

HONORS & AWARDS

- * 2009 All-ACC Second Team.
- * 2009 NSCAA Southeast All-Region Third Team.
- * 2009, 2011 ACC All-Tournament Team.
- * 2009, 2011 ACC All-Academic Team.
- * 9/8/09, 9/6/11 ACC Player of the Week.
- * 9/9/09 NSCAA Player of the Week.
- * 9/8/09, 9/7/11 Soccer America Team of the Week.
- *9/7/09, 11/16/09 TopDrawerSoccer.com Team of the Week.
- * ACC Academic Honor Roll honoree (2007-08, 2008-09, 2009-10, 2010-11, 2011-12) the only five-time honoree in program history.
- * FSU Dean's List (Spring 2011, Fall 2011, Spring 2012).
- * Three assists against South Alabama tied a school record for assists in a single-game...became just the third player in school history to record three assists in a game joining Erin Grimsley (1996) and Mami Yamaguchi (2007).

2008 HIGHLIGHTS:

- * Saw action in 22 games including six starts in her first collegiate season...started the first four games of the season earning her first collegiate start against UCF playing 53 minutes in the season opener.
- * Registered a career-day in Florida State's first road game of the season tallying career-highs in shots (6) and points (3) in a 4-1 win at Penn State...registered her first career goal and first career assist against the Nittany Lions scored just over two minutes into the start of the game while assisting on Tiffany McCarty's goal to give FSU a 3-0 first half lead.
- * Tallied a season-high 80 minutes against Penn State and played 50+ minutes in five of 22 games in 2008... closed out the season playing over 900 minutes on the pitch.
- * Finished the year with 12 points on three goals and six assists...tied for third on the team in assists and seventh in points.
- * Recorded two assists in league play...collected her first point against an ACC opponent with an assist against Duke followed with an assist in a 4-0 win over Clemson...recorded an assist in consecutive games twice in 2008 (Penn State/Connecticut & Duke/Clemson).
- * Finished the season with 32 shots and 16 shots on goal, good for a .500 shots on goal percentage.
- * Played in all four games in the Seminoles' postseason run to the NCAA Quarterfinals.
- * Notched four points in the first weekend of the NCAA Tournament tallying a career-high two assists against Mississippi Valley State and the game-winning goal against Auburn in the first and second rounds of action, respectively.



6 · Jessica Price

- * Second assist against the Devilettes came off a header by Marissa Kazbour following a near side throw-in.
- * Lone goal of the NCAA Tournament came in the 39th minute against Auburn in a 1-0 second round victory...the goal marked her first career game-winner.
- * Tallied nine shots in postseason play including five shots on goal...averaged 39.5 minutes per game.

2007 HIGHLIGHTS:

* Received a redshirt due to injury.

ODP:

- * Member of the Illinois ODP state team in 2003 and 2005
- * 2005 Region II ODP team member.
- * Played in the 2005 ODP Thanksgiving Intercollegiate Regional event in Boca Raton, Fla.

CLUB:

- * Played for the Eclipse Select 88/89 in 2007 which ranked as the number one club team in the nation.
- * Scored three goals in the finals in leading the Chicago based Eclipse Select Club team to the U-17 USYA national title in 2006.
- * Moved up an age class during the summer of 2008 playing with the Eclipse Select 89/90...advanced to the national tournament in Arkansas finishing third overall... notched three goals during the national competition.
- * Garnered six Illinois State Cup Championships, while helping her teams capture the 2005 Puma Gold Cup Championship, the 2003 Disney Championship, the 2003 Region II Championship and the U-17 National Championship.
- * Recipient of the adidas Golden Boot Award in 2006 while playing for the USYS U-17 national champion-ship team.
- * Captured the U-17 Regional Championship UYSA in 2003 and 2006.
- * Played with the Chicago Red Eleven of the W-League during the summer of 2009.
- * Was a member of the Pali Blues of the W-League during the summer of 2011.

HIGH SCHOOL:

- * Voted one of Illinois top 20 recruits by the Chicago Sun-Times.
- * Three-year varsity starter for Vernon Hills High School.
- * Single-season leading scorer in 2005 registering 21 goals and 14 assists on her way to earning all-conference and all-sectional honors...earned all-state special mention accolades as a forward.
- * Named to the 2005 Daily Herald All-Area team, while earning Pioneer Press Rookie of the Year accolades.
- * Earned high school varsity letters in soccer, basketball and volleyball.
- *Three-time letter winner in varsity track and field competing in the 100m dash and long jump events.

- * Listed as a top 150 recruit in America by Soccer Buzz in 2007.
- * An Honor Roll student at Vernon Hills High School.

- * Daughter of Kevin and Minnie Price.
- * Has a brother Kevin, sister Stephanie and nephew Miles
- * Graduated in the spring of 2011 with a B.S. in sport management; pursuing a Master's degree in sport psychology.
- * Grandfather played in the Negro Baseball League.
- * Active member in Fellowship of Christian Athletes and Adopt-A-Family.
- * Volunteered at the Inner-City Soccer Program.



OVERA	LL CAREEI	R									
	MP/MS	SHOTS	GOALS	ASSISTS	POINTS	GWG	GWA				
2008	22/6	32	3	6	12	1	0				
2009	25/24	59	16	10	42	8	1				
2011	24/12	22	4	9	17	2	4				
TOTAL	71/42	113	23	25	71	11	5				
ACCCA	ACC GAMES ONLY										
ACC GA											
	MP/MS	SHOTS	GOALS	ASSISTS	POINTS	GWG	GWA				
2008	10/2	11	0	2	2	0	0				
2009	10/10	21	5	3	13	3	0				
2011	8/5	4	1	2	4	0	0				
TOTAL	28/17	36	6	7	19	3	0				
NCAAT	'OHDNIAM'	DAIT									
NCAA I	OURNAM:										
	MP/MS	SHOTS	GOALS	ASSISTS	POINTS	GWG	GWA				
2008	4/0	9	1	2	4	1	0				
2009	4/4	11	4	0	8	3	0				
2011	5/1	4	0	2	2	0	2				
TOTAL	13/5	24	5	4	14	4	2				
* did not play in	2007 & 2010 due to	redshirt									





3 · CASEY SHORT

MIDFIELDER/DEFENDER • 5-6 • R-SENIOR Naperville, Illinois • Naperville Central HS

• Among career leaders at FSU, tied for first in career assists in ACC play with 10.

2011 HIGHLIGHTS:

* Received a redshirt after suffering a season ending injury during the preseason.

2010 HIGHLIGHTS:

- * One of a school record seven Seminoles named to the All-ACC first or second teams.
- * Also one of a school record seven Seminoles named to the ACC Academic Team.
- * One of six Seminoles to start every game during the regular season and NCAA Tournament.
- * Tallied 1839 minutes on the pitch, which was the fourth most of any Seminole.
- * Ranked third on the team in shots (38), shots on goal (18) and goals (5).
- * Finished the season fourth on the team in assists (3).
- * Recorded season-highs in points (13) and goals with five.
- * Led Florida State in the season opener vs. Washington State with four shots including three shots on goal.
- * Scored her first goal of the 2010 season in the 6-0 victory over Stetson victory.
- * Tallied two multi-goal games on the year scoring twice at NC State and against Middle Tennessee State in the first round of the NCAA Tournament.
- * One of her two goals against NC State went down as the game-winner her only GWG of the season.
- * Assisted on Kassey Kallman's goal in the 89th minute to push FSU into overtime against rival Florida in Tallahassee.
- * Delivered an assist to Janice Cayman against No. 3 Maryland, while notching her third assist of the season on a goal by Tori Huster in the 3-0 victory over Clemson.
- * Recorded a career-high six shots in a 4-1 win at NC State.
- * Tied for second on the team with six points during the ACC regular season scoring two goals and adding two assists while taking 17 shots.
- * Ten of her 14 career assists have come against league opponents.
- * Two goals against Middle Tennessee State in the first round of the NCAA Tournament served as her first goals in postseason play.

2009 HIGHLIGHTS:

* Made her first appearance of the season against UAB;

started the second half and played 15 minutes...missed the first six games of the season due to injury.

- * First start of the season came in the ACC opener at home against Maryland
- * Finished the season appearing in 13 matches, while making seven starts.
- * Tallied assists in her first three ACC games in wins over Maryland, Boston College and Miami - notched the game-winner against the Hurricanes...dating back to her freshman campaign recorded assists in six of her last seven conference games.
- * Assist against Miami made her the all-time leader at FSU for assists in ACC play with her eighth a feat performed in just 13 career ACC games.
- * Played in all three games in the ACC Tournament in Cary making two starts...finished the tournament with four shots, one on goal and one assist, while playing a tournament-high 65 minutes in the finals against North Carolina
- * Started FSU's first round NCAA Tournament matchup against SE Louisiana - recorded two shots including a shot on goal in 44 minutes of action.
- * Brought the Seminoles back from a one-goal, second-

HONORS & AWARDS

- * 2011 Lowe's Senior CLASS Award Watch List.
- * 2010 All-ACC Second Team.
- * 2010 All-ACC Academic Team.
- * 2010 NSCAA Southeast Academic All-Region First Team.
- * 2010 Finished year ranked 87th player on TopDrawerSoccer's National Top 100 List.
- * 2008 All-ACC Freshman Team.
- * 2008 Soccer America Freshman All-American Second Team.
- * 2008 Soccer Buzz Southeast Region All-Freshman Team.
- * ACC Academic Honor Roll four-time honoree (2008-09, 2009-10, 2010-11, 2011-12).
- * FSU's President's List (Fall 2011, Spring 2012).
- * FSU's Dean's List (Fall 2008, Spring 2009, Fall 2009, Spring 2010, Fall 2010, Spring 2011).

half deficit in the third round against Texas A&M... recorded her fifth assist of the season finding Lauren Switzer on a header off a long pass to the far post to even the game at a goal apiece.

* Finished the season ranked sixth in the ACC in assists per game (0.40).

2008 HIGHLIGHTS:

- * One of three Seminole freshmen named to the All-ACC Freshman Team tying a school record set twice before in 2001 and 2005.
- * Appeared in 23 games making 18 starts while playing





3 · CASEY SHORT

over 1,500 minutes in her first collegiate season.

- * One of three freshmen to play in every game...joined Tori Huster as the only two freshmen to start all 10 ACC regular season games.
- * Finished her freshman campaign with 10 points on two goals and six assists.
- * Tied for third on the team in assists and fifth in shots with 39.
- * Five of her six assists came in league play, tying the single-season school record for assists during the ACC regular season with Sarah Wagenfuhr...went a stretch of recording an assist in three straight games.
- * Tied for third in assists (5) and assists per game (0.50) in the ACC in conference games only.
- * Got her collegiate career off to a fine start scoring two goals in 45 minutes of action on opening day against UCF...became just the third Seminole freshman to score a goal on opening day while her point total was the second most all-time among Seminole freshmen.
- * Recorded a season-high five shots on the road against Connecticut...matched that mark with five shots on the road at Maryland.
- * Notched her first career assist finding Sanna Talonen for her second goal of the game in the 64th minute against the Huskies.
- * Tallied her first assist in league play finding Rachel Lim for the game's first goal in a 3-1 victory over Virginia Tech.
- * Found Talonen for the equalizer against North Carolina to erase a two-goal deficit on the road against the Tar Heels.
- * Earned her first career game-winning assist finding Tiffany McCarty for a goal against Miami...finished the season tied for second on the team with three game-winning assists...posted consecutive game-winning assists against Duke and Clemson.
- * Finished the season starting 18 consecutive games averaging 73 minutes of action during that stretch...played every minute in two consecutive games (Maryland, Boston College) and four overall.
- * Started all four games in the Seminoles' postseason run to the NCAA Quarterfinals averaging more than 70

minutes of action during the NCAA Tournament.

- * Played all 90 minutes in the quarterfinals at Notre Dame led the team with three shots.
- * Wrapped up the postseason tournament with 10 shots including five shots on goal.

U.S. NATIONAL TEAM:

- * Pool player for the U-14 U.S. National Team...participated with the U-15, U-16, U-17 and U-18 U.S. National Teams...participated in the U-20 camp in Chula Vista, Calif., in 2009.
- * Member of the 2009 U-20 squad that played in the 10 Nations Tournament in La Manga, Spain started all three games for Team USA tallying three points on a goal and an assist...scored the only goal in a 1-1 tie against France.
- * Led the U.S. U-20 team to a 1-0-1 record during a twogame road trip in Germany in June of 2009...played in both games against England and Germany.
- * Participated in U-20 camp at the University of Colorado in July of 2009...guided the U.S. to a 2-0-0 record in a pair of friendly competitions against the Canadian U-20 team.
- * Called into camp with the U-20 squad in Sunrise, Fla., in late December of 2009.
- * Member of the U.S. U-20 team that captured gold at the CONCACAF Qualifier thus earning an automatic berth in the FIFA World Cup...started two matches for the U.S. playing the full 90 minutes against Trinidad & Tobago and getting the starting nod in the finals against Mexico.
- * Led the U.S. U-20 squad to the Four Nations Cup title in La Manga, Spain in February of 2010...started two matches, while appearing in all three.
- * Participated in U-20 training camp in Gainesville, Fla., from March 14-21, 2010, in Carson, Calif., from April

- 11-17, 2010 and in German in early June in preparation for the FIFA World Cup...registered an assist in a friendly match against the University of Florida.
- * Member of the U.S. U-20 squad that made it to the quarterfinals of the 2010 FIFA World Cup...started the quarterfinal match against Nigeria and played 65 minutes.
- * Invited to U-23 camp twice in 2011 April 24-May 1 and May 15-21 both in California.
- * Participated with the U-23's at the Three Nations Tournament in Falun, Sweden, June 12-22, 2011.

CLUB:

- * Participated with the Chicago Magic '89-'90 squad.
- * Played with the Chicago Red Eleven of the W-League during the summer of 2009.

HIGH SCHOOL:

- * 2008 PARADE All-American.
- * Two-time NSCAA/adidas Youth All-American.
- * Four-time Illinois state cup champion...former Chicago Tribune Toyota Athlete of the Week.
- * Top rated soccer recruit in 2008 as ranked by the Chicago Sun Times.
- * Two-time state champion in the 800m run and a state champion in the 400m dash.
- * Garnered 4.0 High Honor Roll accolades since her freshman year at Naperville Central...named an Illinois State Scholar.
- * Named a top 25 recruit by Soccer Buzz.

- * Daughter of Kerrwin and LeeShelle Short.
- * Graduated in the fall of 2011 with a B.S. in criminology and a minor in sociology; pursuing a Masters' degree in sport management.

OVERA	LL CAREEI	R									
	MP/MS	SHOTS	GOALS	ASSISTS	POINTS	GWG	GWA				
2008	23/18	39	2	6	10	0	3				
2009	13/7	14	0	5	5	0	1				
2010	22/22	38	5	3	13	1	0				
TOTAL	58/47	91	7	14	28	1	4				
ACC GA	ACC GAMES ONLY										
	MP/MS	SHOTS	GOALS	ASSISTS	POINTS	GWG	GWA				
2008	10/10	14	0	5	5	0	3				
2009	4/4	7	0	3	3	0	1				
2010	10/10	17	2	2	6	1	0				
TOTAL	24/24	38	2	10	14	1	4				
NCAA T	OURNAM	ENT									
	MP/MS	SHOTS	GOALS	ASSISTS	POINTS	GWG	GWA				
2008	4/4	10	0	0	0	0	0				
2009	4/1	3	0	1	1	0	0				
2010	4/4	7	2	0	4	0	0				
TOTAL	12/9	20	2	1	5	0	0				
* did not play in	2011 due to redshirt										





1 • TAYLOR VANCIL

Goalkeeper • 5-7 • Senior Youngsville, North Carolina • Louisville

HONORS & AWARDS

* 2008 - U-17 Women's World Cup Golden Glove Award.

VANCIL'S CAREER-HIGHS

2011 HIGHLIGHTS:

- * Appeared in seven games making three starts for the Seminoles in goal.
- * Posted a record of 2-1-0 with a pair of shutouts.
- * Registered shutout victories over UAB and NC State.
- * Made 15 saves in over 406 minutes of action on the pitch en route to posting a .714 save percentage...recorded a season-high six saves at Virginia.
- * Allowed goals in just two of her seven appearances.
- * Made her Florida State debut at the start of the second half against North Florida...played 40 minutes and did not give up a goal.
- * First career start as a Seminole came at UAB...played all 90 minutes and made two saves for the shutout.
- * Saw action in goal against Stanford in the national semifinals at the KSU Stadium in Kennesaw, Ga.



UNIVERSITY OF LOUISVILLE (2009-10):

- * Started 35 games in her first two years at Louisville recording over 3200 minutes in goal and posting a record of 15-20-1.
- * Made 183 saves in two seasons including 125 stops in 2010...posted a career .766 save percentage with eight shutouts.

U.S. NATIONAL TEAM/ODP/CLUB:

- * Member of the U.S. U-20 and U-17 National Teams... recipient of the Golden Glove award at the U-17 Women's World Cup led U.S. to the finals.
- * Played with the Illinois State team (2006-08), Region II team (2007-08), Eclipse Select (2005-08) and Real Colorado Cougars in 2009.
- * 2007 ODP Region 2 Camp Golden Glove, 2006 US Youth Soccer National Championships Golden Glove

- * Daughter of Rick and Becky Vancil.
- * Has a brother Derek and a sister Paige.
- * Majoring in social sciences.





OVERALL CAREER										
AT LOUISVILLE	MP/MS	MINUTES	SAVES	GA	GAA	so	RECORD			
2009	17/16	1512:18	58	24	1.43	3	5-11-1			
2010	19/19	1710:56	125	32	1.68	5	10-9-0			
TOTAL	36/35	3223:14	183	56	1.56	8	15-20-1			
AT FSU	MP/MS	MINUTES	SAVES	GA	GAA	so	RECORD			
2011	7/3	406:06	15	6	1.33	2	2-1-0			
TOTAL	7/3	406:06	15	6	1.33	2	2-1-0			
ACC GAM	ACC GAMES ONLY									
	MP/MS	MINUTES	SAVES	GA	GAA	SO	RECORD			
2011	3/2	227:57	12	6	2.37	1	1-1-0			
TOTAL	3/2	227:57	12	6	2.37	1	1-1-0			
NCAA TOURNAMENT										
	MP/MS	MINUTES	SAVES	GA	GAA	so	RECORD			
2011	1/0	5:33	0	0	0.00	0	0-0-0			
TOTAL	1/0	5:33	0	0	0.00	0	0-0-0			



SEMINOLE JUNIORS



19 · KELSEY WYS

GOALKEEPER • 5-9 • R-Junior Coral Springs, Florida • Stoneman Douglas HS

- FSU career leader in ACC games with eight shutouts.
- Among career leaders at FSU, ranks tied for first with 20 shutouts, second in goals against average (0.88), third in wins (32) and fourth in minutes played (3968).

2010 HIGHLIGHTS:

- * One of a school record seven Seminoles named to All-ACC first or second teams.
- * Finished her freshman campaign starting 22 matches between the posts posting a record of 16-5-1.
- * Ranked second in minutes played with 2004 minutes.
- * One of six Seminoles that started and played in every game during the regular season and NCAA Tournament.
- * Led the ACC in shutouts (12), shutouts per game (0.55), save percentage (.843) and saves (91).
- * Finished second in the ACC in goals against average (0.76), while posting the top GAA during the league regular season at 0.49.
- * Set the FSU freshman mark for GAA and shutouts, while her wins and saves ranked second.
- * Helped lead the Seminoles to the top ranked defense in the ACC during the regular season allowing a leaguelow five goals against conference foes and 14 goals during the regular season.
- * Leader of a defensive unit that opened the season posting three consecutive shutouts, only the second time it has happened in school history.
- * Part of a defensive unit that posted an ACC best 13 shutouts including a league best six shutouts in ACC play en route to a conference best 0.49 goal against average in ACC action.

2009 HIGHLIGHTS:

* Redshirted the 2009 season.

U.S. NATIONAL TEAM:

* U.S. U-20 National Team pool player...participated in training camp with the U.S. U-18 squad in July of 2009. * Played for the United States in the 2008 CONCACAF U-17 National Tournament in Trinidad and Tobago.

HONORS & AWARDS

- * 2011 ACC Tournament MVP.
- * 2011 ACC All-Tournament Team.
- * 2010 All-ACC Second Team.
- * 2010, 2011 ACC All-Academic Team.
- * 2010 Soccer America Freshman All-American Second Team.
- * 2010 TopDrawerSoccer.com All-Rookie Second Team.
- * 2010 Ranked #28 on TopDrawerSoccer.com National Top 100 Freshmen.
- *8/23/10, 11/7/11 TopDrawerSoccer.com Team of the Week.
- * ACC Academic Honor Roll (2009-10, 2010-11).
- * Called into camp with the U-20 squad, March 14-21, 2010, in Gainesville, Fla...played 45 minutes in goal for the U.S. in a 3-0 victory over the University of Florida.

CLUE

- * Played for the Parkland Predators (2006-09).
- * Member of the Coral Springs Renegades squad that captured the state championship in 2005.
- * Played with the Colorado Rush of the W-League during the summer of 2010.

HIGH SCHOOL:

- * 2009 PARADE All-American...2009 Sun-Sentinel Class 6A-5A Player of the Year...2009 Miami Herald Player of the Year...2008 NSCAA Florida Player of the Year.
- * Received All-County first team honors from the Miami Herald and Sun-Sentinel in 2006, 2007 and 2008.
- * Claimed the Class 6A State Championship with Douglas High School in back-to-back seasons (2006 & 2007).
- * Played for the Class 6A state finals in 2009.
- * Set Broward County record & tied state record for most shutouts in a season with 22 during her senior campaign in 2009.
- * Honor Roll student throughout high school.

PERSONAL:

- * Daughter of Richard and Gay Wys.
- * Has a sister Kayla.
- * Double majoring in family and child sciences and business.

WYS'
CAREER-HIGHS
Minutes110:00 (Twice)
last: vs. Wake Forest, 11/6/11 (ACC Champ. Game)
Saves 15 (Duke, 10/3/10)
Fewest Goals Allowed0 (24 Times)
last: Virginia, 11/25/11
Goals Allowed5 (at Stanford, 11/26/10)
Assists1 (Twice)
last: vs. Virginia, 11/4/11

2011 HIGHLIGHTS:

- * Started 23 games in leading FSU to its fifth College Cup appearance.
- * Finished the season with 16 wins for the second straight year tied for the fifth most wins in a single-season in school history...posted a record of 16-6-1.
- * Recorded 61 saves and a .735 save percentage... notched a goals against average of 1.01.
- * Posted eight shutouts including three in the NCAA Tournament to tie a school record performed twice before the 2011 season...sits with five career postseason shutouts and became FSU's all-time leader in shutouts in the NCAA Tournament following the Seminoles' second round victory over Louisville.
- * Recorded two shutouts in league play (vs. Boston College and Virginia Tech) to become FSU's all-time leader in shutouts in ACC games with eight.
- * Part of a defensive unit that allowed just two goals in three games over 305 minutes of action during FSU's run to its first ACC Championship.
- * Garnered ACC Tournament MVP honors after finishing the championship with a 0.59 GAA and 10 saves... made three saves in four penalty kicks opportunities during the final's shootout against Wake Forest to lead FSU to its first league championship...also assisted on a goal in a win over Virginia.
- * Registered a season-high seven saves in the season opener at Oregon State...recorded four or more saves in a game seven times.
- * Finished in the top 10 in the ACC in shutouts (6th), GAA (8th), saves (8th), saves per game (2.65 8th) and save percentage (9th).
- * Recorded over 1,900 minutes between the posts... ranked 30th in the nation in minutes played.
- * Made school history as the first Seminole keeper to register two assists in one season...found Tiffany Mc-Carty twice first at Portland in the second game of the season and then against Virginia to tie the game at one in the ACC Tournament semifinals...became the first keeper to be credited with an assist since Ali Mims in 2005.

OVERALL CAREER											
	MP/MS	MINUTES	SAVES	GA	GAA	so	RECORD				
2010	22/22	2004:06	91	17	0.76	12	16-5-1				
2011	23/23	1964:08	61	22	1.01	8	16-6-1				
TOTAL	45/45	3968:14	152	39	0.88	20	32-11-2				
ACC GAN	ACC GAMES ONLY										
	MP/MS	MINUTES	SAVES	GA	GAA	SO	RECORD				
2010	10/10	919:11	41	5	0.49	6	7-2-1				
2011	8/8	675:00	21	11	1.47	2	4-4-0				
TOTAL	18/18	1594:11	62	16	0.90	8	11-6-1				
NCAA TO	DURNAM	1ENT									
	MP/MS	MINUTES	SAVES	GA	GAA	SO	RECORD				
2010	4/4	360:00	19	6	1.50	2	3-1-0				
2011	5/5	444:27	12	4	0.81	3	4-1-0				
TOTAL	9/9	804:27	31	10	1.12	5	7-2-0				



SEMINOLE JUNIORS



9 · KASSEY KALLMAN

Defender • 5-8 • Junior Woodbury, Minnesota • Woodbury HS

• Representing Florida State and the United States at the 2012 U-20 FIFA Youth World Cup in Japan (August 19 - September 8).

2011 HIGHLIGHTS:

- * Started all 26 games in leading FSU to its fifth College Cup appearance in school history.
- * Equaled her offensive production from her freshman campaign with nine points on three goals and three assists tied for the eighth most points on the team.
- * Led all Seminoles in minutes played with 2,378... played every minute of every game in 2011.
- * Tallied two game-winning goals tied for the second most on the team – scoring the lone goal in a 1-0 victory over New Mexico...second game-winner came against Louisville in the NCAA Tournament.
- * Tallied three points in the NCAA Tournament with a goal against Louisville and an assist in FSU's quarterfinal victory over Virginia.
- * Registered 11 shots on the year with eight on frame good for a .727 shots on goal percentage the high-

est among Seminoles with at least 20 starts...recorded a season-high two shots at home against North Carolina.

- * Helped lead the Seminole defense to 12 shutouts, tied for the fourth most in school history, including three shutouts in the NCAA Tournament to tie a school record performed twice before the 2011 season.
- * Part of a defensive unit that allowed just two goals in three games over 305 minutes during FSU's run to its first ACC Championship.

2010 HIGHLIGHTS:

- \ast The only true freshman to start every game during the 2010 regular season and lead the team in minutes played with 2022 minutes on the pitch.
- * One of six Seminoles who started and played in every game during the regular season and in the NCAA Tournament.

HONORS & AWARDS

- * 2011 Capital One/CoSIDA Academic All-District IV First Team.
- * 2010 All-ACC Second Team.
- * 2010 All-ACC Freshman Team.
- * 2010, 2011 ACC All-Academic Team.
- * 2010 Soccer America Freshman All-American First Team.
- * 2010 TopDrawerSoccer.com All-Rookie Second Team.
- * 2010 WSU Invitational All-Tournament Team.
- * 2010 Ranked #28 on TopDrawerSoccer.com National Top 100 Freshmen.
- * 11/22/10, 8/29/11 TopDrawerSoccer.com Team of the Week.
- * FSU Dean's List (Spring 2011).
- * ACC Academic Honor Roll (2010-11).







SEMINOLE JUNIORS

9 · KASSEY KALLMAN

KALLMAN'S CAREER-HIGHS Points 2 (Six Times) last: vs. Louisville, 11/20/11 1 (Six Times) last: vs. Louisville, 11/20/11 1 (Six Times) last: Virginia, 11/25/11 2 (Four Times) last: North Carolina, 9/29/11 2 (Florida, 9/10/10)

- * Led all freshmen with nine points on three goals and three assists.
- * Three of her six tallies went as game-winners as she posted a GWG and two game-winning assists.
- * Against Stetson, recorded the first shot, shot on goal and assist of her collegiate career.
- * Recorded the first goal of her career in the 89th minute against Florida to push the game into overtime.
- * Posted her second career goal, which also marked her first game-winning goal against UCF.
- * Credited with game winning assist to Tori Huster against Miami and again against Marquette in the Sweet 16.
- * Scored her first career postseason goal against USF in the second round of the NCAA Tournament and then delivered the game winning assist to Rachel Lim in the first half against Marquette in the Sweet 16 to advance the Seminoles to their sixth straight Elite Eight.
- * Finished the season with 13 shots including seven shots on goal for a .538 shots on goal percentage.
- * Helped lead the Seminoles to the top ranked defense in the ACC during the regular season allowing a leaguelow five goals against conference foes and 14 goals during the regular season.
- * Leader of a defensive unit that opened the season posting three consecutive shutouts only the second time it has happened in school history.
- * Part of a defensive unit that posted an ACC best 13 shutouts including a league best six shutouts in ACC play en route to a conference best 0.49 goal against average in ACC action.

U.S. NATIONAL TEAM:

- * Called up to the U.S U-20 National Team training camp in February of 2010...competed with the team in Spain in March.
- * Participated in U-20 camp twice in 2011 practicing in California on Feb. 13-21 & June 4-12.
- * Member of the U-20 squad that traveled to La Manga, Spain for friendly matches.
- * Started all five games with the U-20 team at the CON-CACAF Tournament helping the USA clinch a berth in the 2012 FIFA U-20 World Cup in Japan...played every



minute of every match in Panama and served as team captain in the final pool play match against Panama.

* Will competed with the U.S. U-20 team in Japan at the FIFA World Cup (August 19 - September 8).

CLUB

- * Participated with the Woodbury Inferno (2001-2010)... claimed five state championships with the Inferno.
- \ast Played with the Region II ODP team `92 for three years (2006-08).

HIGH SCHOOL:

- * 2009 NSCAA /adidas High School All-American.
- * Named All-State as a senior and All-Conference as a junior and senior.
- * Earned All-Conference honorable mention as a sophomore and a freshman.
- * Received Ms. Hustle accolades at Woodbury following

her sophomore and junior campaigns.

- * Two-time state champions at Woodbury in 2006 & 2008...led Woodbury to third place at states as a sophomore in 2007...finished second at state playoffs in 2009.
- * A basketball standout earning All-Conference honors as a junior and honorable mention All-Conference accolades as a sophomore...named Ms. Hustle as a sophomore and a junior.
- * Honor Roll student all four years of high school.

- * Daughter of Rich and Laura Kallman.
- * Has three brothers Brian, Brad and Brent and two sisters - Krystle and Kylie; Brian played soccer at Creighton and Brent currently plays for the Blue Jays; Krystle and Kylie played at Minnesota, while Krystle currently serves as an assistant coach at Minnesota.
- * Majoring in business.

ACCEIVED IVI	s. Trustie accoratie	s at woodbury	TOHOWING	Majornig in be	15111C55.		
OVERA	LL CAREEI	R					
	MP/MS	SHOTS	GOALS	ASSISTS	POINTS	GWG	GWA
2010	22/22	13	3	3	9	1	2
2011	26/26	11	3	3	9	2	0
TOTAL	48/48	24	6	6	18	3	2
ACC GA	MES ONLY	Y					
	MP/MS	SHOTS	GOALS	ASSISTS	POINTS	GWG	GWA
2010	10/10	3	0	1	1	0	1
2011	10/10	5	0	1	1	0	0
TOTAL	20/20	8	0	2	2	0	1
3.50.4.5							
NCAA I	OURNAM	ENT					
	MP/MS	SHOTS	GOALS	ASSISTS	POINTS	GWG	GWA
2010	4/4	3	1	1	3	0	1
2011	5/5	1	1	1	3	1	0
TOTAL	9/9	4	2	2	6	1	1





21 · MARTA BAKOWSKA-MATHEWS

Midfielder • 5-9 • Sophomore Herne Bay, Kent, England • St. Michaels Univ.

BAKOWSKA-MATHEWS' CAREER-HIGHS Points 1 (at UAB, 9/4/11) Goals 0 Assists 1 (at UAB, 9/4/11) Shots 3 (at Portland, 8/21/11) SOG 1 (Twice) last: New Mexico, 8/26/11

2011 HIGHLIGHTS:

- * Appeared in 20 games making four starts in her first season at Florida State.
- * Made a string of three straight starts in the midfield against New Mexico, North Florida and nationally ranked Marquette...fourth career start came against Mercer.
- * Finished the season with one point assisting on a goal by fellow freshman teammate Jamia Fields in a 4-0 victory at UAB.
- * Tallied a season-high three shots in the second game of the year at Portland...closed out her freshman campaign with seven shots including two shots on goal.
- * Played a season-high 75 minutes in her first career start against New Mexico...played over 45 minutes in a game six times.
- * Came up big for the Seminoles in the ACC Championship game against Wake Forest as she converted her penalty kick the eventual game-winner in a shootout to give FSU a commanding 3-1 lead and the league title. * Saw action in three NCAA Tournament games including a high of 21 minutes in the second round against

ODP/CLUB:

Portland.

- * Was a member of the National ODP select team in 2009...participated in the National ODP select team camp in 2009.
- * Played with the Victoria Highlanders of the W-League during the summer of 2011.
- * Placed fifth at North American Final in 2009 with West Coast Capital of the Super Y Club.

HIGH SCHOOL:

- * Named MVP as a senior in 2011 at the AA Provincial BC Tournament.
- * Earned Golden Boot honors at the AA Provincial BC Tournament in 2010 guiding her team to a third place finish.
- * Honor Roll student from 2008-2011.

- * Daughter of Anthony Mathews and Dobrogniewa Bakowska.
- * Has three brothers Neil, Mark and Clive.
- * Majoring in physics.



OVERAI	LL CAREE	R									
	MP/MS	SHOTS	GOALS	ASSISTS	POINTS	GWG	GWA				
2011	20/4	7	0	1	1	0	0				
TOTAL	20/4	7	0	1	1	0	0				
ACC GA	ACC GAMES ONLY										
	MP/MS	SHOTS	GOALS	ASSISTS	POINTS	GWG	GWA				
2011	8/0	3	0	0	0	0	0				
TOTAL	8/0	3	0	0	0	0	0				
NCAA T	OURNAM	ENT									
	MP/MS	SHOTS	GOALS	ASSISTS	POINTS	GWG	GWA				
2011	3/0	0	0	0	0	0	0				
TOTAL	3/0	0	0	0	0	0	0				





7 · DAGNY BRYNJARSDOTTIR

MIDFIELDER • 5-10.5 • SOPHOMORE HELLA, ICELAND • GAROABAER HS

HONORS & AWARDS

- * 2011 Soccer America Freshman All-American First Team.
- * 2011 All-ACC Freshman Team.
- * 10/20/11 Soccer America Team of the Week.
- * ACC Academic Honor Roll (2011-12).
- * FSU Dean's List (Spring 2012).



2011 HIGHLIGHTS:

- * Appeared in 21 matches making 20 starts as a freshman.
- * Ranked fifth on the team with 13 points on five goals and three assists.
- * Led all Seminole freshmen in points, goals and game-winning goals (2), while pacing all freshmen in the ACC in goals per game (0.40) and points per game (1.20) against league opponents.
- * First career points came on the road against intrastate rival Florida – tallied a goal and an assist including the game-winning assist in the 72nd minute to pace FSU to a 3-2 victory.
- * Game-winning goals came against Boston College and in the NCAA Tournament against Portland.
- * Started all five games in the NCAA Tournament and posted four points on two goals scored against Portland and Virginia.
- * Recorded five points in three games against the Cavaliers tallying two goals and an assist.
- * Registered 28 shots on the year with 16 on frame good for a .571 shots on goal percentage – third highest among Seminoles with at least 20 starts.

ICELAND NATIONAL TEAM:

- * Earned 20 caps as a member of the Full National Team.
- * Played with the U-23 squad for one game in 2012.
- * Played with the Full National Team at the 2010 and 2011 Algarve Cup.
- * Member of the U-17 and U-19 Icelandic national team.

BRYNJARSDOTTIR'S CAREER-HIGHS

Points3 (Twice)
last: at Virginia, 10/8/11
Goals1 (Five Times)
last: Virginia, 11/25/11
Assists1 (Three Times)
last: at Virginia, 10/8/11
Shots4 (Twice)
last: Maryland, 10/13/11
SOG2 (Four Times)
last: vs. Portland, 11/18/11

CLUB:

- * Played for Valur.
- * Named Most Promising player in Pepsi division of Iceland during the summer of 2010.
- * Earned Most Promising Player in Valur 2010.
- * Garnered top athlete of the year in 2009 in her hometown of Hella.

- * Daughter of Sigrun Anna and Brynjar Svansson.
- * Majoring in sport management.



OVERA	LL CAREEI	R									
	MP/MS	SHOTS	GOALS	ASSISTS	POINTS	GWG	GWA				
2011	21/20	28	5	3	13	2	1				
TOTAL	21/20	28	5	3	13	2	1				
ACC GA	ACC GAMES ONLY										
	MP/MS	SHOTS	GOALS	ASSISTS	POINTS	GWG	GWA				
2011	5/5	10	2	2	6	1	0				
TOTAL	5/5	10	2	2	6	1	0				
NCAA T	OURNAM	ENT									
	MP/MS	SHOTS	GOALS	ASSISTS	POINTS	GWG	GWA				
2011	5/5	9	2	0	4	1	0				
TOTAL	5/5	9	2	0	4	1	0				





4 · JAMIA FIELDS

FORWARD • 5-4 • SOPHOMORE
ALTA LOMA, CALIFORNIA • LOS OSOS HS

HONORS & AWARDS

- * 2011 All-ACC Freshman Team.
- * 2011 ACC All-Academic Team.
- * ACC Academic Honor Roll (2011-12).

2011 HIGHLIGHTS:

- * Appeared in all 26 games in her first season at Florida State making 13 starts.
- * Finished the year ranked seventh on the team in points with 10 on two goals and six assists one of three Seminoles that finished the season tied for second on the team with six assists.
- * Four of her six assists came against league foes to lead all Seminoles during the regular season...the four league assists are tied for the third most in a single-season in school history.
- * One of two freshmen in the ACC to lead the league in assists, while ranking second in assists per game (0.40) in conference competition.
- * The six assists were the most by a freshman since 2008 when Tiffany McCarty, Jessica Price and Casey Short each had six.
- * Tied for second on the team with two game-winning assists the assists came in wins over Mercer and Clemson
- * Earned her first collegiate start in the season opener at Oregon State and recorded a season-high five shots in the win over the Beavers.
- * First collegiate point came on an assist in a 5-0 win over North Florida...scored her first goal on the road at UAB.
- * Tallied a season-high three points on a goal and an assist against Mercer.
- * Registered two assists on the road at Clemson one of only four Seminoles on the year to record a multi-assist game.

U.S. NATIONAL TEAM:

- * Called into camp with the U-20 team during the summer of 2011.
- * Member of the 2010 U-17 National Team camp.
- \ast Pool player for the 2008 U-15 National Team invited to participate at the 2008 U-15 National Team camp.

ODP

- * 2009 United States Youth Soccer Olympic Development Program (ODP) Champion (1993's).
- * 2009 USYS ODP National Champ Golden Boot award winner.
- * Invited to attend a 2009 Region IV ODP.
- * 2009 ODP Thanksgiving Interregional member.
- * 2010 Region IV Portugal Trip, 2010 Region IV ODP.

FIELDS' CAREER-HIGHS Points 3 (Mercer, 9/11/11) Goals 1 (Twice) last: Mercer, 9/11/11 Assists 2 (at Clemson, 9/22/11) Shots 5 (at Oregon State, 8/19/11) SOG 2 (at Duke, 9/18/11)

- * Daughter of Arby and Josetti Fields.
- * Brother Arby plays baseball at LSU.
- * Majoring in psychology with a minor in biology.
- * Arrived on campus in January 2011 enrolling at FSU for spring semester.





OVERA	LL CAREE	R									
	MP/MS	SHOTS	GOALS	ASSISTS	POINTS	GWG	GWA				
2011	26/13	30	2	6	10	0	2				
TOTAL	26/13	30	2	6	10	0	2				
ACC GA	ACC GAMES ONLY										
	MP/MS	SHOTS	GOALS	ASSISTS	POINTS	GWG	GWA				
2011	10/7	11	0	4	4	0	1				
TOTAL	10/7	11	0	4	4	0	1				
NCAA T	OURNAM	ENT									
	MP/MS	SHOTS	GOALS	ASSISTS	POINTS	GWG	GWA				
2011	5/2	3	0	0	0	0	0				
TOTAL	5/2	3	0	0	0	0	0				
						.,					





13 · KRISTIN GRUBKA

Defender/Midfielder • 5-10 • Sophomore Melbourne, Florida • Melbourne HS

the 2008-09 season.

2011 HIGHLIGHTS:

- * Appeared in all 26 games and made 12 starts including 11 straight to close out the season.
- * Tied for the eighth-most points on the team with nine on three goals and three assists.
- * Scored the game-winning goals against North Florida and Mercer tied for second on the team with two game-winning goals.
- * Posted a season-high three points on a goal and an assist in a 4-0 win over Mercer.
- * Assisted on two goals in a road victory at Clemson... was one of four Seminoles to record a multi-assist game on the year.
- * Started and played every minute in the final 10 games of the season including all three games in FSU's run to its first ACC Championship and in all five games as the Seminoles advanced to the College Cup.
- * Recorded a season-high four shots in back-to-back NCAA Tournament wins over Samford and Portland.
- * Scored in the second half of FSU's NCAA Tournament second round game against Portland in Memphis...goal gave the Seminoles a commanding 3-0 lead.

HIGH SCHOOL:

* Led Melbourne High School to back-to-back 6A state titles as a sophomore and junior...tallied 64 points during her freshman year scoring 28 goals and eight assists in leading the Bulldogs to the state semifinals.

* In her four years at Melbourne, scored 112 goals and 54 assists.

* Selected to the ESPN RISE All-America team in 2008-2009.

* Served as President of the National Honor Society, Student Body Vice-President...graduated high school with a 4.1 GPA.

* Dairy Farmers Girls Soccer 6A Player of the Year and

the Florida Girls High School 6A Player of the Year for

GRUBKA'S CAREER-HIGHS Points 3 (Mercer, 9/11/11) Goals 1 (Three Times) last: vs. Portland, 11/18/11 2 (at Clemson, 9/22/11) Shots 4 (Twice) last: vs. Portland, 11/18/11 2 (Mercer, 9/11/11)

- *Daughter of Dinah and Mike Grubka.
- * Has a sister Michelle.
- *Major is business.
- *Arrived on campus in January 2011 enrolling at FSU for spring semester.





OVERA	OVERALL CAREER						
	MP/MS	SHOTS	GOALS	ASSISTS	POINTS	GWG	GWA
2011	26/12	22	3	3	9	2	0
TOTAL	26/12	22	3	3	9	2	0
ACC GA	ACC GAMES ONLY						
	MP/MS	SHOTS	GOALS	ASSISTS	POINTS	GWG	GWA
2011	10/4	6	0	2	2	0	0
TOTAL	10/4	6	0	2	2	0	0
NCAA T	NCAA TOURNAMENT						
	MP/MS	SHOTS	GOALS	ASSISTS	POINTS	GWG	GWA
2011	5/5	9	1	0	2	0	0
TOTAL	5/5	9	1	0	2	0	0





18 · HIKARU MURAKAMI

Midfielder • 5-2 • Sophomore Nagoya, Japan • Tomioka HS


2011 HIGHLIGHTS:


- * Appeared in 20 games during her first year at Florida State.
- * Tallied two points on the year both coming on assists...assisted on goals in back-to-back ACC games against NC State and Virginia.
- * Assisted on the eventual game-winning goal finding Ines Jaurena in the first half of a 2-0 victory over NC State...marked her first career collegiate point and assist.
- * Found Tiffany McCarty for a goal in the waning minutes of the first half to tie the match going into the locker room at Virginia.
- * Registered her first career shot on the road at Portland...tallied seven shots on the year with one going on goal that coming at Clemson.
- * Played a season-high 46 minutes against North Florida...tallied over 20 minutes a contest eight times in 2011.
- * Saw action in both the ACC Tournament semifinal match against Virginia and the championship game against Wake Forest.
- * Came up big for the Seminoles in the ACC Championship game against Wake Forest...led the team off in the penalty kick shootout converting on FSU's first attempt en route to claiming their first league title.
- * Appeared in four NCAA Tournament matches including the national semifinal game against Stanford at KSU Stadium in Kennesaw, Ga.

CLUB:

- * Member of the JFA Fukushima.
- * Participated in the JFA National Tournament, representing all ages, for three years from 2008-10.

- * Daughter of Toshio and Aiko Murakami.
- * Currently enrolled in undergraduate studies.





OVERALL CAREER							
	MP/MS	SHOTS	GOALS	ASSISTS	POINTS	GWG	GWA
2011	20/0	7	0	2	2	0	1
TOTAL	20/0	7	0	2	2	0	1
ACC GA	ACC GAMES ONLY						
	MP/MS	SHOTS	GOALS	ASSISTS	POINTS	GWG	GWA
2011	8/0	3	0	2	2	0	1
TOTAL	8/0	3	0	2	2	0	1
NCAA TOURNAMENT							
	MP/MS	SHOTS	GOALS	ASSISTS	POINTS	GWG	GWA
2011	4/0	1	0	0	0	0	0
TOTAL	4/0	1	0	0	0	0	0





23 · TORI ABNATHY

FORWARD/MIDFIELDER • 5-8 • FRESHMAN LAKELAND, FLORIDA • GEORGE JENKINS HS

HIGHSCHOOL:

- * Helped lead George Jenkins to the 5A state finals as a freshman, 5A state semifinals as a sophomore, 5A regional finals as a junior and 4A state finals as a senior.
- * Garnered Player of the Year accolades following her junior season in 2011.
- * Four-time all-county and all-state honoree...earned first team all-state accolades in her final three years at George Jenkins.
- * Led Polk County in scoring as a sophomore, junior and senior including 45 goals in her final year.
- * Earned a spot on the 2011 All-Bay area girls soccer team.
- * Named the team Most Valuable Offensive player as a sophomore and junior.
- * Also competed in track and field making the state finals in the 110- and 300-meter hurdles as a senior...finished sixth in both events.

- * Made Dean's List, member of the Honor Roll all fours...earned straight A's throughout high school and finished with a GPA of 4.3...recipient of the Principal's Award.
- * Honored as the 2012 All-Academic Female Student-Athlete of the Year.
- * Member of the National Honor Society as a junior and a senior.

CLUB/ODP:

- * Played for Lakeland F.C.
- * 2009 & 2010 93 State team for Florida ODP.
- * Region III team member for two years (2008-09, 2009-10).

PERSONAL:

- * Full name is Victoria Abnathy.
- * Daughter of Thomas Abnathy and Dawn Griffin.
- * Father Thomas played football at West Virginia.
- * Majoring in biology.



22 · KIRSTEN GROWLEY

FORWARD/MIDFIELDER • 5-5 • FRESHMAN PANAMA CITY, FLORIDA • J.R. ARNOLD HS

HIGH SCHOOL:

- * Led J.R. Arnold to the state playoffs in her final three years including a berth in the Regional Semifinals as a sophomore (2009-10) and a junior (2010-11).
- * Named All-State as a senior and All-County all four years.
- * Served as team captain as a senior.
- * Tallied 116 career goals...named team MVP as a sophomore and junior, earned Best Offensive Player accolades as a freshman.
- * Also competed in track and field for two years running a leg on the 4x400 relay team that set a school record.
- * Four-year member of the National Honor Society earning the Academic Achieve-

ment Award for accumulating a GPA of 3.5 or higher for three years...two-year member of the Anchor Club.

CLUB/ODP:

- * Member of the Florida ODF state team 94.
- * Played club soccer with Bay United Soccer Club and Creeks Clash Soccer Club.
- * Served several years as captain, named MVP and earned the Sportsmanship Award with Bay United.

PERSONAL:

- *Daughter of Steve and Kathy Crowley.
- * Father Steve holds the school record in track as a member of the 4x100 relay team
- at Rochester Institute of Technology.
- * Majoring in business marketing.



24 • NICOLE FISCHER

Midfielder • 5-1 • Freshman Orlando, Florida • Bishop Moore Catholic HS

HIGH SCHOOL:

- * Led Bishop Moore Catholic to a pair of District titles as a sophomore and junior, while guiding the Hornets to the 2A regional semifinals as a senior during the 2011-12 season.
- * Garnered all-state and all-county accolades all four years...named team captain as a senior.
- * Led the team in points as a junior and was the top goal scorer as a sophomore.
- * Named MVP following her senior season and Offensive MVP as a sophomore.
- * Honored as the Athlete of the Month by the Knights of Columbus in January of
- * Was a regional qualifier with the track and field team as a member of the 4x100 relay.
- * Graduated with high honors and was named to the Principal's High Honor Roll all four years.

* Member of the National Honors Society and Spanish National Honors Society as well as Math, Social Studies, English and Science Honor Societies.

CLUB/ODP:

- * Member of the 2010 Florida state ODP team.
- * Played club soccer with the Florida Rush 93/94...captain of the 2009 state championship team...finished as state runners-up in 2008 and state quarterfinalists in 2010.
- * Member of the Creeks Clash 93/94 squad that finished as 2012 state quarterfinalists.

- * Daughter of Jeff Fischer and Loretta Henderson.
- * Majoring in exercise science.





8 · MICHAELA HAHN

Midfielder • 5-3 • Freshman TITUSVILLE, FLORIDA • TITUSVILLE HS

HIGH SCHOOL:

- * Two-time Florida Today All-Space Coast first team honoree (2009-10 & 2010-11)...named to All-Cape Coast conference team as a freshman.
- * Scored her 100th career goal at Titusville during her junior year (2010-11).
- * Graduated with a weighted GPA of 3.72.

CLUB/ODP:

- * Member of the Florida state ODP team 2007-09.
- * Participated in regional ODP camp in 2008 & 2009.
- * Played for the Space Coast United club team...member of the U-19 elite Florida State Cup championship team.

PERSONAL:

- * Daughter of Jim and Debbie Hahn.
- * Arrived on campus in January 2012 enrolling at FSU for spring semester.
- * Currently enrolled in undergraduate studies.



12 · DRIA HAMPTON

Midfielder • 5-6 • Senior PIEDMONT, OKLAHOMA • UNIVERSITY OF OKLAHOMA

OKLAHOMA:

- * Began her collegiate career at Oklahoma where she started every game over the last three years a span of 62 consecutive starts.
- * Tallied 39 career points on 12 goals and 15 assists...scored at least three goals all three years...posted three career winning goals and

152 shots as a Sooner.

- * Served as captain in 2010 & 2011...led Oklahoma to the NCAA Tournament in 2010...named to the Big 12 All-Tournament team that same year.
- * Three-time Academic All-Big 12 honoree.

U.S. NATIONAL TEAM/ODP/CLUB:

- * Member of the U.S. National team pool since the age of 14.
- * Participated in camp with U.S. U-18 (2008), U-17 (2007), U-16 (2006), U-15 (2005) and U-14 (2003-04).
- * Won eight state championships with club team ESC 90.
- * U.S. U-14 (2004) & U-15 (2005) national runner-up at Youth Soccer National Championships with ESC 90.
- * Three-time Region III finalists with ESC 90.

HIGH SCHOOL:

- * Played freshman year of high school at Putnam City North in 2006 posting 13 goals
- * Earned first team All-District and All-Conference accolades.
- * Did not play high school soccer the next three years.
- * Named NSCAA/adidas All-American in 2007.
- * Ranked No. 23 on ESPNU's 2009 recruiting list.
- * Member of the National Honor Society all four years.

PERSONAL:

- * Full name is Alexandria Hampton.
- * Daughter of Jimmy and Keri Hampton & Marc and Shelley Patterson.
- * Majoring in criminology.



27 · RYLEE HART

Defender • 5-6 • Freshman PACE, FLORIDA • PACE HS

HIGH SCHOOL:

- * Four-year varsity soccer player at Pace High
- * Career numbers included 93 goals and 35 assists in just two years due to injuries...holds the freshman school record with 47 goals.
- * Named to the Florida GirlsSoccer.com 5A All-

CLUB/ODP:

- * Member of the Florida ODP 'A' team in 2008 & 2009.
- * 2008 Region III ODP pool player.
- * Selected to attend ODP defensive training camp in Pomona, Calif., in February 2008.
- * Five-year member of the Gulf Coast Texans 94 girls club team.

State team in 2009 & 2011

- * Earned Pensacola News Journal Player of the Year accolades in 2009 & 2011.
- * Graduated from Pace as an honors student with a final weighted GPA of 4.34.
- * Member of the National Honors Society and earned A/B Honor Roll all four years.

- * Daughter of Doug and Dawn Hart.
- * Has a younger brother Dylan.
- Majoring in exercise science.





17 • KAHLIA HOGG

Defender/Midfielder • 5-7 • Freshman CANBERRA, AUSTRALIA • MERICI COLLEGE HS

AUSTRALIAN NATIONAL TEAM:

- * Member of the U-17 & U-20 national teams.
- * Recipient of the Pierre de Coubertin Award presented by the Australian Olympic Committee.

* Played three seasons with Canberra United in the Westfield W-League in Australia.

- * Earned the Rising Star award following the 2009-10 season.
- * Participated in the ACT Academy of Sport (2008-11).
- * Member of the Chelsea U-14 Centre of Excellence team in England (2006-08).

PERSONAL:

- * Daughter of Steve and Andrea Hogg.
- * Father Steve played soccer for the Socceroos Australian National Team.
- * Arrived on campus in January 2012 enrolling at FSU for spring semester.
- * Majoring in engineering and named to FSU's Dean's List (Spring 2012).



20 • NORA KERVROEDAN

Midfielder • 5-5 • Freshman Maurepas, France • Lycee Louis Bascan

FRENCH NATIONAL TEAM:

- * Member of the U-19 French National Team in
- * Played against Romania & Iceland in qualification action of the European Championships
- * Made four appearances with the U-17 French

National Team in 2009, two appearances with U-16 French National Team in 2009.


- 2011 and 2012 playing in five friendlies.
- with U-19s.

* Played with Gif Section Foot O.C. (2000-01), Rambouillet Yvelines F.C. (2001-04), Montigny le Bretonneux AS (2004-06, 2009-10), Yvelines US (2006-08), Maurepas AS (2006-09), Paris Saint Germain F.C. (2010-12).

- * Winner of the U-15 national cup with Paris of the Ile de France League in 2009.
- * Member of Clairefontaine (2009-12) the national training center that specializes in training French soccer players.

PERSONAL:

- * Daughter of Jean-Claude Kervroëdan and Rowena Trimmel.
- * Both parents played basketball, sister Lola is a professional contemporary dancer.
- * Majoring in literature.



16 • Carson Pickett

Defender/Midfielder • 5-8 • Freshman

FLEMING ISLAND, FLORIDA • ST. JOHNS COUNTRY DAY SCHOOL

HIGH SCHOOL:

- * Seven-year varsity letterwinner in soccer at St. Johns Country Day School (2006-12)
- * School's all-time assists leader with 152, ranks second in goals (150) and points (452).
- * Member of St. Johns 2A state championship team in 2007 and 2009 and 1A state champion-

ship team in 2012...2A state semifinalists in 2006, 2008 and 2010...2A regional finalists in 2011.

- * Named 2012 Gatorade State Player of the Year...added 2012 Dairy Farmers 1A State Player of the Year and Dairy Farmers "Miss Florida" Soccer Player of the Year...named 2A Player of the Year in 2009.
- * Earned All-State recognition in 2012 and was honored as a high school All-American by the NSCAA in 2009.
- * Also competed in track and field at St. Johns Country Day School.

U.S. NATIONAL TEAM:

* 2010 U-17 National Team pool member.

ODP/CLUB:

- * Region III ODP member (2009, 2010 & 2011).
- * Participated in the Region III Denmark/Sweden trip in 2009 and Region III Costa Rica trip in 2011.
- * Played at the ODP Thanksgiving Interregional in 2009 & 2010.
- * Participated in ODP Interregional camp in 2011 and 2010 Portugal/Spain ODP trip.
- * Member of the Creeks Clash Club team.

- * Daughter of Mike and Treasure Pickett.
- * Both parents played soccer in college father at Northeast Louisiana and USC-Spartanburg; mother at Centenary and Northeast Louisiana.
- * Majoring in mass communications.





5 · KACY SCARPA

Defender • 5-4 • Freshman Lakeland, Florida • George Jenkins HS

HIGH SCHOOL:

- * Helped lead George Jenkins to the 5A state finals as a freshman, 5A state semifinals as a sophomore, 5A regional finals as a junior and 4A state finals as a senior.
- * Garnered first team all-county and first team all-state accolades in each of her four years at

George Jenkins as a defender (2009-12).

- * Named Polk County Player of the Year in 2010 & 2012.
- * Earned team MVP honors as a junior and season in 2011 & 2012.
- * Two-year team captain (2011 & 2012).
- * Also competed in volleyball and track and field...two-time first team all-county honoree in volleyball (2010 & 2011) and three-time first team all-county honoree in track and field (2009, 2010 & 2011).
- * Placed eighth at the 4A state championships in the triple jump in 2011...named volleyball Defensive Player of the Year in 2010 & 2011.

- * Graduated with honors and ranked 14th in her class, while achieving above a 4.0 GPA all four years.
- * Member of the National Honor Society, Key Club & Fellowship of Christian Athletes.
- * Recipient of the 100+ Community Service Hours Award.

CLUB/ODP:

- * Played with the Lakeland Futbol Club.
- * Member of the ODP state team in 2008 & 2010.

PERSONAL:

- * Daughter of Glenn and Karyn Scarpa.
- * Father Glenn played baseball at Florida Southern College, mom Karyn is a world champion barefoot water skier.
- * Currently enrolled in undergraduate studies.



11 · ISABELLA SCHMID

Midfielder • 5-6 • Freshman Wangen, Germany • St. Ursula Schulen Freiburg

GERMAN NATIONAL TEAM:

- * Member of the U-15, U-16, U-17, U-19 and U-20 teams.
- * Participated on the U-17 European Championship that finished third.
- * Played in all four games of the 2010 FIFA U-17 World Cup in Trinidad and Tobago that

advanced to the quarterfinals...scored the game-winning goal against Korea Republic in pool play competition.

* Åppeared in five game with four starts for the German U-19 squad that won the European Championship in 2011...scored three goals, all against Norway, with the first coming in the opening game...added two more in the finals including the game-

winner in the 50th minute of action.

* Called into training camp with the U-20 team in May, June and July of 2012 in preparation for the FIFA World Cup in Japan.

CLUB

- * Played with SV Karsee (1997-2005), TSV Tettnang (2005-2009), SC Freiburg (2009-12).
- * Named best scorer in the Verbandsliga (TSV Tettnang) in 2009.

PERONAL:

- * Daughter of Sylvia and Erwin Schmid.
- * Majoring in psychology.



10 · BERGLIND THORVALDSDOTTIR

FORWARD • 5-8 • FRESHMAN

VESTMANNAEYJAR, ICELAND • MENNTASKOLINN I KOPAVOGI

ICELAND NATIONAL TEAM:

- * Earned seven caps as a member of the Full National Team.
- * Played with the Full National team at the 2010 and 2011 Algarve Cup.
- * Member of the U-17 and U-19 teams.
- * Holds the record for the most goals scored at

the U-19 level - tallied 17 goals in 25 games.

* Appeared in 13 games with the U-17 team and scored 11 goals.

CLUB

- * Played for IBV and formerly Breidablik.
- \ast Earned the Most Promising Player in Breidablik in 2010.
- * Awarded the Golden Boot in Breidablik in 2010 and in IBV in 2011.
- * Scored 14 goals in the Pepsi League in 2011 the third most goals tallied in the Icelandic league that year.

- * Daughter of Thorvaldur Heidarsson and Solveig Anna Gunnarsdottir.
- * Majoring in psychology.



2012 PHOTO ROSTER



Taylor Vancil SR • 5-7 • GK Youngsville, N.C.



Ines Jaurena SR • 5-3 • D Charenton le Pont, France



Casey Short R-SR • 5-6 • MF/D Naperville, Ill.



Jamia Fields SO • 5-4 • F Alta Loma, Calif.



Kacy ScarpaFR • 5-4 • D
Lakeland, Fla.



Jessica Price R-SR • 5-5 • F Libertyville, Ill.



Dagny Brynjarsdottir SO • 5-10.5 • MF Hella, Iceland



Michaela Hahn FR • 5-3 • MF Titusville, Fla.



Kassey Kallman JR • 5-8 • D Woodbury, Minn.



Berglind Thorvaldsdottir FR • 5-8 • F Vestmannaeyjar, Iceland



Isabella Schmid FR • 5-6 • MF Wangen, Germany



Dria Hampton SR • 5-6 • MF Piedmont, Okla.



Kristin Grubka SO • 5-10 • D/MF Melbourne, Fla.



Tiffany McCartyR-SR • 5-4 • F
Laurel, Md.



Tiana Brockway
SR • 5-6 • D
Tacoma, Wash.



Carson Pickett FR • 5-8 • D/MF Fleming Island, Fla.



Kahlia Hogg FR • 5-7 • D/MF Canberra, Australia



Hikaru Murakami SO • 5-2 • MF Nagoya, Japan



Kelsey Wys R-JR • 5-9 • GK Coral Springs, Fla.



Nora Kervroedan FR • 5-5 • MF Maurepas, France



Marta
Bakowska-Mathews
SO • 5-9 • MF
Herne Bay, Kent, England



Kirsten Crowley FR • 5-5 • F/MF Panama City Beach, Fla.



Tori Abnathy FR • 5-8 • F/MF Lakeland, Fla.



Nicole Fischer FR • 5-1 • MF Orlando, Fla.



Rylee Hart FR • 5-4 • D Pace, Fla.



Mark Krikorian Head Coach Eighth Season



Mike Bristol Assistant Coach Fourth Season



Morinao Imaizumi Assistant Coach Second Season



Nathan Minion
Director of Soccer Ops.
First Season





SEMINOLE COACHING STAFF



MARK KRIKORIAN

HEAD COACH • EIGHTH SEASON AT FSU

FSU RECORD: 126-35-14 (.760)

19TH COLLEGE SEASON: 294-84-20 (.764)

St. Anselm College • 1983

Florida State head coach Mark Krikorian took over the Seminole women's soccer program in 2005 and has proven to the nation that FSU soccer will be a national title contender on an annual basis. In his first seven seasons in Tallahassee, Krikorian has led FSU to four College Cup appearances, including a string of three straight (2005-07), the school's first appearance in a national championship game in 2007 and first ACC title in 2011. To further prove the model of consistency that Krikorian continues to provide, Florida State is the only school in the country that has finished ranked in the top 10 of the final NSCAA poll over the last seven years. He has registered at least 16 wins in each of his first seven seasons while finishing no lower than second place a total of six times in the Atlantic Coast Conference. the nation's premier soccer conference. In 2009, Krikorian led the Seminoles to a share of the ACC regular season title and the No. 1 seed in the ACC Tournament for the first time in school history after wrapping up the regular season with a 7-2-1 league mark. Two years later he guided the Seminoles to their first ACC Championship as Florida State defeated Wake Forest 3-1 in penalty kicks.

Not only has Krikorian accomplished things that had never been done at Florida State, but he has also achieved what has yet to be accomplished by head coaches on the national level. Since the NCAA expanded to 64 teams in 2001, Krikorian is the first coach to take over a program and lead that team to three consecutive College Cups. He is also the first coach to advance through 13 rounds of the NCAA Tournament in his first three seasons at a school and is the first FSU coach to ever lead the program to a spot in the national finals. In seven years, Krikorian has led the Seminoles to a 25-7-1 mark in NCAA Tournament play while claiming an overall winning percentage of .764.

The 2011 season marked the 11th straight year Krikorian led a team to the NCAA Women's Soccer Tournament and the eighth time he guided a Division I squad to the quarterfinals. He took Hartford to the NCAA Tournament from 1997-2000 including trips to the quarterfinals and two appearances in the round of 16. He has also guided FSU to a berth in the quarterfinals in each of his first seven seasons, good for the longest active streak in the nation. Krikorian has a lifetime winning percentage of .726 (30-11-1) in the NCAA Division I Women's Soccer Tournament and also captured two Division II National Championships with Franklin Pierce. FSU's run to the 2007 national title game against Southern California represented Krikorian's third all-time ap-

pearance in an NCAA soccer championship game.

In seven seasons as FSU's field general, Krikorian's players have been honored more than 100 times at the conference, regional and national levels including 17 All-ACC first team selections, which is the second most in the league since 2005. In 2010 & 2011, Florida State set school records for its work both on the field and in the classroom in the ACC placing seven players on the 2010 All-ACC teams, the most of any school in the league. A year later, the Seminoles landed a school record eight student-athletes on the ACC All-Academic Team led by senior midfielder Tori Huster, who was named the ACC Women's Soccer Scholar-Athlete of the Year. In 2009 Krikorian was honored as the league's Coach of the Year for the second time in his career. Becky Edwards also became the Seminoles' first two-time, first team Scholar All-American from the NSCAA and at the same time earned the distinction of becoming FSU's first Academic All-American at the national level.

Four student-athletes received All-America accolades from the NSCAA in 2008 for the first time in school history. Tiffany McCarty became the first Seminole to earn ACC Freshman of the Year honors, while a school record seven student-athletes earned All-ACC recognition including three first team All-ACC honorees which tied a school mark.

In 2011, the Seminoles completed a series of firsts en route to the first ACC Championship in school history. As the sixth-seed in the tournament, Florida State became the lowest seeded team to win the league title as FSU defeated Wake Forest 3-1 in penalty kicks. FSU added to its series of firsts in the quarterfinals by going on the road and handing North Carolina its first-ever loss in the ACC Tournament and then defeating Virginia (semifinals) for the first time in school history. Florida State's impressive run extended through the NCAA Tournament as the Seminoles advanced through the first four rounds outscoring the competition 10-1 to advance to the College Cup in Kennesaw, Ga.

Florida State was at it again in 2007 as three athletes were honored at the national level for their outstanding season. Mami Yamaguchi became the most decorated soccer player to come out of Tallahassee claiming the MAC Hermann Trophy, presented to the top female player in NCAA Division I soccer. After rewriting the Seminole single-season record books and finishing the season as the national leader in points (66), Yamaguchi added NSCAA Player of the Year and ACC Offensive Player of the Year to

* 2009 ACC Coach of the Year * 2005 Soccer America National Coach of the Year * 2005 Soccer Buzz National Coach of the Year * 2005 ACC Coach of the Year * 2005 NSCAA South Region Coach of the Year * 2002 WUSA Coach of the Year * 1997 NSCAA Northeast Coach of the Year * 1995 NSCAA D-II National Coach of the Year

HONORS & AWARDS

her list of accolades while becoming FSU's first consensus first team All-American. Amanda DaCosta and Sanna Talonen were named National Freshman of the Year by Soccer Buzz and Soccer America, respectively, the first recipients of such an award in the history of the program. In all, seven players have been named a semifinalist for the Hermann Trophy under his watch, while six players have been named finalists for national player of the year.

The Seminoles have flourished both offensively and defensively under Krikorian's guidance. In 2005, Florida State finished with a +43 goal differential, 11 points better than the previous school record, en route to establishing single-season records for goals (65) and points (188). Those records were shattered two years later as the 2007 squad became the highest scoring team in school history. The Seminoles tallied 233 points on 81 goals and 71 assists, good for a +55 goal differential. FSU went on to set school records for points per game (8.63), goals per game (3.00), assists per game (2.63) and shots on goal (202). The offensive production also made ACC history marking the first time that a school other than North Carolina led the league in every major offensive category. The offense was at it again in 2008 as the Seminoles finished the year with 194 points on 64 goals and 66 assists good for eighth in the nation in scoring offense averaging 2.78 goals per contest. The Garnet and Gold finished the season establishing school records for assists per game (2.87), shots attempted (471), shots per game (20.48) and shots on goal (228). In 2009, scoring was once again at a premium as the Seminoles reached the 200-point plateau for just the second time in school history finishing the season with 204 points on 67 goals and 70 assists. Florida State led the ACC in points, goals, goals per game (2.68) and assists per game (2.80), while ranking eighth nationally in scoring offense. The points, goals and assists recorded by the Seminoles all sit as the second most in school history. To show just how potent the Seminole offense has been under Krikorian, the four highest scoring seasons at Florida State have all come under his watch.



SEMINOLE COACHING STAFF

Defensively, Krikorian's teams have been just as good registering a sub-1.00 goals against average in each of his first six seasons for the first time in school history. In seven years at the helm, the Seminole defense has posted a 0.84 goals against average yielding just over 21 goals a season. Goals have certainly been hard to come by for opponents since Krikorian's arrival as the Seminoles have posted a shutout in just under half of their total games he has coached - 86 shutouts in 175 games (49.1%). In 2008, FSU set the school record for the fewest goals allowed (15) and the lowest goals against average in a season, while tying the record for shutouts with 14, a mark previously set in 2006. In 2010, the Seminoles led the ACC in shutouts with 13 and with 12 shutouts in 2011 FSU extended the school's streak of reaching double-digit shutouts to seven consecutive years. The defense has been equally impressive in the postseason recording consecutive seasons of at least three shutouts, a school record, in 2007 and 2008. The previous school record for postseason shutouts was two set in 2006. Prior to Krikorian coming to Tallahassee, the most shutouts recorded in a season were nine set twice in 2003 and 2004.

His first year on the job was nothing short of magnificent leading the Seminoles to their first 20-win season and second College Cup in 2005. In his second year at the helm, the Seminoles continued their dominance reaching the College Cup for the third time in the program's 12th year. The 2008 season was no different as he directed the Seminoles to an 8-1-1 record in the ACC, their highest winning percentage (.850) in league play in school history, and to just three losses all year, the fewest recorded since the program's inception in 1995. In all seven seasons at FSU, Krikorian has earned at least three NCAA Tournament wins and reached the tournament quarterfinals, a feat that had only occurred once in program history. It should not be surprising when examining Krikorian's past. He won two National Championships following undefeated seasons at Franklin Pierce. He then built Hartford into a national power before coming to FSU. Krikorian has never posted a winning percentage below .700 at any of his collegiate head coaching positions. With that kind of success it is easy to see why he is one of the most successful coaches of all-time. Krikorian currently ranks 21st on the all-time list for winningest coaches across all divisions and is the fifth winningest active head coach in Division I. The Seminole coach is one of only two members of that top 20 list that coached in two divisions of the NCAA.

After what Krikorian has done at Florida State, it would be hard not to argue that he is one of the best coaches in Division I. What the Seminole head coach is doing when it comes to consecutive victories is unprecedented in FSU soccer history. Krikorian's teams have the two best win streaks to open a season at seven (2005) and six (2006) games. In 2005, he led FSU to nine and seven-game win streaks, while matching the seven-game win streak in 2008. With a 6-0 start in 2006, and a six-game winning streak in both 2010 & 2011, the six longest win streaks in school history have all come under Krikorian's guidance. Seven seasons ago, he became just the second coach in ACC history to lead his team to seven consecutive wins in conference play. He tied the mark in 2008 with a string of seven straight wins against league opponents. The Seminole boss led FSU to a school record 24-game home unbeaten streak (22-0-2), a feat covering three seasons. In 2008, the streaks continued as the Seminoles set school records for alltime unbeaten streaks (13) and road unbeaten streaks (12). Krikorian's impact at FSU was immediate. In his first 30 games, Krikorian posted a .850 winning percentage, 300 percentage points higher than any previous coach in FSU history. With a 2-1 victory over Stetson in 2006, he became the fastest FSU coach to earn 30 wins, reaching it in just 38 matches. He also established a new record when his 2006 squad had just one loss after 15 matches. No previous FSU team had ever played more than 10 games without suffering multiple losses. In 2010, Krikorian reached yet another milestone at Florida State claiming victory number 100 with a dramatic 1-0 overtime victory over Wake Forest in Tallahassee.

Krikorian has not just produced wins; he has secured big wins as well. In the first 10 years and 206 games of FSU soccer history, the Seminoles recorded seven wins over top 10 teams. In 175 games under Krikorian, Florida State has recorded 20 top 10 victories including four in 2011. In addition to the win streaks, wins over top teams and trips to the

KF	RIKORIAN YEA	R-BY-YEAR
1990	Franklin Pierce	10-6-2
1991	Franklin Pierce	8-9-1
1992	Franklin Pierce	20-1-0
1993	Franklin Pierce	16-3-0
1994	Franklin Pierce*	19-0-0
1995	Franklin Pierce*	20-0-0
		93-19-3 (.809)
1996	Hartford	4-14-0
1997	Hartford	19-2-1
1998	Hartford	17-5-0
1999	Hartford	18-5-2
2000	Hartford	17-4-0
		75-30-3 (.708)
2001	Philadelphia Charge	11-5-6
2002	Philadelphia Charge	11-3-8
2003	Philadelphia Charge	5-11- <u>5</u>
	1 0	27-19-19 (.546)
2005	Florida State	20-4-1
2006	Florida State	18-4-4
2007	Florida State	18-6-3
2008	Florida State	17-3-3
2009	Florida State	19-5-1
2010	Florida State	16-6-1
2011	Florida State	18-7-1
		126-35-14 (.760)
CAREI	ER RECORD	321-103-39 (.735)
CAREF	R COLLEGIATE RECOR	D 294-84-20 (.764)
* = Na	tional Champions	
	1	

College Cup, Krikorian led FSU to its highest ranking ever in all four college soccer polls including the first No. 1 ranking in school history. After downing Portland 2-1 to kick-off the 2006 season, the Seminoles jumped to the top spot in the nation in the Soccer America top 25 poll, a spot they held for four consecutive weeks. Following its run to the national championship game in 2007, the Seminoles finished the season ranked as high as number two in a pair of national polls.


In Krikorian's first year at the helm of the Seminole program, FSU established new records for overall wins, winning percentage, fewest losses, most ACC wins, the best ACC winning percentage and longest win streak both in and out of the conference. Krikorian's 2005 squad was the first in school history to reach 20 wins and they matched the highest finish ever by an FSU team in ACC play as they tied for second. He led Florida State to a school-record seven wins over NSCAA top 25 teams and for the first time in program history, FSU spent a month ranked among the nation's top 10 teams in every soccer poll.

Krikorian took a Seminole team that was eliminated in the first round of the NCAA Tournament in 2004 and led them to the College Cup the very next season. He is just the sixth coach in the history of DI women's soccer to lead his team to the national semifinals in his first season at a school. FSU is now one of six schools who have gone to the College Cup under the direction of two different coaches.

For his efforts, Krikorian was honored both regionally and nationally in his first season. He was named the first ACC Coach of the Year in Seminole soccer history, the 2005 Soccer America National Coach of the Year, the 2005 Soccer Buzz National Coach of the Year, Soccer Buzz's Southeast Region Coach of the Year and the NSCAA's South Region Coach of the Year.







On top of his impressive resume in coaching the top talent at the collegiate level, Krikorian has worked with the world's best players during his stops as the head coach of the U.S. U-19 National Team and his three years with the Philadelphia Charge. Florida State's head coach has worked with soccer greats from all over the world including U.S. National Team stars Brandi Chastain, Kristine Lilly, Tiffeny Milbrett, Heather Mitts and Lorie Fair, English National Team player Kelly Smith, French National Marinette Pinchon and Brazilian National Team players Sissi and Katia.

Florida State players haven't only been recognized for their success on the field, but in the classroom as well. Over the last seven years, Florida State has earned regional/district academic awards 36 times. Katrin Schmidt and Kirsten van de Ven were named first team Scholar All-Americans by the NSCAA, marking the first distinction of its kind at FSU. Becky Edwards followed suit in 2008 earning a spot as a first team Scholar All-American. In 2009, Edwards was named a third team Academic All-American by CoSIDA/ESPN the Magazine. Additionally, FSU soccer players have been named to the ACC All-Academic Team 38 times including 21 times over the last three years with a school record eight named to the team in 2011. Tori Huster led the pack in 2011 becoming the first Seminole soccer player to earn ACC Scholar-Athlete of the Year honors. During the 2011-12 school year, nine student-athletes made the Dean's List while one earned President's List honors achieving a perfect 4.0 GPA. The Seminoles finished the 2011-12 academic year with a team GPA over 3.2.

The FSU coach has been at the helm of a college team for a total of 18 seasons now and has recorded 18+ wins 10 times in that span. The 2005 season bettered his first year coaching at Franklin Pierce and Hartford for wins, fewest losses and highest winning percentage.

The 2008 season got off to a fabulous start as Soccer Buzz awarded Florida State with the nation's top recruiting class - the first of its kind in the program's 16-year history. The publication ranked six freshmen in the top 40 with five receiving PARADE All-American honors. The ranking is a year removed from the 2007 class that Soccer Buzz rated second nationally and first in the Southeast Region.

U.S. U-19 NATIONAL TEAM

Prior to taking over the Seminole soccer program, Krikorian came to Florida State fresh off leading the United States U-19 National Team to the bronze medal, while winning the FIFA Fair Play Award at the 2004 U-19 Women's World Cup. As the head coach for the U.S. U-19 National Team, Krikorian was responsible for all technical aspects of the program as the team prepared for the second-ever U-19 FIFA World Championship.

His U-19 squad cruised through Group C play finishing undefeated beating South Korea, Russia and European Champion Spain. They were the only team to win all three group matches in the tournament, as the U.S. outscored its opponents 8-1. Krikorian then led the U.S. past Australia in the quarterfinals before falling to eventual World Champion Germany in the tournament semifinals. The team responded by beating Brazil 3-0 to secure the bronze medal. The win kept the U.S.'s streak alive as the only country to secure a top-three finish in all nine FIFA World Championships for women.

The team not only left Thailand with bronze medals

but they also were awarded the FIFA Fair Play Trophy. Individually, U.S. midfielder Angie Woznuk received the Silver Ball as the tournament's second Most Outstanding Player and the Bronze Shoe as the tournament's third-leading scorer. Overall, Krikorian's squad outscored the competition 13-4 in the World Championships.

Krikorian's work with the national program continued at the 2011 FIFA World Cup serving as an advanced

Women's National Team. He was one of four scouts that provided expert analysis for Team USA and head coach Pia Sundhage. Krikorian scouted eight teams, in eight games covering six different cities in Germany. He was on hand in Berlin for the opening game featuring Germany and Canada and in the stands for the U.S.A.'s amazing comeback in the quarterfinals against Brazil.

As the head coach of the Philadelphia Charge from 2000-2003, Krikorian had another opportunity to coach the top players in the world and he once again proved he could develop talent and guide players to great heights. Not only did he coach 2002 WUSA MVP and Offensive MVP Pichon, but he also tutored the league's top keeper in Melissa Moore, who led the league with a 1.00 GAA. He coached the Charge to two playoff berths in his three seasons and was named the league's coach of the year in 2002. Krikorian drafted and coached 10 WUSA All-Stars in just three years on the Charge bench.

In his first season with Philadelphia, Krikorian posted 11 wins in leading the Charge into the playoffs. The team finished the season ranked third in the regular season standings. The next year the Charge once again won 11 games and finished second in the standings, which was an amazing accomplishment considering Krikorian's top player was lost for the season when Kelly Smith went down with an injury. His squad still finished the regular season 11-4-6.

UNIVERSITY OF HARTFORD

Krikorian had achieved an equal measure of success on the college level before jumping to the WUSA. He coached the University of Hartford for five seasons from 1996-2000 leading the squad to an Elite Eight and two 'Sweet 16' appearances during his four consecutive trips to the NCAA Tournament. He recruited five NSCAA All-Americans, three academic All-Americans and his squads received the NSCAA Team Academic Award on four occasions. Overall, Krikorian's teams averaged 15 wins per season as he posted a 75-30-3 overall record while winning three conference championships. Three of his squads finished the year ranked in the NSCAA's top 15 and were awarded the NSCAA Team Academic Award four years in a row.

Krikorian wasted little time in turning Hartford into a national power. After going 4-14 in his first season, Krikorian's Hawks won at least 17 and never lost more than five games, while advancing to the NCAA Tournament in each of his next four seasons.

Hartford immediately improved to 19-2-1 in just the second season under Krikorian including a win over national power Connecticut. Hartford also won just the second NCAA Tournament game in school history that year. In 1998, the success continued as the Hawks posted a 17-5 record while advancing to the 'Sweet 16'. That year Krikorian led Hartford to wins over Texas A&M and Harvard in the opening round of the NCAA Tournament.

In 1999, only his third year at the helm of the Hawks program, Krikorian put together the best soccer season in school history. Hartford finished the regular

KDIKODIAN'S WINNING DEDCENTAGE

K	KKIKOKIAN'S WINNING PEKCENTAGE						
YEAR	SCHOOL	RECORD	WINNING %	NCAA			
1990	Franklin Pierce	10-6-2	.611				
1991	Franklin Pierce	8-9-1	.472				
1992	Franklin Pierce	20-1-0	.952	Semifinals			
1993	Franklin Pierce	16-3-0	.842	Semifinals			
1994	Franklin Pierce	19-0-0	1.000	Nat'l Champ			
1995	Franklin Pierce	20-0-0	1.000	Nat'l Champ			
1996	Hartford	4-14-0	.222	*			
1997	Hartford	19-2-1	.886	Sweet 16			
1998	Hartford	17-5-0	.773	Sweet 16			
1999	Hartford	18-5-2	.760	Elite 8			
2000	Hartford	17-4-0	.809	1st Round			
2005	Florida State	20-4-1	.820	Semifinals			
2006	Florida State	18-4-4	.769	Semifinals			
2007	Florida State	18-6-3	.722	Finals			
2008	Florida State	17-3-3	.804	Elite 8			
2009	Florida State	19-5-1	.780	Elite 8			
2010	Florida State	16-6-1	.717	Elite 8			
2011	Florida State	18-7-1	.712	Semifinals			

scout for the United States



season 15-4-2 and as conference champions for the third straight year. That regular season success was tame compared to the team's magical run through the NCAA Tournament. After opening with a home win over Princeton, Krikorian traveled to Gainesville to take on the defending National Champions. His Hawks dethroned the Gators on the road and then did the same thing a week later to Virginia in a 3-2 triple overtime win. The victory moved the Hawks into the Elite Eight for the first time in school history.

In his final season at Hartford, Krikorian put together his most impressive regular season as his Hawks went 17-2. They defeated both Virginia and Florida again. The win over Florida was a decisive 3-0 victory. Krikorian also led the Hawks to the school's first-ever victory over Dartmouth in the seventh meeting between the programs.

FRANKLIN PIERCE COLLEGE

Krikorian came to Hartford after spending six years as the head coach at Franklin Pierce College in Rindge, N.H., (1990-1995) where he built one of the most dominant soccer programs in the college game. His teams won two National Championships, both during undefeated seasons, and appeared in two other final fours. His squad's had a remarkable 39-game winning streak and his 1995 National Championship team was 20-0. Krikorian's teams compiled a 93-19-3 record in six seasons. He recruited three National Players of the Year, eight All-Americans, five academic All-Americans and four national scoring champions. His team at Franklin Pierce also garnered the NSCAA Team Academic Award.

Before Krikorian arrived at Franklin Pierce, the school had an all-time record of 21-36-4 in five seasons winning just under 38% of their games. After he arrived on campus, the Ravens have had just one losing season in 22 years and have won five National Championships. Since Krikorian became the head coach and rejuvenated the program, Franklin Pierce has won almost 85% of their matches. Krikorian built the foundation for the Franklin Pierce dynasty in just six years on the job.

In 1990, his first year in New Hampshire, Krikorian went 10-6-2. The school's 10 victories were just four shy of tying the program's total from its first five years of existence. Two seasons later the Ravens were 20-1 and finished in the NCAA semifinals.

After a 16-3 season in 1993 and another NCAA semifinal appearance, Krikorian completed his reclamation of Franklin Pierce by going a perfect 19-0-0 and winning the school's firstever NCAA women's soccer championship. What did Krikorian do for an encore? In 1995 he repeated as National Champions, this time with a record of 20-0-0.

After departing for Hartford following the 1995 season, the Ravens went on to capture three more National Championships. Franklin Pierce and North Carolina are still the only two schools in the history of NCAA soccer to win four consecutive NCAA Championships.

HONORS & AWARDS

Krikorian's two national coach of the year awards in 2005 continued an impressive trend in which the Seminole boss has been honored at every stop of his career. He was named WUSA Coach of the Year in 2002 and received numerous honors and awards throughout his coaching career prior to moving to the professional ranks. He was named the NSCAA's Northeast Division I Coach of the Year in 1997, the NSCAA Division II National Coach of the Year in 1992 and 1995, the NSCAA Division II Northeast Region Coach of the Year in 1992 and 1995 and was a two-time New England Collegiate Conference Coach of the Year in 1994 and 1995. In 1990 and 1993 he was named the Division II New England Coach of the Year as well.

He added his second ACC Coach of the Year award in 2009 after leading the Seminoles to a share of the ACC regular season title and the top seed in the league tournament for the first time in school history. The Seminole field general led the Garnet and Gold to a 14-3-1 regular season record including a mark of 7-2-1 in the ACC. His Seminoles finished the season 9-3-0 against ranked opponents.

Krikorian was a standout player at St. Anselm College in Manchester, N.H. from 1981-1983. He was a two-time captain and team MVP. In 1983, he was a New England Indoor Soccer League (NEISL) All-Star and a first team All-New England selection.

PERSONAL

Krikorian graduated with a degree in history from St. Anselm College and he earned his master's degree in education from Keene (N.H.) State College in 1994. Krikorian also served as an assistant men's coach at the University of Maine at Farmington and was a Social Studies teacher at Mt. Abram High School in Maine and Raymond High School in New Hampshire. Krikorian was born in Malden, Mass., on March 28, 1960. He is married to the former Linda Mastrogiovanni. They have two children Alexandra (11) and Michael (9).



KRIKORIAN ALL-TIME VERSUS D-I OPPONENTS

(OVERALL	NCAA
Alabama-Birmingham		NCAA
Arizona State		
Arkansas Auburn		1.0
Boston College		
		1-0
Boston University	5-2	
Brown		2.0
Cal-Berkley		
UCLA		0-1
Cal State Northridge		
Canisius		
Central Connecticut		
UCF		
The Citadel		
Clemson		
Colgate		
Connecticut	3-3	1-2
Cornell		
Dartmouth	1-3-1	
Delaware	6-1	
Drexel	4-0	
Duke	5-3-2	
Fairfield	1-0	
Florida	6-5	1-0
Florida Atlantic	2-0	1-0
Florida Gulf Coast		
Florida International		
Francis Marion		
George Mason		
Gonzaga		
Harvard		1.1
Hofstra		1-1
Holy Cross		2.0
Illinois		
Jacksonville		
Kennesaw State		
Louisville		1-0
Loyola (MD)		
Loyola Marymount	1-0	
LSU		1-0
Maine	4-1	
Marquette	2-0	1-0
Maryland	5-3	
Maryland-BC	1-0	
Massachusetts	0-1	
Mercer	3-0	
Miami		
Middle Tennessee State		1-0
Mississippi		
Mississippi Valley State	1-0	1-0
New Hampshire		
New Mexico		
North Carolina		0.0.1
		0-0-1
NC State		
North Florida		
Northeastern	4-0	
Notre Dame		1-3
Oregon State		
Penn State	2-1	0-1
Pittsburgh		
Portland		
Princeton	1-0	1-0
Richmond		
Rutgers	0-1	
Samford	1-0	1-0
Santa Clara	0-1	
Siena	1-0	
South Alabama	1-0	
South Carolina		
USF		1-0
SE Louisiana		
Southern Cal		
Stanford		
Stantord Stetson		0-2
Stetson Texas		1.0
Texas A&M		1-0
Towson		
Troy	1-0	
Vermont		2 ^
Virginia		2-0
Virginia Tech		
Washington State	2-0	
Wake Forest	2-0 5-4-2	
	2-0 5-4-2	
Wake Forest Yale	2-0 5-4-2	30-11-1 (.726)
Wake Forest Yale	2-0 5-4-2 4-0	30-11-1 (.726)





MIKE BRISTOL

ASSISTANT COACH
FOURTH SEASON AT FSU
WESTERN ILLINOIS • 1999



Mike Bristol enters his fourth season at Florida State where his primary responsibilities with the Seminoles include the training of the goalkeepers and team defense. He also assumed the role of recruiting coordinator in 2012. Bristol joined the Seminole coaching staff after spending five seasons as an assistant coach with the Eclipse Select Soccer Club in Libertyville, Ill.

Since his arrival in Tallahassee, Bristol has helped guide the Seminoles to three consecutive trips to the Elite Eight, a berth in the 2011 College Cup and the school's first ACC Championship in 2011. In his first three years, the Seminoles have compiled an overall record of 53-18-3 while claiming the ACC regular season title in 2009 and finishing in a tie for second place in 2010. Bristol has coached six All-Americans, four Freshman All-Americans, the 2011 ACC Tournament Most Valuable Player and a handful of student-athletes who have competed internationally.

In overseeing the team defending, Bristol has led the Seminoles to a goals against average of 0.92 over his first three years. The Seminole backline has averaged over 11 shutouts a season under Bristol reaching double-digits all three years. In 2010, Florida State gave up a league-low five goals during conference play en route to leading the ACC with 13 shutouts. A combination of great defense and goalkeeping resulted in FSU's first league championship in 2011. Kelsey Wys was named MVP of the ACC Tournament after finishing the championship with a 0.59 GAA and 10 saves as she allowed just two goals in over 300 minutes of action. Wys was outstanding in net in the finals making four saves and then three more in penalty kicks to help FSU secure its first ACC title.

Following his first season in Tallahassee, the Seminole defense turned in the third lowest goals against average in school history at 0.85 allowing 22 goals in over 2,300 minutes of action. Under the direction of Bristol, Florida State reached double figures in shutouts for the fifth straight year blanking opponents 10 times in 2009. In the ACC, the Seminoles finished the year fourth in GAA, tied for fourth in goals allowed and fifth in shutouts.

Bristol's work with a very young defensive squad, comprised of two sophomores and two freshmen, was on full display right from the very beginning as the defensive unit opened the season posting three consecutive shutouts. The Seminoles allowed just seven shots through the first three games including three shots on goal. The three shutouts to open the season marked the first time such a feat occurred in school history. The stifling defense was at it again in the ACC Championship in Cary, N.C., with the Seminoles recording consecutive shutouts in the first two matches of the tournament for just the second time in the program's existence.

His second season in Tallahassee was just as impressive transitioning Kelsey Wys into one of the most dominant goalkeepers in the nation during her freshman campaign in 2010. Wys started 22 matches between the posts for the Seminoles tallying 2004 minutes while registering a 16-5-1 record, 91 saves and 12 shutouts. She allowed just 17 goals including five during the ACC regular season en route to a goals against average of 0.76 on the year. Wys finished the season leading the ACC in saves, shutouts, shutouts per game and save percentage (.843). She would go on to earn a spot on the All-ACC Second Team, All-ACC Freshman Team and garner second team Freshman All-America honors from Soccer America. The Seminole defense went on to lead the ACC in shutouts (13), while ranking second in saves and goals allowed with 20.

Florida State has been recognized nationally for their defensive efforts in the first three years under Bristol with two Seminole defenders being honored as semifinalists for the MAC Hermann Trophy. Ines Jaurena made her first ever appearance on the list in 2011 joining Becky Edwards (2009) as the only defenders in Florida State history to be recognized as Hermann Trophy semifinalists.

During his time with the Eclipse, Bristol led the club team to four national championships; had five goalkeepers selected as pool members of national teams and eight goalkeepers named to regional teams. In 2008, Bristol tutored Alexa Gaul (University of Texas) and Taylor Vancil, a

two-year member of the Seminole soccer team (2011-12), who both served as goalkeepers on the United States U-17 National Team that finished second at the 2008 FIFA Youth World Cup in New Zealand. Four of his goalkeepers received the Golden Glove Award at the USYSA National Championships, presented to the tournament's most outstanding goalkeeper. Vancil was one of the Golden Glove Award recipients as she was recognized as the best goalkeeper at the 2008 World Cup.

Bristol has spent part of his coaching career as a goalkeeper coach at the collegiate level as well. He was an assistant coach at Illinois State University from 2002-04 where he was in charge of the goalkeepers and the backs. During his time at Illinois State his goalkeepers ranked in the top 12 nationally in goals against average. Following his time at Illinois State, Bristol served as the goalkeeper coach for the women's program at the University of Maryland.

His coaching background also includes stints with the Region II ODP and Illinois ODP programs. Bristol also traveled to Germany as the goalkeeper coach with the 1992 Regional ODP team. During the 2009-10 season, he was named the Region III ODP Goalkeeping Director. Bristol has earned a level 3 goalkeeping diploma as well as a premier diploma both from the NSCAA. The Granite City, Ill., native is also on the NSCAA goalkeeping instructional staff for state and regional diplomas. Bristol earned his national goalkeeping license from the United States Soccer Federation (USSF).

As a player, Bristol was a four-year starting goal-keeper at Western Illinois University (1995-99). During his freshman season, he was voted team most valuable player and earned first team All-Mid-Continent Conference honors. Bristol served as team captain for three years and was selected to numerous all-tournament teams. Following his collegiate career, Bristol played for the PDL Cocoa Expos soccer team in Cocoa Beach, Fla., during the summer of 1999.

Bristol graduated with a degree in Secondary Education and a master's degree in Sports Management from Western Illinois University.





MORINAO IMAIZUMI

ASSISTANT COACH
SECOND SEASON AT FSU
UNIVERSITY OF TSUKUBA • 1983



Morinao Imaizumi returns for his second season as a member of the Florida State coaching staff and first in his role as an assistant coach for the Seminoles. In 2012, Imaizumi will help in planning the offensive attack for the Seminoles while assisting with player development and video analysis.

As a volunteer assistant in 2011, Imaizumi helped the Seminoles secure an 18-win season, their first ACC Championship and a berth in the College Cup. He was able to apply his unique teaching style from his experience as a head coach with the Japan Football Association (JFA) and implement it into the day-to-day workings of the Seminole offense. The new style was a success as Florida State finished the year ranked in the top four in the ACC in points per game (3rd – 6.58), goals per game (3rd – 2.12) and assists per game (4th – 2.35). The offensive production in 2011 of 172 points on 55 goals and 62 assists was an immediate upgrade from the previous season which the

team tallied 130 points on 45 goals and 40 assists. Three players including first team All-American Tiffany McCarty, turned out season career-highs in total points and goals.

Imaizumi began his coaching career in Japan where he served as head coach of the Funabashi Futawa High School football club for six years from 1983 to 1988. His next two coaching stints would keep him in the high school circuit as he landed the head job at Yachiyo High School (1988-2000) and then at Makuhari Sogo High School (2000-2003). He led Yachiyo to the interhigh school championship in 1999 and to the final 16 in 1994. His 1997 squad reached the final eight of the All Japan High School Soccer Tournament. Imaizumi brought his winning ways to Makuhari Sogo High School leading the football club to the inter-high school championship in 2002.

Imaizumi would take his coaching skills to the national level in 2002 where he served as head coach

of the Japanese Women's Universiade National Team for two years. He led the Japanese to a runner-up finish at the 2003 Universiade in Daegu. From 2004 to 2005, Imaizumi worked as an assistant coach with Japan's Full National Team, while serving as the head coach of the U-17 team. He led the U-17's to a gold medal at the 2005 Asian Football Confederation Championship as the Japanese defeated China PR in the title game. From 2004 to 2006, Imaizumi worked as head coach of Japan's U-20 National Team. He would later serve for two years (2006-07) as Japan's Olympic Committee Development coach.

With the JFA, Imaizumi works as an instructor for A-License, B-License and C-License coaching certification. In 2003, he served as the boy's Youth Development coach in the Kanto Region. Two years later, Imaizumi took over as the Youth Development chief coach for the girls and in 2006 became the head coach of the JFA Academy Fukushima girl's squad.

A native of Fukushima Prefecture, Japan, Imaizumi earned a bachelor's degree in health and physical education from the University of Tsukuba in Tsukuba Ibaraki, Japan in 1983. Imaizumi was a member of the football club at Tsukuba and was a candidate on the U-20 Japanese National Team. He is married to Nami Imaizumi.



2012 FLORIDA STATE SOCCER STAFF (L to R): NATHAN MINION, MORINAO IMAIZUMI, MARK KRIKORIAN, MIKE BRISTOL, ROBIN GIBSON





NATHAN MINION

DIRECTOR OF SOCCER OPERATIONS
FIRST SEASON AT FSU
LSU • 2010



Nathan Minion is the newest member of the Florida State soccer staff and will serve as the Director of Soccer Operations in his first season with the Seminoles. Minion is responsible for the day-to-day operations of the Seminole soccer program including team travel, game day operations, soccer camps and community involvement. He will also oversee all aspects of the Seminole Soccer budget. In addition, Minion will communicate with the Garnet and Goal Club and the Seminole Boosters on a regular basis.

Prior to his arrival in Tallahassee, Minion spent five seasons as a member of the LSU soccer support staff serving as head manager and Director of Soccer Operations. Minion began his tenure with the Tigers as the team's head manager from 2006-10 during which he graduated with a bachelor's degree in business management in May 2010. He was promoted to Director of Soccer Operations by head coach Brian Lee on July 22, 2010, a position he held for one year before leaving for Florida State. Minion also received his master's

degree in sport management from LSU in May 2012.

With the Tigers, Minion spearheaded the day-today operations of the LSU soccer program which included scheduling of team travel and game day operations. His administrative duties also included the scheduling of team meetings and meals, organizing equipment and equipment distribution and coordinating video exchange.

A native of Houston, Texas, Minion was also instrumental in the growth and success of LSU's summer camps serving as assistant director of the Tiger Soccer Camp.



ROBIN GIBSON

DIRECTOR OF SPORTS MEDICINE
25TH SEASON AT FSU

SAN DIEGO STATE • 1985



Director of Sports Medicine Robin Gibson is in her 25th year at Florida State and in her fifth season handling the athletic training duties for the women's soccer team. In her four previous seasons with the soccer team, Florida State made four straight appearances in the NCAA Tournament Elite Eight, claimed the ACC regular season title in 2009 and captured their first ACC Championship in 2011.

She joined the soccer program following a successful tenure with the Seminole softball team which covered 20 seasons. During her time with the softball team, Florida State captured 10 ACC Championships including six straight from 1995 to 2000. The Seminole softball team also made 18 NCAA Regional appearances and six trips to the Women's College World Series in Oklahoma City, Okla.

Gibson began her career at Florida State as a graduate assistant and worked her way to her current position of Director of Sports Medicine. Along with maintaining an active role as an athletic trainer for the women's soccer team, Gibson is responsible for the supervision of the athletic training program which involves the evaluation, identification, treatment, care and rehabilitation of the clinical oversight of 12 full-time staff, nine graduate assistant athletic trainers and 50 athletic training students.

She also has had the opportunity to collaborate with several athletes at Florida State who have gone on to play professionally as well as in the Olympics and internationally including Becky Edwards, NY Western Flash (2011), FC Gold Pride (2010), United States (2008); Amanda DaCosta, magicJack (2011); Erika Sutton, Boston Breakers (2009); Yuruby Alicart, Venezuela (2008); Tiffany

McDonald, Great Britain (2006); Veronica Wootson, Akron Racers (2007); Jessica van der Linden, Arizona Heat (2004) and Leslie Malerich, Connecticut Brackettes (2005-06).

Gibson is a 1985 graduate of San Diego State University where she received a Bachelor of Science degree in athletic training. While at San Diego State, she served as an athletic training student for two years.

A native of Buffalo, N.Y., Gibson is a certified member of the National Athletic Trainers Association and a Florida licensed athletic trainer. She also completed her first Ironman competition in Lake Placid, NY in July 2011.



SOCCER SUPPORT STAFF



Cathy Badger Soccer Academic Support Specialist



Craig Campanozzi
Video Coordinator



Amber CornellEquipment Manager



Courtney Costello Student Manager



Alex Dominato
Compliance Coordinator



Brian DonawayField Supervisor



Jenn Garye
Business Office



Tanya Johnson Equipment Supervisor



Jerry LatimerPhysical Therapy Specialist



Jason Leturmy
Soccer Sports
Information Director



Chuck Morris
Assistant AD/
Ops & Event Management



Miguel Motolongo Graduate Assistant Athletic Trainer



Lindsay Sparling
Marketing Assistant



Alex Thomas
Assistant Director
of Event Management



2011 SEASON IN REVIEW



2011 SEMINOLE SOCCER TEAM

SEMINOLE QUICK HITS

- * Florida State closed out the season with an overall record of 18-7-1. The 18 wins tied for the third most in school history equaling the win output from the 2006 and 2007 seasons. With head coach Mark Krikorian at the helm, FSU has registered at least 16 wins in each of his first seven seasons.
- * The Seminoles captured their first ACC Championship in 2011 downing Wake Forest 3-1 in penalty kicks. As the sixth-seed, FSU became the lowest seeded team to win the league title and added to its series of firsts by handing North Carolina (quarterfinals) its first-ever loss in the ACC Tournament and then defeating Virginia (semifinals) for the first time in school history.
- * Redshirt sophomore goalkeeper Kelsey Wys was named Tournament MVP after stopping three Wake Forest penalty kicks and finishing the tournament with a 0.59 GAA and 10 saves allowing just two goals in 305 minutes of action. Five Seminoles were named to the All-Tournament team as Wys was joined by Toni Pressley, Janice Cayman, Tiffany McCarty and Jessica Price.
- * Florida State earned an automatic bid into the NCAA Tournament after claiming the 2011 Atlantic Coast Conference championship for the first time in school history. The berth marked the Seminoles 12th consecutive appearance in the NCAA Tournament.
- * The Seminoles returned to the College Cup in 2011 for the fifth time in school history and for the first time since a string of three straight trips from 2005-2007. The five College Cup appearances are tied for the eighth most in NCAA Tournament history (Colorado College and Stanford). Since 2003, FSU's five College Cup appearances are the most of any other school in the ACC and the third most nationally trailing only UCLA (7) and Notre Dame (6).
- * Florida State is 34-11-2 all-time in the NCAA Tournament, good for a .745 winning percentage. It is the fourth-best winning percentage and eighth most wins in the history of the NCAA Tournament.
- * The 2011 Seminole squad finished the season with 172 points on 55 goals and 62 assists. Redshirt junior Tiffany McCarty returned to form after missing the entire 2010 season and led FSU in scoring with 42 points on 18 goals and six assists. Defensively, the Seminoles recorded 12 shutouts reaching double-digit shutouts for the seventh year in a row.
- * Florida State was one of just three schools nationally to have at least three student-athletes honored as All-Americans by the NSCAA joining Stanford (4) and Memphis (3). Tiffany McCarty and Ines Jaurena were named to the second team and Tori Huster earned third team accolades. The three honorees led all schools in the ACC. McCarty also picked up first team MVP honors from Soccer America, while Dagny Brynjarsdottir was named a first team Freshman All-American.
- * Tiffany McCarty became Florida State's all-time career leader in points, goals and shots in 2011. The Laurel, Md., native moved passed Cindy Schofield for both points (102) and goals (40) and Mami Yamaguchi (218) as the all-time shots leader. McCarty already holds the school records for points, goals, shots and multi-goal games in ACC games only.

HONORS & AWARDS

MAC Hermann Trophy

Ines Jaurena Semifinalist Tiffany McCarty Watch List, Semifinalist Toni Pressley Watch List

All-Americans

NSCAA Scholar All-American

Tori Huster......First Team

NCAA - College Cup Team

Tori Huster......All-Tournament Team

NSCAA Southeast All-Region

Capital One/CoSIDA Academic All-District IV

NSCAA Academic Southeast All-Region Tori Huster.......First Team

Ella Stephan Second Team
Janice Cayman Second Team
Tiana Brockway Third Team

All-ACC

Tori Huster First Team
Ines Jaurena First Team
Tiffany McCarty First Team
Dagny Brynjarsdottir All-Freshman
Jamia Fields All-Freshman

ACC Scholar-Athlete of the Year Tori Huster

ACC All-Academic Team

ACC Tournament Accolades

Janice Cayman.......All-Tournament Team Tiffany McCarty......All-Tournament Team Toni Pressley.......All-Tournament Team Jessica Price......All-Tournament Team Kelsey Wys..All-Tournament Team & MVP

Lowe's Senior CLASS Award

ACC Player of the Week

SA - Soccer America; TDS - TopDrawerSoccer; NSCAA - Nat'l Soccer Coaches Assoc. of America



2011 SEASON IN REVIEW

ACC ACCOLADES

- Florida State placed five student-athletes on the All-Atlantic Coast Conference Women's Soccer team - three on the first team: Tori Huster, Ines Jaurena and Tiffany McCarty; two on the All-Freshman team: Dagny Brynjarsdottir and Jamia Fields.
- · The Seminoles led all schools with three first-team honorees, while the five total all-conference players tied for the second most among the league schools.
- McCarty became just the fifth Seminole to be named a two-time first team All-ACC honoree joining Amanda DaCosta (2008, 2010), India Trotter (2004, 2005, 2006), Selin Kuralay (2005, 2006) and Cindy Schofield (2001, 2002).



- · Tiffany McCarty led the team with four gamewinning goals followed by junior Ines Jaurena with three. Senior Janice Cayman, junior Jessica Price,
 - sophomore Kassey Kallman and freshmen Dagny Brynjarsdottir and Kristin Grubka each have two game-winning goals on the year.
- Jessica Price led all players with four game-winning assists on the year including two in the NCAA Tournament (Samford & Louisville). Tiffany McCarty, Katie Riley and Jamia Fields each have two game-winning assists on the year.
- Four different Seminoles accounted for a game-winning goal in each of FSU's four NCAA Tournament victories in 2011.

ALL-TIME GOALS & POINTS LEADER


- · With Tiffany McCarty's goal in the second half of the ACC semifinal against Virginia, the junior from Laurel, Md., became Florida State's all-time scoring leader with 103 career points. McCarty surpassed Cindy Schofield for the top spot on the list with 102 points, a record that held strong since 2002.
- · With a goal in the 88th minute against Miami, McCarty became FSU's all-time goal scoring leader surpassing Schofield's (1999-02) record of 40 career goals which stood for nine seasons.
- · McCarty has averaged over 15 goals a season in three years in Tallahassee and she still has one more season ahead of her in 2012.
- She already owns the FSU career records for points (48), goals (19), multi-goal games (4) and shots (91) in ACC games, while sitting tied for first in assists with 10.

ASSIST FOR THE KEEPER

- Florida State goalkeeper Kelsey Wys joined an elite group of Seminoles as she was credited with an assist on Tiffany McCarty's goal in FSU's 2-1 loss at No. 7 Portland.
- Wys became just the third goalkeeper in the history of the program to be credited with an assist joining Sarah Crawford (2000) and Ali Mims (2005).
- Wys made more school history as the first Seminole keeper to register two assists in one season. She recorded her second assist in the ACC semifinal victory over Virginia. The assist came on McCarty's goal which tied the game at 1-1.

PHUE-STER THAT WAS CLOSE

- Senior Tori Huster set the school-record for the latest game-tying goal in school history when she scored with 36 seconds left at Virginia to force overtime.
- The previous record was set by Kassey Kallman in 2010 when she scored with 1:03 on the clock to tie Florida 1-1.



2011 NCAA STAT LEADERS

	Individual	Rankings
1- D		Ŭ

Goals Per Game Tiffany McCarty......28th (0.692)

Assists Per Game

Points Per Game

Tiffany McCarty......33rd (1.62)

Goals Against Average

Kelsey Wys.......99th (1.008)

Team Rankings

Scoring Offense

Goals Against Average

Shutout Percentage

2011 ACC STAT LEADERS

Individual Rankings

Shots Per Game

Tiffany McCarty.......9th (3.08)

Points Per Game

Tiffany McCarty......2nd (1.62)

Goal Per Game

Tiffany McCarty......2nd (0.69)

Assists Per Game

Jessica Price.....t-6th (0.38)

Goals Against Average

Kelsey Wys...... 8th (1.01)

Team Rankings

Shots Per Game

Florida State......7th (14.35)

Points Per Game

Florida State......3rd (6.58)

Goals Per Game

Florida State......3rd (2.12)

Assists Per Game

Goals Allowed

Goals Against Average

Florida State......7th (1.06)

Saves Per Game

Shutouts



2011 FINAL STATS

FINAL INDIVIDUAL STATS

		Ove	erall: 18-7-1		NAL INI : 5-5-0; H				eutral: 3-1-	-1			
##	Name	GP-GS	Min	G	A	Pts	Sh	Shot%	SOG	SOG%	GW	DΚ	ATT
14	Tiffany McCarty	26-26	1892	18	6	42	80	.225	49	.613	4	111	0-0
20	Janice Cayman	26-25	1970	7	6	20	37	.189	16	.432	2		0-0
6	Jessica Price	24-12	1215	4	9	17	22	.182	9	.409	2		0-0
10	Tori Huster	26-26	2168	6	4	16	41	.146	20	.488	0		0-0
7	Dagny Brynjarsdottir	21-20	1573	5	3	13	28	.179	16	.571	2		0-0
2	Ines Jaurena	26-26	2340	4	3	11	27	.148	12	.444	3		1-1
4	Jamia Fields	26-13	1187	2	6	10	30	.067	9	.300	0		0-0
13	Kristin Grubka	26-12	1542	3	3	9	22	.136	8	.364	2		0-0
9	Kassey Kallman	26-26	2378	3	3	9	11	.273	8	.727	2		0-0
15	Tiana Brockway	26-26	2320	2	4	8	22	.091	9	.409	0		0-0
23	Toni Pressley	26-25	2238	1	2	4	22	.045	8	.364	1		0-1
11	Katie Riley	25-2	523	0	4	4	2	.000	0	.000	0		0-0
18	Hikaru Murakami	20-0	349	0	2	2	7	.000	1	.143	0		0-0
26	Jordan Johnson	3-0	35	0	2	2	1	.000	1	1.000	0		0-0
19	Kelsey Wys	23-23	1964	0	2	2	0	.000	0	.000	0		0-0
17	Ella Stephan	20-15	1103	0	1	1	13	.000	6	.462	0		0-0
21	M. Bakowska-Mathews	20-4	578	0	1	1	7	.000	2	.286	0		0-0
16	CC Cobb	7-1	125	0	1	1	0	.000	0	.000	0		0-0
25	Natalie Punal	7-0	103	0	0	0	1	.000	0	.000	0		0-0
24	Kara Buono	3-0	19	0	0	0	0	.000	0	.000	0		0-0
12	Taylor Vancil	7-3	407	0	0	0	0	.000	0	.000	0		0-0
8	Katya Gokhman	7-1	100	0	0	0	0	.000	0	.000	0		0-0
1	Monterae Carter	2-0	7	0	0	0	0	.000	0	.000	0		0-0
	Total	26	26136	55	62	172	373	.147	174	.466	18		1-2
	Opponents	26	-	28	24	80	253	.111	109	.431	7		3-3
##	Name	GP-GS	Minut	es	GA	Avg	Save	s	Pct	W	L	T	Sho
1	Monterae Carter	2-0	7:2	24	0	0.00		1 1.	000	0	0	0	0
19	Kelsey Wys	23-23	1964:0	08	22	1.01	6	1 .	735	16	6	1	8
12	Taylor Vancil	7-3	406:0	06	6	1.33	1.	5 .	714	2	1	0	2
	Team Saves 4; Team Sl	nutouts 2											
	Total	26	2377:	38	28	1.06	8	1 .	743	18	7	1	12
	Opponents	26	2377:3	38	55	2.08	11	9.	684	7	18	1	4
					FINAL	TEAM	STATS						
		F	SU		OPP	GC	OALS BY	PERIOD	1st	2nd	ОТ	ОТ2	Tota
SHOT	STATISTICS						rida State		21	33	0	1	5
	s-Shot attempts	55-3	373		28-253		ponents		14	13	1	0	2
	s scored per game		2.12		1.08	1	Γ						
Shot 1	1 0		147		.111	SH	OTS BY	PERIOD	1st	2nd	OT	OT2	Tota
	on goal-Attempts	174-3			109-253		rida State		176	188	4	5	37
SOG		.4	466		.431	Op	ponents		102	143	7	1	25
	/Game	1	4.3		9.7	_	-						
			(0		0.4	0.4	TIEC DA	DEDIOD	4 .	2 1	OT	ОТО	T .

SHOT STATISTICS		
Goals-Shot attempts	55-373	28-253
Goals scored per game	2.12	1.08
Shot pct.	.147	.111
Shots on goal-Attempts	174-373	109-253
SOG pct.	.466	.431
Shots/Game	14.3	9.7
Assists	62	24
CORNER KICKS	128	93
PENALTY KICKS	1-2	3-3
PENALTIES		
Yellow cards	11	17
Red cards	0	0
ATTENDANCE		
Total	10550	12449
Dates/Avg Per Date	11/959	10/1245
Neutral Site #/Avg	5/2896	

GOALS BY PERIOD	1st	2nd	OT	OT2	Total
Florida State	21	33	0	1	55
Opponents	14	13	1	0	28
SHOTS BY PERIOD	1st	2nd	OT	OT2	Total
Florida State	176	188	4	5	373
Opponents	102	143	7	1	253
SAVES BY PERIOD	1st	2nd	OT	OT2	Total
Florida State	29	50	1	1	81
Opponents	63	53	1	2	119
CORNER KICKS BY PR	D 1st	2nd	OT	OT2	Total
Florida State	68	56	0	4	128
Opponents	45	48	0	0	93
FOULS BY PERIOD	1st	2nd	OT	OT2	Total
Florida State	91	101	2	0	194

109

122

235

Opponents



2011 GAME RESULTS

Date	Opponent	W/L/T	Score	Overall	Conf	Attend	Goals scored (assists)
Aug 19, 2011	at Oregon State	W	1-0	1-0-0	0-0-0	1127	Tiffany McCarty (Jessica Price)
Aug 21, 2011	at Portland	L	1-2	1-1-0	0-0-0	2817	Tiffany McCarty (Kelsey Wys)
Aug 26, 2011	New Mexico	W	1-0	2-1-0	0-0-0	942	Kassey Kallman (Jessica Price)
Aug 28, 2011	North Florida	W	5-0	3-1-0	0-0-0	679	Kristin Grubka (Katie Riley)
0 ,							Ines Jaurena (Jamia Fields; Katie Riley)
							Tori Huster (Kassey Kallman;Jessica Price)
							Tiffany McCarty (Janice Cayman)
							Jessica Price (Jordan Johnson)
Sep 02, 2011	Marquette	W	3-1	4-1-0	0-0-0	745	Tori Huster (Janice Cayman)
							Jessica Price (unassisted)
							Janice Cayman (Tiana Brockway)
Sep 04, 2011	at UAB	W	4-0	5-1-0	0-0-0	100	Toni Pressley (unassisted)
							Jamia Fields (M. Bakowska-Mathews)
							Tiffany McCarty (Jessica Price;Toni Pressley)
C 00 2011	El- :: 1-	W 7	2.0	(10	0.0.0	4.671	Kassey Kallman (Jordan Johnson)
Sep 09, 2011	at Florida	W	3-2	6-1-0	0-0-0	4671	Dagny Brynjarsdottir (Tiffany McCarty) Tiffany McCarty (Tori Huster;Tiana Brockway)
							Tiffany McCarty (Dagny Brynjarsdottir)
Sep 11, 2011	Mercer	W	4-0	7-1-0	0-0-0	872	Kristin Grubka (Jamia Fields;Ines Jaurena)
3cp 11, 2011	Wicieci	vv	4-0	7-1-0	0-0-0	0/2	Jamia Fields (Kristin Grubka)
							Tiana Brockway (unassisted)
							Tiffany McCarty (CC Cobb)
Sep 15, 2011	at Wake Forest	L	0-2	7-2-0	0-1-0	721	-
Sep 18, 2011	at Duke	L	1-2	7-3-0	0-2-0	509	Janice Cayman (Jessica Price)
Sep 22, 2011	at Clemson	\mathbf{W}	6-2	8-3-0	1-2-0	312	Jessica Price (unassisted)
•							Janice Cayman (Ines Jaurena)
							Tiffany McCarty (Jamia Fields)
							Tiffany McCarty (Jamia Fields)
							Tori Huster (Janice Cayman; Kristin Grubka)
							Tiffany McCarty (Kristin Grubka; Janice Cayman)
Sep 29, 2011	North Carolina	L	0-2	8-4-0	1-3-0	1876	-
Oct 02, 2011	NC State	W	2-0	9-4-0	2-3-0	524	Ines Jaurena (Hikaru Murakami)
0 . 00 .0011	. 37.	LOT	2.4	0.5.0	2.4.0	4500	Tiffany McCarty (Dagny Brynjarsdottir)
Oct 08, 2011	at Virginia	LOT	3-4	9-5-0	2-4-0	1590	Tiffany McCarty (Hikaru Murakami)
							Dagny Brynjarsdottir (Jamia Fields) Tori Huster (Ines Jaurena;Dagny Brynjarsdottir)
Oct 13, 2011	Maryland	L	0-3	9-6-0	2-5-0	945	- Ton Truster (mes jaurena, Dagny Brynjarsdottin)
Oct 16, 2011	Boston College	W	1-0	10-6-0	3-5-0	609	Dagny Brynjarsdottir (Katie Riley; Tiffany McCarty)
Oct 23, 2011	Miami	W	4-2	11-6-0	4-5-0	945	Janice Cayman (Tiffany McCarty; Kassey Kallman)
0 01 20, 2011	1,2,4,1,1,1	••		11 0 0		, 10	Tori Huster (Tiana Brockway)
							Ines Jaurena (unassisted)
							Tiffany McCarty (Jamia Fields)
Oct 27, 2011	at Virginia Tech	\mathbf{W}	2-0	12-6-0	5-5-0	352	Tiffany McCarty (Tori Huster)
							Tori Huster (Tiffany McCarty; Jessica Price)
Oct 30, 2011^	at North Carolina	W O2	1-0	13-6-0	5-5-0	250	Jessica Price (Ella Stephan)
Nov 04, 2011^^	vs Virginia	W	2-1	14-6-0	5-5-0	549	Tiffany McCarty (Tori Huster; Kelsey Wys)
							Janice Cayman (Toni Pressley)
Nov 06, 2011^^	vs Wake Forest	T O2	1-1	14-6-1	5-5-0	2951	Tiffany McCarty (Jessica Price)
Nov 11, 2011*	Samford	W	2-0	15-6-1	5-5-0	1035	Janice Cayman (Tiffany McCarty;Jessica Price)
NI 47 2011**	D 4 1	W	2.1	16.6.1	550	1.627	Tiana Brockway (unassisted)
Nov 17, 2011**	vs Portland	W	3-1	16-6-1	5-5-0	1637	Janice Cayman (Tiffany McCarty; Tori Huster)
							Dagny Brynjarsdottir (Janice Cayman) Kristin Grubka (Katie Riley;Tiana Brockway)
Nov 20, 2011**	vs Louisville	W	2-0	17-6-1	5-5-0	101	Kassey Kallman (Jessica Price)
1101 20, 2011	, o Louisville	**	4-0	1/-0-1	5-5-0	101	Tiffany McCarty (Janice Cayman)
Nov 25, 2011*	Virginia	W	3-0	18-6-1	5-5-0	1378	Ines Jaurena (penalty kick)
0, -011				-001		-010	Dagny Brynjarsdottir (Kassey Kallman)
							Tiffany McCarty (unassisted)
Dec 2, 2011***	vs Stanford	L	0-3	18-7-1	5-5-0	9243	-

Bold denotes ACC regular season match; ^ denotes ACC Tournament First Round match at Chapel Hill, N.C.; ^^ denotes ACC Tournament at Cary, N.C.; * denotes NCAA Tournament match at Tallahassee, Fla.; ** denotes NCAA Tournament match at Memphis, Tenn.; *** denotes College Cup at Kennesaw, Ga.

2011 ACC CHAMPIONS ~ 2009 ACC REGULAR SEASON CHAMPIONS

2011 BOX SCORES

#5 FSU AT #19 OREGON STATE

Aug. 19, 2011 at Corvallis, Ore.

Goals by period	1	2	Tot
Florida State	0	1	1
Oregon State	0	0	0

SCORING SUMMARY:

Goal	Time	Team	Goal Scorer - Assists
1	51:34	FSU	McCarty (1) - Price

Shots: Florida State 16, Oregon State 10 **Saves:** Florida State 7, Oregon State 5

#4 FSU AT #7 PORTLAND

Aug. 21, 2011 at Portland, Ore.

Goals by period	1	2	Tot
Florida State	1	0	1
Portland	2	0	2

SCORING SUMMARY:

Goal	Time	Team	Goal Scorer - Assists
1	14:21	FSU	McCarty (2) - Wys
2	36:02	POR	Foxhoven (1) - unassisted
3	44:16	POR	Foxhoven (2) - pk

Shots: Florida State 22, Portland 11 **Saves:** Florida State 3, Portland 5

NEW MEXICO AT #9 FSU

Aug. 26, 2011 at Tallahassee, Fla.

Goals by period	1	2	Tot
New Mexico	0	0	0
Florida State	1	0	1

SCORING SUMMARY:

Goal	Time	Team	Goal Scorer - Assists
1	9:12	FSU	Kallman (1) - Price

Shots: New Mexico 9, Florida State 9 **Saves:** New Mexico 2, Florida State 3

NORTH FLORIDA AT #9 FSU

Aug. 28, 2011 at Tallahassee, Fla.

Goals by period	1	2	Tot
North Florida	0	0	0
Florida State	2	3	5

SCORING SUMMARY:

Goal	Time	Team	Goal Scorer - Assists
1	24:41	FSU	Grubka (1) - Riley
2	34:53	FSU	Jaurena (1) - Fields; Riley
3	51:38	FSU	Huster (1) - Kallman; Price
4	55:29	FSU	McCarty (3) - Cayman
5	75:15	FSU	Price (1) - Johnson

Shots: North Florida 2, Florida State 16 **Saves**: North Florida 3, Florida State 1

#11 MARQUETTE AT #7 FSU

Sept. 02, 2011 at Tallahassee, Fla.

Goals by period	1	2	Tot
Marquette	0	1	1
Florida State	1	2	3

SCORING SUMMARY:

Goal	Time	Team	Goal Scorer - Assists
1	7:43	FSU	Huster (2) - Cayman
2	48:49	MARO	Scott (1) - Page

3	64:52	FSU	Price (2) - unassisted
4	89:45	FSU	Cayman (1) - Brockway

Shots: Marquette 12, Florida State 6 **Saves:** Marquette 0, Florida State 3

#7 FSU AT UAB

Sept. 04, 2011 at Birmingham, Ala.

Goals by period	1	2	Tot
Florida State	1	3	4
UAB	0	0	0

SCORING SUMMARY:

Goal	Time	Team	Goal Scorer - Assists
1	14:23	FSU	Pressley (1) - unassisted
2	57:39	FSU	Fields (1) - B-Mathews
3	62:22	FSU	McCarty (4) - Price; Pressley
4	85:36	FSU	Kallman (2) - Johnson

Shots: Florida State 13, UAB 6 **Saves:** Florida State 2, UAB 5

#5 FSU AT #9 FLORIDA

Sept. 09, 2011 at Gainesville, Fla.

Saves by period	1	2	Tot
Florida State	0	2	2
Florida	0	2	2

SCORING SUMMARY:

Goal	Time	Team	Goal Scorer - Assists
1	3:34	FSU	Brynjarsdottir (1)-McCarty
2	44:35	UF	Tymrak (4) - ck
3	54:59	FSU	McCarty (5)-Huster; Brockway
4	67:23	UF	King (1) - ck
5	71:45	FSU	McCarty (5) - Brynjarsdottir

Shots: Florida State 11, Florida 6 **Saves**: Florida State 2, Florida 2

MERCER AT #5 FSU

Sept. 11, 2011 at Tallahassee, Fla.

Goals by period	1	2	Tot
Mercer	0	0	0
Florida State	3	1	4

SCORING SUMMARY:

Goal	Time	Team	Goal Scorer - Assists
1	31:34	FSU	Grubka (2) - Fields; Jauren
2	33:45	FSU	Fields (2) - Grubka
3	36:08	FSU	Brockway (1) - ck
4	72:13	FSU	McCarty (7) - Cobb

Shots: Mercer 4, Florida State 22 **Saves:** Mercer 8, Florida State 2

#3 FSU AT #13 WAKE FOREST

Sept. 15, 2011 at Winston-Salem, N.C.

Goals by period	1	2	Tot
Florida State	0	0	0
Wake Forest	1	1	2

SCORING SUMMARY:

Goal	Time	Team	Goal Scorer - Assists
1	43:37	WF	Stengel (9) - Woodson
2	56:51	WF	Stengel (10) - Logue; Ridgik

Shots: Florida State 14, Wake Forest 9 **Saves:** Florida State 3, Wake Forest 1

#3 FSU AT #9 DUKE

Sept. 18, 2011 at Durham, N.C.

Goals by period	1	2	Tot
Florida State	0	1	1
Duke	1	1	2

SCORING SUMMARY:

Goal	Time	Team	Goal Scorer - Assists
1	39:45	DU	Canepa (2) - Straton; Lester
2	88:18	DU	Cobb (7) - unassisted
3	88:58	FSU	Cayman (3) - Price

Shots: Florida State 15, Duke 14 **Saves:** Florida State 6, Duke 5

#10 FSU AT CLEMSON

Sept. 22, 2011 at Clemson, S.C.

Goals by period	1	2	Tot
Florida State	3	3	6
Clemson	0	2	2

SCORING SUMMARY:

Goal	Time	Team	Goal Scorer - Assists
1	1:53	FSU	Price (3) - unassisted
2	11:36	FSU	Cayman (3) - Jaurena
3	29:47	FSU	McCarty (8) - Fields
4	45:39	FSU	McCarty (9) - Fields
5	57:19	FSU	Huster (3) - Cayman; Grubka
6	58:15	CU	Dobberstein (5) - Elder
7	67:47	CU	Huddleston (2) - pk
8	87:26	FSU	McCarty (10) - Grubka; Cayman

Shots: Florida State 17, Clemson 14 Saves: Florida State 7, Clemson 6

#9 NORTH CAROLINA AT #10 FSU

Sept. 29, 2011 at Tallahassee, Fla.

Goals by period	1	2	Tot
North Carolina	2	0	2
Florida State	0	0	0

SCORING SUMMARY:

Goal	Time	Team	Goal Scorer - Assists
1	14:36	NC	Brooks (2) - Ohai; Dunn
2	28:02	NC	Jones (2) - Brooks

Shots: North Carolina 15, Florida State 14 **Saves:** North Carolina 3, Florida State 3

NC STATE AT #10 FSU

Oct. 02, 2011 at Tallahassee, Fla.

Goals by period	1	2	Tot
NC State	0	0	0
Florida State	1	1	2

SCORING SUMMARY:

Goal	Time	Team	Goal Scorer - Assists
1	43:39	FSU	Jaurena (2) - Murakami
1 2	79:52	FSU	McCarty (11) - Brynjarsdottir

Shots: NC State 5, Florida State 20 **Saves:** NC State 8, Florida State 2

2011 BOX SCORES

#10 FSU AT #8 VIRGINIA Oct. 08, 2011 at Charlottesville, Va.

Goals by period	1	2	OT	Tot
Florida State	1	2	0	3
Virginia	1	2	1	4

SCORING SUMMARY:

Goal	Time	Team	Goal Scorer - Assists
1	2:14	VA	Roberts (4) - unassisted
2	42:07	FSU	McCarty (12) - Murakami
3	57:16	VA	Own Goal
4	61:10	FSU	Brynjarsdottir (2) - Fields
5	82:42	VA	Miller (11) - Torres; Brian
6	89:24	FSU	Huster (4) - Jaurena;
			Brynjarsdottir
7	92:57	VA	Miller (12) - Alwine; Fancher

Shots: Florida State 7, Virginia 16 **Saves:** Florida State 6, Virginia 1

#10 Maryland at #11 FSU

Oct. 13, 2011 at Tallahassee, Fla.

Goals by period	1	2	Tot
Maryland	3	0	3
Florida State	0	0	0

SCORING SUMMARY:

Goal	Time	Team	Goal Scorer - Assists
1	5:03	MD	Hubka (4) - Grove
2	8:15	MD	Kaplan (4) - Anderson
3	23:09	MD	Grove (4) - Kaplan; Hubka

Shots: Maryland 3, Florida State 21 **Saves:** Maryland 11, Florida State 0

#4 BOSTON COLLEGE AT #11 FSU Oct. 16, 2011 at Tallahassee, Fla.

Goals by period	1	2	Tot
Boston College	0	0	0
Florida State	0	1	1

SCORING SUMMARY:

Goal	Time	Team	Goal Scorer - Assis	ts
1	83:22	FSU	Brynjarsdottir (3)	Riley;
			McCarty	

Shots: Boston College 12, Florida State 10 **Saves:** Boston College 4, Florida State 3

MIAMI AT #15 FSU

Oct. 23, 2011 at Tallahassee, Fla.

Goals by period	1	2	Tot
Miami	0	2	2
Florida State	1	3	4

SCORING SUMMARY:

ssists
Carty; Kallman
- pk
ssisted
ockway
nassisted
Fields

Shots: Miami 10, Florida State 22 **Saves:** Miami 6, Florida State 4

#17 FSU AT VIRGINIA TECH

Oct. 27, 2011 at Blacksburg, Va.

Goals by period	1	2	Tot
Florida State	1	1	2
Virginia Tech	0	0	0

SCORING SUMMARY:

Goal	Time	Team	Goal Scorer - Assists
1	34:38	FSU	McCarty (14) - Huster
2	55:13	FSU	Huster (6) - McCarty; Price

Shots: Florida State 9, Virginia Tech 3 **Saves:** Florida State 0, Virginia Tech 3

#17 FSU AT #11 NORTH CAROLINA Oct 30, 2011 at Chapel Hill, N.C. – ACC Tournament

00000, =011 00 011	~P ~	.,	1100		
Goals by period	1	2	OT	O2	Tot
Florida State	0	0	0	1	1
North Carolina	0	0	0	0	0

SCORING SUMMARY:

Goal	Time	Team	Goal Scorer - Assists
1	104:41	FSU	Price (4) - Stephan

Shots: Florida State 14, North Carolina 18 **Saves:** Florida State 3, North Carolina 8

#9 FSU vs. #5 Virginia

Nov 04, 2011 at Cary, N.C. - ACC Tournament

Goals by period	1	2	Tot
Florida State	0	2	2
Virginia	1	0	1

SCORING SUMMARY:

Goal	Time	Team	Goal Scorer - Assists
1	28:15	VA	Alwine (2) - Menchel
2	54:33	FSU	McCarty (15) - Huster; Wys
3	67:55	FSU	Cayman (5) - Pressley

Shots: Florida State 8, Virginia 19 **Saves:** Florida State 4, Virginia 2

#14 FSU VS. #9 WAKE FOREST

Nov 06, 2011 at Cary, N.C. – ACC Tournament						
Goals by period	1	2	OT	O2	Tot	
Florida State	0	1	0	0	1	
Wake Forest	0	1	0	0	1	

SCORING SUMMARY:

Goal	Time	Team	Goal Scorer - Assists
1	63:56	WF	Stengel (14) - McSally
2	84:51	FSU	McCarty (16) - Price

SHOOTOUT RESULTS:

Florida State: 18/Y 16/Y 9/N 21/Y Wake Forest: 4/Y 19/N 12/N 17/N Florida State wins shootout 3-1

Shots: Florida State 8, Wake Forest 11

Saves: Florida State 5, Wake Forest 1

SAMFORD AT #6 FSU

Nov 11, 2011 at Tall	ahassee,	Fla. – NCA	A Tourname	nt
Goals by period	1	2	Tot	

Goals by period	1		100
Samford	0	0	0
Florida State	0	2	2

SCORING SUMMARY:

Goal	Time	Team	Goal Scorer - Assists
1	57:34	FSU	Cayman (6) - McCarty; Price
2	64:58	FSU	Brockway (2) - unassisted

Shots: Samford 1, Florida State 28 **Saves:** Samford 11, Florida State 0

PORTLAND VS. #9 FSU

Nov 17, 2011 at	Memphis,	Tenn. – NCAA	Tournament
Goals by period	<u>1</u>	2	Tot

Goals by period	1	2	Tot
Portland	0	1	1
Florida State	2	1	3

SCORING SUMMARY:

Goal	Time	Team	Goal Scorer - Assists
1	8:30	FSU	Cayman (7) - McCarty; Huster
2	15:01	FSU	Brynjarsdottir (4) - Cayman
3	58:44	FSU	Grubka (3) - Riley; Brockway
4	84:25	POR	Brooke (1) - unassisted

Shots: Portland 8, Florida State 14 **Saves:** Portland 4, Florida State 4

LOUISVILLE VS. #9 FSU

Nov 20, 2011 at Memphis, Tenn. – NCAA Tournament Goals by period 1 2 Tot Louisville 0 0 0 Florida State 1 1 2

SCORING SUMMARY:

Goal	Time	Team	Goal Scorer - Assists
1	23:56	FSU	Kallman (3) - Price
2	76:48	FSU	McCarty (17) - Cayman

Shots: Louisville 11, Florida State 12 **Saves:** Louisville 4, Florida State 2

#8 VIRGINIA AT #9 FSU

Nov 25, 2011 at Tallahassee, Fla. – NCAA Tournament Goals by period 1 2 Tot

Goals by period	1		101
Virginia	0	0	0
Florida State	1	2	3

SCORING SUMMARY:

Goal	Time	Team	Goal Scorer - Assists
1	34:45	FSU	Jaurena (4) - pk
2	70:56	FSU	Brynjarsdottir (5)-Kallman
3	75:14	FSU	McCarty (18) - unassisted

Shots: Virginia 15, Florida State 13 **Saves:** Virginia 5, Florida State 6

#9 FSU vs. #1 Stanford

Dec 2, 2011 at Kennesaw, Ga. – NCAA Tournament College Cup

Goals by period	1	2	Tot
Florida State	0	0	0
Stanford	2	1	3

SCORING SUMMARY:

Goal	Time	Team	Goal Scorer - Assists
1	21:13	STAN	Ubogagu (10) - Noyola
2	23:44	STAN	Zurmuhlen (6) - Ubogagu;
			Taylor
3	63:45	STAN	Garciamendez (1)-Thompson

Shots: Florida State 12, Stanford 9 **Saves:** Florida State 0, Stanford 6



2011 ACC SEASON IN REVIEW

2011 FINAL STANDINGS																			
Conference Overall																			
	W	L	T	Pts	Pct.	For	Opp	Hm	Rd	W	L	T	Pct	For	Opp	Hm	Rd	Neu	Streak
Duke	8	1	1	25	.850	15	3	4-0-1	4-1-0	22	4	1	.833	55	13	14-0-1	4-2-0	4-2-0	Lost 1
Virginia	7	2	1	22	.750	19	8	5-0-0	2-2-1	17	5	2	.750	59	19	15-1-1	2-3-1	0-1-0	Lost 1
North Carolina	6	3	1	19	.650	16	6	3-1-1	3-2-0	13	5	2	.700	44	16	6-2-1	5-2-0	2-1-1	Tied 1
Boston College	6	4	0	18	.600	15	8	3-2-0	3-2-0	12	6	3	.643	37	15	9-3-2	3-3-0	0-0-1	Lost 1
Wake Forest	5	2	3	18	.650	14	6	3-1-1	2-1-2	18	4	4	.769	53	20	8-2-1	7-1-2	3-1-1	Lost 1
*Florida State	5	5	0	15	.500	19	17	3-2-0	2-3-0	18	7	1	.712	55	28	9-2-0	6-4-0	3-1-1	Lost 1
Maryland	4	4	2	14	.500	13	14	2-1-2	2-3-0	12	6	4	.636	43	19	6-1-3	4-5-1	2-0-0	Lost 1
Virginia Tech	4	5	1	13	.450	9	12	3-2-0	1-3-1	14	8	1	.630	42	25	7-3-0	4-5-1	3-0-0	Lost 1
Miami	3	6	1	10	.350	14	25	3-1-1	0-5-0	10	8	1	.553	32	33	6-2-1	4-5-0	0-1-0	Lost 1
NC State	1	7	2	5	.200	5	15	1-4-0	0-3-2	10	8	2	.550	28	22	7-4-0	2-3-2	1-1-0	Lost 2
Clemson	0	10	0	0	.000	6	31	0-5-0	0-5-0	6	12	0	.333	31	38	4-7-0	2-5-0	0-0-0	Won 1
* denotes ACC Tournament Champion; Record vs. Non-Conference Opponents: 94-15-7, .841																			

2011 NCAA	TOURNAMENT	RESULTS

Final Round - Sunday, December 4
Stanford d. Duke
Sanifard Barrell Friday December 2
Semifinal Round - Friday, December 2
Stanford d. Florida State
Duke d. Wake Forest4-1
Quarterfinals - Friday-Sunday, November 25-27
Duke d. Long Beach State2-0
Florida State d. Virginia
Wake Forest d. UCF3-0
Third Round - Sunday, November 20
Duke d. Ohio State2-1
Florida State d. Louisville2-0
Virginia d. Virginia Tech4-0
Wake Forest d. Penn State4-2
Stanford d. Boston College
Oklahoma State d. Maryland1-0
UCF t. North Carolina(20t) 1-1
UCF t. North Carolina(20t) 1-1 (UCF advances on pks, 5-4)
(UCF advances on pks, 5-4)
(UCF advances on pks, 5-4) Second Round - Friday, November 18
(UCF advances on pks, 5-4)

North Carolina d. Baylor	5-0
Virginia d. Washington State	3-0
Virginia Tech d. Texas A&M	4-0
Wake Forest d. Boston University	2-0
Long Beach State d. Miami	1-0
First Round - Friday, November 11	
Boston College d. Marist	6-1
Duke d. Radford	5-0
Florida State d. Samford	
Maryland d. La Salle	5-1
Miami d. Alabama	
North Carolina d. William & Mary	4-1
Virginia d. Long Island	
Virginia Tech d. West Virginia	
W1 F 1 G 11 1	

(BC advances on pks, 3-1)

Florida State d. Portland3-1

Duke d. Georgia......

Maryland d. Auburn

Wake Forest d. Oakland..

NCAA TOURNAMENT RECORD

	(Si	ne 1982)			
School	App.	Won	Lost	Tie	Pct.
North Carolina	30	110	8	2	925
Florida State	12	34	11	2	745
Boston College	15	18	14	4	556
Maryland	12	13	10	2	560
Duke	18	22	16	5	570
Virginia	24	25	22	4	529
NC State					
Wake Forest	16	15	15	1	500
Clemson	14	9	13	5	426
Virginia Tech	5	4	5	0	444
Miami					
ACC Totals					

2011 ACC TOURNAMENT RESULTS

WakeMed Soccer Park Cary, N.C.

Championship Final - Sunday, November 6 Florida State t. Wake Forest(20t) 1-1 (Florida State wins on pks, 3-1)
Semifinal Round - Friday, November 4
Wake Forest d. Duke2-1
Florida State d. Virginia2-1
First Round - Sunday, October 30 - Campus sites
#1 Duke d. #8 Virginia Tech1-0
#5 Wake Forest d. #4 Boston College3-2
#2 Virginia d. #7 Maryland2-0
#6 Florida State d. #3 North Carolina(20t) 1-0
ALL ACCACADEMIC TEAM

ALL ACCACADENTIC	TEE A D. C.
ALL-ACC ACADEMIC	
Alaina Beyar	Boston College
Julia Bouchelle	Boston College
Jillian Mastroianni	
Alyssa Pember	Boston College
Stephanie McCaffrey	Boston College
Gibby Wagner	Boston College
Liska Dobberstein	
Maddy Elder	
Tara Campbell	
Kelly Cobb	Duke
Kim DeCesare	
Maddy Haller	
Libby Jandl	
Kaitlyn Kerr	
Nicole Lipp	
Molly Pathman	
Laura Weinberg	
Tiana Brockway	Florida State
Janice Cayman	Florida State
Jamia Fields	Florida State
Tori Huster	Florida State
Kassey Kallman	
Jessica Price	Florida State
Ella Stephan	
Kelsey Wys	
Yewanda Balogun	
Kate Howarth	
Brooke Van Aman	
Amber Brooks	
Rebecca Crabb	
Adelaide Gay	North Carolina
Kealia Ohai	North Carolina
Tanya Cain	
Paige Dugal	
Kim Kern	
Molly Menchel	Virginia
Maggie Kistner	
Dayle Colpitts	
Brittany Michels	
Brittany Popko	
Jazmine Reeves	Virginia Tech
Aubrey Bledsoe	Wake Forest
Jackie Logue	
Marisa Park	
Katie Stengel	
Alisha Woodson	Wake Forest

ALL-ACC FIRST TEAM

Boston College
Duke
Duke
Florida State
Florida State
Florida State
North Carolina
North Carolina
Virginia
Virginia
Wake Forest
Wake Forest

ALL-ACC SECOND TEAM

Alaina Beyar, D	Boston College
Julia Bouchelle, M	Boston College
Tara Campbell, GK	Duke
Kelly Cobb, F	Duke
Mollie Pathman, M	Duke
Laura Weinberg, F	Duke
Jasmyne Spencer, F	Maryland
Kate Howarth, F	Miami
Kealia Ohai, F	North Carolina
Kelly Conheeney, M	Virginia Tech
Jazmine Reeves, F	Virginia Tech
Caralee Keppler, D	Wake Forest

ALL-ACC FRESHMEN TEAM

Stephanie McCaffrey, F	Boston College
Casey Morrison, D	Boston College
Liska Dobberstein, M	Clemson
Kelly Cobb, F	Duke
Dagny Brynjarsdottir, M	Florida State
Jamia Fields, F	Florida State
Shelli Spamer, D	NC State
Olivia Brannon, D	Virginia
Danielle Colaprico, M	Virginia
Morgan Brian, M	Virginia
Kim Marshall, D	Wake Forest
Riley Ridgik, M	Wake Forest

DEFENSIVE PLAYER OF THE YEARNatasha AnasiDuke

FRESHMAN OF THE YEAR

Morgan BrianVirginia

COACH OF THE YEAR

SCHOLAR-ATHLETE OF THE YEAR Tori Huster Florida State

ACC PLAYERS OF THE WEEK

WINI	Naue Stenger	wake roiest
WK2	Courtney Jones/Kelly Cobb	UNC/Duke
WK3	Jessica Price	Florida State
WK4	Tiffany McCarty	Florida State
WK5	Katie Stengel	Wake Forest
WK6	Caroline Miller	Virginia
WK7	Courtney Jones	North Carolina
WK8	Tara Campbell/Caroline Miller	Duke/Virginia
WK9	Kate Howarth	Miami
WK10	Laura Weinberg	Duke
WK11	Gibby Wagner	Boston College
		U



2011 ACC STAT LEADERS

INDIVIDUAL STATISTICS -				SAVE	E PERCENTAGE					ASSI	STS PER GAME						
	L GAMES					##	Player-Team	GP	Saves		SavePct	##	Team		GP	No.	Avg/G
SHO	TS PER GAME					1.	Tara Campbell-DU	27	73	12	. 859	1.	Virginia		24	67	2.79
##	Player-Team		GP	No.	Avg/G	2. 3.	Adelaide Gay-NC Jillian Mastroianni-BC	18 21	23 73	4 14	. 852 . 839	2.	North Carolina		20	52	2.60
1.	Morgan Brian-VA		23	103	4.48	4.	Yewande Balogun-MD	22	92	19	. 829	3.	Duke		27	64	2.37
2.	Kristen Mewis-BC		20	81	4.05	5.	Kim Kern-ST	20	98	22	. 817	4. 5.	Florida State Wake Forest		26 26	61 55	2.35 2.12
3.	Katie Stengel-WF		24	96	4.00	6.	Dayle Colpitts-VT	19	76	18	. 809	6.	Maryland		22	55 44	2.12
4.	Kelly Cobb-DU		26	91	3.50	7.	Aubrey Bledsoe-WF	26	84	20	. 808	7.	Virginia Tech		23	37	1.61
5.	Caroline Miller-VA		24	81	3.38	8.	Anna Sieloff-NC	16	29	10	. 744	8.	Boston College		21	33	1.57
6. 7.	Rachel Nuzzolese-WF Tanya Cain-ST		25 20	84 62	3.36 3.10	9.	Kelsey Wys-FS	23	61	22	. 735	9.	Miami		19	28	1.47
/.	Courtney Jones-NC		20	62	3.10	10.	Vikki Alonzo-UM	19	86	32	. 729	10.	Clemson		18	25	1.39
9.	Tiffany McCarty-FS		26	80	3.08	CANT	ES PER GAME					11.	NC State		20	19	0.95
10.	Kelly Conheeney-VT		23	64	2.78	##	Player-Team		GP	No.	Avg/G						
	,,					1.	Kim Kern-ST		20	98	4.90		LS ALLOWED				
POI	NTS PER GAME					2.	Vikki Alonzo-UM		19	86	4.53	##	Team		GP	No.	Avg/G
##	Player-Team	GI	9 (A F	Avg/G	3.	Yewande Balogun-MD		22	92	4.18	1.	Duke		27	13	0.48
1.	Katie Stengel-WF	24				4.	Dayle Colpitts-VT		19	76	4.00	2.	Boston College		21	15	0.71
2.	Tiffany McCarty-FS	26				5.	Jillian Mastroianni-BC		21	73	3.48	3.	North Carolina		20	16	0.80
3.	Kate Howarth-UM	19				6.	Aubrey Bledsoe-WF		26	84	3.23	4.	Maryland		22	19	0.86
4.	Caroline Miller-VA	24				7.	Tara Campbell-DU		27	73	2.70		Virginia Walso Forest		24 26	19	0.79 0.77
5.	Kelly Conheeney-VT	23				8.	Kelsey Wys-FS		23	61	2.65	6. 7.	Wake Forest NC State		20	20 22	1.10
_	Morgan Brian-VA	23				9.	Lauren Arnold-CU		16	42 44	2.62	8.	Virginia Tech		23	25	1.10
7.	Rachel Nuzzolese-WF	25				10.	Chantel Jones-VA		24	44	1.83	9.	Florida State		26	28	1.08
8.	Maddy Elder-CU	18		8 6 22		SHII	TOUTS PER GAME					10.	Miami		19	33	1.74
9.	Kelly Cobb-DU	20		1 9 31 8 6 22		##	Player-Team		GP Shut	touts	Sho/G	11.	Clemson		18	38	2.11
10.	Kristen Mewis-BC	20) 8	8 6 22	2 1.10	1.	Chantel Jones-VA		24	14	0.58	11.	Ciemson		10	50	2.11
COA	LS PER GAME					2.	Aubrev Bledsoe-WF		26	14	0.54	GOA	LS AGAINST AVI	ERAGE			
##	Player-Team		GP	No.	Avg/G	3.	Jillian Mastroianni-BC		21	11	0.52	##	Team	GP	GA	Minutes	GaAvg
1.	Katie Stengel-WF		24	19	0.79	4.	Tara Campbell-DU		27	13	0.48	1.	Duke	27	13	2450:00	0.48
2.	Tiffany McCarty-FS		26	18	0.69	5.	Yewande Balogun-MD		22	9	0.41	2.	Boston College	21	15	1983:53	0.68
3.	Caroline Miller-VA		24	15	0.62	6.	Dayle Colpitts-VT		19	7	0.37	3.	Wake Forest	26	20	2428:18	0.74
4.	Kate Howarth-UM		19	11	0.58	7.	Kelsey Wys-FS		23	8	0.35	4.	North Carolina	20	16	1882:04	0.77
5.	Kelly Conheeney-VT		23	12	0.52	8.	Kim Kern-ST		20	5	0.25	5.	Virginia	24	19	2226:03	0.77
6.	Rachel Nuzzolese-WF		25	12	0.48	10.	Lauren Arnold-CU		16 18	4 1	0.25 0.06	6.	Maryland	22	19	2071:22	0.83
7.	Morgan Brian-VA		23	11	0.48	10.	Adelaide Gay-NC		18	1	0.06	7.	Florida State	26	28	2377:38	1.06
8.	Maddy Elder-CU		18	8	0.44	TEA	M STATISTICS	- A	LL GA	MES	S	8.	Virginia Tech	23	25	2118:45	1.06
9.	Kelly Cobb-DU		26	11	0.42	SHO		11	LL G	LIVILI	,	9.	NC State	20	22	1856:43	1.07
10.	Kaitlyn Kerr-DU		27	11	0.41	##	Team		GP	No.	Avg/G	10.	Miami	19	33	1866:24	1.59
						1.	Duke		27	480	17.78	11.	Clemson	18	38	1657:18	2.06
	STS PER GAME					2.	Virginia		24	456	19.00	SAVI	₽ ¢				
##	Player-Team		GP	No.	Avg/G	3.	Florida State		26	373	14.35	##	Team		GP	No.	Avg/G
1.	Mollie Pathman-DU		26	11	0.42	4.	Wake Forest		26	360	13.85	1.	NC State		20	100	5.00
2.	Amber Brooks-NC		19	8	0.42	5.	Virginia Tech		23	340	14.78	2.	Maryland		22	98	4.45
3. 4.	Erica Hollenberg-VA Courtney Jones-NC		24 20	10 8	0.42 0.40	6. 7.	Boston College Maryland		21 22	334 326	15.90 14.82	3.	Miami		19	92	4.84
5.	Jazmine Reeves-VT		23	9	0.40	8.	North Carolina		20	321	16.05	4.	Virginia Tech		23	90	3.91
6.	Jessica Price-FS		24	9	0.38	9.	NC State		20	261	13.05	5.	Wake Forest		26	86	3.31
٠.	Lauren Alwine-VA		24	9	0.38	10.	Clemson		18	248	13.78	6.	Florida State		26	81	3.12
8.	Kate Howarth-UM		19	7	0.37	11.	Miami		19	213	11.21	7.	Boston College		21	78	3.71
9.	Morgan Brian-VA		23	8	0.35								Duke		27	78	2.89
10.	Kelly Cobb-DU		26	9	0.35	POIN						9.	North Carolina		20	69	3.45
	•						Team		GP	No.	Avg/G 7.71	10.	Clemson		18	63	3.50
	IE-WINNING GOALS					1.	Virginia		24	185		11.	Virginia		24	47	1.96
##	Player-Team		GP	No.	Avg/G	2.	Duke Florida State		27	174	6.44	0777	TOTITO				
1.	Katie Stengel-WF		24	8	0.33	3. 4.	Wake Forest		26 26	171 161	6.58 6.19	##	TOUTS Team		CD C	nutouts	Avg/G
2.	Kelly Conheeney-VT		23	7	0.30	5.	North Carolina		20	140	7.00	1.	Duke		27 27	16	0.59
3.	Kelly Cobb-DU		26	6	0.23	6.	Maryland		22	130	5.91	2.	Virginia		24	14	0.58
-	Kaitlyn Kerr-DU		27	6	0.22	7.	Virginia Tech		23	121	5.26	2.	Wake Forest		26	14	0.54
5.	Rachel Nuzzolese-WF		25	5	0.20	8.	Boston College		21	107	5.10	4.	Florida State		26	12	0.46
COA	LS AGAINST AVG					9.	Miami		19	92	4.84	5.	Boston College		21	11	0.52
##	Player-Team	GP	GΔ	Minutes	GaAva	10.	Clemson		18	87	4.83		Maryland		22	11	0.50
1.	Adelaide Gay-NC	18	4	900:00		11.	NC State		20	75	3.75		Virginia Tech		23	11	0.48
2.	Tara Campbell-DU	27	12	2269:2		604	I C DED CAME					8.	North Carolina		20	8	0.40
3.	Jillian Mastroianni-BC	21	14	1938:5		##	LS PER GAME Team		GP	No.	Avg/G	9.	NC State		20	6	0.30
4.	Aubrey Bledsoe-WF	26	20	2428:1		1.	Virginia		24	59	2.46	10.	Clemson		18	4	0.22
5.	Chantel Jones-VA	24	19	2226:0		2.	North Carolina		20	44	2.20	11.	Miami		19	3	0.16
6.	Yewande Balogun-MD	22	19	2035:2		3.	Florida State		26	55	2.12						
7.	Dayle Colpitts-VT	19	18	1611:5		4.	Wake Forest		26	53	2.04						
8.	Kelsey Wys-FS	23	22	1964:0	1.01	5.	Duke		27	55	2.04						
9.	Kim Kern-ST	20	22	1836:1		6.	Maryland		22	43	1.95						
10.	Anna Sieloff-NC	16	10	796:39	1.13	7.	Virginia Tech		23	42	1.83						
						8.	Boston College		21	37	1.76						
						9.	Clemson		18	31 32	1.72						
						10.	Miami NC State		19 20	28	1.68 1.40						
						11.	NC State		40	48	1.40	1					

2011 ACC CHAMPIONS ~ 2009 ACC REGULAR SEASON CHAMPIONS

2012 OPPONENT INFO

Opponents Date, Site	Coach School Rec., Yrs.	2011 Record Overall	2011 Conference Finish, Record	Series Record Last Meeting	Starters Back/Lost	Letterwinners Back/Lost	SID, Telephone, Web Site
Minnesota Aug. 17, Away	Stefanie Golan First Season	9-10-2	Big Ten T-5th, 5-4-2	First Meeting	9/2	13/5	Cory Hall (612) 625-4090 www.gophersports.com
Marquette Aug. 19, Away	Markus Roeders 236-89-34, 16 years	18-4-0	Big East T-1st, 10-1-0	FSU leads 2-1-0 2011 - FSU 3, MU 1	9/2	22/4	TBA (414) 288-7419 www.gomarquette.com
UCF Aug. 24, Away	Amanda Cromwell 186-78-24, 13 years	13-5-6	Conference USA 4th, 6-2-3	FSU leads 8-3-1 2010 - FSU 3, UCF 1	9/3	18/3	Jenna Marina (407) 823-2464 www.ucfathletics.com
Florida Aug. 31, Home	Becky Burleigh 300-80-26, 17 years	17-8-0	Southeastern T-2nd East, 7-4-0	Florida leads 11-8-0 2011 - FSU 3, UF 2	n/a	n/a	Mary Howard (352) 375-4683 x6110 www.gatorzone.com
Col. of Charleston Sept. 2, Home	Christian Michner 22-18-2, 2 years	13-8-1	Southern T-2nd, 7-3-1	First Meeting	5/6	13/8	Nick Vlattas (843) 953-5465 www.cofcsports.com
Cal State Fullerton Sept. 7, Home	Demian Brown 82-68-14, 6 years	9-8-3	Big West T-5th, 3-4-1	First Meeting	10/1	21/3	Jason Spencer (657) 278-7547 www.fullertontitans.com
Arkansas Sept. 9, Away	Colby Hale First Season	4-14-0	Southeastern 6th West, 2-9-0	FSU leads 1-0-0 2010 - FSU 1, ARK 0	7/4	20/11	Robby Edwards (479) 575-2751 www.arkansasrazorbacks.com
Duke Sept. 13, Home	Robbie Church 135-81-28, 11 years	22-4-1	Atlantic Coast 1st, 8-1-1	Duke leads 8-7-4 2011 - DU 2, FSU 1	11/0	22/5	Lindy Brown (919) 684-2664 www.goduke.com
Wake Forest Sept. 16, Home	Tony da Luz 191-108-28, 15 years	18-4-4	Atlantic Coast T-4th, 5-2-3	WF leads 11-8-4 2011 - WF 2, FSU 0; FSU 1, WF 1 (ACC)	11/0	20/4	Alex Botoman (336) 758-4196 www.wakeforestsports.com
Jackson State Sept. 21, Home	TBA First Season	7-9-1	SWAC 1st East, 3-0-1	First Meeting	n/a	n/a	Wesley Peterson (601) 979-5899 www.jsutigers.com
North Carolina Sept. 27, Away	Anson Dorrance 728-44-26, 33 years	13-5-2	Atlantic Coast 3rd, 6-3-1	UNC leads 24-3-2 2011 - UNC 2, FSU 0; FSU 1, UNC 0 (ACC)	10/1	20/7	Dave Lohse (919) 962-7257 www.goheels.com
NC State Sept. 30, Away	Steve Springthorpe 25-29-4, 3 years	10-8-2	Atlantic Coast 10th, 1-7-2	FSU leads 12-3-2 2011 - FSU 2, NCS 0	7/4	18/7	Mark Kimmel (919) 515-1183 www.gopack.com
Clemson Oct. 4, Home	Eddie Radwanski 6-12-0, 1 year	6-12-0	Atlantic Coast 11th, 0-10-0	FSU leads 13-7-2 2011 - FSU 6, CU 2	7/4	12/9	Libby Kehn (864) 656-4218 www.clemsontigers.com
Virginia Tech Oct. 11, Home	Charles Adair 14-8-1, 1 year	14-8-1	Atlantic Coast 8th, 4-5-1	FSU leads 10-0-1 2011 - FSU 2, VT 0	8/3	n/a	Kelly Shuman (540) 231-1494 www.hokiesports.com
Virginia Oct. 14, Home	Steve Swanson 170-66-33, 12 years	17-5-2	Atlantic Coast 2nd, 7-2-1	UVA leads 16-2-4 2011 - UVA 4, FSU 3; FSU 2, UVA 1; FSU 3, UVA 0	n/a	n/a	Steve Kirkland (434) 982-5500 www.virginiasports.com
Boston College Oct. 18, Away	Alison Foley 201-95-29, 15 years	12-6-3	Atlantic Coast T-4th, 6-4-0	FSU leads 8-0-2 2011 - FSU 1, BC 0	7/4	17/6	Stephanie Tunnera (617) 552-0524 www.bceagles.com
Maryland Oct. 21, Away	Jonathan Morgan First Season	12-6-4	Atlantic Coast 7th, 4-4-2	FSU leads 11-8-1 2011 - MD 3, FSU 0	6/5	14/12	Patrick Fischer (301) 314-7062 www.umterps.com
Miami Oct. 25, Away	Tom Anagnost 10-8-1, 1 year	10-8-1	Atlantic Coast 9th, 3-6-1	FSU leads 12-2-0 2011 - FSU 4, UM 2	9/2	12/9	Camron Ghorbi (305) 284-3230 www.hurricanesports.com



ALL-TIME OPPONENT RECORDS

ALABAMA-BIRMINGHAM
2011 - Florida St. 4, UAB 0
APPALACHIAN STATE
ARIZONA STATE
2004 - FLORIDA ST. 3, Arizona State 2 2006 - Florida St. 1, ARIZONA STATE 0 (ot)
ARKANSAS
AUBURN8-2
Home 4-0 • Away 3-1 • Neutral 1-1 1995 - Auburn 1, Florida St. 0 (at Athens, Ga.)
1998 - FLORIDA ST. 6, Auburn 1 1999 - Florida St. 4, AUBURN 0
2001 - Florida St. 1, Auburn 0 (NCAA - Clemson, S.C.) 2002 - FLORIDA ST. 2, Auburn 1 (NCAA)
2003 - FLORIDA ST. 2, Auburn 1 (NCAA)
2007 - FLORIDA ST. 3, Auburn 0 2008 - Florida St. 3, AUBURN 0
2008 - Florida St. 1, AUBURN 0 (NCAA) 2010 - AUBURN 3, Florida St. 2 (20t)
BOSTON COLLEGE
2006 - Florida St. 0, BOSTON COLLEGE 0 (20t) 2007 - FLORIDA ST. 1, Boston College 0
2007 - Florida St. 1, Boston College 0 (ACC - Lake Buena Vista, Fla.) 2008 - Florida St. 1, BOSTON COLLEGE 0
2008 - FLORIDA ST. 1, Boston College 0 (NCAA)
2009 - FLORIDA ST. 3, Boston College 2 2010 - Florida St. 1, BOSTON COLLEGE 0
2011 - FLORIDA ST. 1, Boston College 0
CALIFORNIA
2006 - FLORIDA ST. 3, California 1 (NCAA) 2009 - FLORIDA ST. 3, California 0 (NCAA)
UCLA0-1 Home 0-0 • Away 0-0 • Neutral 0-1
2005 - UCLA 4, Florida St. 0 (NCAA - College Station, Texas)
CAL STATE NORTHRIDGE
UCF8-3-1 Home 5-1 • Away 3-2-1 • Neutral 0-0
1998 - UCF 1, Florida St. 0 2000 - FLORIDA ST. 3, UCF 1
2001 - Florida St. 5, UCF 0
2002 - FLORIDA ST. 3, UCF 1 2003 - Florida St. 3, UCF 0
2004 - UCF 3, FLORIDA ST. 2
2005 - Florida St. 3, UCF 0 2006 - FLORIDA ST. 2, UCF 0
2007 - Florida St. 3, UCF 3 (20t) 2008 - FLORIDA ST 5, UCF 0
2008 - FLORIDA ST. 5, UCF 0 2009 - UCF 1, Florida St. 0 (20t)
2010 - FLORIDA ST. 3, UCF 1
THE CITADEL1-0
Home 1-0 • Away 0-0 • Neutral 0-0 2005 - FLORIDA ST. 5, Citadel 0

Home 6-2-1 • Away 6-5 • Neutral 1-0-1
· · · · · · · · · · · · · · · · · · ·
1995 - CLEMSON 6, Florida St. 0
1996 - FLORIDA ST. 1, Clemson 0
1997 - CLEMSON 2, Florida St. 1
1998 - Clemson 2, FLORIDA ST. 0
1999 - CLEMSON 4, Florida St. 0
2000 - Clemson 3, FLORIDA ST. 2
2000 - CLEMSON 2, Florida St. 0 (NCAA)
2001 - Florida St. 3, CLEMSON 2
2001 - CLEMSON 1, Florida St. 0 (NCAA)
2002 - FLORIDA ST. 4, Clemson 3 (ot)
2003 - Florida St. 1, CLEMSON 0
2004 - FLORIDA ST. 2, Clemson 1
2004 - Clemson 2, Florida St. 2 (2ot ACC - Cary, N.C.)
2005 - Florida St. 3, CLEMSON 0
2005 - Florida St. 4, Clemson 0 (ACC - Cary, N.C.)
2006 - FLORIDA ST. 0, Clemson 0 (20t)
2006 - FLORIDA ST. 2, Clemson 1 (NCAA)
2007 - Florida St. 2, CLEMSON 0
2008 - FLORIDA ST. 4, Clemson 0
2009 - Florida St. 5, CLEMSON 1
2010 - FLORIDA ST. 3, Clemson 0
2011 - Florida St. 6, CLEMSON 2
, and an
CONNECTICUT2-2
Home 1-0 • Away 0-1 • Neutral 1-1
2002 - CONNECTICUT 1, Florida St. 0 (NCAA)
2003 - Connecticut 2, Florida St. 0 (NCAA - at Cary, N.C.)
2007 - FLORIDA ST. 3, Connecticut 2 (20t) (NCAA)
2008 - Florida St. 3, Connecticut 0 (at University Park, Pa.)
(,,
DARTMOUTH1-0
Home 1-0 • Away 0-0 • Neutral 0-0
2003 - FLORIDA ST. 5, Dartmouth 0 (NCAA)
2005 TEORESTON S, Datamount o (FORTH)
DUKE
Home 5-3 • Away 0-5-4 • Neutral 2-0
Home 5-3 • Away 0-5-4 • Neutral 2-0 1995 - Duke 2, FLORIDA ST. 0
Home 5-3 • Away 0-5-4 • Neutral 2-0 1995 - Duke 2, FLORIDA ST. 0 1996 - DUKE 3, Florida St. 0
Home 5-3 • Away 0-5-4 • Neutral 2-0 1995 - Duke 2, FLORIDA ST. 0 1996 - DUKE 3, Florida St. 0 1997 - Duke 3, FLORIDA ST. 2 (ot)
Home 5-3 • Away 0-5-4 • Neutral 2-0 1995 - Duke 2, FLORIDA ST. 0 1996 - DUKE 3, Florida St. 0 1997 - Duke 3, FLORIDA ST. 2 (ot) 1998 - DUKE 0, Florida St. 0 (2 ot)
Home 5-3 • Away 0-5-4 • Neutral 2-0 1995 - Duke 2, FLORIDA ST. 0 1996 - DUKE 3, Florida St. 0 1997 - Duke 3, FLORIDA ST. 2 (ot) 1998 - DUKE 0, Florida St. 0 (2 ot) 1999 - Duke 3, FLORIDA ST. 1
Home 5-3 • Away 0-5-4 • Neutral 2-0 1995 - Duke 2, FLORIDA ST. 0 1996 - DUKE 3, Florida St. 0 1997 - Duke 3, FLORIDA ST. 2 (ot) 1998 - DUKE 0, Florida St. 0 (2 ot) 1999 - Duke 3, FLORIDA ST. 1 2000 - DUKE 3, Florida St. 2
Home 5-3 • Away 0-5-4 • Neutral 2-0 1995 - Duke 2, FLORIDA ST. 0 1996 - DUKE 3, Florida St. 0 1997 - Duke 3, FLORIDA ST. 2 (ot) 1998 - DUKE 0, Florida St. 0 (2 ot) 1999 - Duke 3, FLORIDA ST. 1 2000 - DUKE 3, Florida St. 2 2001 - FLORIDA ST. 3, Duke 2 (ot)
Home 5-3 • Away 0-5-4 • Neutral 2-0 1995 - Duke 2, FLORIDA ST. 0 1996 - DUKE 3, Florida St. 0 1997 - Duke 3, FLORIDA ST. 2 (ot) 1998 - DUKE 0, Florida St. 0 (2 ot) 1999 - Duke 3, FLORIDA ST. 1 2000 - DUKE 3, Florida St. 2 2001 - FLORIDA ST. 3, Duke 2 (ot) 2002 - DUKE 1, Florida St. 1 (2 ot)
Home 5-3 • Away 0-5-4 • Neutral 2-0 1995 - Duke 2, FLORIDA ST. 0 1996 - DUKE 3, Florida St. 0 1997 - Duke 3, FLORIDA ST. 2 (ot) 1998 - DUKE 0, Florida St. 0 (2 ot) 1999 - Duke 3, FLORIDA ST. 1 2000 - DUKE 3, Florida St. 2 2001 - FLORIDA ST. 3, Duke 2 (ot) 2002 - DUKE 1, Florida St. 1 (2 ot) 2003 - FLORIDA ST. 3, Duke 0
Home 5-3 • Away 0-5-4 • Neutral 2-0 1995 - Duke 2, FLORIDA ST. 0 1996 - DUKE 3, Florida St. 0 1997 - Duke 3, FLORIDA ST. 2 (ot) 1998 - DUKE 0, Florida St. 0 (2 ot) 1999 - Duke 3, FLORIDA ST. 1 2000 - DUKE 3, Florida St. 2 2001 - FLORIDA ST. 3, Duke 2 (ot) 2002 - DUKE 1, Florida St. 1 (2 ot) 2003 - FLORIDA ST. 3, Duke 0 2004 - DUKE 2, Florida St. 0
Home 5-3 • Away 0-5-4 • Neutral 2-0 1995 - Duke 2, FLORIDA ST. 0 1996 - DUKE 3, Florida St. 0 1997 - Duke 3, FLORIDA ST. 2 (ot) 1998 - DUKE 0, Florida St. 0 (2 ot) 1999 - Duke 3, FLORIDA ST. 1 2000 - DUKE 3, Florida St. 2 2001 - FLORIDA ST. 3, Duke 2 (ot) 2002 - DUKE 1, Florida St. 1 (2 ot) 2003 - FLORIDA ST. 3, Duke 0 2004 - DUKE 2, Florida St. 0 2005 - FLORIDA ST. 2, Duke 1 (2ot)
Home 5-3 • Away 0-5-4 • Neutral 2-0 1995 - Duke 2, FLORIDA ST. 0 1996 - DUKE 3, Florida St. 0 1997 - Duke 3, FLORIDA ST. 2 (ot) 1998 - DUKE 0, Florida St. 0 (2 ot) 1999 - Duke 3, FLORIDA ST. 1 2000 - DUKE 3, FLORIDA ST. 1 2000 - DUKE 3, Florida St. 2 2001 - FLORIDA ST. 3, Duke 2 (ot) 2002 - DUKE 1, Florida St. 1 (2 ot) 2003 - FLORIDA ST. 3, Duke 0 2004 - DUKE 2, Florida St. 0 2005 - FLORIDA ST. 2, Duke 1 (2ot) 2006 - DUKE 3, Florida St. 1
Home 5-3 • Away 0-5-4 • Neutral 2-0 1995 - Duke 2, FLORIDA ST. 0 1996 - DUKE 3, Florida St. 0 1997 - Duke 3, FLORIDA ST. 2 (ot) 1998 - DUKE 0, Florida St. 0 (2 ot) 1999 - Duke 3, FLORIDA ST. 1 2000 - DUKE 3, FLORIDA ST. 1 2000 - DUKE 3, Florida St. 2 2001 - FLORIDA ST. 3, Duke 2 (ot) 2002 - DUKE 1, Florida St. 1 (2 ot) 2003 - FLORIDA ST. 3, Duke 0 2004 - DUKE 2, Florida St. 0 2005 - FLORIDA ST. 2, Duke 1 (2ot) 2006 - DUKE 3, Florida St. 1 2006 - Florida St. 2, Duke 0 (ACC - Cary, N.C.)
Home 5-3 • Away 0-5-4 • Neutral 2-0 1995 - Duke 2, FLORIDA ST. 0 1996 - DUKE 3, Florida St. 0 1997 - Duke 3, FLORIDA ST. 2 (ot) 1998 - DUKE 0, Florida St. 0 (2 ot) 1999 - Duke 3, FLORIDA ST. 1 2000 - DUKE 3, FLORIDA ST. 1 2000 - DUKE 3, Florida St. 2 2001 - FLORIDA ST. 3, Duke 2 (ot) 2002 - DUKE 1, Florida St. 1 (2 ot) 2003 - FLORIDA ST. 3, Duke 0 2004 - DUKE 2, Florida St. 0 2005 - FLORIDA ST. 2, Duke 1 (2ot) 2006 - DUKE 3, Florida St. 1 2006 - Florida St. 2, Duke 0 (ACC - Cary, N.C.) 2007 - Florida St. 1, DUKE 1 (2ot)
Home 5-3 • Away 0-5-4 • Neutral 2-0 1995 - Duke 2, FLORIDA ST. 0 1996 - DUKE 3, Florida St. 0 1997 - Duke 3, FLORIDA ST. 2 (ot) 1998 - DUKE 0, Florida St. 0 (2 ot) 1999 - Duke 3, FLORIDA ST. 1 2000 - DUKE 3, Florida St. 2 2001 - FLORIDA ST. 3, Duke 2 (ot) 2002 - DUKE 1, Florida St. 1 (2 ot) 2003 - FLORIDA ST. 3, Duke 0 2004 - DUKE 2, Florida St. 0 2005 - FLORIDA ST. 2, Duke 1 (2ot) 2006 - FLORIDA ST. 2, Duke 1 (2ot) 2006 - FLORIDA ST. 2, Duke 1 (2ot) 2007 - Florida St. 1, DUKE 1 (2ot) 2007 - Florida St. 1, DUKE 1 (2ot) 2008 - FLORIDA ST. 5, Duke 2
Home 5-3 • Away 0-5-4 • Neutral 2-0 1995 - Duke 2, FLORIDA ST. 0 1996 - DUKE 3, Florida St. 0 1997 - Duke 3, FLORIDA ST. 2 (ot) 1998 - DUKE 0, Florida St. 0 (2 ot) 1999 - Duke 3, FLORIDA ST. 1 2000 - DUKE 3, Florida St. 2 2001 - FLORIDA ST. 3, Duke 2 (ot) 2002 - DUKE 1, Florida St. 1 (2 ot) 2003 - FLORIDA ST. 3, Duke 0 2004 - DUKE 2, Florida St. 0 2005 - FLORIDA ST. 2, Duke 1 (2ot) 2006 - FLORIDA ST. 2, Duke 1 (2ot) 2006 - Florida St. 2, Duke 0 (ACC - Cary, N.C.) 2007 - Florida St. 1, DUKE 1 (2ot) 2008 - FLORIDA ST. 5, Duke 2 2009 - Florida St. 0, DUKE 0 (2ot)
Home 5-3 • Away 0-5-4 • Neutral 2-0 1995 - Duke 2, FLORIDA ST. 0 1996 - DUKE 3, Florida St. 0 1998 - DUKE 0, Florida St. 0 (2) 1999 - Duke 3, FLORIDA ST. 1 2000 - DUKE 3, FLORIDA ST. 1 2000 - DUKE 3, Florida St. 2 2001 - FLORIDA ST. 3, Duke 2 (ot) 2002 - DUKE 1, Florida St. 1 (2 ot) 2003 - FLORIDA ST. 3, Duke 0 2004 - DUKE 2, Florida St. 0 2005 - FLORIDA ST. 2, Duke 1 (2ot) 2006 - DUKE 3, Florida St. 1 2006 - Florida St. 2, Duke 0 (ACC - Cary, N.C.) 2007 - Florida St. 1, DUKE 1 (2ot) 2008 - FLORIDA ST. 5, Duke 2 2009 - Florida St. 0, DUKE 0 (2ot) 2009 - Florida St. 2, Duke 0 (ACC - Cary, N.C.)
Home 5-3 • Away 0-5-4 • Neutral 2-0 1995 - Duke 2, FLORIDA ST. 0 1996 - DUKE 3, Florida St. 0 1997 - Duke 3, FLORIDA ST. 2 (ot) 1998 - DUKE 0, Florida St. 0 (2 ot) 1999 - Duke 3, FLORIDA ST. 1 2000 - DUKE 3, Florida St. 2 2001 - FLORIDA ST. 3, Duke 2 (ot) 2002 - DUKE 1, Florida St. 1 (2 ot) 2003 - FLORIDA ST. 3, Duke 0 2004 - DUKE 2, Florida St. 0 2004 - DUKE 2, Florida St. 0 2005 - FLORIDA ST. 2, Duke 1 (2ot) 2006 - FLORIDA ST. 2, Duke 1 (2ot) 2006 - FLORIDA ST. 2, Duke 1 (2ot) 2007 - Florida St. 1, DUKE 1 (2ot) 2008 - FLORIDA ST. 5, Duke 2 2009 - Florida St. 0, DUKE 0 (2ot) 2009 - Florida St. 2, Duke 0 (ACC - Cary, N.C.) 2010 - FLORIDA ST. 3, Duke 1
Home 5-3 • Away 0-5-4 • Neutral 2-0 1995 - Duke 2, FLORIDA ST. 0 1996 - DUKE 3, Florida St. 0 1998 - DUKE 0, Florida St. 0 (2) 1999 - Duke 3, FLORIDA ST. 1 2000 - DUKE 3, FLORIDA ST. 1 2000 - DUKE 3, Florida St. 2 2001 - FLORIDA ST. 3, Duke 2 (ot) 2002 - DUKE 1, Florida St. 1 (2 ot) 2003 - FLORIDA ST. 3, Duke 0 2004 - DUKE 2, Florida St. 0 2005 - FLORIDA ST. 2, Duke 1 (2ot) 2006 - DUKE 3, Florida St. 1 2006 - Florida St. 2, Duke 0 (ACC - Cary, N.C.) 2007 - Florida St. 1, DUKE 1 (2ot) 2008 - FLORIDA ST. 5, Duke 2 2009 - Florida St. 0, DUKE 0 (2ot) 2009 - Florida St. 2, Duke 0 (ACC - Cary, N.C.)
Home 5-3 • Away 0-5-4 • Neutral 2-0 1995 - Duke 2, FLORIDA ST. 0 1996 - DUKE 3, Florida St. 0 1997 - Duke 3, FLORIDA ST. 2 (ot) 1998 - DUKE 0, Florida St. 0 (2 ot) 1999 - Duke 3, FLORIDA ST. 1 2000 - DUKE 3, FLORIDA ST. 1 2000 - DUKE 3, Florida St. 2 2001 - FLORIDA ST. 3, Duke 2 (ot) 2002 - DUKE 1, Florida St. 1 (2 ot) 2003 - FLORIDA ST. 3, Duke 0 2004 - DUKE 2, Florida St. 0 2005 - FLORIDA ST. 2, Duke 1 (2ot) 2006 - FLORIDA ST. 2, Duke 1 (2ot) 2006 - FLORIDA ST. 2, Duke 0 (ACC - Cary, N.C.) 2007 - Florida St. 1, DUKE 1 (2ot) 2008 - FLORIDA ST. 5, Duke 2 2009 - Florida St. 0, DUKE 0 (2ot) 2009 - Florida St. 2, Duke 0 (ACC - Cary, N.C.) 2010 - FLORIDA ST. 3, Duke 1 2011 - DUKE 2, Florida St. 1
Home 5-3 • Away 0-5-4 • Neutral 2-0 1995 - Duke 2, FLORIDA ST. 0 1996 - DUKE 3, Florida St. 0 1997 - Duke 3, FLORIDA ST. 2 (ot) 1998 - DUKE 0, Florida St. 0 (2 ot) 1999 - Duke 3, FLORIDA ST. 1 2000 - DUKE 3, Florida St. 2 2001 - FLORIDA ST. 3, Duke 2 (ot) 2002 - DUKE 1, Florida St. 1 (2 ot) 2003 - FLORIDA ST. 3, Duke 0 2004 - DUKE 2, Florida St. 0 2005 - FLORIDA ST. 2, Duke 1 (2ot) 2006 - FLORIDA ST. 2, Duke 1 (2ot) 2006 - FLORIDA ST. 2, Duke 0 (ACC - Cary, N.C.) 2007 - Florida St. 1, DUKE 1 (2ot) 2008 - FLORIDA ST. 5, Duke 2 2009 - Florida St. 0, DUKE 0 (2ot) 2009 - Florida St. 0, DUKE 0 (2ot) 2009 - Florida St. 2, Duke 0 (ACC - Cary, N.C.) 2010 - FLORIDA ST. 3, Duke 1 2011 - DUKE 2, Florida St. 1
Home 5-3 • Away 0-5-4 • Neutral 2-0 1995 - Duke 2, FLORIDA ST. 0 1996 - DUKE 3, FIORIDA ST. 0 1997 - Duke 3, FLORIDA ST. 2 (ot) 1998 - DUKE 0, Florida St. 0 (2 ot) 1999 - Duke 3, FLORIDA ST. 1 2000 - DUKE 3, Florida St. 2 2001 - FLORIDA ST. 3, Duke 2 (ot) 2002 - DUKE 1, Florida St. 1 (2 ot) 2003 - FLORIDA ST. 3, Duke 0 2004 - DUKE 2, Florida St. 0 2005 - FLORIDA ST. 2, Duke 1 (2ot) 2006 - DUKE 3, Florida St. 1 2006 - Florida St. 2, Duke 0 (ACC - Cary, N.C.) 2007 - Florida St. 2, Duke 0 (ACC - Cary, N.C.) 2008 - FLORIDA ST. 5, Duke 2 2009 - Florida St. 0, DUKE 0 (2ot) 2009 - Florida St. 2, Duke 0 (ACC - Cary, N.C.) 2010 - FLORIDA ST. 3, Duke 1 2011 - DUKE 2, Florida St. 1 EAST CAROLINA
Home 5-3 • Away 0-5-4 • Neutral 2-0 1995 - Duke 2, FLORIDA ST. 0 1996 - DUKE 3, Florida St. 0 1997 - Duke 3, FLORIDA ST. 2 (ot) 1998 - DUKE 0, Florida St. 0 (2 ot) 1999 - Duke 3, FLORIDA ST. 1 2000 - DUKE 3, Florida St. 2 2001 - FLORIDA ST. 3, Duke 2 (ot) 2002 - DUKE 1, Florida St. 1 (2 ot) 2003 - FLORIDA ST. 3, Duke 0 2004 - DUKE 2, Florida St. 0 2005 - FLORIDA ST. 2, Duke 1 (2ot) 2006 - FLORIDA ST. 2, Duke 1 (2ot) 2006 - FLORIDA ST. 2, Duke 0 (ACC - Cary, N.C.) 2007 - Florida St. 1, DUKE 1 (2ot) 2008 - FLORIDA ST. 5, Duke 2 2009 - Florida St. 0, DUKE 0 (2ot) 2009 - Florida St. 0, DUKE 0 (2ot) 2009 - Florida St. 2, Duke 0 (ACC - Cary, N.C.) 2010 - FLORIDA ST. 3, Duke 1 2011 - DUKE 2, Florida St. 1
Home 5-3 • Away 0-5-4 • Neutral 2-0 1995 - Duke 2, FLORIDA ST. 0 1996 - DUKE 3, Florida St. 0 1997 - Duke 3, FLORIDA ST. 2 (ot) 1998 - DUKE 0, Florida St. 0 (2 ot) 1999 - Duke 3, FLORIDA ST. 1 2000 - DUKE 3, Florida St. 2 2001 - FLORIDA ST. 3, Duke 2 (ot) 2002 - DUKE 1, Florida St. 1 (2 ot) 2003 - FLORIDA ST. 3, Duke 0 2004 - DUKE 2, Florida St. 0 2005 - FLORIDA ST. 2, Duke 1 2006 - FLORIDA ST. 2, Duke 1 (2ot) 2006 - DUKE 3, Florida St. 1 2006 - Florida St. 1, DUKE 1 (2ot) 2007 - Florida St. 1, DUKE 1 (2ot) 2008 - FLORIDA ST. 5, Duke 2 2009 - Florida St. 0, DUKE 0 (2ot) 2009 - Florida St. 0, DUKE 0 (2ot) 2009 - Florida St. 2, Duke 0 (ACC - Cary, N.C.) 2010 - FLORIDA ST. 3, Duke 1 2011 - DUKE 2, Florida St. 1 EAST CAROLINA
Home 5-3 • Away 0-5-4 • Neutral 2-0 1995 - Duke 2, FLORIDA ST. 0 1996 - DUKE 3, Florida St. 0 1997 - Duke 3, FLORIDA ST. 2 (ot) 1998 - DUKE 0, Florida St. 0 (2 ot) 1999 - Duke 3, FLORIDA ST. 1 2000 - DUKE 3, Florida St. 2 2001 - FLORIDA ST. 3, Duke 2 (ot) 2002 - DUKE 1, Florida St. 1 (2 ot) 2003 - FLORIDA ST. 3, Duke 0 2004 - DUKE 2, Florida St. 0 2005 - FLORIDA ST. 2, Duke 1 2006 - FLORIDA ST. 2, Duke 1 (2ot) 2006 - DUKE 3, Florida St. 1 2006 - Florida St. 2, Duke 0 (ACC - Cary, N.C.) 2007 - Florida St. 1, DUKE 1 (2ot) 2008 - FLORIDA ST. 5, Duke 2 2009 - Florida St. 0, DUKE 0 (2ot) 2009 - Florida St. 0, DUKE 0 (2ot) 2010 - FLORIDA ST. 3, Duke 1 2011 - DUKE 2, Florida St. 1 EAST CAROLINA
Home 5-3 • Away 0-5-4 • Neutral 2-0 1995 - Duke 2, FLORIDA ST. 0 1996 - DUKE 3, Florida St. 0 1997 - Duke 3, FLORIDA ST. 2 (ot) 1998 - DUKE 0, Florida St. 0 (2 ot) 1999 - Duke 3, FLORIDA ST. 1 2000 - DUKE 3, Florida St. 2 2001 - FLORIDA ST. 3, Duke 2 (ot) 2002 - DUKE 1, Florida St. 1 (2 ot) 2003 - FLORIDA ST. 3, Duke 0 2004 - DUKE 2, Florida St. 0 2005 - FLORIDA ST. 2, Duke 1 2006 - FLORIDA ST. 2, Duke 1 (2ot) 2006 - DUKE 3, Florida St. 1 2006 - Florida St. 1, DUKE 1 (2ot) 2007 - Florida St. 1, DUKE 1 (2ot) 2008 - FLORIDA ST. 5, Duke 2 2009 - Florida St. 0, DUKE 0 (2ot) 2009 - Florida St. 0, DUKE 0 (2ot) 2009 - Florida St. 2, Duke 0 (ACC - Cary, N.C.) 2010 - FLORIDA ST. 3, Duke 1 2011 - DUKE 2, Florida St. 1 EAST CAROLINA

FLORIDA8-11
Home 3-5 • Away 5-6 • Neutral 0-0
1995 - FLORIDA 4, Florida St. 0
1996 - Florida 3, FLORIDA ST. 0
1997 - FLORIDA 6, Florida St. 0
1998 - Florida 2, FLORIDA ST. 0
1999 - FLORIDA 5, Florida St. 1
2000 - FLORIDA ST. 3, Florida 2
2000 - Florida St. 2, FLORIDA 1 (NCAA)
2001 - FLORIDA 2, Florida St. 0
2002 - FLORIDA ST. 2, Florida 1
2003 - FLORIDA 2, Florida St. 0
2003 - Florida St. 2, FLORIDA 1 (NCAA)
2004 - Florida 2, FLORIDA ST. 1 2005 - Florida St. 4, FLORIDA 2
2006 - FLORIDA ST. 1, Florida 0
2007 - FLORIDA 31. 1, Florida 0
2008 - Florida 1, FLORIDA ST. 0
2009 - Florida St. 1, FLORIDA 0 (ot)
2010 - Florida 3t. 1, FLORIDA 0 (0t)
2011 - Florida St. 3, FLORIDA 2
2011 - Florida St. S, FLORIDA 2
FLORIDA ATLANTIC3-0
Home 1-0 • Away 1-0 • Neutral 1-0
2003 - FLORIDA ST. 7, Florida Atlantic 0
2005 - Florida St. 3, Florida Atlantic 0 (NCAA - Gainesville, Fla.)
2006 - Florida St. 2, FLORIDA ATLANTIC 1
,
FLORIDA GULF COAST1-0
Home 1-0 • Away 0-0 • Neutral 0-0
2008 - FLORIDA ST. 4, Florida Gulf Coast 0
FLORIDA INTERNATIONAL6-0
Home 4-0 • Away 2-0 • Neutral 0-0
1998 - FLORIDA ST. 1, Florida International 0 (20t)
1999 - Florida St. 3, FLORIDA INTERNATIONAL 0
2000 - FLORIDA ST. 4, Florida International 1
2001 - Florida St. 4, FLORIDA INTERNATIONAL 1
2004 - FLORIDA ST. 1, Florida International 0
2008 - FLORIDA ST. 5, Florida International 0
FRANCIS MARION1-0
FRANCIS MARION1-0 Home 1-0 • Away 0-0 • Neutral 0-0
FRANCIS MARION1-0
FRANCIS MARION
FRANCIS MARION
FRANCIS MARION
FRANCIS MARION
FRANCIS MARION
FRANCIS MARION
FRANCIS MARION
FRANCIS MARION
FRANCIS MARION
FRANCIS MARION
FRANCIS MARION
FRANCIS MARION
FRANCIS MARION
FRANCIS MARION
FRANCIS MARION
FRANCIS MARION
FRANCIS MARION
FRANCIS MARION

2011 ACC CHAMPIONS ~ 2009 ACC REGULAR SEASON CHAMPIONS

ALL-TIME OPPONENT RECORDS

ILLINOIS2-0	MARYLAND 11-8-1, 9-7-1	NORTH CAROLINA 3-24-2, 2-14-1
Home 1-0 • Away 0-0 • Neutral 1-0	Home 5-5-1 • Away 4-3 • Neutral 2-0	Home 2-7 • Away 1-7-2 • Neutral 0-10
2005 - Florida St. 2, Illinois 1 (NCAA - Gainesville, Fla.)	1995 - Maryland 5, FLORIDA ST. 1	1995 - NORTH CAROLINA 3, Florida St. 1 (ot)
2006 - FLORIDA ST. 1, Illinois 0 (NCAA)	1996 - MARYLAND 2, Florida St. 0	1995 - North Carolina 9, Florida St. 0 (ACC - College Park, Md.)
	1997 - Maryland 4, FLORIDA ST. 0	1996 - North Carolina 9, FLORIDA ST. 0
IOWA STATE1-0		1996 - North Carolina 7, Florida St. 1 (ACC - Clemson, S.C.)
Home 0-0 • Away 0-0 • Neutral 1-0	1999 - Maryland 1, FLORIDA ST. 0	1997 - NORTH CAROLINA 9, Florida St. 0
1995 - Florida St. 4, Iowa St. 1 (at Lincoln, Neb.)	2000 - MARYLAND 2, Florida St. 0	1997 - North Carolina 5, Florida St. 0 (ACC - Winston-Salem, N.C.)
	2001 - FLORIDA ST. 2, Maryland 0	1998 - North Carolina 7, FLORIDA ST. 0
JACKSONVILLE13-1		1999 - NORTH CAROLINA 9, Florida St. 0 (Winston-Salem, N.C.)
Home 9-1 • Away 4-0 • Neutral 0-0	2002 - Florida St. 1, MARYLAND 0	1999 - NORTH CAROLINA 4, Florida St. 0 (ACC)
1995 - FLORIDA ST. 11, Jacksonville 0	2002 - Maryland 4, FLORIDA ST. 2 (ACC)	2000 - FLORIDA ST. 3, North Carolina 2 (20t)
1996 - Florida St. 11, JACKSONVILLE 0	2003 - FLORIDA ST. 2, Maryland 1	2000 - North Carolina 3, Florida St. 0 (ACC - Durham, N.C.)
1998 - Jacksonville 2, FLORIDA ST. 1	2003 - Florida St. 1, Maryland 0 (ACC - Cary, N.C.)	2001 - NORTH CAROLINA 4, Florida St. 1
1999 - Florida St. 4, JACKSONVILLE 1	2004 - FLORIDA ST. 1, Maryland 1 (20t)	2001 - North Carolina 4, Florida St. 0 (ACC - Winston-Salem, N.C.)
2000 - FLORIDA ST. 3 , Jacksonville 0	2005 - FLORIDA ST. 3, Maryland 1	2002 - North Carolina 5, FLORIDA ST. 1
2000 - FLORIDA ST. 4, Jacksonville 1 (NCAA)	2006 - Florida St. 1, MARYLAND 0	2003 - NORTH CAROLINA 1, Florida St. 0
2001 - Florida St. 5, JACKSONVILLE 1	2007 - FLORIDA ST. 2, Maryland 0	2003 - North Carolina 3, Florida St. 2 (ACC - Cary, N.C.)
2002 - FLORIDA ST. 3, Jacksonville 1	2008 - Florida St. 1, MARYLAND 0 (ot)	2004 - North Carolina 4, FLORIDA ST. 0
2003 - Florida St. 3, JACKSONVILLE 1	2009 - FLORIDA ST. 2, Maryland 1	2005 - North Carolina 4, FLORIDA ST. 1
2004 - FLORIDA ST. 5, Jacksonville 0	2010 - MARYLAND 2, Florida St. 1	2005 - Florida St. 1, NORTH CAROLINA 1 (20t, NCAA)
2005 - FLORIDA ST. 7, Jacksonville 0	2011 - Maryland 3, FLORIDA ST. 0	2006 - NORTH CAROLINA 2, Florida St. 1
2006 - FLORIDA ST. 3, Jacksonville 0	ACTA (DATE)	2006 - North Carolina 2, Florida St. 1 (ot, ACC - Cary, N.C.)
2006 - FLORIDA ST. 6, Jacksonville 0 (NCAA)	MEMPHIS1-0 Home 0-0 • Away 0-0 • Neutral 1-0	2007 - North Carolina 2, FLORIDA ST. 1 (ot)
2009 - FLORIDA ST. 7, Jacksonville 0		2007 - North Carolina 1, Florida St. 0 (ACC - Lake Buena Vista, Fla.)
JACKSONVILLE STATE1-0	1995 - Florida St. 3, Memphis 1 (at Baton Rouge, La.)	2008 - Florida St. 2, NORTH CAROLINA 2 (20t)
	MERCER5-0	2009 - FLORIDA ST. 3, North Carolina 2 (20t)
Home 1-0 • Away 0-0 • Neutral 0-0 1996 - FLORIDA ST. 4, Jacksonville St. 0		2009 - North Carolina 3, Florida St. 0 (ACC - Cary, N.C.)
1996 - FLORIDA ST. 4, Jacksonville St. 0	Home 3-0 • Away 2-0 • Neutral 0-0 1998 - Florida St. 4, MERCER 3	2010 - NORTH CAROLINA 1, Florida St. 0 2011 - North Carolina 2, FLORIDA ST. 0
KANSAS1-1		2011 - North Caronna 2, FLORIDA S1. 0 2011 - Florida St. 1, NORTH CAROLINA 0 (20t, ACC)
Home 1-0 • Away 0-1 • Neutral 0-0	2005 - FLORIDA ST. 2, Mercer 0	2011 - Florida St. 1, NORTH CAROLINA 0 (20t, ACC)
2001 - FLORIDA ST. 4, Kansas 1	2010 - Florida St. 3, MERCER 0	UNC CHARLOTTE0-1
2003 - KANSAS 3, Florida St. 0	2011 - FLORIDA ST. 4, Mercer 0	Home 0-0 • Away 0-0 • Neutral 0-1
2003 - KANSAS 3, Piolida St. 0	2011 - PLOKIDA 31. 4, Meteer 0	2002 - Charlotte 4, Florida St. 3 (at Miami, Fla.)
KENNESAW STATE1-0	MIAMI12-2, 8-0	2002 - Charlotte 4, Florida St. 5 (at Miann, Fra.)
Home 1-0 • Away 0-0 • Neutral 0-0	Home 6-1 • Away 6-1 • Neutral 0-0	UNC GREENSBORO0-1
2007 - FLORIDA ST. 3, Kennesaw St. 0 (NCAA)	1998 - MIAMI 4, Florida St. 2	Home 0-0 • Away 0-1 • Neutral 0-0
, , , , , , , , , , , , , , , , , , , ,	1999 - Miami 3, FLORIDA ST. 0	1997 - UNC GREENSBORO 3, Florida St. 2
LSU2-1-1		
Home 2-1 • Away 0-0-1 • Neutral 0-0	2001 - FLORIDA ST. 3, Miami 1	NC STATE 12-3-2, 12-3-2
1995 - Florida St. 1, Louisiana St. 1 (called in second ot)	2002 - Florida St. 2, MIAMI 1	Home 7-0-1 • Away 5-3-1 • Neutral 0-0
1997 - FLORIDA ST. 3, Louisiana St. 0	2003 - FLORIDA ST 7, Miami 1	1995 - NC STATE 3, Florida St. 0
2002 - Louisiana St. 2, FLORIDA ST. 1	2004 - Florida St.1, MIAMI 0	1996 - FLORIDA ST. 4, NC State 2
2007 - FLORIDA ST. 4, Louisiana St. 0 (NCAA)		
, ,	2005 - Florida St. 5, MIAWI I	1997 - NC STATE 4, Florida St. 1
	2005 - Florida St. 3, MIAMI 1 2006 - FLORIDA ST. 2, Miami 0	1997 - NC STATE 4, Florida St. 1 1998 - NC STATE 2, Florida St. 1
LOUISVILLE2-0	2006 - FLORIDA ST. 2, Miami 0	1998 - NC STATE 2, Florida St. 1
LOUISVILLE	2006 - FLORIDA ST. 2, Miami 0 2007 - FLORIDA ST. 4, Miami 1	1998 - NC STATE 2, Florida St. 1 1999 - FLORIDA ST. 2, NC State 2 (20t)
Home 1-0 • Away 0-0 • Neutral 1-0	2006 - FLORIDA ST. 2, Miami 0 2007 - FLORIDA ST. 4, Miami 1 2008 - Florida St. 2, MIAMI 0	1998 - NC STATE 2, Florida St. 1 1999 - FLORIDA ST. 2, NC State 2 (20t) 2000 - NC STATE 0, Florida St. 0 (20t)
Home 1-0 • Away 0-0 • Neutral 1-0 2001 - FLORIDA ST. 3, Louisville 2	2006 - FLORIDA ST. 2, Miami 0 2007 - FLORIDA ST. 4, Miami 1 2008 - Florida St. 2, MIAMI 0 2009 - FLORIDA ST. 4, Miami 1	1998 - NC STATE 2, Florida St. 1 1999 - FLORIDA ST. 2, NC State 2 (20t) 2000 - NC STATE 0, Florida St. 0 (20t) 2001 - FLORIDA ST. 2, NC State 1 (0t)
Home 1-0 • Away 0-0 • Neutral 1-0	2006 - FLORIDA ST. 2, Miami 0 2007 - FLORIDA ST. 4, Miami 1 2008 - Florida St. 2, MIAMI 0 2009 - FLORIDA ST. 4, Miami 1 2010 - Florida St. 2, MIAMI 0	1998 - NC STATE 2, Florida St. 1 1999 - FLORIDA ST. 2, NC State 2 (20t) 2000 - NC STATE 0, Florida St. 0 (20t)
Home 1-0 • Away 0-0 • Neutral 1-0 2001 - FLORIDA ST. 3, Louisville 2 2011 - Florida St. 2, Louisville 0 (NCAA - Memphis, Tenn.)	2006 - FLORIDA ST. 2, Miami 0 2007 - FLORIDA ST. 4, Miami 1 2008 - Florida St. 2, MIAMI 0 2009 - FLORIDA ST. 4, Miami 1 2010 - Florida St. 2, MIAMI 0 2011 - FLORIDA ST. 4, Miami 2	1998 - NC STATE 2, Florida St. 1 1999 - FLORIDA ST. 2, NC State 2 (20t) 2000 - NC STATE 0, Florida St. 0 (20t) 2001 - FLORIDA ST. 2, NC State 1 (0t) 2002 - Florida St. 5, NC STATE 1 2003 - FLORIDA ST. 1, NC State 0
Home 1-0 • Away 0-0 • Neutral 1-0 2001 - FLORIDA ST. 3, Louisville 2	2006 - FLORIDA ST. 2, Miami 0 2007 - FLORIDA ST. 4, Miami 1 2008 - Florida St. 2, MIAMI 0 2009 - FLORIDA ST. 4, Miami 1 2010 - Florida St. 2, MIAMI 0 2011 - FLORIDA ST. 4, Miami 2	1998 - NC STATE 2, Florida St. 1 1999 - FLORIDA ST. 2, NC State 2 (20t) 2000 - NC STATE 0, Florida St. 0 (20t) 2001 - FLORIDA ST. 2, NC State 1 (0t) 2002 - Florida St. 5, NC STATE 1 2003 - FLORIDA ST. 1, NC State 0 2004 - Florida St. 3, NC STATE 2
Home 1-0 • Away 0-0 • Neutral 1-0 2001 - FLORIDA ST. 3, Louisville 2 2011 - Florida St. 2, Louisville 0 (NCAA - Memphis, Tenn.) LOYOLA COLLEGE (MD)	2006 - FLORIDA ST. 2, Miami 0 2007 - FLORIDA ST. 4, Miami 1 2008 - Florida St. 2, MIAMI 0 2009 - FLORIDA ST. 4, Miami 1 2010 - Florida St. 2, MIAMI 0 2011 - FLORIDA ST. 4, Miami 2 MIDDLE TENNESSEE STATE	1998 - NC STATE 2, Florida St. 1 1999 - FLORIDA ST. 2, NC State 2 (20t) 2000 - NC STATE 0, Florida St. 0 (20t) 2001 - FLORIDA ST. 2, NC State 1 (0t) 2002 - Florida St. 5, NC STATE 1 2003 - FLORIDA ST. 1, NC State 0 2004 - Florida St. 3, NC STATE 2 2005 - FLORIDA ST. 3, NC State 1
Home 1-0 • Away 0-0 • Neutral 1-0 2001 - FLORIDA ST. 3, Louisville 2 2011 - Florida St. 2, Louisville 0 (NCAA - Memphis, Tenn.) LOYOLA COLLEGE (MD)	2006 - FLORIDA ST. 2, Miami 0 2007 - FLORIDA ST. 4, Miami 1 2008 - Florida St. 2, MIAMI 0 2009 - FLORIDA ST. 4, Miami 1 2010 - Florida St. 2, MIAMI 0 2011 - FLORIDA ST. 4, Miami 2	1998 - NC STATE 2, Florida St. 1 1999 - FLORIDA ST. 2, NC State 2 (20t) 2000 - NC STATE 0, Florida St. 0 (20t) 2001 - FLORIDA ST. 2, NC State 1 (0t) 2002 - Florida St. 5, NC STATE 1 2003 - FLORIDA ST. 1, NC State 0 2004 - Florida St. 3, NC STATE 2 2005 - FLORIDA ST. 3, NC STATE 1 2006 - Florida St. 2, NC STATE 0
Home 1-0 • Away 0-0 • Neutral 1-0 2001 - FLORIDA ST. 3, Louisville 2 2011 - Florida St. 2, Louisville 0 (NCAA - Memphis, Tenn.) LOYOLA COLLEGE (MD)	2006 - FLORIDA ST. 2, Miami 0 2007 - FLORIDA ST. 4, Miami 1 2008 - Florida St. 2, MIAMI 0 2009 - FLORIDA ST. 4, Miami 1 2010 - Florida St. 2, MIAMI 0 2011 - FLORIDA ST. 4, Miami 2 MIDDLE TENNESSEE STATE	1998 - NC STATE 2, Florida St. 1 1999 - FLORIDA ST. 2, NC State 2 (20t) 2000 - NC STATE 0, Florida St. 0 (20t) 2001 - FLORIDA ST. 2, NC State 1 (0t) 2002 - Florida St. 5, NC STATE 1 2003 - FLORIDA ST. 1, NC State 0 2004 - Florida St. 3, NC STATE 2 2005 - FLORIDA ST. 3, NC State 1
Home 1-0 • Away 0-0 • Neutral 1-0 2001 - FLORIDA ST. 3, Louisville 2 2011 - Florida St. 2, Louisville 0 (NCAA - Memphis, Tenn.) LOYOLA COLLEGE (MD)	2006 - FLORIDA ST. 2, Miami 0 2007 - FLORIDA ST. 4, Miami 1 2008 - Florida St. 2, MIAMI 0 2009 - FLORIDA ST. 4, Miami 1 2010 - Florida St. 2, MIAMI 0 2011 - FLORIDA ST. 4, Miami 2 MIDDLE TENNESSEE STATE	1998 - NC STATE 2, Florida St. 1 1999 - FLORIDA ST. 2, NC State 2 (2ot) 2000 - NC STATE 0, Florida St. 0 (2ot) 2001 - FLORIDA ST. 2, NC State 1 (ot) 2002 - Florida St. 5, NC STATE 1 2003 - FLORIDA ST. 1, NC State 0 2004 - Florida St. 3, NC STATE 2 2005 - FLORIDA ST. 3, NC STATE 1 2006 - Florida St. 2, NC STATE 0 2007 - FLORIDA ST. 4, NC State 1 2008 - Florida St. 5, NC STATE 0
Home 1-0 • Away 0-0 • Neutral 1-0 2001 - FLORIDA ST. 3, Louisville 2 2011 - Florida St. 2, Louisville 0 (NCAA - Memphis, Tenn.) LOYOLA COLLEGE (MD)	2006 - FLORIDA ST. 2, Miami 0 2007 - FLORIDA ST. 4, Miami 1 2008 - Florida St. 2, MIAMI 0 2009 - FLORIDA ST. 4, Miami 1 2010 - Florida St. 2, MIAMI 0 2011 - FLORIDA ST. 4, Miami 2 MIDDLE TENNESSEE STATE	1998 - NC STATE 2, Florida St. 1 1999 - FLORIDA ST. 2, NC State 2 (20t) 2000 - NC STATE 0, Florida St. 0 (20t) 2001 - FLORIDA ST. 2, NC State 1 (0t) 2002 - Florida St. 5, NC STATE 1 2003 - FLORIDA ST. 1, NC State 0 2004 - Florida St. 3, NC STATE 2 2005 - FLORIDA ST. 3, NC STATE 1 2006 - Florida St. 2, NC STATE 0 2007 - FLORIDA ST. 4, NC STATE 0
Home 1-0 • Away 0-0 • Neutral 1-0 2001 - FLORIDA ST. 3, Louisville 2 2011 - Florida St. 2, Louisville 0 (NCAA - Memphis, Tenn.) LOYOLA COLLEGE (MD)	2006 - FLORIDA ST. 2, Miami 0 2007 - FLORIDA ST. 4, Miami 1 2008 - Florida St. 2, MIAMI 0 2009 - FLORIDA ST. 4, Miami 1 2010 - Florida St. 2, MIAMI 0 2011 - FLORIDA ST. 4, Miami 2 MIDDLE TENNESSEE STATE	1998 - NC STATE 2, Florida St. 1 1999 - FLORIDA ST. 2, NC State 2 (20t) 2000 - NC STATE 0, Florida St. 0 (20t) 2001 - FLORIDA ST. 2, NC State 1 (0t) 2002 - Florida St. 5, NC STATE 1 2003 - FLORIDA ST. 1, NC State 0 2004 - Florida St. 3, NC STATE 2 2005 - FLORIDA ST. 3, NC State 1 2006 - Florida St. 2, NC STATE 0 2007 - FLORIDA ST. 4, NC State 1 2008 - Florida St. 5, NC STATE 2 2009 - FLORIDA ST. 4, NC State 1
Home 1-0 • Away 0-0 • Neutral 1-0 2001 - FLORIDA ST. 3, Louisville 2 2011 - Florida St. 2, Louisville 0 (NCAA - Memphis, Tenn.) LOYOLA COLLEGE (MD)	2006 - FLORIDA ST. 2, Miami 0 2007 - FLORIDA ST. 4, Miami 1 2008 - Florida St. 2, MIAMI 0 2009 - FLORIDA ST. 4, Miami 1 2010 - Florida St. 2, MIAMI 0 2011 - FLORIDA ST. 4, Miami 2 MIDDLE TENNESSEE STATE	1998 - NC STATE 2, Florida St. 1 1999 - FLORIDA ST. 2, NC State 2 (20t) 2000 - NC STATE 0, Florida St. 0 (20t) 2001 - FLORIDA ST. 2, NC State 1 (0t) 2002 - Florida St. 5, NC STATE 1 2003 - FLORIDA ST. 1, NC State 0 2004 - Florida St. 3, NC STATE 2 2005 - FLORIDA ST. 3, NC State 1 2006 - Florida St. 2, NC STATE 0 2007 - FLORIDA ST. 4, NC State 1 2008 - Florida St. 5, NC STATE 2 2009 - FLORIDA ST. 4, NC STATE 2 2009 - FLORIDA ST. 2, NC STATE 2
Home 1-0 • Away 0-0 • Neutral 1-0 2001 - FLORIDA ST. 3, Louisville 2 2011 - Florida St. 2, Louisville 0 (NCAA - Memphis, Tenn.) LOYOLA COLLEGE (MD)	2006 - FLORIDA ST. 2, Miami 0 2007 - FLORIDA ST. 4, Miami 1 2008 - Florida St. 2, MIAMI 0 2009 - FLORIDA ST. 4, Miami 1 2010 - Florida St. 2, MIAMI 0 2011 - FLORIDA ST. 4, Miami 2 MIDDLE TENNESSEE STATE	1998 - NC STATE 2, Florida St. 1 1999 - FLORIDA ST. 2, NC State 2 (20t) 2000 - NC STATE 0, Florida St. 0 (20t) 2001 - FLORIDA ST. 2, NC State 1 (0t) 2002 - Florida St. 5, NC STATE 1 2003 - FLORIDA ST. 1, NC State 0 2004 - Florida St. 3, NC STATE 2 2005 - FLORIDA ST. 3, NC State 1 2006 - Florida St. 2, NC STATE 0 2007 - FLORIDA ST. 4, NC State 1 2008 - Florida St. 5, NC STATE 2 2009 - FLORIDA ST. 4, NC STATE 2 2009 - FLORIDA ST. 2, NC STATE 2
Home 1-0 • Away 0-0 • Neutral 1-0 2001 - FLORIDA ST. 3, Louisville 2 2011 - Florida St. 2, Louisville 0 (NCAA - Memphis, Tenn.) LOYOLA COLLEGE (MD)	2006 - FLORIDA ST. 2, Miami 0 2007 - FLORIDA ST. 4, Miami 1 2008 - Florida St. 2, MIAMI 0 2009 - FLORIDA ST. 4, Miami 1 2010 - Florida St. 2, MIAMI 0 2011 - FLORIDA ST. 4, Miami 2 MIDDLE TENNESSEE STATE	1998 - NC STATE 2, Florida St. 1 1999 - FLORIDA ST. 2, NC State 2 (20t) 2000 - NC STATE 0, Florida St. 0 (20t) 2001 - FLORIDA ST. 2, NC State 1 (0t) 2002 - Florida St. 5, NC STATE 1 2003 - FLORIDA ST. 1, NC State 0 2004 - Florida St. 3, NC STATE 2 2005 - FLORIDA ST. 3, NC STATE 2 2006 - Florida St. 2, NC STATE 0 2007 - FLORIDA ST. 4, NC State 1 2008 - Florida St. 5, NC STATE 2 2009 - FLORIDA ST. 2, NC STATE 2 2009 - FLORIDA ST. 2, NC STATE 2 2010 - Florida St. 4, NC STATE 1 2011 - FLORIDA ST. 2, NC STATE 1
Home 1-0 • Away 0-0 • Neutral 1-0 2001 - FLORIDA ST. 3, Louisville 2 2011 - Florida St. 2, Louisville 0 (NCAA - Memphis, Tenn.) LOYOLA COLLEGE (MD)	2006 - FLORIDA ST. 2, Miami 0 2007 - FLORIDA ST. 4, Miami 1 2008 - Florida St. 2, MIAMI 0 2009 - FLORIDA ST. 4, Miami 1 2010 - Florida St. 2, MIAMI 0 2011 - FLORIDA ST. 4, Miami 2 MIDDLE TENNESSEE STATE	1998 - NC STATE 2, Florida St. 1 1999 - FLORIDA ST. 2, NC State 2 (20t) 2000 - NC STATE 0, Florida St. 0 (20t) 2001 - FLORIDA ST. 2, NC State 1 (0t) 2002 - Florida St. 5, NC STATE 1 2003 - FLORIDA ST. 1, NC State 0 2004 - Florida St. 3, NC STATE 2 2005 - FLORIDA ST. 3, NC STATE 2 2006 - Florida St. 2, NC STATE 0 2007 - FLORIDA ST. 4, NC State 1 2008 - Florida St. 5, NC STATE 2 2009 - FLORIDA ST. 2, NC STATE 2 2009 - FLORIDA ST. 4, NC State 1 2010 - Florida St. 4, NC STATE 1 2011 - FLORIDA ST. 2, NC State 0 NORTH FLORIDA ST. 2, NC State 0
Home 1-0 • Away 0-0 • Neutral 1-0 2001 - FLORIDA ST. 3, Louisville 2 2011 - Florida St. 2, Louisville 0 (NCAA - Memphis, Tenn.) LOYOLA COLLEGE (MD)	2006 - FLORIDA ST. 2, Miami 0 2007 - FLORIDA ST. 4, Miami 1 2008 - Florida St. 2, MIAMI 0 2009 - FLORIDA ST. 4, Miami 1 2010 - Florida St. 2, MIAMI 0 2011 - FLORIDA ST. 4, Miami 2 MIDDLE TENNESSEE STATE	1998 - NC STATE 2, Florida St. 1 1999 - FLORIDA ST. 2, NC State 2 (20t) 2000 - NC STATE 0, Florida St. 0 (20t) 2001 - FLORIDA ST. 2, NC State 1 (0t) 2002 - Florida St. 5, NC STATE 1 2003 - FLORIDA ST. 1, NC State 0 2004 - Florida St. 3, NC STATE 2 2005 - FLORIDA ST. 3, NC STATE 2 2006 - Florida St. 2, NC STATE 0 2007 - FLORIDA ST. 4, NC State 1 2008 - Florida St. 2, NC STATE 2 2009 - FLORIDA ST. 4, NC STATE 2 2009 - FLORIDA ST. 4, NC STATE 1 2010 - Florida St. 5, NC STATE 1 2011 - FLORIDA ST. 2, NC State 0 NORTH FLORIDA ST. 2, NC State 0 NORTH FLORIDA
Home 1-0 • Away 0-0 • Neutral 1-0 2001 - FLORIDA ST. 3, Louisville 2 2011 - Florida St. 2, Louisville 0 (NCAA - Memphis, Tenn.) LOYOLA COLLEGE (MD)	2006 - FLORIDA ST. 2, Miami 0 2007 - FLORIDA ST. 4, Miami 1 2008 - Florida St. 2, MIAMI 0 2009 - FLORIDA ST. 4, Miami 1 2010 - Florida St. 2, MIAMI 0 2011 - FLORIDA ST. 4, Miami 2 MIDDLE TENNESSEE STATE	1998 - NC STATE 2, Florida St. 1 1999 - FLORIDA ST. 2, NC State 2 (20t) 2000 - NC STATE 0, Florida St. 0 (20t) 2001 - FLORIDA ST. 2, NC State 1 (0t) 2002 - Florida St. 5, NC STATE 1 2003 - FLORIDA ST. 1, NC State 0 2004 - Florida St. 3, NC STATE 2 2005 - FLORIDA ST. 3, NC STATE 2 2006 - Florida St. 2, NC STATE 0 2007 - FLORIDA ST. 4, NC STATE 0 2007 - FLORIDA ST. 4, NC STATE 2 2009 - FLORIDA ST. 4, NC STATE 2 2009 - FLORIDA ST. 2, NC STATE 1 2010 - Florida St. 5, NC STATE 1 2011 - FLORIDA ST. 2, NC STATE 1 2011 - FLORIDA ST. 2, NC STATE 1 2011 - FLORIDA ST. 2, NC STATE 0 NORTH FLORIDA
Home 1-0 • Away 0-0 • Neutral 1-0 2001 - FLORIDA ST. 3, Louisville 2 2011 - Florida St. 2, Louisville 0 (NCAA - Memphis, Tenn.) LOYOLA COLLEGE (MD)	2006 - FLORIDA ST. 2, Miami 0 2007 - FLORIDA ST. 4, Miami 1 2008 - Florida St. 2, MIAMI 0 2009 - FLORIDA ST. 4, Miami 1 2010 - Florida St. 2, MIAMI 0 2011 - FLORIDA ST. 4, Miami 2 MIDDLE TENNESSEE STATE	1998 - NC STATE 2, Florida St. 1 1999 - FLORIDA ST. 2, NC State 2 (20t) 2000 - NC STATE 0, Florida St. 0 (20t) 2001 - FLORIDA ST. 2, NC State 1 (0t) 2002 - Florida St. 5, NC STATE 1 2003 - FLORIDA ST. 1, NC State 1 2004 - Florida St. 3, NC STATE 2 2005 - FLORIDA ST. 3, NC STATE 2 2005 - FLORIDA ST. 3, NC STATE 0 2007 - FLORIDA ST. 4, NC STATE 0 2007 - FLORIDA ST. 4, NC STATE 1 2008 - Florida St. 5, NC STATE 2 2009 - FLORIDA ST. 2, NC STATE 1 2010 - Florida St. 5, NC STATE 1 2011 - FLORIDA ST. 2, NC STATE 1 2011 - FLORIDA ST. 2, NC STATE 1 2011 - FLORIDA ST. 2, NC STATE 0 NORTH FLORIDA
Home 1-0 • Away 0-0 • Neutral 1-0 2001 - FLORIDA ST. 3, Louisville 2 2011 - Florida St. 2, Louisville 0 (NCAA - Memphis, Tenn.) LOYOLA COLLEGE (MD)	2006 - FLORIDA ST. 2, Miami 0 2007 - FLORIDA ST. 4, Miami 1 2008 - Florida St. 2, MIAMI 0 2009 - FLORIDA ST. 4, Miami 1 2010 - Florida St. 2, MIAMI 0 2011 - FLORIDA ST. 4, Miami 2 MIDDLE TENNESSEE STATE	1998 - NC STATE 2, Florida St. 1 1999 - FLORIDA ST. 2, NC State 2 (20t) 2000 - NC STATE 0, Florida St. 0 (20t) 2001 - FLORIDA ST. 2, NC State 1 (0t) 2002 - Florida St. 5, NC STATE 1 2003 - FLORIDA ST. 1, NC State 1 2004 - Florida St. 3, NC STATE 2 2005 - FLORIDA ST. 3, NC STATE 2 2005 - FLORIDA ST. 3, NC STATE 0 2007 - FLORIDA ST. 4, NC STATE 0 2007 - FLORIDA ST. 4, NC STATE 1 2008 - Florida St. 5, NC STATE 2 2009 - FLORIDA ST. 2, NC STATE 1 2010 - Florida St. 5, NC STATE 1 2011 - FLORIDA ST. 2, NC STATE 1 2011 - FLORIDA ST. 2, NC STATE 1 2011 - FLORIDA ST. 2, NC STATE 0 NORTH FLORIDA
Home 1-0 • Away 0-0 • Neutral 1-0 2001 - FLORIDA ST. 3, Louisville 2 2011 - Florida St. 2, Louisville 0 (NCAA - Memphis, Tenn.) LOYOLA COLLEGE (MD)	2006 - FLORIDA ST. 2, Miami 0 2007 - FLORIDA ST. 4, Miami 1 2008 - Florida St. 2, MIAMI 0 2009 - FLORIDA ST. 4, Miami 1 2010 - Florida St. 2, MIAMI 0 2011 - FLORIDA ST. 4, Miami 2 MIDDLE TENNESSEE STATE	1998 - NC STATE 2, Florida St. 1 1999 - FLORIDA ST. 2, NC State 2 (20t) 2000 - NC STATE 0, Florida St. 0 (20t) 2001 - FLORIDA ST. 2, NC State 1 (0t) 2002 - Florida St. 5, NC STATE 1 2003 - FLORIDA ST. 1, NC State 1 2004 - Florida St. 3, NC STATE 2 2005 - FLORIDA ST. 3, NC STATE 2 2005 - FLORIDA ST. 3, NC STATE 0 2007 - FLORIDA ST. 4, NC STATE 0 2007 - FLORIDA ST. 4, NC STATE 2 2009 - FLORIDA ST. 2, NC STATE 2 2009 - FLORIDA ST. 2, NC STATE 1 2010 - Florida St. 4, NC STATE 1 2011 - FLORIDA ST. 2, NC STATE 1 2011 - FLORIDA ST. 2, NC STATE 0 NORTH FLORIDA
Home 1-0 • Away 0-0 • Neutral 1-0 2001 - FLORIDA ST. 3, Louisville 2 2011 - Florida St. 2, Louisville 0 (NCAA - Memphis, Tenn.) LOYOLA COLLEGE (MD)	2006 - FLORIDA ST. 2, Miami 0 2007 - FLORIDA ST. 4, Miami 1 2008 - Florida St. 2, MIAMI 0 2009 - FLORIDA ST. 4, Miami 1 2010 - Florida St. 2, MIAMI 0 2011 - FLORIDA ST. 4, Miami 2 MIDDLE TENNESSEE STATE	1998 - NC STATE 2, Florida St. 1 1999 - FLORIDA ST. 2, NC State 2 (20t) 2000 - NC STATE 0, Florida St. 0 (20t) 2001 - FLORIDA ST. 2, NC State 1 (0t) 2002 - Florida St. 5, NC STATE 1 2003 - FLORIDA ST. 1, NC State 1 2004 - Florida St. 3, NC STATE 1 2004 - Florida St. 3, NC STATE 2 2005 - FLORIDA ST. 3, NC STATE 2 2006 - Florida St. 2, NC STATE 0 2007 - FLORIDA ST. 4, NC STATE 0 2007 - FLORIDA ST. 4, NC STATE 2 2009 - FLORIDA ST. 2, NC STATE 2 2009 - FLORIDA ST. 2, NC STATE 1 2011 - FLORIDA ST. 2, NC STATE 1 2011 - FLORIDA ST. 2, NC STATE 0 NORTH FLORIDA Home 2-0 • Away 1-0 • Neutral 0-0 1996 - Florida St. 4, NCRTH FLORIDA 1 2007 - FLORIDA ST. 7, North Florida 0 2011 - FLORIDA ST. 5, North Florida 0 NOTRE DAME
Home 1-0 • Away 0-0 • Neutral 1-0 2001 - FLORIDA ST. 3, Louisville 2 2011 - Florida St. 2, Louisville 0 (NCAA - Memphis, Tenn.) LOYOLA COLLEGE (MD)	2006 - FLORIDA ST. 2, Miami 0 2007 - FLORIDA ST. 4, Miami 1 2008 - Florida St. 2, MIAMI 0 2009 - FLORIDA ST. 4, Miami 1 2010 - Florida St. 2, MIAMI 0 2011 - FLORIDA ST. 4, Miami 2 MIDDLE TENNESSEE STATE	1998 - NC STATE 2, Florida St. 1 1999 - FLORIDA ST. 2, NC State 2 (20t) 2000 - NC STATE 0, Florida St. 0 (20t) 2001 - FLORIDA ST. 2, NC State 1 (0t) 2002 - Florida St. 5, NC STATE 1 2003 - FLORIDA ST. 1, NC State 1 2004 - Florida St. 3, NC STATE 2 2005 - FLORIDA ST. 3, NC STATE 2 2006 - Florida St. 2, NC STATE 0 2007 - FLORIDA ST. 4, NC STATE 0 2007 - FLORIDA ST. 4, NC STATE 2 2009 - FLORIDA ST. 4, NC STATE 2 2009 - FLORIDA ST. 2, NC STATE 1 2010 - Florida St. 4, NC STATE 1 2011 - FLORIDA ST. 2, NC STATE 1 2011 - FLORIDA ST. 2, NC STATE 1 2011 - FLORIDA ST. 2, NC STATE 1 2011 - FLORIDA ST. 7, NC STATE 1 2011 - FLORIDA ST. 7, NC STATE 1 2011 - FLORIDA ST. 7, NC STATE 1 2007 - FLORIDA ST. 7, North Florida 0 2011 - FLORIDA ST. 7, North Florida 0 2011 - FLORIDA ST. 5, North Florida 0 NOTRE DAME
Home 1-0 • Away 0-0 • Neutral 1-0 2001 - FLORIDA ST. 3, Louisville 2 2011 - Florida St. 2, Louisville 0 (NCAA - Memphis, Tenn.) LOYOLA COLLEGE (MD)	2006 - FLORIDA ST. 2, Miami 0 2007 - FLORIDA ST. 4, Miami 1 2008 - Florida St. 2, MIAMI 0 2009 - FLORIDA ST. 4, Miami 1 2010 - Florida St. 2, MIAMI 0 2011 - FLORIDA ST. 4, Miami 2 MIDDLE TENNESSEE STATE	1998 - NC STATE 2, Florida St. 1 1999 - FLORIDA ST. 2, NC State 2 (2ot) 2000 - NC STATE 0, Florida St. 0 (2ot) 2001 - FLORIDA ST. 2, NC State 1 (ot) 2002 - Florida St. 5, NC STATE 1 2003 - FLORIDA ST. 1, NC State 1 2004 - Florida St. 3, NC STATE 2 2005 - FLORIDA ST. 3, NC STATE 2 2005 - FLORIDA ST. 3, NC STATE 0 2007 - FLORIDA ST. 4, NC STATE 0 2007 - FLORIDA ST. 4, NC STATE 1 2008 - Florida St. 5, NC STATE 2 2009 - FLORIDA ST. 2, NC STATE 2 2009 - FLORIDA ST. 2, NC STATE 1 2010 - Florida St. 4, NC STATE 1 2011 - FLORIDA ST. 2, NC STATE 1 2011 - FLORIDA ST. 2, NC STATE 1 2011 - FLORIDA ST. 2, NC STATE 1 2011 - FLORIDA ST. 7, NO STATE 1 2007 - FLORIDA ST. 7, North Florida 0 2011 - FLORIDA ST. 7, North Florida 0 2011 - FLORIDA ST. 5, North Florida 0 NOTRE DAME
Home 1-0 • Away 0-0 • Neutral 1-0 2001 - FLORIDA ST. 3, Louisville 2 2011 - Florida St. 2, Louisville 0 (NCAA - Memphis, Tenn.) LOYOLA COLLEGE (MD)	2006 - FLORIDA ST. 2, Miami 0 2007 - FLORIDA ST. 4, Miami 1 2008 - Florida St. 2, MIAMI 0 2009 - FLORIDA ST. 4, Miami 1 2010 - Florida St. 2, MIAMI 0 2011 - FLORIDA ST. 4, Miami 2 MIDDLE TENNESSEE STATE	1998 - NC STATE 2, Florida St. 1 1999 - FLORIDA ST. 2, NC State 2 (20t) 2000 - NC STATE 0, Florida St. 0 (20t) 2001 - FLORIDA ST. 2, NC State 1 (0t) 2002 - Florida St. 5, NC State 1 2003 - FLORIDA ST. 1, NC State 0 2004 - Florida St. 3, NC STATE 1 2005 - FLORIDA ST. 3, NC STATE 2 2005 - FLORIDA ST. 3, NC STATE 0 2007 - FLORIDA ST. 4, NC STATE 0 2007 - FLORIDA ST. 4, NC STATE 0 2009 - FLORIDA ST. 2, NC STATE 2 2009 - FLORIDA ST. 2, NC STATE 1 2010 - Florida St. 5, NC STATE 1 2011 - FLORIDA ST. 2, NC STATE 1 2007 - FLORIDA ST. 2, NC STATE 0 NORTH FLORIDA

1995 - NEBRASKA 6, Florida St. 0

Home 1-0 • Away 0-0 • Neutral 0-0 2011 - FLORIDA ST. 1, New Mexico 0

NEW MEXICO

OHIO STATE

Home 0-0 • Away 0-0 • Neutral 0-1

2000 - Ohio St. 2, Florida St. 1 (at Columbia, Mo.)

ALL-TIME OPPONENT RECORDS

OREGON2-0
Home 1-0 • Away 1-0 • Neutral 0-0
2000 - Florida St. 1, OREGON 0
2002 - FLORIDA ST. 2, Oregon 1
OREGON STATE2-0-1
Home 0-0-1 • Away 2-0 • Neutral 0-0
2000 - Florida St. 2, OREGON ST. 1
2002 - FLORIDA ST. 0, Oregon St. 0 (20t)
2011 - Florida St. 1, OREGON ST. 0
DENINI CTATE
PENN STATE2-1 Home 1-1 • Away 1-0 • Neutral 0-0
2003 - Penn St. 2, FLORIDA ST. 1
2008 - Florida St. 4, PENN ST. 1
2009 - FLORIDA ST. 2, Penn St. 1
PORTLAND2-3
Home 1-0 • Away 0-2 • Neutral 1-1 2001 - Portland 3, Florida St. 1 (at Winston-Salem, N.C.)
2006 - FLORIDA ST. 2, Portland 1
2007 - PORTLAND 2, Florida St. 1 (ot)
2011 - PORTLAND 2, Florida St. 1
2011 - Florida St. 3, Portland 1 (NCAA - Memphis, Tenn.)
CAMPORD
SAMFORD
2011 - FLORIDA ST. 2, Samford 0 (NCAA)
,
SAN DIEGO STATE1-0
Home 0-0 • Away 0-0 • Neutral 1-0
2003 - Florida St. 6, San Diego St. 1 (at Lawrence, Kan.)
SANTA CLARA0-1
Home 0-0 • Away 0-0 • Neutral 0-1
2001 - Santa Clara 4, Florida St. 1 (at Winston-Salem, N.C.)
SOUTH ALABAMA5-0
Home 3-0 • Away 2-0 • Neutral 0-0 1996 - Florida St. 3, SOUTH ALABAMA 0
1997 - FLORIDA ST. 2, South Alabama 1
1999 - FLORIDA ST. 5, South Alabama 1
2000 - Florida St. 2, SOUTH ALABAMA 0
2009 - FLORIDA ST. 8, South Alabama 0
COLUMN CAROLINA
SOUTH CAROLINA0-0-1 Home 0-0 • Away 0-0 • Neutral 0-0-1
2008 - Florida St. 3, South Carolina 3 (20t, at Auburn, Ala.)
SOUTHEASTERN LOUISIANA1-0
Home 1-0 • Away 0-0 • Neutral 0-0
2009 - FLORIDA ST. 4, SE Louisiana 1 (NCAA)
SOUTHERN CALIFORNIA2-2
Home 1-1 • Away 1-0 • Neutral 0-1
2003 - Southern California 2, FLORIDA ST. 1
2004 - FLORIDA ST. 2, Southern California 1
2005 - Florida St. 4, SOUTHERN CALIFORNIA 0
2007 - Southern California 2, Florida St. 0 (NCAA - College Station, Texas)
USF8-0-1
Home 4-0-1 • Away 4-0 • Neutral 0-0
1997 - Florida St. 1, USF 0
1998 - FLORIDA ST. 1, USF 1 (2ot)
1999 - Florida St. 1, USF 0
2000 - FLORIDA ST. 2, USF 1 (20t)
2001 - Florida St. 1, USF 0 2002 - FLORIDA ST. 3, USF 2
2002 - FLORIDA St. 3, USF 2 2003 - Florida St. 3, USF 0
2004 - FLORIDA ST. 2, USF 0
2001 1 LORIBIT 51. 2, COI 0
2010 - FLORIDA ST. 2, USF 1 (NCAA)
2010 - FLORIDA ST. 2, USF 1 (NCAA)

2011 - Stanford 3, Florida St. 0 (NCAA - Kennesaw, Ga.)

STETSON
Home 4-0 • Away 3-0 • Neutral 0-0
1997 - FLORIDA ST. 3, Stetson 0
1998 - Florida St. 4, STETSON 0
1999 - Florida St. 4, STETSON 0
2004 - FLORIDA ST. 1, Stetson 0 (ot)
2006 - FLORIDA ST. 2, Stetson 1
2009 - Florida St. 3, STETSON 0
2010 - FLORIDA ST. 6, Stetson 0
2010 1 10 111111 01: 0, 0100011 0
SYRACUSE1-0
Home 0-0 • Away 0-0 • Neutral 1-0
1998 - Florida St. 3, Syracuse 2 (at Athens, Ga.)
TENNESSEE1-1
Home 1-0 • Away 0-1 • Neutral 0-0
1996 - FLORIDA ST. 5, Tennessee 0
1997 - TENNESSEE 4, Florida St. 1
TEXAS1-0
Home 1-0 • Away 0-0 • Neutral 0-0
2007 - FLORIDA ST. 4, Texas 0 (NCAA)
, , , ,
TEXAS A&M2-1
Home 2-0 • Away 0-1 • Neutral 0-0
1999 - TEXAS A&M 2, Florida St. 1
2000 - FLORIDA ST. 4, Texas A&M 1
2009 - FLORIDA ST. 2, Texas A&M 1 (2ot, NCAA)
TROY1-0
Home 1-0 • Away 0-0 • Neutral 0-0
2007 - FLORIDA ST. 8, Troy 0
2007 - FLORIDA S1. 6, 110y 0
VIRGINIA2-16-4, 0-14-3
Home 1-6-2 • Away 0-8-1 • Neutral 1-2-1
1995 - VIRGINIA 6, Florida St. 0
1996 - Virginia 3, FLORIDA ST. 1
1997 - VIRGINIA 2, Florida St. 1
1998 - Virginia 4, FLORIDA ST. 3 (ot)
1998 - Virginia 2, Florida St. 0 (ACC - Orlando, Fla.)
1999 - VIRGINIA 1, Florida St. 0
2000 - Virginia 1, FLORIDA ST. 0
2001 - VIRGINIA 3, Florida St. 2
2001 - VIRGINIA 3, Florida St. 2 2001 - Florida St. 0, Virginia 0 (40t, ACC - Winston-Salem, N.C.)
2001 - VIRGINIA 3, Florida St. 2 2001 - Florida St. 0, Virginia 0 (40t, ACC - Winston-Salem, N.C.) 2002 - Virginia 2, FLORIDA ST. 1
2001 - VIRGINIA 3, Florida St. 2 2001 - Florida St. 0, Virginia 0 (4ot, ACC - Winston-Salem, N.C.) 2002 - Virginia 2, FLORIDA ST. 1 2003 - VIRGINIA 3, Florida St. 2
2001 - VIRGINIA 3, Florida St. 2 2001 - Florida St. 0, Virginia 0 (4ot, ACC - Winston-Salem, N.C.) 2002 - Virginia 2, FLORIDA ST. 1 2003 - VIRGINIA 3, Florida St. 2 2004 - Virginia 1, FLORIDA ST. 0
2001 - VIRGINIA 3, Florida St. 2 2001 - Florida St. 0, Virginia 0 (4ot, ACC - Winston-Salem, N.C.) 2002 - Virginia 2, FLORIDA ST. 1 2003 - VIRGINIA 3, Florida St. 2
2001 - VIRGINIA 3, Florida St. 2 2001 - Florida St. 0, Virginia 0 (4ot, ACC - Winston-Salem, N.C.) 2002 - Virginia 2, FLORIDA ST. 1 2003 - VIRGINIA 3, Florida St. 2 2004 - Virginia 1, FLORIDA ST. 0
2001 - VIRGINIA 3, Florida St. 2 2001 - Florida St. 0, Virginia 0 (4ot, ACC - Winston-Salem, N.C.) 2002 - Virginia 2, FLORIDA ST. 1 2003 - VIRGINIA 3, Florida St. 2 2004 - Virginia 1, FLORIDA ST. 0 2005 - VIRGINIA 1, Florida St. 0 2005 - Virginia 2, Florida St. 0 (ACC - Cary, N.C.)
2001 - VIRGINIA 3, Florida St. 2 2001 - Florida St. 0, Virginia 0 (4ot, ACC - Winston-Salem, N.C.) 2002 - Virginia 2, FLORIDA ST. 1 2003 - VIRGINIA 3, Florida St. 2 2004 - Virginia 1, FLORIDA ST. 0 2005 - VIRGINIA 1, Florida St. 0 2005 - Virginia 2, Florida St. 0 (ACC - Cary, N.C.) 2006 - FLORIDA ST. 0, Virginia 0 (2ot)
2001 - VIRGINIA 3, Florida St. 2 2001 - Florida St. 0, Virginia 0 (4ot, ACC - Winston-Salem, N.C.) 2002 - Virginia 2, FLORIDA ST. 1 2003 - VIRGINIA 3, Florida St. 2 2004 - Virginia 1, FLORIDA ST. 0 2005 - VIRGINIA 1, Florida St. 0 2005 - Virginia 2, Florida St. 0 (ACC - Cary, N.C.) 2006 - FLORIDA ST. 0, Virginia 0 (2ot) 2007 - Florida St. 1, VIRGINIA 1 (2ot)
2001 - VIRGINIA 3, Florida St. 2 2001 - Florida St. 0, Virginia 0 (4ot, ACC - Winston-Salem, N.C.) 2002 - Virginia 2, FLORIDA ST. 1 2003 - VIRGINIA 3, Florida St. 2 2004 - Virginia 1, FLORIDA ST. 0 2005 - VIRGINIA 1, Florida St. 0 2005 - VIRGINIA 1, Florida St. 0 2005 - Virginia 2, Florida St. 0 (ACC - Cary, N.C.) 2006 - FLORIDA ST. 0, Virginia 0 (2ot) 2007 - Florida St. 1, VIRGINIA 1 (2ot) 2008 - Virginia 1, FLORIDA ST. 0
2001 - VIRGINIA 3, Florida St. 2 2001 - Florida St. 0, Virginia 0 (4ot, ACC - Winston-Salem, N.C.) 2002 - Virginia 2, FLORIDA ST. 1 2003 - VIRGINIA 3, Florida St. 2 2004 - Virginia 1, FLORIDA ST. 0 2005 - VIRGINIA 1, Florida St. 0 2005 - Virginia 2, Florida St. 0 (ACC - Cary, N.C.) 2006 - FLORIDA ST. 0, Virginia 0 (2ot) 2007 - Florida St. 1, VIRGINIA 1 (2ot) 2008 - Virginia 1, FLORIDA ST. 0 2009 - VIRGINIA 1, Florida St. 0
2001 - VIRGINIA 3, Florida St. 2 2001 - Florida St. 0, Virginia 0 (4ot, ACC - Winston-Salem, N.C.) 2002 - Virginia 2, FLORIDA ST. 1 2003 - VIRGINIA 3, Florida St. 2 2004 - Virginia 1, FLORIDA ST. 0 2005 - VIRGINIA 1, Florida St. 0 2005 - Virginia 2, Florida St. 0 (ACC - Cary, N.C.) 2006 - FLORIDA ST. 0, Virginia 0 (2ot) 2007 - Florida St. 1, VIRGINIA 1 (2ot) 2008 - Virginia 1, FLORIDA ST. 0 2009 - VIRGINIA 1, Florida St. 0 2009 - VIRGINIA 1, Florida St. 0 2010 - FLORIDA ST. 0, Virginia 0 (2ot)
2001 - VIRGINIA 3, Florida St. 2 2001 - Florida St. 0, Virginia 0 (4ot, ACC - Winston-Salem, N.C.) 2002 - Virginia 2, FLORIDA ST. 1 2003 - VIRGINIA 3, Florida St. 2 2004 - Virginia 1, FLORIDA ST. 0 2005 - VIRGINIA 1, Florida St. 0 2005 - Virginia 2, Florida St. 0 (ACC - Cary, N.C.) 2006 - FLORIDA ST. 0, Virginia 0 (2ot) 2007 - Florida St. 1, VIRGINIA 1 (2ot) 2008 - Virginia 1, FLORIDA ST. 0 2009 - VIRGINIA 1, Florida St. 0
2001 - VIRGINIA 3, Florida St. 2 2001 - Florida St. 0, Virginia 0 (4ot, ACC - Winston-Salem, N.C.) 2002 - Virginia 2, FLORIDA ST. 1 2003 - VIRGINIA 3, Florida St. 2 2004 - Virginia 1, FLORIDA ST. 0 2005 - VIRGINIA 1, Florida St. 0 2005 - Virginia 2, Florida St. 0 (ACC - Cary, N.C.) 2006 - FLORIDA ST. 0, Virginia 0 (2ot) 2007 - Florida St. 1, VIRGINIA 1 (2ot) 2008 - Virginia 1, FLORIDA ST. 0 2009 - VIRGINIA 1, Florida St. 0 2009 - VIRGINIA 1, Florida St. 0 2010 - FLORIDA ST. 0, Virginia 0 (2ot)
2001 - VIRGINIA 3, Florida St. 2 2001 - Florida St. 0, Virginia 0 (4ot, ACC - Winston-Salem, N.C.) 2002 - Virginia 2, FLORIDA ST. 1 2003 - VIRGINIA 3, Florida St. 2 2004 - Virginia 1, FLORIDA ST. 0 2005 - VIRGINIA 1, Florida St. 0 2005 - Virginia 2, Florida St. 0 (ACC - Cary, N.C.) 2006 - FLORIDA ST. 0, Virginia 0 (2ot) 2007 - Florida St. 1, VIRGINIA 1 (2ot) 2008 - Virginia 1, FLORIDA ST. 0 2009 - VIRGINIA 1, Florida St. 0 2010 - FLORIDA ST. 0, Virginia 0 (2ot) 2011 - VIRGINIA 4, Florida St. 3 (ot)
2001 - VIRGINIA 3, Florida St. 2 2001 - Florida St. 0, Virginia 0 (4ot, ACC - Winston-Salem, N.C.) 2002 - Virginia 2, FLORIDA ST. 1 2003 - VIRGINIA 3, Florida St. 2 2004 - Virginia 1, FLORIDA ST. 0 2005 - VIRGINIA 1, Florida St. 0 2005 - Virginia 2, Florida St. 0 (ACC - Cary, N.C.) 2006 - FLORIDA ST. 0, Virginia 0 (2ot) 2007 - Florida St. 1, VIRGINIA 1 (2ot) 2008 - Virginia 1, FLORIDA ST. 0 2009 - VIRGINIA 1, Florida St. 0 2010 - FLORIDA ST. 0, Virginia 0 (2ot) 2011 - VIRGINIA 4, Florida St. 0 2011 - VIRGINIA 4, Florida St. 3 (ot) 2011 - Florida St. 2, Virginia 1 (ACC - Cary, N.C.)
2001 - VIRGINIA 3, Florida St. 2 2001 - Florida St. 0, Virginia 0 (4ot, ACC - Winston-Salem, N.C.) 2002 - Virginia 2, FLORIDA ST. 1 2003 - VIRGINIA 3, Florida St. 2 2004 - Virginia 1, FLORIDA ST. 0 2005 - VIRGINIA 1, Florida St. 0 2005 - VIRGINIA 1, Florida St. 0 2006 - FLORIDA ST. 0, Virginia 0 (2ot) 2007 - Florida St. 1, VIRGINIA 1 (2ot) 2008 - Virginia 1, FLORIDA ST. 0 2009 - VIRGINIA 1, Florida St. 0 2010 - FLORIDA ST. 0, Virginia 0 (2ot) 2011 - FLORIDA ST. 0, Virginia 0 (2ot) 2011 - VIRGINIA 4, Florida St. 3 (ot) 2011 - FLORIDA ST. 2, Virginia 1 (ACC - Cary, N.C.) 2011 - FLORIDA ST. 3, Virginia 0 (NCAA)
2001 - VIRGINIA 3, Florida St. 2 2001 - Florida St. 0, Virginia 0 (4ot, ACC - Winston-Salem, N.C.) 2002 - Virginia 2, FLORIDA ST. 1 2003 - VIRGINIA 3, Florida St. 2 2004 - Virginia 1, FLORIDA ST. 0 2005 - VIRGINIA 1, Florida St. 0 2005 - Virginia 2, Florida St. 0 (ACC - Cary, N.C.) 2006 - FLORIDA ST. 0, Virginia 0 (2ot) 2007 - Florida St. 1, VIRGINIA 1 (2ot) 2008 - Virginia 1, FLORIDA ST. 0 2009 - VIRGINIA 1, Florida St. 0 2010 - FLORIDA ST. 0, Virginia 0 (2ot) 2011 - FLORIDA ST. 0, Virginia 0 (2ot) 2011 - VIRGINIA 4, Florida St. 3 (ot) 2011 - Florida St. 2, Virginia 1 (ACC - Cary, N.C.) 2011 - FLORIDA ST. 3, Virginia 0 (NCAA) VIRGINIA TECH
2001 - VIRGINIA 3, Florida St. 2 2001 - Florida St. 0, Virginia 0 (4ot, ACC - Winston-Salem, N.C.) 2002 - Virginia 2, FLORIDA ST. 1 2003 - VIRGINIA 3, Florida St. 2 2004 - Virginia 1, FLORIDA ST. 0 2005 - VIRGINIA 1, Florida St. 0 2005 - Virginia 2, Florida St. 0 (ACC - Cary, N.C.) 2006 - FLORIDA ST. 0, Virginia 0 (2ot) 2007 - Florida St. 1, VIRGINIA 1 (2ot) 2008 - Virginia 1, FLORIDA ST. 0 2009 - VIRGINIA 1, Florida St. 0 2010 - FLORIDA ST. 0, Virginia 0 (2ot) 2011 - FLORIDA ST. 0, Virginia 0 (2ot) 2011 - VIRGINIA 4, Florida St. 3 (ot) 2011 - Florida St. 2, Virginia 1 (ACC - Cary, N.C.) 2011 - FLORIDA ST. 3, Virginia 0 (NCAA) VIRGINIA TECH
2001 - VIRGINIA 3, Florida St. 2 2001 - Florida St. 0, Virginia 0 (4ot, ACC - Winston-Salem, N.C.) 2002 - Virginia 2, FLORIDA ST. 1 2003 - VIRGINIA 3, Florida St. 2 2004 - Virginia 1, FLORIDA ST. 0 2005 - VIRGINIA 1, Florida St. 0 2005 - Virginia 2, Florida St. 0 (ACC - Cary, N.C.) 2006 - FLORIDA ST. 0, Virginia 0 (2ot) 2007 - Florida St. 1, VIRGINIA 1 (2ot) 2008 - Virginia 1, FLORIDA ST. 0 2009 - VIRGINIA 1, Florida St. 0 2010 - FLORIDA ST. 0, Virginia 0 (2ot) 2011 - VIRGINIA 1, Florida St. 0 2011 - Florida St. 2, Virginia 1 (ACC - Cary, N.C.) 2011 - Florida St. 2, Virginia 1 (ACC - Cary, N.C.) 2011 - FLORIDA ST. 3, Virginia 0 (NCAA) VIRGINIA TECH
2001 - VIRGINIA 3, Florida St. 2 2001 - Florida St. 0, Virginia 0 (4ot, ACC - Winston-Salem, N.C.) 2002 - Virginia 2, FLORIDA ST. 1 2003 - VIRGINIA 3, Florida St. 2 2004 - Virginia 1, FLORIDA ST. 0 2005 - VIRGINIA 1, Florida St. 0 2005 - Virginia 2, Florida St. 0 (ACC - Cary, N.C.) 2006 - FLORIDA ST. 0, Virginia 0 (2ot) 2007 - Florida St. 1, VIRGINIA 1 (2ot) 2008 - Virginia 1, FLORIDA ST. 0 2009 - VIRGINIA 1, Florida St. 0 2009 - VIRGINIA 1, Florida St. 0 2010 - FLORIDA ST. 0, Virginia 0 (2ot) 2011 - VIRGINIA 4, Florida St. 0 2011 - FLORIDA ST. 0, Virginia 0 (2ot) 2011 - FLORIDA ST. 3, Virginia 0 (NCAA) VIRGINIA TECH
2001 - VIRGINIA 3, Florida St. 2 2001 - Florida St. 0, Virginia 0 (4ot, ACC - Winston-Salem, N.C.) 2002 - Virginia 2, FLORIDA ST. 1 2003 - VIRGINIA 3, Florida St. 2 2004 - Virginia 1, FLORIDA ST. 0 2005 - VIRGINIA 1, Florida St. 0 2005 - VIRGINIA 1, Florida St. 0 2006 - FLORIDA ST. 0, Virginia 0 (2ot) 2007 - Florida St. 1, VIRGINIA 1 (2ot) 2008 - Virginia 1, FLORIDA ST. 0 2009 - VIRGINIA 1, Florida St. 0 2010 - FLORIDA ST. 0, Virginia 0 (2ot) 2011 - VIRGINIA 1, Florida St. 0 2011 - VIRGINIA 4, Florida St. 3 (ot) 2011 - VIRGINIA 4, Florida St. 3 (ot) 2011 - FLORIDA ST. 3, Virginia 1 (ACC - Cary, N.C.) 2011 - FLORIDA ST. 3, Virginia 0 (NCAA) VIRGINIA TECH
2001 - VIRGINIA 3, Florida St. 2 2001 - Florida St. 0, Virginia 0 (4ot, ACC - Winston-Salem, N.C.) 2002 - Virginia 2, FLORIDA ST. 1 2003 - VIRGINIA 3, Florida St. 2 2004 - Virginia 1, FLORIDA ST. 0 2005 - VIRGINIA 1, Florida St. 0 2005 - Virginia 2, Florida St. 0 (ACC - Cary, N.C.) 2006 - FLORIDA ST. 0, Virginia 0 (2ot) 2007 - Florida St. 1, VIRGINIA 1 (2ot) 2008 - Virginia 1, FLORIDA ST. 0 2009 - VIRGINIA 1, Florida St. 0 2009 - VIRGINIA 1, Florida St. 0 2010 - FLORIDA ST. 0, Virginia 0 (2ot) 2011 - VIRGINIA 4, Florida St. 0 2011 - FLORIDA ST. 0, Virginia 0 (2ot) 2011 - FLORIDA ST. 3, Virginia 0 (NCAA) VIRGINIA TECH
2001 - VIRGINIA 3, Florida St. 2 2001 - Florida St. 0, Virginia 0 (4ot, ACC - Winston-Salem, N.C.) 2002 - Virginia 2, FLORIDA ST. 1 2003 - VIRGINIA 3, Florida St. 2 2004 - Virginia 1, FLORIDA ST. 0 2005 - VIRGINIA 1, Florida St. 0 2005 - Virginia 2, Florida St. 0 (ACC - Cary, N.C.) 2006 - FLORIDA ST. 0, Virginia 0 (2ot) 2007 - Florida St. 1, VIRGINIA 1 (2ot) 2008 - Virginia 1, FLORIDA ST. 0 2009 - VIRGINIA 1, Florida St. 0 2010 - FLORIDA ST. 0, Virginia 0 (2ot) 2011 - FLORIDA ST. 0, Virginia 0 (2ot) 2011 - VIRGINIA 4, Florida St. 3 (ot) 2011 - FLORIDA ST. 2, Virginia 1 (ACC - Cary, N.C.) 2011 - FLORIDA ST. 3, Virginia 0 (NCAA) VIRGINIA TECH
2001 - VIRGINIA 3, Florida St. 2 2001 - Florida St. 0, Virginia 0 (4ot, ACC - Winston-Salem, N.C.) 2002 - Virginia 2, FLORIDA ST. 1 2003 - VIRGINIA 3, Florida St. 2 2004 - Virginia 1, FLORIDA ST. 0 2005 - VIRGINIA 1, Florida St. 0 2005 - Virginia 2, Florida St. 0 (ACC - Cary, N.C.) 2006 - FLORIDA ST. 0, Virginia 0 (2ot) 2007 - Florida St. 1, VIRGINIA 1 (2ot) 2008 - Virginia 1, FLORIDA ST. 0 2009 - VIRGINIA 1, Florida St. 0 2010 - FLORIDA ST. 0, Virginia 0 (2ot) 2011 - FLORIDA ST. 0, Virginia 0 (2ot) 2011 - VIRGINIA 4, Florida St. 3 (ot) 2011 - Florida St. 2, Virginia 1 (ACC - Cary, N.C.) 2011 - FLORIDA ST. 3, Virginia 0 (NCAA) VIRGINIA TECH
2001 - VIRGINIA 3, Florida St. 2 2001 - Florida St. 0, Virginia 0 (4ot, ACC - Winston-Salem, N.C.) 2002 - Virginia 2, FLORIDA ST. 1 2003 - VIRGINIA 3, Florida St. 2 2004 - Virginia 1, FLORIDA ST. 0 2005 - Virginia 1, FLORIDA ST. 0 2005 - Virginia 2, Florida St. 0 (ACC - Cary, N.C.) 2006 - FLORIDA ST. 0, Virginia 0 (2ot) 2007 - Florida St. 1, VIRGINIA 1 (2ot) 2008 - Virginia 1, FLORIDA ST. 0 2009 - VIRGINIA 1, Florida St. 0 2010 - FLORIDA ST. 0, Virginia 0 (2ot) 2011 - FLORIDA ST. 0, Virginia 0 (2ot) 2011 - VIRGINIA 4, Florida St. 3 (ot) 2011 - Florida St. 2, Virginia 1 (ACC - Cary, N.C.) 2011 - FLORIDA ST. 3, Virginia 0 (NCAA) VIRGINIA TECH
2001 - VIRGINIA 3, Florida St. 2 2001 - Florida St. 0, Virginia 0 (4ot, ACC - Winston-Salem, N.C.) 2002 - Virginia 2, FLORIDA ST. 1 2003 - VIRGINIA 3, Florida St. 2 2004 - Virginia 1, FLORIDA ST. 0 2005 - VIRGINIA 1, Florida St. 0 2005 - VIRGINIA 1, Florida St. 0 2006 - FLORIDA ST. 0, Virginia 0 (2ot) 2007 - Florida St. 1, VIRGINIA 1 (2ot) 2008 - Virginia 1, FLORIDA ST. 0 2009 - VIRGINIA 1, Florida St. 0 2010 - FLORIDA ST. 0, Virginia 0 (2ot) 2011 - VIRGINIA 1, Florida St. 0 2011 - FLORIDA ST. 0, Virginia 0 (2ot) 2011 - VIRGINIA 4, Florida St. 3 (ot) 2011 - Florida St. 2, Virginia 1 (ACC - Cary, N.C.) 2011 - FLORIDA ST. 3, Virginia 0 (NCAA) VIRGINIA TECH
2001 - VIRGINIA 3, Florida St. 2 2001 - Florida St. 0, Virginia 0 (4ot, ACC - Winston-Salem, N.C.) 2002 - Virginia 2, FLORIDA ST. 1 2003 - VIRGINIA 3, Florida St. 2 2004 - Virginia 1, FLORIDA ST. 0 2005 - VIRGINIA 1, Florida St. 0 2005 - VIRGINIA 1, Florida St. 0 2006 - FLORIDA ST. 0, Virginia 0 (2ot) 2007 - Florida St. 1, VIRGINIA 1 (2ot) 2008 - Virginia 1, FLORIDA ST. 0 2009 - VIRGINIA 1, Florida St. 0 2010 - FLORIDA ST. 0, Virginia 0 (2ot) 2011 - VIRGINIA 1, Florida St. 0 2011 - FLORIDA ST. 0, Virginia 0 (2ot) 2011 - VIRGINIA 4, Florida St. 3 (ot) 2011 - FLORIDA ST. 3, Virginia 0 (NCAA) VIRGINIA TECH
2001 - VIRGINIA 3, Florida St. 2 2001 - Florida St. 0, Virginia 0 (4ot, ACC - Winston-Salem, N.C.) 2002 - Virginia 2, FLORIDA ST. 1 2003 - VIRGINIA 3, Florida St. 2 2004 - Virginia 1, FLORIDA ST. 0 2005 - VIRGINIA 1, Florida St. 0 2005 - Virginia 2, Florida St. 0 (ACC - Cary, N.C.) 2006 - FLORIDA ST. 0, Virginia 0 (2ot) 2007 - Florida St. 1, VIRGINIA 1 (2ot) 2008 - Virginia 1, FLORIDA ST. 0 2009 - VIRGINIA 1, Florida St. 0 2010 - FLORIDA ST. 0, Virginia 0 (2ot) 2011 - FLORIDA ST. 0, Virginia 0 (2ot) 2011 - VIRGINIA 1, Florida St. 3 (ot) 2011 - FLORIDA ST. 0, Virginia 0 (2ot) 2011 - FLORIDA ST. 2, Virginia 1 (ACC - Cary, N.C.) 2011 - FLORIDA ST. 3, Virginia 0 (NCAA) VIRGINIA TECH
2001 - VIRGINIA 3, Florida St. 2 2001 - Florida St. 0, Virginia 0 (4ot, ACC - Winston-Salem, N.C.) 2002 - Virginia 2, FLORIDA ST. 1 2003 - VIRGINIA 3, Florida St. 2 2004 - Virginia 1, FLORIDA ST. 0 2005 - VIRGINIA 1, Florida St. 0 2005 - Virginia 2, Florida St. 0 (ACC - Cary, N.C.) 2006 - FLORIDA ST. 0, Virginia 0 (2ot) 2007 - Florida St. 1, VIRGINIA 1 (2ot) 2008 - Virginia 1, FLORIDA ST. 0 2009 - VIRGINIA 1, Florida St. 0 2010 - FLORIDA ST. 0, Virginia 0 (2ot) 2011 - FLORIDA ST. 0, Virginia 0 (2ot) 2011 - VIRGINIA 4, Florida St. 3 (ot) 2011 - FLORIDA ST. 3, Virginia 1 (ACC - Cary, N.C.) 2011 - FLORIDA ST. 3, Virginia 1 (ACC - Cary, N.C.) 2011 - FLORIDA ST. 3, Virginia 1 (NCAA) VIRGINIA TECH
2001 - VIRGINIA 3, Florida St. 2 2001 - Florida St. 0, Virginia 0 (4ot, ACC - Winston-Salem, N.C.) 2002 - Virginia 2, FLORIDA ST. 1 2003 - VIRGINIA 3, Florida St. 2 2004 - Virginia 1, FLORIDA ST. 0 2005 - VIRGINIA 1, Florida St. 0 2005 - Virginia 2, Florida St. 0 (ACC - Cary, N.C.) 2006 - FLORIDA ST. 0, Virginia 0 (2ot) 2007 - Florida St. 1, VIRGINIA 1 (2ot) 2008 - Virginia 1, FLORIDA ST. 0 2009 - VIRGINIA 1, Florida St. 0 2010 - FLORIDA ST. 0, Virginia 0 (2ot) 2011 - FLORIDA ST. 0, Virginia 0 (2ot) 2011 - VIRGINIA 1, Florida St. 3 (ot) 2011 - FLORIDA ST. 0, Virginia 0 (2ot) 2011 - FLORIDA ST. 2, Virginia 1 (ACC - Cary, N.C.) 2011 - FLORIDA ST. 3, Virginia 0 (NCAA) VIRGINIA TECH
2001 - VIRGINIA 3, Florida St. 2 2001 - Florida St. 0, Virginia 0 (4ot, ACC - Winston-Salem, N.C.) 2002 - Virginia 2, FLORIDA ST. 1 2003 - VIRGINIA 3, Florida St. 2 2004 - Virginia 1, FLORIDA ST. 0 2005 - VIRGINIA 1, Florida St. 0 2005 - Virginia 2, Florida St. 0 (ACC - Cary, N.C.) 2006 - FLORIDA ST. 0, Virginia 0 (2ot) 2007 - Florida St. 1, VIRGINIA 1 (2ot) 2008 - Virginia 1, FLORIDA ST. 0 2009 - VIRGINIA 1, Florida St. 0 2010 - FLORIDA ST. 0, Virginia 0 (2ot) 2011 - FLORIDA ST. 0, Virginia 0 (2ot) 2011 - VIRGINIA 4, Florida St. 3 (ot) 2011 - FLORIDA ST. 3, Virginia 1 (ACC - Cary, N.C.) 2011 - FLORIDA ST. 3, Virginia 1 (ACC - Cary, N.C.) 2011 - FLORIDA ST. 3, Virginia 1 (NCAA) VIRGINIA TECH
2001 - VIRGINIA 3, Florida St. 2 2001 - Florida St. 0, Virginia 0 (4ot, ACC - Winston-Salem, N.C.) 2002 - Virginia 2, FLORIDA ST. 1 2003 - VIRGINIA 3, Florida St. 2 2004 - Virginia 1, FLORIDA ST. 0 2005 - VIRGINIA 1, Florida St. 0 2005 - Virginia 2, Florida St. 0 (ACC - Cary, N.C.) 2006 - FLORIDA ST. 0, Virginia 0 (2ot) 2007 - Florida St. 1, VIRGINIA 1 (2ot) 2008 - Virginia 1, FLORIDA ST. 0 2009 - VIRGINIA 1, Florida St. 0 2010 - FLORIDA ST. 0, Virginia 0 (2ot) 2011 - FLORIDA ST. 0, Virginia 0 (2ot) 2011 - VIRGINIA 4, Florida St. 3 (ot) 2011 - FLORIDA ST. 3, Virginia 1 (ACC - Cary, N.C.) 2011 - FLORIDA ST. 3, Virginia 1 (ACC - Cary, N.C.) 2011 - FLORIDA ST. 3, Virginia 1 (NCAA) VIRGINIA TECH

..... 8-11-4, 6-10-1

WAKE FOREST.....

2009 - FLORIDA ST. 4, Washington St. 1

2010 - Florida St. 1, WASHINGTON ST. 0



GAM.	E APPEARANCES	
100		05.00
100	Katrin Schmidt India Trotter	
97 96	Amanda DaCosta	
96 96	Kelly Rowland	
96 96	Toni Pressley	
95	Becky Edwards	
95	Amber Tollefson	
93	Jez Ratliff	
92	Tori Huster	
90	Teresa Rivera	
GAM	E STARTS	
100	Katrin Schmidt	05-08
96	Kelly Rowland	
95	India Trotter	
94	Amanda DaCosta	
91	Tori Huster	08-11
90	Amber Tollefson	00-03
89	Becky Edwards	06-09
83	Rachel Watkin	97-00
81	Camie Bybee	
81	Sarah Wagenfuhr	
POIN	TS	
111	Tiffany McCarty (46g, 19a)	08-09, 11
102	Cindy Schofield (40g, 22a)	
94	Mami Yamaguchi (32g, 30a)	
78	Sanna Talonen (34g, 10a)	07-08
75	Maren Vik Edvardsen (28g, 19a)	98-01
71	Jessica Price (23g, 25a)	08-09, 11
70	Leah Gallegos (28g, 14a)	02-04
70	Selin Kuralay (29g, 12a)	
69	Camie Bybee (24g, 21a)	
66	India Trotter (24g, 18a)	03-06
GOAl		
46	Tiffany McCarty	
40	Cindy Schofield	
34	Sanna Talonen	07-08
32	Sanna Talonen Mami Yamaguchi	07-08 05-07
32 29	Sanna Talonen	07-08 05-07 05-06
32 29 28	Sanna Talonen	07-08 05-07 05-06 02-04
32 29 28 28	Sanna Talonen	07-08 05-07 05-06 02-04 98-01
32 29 28 28 24	Sanna Talonen	07-08 05-07 05-06 02-04 98-01 01-04
32 29 28 28 24 24	Sanna Talonen	07-08 05-07 05-06 02-04 98-01 01-04 03-06
32 29 28 28 24	Sanna Talonen	07-08 05-07 05-06 02-04 98-01 01-04 03-06
32 29 28 28 24 24 24	Sanna Talonen Mami Yamaguchi Selin Kuralay Leah Gallegos Maren Vik Edvardsen Camie Bybee India Trotter Jessica Price	07-08 05-07 05-06 02-04 98-01 01-04 03-06
32 29 28 28 24 24 23	Sanna Talonen Mami Yamaguchi Selin Kuralay Leah Gallegos Maren Vik Edvardsen Camie Bybee India Trotter Jessica Price	07-08 05-07 05-06 98-01 98-01 03-06 08-09, 11
32 29 28 28 24 24 23 ASSIS 30	Sanna Talonen Mami Yamaguchi Selin Kuralay Leah Gallegos Maren Vik Edvardsen Camie Bybee India Trotter Jessica Price STS Mami Yamaguchi	07-08 05-07 05-06 98-01 98-09, 11
32 29 28 28 24 24 23 ASSIS 30 25	Sanna Talonen Mami Yamaguchi Selin Kuralay Leah Gallegos Maren Vik Edvardsen Camie Bybee India Trotter Jessica Price Mami Yamaguchi Jessica Price	07-08 05-07 05-06 98-01 01-04 03-06 08-09, 11
32 29 28 28 24 24 23 ASSIS 30 25 25	Sanna Talonen Mami Yamaguchi Selin Kuralay Leah Gallegos Maren Vik Edvardsen Camie Bybee India Trotter Jessica Price Mami Yamaguchi Jessica Price Amber Tollefson	07-0805-0705-0698-0101-0403-0608-09, 1105-0708-09, 11
32 29 28 28 24 24 23 ASSIS 30 25 25 24	Sanna Talonen Mami Yamaguchi Selin Kuralay Leah Gallegos Maren Vik Edvardsen Camie Bybee India Trotter Jessica Price Mami Yamaguchi Jessica Price Amber Tollefson Amanda DaCosta	07-0805-0705-0602-0498-0103-0608-09, 1105-0708-09, 1100-03
32 29 28 28 24 24 23 ASSIS 30 25 25 24 22	Sanna Talonen Mami Yamaguchi Selin Kuralay Leah Gallegos Maren Vik Edvardsen Camie Bybee India Trotter Jessica Price Mami Yamaguchi Jessica Price Amber Tollefson Amanda DaCosta Cindy Schofield	07-0805-0705-0602-0498-0103-0608-09, 1105-0708-09, 1100-0307-10
32 29 28 28 24 24 23 ASSIS 30 25 25 24 22 21	Sanna Talonen Mami Yamaguchi Selin Kuralay Leah Gallegos Maren Vik Edvardsen Camie Bybee India Trotter Jessica Price STS Mami Yamaguchi Jessica Price Amber Tollefson Amanda DaCosta Cindy Schofield Camie Bybee	07-0805-0705-0602-0498-0103-0608-09, 1105-0708-09, 1109-0307-1099-02
32 29 28 28 24 24 23 ASSIS 30 25 25 24 22 21 20	Sanna Talonen Mami Yamaguchi Selin Kuralay Leah Gallegos Maren Vik Edvardsen Camie Bybee India Trotter Jessica Price TS Mami Yamaguchi Jessica Price Amber Tollefson Amanda DaCosta Cindy Schofield Camie Bybee Becky Edwards	07-0805-0705-0698-0103-0608-09, 1105-0708-09, 1107-1007-10
32 29 28 28 24 24 23 30 25 25 24 22 21 20 20	Sanna Talonen Mami Yamaguchi Selin Kuralay Leah Gallegos Maren Vik Edvardsen Camie Bybee India Trotter Jessica Price STS Mami Yamaguchi Jessica Price Amber Tollefson Amanda DaCosta Cindy Schofield Camie Bybee Becky Edwards Jez Ratliff	07-0805-0705-0698-0101-0403-0608-09, 1105-0708-09, 1107-1009-0201-04
32 29 28 28 24 24 23 30 25 25 24 22 21 20 20 19	Sanna Talonen Mami Yamaguchi Selin Kuralay Leah Gallegos Maren Vik Edvardsen Camie Bybee India Trotter Jessica Price STS Mami Yamaguchi Jessica Price Amber Tollefson Amanda DaCosta Cindy Schofield Camie Bybee Becky Edwards Jez Ratliff Tori Huster	07-0805-0705-0698-0101-0405-0705-0705-0709-0307-1001-0401-04
32 29 28 28 24 24 23 ASSIS 30 25 25 24 22 21 20 20 19	Sanna Talonen Mami Yamaguchi Selin Kuralay Leah Gallegos Maren Vik Edvardsen Camie Bybee India Trotter Jessica Price STS Mami Yamaguchi Jessica Price Amber Tollefson Amanda DaCosta Cindy Schofield Camie Bybee Becky Edwards Jez Ratliff Tori Huster Tiffany McCarty	07-0805-0705-0698-0101-0403-0608-09, 1100-0307-1099-0206-0901-0408-09, 1101-04
32 29 28 28 24 24 23 ASSIS 30 25 25 24 22 21 20 20 19	Sanna Talonen Mami Yamaguchi Selin Kuralay Leah Gallegos Maren Vik Edvardsen Camie Bybee India Trotter Jessica Price STS Mami Yamaguchi Jessica Price Amber Tollefson Amanda DaCosta Cindy Schofield Camie Bybee Becky Edwards Jez Ratliff Tori Huster Tiffany McCarty Kelly Rowland	07-0805-0705-0698-0101-0403-0608-09, 1100-0307-1099-0201-0406-0908-09, 1106-09
32 29 28 28 24 24 23 ASSIS 30 25 25 24 22 21 20 20 19	Sanna Talonen Mami Yamaguchi Selin Kuralay Leah Gallegos Maren Vik Edvardsen Camie Bybee India Trotter Jessica Price STS Mami Yamaguchi Jessica Price Amber Tollefson Amanda DaCosta Cindy Schofield Camie Bybee Becky Edwards Jez Ratliff Tori Huster Tiffany McCarty	07-0805-0705-0602-0498-0103-0608-09, 1100-0307-1099-0201-0406-0901-0408-09, 1106-09

	E-WINNING GOALS	07.00
12 11	Sanna Talonen Leah Gallegos	07-08
11	Selin Kuralay	05-06
11	Jessica Price0	8-09, 11
11	Cindy Schofield	99-02
9	Tiffany McCarty 0	
8	Amanda DaCosta	
8	Jez Ratliff	
8 8	Kelly RowlandIndia Trotter	
8	Mami Yamaguchi	
	•	05 01
	E-WINNING ASSISTS	00.00
10 10	Amber Tollefson Mami Yamaguchi	00-03 05-07
10	Amanda DaCosta	03-07 07-10
9	Kelly Rowland	03-06
8	Becky Edwards	
8	Jez Ratliff	
8	Maren Vik Edvardsen	98-01
MUL	ΓΙ-GOAL GAMES	
9	Tiffany McCarty 0	8-09, 11
9	Sanna Talonen	
6	Leah Gallegos	
6	Selin Kuralay	05-06
6	Cindy Schofield	99-02
5	Mami Yamaguchi	05-07
SHO		
220	Tiffany McCarty (46 goals)0	8-09, 11
218	Mami Yamaguchi (32 goals)	05-07
207	Cindy Schofield (40 goals)	99-02
202 197	Selin Kuralay (29 goals) Leah Gallegos (28 goals)	05-06
194	India Trotter (24 goals)	02-04
183	Camie Bybee (24 goals)	01-04
161	Tori Huster (20 goals)	08-11
154	Kelly Rowland (17 goals)	03-06
143	Amanda DaCosta (17 goals)	07-10
GOA	LKEEPING (CAREER)	
MINU		
5926	Ali Mims0	
4647	Melissa Juhl	95-98
4449	Erin McNulty	
3968	Kelsey Wys	
3923	Joy McKenzie	01-04
WINS		
46	Ali Mims0	
36	Erin McNulty	07-09
32	Kelsey Wys	10-11
26 26	Joy McKenzieMelissa Juhl	01-04 95-98
20	Nenssa juni	75-70
SAVE		
297	Melissa Juhl (120 GA)	
235 204	Ali Mims (61 GA)0: Sarah Crawford (50 GA)	1, 04-00
204 176	Jamie Gurtov (69 GA)	
164	Kerry York (58 GA)	
CITTI	FOLITE	
	TOUTS	1 04 04
21.5 20.0	Ali Mims0 Kelsey Wys	
13.5	Joy McKenzie	01-04
13.0	Melissa Juhl	95-98
13.0	Erin McNulty	07-09

GOAL	S AGAINST AVERAGE	
0.70	Kate Milstead (17 GA, 2199 min) 07-	ΩQ
0.88	Kesley Wys (39 GA, 3968 min)10	-11
0.91	Erin McNulty (45 GA, 4449 min) 07-	
0.93	Ali Mims (61 GA, 5926 min)01, 04	-06
1.06	Joy McKenzie (46 GA, 3923 min) 01-	-04
1100	Joy 1.10110111110 (10 011, 3, 25 11111)	٠.
START	T'S	
61	Ali Mims01, 04-	-06
57	Melissa Juhl	-98
52	Erin McNulty	
45	Kelsey Wys10	
41	Joy McKenzie01-	-04
41	Kerry York01-	-04
	,	
INDI	VIDUAL SEASON RECORDS	•
		•
POIN'	TS	
66	Mami Yamaguchi (24g, 18a)20	07
42	Tiffany McCarty (18g, 10a)20	
	1 in B: (1(10)	,,,,
42	Jessica Price (16g, 10a)20	
42	Cindy Schofield (17g, 8a)20	
42	Sanna Talonen (18g, 6a)20	007
41	Selin Kuralay (16g, 9a)20	005
41	Tiffany McCarty (17g, 7a)	
39	Leah Gallegos (18g, 3a)20	
36	Cindy Schofield (15g, 6a)20	
36	Sanna Talonen (16g, 4a)20	800
	, , ,	
GOAL	C	
24	Mami Yamaguchi	
18	Leah Gallegos20	03
18	Tiffany McCarty20)11
18	Sanna Talonen	007
17	Tiffany McCarty	
17	Cindy Schofield	
16	Selin Kuralay20	05
16	Jessica Price 20	09
16	Sanna Talonen	
15	Cindy Schofield	
13	Chidy Schoneid20	102
ASSIS	TS	
18	Mami Yamaguchi20	07
11	Amber Tollefson20	
10	Jessica Price)09
10	Katrin Schmidt20	07
10	Julia Schnugg20	003
10	Maren Vik Edvardsen20	
		/01
9	Six tied with 9 - last: Jessica Price (2011)	
SHOT	S ATTEMPTED	
109	Leah Gallegos (18 goals)20	003
108	Selin Kuralay (13 goals)20	
108	Mami Yamaguchi (24 goals)20	
94	Selin Kuralay (16 goals)20	
80	Tiffany McCarty (18 goals)20)11
75	Cindy Schofield (15 goals)20	002
73	Camie Bybee (8 goals)20	
73	Tiffany McCarty (11 goals) 20	
69	Kelly Rowland (5 goals)20	
69	Cindy Schofield (17 goals)20	001
	· · · · · · · · · · · · · · · · · · ·	
SHOT	S ON GOAL	
		002
60	Leah Gallegos (18 goals)20	
50	Mami Yamaguchi (24 goals)20	
49	Tiffany McCarty (18 goals)20	011
48	Tiffany McCarty (17 goals) 20	
47	Cindy Schofield (15 goals)20	
42	Cindy Schofield (17 goals)20	
39	Selin Kuralay (16 goals)20	
39	Tiffany McCarty (11 goals) 20	800
38	Selin Kuralay (13 goals) 20	



	E-WINNING GOALS
8	Jessica Price
7	Leah Gallegos
6 6	Selin Kuralay 2005
6	Kelley Poole 1996
6	Cindy Schofield
0	Sanna Taionen2007 & 2008
	E-WINNING ASSISTS
5	Becky Edwards 2006
5	Amber Tollefson 2002
4	Amanda DaCosta2008
4	Jessica Price2011
4	Kelly Rowland
4	Lauren Switzer 2009
4	Maren Vik Edvardsen2000 & 2001
4	Mami Yamaguchi
MUL	ΓI-GOAL GAMES
5	Leah Gallegos2003
5	Selin Kuralay2005
5	Sanna Talonen
5	Mami Yamaguchi2007
4	Tiffany McCarty2009
4	Jessica Price
4	Sanna Talonen2008
GOA MINU	LKEEPING (SEASON) JTES
235	5:28 Ali Mims2006
230	9:43 Erin McNulty2007
227	3:02 Sarah Crawford2000
218	8:58 Ali Mims2005
213	9:29 Erin McNulty2009
5AVE 155 139	S Melissa Juhl
108	Jamie Gurtov
98	Kerry York2002
91	Kelsey Wys2010
SHUT	TOUTS
12.0	
11.0	Ali Mims2006
10.0	Kate Milstead2008
8.0	Erin McNulty
8.0	Ali Mims2005
8.0	Kelsey Wys2011
CONS	SECUTIVE SHUTOUT MINUTES
739	:22 Joy McKenzie2003
469	
452	:42 Ali Mims2005
449	
388	200 Sarah Crawford2000
(minim	LS AGAINST AVERAGE um 1000 minutes) Ali Mims (17 GA, 2355 min)2006
0.65	
0.68	Kate Milstead (15 GA, 1992 min)2008
0.76	Kelsey Wys (22 GA, 2004 min)
0.88	Erin McNulty (21 GA, 2139 min)2009 Ali Mims (22 GA, 2189 min)2005
	T WINS
19	Ali Mims2005
12	
18	Ali Mims2006
	Ali Mims
18	

MOST	ΓLOSSES
12	Melissa Juhl
11	Jamie Gurtov
10	Melissa Juhl 1995
	5
8	Sarah Crawford
7	Melissa Juhl1996
MOST	TTIES
4	
	Ali Mims
3	Jamie Gurtov
3	Joy McKenzie2004
3	Erin McNulty2007
3	Kate Milstead2008
3	Kerry York
	, i j
EDEC	SHMAN RECORDS
SHOT	S
73	Tiffany McCarty2008
68	Sanna Talonen 2007
64	Leah Gallegos
62	Emma Breland 2000
53	
53	Julia Schnugg
POIN	TS
42	Sanna Talonen
31	Emma Breland
28	Tiffany McCarty2008
27	Camie Bybee
24	Kasey McCall
4	Rasey McCall1990
GOAI	LS
18	Sanna Talonen
12	Emma Breland
11	Tiffany McCarty
10	Camie Bybee
9	Kasey McCall1996
ASSIS	
10	Julia Schnugg2003
9	Amanda DaCosta2007
8	Becky Edwards
8	Mami Yamaguchi2005
7	Emma Breland
7	
	Camie Bybee
7	Leah Gallegos2002
GAMI	E-WINNING GOALS
6	Sanna Talonen 2007
5	Emma Breland
3	Camie Bybee
	Amanda DaCosta2007
3	
3	Leah Gallegos2002
GAM	E-WINNING ASSISTS
5	Becky Edwards2006
4	Mami Yamaguchi2005
3	Leah Gallegos 2002
3	Jez Ratliff
3	Casey Short
3	Sanna Talonen
GOA	LKEEPING
WINS	
18	
16	Erin McNulty
	Kelsey Wys
8	Ali Mims
7	Kerry York2001

201	LS AGAINST AVERAGE
	LJ AGAINJI AVERAGE
0.76	Kelsey Wys2010
0.94	Erin McNulty
1.59	Ali Mims2001
1.67	Kerry York2001
	•
ни	TOUTS
12.0	Kelsey Wys2010
8.0	Erin McNulty2007
3.0	Kerry York2001
2.5	Ali Mims2001
SAVE	C
	-
155	Melissa Juhl
91	Kelsey Wys2010
84	Erin McNulty2007
62	Ali Mims2001
54	Kerry York2001
7 4 12	EED DECODDS (+ cc c++rc)
	EER RECORDS (ACC GAMES)
POIN	ITS
48	Tiffany McCarty (19g, 10a) 08-09, 11
26	
	Cindy Schofield (11g, 4a)
26	Sanna Talonen (12g, 2a)
24	Mami Yamaguchi (9g, 6a) 05-07
24	Tori Huster (9g, 6a)
	(0) 9
7041	I C
GOAl	
19	Tiffany McCarty 08-09, 11
12	Sanna Talonen 07-08
11	Cindy Schofield 99-02
10	Selin Kuralay
9	Janice Cayman
9	Tori Huster
9	Mami Yamaguchi
CCIO	er.c
ASSIS	
ASSIS	Tiffany McCarty 08-09, 11
10 10	Tiffany McCarty
10 10 8	Tiffany McCarty 08-09, 11 Casey Short 08-10 Becky Edwards 06-09
10 10 8 7	Tiffany McCarty 08-09, 11 Casey Short 08-10 Becky Edwards 06-09 Rachel Lim 07-10
10 10 8 7 7	Tiffany McCarty 08-09, 11 Casey Short 08-10 Becky Edwards 06-09 Rachel Lim 07-10 Jessica Price 08-09, 11
10 10 8 7	Tiffany McCarty 08-09, 11 Casey Short 08-10 Becky Edwards 06-09 Rachel Lim 07-10
10 10 8 7 7	Tiffany McCarty 08-09, 11 Casey Short 08-10 Becky Edwards 06-09 Rachel Lim 07-10 Jessica Price 08-09, 11
10 10 8 7 7 7	Tiffany McCarty 08-09, 11 Casey Short 08-10 Becky Edwards 06-09 Rachel Lim 07-10 Jessica Price 08-09, 11 Amber Tollefson 00-03
10 10 8 7 7 7	Tiffany McCarty 08-09, 11 Casey Short 08-10 Becky Edwards 06-09 Rachel Lim 07-10 Jessica Price 08-09, 11 Amber Tollefson 00-03 E-WINNING GOALS
10 10 8 7 7 7 7	Tiffany McCarty 08-09, 11 Casey Short 08-10 Becky Edwards 06-09 Rachel Lim 07-10 Jessica Price 08-09, 11 Amber Tollefson 00-03 E-WINNING GOALS Mami Yamaguchi 05-07
10 10 8 7 7 7 7	Tiffany McCarty 08-09, 11 Casey Short 08-10 Becky Edwards 06-09 Rachel Lim 07-10 Jessica Price 08-09, 11 Amber Tollefson 00-03 E-WINNING GOALS Mami Yamaguchi 05-07 Selin Kuralav 05-06
10 10 8 7 7 7 6 4 4	Tiffany McCarty 08-09, 11 Casey Short 08-10 Becky Edwards 06-09 Rachel Lim 07-10 Jessica Price 08-09, 11 Amber Tollefson 00-03 E-WINNING GOALS Mami Yamaguchi 05-07 Selin Kuralay 05-06 Tiffany McCarty 08-09, 11
10 10 8 7 7 7 7	Tiffany McCarty 08-09, 11 Casey Short 08-10 Becky Edwards 06-09 Rachel Lim 07-10 Jessica Price 08-09, 11 Amber Tollefson 00-03 E-WINNING GOALS Mami Yamaguchi 05-07 Selin Kuralav 05-06
10 10 8 7 7 7 6 4 4	Tiffany McCarty 08-09, 11 Casey Short 08-10 Becky Edwards 06-09 Rachel Lim 07-10 Jessica Price 08-09, 11 Amber Tollefson 00-03 E-WINNING GOALS Mami Yamaguchi 05-07 Selin Kuralay 05-06 Tiffany McCarty 08-09, 11
10 10 8 7 7 7 7 GAM :	Tiffany McCarty 08-09, 11 Casey Short 08-10 Becky Edwards 06-09 Rachel Lim 07-10 Jessica Price 08-09, 11 Amber Tollefson 00-03 E-WINNING GOALS Mami Yamaguchi 05-07 Selin Kuralay 05-06 Tiffany McCarty 08-09, 11 Sanna Talonen 07-08 Amanda DaCosta 07-10
10 10 8 7 7 7 7 GAM 6 4 4 4 3 3	Tiffany McCarty 08-09, 11 Casey Short 08-10 Becky Edwards 06-09 Rachel Lim 07-10 Jessica Price 08-09, 11 Amber Tollefson 00-03 E-WINNING GOALS Mami Yamaguchi 05-07 Selin Kuralay 05-06 Tiffany McCarty 08-09, 11 Sanna Talonen 07-08 Amanda DaCosta 07-10 Ines Jaurena 09-11
10 10 8 7 7 7 7 6 4 4 4 3 3 3	Tiffany McCarty 08-09, 11 Casey Short 08-10 Becky Edwards 06-09 Rachel Lim 07-10 Jessica Price 08-09, 11 Amber Tollefson 00-03 E-WINNING GOALS Mami Yamaguchi 05-07 Selin Kuralay 05-06 Tiffany McCarty 08-09, 11 Sanna Talonen 07-08 Amanda DaCosta 07-10 Ines Jaurena 09-11 Jessica Price 08-09, 11
10 10 8 7 7 7 7 6 4 4 4 3 3 3 3	Tiffany McCarty 08-09, 11 Casey Short 08-10 Becky Edwards 06-09 Rachel Lim 07-10 Jessica Price 08-09, 11 Amber Tollefson 00-03 E-WINNING GOALS Mami Yamaguchi 05-07 Selin Kuralay 05-06 Tiffany McCarty 08-09, 11 Sanna Talonen 07-08 Amanda DaCosta 07-10 Ines Jaurena 09-11 Jessica Price 08-09, 11 Jez Ratliff 01-04
10 10 8 7 7 7 7 6 4 4 4 3 3 3	Tiffany McCarty 08-09, 11 Casey Short 08-10 Becky Edwards 06-09 Rachel Lim 07-10 Jessica Price 08-09, 11 Amber Tollefson 00-03 E-WINNING GOALS Mami Yamaguchi 05-07 Selin Kuralay 05-06 Tiffany McCarty 08-09, 11 Sanna Talonen 07-08 Amanda DaCosta 07-10 Ines Jaurena 09-11 Jessica Price 08-09, 11
10 10 8 7 7 7 7 6 4 4 4 3 3 3 3	Tiffany McCarty 08-09, 11 Casey Short 08-10 Becky Edwards 06-09 Rachel Lim 07-10 Jessica Price 08-09, 11 Amber Tollefson 00-03 E-WINNING GOALS Mami Yamaguchi 05-07 Selin Kuralay 05-06 Tiffany McCarty 08-09, 11 Sanna Talonen 07-08 Amanda DaCosta 07-10 Ines Jaurena 09-11 Jessica Price 08-09, 11 Jez Ratliff 01-04
10 10 8 7 7 7 7 6 4 4 4 3 3 3 3 3	Tiffany McCarty 08-09, 11 Casey Short 08-10 Becky Edwards 06-09 Rachel Lim 07-10 Jessica Price 08-09, 11 Amber Tollefson 00-03 E-WINNING GOALS Mami Yamaguchi 05-07 Selin Kuralay 05-06 Tiffany McCarty 08-09, 11 Sanna Talonen 07-08 Amanda DaCosta 07-10 Ines Jaurena 09-11 Jessica Price 08-09, 11 Jez Ratliff 01-04 Amber Tollefson 00-03 India Trotter 03-06
10 10 8 7 7 7 7 6 4 4 4 3 3 3 3 3 3	Tiffany McCarty 08-09, 11 Casey Short 08-10 Becky Edwards 06-09 Rachel Lim 07-10 Jessica Price 08-09, 11 Amber Tollefson 00-03 E-WINNING GOALS Mami Yamaguchi 05-07 Selin Kuralay 05-06 Tiffany McCarty 08-09, 11 Sanna Talonen 07-08 Amanda DaCosta 07-10 Ines Jaurena 09-11 Jessica Price 08-09, 11 Jez Ratliff 01-04 Amber Tollefson 00-03
10 10 8 7 7 7 7 3 3 4 4 4 3 3 3 3 3 3 3 3 3	Tiffany McCarty 08-09, 11 Casey Short 08-10 Becky Edwards 06-09 Rachel Lim 07-10 Jessica Price 08-09, 11 Amber Tollefson 00-03 E-WINNING GOALS Mami Yamaguchi 05-07 Selin Kuralay 05-06 Tiffany McCarty 08-09, 11 Sanna Talonen 07-08 Amanda DaCosta 07-10 Ines Jaurena 09-11 Jessica Price 08-09, 11 Jez Ratliff 01-04 Amber Tollefson 00-03 India Trotter 03-06 Jez Ratliff 01-04
10 10 8 7 7 7 7 5 AM 6 4 4 4 3 3 3 3 3 3 3 3 3	Tiffany McCarty 08-09, 11 Casey Short 08-10 Becky Edwards 06-09 Rachel Lim 07-10 Jessica Price 08-09, 11 Amber Tollefson 00-03 E-WINNING GOALS Mami Yamaguchi 05-07 Selin Kuralay 05-06 Tiffany McCarty 08-09, 11 Sanna Talonen 07-08 Amanda DaCosta 07-10 Ines Jaurena 09-11 Jessica Price 08-09, 11 Jez Ratliff 01-04 Amber Tollefson 00-03 India Trotter 03-06 Jez Ratliff 01-04 FI-GOAL GAMES
10 10 8 7 7 7 7 5AM 6 4 4 4 3 3 3 3 3 3 3 3 3 3	Tiffany McCarty 08-09, 11 Casey Short 08-10 Becky Edwards 06-09 Rachel Lim 07-10 Jessica Price 08-09, 11 Amber Tollefson 00-03 E-WINNING GOALS Mami Yamaguchi 05-07 Selin Kuralay 05-06 Tiffany McCarty 08-09, 11 Sanna Talonen 07-08 Amanda DaCosta 07-10 Ines Jaurena 09-11 Jez Ratliff 01-04 Amber Tollefson 00-03 India Trotter 03-06 Jez Ratliff 01-04 FI-GOAL GAMES Tiffany McCarty 08-09, 11
10 10 8 7 7 7 7 5 AM 6 4 4 4 3 3 3 3 3 3 3 3 3	Tiffany McCarty 08-09, 11 Casey Short 08-10 Becky Edwards 06-09 Rachel Lim 07-10 Jessica Price 08-09, 11 Amber Tollefson 00-03 E-WINNING GOALS Mami Yamaguchi 05-07 Selin Kuralay 05-06 Tiffany McCarty 08-09, 11 Sanna Talonen 07-08 Amanda DaCosta 07-10 Ines Jaurena 09-11 Jessica Price 08-09, 11 Jez Ratliff 01-04 Amber Tollefson 00-03 India Trotter 03-06 Jez Ratliff 01-04 FI-GOAL GAMES
10 10 8 7 7 7 7 5AM 6 4 4 4 3 3 3 3 3 3 3 3 3 3	Tiffany McCarty 08-09, 11 Casey Short 08-10 Becky Edwards 06-09 Rachel Lim 07-10 Jessica Price 08-09, 11 Amber Tollefson 00-03 E-WINNING GOALS Mami Yamaguchi 05-07 Selin Kuralay 05-06 Tiffany McCarty 08-09, 11 Sanna Talonen 07-08 Amanda DaCosta 07-10 Ines Jaurena 09-11 Jez Ratliff 01-04 Amber Tollefson 00-03 India Trotter 03-06 Jez Ratliff 01-04 FI-GOAL GAMES Tiffany McCarty 08-09, 11 Janice Cayman 10-11
10 10 8 7 7 7 7 6 4 4 4 4 3 3 3 3 3 3 3 3 3 4 4 4 4 2 2 4 4 4 4	Tiffany McCarty 08-09, 11 Casey Short 08-10 Becky Edwards 06-09 Rachel Lim 07-10 Jessica Price 08-09, 11 Amber Tollefson 00-03 E-WINNING GOALS Mami Yamaguchi 05-07 Selin Kuralay 05-06 Tiffany McCarty 08-09, 11 Sanna Talonen 07-08 Amanda DaCosta 07-10 Ines Jaurena 09-11 Jez Ratliff 01-04 Amber Tollefson 00-03 India Trotter 03-06 Jez Ratliff 01-04 VI-GOAL GAMES Tiffany McCarty 08-09, 11 Janice Cayman 10-11 Leah Gallegos 02-03
10 10 8 7 7 7 7 3 3 3 3 3 3 3 3 3 3 4 4 4 2 2 2 2 2	Tiffany McCarty 08-09, 11 Casey Short 08-10 Becky Edwards 06-09 Rachel Lim 07-10 Jessica Price 08-09, 11 Amber Tollefson 00-03 E-WINNING GOALS Mami Yamaguchi 05-07 Selin Kuralay 05-06 Tiffany McCarty 08-09, 11 Sanna Talonen 07-08 Amanda DaCosta 07-10 Ines Jaurena 09-11 Jessica Price 08-09, 11 Jez Ratliff 01-04 Amber Tollefson 00-03 India Trotter 03-06 Jez Ratliff 01-04 FI-GOAL GAMES Tiffany McCarty 08-09, 11 Janice Cayman 10-11 Leah Gallegos 02-03 Selin Kuralay 05-06
10 10 8 7 7 7 7 3 3 3 3 3 3 3 3 3 3 4 4 4 2 2 2 2 2 2 2	Tiffany McCarty 08-09, 11 Casey Short 08-10 Becky Edwards 06-09 Rachel Lim 07-10 Jessica Price 08-09, 11 Amber Tollefson 00-03 E-WINNING GOALS Mami Yamaguchi 05-07 Selin Kuralay 05-06 Tiffany McCarty 08-09, 11 Sanna Talonen 07-08 Amanda DaCosta 07-10 Ines Jaurena 09-11 Jesica Price 08-09, 11 Jez Ratliff 01-04 Amber Tollefson 00-03 India Trotter 03-06 Jez Ratliff 01-04 FI-GOAL GAMES Tiffany McCarty 08-09, 11 Janice Cayman 10-11 Leah Gallegos 02-03 Selin Kuralay 05-06 Sanna Talonen 07-08
10 10 8 7 7 7 7 3 3 3 3 3 3 3 3 3 3 4 4 4 2 2 2 2 2	Tiffany McCarty 08-09, 11 Casey Short 08-10 Becky Edwards 06-09 Rachel Lim 07-10 Jessica Price 08-09, 11 Amber Tollefson 00-03 E-WINNING GOALS Mami Yamaguchi 05-07 Selin Kuralay 05-06 Tiffany McCarty 08-09, 11 Sanna Talonen 07-08 Amanda DaCosta 07-10 Ines Jaurena 09-11 Jessica Price 08-09, 11 Jez Ratliff 01-04 Amber Tollefson 00-03 India Trotter 03-06 Jez Ratliff 01-04 FI-GOAL GAMES Tiffany McCarty 08-09, 11 Janice Cayman 10-11 Leah Gallegos 02-03 Selin Kuralay 05-06
10 10 8 7 7 7 7 5AM 6 4 4 4 3 3 3 3 3 3 3 3 3 3 3 3 3 3 3 4 4 4 2 2 2 2	Tiffany McCarty 08-09, 11 Casey Short 08-10 Becky Edwards 06-09 Rachel Lim 07-10 Jessica Price 08-09, 11 Amber Tollefson 00-03 E-WINNING GOALS Mami Yamaguchi 05-07 Selin Kuralay 05-06 Tiffany McCarty 08-09, 11 Sanna Talonen 07-08 Amanda DaCosta 07-10 Ines Jaurena 09-11 Jessica Price 08-09, 11 Jez Ratliff 01-04 Amber Tollefson 00-03 India Trotter 03-06 Jez Ratliff 01-04 FI-GOAL GAMES Tiffany McCarty 08-09, 11 Janice Cayman 10-11 Leah Gallegos 02-03 Selin Kuralay 05-06 Sanna Talonen 07-08 Amber Tollefson 00-03
10 10 8 7 7 7 7 5AM 6 4 4 4 3 3 3 3 3 3 3 3 3 3 3 3 3 3 3 4 4 4 2 2 2 2	Tiffany McCarty 08-09, 11 Casey Short 08-10 Becky Edwards 06-09 Rachel Lim 07-10 Jessica Price 08-09, 11 Amber Tollefson 00-03 E-WINNING GOALS Mami Yamaguchi 05-07 Selin Kuralay 05-06 Tiffany McCarty 08-09, 11 Sanna Talonen 07-08 Amanda DaCosta 07-10 Ines Jaurena 09-11 Jessica Price 08-09, 11 Jez Ratliff 01-04 Amber Tollefson 00-03 India Trotter 03-06 Jez Ratliff 01-04 FI-GOAL GAMES Tiffany McCarty 08-09, 11 Janice Cayman 10-11 Leah Gallegos 02-03 Selin Kuralay 05-06 Sanna Talonen 07-08 Amber Tollefson 00-03
10 10 8 7 7 7 7 5AM 4 4 4 3 3 3 3 3 3 3 3 3 3 3 3 3 3 3 3	Tiffany McCarty 08-09, 11 Casey Short 08-10 Becky Edwards 06-09 Rachel Lim 07-10 Jessica Price 08-09, 11 Amber Tollefson 00-03 E-WINNING GOALS Mami Yamaguchi 05-07 Selin Kuralay 05-06 Tiffany McCarty 08-09, 11 Sanna Talonen 07-08 Amanda DaCosta 07-10 Ines Jaurena 09-11 Jessica Price 08-09, 11 Jez Ratliff 01-04 Amber Tollefson 00-03 India Trotter 03-06 Jez Ratliff 01-04 FI-GOAL GAMES Tiffany McCarty 08-09, 11 Janice Cayman 10-11 Leah Gallegos 02-03 Selin Kuralay 05-06 Sanna Talonen 07-08 Amber Tollefson 00-03
10 10 8 7 7 7 7 6 6 4 4 4 3 3 3 3 3 3 3 3 3 3 3 3 3 3 3	Tiffany McCarty 08-09, 11 Casey Short 08-10 Becky Edwards 06-09 Rachel Lim 07-10 Jessica Price 08-09, 11 Amber Tollefson 00-03 E-WINNING GOALS Mami Yamaguchi 05-07 Selin Kuralay 05-06 Tiffany McCarty 08-09, 11 Sanna Talonen 07-08 Amanda DaCosta 07-10 Ines Jaurena 09-11 Jessica Price 08-09, 11 Jez Ratliff 01-04 Amber Tollefson 00-03 India Trotter 03-06 Jez Ratliff 01-04 FI-GOAL GAMES Tiffany McCarty 08-09, 11 Janice Cayman 10-11 Leah Gallegos 02-03 Selin Kuralay 05-06 Sanna Talonen 07-08 Amber Tollefson 00-03 TS Tiffany McCarty 08-09, 11
10 10 8 7 7 7 7 5AM 6 4 4 4 3 3 3 3 3 3 3 3 3 3 3 3 3 3 3 3	Tiffany McCarty 08-09, 11 Casey Short 08-10 Becky Edwards 06-09 Rachel Lim 07-10 Jessica Price 08-09, 11 Amber Tollefson 00-03 E-WINNING GOALS Mami Yamaguchi 05-07 Selin Kuralay 05-06 Tiffany McCarty 08-09, 11 Sanna Talonen 07-08 Amanda DaCosta 07-10 Ines Jaurena 09-11 Jessica Price 08-09, 11 Jez Ratliff 01-04 Amber Tollefson 00-03 India Trotter 03-06 Jez Ratliff 01-04 FI-GOAL GAMES Tiffany McCarty 08-09, 11 Janice Cayman 10-11 Leah Gallegos 02-03 Selin Kuralay 05-06 Sanna Talonen 07-08 Amber Tollefson 00-03 TS Tiffany McCarty 08-09, 11 Selin Kuralay 05-06
10 10 8 7 7 7 7 6 6 4 4 4 3 3 3 3 3 3 3 3 3 3 3 3 3 3 3	Tiffany McCarty 08-09, 11 Casey Short 08-10 Becky Edwards 06-09 Rachel Lim 07-10 Jessica Price 08-09, 11 Amber Tollefson 00-03 E-WINNING GOALS Mami Yamaguchi 05-07 Selin Kuralay 05-06 Tiffany McCarty 08-09, 11 Sanna Talonen 07-08 Amanda DaCosta 07-10 Ines Jaurena 09-11 Jessica Price 08-09, 11 Jez Ratliff 01-04 Amber Tollefson 00-03 India Trotter 03-06 Jez Ratliff 01-04 FI-GOAL GAMES Tiffany McCarty 08-09, 11 Janice Cayman 10-11 Leah Gallegos 02-03 Selin Kuralay 05-06 Sanna Talonen 07-08 Amber Tollefson 00-03 TS Tiffany McCarty 08-09, 11



GOA WINS	
15	Ali Mims01, 04-06
13	Erin McNulty
11	Kelsey Wys
9 8	Joy McKenzie
8	Kate Milstead 07-08
	TOUTS
8 7	Kelsey Wys 10-11 Joy McKenzie 01-04
7	Ali Mims
5	Erin McNulty
5	Kate Milstead
SAVE	S
95	Melissa Juhl
81	Ali Mims
73	Sarah Crawford
66 63	Jamie Gurtov
0.5	Eilii McNuity
	SECUTIVE SHUTOUT MINUTES
532:2	
469:0	
376:2 363:4	
286:5	
200.3	3 Reisey wys2010
(ACC POIN	
20	Tiffany McCarty (8g, 4a) 2009
19 17	Sanna Talonen (9g, 1a)2008 Tiffany McCarty (7g, 3a)2011
15	Mami Yamaguchi (6g, 3a)2017
15	Janice Cayman (6g, 3a)2010
GOAI	
9	Sanna Talonen 2008
8 7	Tiffany McCarty
6	Janice Cayman
6	Cindy Schofield 2002
6	Mami Yamaguchi2007
	E-WINNING GOALS
4	Mami Yamaguchi
3 3	Selin Kuralay
3	Jessica Price 2009 Sanna Talonen 2008
2	Amanda DaCosta
2	
	Ines Jaurena
2	Ines Jaurena
2	Tiffany McCarty2011 Julia Schnugg2004
	Tiffany McCarty2011
2 2 ASSIS	Tiffany McCarty 2011 Julia Schnugg 2004 Amber Tollefson 2001
2 2 ASSIS 5	Tiffany McCarty. 2011 Julia Schnugg. 2004 Amber Tollefson 2001 STS Casey Short 2008
2 2 ASSIS 5 5	Tiffany McCarty 2011 Julia Schnugg 2004 Amber Tollefson 2001 STS Casey Short 2008 Sarah Wagenfuhr 2008
2 2 ASSIS 5 5 4	Tiffany McCarty 2011 Julia Schnugg 2004 Amber Tollefson 2001 STS Casey Short 2008 Sarah Wagenfuhr 2008 Jamia Fields 2011
2 2 ASSIS 5 5	Tiffany McCarty 2011 Julia Schnugg 2004 Amber Tollefson 2001 STS Casey Short 2008 Sarah Wagenfuhr 2008
2 2 2 ASSIS 5 5 4 4	Tiffany McCarty 2011 Julia Schnugg 2004 Amber Tollefson 2001 STS 2008 Sarah Wagenfuhr 2008 Jamia Fields 2011 Tiffany McCarty 2009 Teresa Rivera 2005 India Trotter 2005
2 2 2 ASSIS 5 5 4 4 4	Tiffany McCarty 2011 Julia Schnugg 2004 Amber Tollefson 2001 STS 2008 Casey Short 2008 Sarah Wagenfuhr 2008 Jamia Fields 2011 Tiffany McCarty 2009 Teresa Rivera 2005
2 2 2 ASSIS 5 5 4 4 4 4 4	Tiffany McCarty 2011 Julia Schnugg 2004 Amber Tollefson 2001 STS Casey Short 2008 Sarah Wagenfuhr 2008 Jamia Fields 2011 Tiffany McCarty 2009 Teresa Rivera 2005 India Trotter 2005 Amber Tollefson 2001
2 2 2 ASSIS 5 5 4 4 4 4 4 4 4 SHUT 6	Tiffany McCarty 2011 Julia Schnugg 2004 Amber Tollefson 2001 STS 2008 Casey Short 2008 Sarah Wagenfuhr 2008 Jamia Fields 2011 Tiffany McCarty 2009 Teresa Rivera 2005 India Trotter 2005 Amber Tollefson 2001 TOUTS Kelsey Wys 2010
2 2 2 ASSIS 5 5 4 4 4 4 4 5 SHUT 6 5	Tiffany McCarty 2011 Julia Schnugg 2004 Amber Tollefson 2001 STS 2008 Casey Short 2008 Sarah Wagenfuhr 2008 Jamia Fields 2011 Tiffany McCarty 2009 Teresa Rivera 2005 India Trotter 2001 Amber Tollefson 2001 TOUTS Kelsey Wys 2010 Kate Milstead 2008
2 2 2 ASSIS 5 5 4 4 4 4 4 4 4 SHUT 6 5 5 5	Tiffany McCarty 2011 Julia Schnugg 2004 Amber Tollefson 2001 STS 2008 Casey Short 2008 Sarah Wagenfuhr 2008 Jamia Fields 2011 Tiffany McCarty 2009 Teresa Rivera 2005 India Trotter 2001 Amber Tollefson 2001 FOUTS Kelsey Wys 2010 Kate Milstead 2008 Ali Mims 2006
2 2 2 ASSIS 5 5 4 4 4 4 4 5 SHUT 6 5	Tiffany McCarty 2011 Julia Schnugg 2004 Amber Tollefson 2001 STS 2008 Casey Short 2008 Sarah Wagenfuhr 2008 Jamia Fields 2011 Tiffany McCarty 2009 Teresa Rivera 2005 India Trotter 2001 Amber Tollefson 2001 TOUTS Kelsey Wys 2010 Kate Milstead 2008

CAREER RECORDS (NCAA TOURNAMENT GAMES) POINTS	
22	Sanna Talonen (10g, 2a)
17	India Trotter (8g, 1a)
16	Mami Yamaguchi (4g, 8a) 05-07
14	Jessica Price (5g, 4a) 08-09, 11
13	Kelly Rowland (5g, 3a)03-06
13	Katrin Schmidt (3g, 7a)05-08
GOAI	LS
10	Sanna Talonen 07-08
8	India Trotter
5	Jessica Price
5	Kelly Rowland
4	Camie Bybee
4	Tiffany McCarty 08-09, 11
4	Mami Yamaguchi 05-07
ASSIS	STS
8	Mami Yamaguchi 05-07
7	Katrin Schmidt
6	Amanda DaCosta07-10
5	Jez Ratliff01-04
5	Lauren Switzer07-09
GAM	E-WINNING GOALS
4	Jessica Price
4	India Trotter
3	Sanna Talonen
2	Leah Gallegos
2	Kelly Rowland
2	Cindy Schofield 99-02
GAM 3	E-WINNING ASSISTS Katrin Schmidt
3	Amanda DaCosta07-10
3	Selin Kuralay05-06
2	Leah Gallegos02-04
2	Tiffany McCarty 08-09, 11
2	Jessica Price
2	Jez Ratliff
2	Sanna Talonen
2	Amber Tollefson
_	
	RTIME GOALS
2	Leah Gallegos02-04
1	Jessica Price 08-09, 11
1	Sanna Talonen
	ΓI-GOAL GAMES
3	Sanna Talonen 07-08
1	Camie Bybee
1	Jessica Price 08-09, 11
1	Katrin Schmidt05-07
1	Casey Short 08-10
1	India Trotter
1	Kirsten van de Ven
SHOT	rs
39	Tiffany McCarty 08-09, 11
37	India Trotter
37	Mami Yamaguchi 05-07
36	Sanna Talonen
31	Tori Huster
31	Kelly Rowland
	,

(NCAA TOURNAMENT GAMES) WINS Ali Mims.....01, 04-06 Kelsey Wys 10-11 Joy McKenzie 01-04 Kate Milstead 07-08 **SHUTOUTS** 5 Kelsey Wys10-11 Joy McKenzie 01-04 Kate Milstead 07-08 Ali Mims......01, 04-06 2 Kerry York......01-03

Kelsey Wys10-11

CAREER GOALKEEPING

Bold = Returning Player

SAVES

31



Y E A	KLY LEADERS
1995	Lauren Lynch38
1996	Kelley Poole
1997	Jill Ford31
1998	Jill Ford44
1999	Marte Vik Edvardsen
2000	Emma Breland 62 Cindy Schofield 69
2001 2002	Cindy Schofield
2002	Leah Gallegos 109
2004	Julia Schnugg
2005	Selin Kuralay94
2006	Selin Kuralay
2007	Mami Yamaguchi
2008 2009	Tiffany McCarty
2010	Tori Huster
2011	Tiffany McCarty80
GOA	
1995	Alex Osorio/Lauren Lynch6
1996 1997	Kelley Poole
1998	Maren Vik Edvardsen8
1999	Maren Vik Edvardsen
2000	Emma Breland
2001	Cindy Schofield17
2002	Cindy Schofield
2003 2004	Leah Gallegos
2004	Julia Schnugg
2006	Selin Kuralay
2007	Mami Yamaguchi24
2008	Sanna Talonen
2009	Tiffany McCarty
2010	Janice Cayman
2011	Tiffany McCarty18
POIN	ITS
POIN 1995	Alex Osorio15
1995 1996	Alex Osorio
1995 1996 1997	Alex Osorio 15 Kelley Poole 29 Alex Osorio 12
1995 1996 1997 1998	Alex Osorio 15 Kelley Poole 29 Alex Osorio 12 Maren Vik Edvardsen 18
1995 1996 1997 1998 1999	Alex Osorio 15 Kelley Poole 29 Alex Osorio 12 Maren Vik Edvardsen 18 Maren Vik Edvardsen 21
1995 1996 1997 1998	Alex Osorio 15 Kelley Poole 29 Alex Osorio 12 Maren Vik Edvardsen 18
1995 1996 1997 1998 1999 2000	Alex Osorio 15 Kelley Poole 29 Alex Osorio 12 Maren Vik Edvardsen 18 Maren Vik Edvardsen 21 Emma Breland 31 Cindy Schofield 42 Cindy Schofield 36
1995 1996 1997 1998 1999 2000 2001 2002 2003	Alex Osorio 15 Kelley Poole 29 Alex Osorio 12 Maren Vik Edvardsen 18 Maren Vik Edvardsen 21 Emma Breland 31 Cindy Schofield 42 Cindy Schofield 36 Leah Gallegos 39
1995 1996 1997 1998 1999 2000 2001 2002 2003 2004	Alex Osorio 15 Kelley Poole 29 Alex Osorio 12 Maren Vik Edvardsen 18 Maren Vik Edvardsen 21 Emma Breland 31 Cindy Schofield 42 Cindy Schofield 36 Leah Gallegos 39 Julia Schnugg 17
1995 1996 1997 1998 1999 2000 2001 2002 2003 2004 2005	Alex Osorio 15 Kelley Poole 29 Alex Osorio 12 Maren Vik Edvardsen 18 Maren Vik Edvardsen 21 Emma Breland 31 Cindy Schofield 42 Cindy Schofield 36 Leah Gallegos 39 Julia Schnugg 17 Selin Kuralay 41
1995 1996 1997 1998 1999 2000 2001 2002 2003 2004 2005 2006	Alex Osorio 15 Kelley Poole 29 Alex Osorio 12 Maren Vik Edvardsen 18 Maren Vik Edvardsen 21 Emma Breland 31 Cindy Schofield 42 Cindy Schofield 36 Leah Gallegos 39 Julia Schnugg 17 Selin Kuralay 41 Selin Kuralay 29
1995 1996 1997 1998 1999 2000 2001 2002 2003 2004 2005	Alex Osorio 15 Kelley Poole 29 Alex Osorio 12 Maren Vik Edvardsen 18 Maren Vik Edvardsen 21 Emma Breland 31 Cindy Schofield 42 Cindy Schofield 36 Leah Gallegos 39 Julia Schnugg 17 Selin Kuralay 41
1995 1996 1997 1998 1999 2000 2001 2002 2003 2004 2005 2006 2007	Alex Osorio 15 Kelley Poole 29 Alex Osorio 12 Maren Vik Edvardsen 18 Maren Vik Edvardsen 21 Emma Breland 31 Cindy Schofield 42 Cindy Schofield 36 Leah Gallegos 39 Julia Schnugg 17 Selin Kuralay 41 Selin Kuralay 29 Mami Yamaguchi 66 Sanna Talonen 36 Jessica Price 42
1995 1996 1997 1998 1999 2000 2001 2002 2003 2004 2005 2006 2007 2008 2009 2010	Alex Osorio 15 Kelley Poole 29 Alex Osorio 12 Maren Vik Edvardsen 18 Maren Vik Edvardsen 21 Emma Breland 31 Cindy Schofield 42 Cindy Schofield 36 Leah Gallegos 39 Julia Schnugg 17 Selin Kuralay 41 Selin Kuralay 29 Mami Yamaguchi 66 Sanna Talonen 36 Jessica Price 42 Janice Cayman 23
1995 1996 1997 1998 1999 2000 2001 2002 2003 2004 2005 2006 2007 2008 2009	Alex Osorio 15 Kelley Poole 29 Alex Osorio 12 Maren Vik Edvardsen 18 Maren Vik Edvardsen 21 Emma Breland 31 Cindy Schofield 42 Cindy Schofield 36 Leah Gallegos 39 Julia Schnugg 17 Selin Kuralay 41 Selin Kuralay 29 Mami Yamaguchi 66 Sanna Talonen 36 Jessica Price 42
1995 1996 1997 1998 1999 2000 2001 2002 2003 2004 2005 2006 2007 2008 2009 2010 2011	Alex Osorio 15 Kelley Poole 29 Alex Osorio 12 Maren Vik Edvardsen 18 Maren Vik Edvardsen 21 Emma Breland 31 Cindy Schofield 42 Cindy Schofield 36 Leah Gallegos 39 Julia Schnugg 17 Selin Kuralay 41 Selin Kuralay 29 Mami Yamaguchi 66 Sanna Talonen 36 Jessica Price 42 Janice Cayman 23 Tiffany McCarty 42
1995 1996 1997 1998 1999 2000 2001 2002 2003 2004 2005 2006 2007 2008 2009 2010	Alex Osorio 15 Kelley Poole 29 Alex Osorio 12 Maren Vik Edvardsen 18 Maren Vik Edvardsen 21 Emma Breland 31 Cindy Schofield 42 Cindy Schofield 36 Leah Gallegos 39 Julia Schnugg 17 Selin Kuralay 41 Selin Kuralay 29 Mami Yamaguchi 66 Sanna Talonen 36 Jessica Price 42 Janice Cayman 23 Tiffany McCarty 42
1995 1996 1997 1998 1999 2000 2001 2002 2003 2004 2005 2006 2007 2008 2009 2010 2011	Alex Osorio 15 Kelley Poole 29 Alex Osorio 12 Maren Vik Edvardsen 18 Maren Vik Edvardsen 21 Emma Breland 31 Cindy Schofield 42 Cindy Schofield 36 Leah Gallegos 39 Julia Schnugg 17 Selin Kuralay 41 Selin Kuralay 29 Mami Yamaguchi 66 Sanna Talonen 36 Jessica Price 42 Janice Cayman 23 Tiffany McCarty 42
1995 1996 1997 1998 1999 2000 2001 2002 2003 2004 2005 2006 2007 2008 2010 2011 ASSIS 1995 1996	Alex Osorio 15 Kelley Poole 29 Alex Osorio 12 Maren Vik Edvardsen 18 Maren Vik Edvardsen 21 Emma Breland 31 Cindy Schofield 42 Cindy Schofield 36 Leah Gallegos 39 Julia Schnugg 17 Selin Kuralay 41 Selin Kuralay 29 Mami Yamaguchi 66 Sanna Talonen 36 Jessica Price 42 Janice Cayman 23 Tiffany McCarty 42 STS Alex Osorio 3 Kasey McCall 6 Alex Osorio 6
1995 1996 1997 1998 1999 2000 2001 2002 2003 2004 2005 2006 2007 2008 2009 2010 2011 ASSIS 1995 1995 1997	Alex Osorio 15 Kelley Poole 29 Alex Osorio 12 Maren Vik Edvardsen 18 Maren Vik Edvardsen 21 Emma Breland 31 Cindy Schofield 42 Cindy Schofield 36 Leah Gallegos 39 Julia Schnugg 17 Selin Kuralay 41 Selin Kuralay 29 Mami Yamaguchi 66 Sanna Talonen 36 Jessica Price 42 Janice Cayman 23 Tiffany McCarty 42 STS Alex Osorio 3 Kasey McCall 6 Alex Osorio 6 Sally Shelgren 5
1995 1996 1997 1998 1999 2000 2001 2002 2003 2004 2005 2006 2007 2008 2009 2010 2011 ASSIS 1995 1997 1998 1999	Alex Osorio 15 Kelley Poole 29 Alex Osorio 12 Maren Vik Edvardsen 18 Maren Vik Edvardsen 21 Emma Breland 31 Cindy Schofield 42 Cindy Schofield 36 Leah Gallegos 39 Julia Schnugg 17 Selin Kuralay 41 Selin Kuralay 29 Mami Yamaguchi 66 Sanna Talonen 36 Jessica Price 42 Janice Cayman 23 Tiffany McCarty 42 STS Alex Osorio 3 Kasey McCall 6 Alex Osorio 6 Sally Shelgren 5 April Murphy/Angela Bonnafino 7
1995 1996 1997 1998 1999 2000 2001 2002 2003 2004 2005 2006 2007 2008 2010 2011 ASSIS 1995 1996 1997 1998	Alex Osorio 15 Kelley Poole 29 Alex Osorio 12 Maren Vik Edvardsen 18 Maren Vik Edvardsen 21 Emma Breland 31 Cindy Schofield 42 Cindy Schofield 36 Leah Gallegos 39 Julia Schnugg 17 Selin Kuralay 41 Selin Kuralay 29 Mami Yamaguchi 66 Sanna Talonen 36 Jessica Price 42 Janice Cayman 23 Tiffany McCarty 42 STS Alex Osorio 3 Kasey McCall 6 Alex Osorio 6 Sally Shelgren 5 April Murphy/Angela Bonnafino 7 Emma Breland/Cindy Schofield 7
1995 1996 1997 1998 1999 2000 2001 2002 2003 2004 2005 2006 2007 2008 2009 2010 2011 ASSIS 1995 1997 1998 1999	Alex Osorio 15 Kelley Poole 29 Alex Osorio 12 Maren Vik Edvardsen 18 Maren Vik Edvardsen 21 Emma Breland 31 Cindy Schofield 42 Cindy Schofield 36 Leah Gallegos 39 Julia Schnugg 17 Selin Kuralay 41 Selin Kuralay 29 Mami Yamaguchi 66 Sanna Talonen 36 Jessica Price 42 Janice Cayman 23 Tiffany McCarty 42 STS Alex Osorio 3 Kasey McCall 6 Alex Osorio 6 Sally Shelgren 5 April Murphy/Angela Bonnafino 7
1995 1996 1997 1998 1999 2000 2001 2002 2003 2006 2007 2008 2009 2010 2011 ASSIS 1995 1997 1998 1999 2000 2001 2002 2003	Alex Osorio 15 Kelley Poole 29 Alex Osorio 12 Maren Vik Edvardsen 18 Maren Vik Edvardsen 21 Emma Breland 31 Cindy Schofield 42 Cindy Schofield 36 Leah Gallegos 39 Julia Schnugg 17 Selin Kuralay 41 Selin Kuralay 29 Mami Yamaguchi 66 Sanna Talonen 36 Jessica Price 42 Janice Cayman 23 Tiffany McCarty 42 STS Alex Osorio 3 Kasey McCall 6 Alex Osorio 6 Sally Shelgren 5 April Murphy/Angela Bonnafino 7 Emma Breland/Cindy Schofield 7 Maren Vik Edvardsen 10 Leah Gallegos 7 Amber Tollefson 11
1995 1996 1997 1998 1999 2000 2001 2002 2003 2004 2005 2006 2007 2008 2009 2011 ASSIS 1995 1996 1997 1998 1999 2000 2001 2002 2003 2004	Alex Osorio 15 Kelley Poole 29 Alex Osorio 12 Maren Vik Edvardsen 18 Maren Vik Edvardsen 21 Emma Breland 31 Cindy Schofield 42 Cindy Schofield 36 Leah Gallegos 39 Julia Schnugg 17 Selin Kuralay 41 Selin Kuralay 29 Mami Yamaguchi 66 Sanna Talonen 36 Jessica Price 42 Janice Cayman 23 Tiffany McCarty 42 STS Alex Osorio 3 Kasey McCall 6 Alex Osorio 6 Sally Shelgren 5 April Murphy/Angela Bonnafino 7 Emma Breland/Cindy Schofield 7 Maren Vik Edvardsen 10 Leah Gallegos 7 Amber Tollefson 11 Kelly Rowland 7
1995 1996 1997 1998 1999 2000 2001 2002 2003 2004 2005 2009 2010 2011 1995 1996 1997 1998 1999 2000 2001 2001 2001 2001 2001 2003 2004 2003	Alex Osorio 15 Kelley Poole 29 Alex Osorio 12 Maren Vik Edvardsen 18 Maren Vik Edvardsen 21 Emma Breland 31 Cindy Schofield 42 Cindy Schofield 36 Leah Gallegos 39 Julia Schnugg 17 Selin Kuralay 41 Selin Kuralay 29 Mami Yamaguchi 66 Sanna Talonen 36 Jessica Price 42 Janice Cayman 23 Tiffany McCarty 42 STS Alex Osorio 3 Kasey McCall 6 Alex Osorio 6 Sally Shelgren 5 April Murphy/Angela Bonnafino 7 Emma Breland/Cindy Schofield 7 Maren Vik Edvardsen 10 Leah Gallegos 7 Amber Tollefson 11 Kelly Rowland 7 Selin Kuralay/India Trotter
1995 1996 1997 1998 1999 2000 2001 2002 2003 2004 2005 2006 2007 2008 2010 2011 1995 1996 1997 1998 1999 2000 2001 2001 2002 2003 2004 2004 2005 2006	Alex Osorio 15 Kelley Poole 29 Alex Osorio 12 Maren Vik Edvardsen 18 Maren Vik Edvardsen 21 Emma Breland 31 Cindy Schofield 42 Cindy Schofield 36 Leah Gallegos 39 Julia Schnugg 17 Selin Kuralay 41 Selin Kuralay 29 Mami Yamaguchi 66 Sanna Talonen 36 Jessica Price 42 Janice Cayman 23 Tiffany McCarty 42 STS Alex Osorio 3 Kasey McCall 6 Alex Osorio 6 Sally Shelgren 5 April Murphy/Angela Bonnafino 7 Emma Breland/Cindy Schofield 7 Maren Vik Edvardsen 10 Leah Gallegos 7 Amber Tollefson 11 Kelly Rowland 7 Selin Kuralay/India Trotter
1995 1996 1997 1998 1999 2000 2001 2002 2003 2004 2005 2006 2007 2010 2011 1995 1996 1997 1998 1999 2000 2001 2002 2003 2004 2005 2006 2006 2007	Alex Osorio 15 Kelley Poole 29 Alex Osorio 12 Maren Vik Edvardsen 18 Maren Vik Edvardsen 21 Emma Breland 31 Cindy Schofield 42 Cindy Schofield 36 Leah Gallegos 39 Julia Schnugg 17 Selin Kuralay 29 Mami Yamaguchi 66 Sanna Talonen 36 Jessica Price 42 Janice Cayman 23 Tiffany McCarty 42 STS Alex Osorio 3 Kasey McCall 6 Alex Osorio 6 Sally Shelgren 5 April Murphy/Angela Bonnafino 7 Emma Breland/Cindy Schofield 7 Maren Vik Edvardsen 10 Leah Gallegos 7 Amber Tollefson 11 Kelly Rowland 7 Selin Kuralay/India Trotter 9 Becky Edwards <
1995 1996 1997 1998 1999 2000 2001 2002 2003 2004 2005 2006 2007 2008 2010 2011 1995 1996 1997 1998 1999 2000 2001 2001 2002 2003 2004 2004 2005 2006	Alex Osorio 15 Kelley Poole 29 Alex Osorio 12 Maren Vik Edvardsen 18 Maren Vik Edvardsen 21 Emma Breland 31 Cindy Schofield 42 Cindy Schofield 36 Leah Gallegos 39 Julia Schnugg 17 Selin Kuralay 41 Selin Kuralay 29 Mami Yamaguchi 66 Sanna Talonen 36 Jessica Price 42 Janice Cayman 23 Tiffany McCarty 42 STS Alex Osorio 3 Kasey McCall 6 Alex Osorio 6 Sally Shelgren 5 April Murphy/Angela Bonnafino 7 Emma Breland/Cindy Schofield 7 Maren Vik Edvardsen 10 Leah Gallegos 7 Amber Tollefson 11 Kelly Rowland 7 Selin Kuralay/India Trotter
1995 1996 1997 1998 1999 2000 2001 2002 2003 2004 2005 2006 2007 2010 2011 1995 1996 1997 1998 1999 2000 2001 2001 2002 2003 2004 2006 2007 2008	Alex Osorio 15 Kelley Poole 29 Alex Osorio 12 Maren Vik Edvardsen 18 Maren Vik Edvardsen 21 Emma Breland 31 Cindy Schofield 42 Cindy Schofield 36 Leah Gallegos 39 Julia Schnugg 17 Selin Kuralay 41 Selin Kuralay 29 Mami Yamaguchi 66 Sanna Talonen 36 Jessica Price 42 Janice Cayman 23 Tiffany McCarty 42 STS Alex Osorio 3 Kasey McCall 6 Alex Osorio 6 Sally Shelgren 5 April Murphy/Angela Bonnafino 7 Emma Breland/Cindy Schofield 7 Maren Vik Edvardsen 10 Leah Gallegos 7 Amber Tollefson 11 Kelly Rowland 7 Sein Kuralay/India Trotter <

GAMI	E-WINNING GOALS	
1995	Alex Osorio	. 1
	Kelly McGrath	. 1
	Lizzie Easton	. 1
	Kelly Huff	
1996	Kelley Poole	
1997	Janna Walkup	
1998	Sally Shelgren	
	Alex Osorio	
	Lauren Lynch	
	April Murphy	
	Rachael Watkin	
	Maren Vik Edvardsen	
	Heather Dyche	
1999	Maren Vik Edvardsen	
2000	Emma Breland	
2001	Cindy Schofield	
2002	Cindy Schofield	
2003	Leah Gallegos	-
2004	Jez Ratliff	
2005	Selin Kuralay	
2006	Selin Kuralay	
2007	Sanna Talonen	
2008	Sanna Talonen	
2009	Jessica Price	
2010	Amanda DaCosta	
2010	Tori Huster	
	Toni Pressley	
2011	Tiffany McCarty	
		•
	, ,	
GAMI		
_	E-WINNING ASSISTS	. 1
GAM 1 1995	E-WINNING ASSISTS Alex Osorio	
1995	E-WINNING ASSISTS Alex OsorioErica Shuler	. 1
_	E-WINNING ASSISTS Alex Osorio	. 1
1995	E-WINNING ASSISTS Alex Osorio	. 2
1995 1996	E-WINNING ASSISTS Alex Osorio	. 2
1995 1996 1997	E-WINNING ASSISTS Alex Osorio	.2
1995 1996 1997 1998	E-WINNING ASSISTS Alex Osorio Erica Shuler Kasey McCall Lauren Lynch Alex Osorio Alex Osorio Alex Osorio Alex Osorio	.2
1995 1996 1997	E-WINNING ASSISTS Alex Osorio Erica Shuler Kasey McCall Lauren Lynch Alex Osorio Alex Osorio Alex Osorio Alex Osorio April Murphy	.2
1995 1996 1997 1998 1999	E-WINNING ASSISTS Alex Osorio Erica Shuler Kasey McCall Lauren Lynch Alex Osorio Alex Osorio Alex Osorio Alex Osorio Murphy Angela Bonnafino	. 1 . 2 . 2 2 3 3
1995 1996 1997 1998	E-WINNING ASSISTS Alex Osorio	.1.2
1995 1996 1997 1998 1999 2000 2001	E-WINNING ASSISTS Alex Osorio	.1.2
1995 1996 1997 1998 1999 2000 2001 2002	E-WINNING ASSISTS Alex Osorio	.1.2
1995 1996 1997 1998 1999 2000 2001	E-WINNING ASSISTS Alex Osorio	.1.2.2
1995 1996 1997 1998 1999 2000 2001 2002 2003 2004	E-WINNING ASSISTS Alex Osorio Erica Shuler Kasey McCall Lauren Lynch Alex Osorio Alex Osorio Alex Osorio April Murphy Angela Bonnafino Maren Vik Edvardsen Maren Vik Edvardsen Amber Tollefson Kelly Rowland Kelly Rowland	.1.2.2.2.2.2.2.2.2.2.2.2.2.2.2.2.2.2.2.
1995 1996 1997 1998 1999 2000 2001 2002 2003 2004 2005	E-WINNING ASSISTS Alex Osorio	. 1 . 2 . 2 . 2 . 2 . 2 . 2 . 2 . 2 . 2
1995 1996 1997 1998 1999 2000 2001 2002 2003 2004 2005 2006	E-WINNING ASSISTS Alex Osorio	. 1 . 2 . 2 . 3 . 3 . 3 . 4 . 3 . 4 . 4 . 4 . 4 . 4
1995 1996 1997 1998 1999 2000 2001 2002 2003 2004 2005	E-WINNING ASSISTS Alex Osorio	. 1 . 2 . 2
1995 1996 1997 1998 1999 2000 2001 2002 2003 2004 2005 2006	E-WINNING ASSISTS Alex Osorio	
1995 1996 1997 1998 1999 2000 2001 2002 2003 2004 2005 2006 2007	E-WINNING ASSISTS Alex Osorio Erica Shuler Kasey McCall. Lauren Lynch Alex Osorio Alex Osorio Alex Osorio Alex Osorio Alex Osorio April Murphy Angela Bonnafino Maren Vik Edvardsen Maren Vik Edvardsen Amber Tollefson Kelly Rowland Kelly Rowland Kelly Rowland Kelly Rowland Karrin Schmidt Marin Yamaguchi Sanna Talonen Shuler Shuler Schmidt Marin Yamaguchi Sanna Talonen	
1995 1996 1997 1998 1999 2000 2001 2002 2003 2004 2005 2006 2007	E-WINNING ASSISTS Alex Osorio	. 1 . 2 . 2 . 3 . 3 . 4 . 3 . 3 . 3 . 3 . 3 . 3 . 3
1995 1996 1997 1998 1999 2000 2001 2002 2003 2004 2005 2006 2007	E-WINNING ASSISTS Alex Osorio	
1995 1996 1997 1998 1999 2000 2001 2002 2003 2004 2005 2006 2007	E-WINNING ASSISTS Alex Osorio	
1995 1996 1997 1998 1999 2000 2001 2002 2003 2004 2005 2006 2007	E-WINNING ASSISTS Alex Osorio	
1995 1996 1997 1998 1999 2000 2001 2002 2003 2004 2005 2006 2007 2008 2009 2010	E-WINNING ASSISTS Alex Osorio	
1995 1996 1997 1998 1999 2000 2001 2002 2003 2004 2005 2006 2007	E-WINNING ASSISTS Alex Osorio	



FSU	INDIVIDUAL	_
GAN	IE RECORDS	

GAMIE RECORDS
Most Points
(Maren Vik Edvardsen vs Furman 9/1/98;
Leah Gallegos vs FAU 10/27/03)
Most 1st Half Points
(Camie Bybee vs Miami 9/19/03; Katrin Schmidt
vs Jacksonville 11/10/06; Mami Yamaguchi vs. Troy
9/12/07; Sanna Talonen vs. Kennesaw St. 11/16/07)
Most 2nd Half Points
(Cindy Schofield vs Miami 10/25/01)
Most Goals4
(Maren Vik Edvardsen vs Furman 9/1/98;
Leah Gallegos vs FAU 10/27/03)
Most 1st Half Goals3
(Katrin Schmidt vs Jacksonville 11/10/06; Mami
Yamaguchi vs. Troy 9/12/07; Sanna Talonen vs.
Kennesaw State 11/16/07)
Most 2nd Half Goals
(Cindy Schofield vs Miami 10/25/01)
Latest Game-Tying Goal89:24
(Tori Huster at Virginia, 3-3, 10/8/11)
Latest Game-Winning Goal89:32
(Jill Ford vs. USF, 1-0, 10/22/97)
Latest Game-Winning Goal in OT109:48
(Ella Stephan vs. UNC, 3-2, 10/22/09)
Most Assists
(Erin Grimsley at Jacksonville 9/15/96;
M : X 1: IZ C: 14/16/07
Mami Yamaguchi vs. Kennesaw State 11/16/07;
Jessica Price vs. South Alabama 8/28/10)
Most 1st Half Assists
(Mami Yamaguchi vs. Kennesaw State 11/16/07)
Most 2nd Half Assists
(Erin Grimsley at Jacksonville 9/15/96)
Most Shots
(Jill Ford vs Stetson 9/10/97; Leah Gallegos vs
Jacksonville 9/7/03; Mami Yamaguchi vs
Jacksonville 10/24/07)
Goalie Saves
(Melissa Juhl vs Duke 9/24/95)
Quickest Goal, 1st Half:15
(Mami Yamaguchi vs. Notre Dame 12/7/07)
Quickest Goal Allowed,1st Half30
(Robin Confer, North Carolina 9/26/96)
Quickest Goal, 2nd Half45:10
(Selin Kuralay vs Duke 10/23/05)
(Sellii Kuraiay vs Duke 10/25/05)
Quickest Goal Allowed, 2nd Half46:04
(KayAnne Gummersall vs Duke 10/19/08)
Quickest Goal Scored, Overtime90:17
(Tori Huster vs Arkansas 9/19/10)
•
Quickest Goal Allowed, Overtime90:15
(Mckenzie Barney for Florida 9/10/10)
Most Consecutive Starts87
(Kelly Rowland, began 8/31/03 to 10/22/06)
(Neny Nowiand, began 6/31/03 to 10/22/00)

FSU I EAM
GAME RECORDS
Most Goals Scored11
(vs Jacksonville 9/13/95; vs Jacksonville 9/15/96)
Most Goals Scored, Defeat4
(vs Georgia 10/27/95)
Most Goals Allowed9
(vs North Carolina, ACC Tourney 11/2/96;
vs North Carolina 9/26/96; vs North Carolina
9/7/97; at North Carolina 9/17/99)
Most Goals Allowed, Victory3
(vs Clemson 9/20/02)
Most Goals Scored, Both Teams11
(vs Jacksonville 9/13/95; vs Jacksonville 9/15/96)
Most 1st Half Goals7
(vs. Troy 9/12/07)
Most 2nd Half Goals9
(vs Jacksonville 9/15/96)
Latest Game-Tying Goal in Program History89:24
(Tori Huster - FSU 3, Virginia 4 (ot) - 10/8/11)



Largest Margin of Victory11
(vs Jacksonville 9/13/95; vs Jacksonville 9/15/96)
Largest Margin of Victory, Shutout11
(vs Jacksonville 9/13/95; vs Jacksonville 9/15/96)
Largest Margin of Victory, Home11
(vs Jacksonville 9/13/95)
Largest Margin of Victory, Away7
(vs Mississippi Valley St, NCAA 11/14/08)
Largest Margin of Defeat9
(vs North Carolina, ACC Tourney 11/2/95; vs
North Carolina 9/26/96; vs North Carolina
9/7/97; at North Carolina 9/17/99)
Largest Margin of Defeat, Home9
(vs North Carolina 9/26/96)
Largest Margin of Defeat, Away9
(vs North Carolina 9/7/97; at North Carolina 9/17/99)
Most Shots
(vs Jacksonville 10/24/06)
Most First Half Shots29
(vs Mercer 9/3/99)
Most Second Half Shots
(vs Loyola 9/2/01)
Most Shots (ACC games)
(vs NC State 9/25/05; vs Clemson 10/28/06;
vs Virginia Tech 9/28/08)
Most SOG (ACC games)
(vs NC State 11/2/08)
Most Shots Allowed45
(at Nebraska 10/8/95)
Fewest Shots
(at Clemson 9/29/95; at Virginia 10/13/95)
Fewest Shots Allowed
(vs Citadel 10/25/05; vs Mississippi Valley St,
NCAA 11/14/08; vs Stetson 8/29/10)
Shortest Span Between Goals Allowed
(vs Florida 10/15/97)
Shortest Span Answering An Opponents' Goal:15
(vs Stetson 10/11/06)
Shortest Span Between FSU Goals23
(vs Miami 9/19/03)
Largest Margin Of Defeat, Shutout9
(vs North Carolina, ACC Tourney 1995; vs North
Carolina 9/26/96; vs North Carolina 9/7/97; at
North Carolina 9/17/99)
Largest FSU Shot Advantage
(vs Jacksonville 10/24/06 FSU 42, JU 1) Most FSU Corner Kicks In A Game18
(vs Jacksonville 11/4/01)
(vs Jacksonville 11/4/01) Most Corner Kicks For FSU In The 1st Half9
(vs Jacksonville 11/4/01) Most Corner Kicks For FSU In The 1st Half
(vs Jacksonville 11/4/01) Most Corner Kicks For FSU In The 1st Half9

Most Corner Kicks For FSU In The 2nd Half
Corner Kicks Allowed
(North Carolina 9/7/97) Fewest Corner Kicks Allowed
(33 times most recent vs Samford, 11/11/11)
FSU Fouls
Opponent Fouls
(Boston College 10/8/06) FSU Yellow Cards
(Duke 10/8/02)
Opponent Yellow Cards
(Duke 10/26/97)
FSU INDIVIDUAL GAME
RECORDS FOR
NCAA TOURNAMENT PLAY
Most Points
Talonen vs Kennesaw State 11/16/07 and
Connecticut 11/30/07)
Most Goals
(Katrin Schmidt vs Jacksonville 11/10/06; Sanna
Talonen vs Kennesaw State 11/16/07 and
Connecticut 11/30/07)
Most 1st Half Goals
(Katrin Schmidt vs Jacksonville 11/10/06; Sanna
Talonen vs Kennesaw State 11/16/07)
Most 2nd Half Goals
(Camie Bybee vs Dartmouth11/14/03;
Kirsten van de Ven vs. LSU 11/18/07;
Casey Short vs. Middle Tennessee 11/12/10)
Most OT Goals
(Leah Gallegos vs Auburn 11/16/03 and vs
West Virginia 11/23/03;
Sanna Talonen vs Connecticut 11/30/07;
Jessica Price vs. Texas A&M, 11/20/09)
Most Assists
(Mami Yamaguchi vs Kennesaw State 11/16/07)
Most 1st Half Assist
(Mami Yamaguchi vs Kennesaw State 11/16/07)
Most 2nd Half Assists2
(Emma Breland vs Jacksonville 11/8/00; Jez Ratliff
vs Dartmouth 11/14/03; Mami Yamaguchi vs Texas
11/23/07; Jessica Price vs. Miss. Valley St. 11/14/08)
Most Shots9
(Sanna Talonen vs Connecticut 11/30/07)
Goalie Saves
(Kelsey Wys at Stanford 11/26/10)



FSU TEAM GAME RECORDS FOR **NCAA TOURNAMENT**

Most Goals Scored	. 7
(vs Mississippi Valley St. 11/14/08)	
Most Goals Scored, Defeat	. 1
(vs Notre Dame 12/1/06)	
Most Goals Allowed, Victory	. 2
(vs West Virginia 11/23/03; vs Connecticut 11/30/0	17)
Most Goals Allowed	. Ś
(at Stanford 11/26/10)	
Most Goals Scored, Both Teams	. 7
(FSU 7, Mississippi Valley St. 0 - 11/14/08)	
Largest Margin Of Victory	. 7
(FSU 7, Mississippi Valley St. 0 - 11/14/08)	
Largest Margin Of Defeat	. 5
(Stanford 5, FSU 0 - 11/26/10)	
Largest Margin Of Defeat, Shutout	. 5
(Stanford 5, FSU 0 - 11/26/10)	
Largest Margin Of Defeat, Away	. 5
(Stanford 5, FSU 0 - 11/26/10)	
	36
(vs Jacksonville 11/10/06)	
	31
(at North Carolina 11/25/05)	
Fewest Shots	. 2
(at Clemson 11/17/00)	
Fewest Shots Allowed	. 0
(vs Mississippi Valley St. 11/14/08)	

FSU TEAM SEASON RECORDS
Most Victories
Most Defeats
Most Ties4 (2006)
Most Consecutive Wins To Start A Season7 (2005)
Highest Winning Percentage
Highest ACC Winning Percentage
Most Consecutive ACC Wins
Fewest Victories
Fewest Defeats
Fewest Ties
Most Games Played
Fewest Games Played
Longest Winning Streak
Longest Unbeaten Streak
Longest Unbeaten Streak To Start A Season7 (2005)
Longest Losing Streak
Longest Non-Winning Streak
Most Home Field Victories
Fewest Home Field Defeats 0 (2001, 06)
Most Away Victories
Most Consecutive Road Wins
To Start A Season 5 (1996, 05)
Longest Unbeaten Streak
In Road Games12 (2008)
Fewest Away Defeats 1 (2002, 04, 05, 08)
Most Neutral-Site Victories4 (2007)
Most Neutral Site Defeats
Most Goals Scored81 (2007)
Goals Per Game
Fewest Goals Scored

Fewest Corner Kicks Allowed......76 (2005)



MOST	IN A SEASON	SHOTS	ATTEMPTED		SAVES	PER GAME	
POINTS		471	(64 goals)	2008	10.37	(19 games)	1995
233	(81g 71a)2007	468	(44 goals)	2006	6.04	(24 games)	2000
204	(67g 70a)2009	446	(60 goals)	2003	5.80	(20 games)	
194	(64g 66a)2008	440	(81 goals)		5.33	(21 games)	
188	(65g 58a)2005	425	(67 goals)		5.33	(24 games)	
182	(60g 62a)2003	407	(65 goals)		4.61	(23 games)	
172	(55g 62a)	373	(55 goals)		4.22	(23 games)	
168	(55g 58a)2001	352	(46 goals)		3.95		
						(20 games)	
139	(45g 49a)2000	336	(45 goals)		3.80	(20 games)	
130	(45g 40a)2002	329	(55 goals)	2001	3.65	(20 games)	2004
130	(45g 40a)2010						
DOINT	C DED CAME	SHOTS	PER GAME		SHUTO		
	S PER GAME	20.48	(23 games)	2008			
8.63	(27 games)2007	18.00	(26 games)	2006	1		
8.43	(23 games)	17.15	(26 games)	2003			
8.16	(25 games)	17.00	(25 games)	2009	12		2007
7.52	(25 games)2005	16.30	(27 games)		12		2011
7.00	(26 games)2003	16.28	(25 games)		11		2005
7.00	(24 games)2001	15.30	(23 games)				
6.62	(26 games)2011	14.60					
6.45	(20 games)1996		(20 games)				
5.83	(23 games)2002	14.35	(26 games)				
5.79	(24 games)2000	14.00	(24 games)	2000	0		1996
					COALC	AGAINST AVERAGE	
GOALS		SHOTS	ON GOAL				2000
	2007	228	(64 goals)		0.63	(15 GA, 2137 min)	
67	2009	210	(67 goals)	2009	0.67	(18 GA, 2430 min)	
	2005	202	(81 goals)	2007	0.85	(22 GA, 2325 min)	
	2008	194	(60 goals)	2003	0.85	(20 GA, 2113 min)	
	2003	179	(65 goals)		0.86	(22 GA, 2299 min)	2005
	2001		(0.0 80)		0.93	(26 GA, 2516 min)	2007
		COC DI	ID CAME		1.02	(21 GA, 1861 min)	2004
			ER GAME		1.05	(28 GA, 2397 min)	2003
		9.91	(23 games)		1.06	(28 GA, 2377 min)	
		8.40	(25 games)	2009	1.23	(31 GA, 2273 min)	
45		7.74	(23 games)	2002	1.23	(51 671, 2275 11111)	2000
4.5	2010		(25 gaines)	2002			
45	2010	7.48	(27 games)		MOST	WINC	
				2007	MOST		2005
GOALS	PER GAME	7.48	(27 games)	2007	20	(20-4-1)	
GOALS 3.00	PER GAME (27 games)2007	7.48 7.46	(27 games) (26 games)	2007	20 19	(20-4-1) (19-5-1)	2009
GOALS 3.00 2.78	PER GAME (27 games)	7.48 7.46	(27 games)(26 games)	2007	20 19 18	(20-4-1) (19-5-1) (18-4-4)	2009
GOALS 3.00	PER GAME 2007 (23 games) 2008 (25 games) 2009	7.48 7.46 GOALS	(27 games)	2007 2003	20 19	(20-4-1) (19-5-1)	2009
3.00 2.78 2.68 2.60	PER GAME 2007 (27 games) 2008 (23 games) 2009 (25 games) 2009 (25 games) 2005	7.48 7.46 GOALS 2011	(27 games)	2007 2003 ACC 17	20 19 18	(20-4-1) (19-5-1) (18-4-4)	2009 2006 2007
GOALS 3.00 2.78 2.68	PER GAME 2007 (27 games) 2008 (25 games) 2009 (25 games) 2005 (20 games) 1996	7.48 7.46 GOALS 2011 2010	(27 games)	2007 2003 ACC 17	20 19 18 18	(20-4-1)(19-5-1)(18-4-4)(18-6-3)	2009 2006 2007 2011
3.00 2.78 2.68 2.60	PER GAME 2007 (27 games) 2008 (23 games) 2009 (25 games) 2005 (20 games) 1996 (26 games) 2003	7.48 7.46 GOALS 2011 2010 2009	(27 games)	2007 2003 ACC17 5 12	20 19 18 18 18	(20-4-1)(19-5-1)(18-4-4)(18-6-3)(18-7-1).	
3.00 2.78 2.68 2.60 2.55	PER GAME 2007 (27 games) 2008 (25 games) 2009 (25 games) 2005 (20 games) 1996	7.48 7.46 GOALS 2011 2010 2009 2008	(27 games)		20 19 18 18 18 17	(20-4-1) (19-5-1) (18-4-4) (18-6-3) (18-7-1) (17-3-3) (17-8-1)	
3.00 2.78 2.68 2.60 2.55 2.31	PER GAME 2007 (27 games) 2008 (23 games) 2009 (25 games) 2005 (20 games) 1996 (26 games) 2003	7.48 7.46 GOALS 2011 2010 2009 2008 2007	(27 games)		20 19 18 18 18 17 17	(20-4-1) (19-5-1) (18-4-4) (18-6-3) (18-7-1) (17-3-3) (17-8-1) (16-6-1)	
3.00 2.78 2.68 2.60 2.55 2.31 2.29	PER GAME 2007 (23 games) 2008 (25 games) 2009 (25 games) 2005 (20 games) 1996 (26 games) 2003 (24 games) 2001 (26 games) 2011	7.48 7.46 GOALS 2011 2010 2009 2008 2007	(27 games)		20 19 18 18 18 17 17 16 15	(20-4-1)	
3.00 2.78 2.68 2.60 2.55 2.31 2.29 2.12	PER GAME 2007 (23 games) 2008 (25 games) 2009 (25 games) 2005 (20 games) 1996 (26 games) 2003 (24 games) 2001	7.48 7.46 GOALS 2011 2009 2008 2007 2006	(27 games)		20 19 18 18 18 17 17	(20-4-1) (19-5-1) (18-4-4) (18-6-3) (18-7-1) (17-3-3) (17-8-1) (16-6-1)	
3.00 2.78 2.68 2.60 2.55 2.31 2.29 2.12 2.00	PER GAME 2007 (23 games) 2008 (25 games) 2009 (25 games) 2005 (20 games) 1996 (26 games) 2003 (24 games) 2001 (26 games) 2011 (23 games) 2002	7.48 7.46 GOALS 2011 2010 2009 2008 2007 2006 2005	(27 games)		20 19 18 18 18 17 17 16 15	(20-4-1)	
3.00 2.78 2.68 2.60 2.55 2.31 2.29 2.12 2.00 1.96	PER GAME 2007 (23 games) 2008 (25 games) 2009 (25 games) 2005 (20 games) 1996 (26 games) 2003 (24 games) 2001 (26 games) 2011 (23 games) 2002 (23 games) 2010	7.48 7.46 GOALS 2011 2010 2009 2007 2006 2005 2004	(27 games)		20 19 18 18 18 17 17 16 15 14	(20-4-1)	
3.00 2.78 2.68 2.60 2.55 2.31 2.29 2.12 2.00 1.96	PER GAME (27 games) 2007 (23 games) 2008 (25 games) 2009 (25 games) 2005 (20 games) 1996 (26 games) 2003 (24 games) 2001 (26 games) 2011 (23 games) 2002 (23 games) 2010 S	7.48 7.46 GOALS 2011 2019 2009 2007 2006 2005 2004 2003	(27 games)(26 games)		20 19 18 18 18 17 17 16 15 14 MOST I	(20-4-1)	
3.00 2.78 2.68 2.60 2.55 2.31 2.29 2.12 2.00 1.96 ASSIST:	PER GAME (27 games) 2007 (23 games) 2008 (25 games) 2009 (25 games) 2005 (20 games) 1996 (26 games) 2003 (24 games) 2001 (26 games) 2011 (23 games) 2002 (23 games) 2010 S	7.48 7.46 GOALS 2011 2009 2008 2007 2006 2005 2004 2003 2002	(27 games)(26 games)		20 19 18 18 18 17 17 16 15 14 MOST I	(20-4-1)	
3.00 2.78 2.68 2.60 2.55 2.31 2.29 2.12 2.00 1.96 ASSIST: 71 70	PER GAME (27 games) 2007 (23 games) 2008 (25 games) 2009 (25 games) 2005 (20 games) 1996 (26 games) 2003 (24 games) 2001 (26 games) 2011 (23 games) 2020 (23 games) 2010 S 2007 2009	7.48 7.46 GOALS 2011 2009 2008 2007 2006 2005 2004 2003 2002	(27 games)(26 games)		20 19 18 18 18 17 17 16 15 14 MOST I 14 12	(20-4-1)	
3.00 2.78 2.68 2.60 2.55 2.31 2.29 2.12 2.00 1.96 ASSIST: 71 70 66	PER GAME (27 games) 2007 (23 games) 2008 (25 games) 2005 (20 games) 1996 (26 games) 2001 (26 games) 2001 (26 games) 2011 (23 games) 2002 (23 games) 2010 S 2007 2009 2009 2008	7.48 7.46 GOALS 2011 2010 2009 2008 2007 2006 2005 2004 2003 2001 2001 2000	(27 games)		20 19 18 18 18 17 17 17 16 15 14 MOST I 14 12 11	(20-4-1)	
3.00 2.78 2.68 2.60 2.55 2.31 2.29 2.12 2.00 1.96 ASSIST: 71 70 66 62	PER GAME (27 games) 2007 (23 games) 2008 (25 games) 2005 (20 games) 1996 (26 games) 2003 (24 games) 2001 (26 games) 2011 (23 games) 2022 (23 games) 2010 S 2007 2008 2008 2003	7.48 7.46 GOALS 2011 2010 2009 2008 2007 2006 2005 2004 2003 2002 2000 1999	(27 games)		20 19 18 18 18 17 17 16 15 14 MOST I 14 12	(20-4-1)	
3.00 2.78 2.68 2.60 2.55 2.31 2.29 2.12 2.00 1.96 ASSIST: 71 70 66 62	PER GAME (27 games) 2007 (23 games) 2008 (25 games) 2005 (20 games) 1996 (26 games) 2003 (24 games) 2001 (26 games) 2011 (23 games) 2020 (23 games) 2010 S	7.48 7.46 GOALS 2011 2010 2009 2006 2005 2004 2003 2002 2001 2000 1999 1998	(27 games)		20 19 18 18 18 17 17 17 16 15 14 MOST I 14 12 11	(20-4-1)	
3.00 2.78 2.68 2.60 2.55 2.31 2.29 2.12 2.00 1.96 ASSIST : 71 66 62 62	PER GAME (27 games) 2007 (23 games) 2008 (25 games) 2005 (20 games) 1996 (26 games) 2003 (24 games) 2001 (26 games) 2011 (23 games) 2012 (23 games) 2010 S 2007 2008 2003 2011 2008 2001 2011 2003 2011 2003 2011 2001	7.48 7.46 GOALS 2011 2010 2009 2006 2005 2004 2003 2002 2001 2000 1999 1998	(27 games)		20 19 18 18 18 17 17 16 15 14 MOST I 4 12 11 10 8	(20-4-1)	
GOALS 3.00 2.78 2.68 2.60 2.55 2.31 2.29 2.12 2.00 1.96 ASSIST: 70 66 62 58 58	PER GAME (27 games)	7.48 7.46 GOALS 2011 2010 2009 2006 2005 2004 2003 2002 2001 2000 1999 1998	(27 games)		20 19 18 18 18 17 17 16 15 14 MOST I 14 12 11 10 8	(20-4-1)	
GOALS 3.00 2.78 2.68 2.60 2.55 2.31 2.29 2.12 2.00 1.96 ASSIST: 70 66 62 58 49	PER GAME (27 games)	7.48 7.46 GOALS 2011 2010 2009 2008 2006 2005 2004 2002 2001 2000 1999 1998 1997	(27 games) (26 games) (26 games) (26 games) (26 games) (26 games) (27 games) (28 games) (28 games) (29 games)		20 19 18 18 18 17 17 16 15 14 MOST I 14 12 11 10 8 8 8	(20-4-1)	
GOALS 3.00 2.78 2.68 2.60 2.55 2.31 2.29 2.12 2.00 1.96 ASSIST: 70 66 62 58 58 49 42	PER GAME (27 games)	7.48 7.46 GOALS 2011 2010 2009 2008 2006 2005 2004 2002 2001 2000 1999 1998 1997	(27 games)		20 19 18 18 18 17 17 16 15 14 MOST I 14 12 11 10 8 8 8	(20-4-1)	
GOALS 3.00 2.78 2.68 2.60 2.55 2.31 2.29 2.12 2.00 1.96 ASSIST: 70 66 62 58 49 42 40	PER GAME (27 games)	7.48 7.46 GOALS 2011 2010 2009 2008 2006 2005 2004 2002 2001 2000 1999 1998 1997	(27 games) (26 games) (26 games) (26 games) (26 games) (26 games) (27 games) (28 games) (28 games) (29 games)		20 19 18 18 18 17 17 16 15 14 MOST I 14 12 11 10 8 8 8	(20-4-1)	
GOALS 3.00 2.78 2.68 2.60 2.55 2.31 2.29 2.12 2.00 1.96 ASSIST: 70 66 62 58 49 42 40	PER GAME (27 games)	7.48 7.46 GOALS 2011 2009 2008 2006 2005 2004 2003 2000 2000 1999 1998 1997 1996	(27 games)		20 19 18 18 18 17 17 17 16 15 14 MOST I 14 12 11 10 8 8 8 8 7 7	(20-4-1)	
GOALS 3.00 2.78 2.68 2.68 2.60 2.55 2.31 2.29 2.12 2.00 1.96 ASSIST: 70 66 58 49 40	PER GAME (27 games)	7.48 7.46 GOALS 2011 2010 2009 2008 2005 2004 2003 2001 2000 1999 1998 1997 1996 GOAL SAVES	(27 games) (26 games) (26 games) (26 games) (26 games) (27 games) (28 games) (28 games) (29 games)		20 19 18 18 18 18 17 17 16 15 14 MOST I 14 12 11 10 8 8 8 8 7 7	(20-4-1)	
GOALS 3.00 2.78 2.68 2.68 2.60 2.55 2.31 2.29 2.12 2.00 1.96 ASSIST: 70 66 58 49 40	PER GAME (27 games)	7.48 7.46 GOALS 2011 2010 2009 2008 2006 2005 2004 2001 2000 1999 1998 1997 1996 GOAL SAVES 197 145	(27 games) (26 games) (26 games) (26 games) (26 games) (27 games) (28 games) (28 games) (29 games)		20 19 18 18 18 17 17 16 15 14 MOST I 14 12 11 10 8 8 8 7 7 7 7	(20-4-1)	
GOALS 3.00 2.78 2.68 2.68 2.60 2.55 2.31 2.29 2.12 2.00 1.96 ASSIST: 70 66 58 49 40	PER GAME (27 games)	7.48 7.46 GOALS 2011 2010 2009 2008 2005 2004 2003 2001 2000 1999 1998 1997 1996 GOAL SAVES 128	(27 games)		20 19 18 18 18 17 17 16 15 14 MOST I 14 12 11 10 8 8 8 8 7 7	(20-4-1)	
3.00 2.78 2.68 2.60 2.55 2.31 2.29 2.12 2.00 1.96 ASSIST: 71 70 62 62 58 49 40	PER GAME (27 games)	7.48 7.46 GOALS 2011 2010 2009 2008 2005 2004 2003 2002 2001 2999 1999 1996 GOAL SAVES 197 145 128 116	(27 games)		20 19 18 18 18 17 17 16 15 14 MOST I 14 12 11 10 8 8 8 7 7	(20-4-1)	
GOALS 3.00 2.78 2.68 2.60 2.55 2.31 2.29 2.12 2.00 1.96 ASSIST: 70 66 62 58 49 40 40 ASSIST: 2.87	PER GAME (27 games)	7.48 7.46 GOALS 2011 2010 2009 2006 2005 2004 2003 2002 2001 2999 1999 1996 GOAL SAVES 197 145 128 116 112	(27 games)		20 19 18 18 18 17 17 16 15 14 MOST I 14 12 11 10 8 8 8 8 7 7 7 7 MOST I 4 3 3 3 3	(20-4-1)	
GOALS 3.00 2.78 2.68 2.60 2.55 2.31 2.29 2.12 2.00 1.96 ASSIST: 70 66 62 58 49 40 40 ASSIST: 2.87 2.80	PER GAME (27 games)	7.48 7.46 GOALS 2011 2010 2009 2006 2005 2004 2003 2001 2001 1999 1998 1997 1996 GOAL SAVES 197 145 128 116 112 106	(27 games)		20 19 18 18 18 18 17 17 16 15 14 12 11 10 8 8 8 8 7 7 7 7	(20-4-1)	
GOALS 3.00 2.78 2.68 2.60 2.55 2.31 2.29 2.12 2.00 1.96 ASSIST: 70 66 62 58 49 40 40 ASSIST: 2.87 2.80 2.63	PER GAME (27 games)	7.48 7.46 GOALS 2011 2010 2009 2006 2005 2004 2003 2001 2000 1999 1998 1997 1996 GOAL SAVES 197 145 128 116 112 106 97	(27 games)		20 19 18 18 18 17 17 16 15 14 MOST I 14 12 11 10 8 8 8 8 7 7 7 7 MOST I 4 3 3 3 3	(20-4-1)	
GOALS 3.00 2.78 2.68 2.60 2.55 2.31 2.29 2.12 2.00 1.96 ASSIST: 71 66 62 62 40 40 40 ASSIST: 2.87 2.80 2.63 2.42 2.38	PER GAME (27 games)	7.48 7.46 GOALS 2011 2010 2009 2006 2005 2004 2003 2002 2001 2000 1999 1996 GOAL SAVES 197 145 128 116 112 106 97 95	(27 games)		20 19 18 18 18 18 17 17 16 15 14 12 11 10 8 8 8 8 7 7 7 7	(20-4-1)	
GOALS 3.00 2.78 2.68 2.60 2.55 2.31 2.29 2.12 2.00 1.96 ASSIST: 70 66 58 49 40 40 40 ASSIST: 2.87 2.80 2.63 2.42 2.38 2.38	PER GAME (27 games)	7.48 7.46 GOALS 2011 2010 2009 2008 2007 2006 2003 2001 2000 1999 1998 1997 1996 GOAL SAVES 116 112 106 97 95 94	(27 games) (26 games) (26 games) (26 games) (26 games) (27 games) (28 games) (28 games) (29 games)		20 19 18 18 18 18 17 17 16 15 14 12 11 10 8 8 8 8 7 7 7 7	(20-4-1)	
GOALS 3.00 2.78 2.68 2.60 2.55 2.31 2.29 2.12 2.00 1.96 ASSIST: 70 66 62 58 49 40 40 ASSIST: 2.87 2.80 2.63 2.42 2.38 2.38 2.38	PER GAME (27 games)	7.48 7.46 GOALS 2011 2010 2009 2006 2005 2004 2003 2002 2001 2000 1999 1996 GOAL SAVES 197 145 128 116 112 106 97 95	(27 games)		20 19 18 18 18 18 17 17 16 15 14 12 11 10 8 8 8 8 7 7 7 7	(20-4-1)	
GOALS 3.00 2.78 2.68 2.60 2.55 2.31 2.29 2.12 2.00 1.96 ASSIST: 70 66 58 49 40 40 40 ASSIST: 2.87 2.80 2.63 2.42 2.38 2.38	PER GAME (27 games)	7.48 7.46 GOALS 2011 2010 2009 2008 2007 2006 2003 2001 2000 1999 1998 1997 1996 GOAL SAVES 116 112 106 97 95 94	(27 games) (26 games) (26 games) (26 games) (26 games) (27 games) (28 games) (28 games) (29 games)		20 19 18 18 18 18 17 17 16 15 14 12 11 10 8 8 8 8 7 7 7 7	(20-4-1)	

1.74 (23 games)......2010



SEMINOLE SOCCER COMPLEX



- The 2012 Florida State soccer program enters its 14th season of playing within the friendly confines of the Seminole Soccer Complex, which is regarded as one of the best playing surfaces in the nation.
- Florida State owns a record of 120-24-6 (.820) at the Seminole Soccer Complex over the past 13 seasons. Since the arrival of head coach Mark Krikorian in 2005, the Seminoles are 72-8-3 (.886) when playing at home.
- The 2001 Seminoles posted the first and only undefeated season at home going a perfect 8-0-0, while the 2006 squad did not suffer a loss in 13 games but registered two ties. The 2009 team holds the school record for the most home wins with 13.
- The Seminole Soccer Complex is home to a school-record 24-game unbeaten streak (2005-2007) in which the Garnet and Gold went 22-0-2 outscoring the opposition 76-10.
- Florida State has protected its home turf when it comes to hosting NCAA Tournament games posting an amazing 23-1-0 record. In fact, FSU won its first 18 postseason matches played inside the Seminole Complex. In front of two of the top 11 largest postseason crowds in FSU history with more than 1,700 fans in attendance, the Seminoles clinched a spot in the College Cup in back-to-back seasons in 2006 (Clemson 1,754) and 2007 (Connecticut 1,703).
- A school record crowd of 4,582 was on hand in a 1-0 victory over the Florida Gators back on September 8, 2006.
- Over the last three seasons, FSU has played in front of a sold out stadium crowd of 2,000 three times. Fans witnessed a nail bitter against North Carolina back in 2009 as Ella Stephan recorded the golden goal with just 12 second remaining in the game to give FSU a 3-2 win

over the Tar Heels.

- The Seminole Soccer Complex unveiled a brand new video scoreboard in 2006 displaying video clips, live video, animation, player headshots, graphics and statistics in 4.3 trillion colors.
- Adjacent to the JoAnne Graf Field, the Seminole Soccer Complex is located between Dick Howser Stadium and Mike Long Track on Spirit Way. The facility can be accessed from both Spirit Way and Stadium Drive.

HOME A	TTENDANCE YE	AR-BY-YEAR	
Year	Dates	Total	Average
1995	5	2,922	584
1996	10	5,106	511
1997	6	3,064	511
1998	11	4,598	418
1999	9	3,170	352
2000	11		800
2001	8	4,515	564
2002	15	12,422	828
2003	10		865
2004	14	11,171	798
2005	10	9,345	934
2006	13	17,399	1,338
	13		
	10		
2009	14	15,418	1,101
2010	12	10,824	902
	11		

ALL-TIME RECORDS					
Year Home	Away	Neutral	ACC(h)	NCAA(h)	Overall
19952-3-0	0-8-1	2-3-0	0-2-0	-	4-14-1
19966-4-0	6-2-0	0-1-1	2-2-0	-	12-7-1
19974-2-0	3-9-0	1-1-0	0-2-0	-	8-12-0
19983-6-2	3-4-1	1-1-0	0-3-0	-	7-11-3
19995-3-1	4-6-0	0-1-0	0-2-1	-	9-10-1
20009-2-0	5-4-1	0-2-1	2-2-0	1-0-0	14-8-2
20018-0-0	5-5-0	2-3-1	3-0-0	-	15-8-1
20028-5-2	4-1-1	1-1-0	1-3-0	2-0-0	13-7-3
20038-2-0	6-4-1	3-2-0	3-0-0	2-0-0	17-8-1
200410-4-0	2-1-1	0-0-2	4-2-0	-	12-5-3
20059-1-0	8-1-1	3-2-0	5-1-0	1-0-0	20-4-1
200611-0-2	5-2-1	2-2-1	2-0-2	4-0-0	18-4-4
200712-1-0	2-3-3	4-2-0	4-1-0	4-0-0	18-6-3
20088-2-0	7-1-1	2-0-2	4-1-0	1-0-0	17-3-3
200913-1-0	4-3-1	2-1-0	5-0-0	3-1-0	19-5-1
201010-1-1	5-4-0	1-1-0	4-0-1	3-0-0	16-6-1
20119-2-0	6-4-0	3-1-1	3-2-0	2-0-0	18-7-1
Totals 135-39-8	75-62-13	27-24-9	42-23-4	23-1-0	237-125-30

TOP 10 HOME ATTENDANCES

Date	Team	Result	Attendance
9/8/2006	Florida	W, 1-0	4,582
9/10/2010	Florida	L, 1-2 (OT)	2,000
11/27/2009	Notre Dame	L, 0-2	*^2,000
10/22/2009	North Carolina	W, 3-2 (2OT)	2,000
9/27/2007	North Carolina	L, 1-2 (OT)	1,925
9/22/2005	North Carolina	L, 1-4	1,912
10/1/2006	Virginia Tech	W, 2-1	1,895
9/29/2011	North Carolina	L, 0-2	1,876
11/24/2006	Clemson	W, 2-1	**1,754
9/7/2008	Florida	L, 0-1	1,732

* Largest daytime crowd in FSU soccer history; ** NCAA Tournament match

`Largest NCAA Tournament crowd in FSU history







SEMINOLE STREAKS

ALL-TIME WINNING STREAKS

AI	TIIMIE	WINNING SI KEARS
9	2005	Began with a 3-0 win 10/2 vs. Virginia Tech; ended with a 2-0 loss 11/4
		to Virginia.
7	2005	Began with a 4-0 win 8/26 vs. Southern Cal; ended with a 4-1 loss 9/22 to
		North Carolina.
7	2008	Began with a 3-1 win 9/28 vs Virginia Tech; ended with a 2-2 tie 10/30 at
		North Carolina.
6	2006	Began with a 2-1 win 8/27 vs. Portland; ended with a 2-1 loss 9/21 at
		North Carolina.
6	2010	Began with a 3-1 win 9/12 vs. UCF; ended with a 1-0 loss 10/14 at
		North Carolina.
6	2011	Began with a 1-0 win 8/26 vs. New Mexico ended; with a 2-0 loss 9/15 at WF.
5	2000	Began with a 3-1 victory on 9/22 vs. UCF; ended with a 0-0 tie 10/14 at
		NC State.
5	2003	Began with a 6-1 win 9/14 vs. San Diego State; ended with a 3-2 loss 10/4 at UVa.
5	(2) 2009	Began with a 7-0 win 8/21 vs. JU; ended with a 1-0 (ot) loss 9/10 at UCF;

ALL-TIME UNBEATEN STREAKS

13	2008	Began with a 3-1 win 9/28 vs. Virginia Tech; ended with a 2-0 loss 11/28 at
		Notre Dame in NCAA Quarterfinals.
10	2011	Began with a 1-0 win 10/16 vs. Boston College; ended with a 3-0 loss 12/2 in
		College Cup Semifinals vs. Stanford.
9	2005	Began with a 3-0 win 10/2 vs. Virginia Tech; ended with a 2-0 loss 11/4 to Virginia.
8	2006	Began with a 2-0 win 9/24 at NC State; ended with a 3-1 loss 10/22 at Duke.
7	2000	Began with a 3-1 victory 9/22 vs. UCF; ended with a 2-0 loss 10/20 at Maryland.
7	2005	Began with a 4-0 win 8/26 vs. Southern Cal; ended with a 4-1 loss 9/22 to
		North Carolina

Began with a 8-0 win 9/13 vs. UAB; ended with a 3-0 loss 10/8 at Wake Forest.

ALL-TIME WINNING STREAKS (START OF A SEASON)

7	2005	Began with a 4-0 win 8/26 vs. Southern Cal; ended with a 4-1 loss 9/22 to
		North Carolina.
6	2006	Began with a 2-1 win 8/27 vs. Portland; ended with a 2-1 loss 9/21 at North Carolina.
5	2009	Began with a 7-0 win 8/21 vs. JU; ended with a 1-0 (ot) loss 9/10 at UCF.

ALL-TIME UNBEATEN STREAKS (START OF A SEASON)

7	2005	Began with a 4-0 win 8/26 vs. Southern Cal; ended with a 4-1 loss 9/22 to
		North Carolina.
6	2006	Began with a 2-1 win 8/27 vs. Portland; ended with a 2-1 loss 9/21 at North Carolina.
5	2009	Began with a 7-0 win 8/21 vs. III: ended with a 1-0 (ot) loss 9/10 at IICE

CONSECUTIVE HOME VICTORIES

18	2008-09	Began with a 3-1 win 9/28/08 vs. VT; ended with a 2-0 loss 11/27/09
		in NCAA Quarterfinals to Notre Dame.
11	2003-04	Began with a 7-1 win 9/19 vs. Miami; ended with a 2-1 loss 9/14 to Florida.
10	2005-06	Began with a 3-1 win 9/25 vs. NC State; ended with a 0-0 (20t) tie 9/28 to Virginia.
10	2007-08	Began with a 4-1 win 9/30 vs. NC State; ended with a 1-0 loss 9/7 vs. Florida.

HOME UNBEATEN STREAKS

24	2005-07	Began with a 3-1 win 9/25/05 vs. NC State; ended with a 2-1 (ot) 9/27/07 to
		North Carolina.
18	2008-09	Began with a 3-1 win 9/28/08 vs. VT; ended with a 2-0 loss 11/27/09
		in NCAA Quarterfinals to Notre Dame.
14	2010-11	Began with a 3-1 win 9/12/10 vs. UCF; ended with a 2-0 loss 9/29/11 to UNC.
12	2000-02	Began with a 4-1 win 11/8 vs. Jacksonville in the NCAA Regional; ended with
		2-1 loss 9/8 to LSU.
1.1	2002 04	Boson with a 7.1 win 0/10 vs. Minmit and d with a 2.1 loss 0/10 to Florida

CONSECUTIVE ROAD VICTORIES

5	2005	Began with a 4-0 win 8/26 vs. Southern Cal; ended with a 1-0 loss 9/29 to Virginia.
5	1996	Began with a 4-1 win 8/31 at West Florida; ended with a 3-0 loss 9/22 at Duke.
3	2011	Seven times total - last:
		Began with a 2-0 win 10/27 at Virginia Tech; ended with a 1-1 tie 11/6 in ACC
		Tournament Championship game in Cary, N.C. vs. Wake Forest.

ROAD UNBEATEN STREAKS

12	2008	Began with a 4-1 win 8/29 at Penn State; ended with a 2-0 loss 11/28 at
		Notre Dame in NCAA Quarterfinals.
9	2004-05	Began with a 3-2 win 10/17 vs. NC State; ended with a 1-0 loss 9/29 to Virginia.
6	2011	Began with a 2-0 win 10/27 at Virginia Tech; ended with a 3-0 loss 12/2 in
		College Cup Semifinals vs. Stanford.
5	2002	Began with a 2-1 win 9/11 at Miami; ended with a 1-0 loss 11/24 at Connecticut.
5	1996	Began with a 4-1 win 8/31 vs. West Florida; ended with a 3-0 loss 9/22 at Duke.

ACC WIN STREAKS

/	2008	Began with a 3-1 win 9/28 vs. Virginia Tech; ended with a 2-2 tie 10/30 at UNC.
7	2005	Began with a 3-0 win 10/2 vs. Virginia Tech; ended with a 2-1 loss 9/21 at UNC.
5	2009-10	Began with a 2-1 win 11/1 at Virginia Tech; ended with a 1-0 loss 10/14 at
		North Carolina.
4	2008-09	Began with a 5-2 win 11/2 at NC State; ended with a 3-0 loss 10/8 at
		Wake Forest.
4	2007	Began with a 1-0 win 10/7 at Virginia Tech; ended with a 3-2 loss 10/25 at
		Wake Forest.

ACC UNBEATEN STREAKS

12	08-09	Began with a 3-1 win 9/28 vs. Virginia Tech; ended with a 3-0 loss 10/8 at
		Wake Forest.
. 7	05-06	Began with a 3-0 win 10/2 vs. Virginia Tech; ended with a 2-1 loss 9/21 at
		North Carolina.
7	2006	Began with a 2-0 win 9/24 at NC State; ended with a 3-0 loss 10/22 at Duke.
6	2007	Began with a 4.1 win 9/30 ve NC State: ended with a 3.2 loss 10/25 at Walze Forest

CONSECUTIVE SHUTOUTS (TEAM)

6	2003	Began with a 3-0 win 10/7 at UCF; ended with a 1-0 loss 10/31 at North Carolina.
4	(2) 2008	Began with 1-0 win 10/2 at Maryland; ended with a 5-2 win 10/19 vs Duke;
		Began with 0-0 tie 11/5 vs. Virginia Tech; ended with 2-0 loss 11/28 at Notre Dame.
4	2006	Began with a 3-0 win 10/24 vs. Jacksonville; ended with a 2-1 loss 11/5 to UNC.
4	2005	Began with a 7-0 win 9/1 vs. Jacksonville; ended with a 4-2 win 9/16 at Florida.

CONSECUTIVE SHUTOUTS (INDIVIDUAL)

COLUBEC		1 11 0	HOTOCIS (INDIVIDUAL)
Joy McKenzie	6	2003	Began with a 3-0 win 10/7 at UCF; ended with a 1-0 loss 10/31 at UNC.
Kate Milstead	4	2008	Began with a 1-0 win 10/2 at Maryland; ended with a 5-2 win 10/19 vs. Duke.
Ali Mims	4	2005	Began with a 7-0 win $9/1$ vs. Jacksonville; ended with a 4-2 win $9/16$ at Florida.
Erin McNulty	3	2007	Began with a 1-0 win $10/7$ at Virginia Tech; ended with a 4-1 win $10/21$ vs. Miami.
Ali Mims	3	2006	Beganwitha 0-0 tie 10/28 vs. Clemson; ended with a 2-1 loss 11/5 to UNC.
Ali Mims	3	2005	Began with a 5 -0 win $10/25$ vs. The Citadel; ended with a 2 -0 loss $11/4$ to Virginia.
Sarah Crawford	3	2000	Beganwitha1-0win10/1atOregon;endedwitha3-2win10/17vs.UNC.
Jamie Gurtov	3	1999	Began with a 1-0 win 9/7 at USF; ended with a 9-0 loss 9/17 at UNC.
Melissa Juhl	3	1997	Began with a 3-0 win $10/5$ at Elon; ended with a 6-0 loss $10/15$ at Florida.
Kelsey Wys	3	2010	Began with a 1-0 win 9/19 vs Arkandas; ended with a 3-1 win 10/3 vs. Duke.

CONSECUTIVE SHUTOUT MINUTES (TEAM)

799:29	2003	Began with a 3-2 loss 10/4 at Virginia; ended with a 1-0 loss 10/31 at North Carolina.
469:07	2008	Began with a 3-1 win 9/28 vs. Virginia Tech; ended with a 5-2 win 10/19 vs. Duke
460:51	2006	Began with a 3-1 loss 10/22 at Duke; ended with a 2-1 loss 11/5 to North Carolina.
439:51	2008	Began with a 5-2 win 11/2 at NC State; ended with a 2-0 loss 11/28 at
		Notre Dame in NCAA Quarterfinals
392:24	2005	Began in a 2-1 win 8/28 at Loyola Marymount; ended with a 4-2 win 9/16
		at Florida.

CONSECUTIVE ACC SHUTOUTS

4	2003	Began with a 3-0 win 10/10 vs. Duke; ended with a 1-0 loss 10/31 at
		North Carolina.
4	2000	D :1 40 : 40/2 -35 1 1 1 1 1 :1 50 : 40/40 D 1

4 2008 Began with a 1-0 win 10/2 at Maryland; ended with a 5-2 win 10/19 vs. Duke.

CONSECUTIVE GAMES WITH A GOAL SCORED (TEAM)

26	06-07	Began with a 2-1 (ot) loss 11/5/06 vs. North Carolina at ACC Tournament;
		ended with a 1-0 loss 11/11/07 vs. North Carolina at ACC Tournament.
21	2002	Began with a 2-1 win over Oregon 9/1; ended with a 1-0 loss to Connecticut 11/24.
14	2000	Began with a 3-2 win over Florida 8/25; ended with a 0-0 tie at NC State 10/14.
12	2001	Began with a 3-2 win over Louisville; ended with a 0-0 tie vs. Virginia 11/9.
12	2010	Beganwitha 1-0 winover Wash State 8/20; ended with a 1-0 loss at North Carolina 10/14.

CONSECUTIVE GAMES WITH A GOAL SCORED (INDIVIDUAL)

WIIIIAU	$\mathbf{O}\mathbf{A}$	LJC	OKED (INDIVIDUAL)
Mami Yamaguchi	7	2007	Began 9/3 vs. Cal State Northridge; ended 9/22 at UCF.
Sanna Talonen	6	2008	Began 10/12 at Miami; ended 11/2 at NC State.
Cindy Schofield	5	2001	Began 10/19 vs. NC State; ended 11/7 vs. Maryland.
Selin Kuralay	4	2006	Began 9/1 at Arizona State; ended 9/14 at FAU.
India Trotter	4	2005	Began 11/11 vs. FAU; ended 12/2 to UCLA.
Emma Breland	4	2000	Began 9/24 vs. FIU; ended 10/14 at NC State.
Kelley Poole	4	1996	Began 9/29 against Furman; ended 10/13 vs. Maryland.



ALL-TIME HAT TRICKS

9/22/11at Clemson, Tiffany McCarty (3), Jr
8/21/09vs Jacksonville, Becky Edwards (3), Sr
11/30/07vs Connecticut, Sanna Talonen (3), Fr
11/16/07vs Kennesaw St., Sanna Talonen (3), Fr
9/18/07 vs North Florida, Mami Yamaguchi (3), Jr
9/12/07vs Troy, Mami Yamaguchi (3), Jr
9/3/07.vs Cal St. Northridge, Mami Yamaguchi (3), Jr
11/10/06vs Jacksonville, Katrin Schmidt (3), So
10/2/05at Virginia Tech, Viola Oderecht (3), Jr
10/27/03vs FAU, Leah Gallegos (4), So
9/20/02vs Clemson, Leah Gallegos (3), Fr
10/23/01vs Miami, Cindy Schofield (3), Jr
9/01/98vs Furman, Maren Vik Edvardsen (4), Fr
9/15/96at Jacksonville, Kasey McCall (3), Fr
10/27/95at Georgia, Alex Osorio (3), Fr
9/13/95vs Jacksonville, Kelly McGrath (3), Sr
9/13/95vs Jacksonville, Alex Osorio (3), Fr

ALL-TIME MULTI-GOAL GAMES
2011 Tiffany McCarty (CU, UF)
2010
Casey Short (NCSU, MTSU)
2009 Becky Edwards (JU)
Rachel Lim (USA, UAB)
Jessica Price (STET, WSU, CU, SELA)
Tiffany McCarty (WSU, UAB, CU, VT)
Katie Bolinsky (UAB)
2008Amanda DaCosta (UCF)
Casey Short (UCF)
Tiffany McCarty (PSU, USC, Duke)
Sanna Talonen (UConn, Auburn, UNC, MVSU)
Marissa Kazbour (WF)
Sarah Wagenfuhr (NCSU)
2007 Sanna Talonen (FMU, Troy, Miami, KSU, UConn)
Mami Yamaguchi (CSNU, Troy, UNF, CLEM, WF)
Becky Edwards (Troy)
Erika Sutton (FMU)
Lauren Switzer (WF)
Kirsten van de Ven (LSU)
2006
Selin Kuralay (WF)
2005India Trotter (JU, FAU)
Selin Kuralay (UCF, UF, CLEM)
Holly Peltzer (UF, CLEM)
Viola Odebrecht (VT)
Alli Ferreri (Citadel)
2004
2003Leah Gallegos (JU, USF, WF, Duke, FAU)
Katie Beal (SDSU)
Camie Bybee (UM)
Julia Schnugg (UM)
2002 Leah Gallegos (CLEM)
Cindy Schofield (WF, GMU, JU)
Erica Lewis (NCSU)
2001Cindy Schofield (GMU, UCF, UM)
Amber Tollefson (CLEM, MD)
Jez Ratliff (NCSU)
Camie Bybee (MD)
2000Emma Breland (JU, Ore St, TX A&M)
Marte Vik Edvardsen (UM)
1999Maren Vik Edvardsen (Mercer, Stetson)
1998 Danielle Ford (MD)
Maren Vik Edvardsen (Furman, Syracuse)
1996Kasey McCall (App ST, JU)
Erin Grimsley (UNF)
Kelly Poole (Furman)
1995Alex Osorio (JU)

Kelly McGrath (JU) Jessica Driscoll (JU)

HIGHEST RANKING BY POLL

NSCAA	2 (9/4/06-9/18/06; Final 2007)
SoccerBuzz	2 (8/27/06-9/18/06)
SoccerTimes	2 (9/4/06-9/18/06; Final 2007)
Soccer America	
CollegeSoccer.com	7 (9/03/01)

FSU'S ALL-TIME COMEBACK WINS

FSU'S ALL-	TIME COME	EBAC	K	WIN	S
Date	Team (Rank)	Def	icit	Fi	nal
Nov. 6, 2011	Wake Forest (9)*		1-0	(2ot)	1-1
Nov. 4, 2011	Virginia (5)		1-0		2-1
Oct. 23, 2011	Miami		2-1		4-2
Oct. 3, 2010	Duke (16)		1-0		3-1
Nov. 20, 2009	Texas A&M (23))	1-0	(2ot)	2-1
Oct. 22, 2009	North Carolina	(2)	2-1	(2ot)	3-2
Nov. 2, 2008	NC State		2-0		5-2
Nov. 30, 2007	Connecticut (24)1-0 &	2-1	(2ot)	3-2
Sept. 30, 2007	NC State		1-0		4-1
Nov. 24, 2006	Clemson (23)		1-0		2-1
Oct. 19, 2006	Wake Forest (9)	1-0 &	2-1		3-2
Oct. 11, 2006	Stetson		1-0		2-1
Oct. 1, 2006	Virginia Tech		1-0		2-1
Aug. 27, 2006	Portland (1)		1-0		2-1
Oct. 21, 2005	Wake Forest		1-0		4-1
Sept. 16, 2005	Florida		2-1		4-2
Aug. 28, 2005	Loyola Marymour	nt	1-0	(2ot)	2-1
Aug. 29, 2004	Southern Cal		1-0		2-1
Aug. 27, 2004	Arizona State		1-0		3-2
Nov. 16, 2003	Auburn (16)		1-0	(ot)	2-1
Sept. 26, 2003	Maryland (14)		1-0		2-1
Sept. 27, 2002	Florida (21)		1-0		2-1
Sept. 20, 2002	Clemson (17)		3-2	(ot)	4-3
Nov. 4, 2001	Jacksonville		1-0		5-1
Oct. 7, 2001	Duke		2-0		3-2
Sept. 30, 2001	Louisville		1-0		3-2
Sept. 21, 2001	Kansas		1-0		4-1
Sept. 17, 2001	Clemson (7)		2-1		3-2
Oct. 17, 2000	North Carolina	(2)	1-0	(2ot)	3-2
Sept. 29, 2000	Oregon State		1-0		2-1
Aug. 27, 2000	South Florida		1-0	(2ot)	2-1
Aug. 25, 2000	Florida (6)		2-1		3-2
Oct. 18, 1998	Maryland		1-0	(ot)	3-2
Sept. 5, 1998	Syracuse		2-1		3-2
Sept. 11, 1997	South Alabama		1-0		2-1
Oct. 27, 1996	NC State		2-1		4-2
BOLD denotes	home game				
*denotes ACC (Championship gam	e won	in pl	ks (3-1)
			^	-	

FSU'S ALL-TIME GOLDEN GOALS

ISUSALL	TIME OOLL	LIN GOALS
Date	Player	Team
Oct. 30, 2011	. Jessica Price^	^at North Carolina
Sept. 30, 2010	. Rachel Lim	Wake Forest
Sept. 19, 2010	. Tori Huster	Arkansas
Nov. 20, 2009	. Jessica Price	^Texas A&M
Oct. 22, 2009	. Ella Stephan	North Carolina
Sept. 18, 2009	. Toni Pressley	at Florida
Oct. 2, 2008	. Sanna Talonen	at Maryland
Nov. 30, 2007	. Sanna Talonen	^Connecticut
Sept. 1, 2006	. Selin Kuralay	at Arizona State
	. Mami Yamaguchi	
	. Selin Kuralay at 1	
	. Leah Gallegos	
	. Leah Gallegos	
	. Leah Gallegos	
Sept. 21, 2003	. Julia Schnugg	Ole Miss
	. Leah Gallegos	
Oct. 7, 2001	. Jez Ratliff	Duke
	. Cindy Schofield	
	. Kristin Boyce	
	. Marte Vik Edvards	
Oct. 18, 1998	. Alex Osorio	at Maryland
	. Sally ShelgrenFl	
^ denotes NCA	A Tournament Matc	h

| WINS OVER RANKED TEAMS

WINS OVE NSCAA Ranking	g At Time of the Game
Date	Site Team, Score
Nov. 8, 2011	H^No. 8 Virginia, 3-0
Nov. 4, 2011	N* No. 5 Virginia, 2-
Oct. 30, 2011	A*No. 11 North Carolina, 1-0 (20t
Oct. 16, 2011	HNo. 9 Boston College, 1-0
Sept. 9, 2011	ANo. 9 Florida, 3-2
Sept. 2, 2011	HNo. 11 Marquette, 3-
Aug. 19, 2011	ANo. 19 Oregon State, 1-0
Nov. 20, 2010	H^No. 12 Marquette, 3-0
Nov. 14, 2010	H^No. 25 South Florida, 2-
Oct 31, 2010	ANo. 11 Boston College, 1-0
Oct 3, 2010	HNo. 16 Duke, 3-1
Sept. 30, 2010	H No. 19 Wake Forest, 1-0
Aug. 20, 2010	ANo. 18 Washington State, 1-0
Nov. 20, 2009	H^ No. 22 Texas A&M, 2-1 (20t
Nov. 6, 2009	N* No. 14 Virginia Tech, 2-0
Nov. 1, 2009	A No. 17 Virginia Tech, 2-
Oct. 22, 2009	HNo. 2 North Carolina, 3-2 (2ot
Sept. 27, 2009	HNo. 3 Boston College, 3-2
Sept. 24, 2009	HNo. 9 Maryland, 2-
Sept. 18, 2009	A
Sept. 13, 2009	HNo. 24 UAB, 8-0
Sept. 4, 2009	HNo. 10 Penn State, 2-
Nov. 22, 2008	H^No. 10 Boston College, 1-
Oct. 19, 2008	HNo. 9 Duke, 5-2
Oct. 16, 2008	H
Oct. 5, 2008	A
Aug. 31, 2008	NNo. 12 Connecticut, 3-
Aug. 29, 2008	ANo. 9 Penn State, 4-
Dec. 7, 2007	N^No. 11 Notre Dame, 3-2
Nov. 30, 2007	H^No. 24 Connecticut, 3-2 (2ot
Nov. 23, 2007	H^No. 7 Texas, 4-0
Nov. 9, 2007	N*
Nov. 7, 2007 Nov. 1, 2007	N*No. 15 Boston College, 1-0
Oct. 14, 2007	A
Nov. 24, 2006	H^No. 21 Clemson, 2-
Nov. 19, 2006	H^No. 15 Illinois, 1-
Nov. 12, 2006	H^No. 24 California, 3-
Oct. 19, 2006	A
Aug. 27, 2006	HNo. 1 Portland, 2-
Nov. 20, 2005	H^No. 6 California, 2-
Nov. 2, 2005	N*No. 23 Clemson, 4-0
Oct. 29, 2005	ANo. 23 Clemson, 3-0
Oct. 23, 2005	HNo. 6 Duke, 2-1 (20t
Oct. 21, 2005	H No. 23 Wake Forest, 4-
Oct. 9, 2005	HNo. 10 Boston College, 3-0
Sept. 16, 2005	ANo. 13 Florida, 4-
Sept. 17, 2004	HNo. 10 Clemson, 2-
Aug. 27, 2004	HNo. 16 Arizona State, 3-
Nov. 28, 2003	A^No. 8 Florida, 1-
Nov. 23, 2003	A^No. 10 West Virginia, 3-2 (20t
Nov. 17, 2003	N* No. 25 Maryland, 1-
Oct. 10, 2003	HNo. 15 Duke, 3-0
Oct. 25, 2002	A No. 22 Maryland, 1-
Oct. 18, 2002	ANo. 20 NC State, 5-
Sept. 17, 2001	ANo. 9 Clemson, 3-
Nov. 12, 2000	A^No. 11 Florida, 2-
Oct. 17, 2000	HNo. 3 North Carolina, 3-2 (2ot
Oct. 7, 2000	H No. 20 Wake Forest, 2-
Sept. 10, 2000	HNo. 7 Texas A&M, 4-
Aug. 25, 2000	HNo. 10 Florida, 3-2
Oct. 27, 1996	HNo. 18 NC State, 4-2
Oct. 20, 1996	HNo. 10 Clemson, 1-0
	A Tournament Match

^{*} denotes ACC Tournament Match

^^ denotes ACC Tournament Match






MAMI YAMAGUCHI 2007 National Player of the Year

- M.A.C. Hermann Trophy Winner
- NSCAA National Player of the Year
- ACC Offensive Player of the Year
- First Team All-ACC
- Consensus First Team All-American
- National leader in points (66)
- Second in nation in goals (24) and assists (18)
- Finished 2007 as only player in nation to rank in top 10 in points/game, goals/game, assists/game
- Set FSU individual season records for points, goals, assists and multi-goal games
- All-time career assists leader at FSU with 30
- First Seminole in school history to record double-digit goals and assists in a single-season
- Recorded five multiple goal games including three hat tricks during her junior season



AMANDA DACOSTA 2007 National Freshman of the Year

- Soccer Buzz National Freshman of the Year
- Soccer Buzz Second Team All-American
- Soccer Buzz & Soccer America First Team
- Freshman All-American
- Second Team All-ACC & ACC All-Freshman Team
- Became only the second freshman at FSU to garner a spot on both league teams in the same year
- Member of NCAA & ACC All-Tournament teams
- Started all 27 games as a freshman
- Third on team with 21 points on 6 goals and 9 assists
- Nine assists second most all-time among Seminole freshman; tied for seventh in ACC in assists/game
- Recorded three GWGs including the decisive goal against Notre Dame in the College Cup semifinals



BECKY EDWARDS

2009 CoSIDA Academic All-American

- Third team CoSIDA Academic All-American the first by a soccer player in school history
- Two-time, First Team NSCAA Scholar All-American earning the distinction in 2008 & 2009
- Three-time, CoSIDA Academic All-District honoree garnering first team honors in 2007 & 2009
- Four-time member of the ACC All-Academic team
- Three-time member of the ACC Academic Honor Roll
- Finished career ranked in the top 10 in game appearances, starts, assists and game-winning assists
- Claimed a gold medal in 2008 as a member of the U.S. U-20 Women's National Team that captured the FIFA Youth World Cup in Chile
- Became the first Seminole drafted in the Women's Professional Soccer League selected by the FC Gold Pride in the second round with the 12th overall pick



SANNA TALONEN 2007 National Freshman of the Year

- Soccer America National Freshman of the Year
- Soccer America & Soccer Buzz First Team
- Freshman All-American
- Soccer Buzz Freshman of the Year Finalist
- Member of NCAA & ACC All-Tournament teams
- Set FSU freshman single-season records for shots (68), points (42), goals (18) and GWG (6)
- Led the ACC with six game-winning goals
- Tied FSU all-time record for postseason points (17) and goals (8) in just one season
- Finished in the top 10 in the ACC in points/game, goals/game and shots/game
- Tallied six multiple point performances and five multi-goal games including two hat tricks in the NCAA Tournament

NATIONAL HONORS

M.A.C. HERMANN TROPHY

Leah Gallegos Watch List, 2004
Kelly RowlandWatch List, 2005
Selin Kuralay Watch List & Semifinalist, 2006
India Trotter Watch List & Semifinalist, 2006
Mami Yamaguchi Semifinalist, Finalist & Winner, 2007
Sarah WagenfuhrWatch List, 2007
Amanda DaCostaWatch List, 2008
Becky Edwards Watch List, 2008
Sanna TalonenSemifinalist, 2008
Amanda DaCostaWatch List, 2009
Becky Edwards Watch List & Semifinalist, 2009
Tiffany McCartySemifinalist, 2009
Toni PressleyWatch List, 2010
Tiffany McCarty Watch List, 2010
Ines JaurenaSemifinalist, 2011
Tiffany McCarty Watch List & Semifinalist, 2011
Toni Pressley

HONDA AWARD

India Trotter	Finalist,	2006
Mami Yamaguchi	Finalist	2007

CoSIDA/ESPN THE MAGAZINE ACADEMIC ALL-AMERICAN

Becky Edwards Third Team, 2009

NSCAA

PLAYER OF THE YEAR

Mami	Vamaguchi	 2007

ALL-AMERICANS

Leah Gallegos	Third Team, 2003
India Trotter	Second Team, 2005
Kelly Rowland	First Team, 2006
India Trotter	First Team, 2006
Selin Kuralay	Second Team, 2006
Mami Yamaguchi	First Team, 2007
Amanda DaCosta	First Team, 2008
Becky Edwards	First Team, 2008
Sanna Talonen	
Sarah Wagenfuhr	Second Team, 2008
Becky Edwards	First Team, 2009
Tiffany McCarty	First Team, 2009
Amanda DaCosta	
Toni Pressley	
Ines Jaurena	Second Team, 2011
Tiffany McCarty	Second Team, 2011
Tori Huster	

SCHOLAR ALL-AMERICANS

India Trotter	First Team, 2005
Katrin Schmidt	First Team, 2007
Kirsten van de Ven	First Team, 2007
Team Academic Award	Team GPA - 3.03, 2007
Becky Edwards	First Team, 2008
Becky Edwards	First Team, 2009
Tori Huster	First Team, 2011

WEEKLY HONORS

WEEKET HONORS
Sanna Talonen Player of the Week (10/20/08)
Sanna TalonenPlayer of the Week (11/3/08)
Jessica Price
Tiffany McCartyPlayer of the Week (9/30/09)
Ella StephanPlayer of the Week (10/28/09)



SOCCER AMERICA

INDIVIDUAL ACCOLAI	<u>DES</u>
Selin Kuralay	Team MVP, 2005
India Trotter	Team MVP, 2006
Mami Yamaguchi	First Team MVP, 2007
Sanna Talonen	First Team MVP, 2008
Amanda DaCosta	Second Team MVP, 2008
Tiffany McCarty	First Team MVP, 2009
Becky Edwards	Second Team MVP, 2009
Toni Pressley	First Team MVP, 2010
Tiffany McCarty	First Team MVP, 2011
Sanna Talonen	Freshman of the Year, 2007
Patrick Roker	Coach of the Year 2003

Mark KrikorianCoach of the Year, 2005

FRESHMAN ALL-AMERICANS

THE CHILL THE THEFT	3141 (3111 10
Emma Breland	All-Freshman Team, 2000
India Trotter	Freshman All-American, 2003
Kelly Rowland	Freshman All-American, 2003
Becky Edwards	Second Team, 2006
Amanda DaCosta	First Team, 2007
Sanna Talonen	First Team, 2007
Erin McNulty	Second Team, 2007
Tiffany McCarty	First Team, 2008
Casey Short	Second Team, 2008
Ines Jaurena	Second Team, 2009
Kassey Kallman	First Team, 2010
Kelsey Wys	Second Team, 2010
	First Team, 2011

	, , , , , , , , , , , , , , , , , , , ,
WEEKLY HONO	PRS
	Team of the Week (10/28/96)
Heather Dyche	Team of the Week (8/31/00
April Murphy	
	Team of the Week (9/14/00)
Leah Gallegos	
Cindy Schofield	Team of the Week (10/30/02)
Katie Beal	
	Team of the Week (9/30/03)
Leah Gallegos	Team of the Week (10/15/03)
Kelly Rowland	Team of the Week (10/29/03)
	Team of the Week (11/12/03)
Kelly Rowland	
	Team of the Week (10/12/04)
Mami Yamaguchi	Player/Team of the Week (8/30/06)
	Team of the Week (9/5/06)
	Team of the Week (8/25/08)
	Team of the Week (9/29/08)
	Player/Team of the Week (11/3/08)
	Team of the Week (8/24/09)
Jessica Price	Team of the Week (9/8/09)
Toni Pressley	Team of the Week (9/22/09)
Tiffany McCarty	Team of the Week (9/29/09)
Ella Stephan	Team of the Week (10/26/09
	Team of the Week (9/7/11)
	Team of the Week (9/13/11)
0,,,,	tirTeam of the Week (10/20/11)
Tiana Brockway	Team of the Week (11/1/11)

TOPDRAWERSOCCER.COM

INDIVIDUAL ACCOLADE	S
---------------------	---

Sanna Talonen	Team of Season - Second, 2008
Becky Edwards	Team of Season - First, 2009
Tiffany McCarty	Team of Season - First, 2009
Toni Pressley	Team of Season - Third, 2010

ALL-ROOKIE TEAM

Tiffany McCarty	First Team, 2008
Kassey Kallman	
Kelsey Wys	,

WEEKLY HONORS

WEEKLY HONORS
Tiffany McCartyTeam of the Week (8/31/08)
Jessica PriceTeam of the Week (9/7/09)
Tiffany McCartyTeam of the Week (9/28/09)
Team of the Week (10/19/09)
Ella StephanTeam of the Week (10/26/09)
Jessica PriceTeam of the Week (12/16/09)
Kelsey WysTeam of the Week (8/23/10)
Rachel LimTeam of the Week (10/4/10)
Toni PressleyTeam of the Week (12/15/10)
Kassey KallmanTeam of the Week (12/22/10)
Kassey KallmanTeam of the Week (8/29/11)
Tiffany McCartyTeam of the Week (9/12/11)
Team of the Week (9/26/11) & (11/29/11)
Kelsey WysTeam of the Week (11/7/11)
Tiana BrockwayTeam of the Week (11/14/11)
Janice CaymanTeam of the Week (11/21/11)
Dagny BrynjarsdottirTeam of the Week (11/29/11)
Ines JaurenaTeam of the Week (11/29/11)

SOCCER BUZZ

INDIVIDUAL ACCOLADES

Selin Kuralay	Player of	the Year	Finalist,	2005
Viola Odebrecht	Player of	the Year	Finalist,	2005
Selin Kuralay	Player of	the Year	Finalist,	2006
Katrin Schmidt	Player of	the Year	Finalist,	2006
Mami Yamaguchi	Player of	the Year	Finalist,	2007
Sanna Talonen	Player of	the Year	Finalist,	2008
Amanda DaCosta	Player of	the Year	Finalist,	2008
Amanda DaCosta	Freshi	man of t	he Year,	2007
Emma BrelandF	reshman of	the Year	Finalist,	2000
Katrin Schmidt F	reshman of	the Year	Finalist,	2005
Sanna Talonen F	reshman of	the Year	Finalist,	2007
Tiffany McCarty F	reshman of	the Year	Finalist,	2008
Mark Krikorian	Co	oach of t	he Year,	2005
Patrick Baker R	unner-Up Co	oach of t	he Year,	2000
Patrick Baker R	unner-Up Co	oach of t	he Year,	2003

ALL-AMERICANS

ALL-AMERICANS	
Emma Breland	Third Team, 2000
Cindy Schofield	Honorable Mention, 2001
Amber Tollefson	Honorable Mention, 2001
Cindy Schofield	Third Team, 2002
Leah Gallegos	First Team, 2003
Katie Beal	Third Team, 2003
Kelly Rowland	Second Team, 2004
	First Team, 2005
India Trotter	Second Team, 2005
Selin Kuralay	Third Team, 2005
	First Team, 2006
Katrin Schmidt	Second Team, 2006
India Trotter	Second Team, 2006
Mami Yamaguchi	First Team, 2007
Amanda DaCosta	Second Team, 2007
Becky Edwards	Fourth Team, 2007
Amanda DaCosta	First Team, 2008
	First Team, 2008
Sarah Wagenfuhr	Second Team, 2008
~	

FRESHMAN ALL-AMERICANS

Emma Breland	First Team, 2000
Katie Beal	First Team, 2001
Camie Bybee	Second Team, 2001
India Trotter	
Julia Schnugg	First Team, 2003
Kelly Rowland	Honorable Mention, 2003
Sarah Wagenfuhr	First Team, 2005
Katrin Schmidt	Second Team, 2005
Mami Yamaguchi	Honorable Mention, 2005
Amanda DaCosta	First Team, 2007
Sanna Talonen	First Team, 2007
Marissa Kazbour	Fourth Team, 2007
Erin McNulty	Fourth Team, 2007
Tiffany McCarty	First Team, 2008
Tori Huster	Third Team, 2008

WEEKLY HONORS

Marte Vik EdvardsenTeam of the Week (9/05/01)
Camie BybeeTeam of the Week (9/26/01)
Cindy SchofieldTeam of the Week (10/10/01)
Leah GallegosTeam of the Week (9/25/02)
Cindy SchofieldTeam of the Week (10/30/02)
Julia SchnuggTeam of the Week (9/24/03)
Leah GallegosTeam of the Week (10/15/03)
Kelly Rowland Team of the Week (11/12/03)
Camie BybeeTeam of the Week (9/01/04)
Kelly RowlandTeam of the Week (9/21/04)
Team of the Week (10/13/04)
Mami YamaguchiTeam of the Week (8/30/06)
Katrin SchmidtTeam of the Week (10/10/06)
Ali MimsTeam of the Week (11/7/06)
Becky EdwardsTeam of the Week (10/1/07)
Katrin SchmidtTeam of the Week (10/8/07)
Mami YamaguchiTeam of the Week (10/29/07)
Amanda DaCostaTeam of the Week (11/5/07)
Tiffany McCartyTeam of the Week (8/25/08)
Team of the Week (10/13/08)
Sarah WagenfuhrTeam of the Week (9/29/08)
Sanna TalonenTeam of the Week (10/27/08)

NCAA - COLLEGE CUP

India Trotter All-To	ournament Team, 2003, 2005, 2006
Kelly Rowland	All-Tournament Team, 2006
Mami Yamaguchi	All-Tournament Team, 2007
Amanda DaCosta	All-Tournament Team, 2007
Sanna Talonen	All-Tournament Team, 2007
Tori Huster	All-Tournament Team, 2011

REGIONAL HONORS

NSCAA SOUTH ALL-REGION

Melissa Juhl	Second Team, 1996
Emma Breland	Second Team, 2000
Sarah Crawford	Third Team, 2000
Rachael Watkin	Third Team, 2000
Cindy Schofield	Second Team, 2001
Amber Tollefson	Second Team, 2001
Cindy Schofield	Second Team, 2002

NSCAA SOUTHEAST ALL-REGION

Leah Gallegos	First Team, 2003
Katie Beal	Second Team, 2003
Kristin Boyce	Third Team, 2003
Joy McKenzie	Third Team, 2003
Kelly Rowland	Second Team, 2004
Julia Schnugg	Third Team, 2004
Joy McKenzie	Third Team, 2004
India Trotter	Third Team, 2004
Viola Odebrecht	First Team, 2005
Selin Kuralay	First Team, 2005
India Trotter	First Team, 2005



Kelly Rowland	Second Team, 2005
Sarah Wagenfuhr	
Selin Kuralay	First Team, 2006
Kelly Rowland	First Team, 2006
India Trotter	
Katrin Schmidt	Second Team, 2006
Sarah Wagenfuhr	Second Team, 2006
Mami Yamaguchi	First Team, 2007
Becky Edwards	
Amanda DaCosta	
Amanda DaCosta	First Team, 2008
Becky Edwards	First Team, 2008
Sanna Talonen	
Sarah Wagenfuhr	
Tiffany McCarty	
Becky Edwards	
Tiffany McCarty	
Amanda DaCosta	
Toni Pressley	
Jessica Price	
Amanda DaCosta	
Toni Pressley	,
Tori Huster	
Tori Huster	,
Ines Jaurena	,
Tiffany McCarty	
Tittatiy 1916 Carty	113t Team, 2011

INDIVIDUAL ACCOLADES

Mark Krikorian....... SE Coach of the Year, 2005
Mick Statham...... Assistant Coach of the Year, 2005
Mark Krikorian...... SE Coach of the Year, 2009

ACADEMIC ALL-REGION

India Trotter	First Team, 2005
Katrin Schmidt	First Team, 2007
Kirsten van de Ven	First Team, 2007
Becky Edwards	First Team, 2008
Katrin Schmidt	Third Team, 2008
Becky Edwards	First Team, 2009
Marissa Kazbour	Honorable Mention, 2009
Casey Short	First Team, 2010
Janice Cayman	Second Team, 2010
Tori Huster	Second Team, 2010
Ella Stephan	Second Team, 2010
	First Team, 2011
Ella Stephan	Second Team, 2011
Janice Cayman	
Tiana Brockway	Third Team, 2011

SOCCER BUZZ SOUTHEAST ALL-REGION

INDIVIDUAL ACCOLADES

Patrick Baker	Coach of the Year, 2000
Emma Breland	Freshman of the Year, 2000
Patrick Baker	Runner-Up Coach of the Year, 2003
Mark Krikorian	Coach of the Year, 2005
Mami Yamaguchi	Player of the Year, 2007
Amanda DaCosta.	Freshman of the Year, 2007
Tiffany McCarty	Freshman of the Year, 2008

SOUTHEAST ALL-REGION

Emma Breland	First-Team, 2000
Sarah Crawford	Second Team, 2000
Marte Vik Edvardsen	Second Team, 2000
Rachael Watkin	Second Team, 2000
Cindy Schofield	First Team, 2001
Amber Tollefson	First Team, 2001
Katie Beal	
Kristin Boyce	Third Team, 2001
Cindy Schofield	
Kristin Boyce	Third Team, 2002
Amber Tollefson	
Leah Gallegos	First Team, 2003

Katie Beal	First Team, 2003
Joy McKenzie	Second Team, 2003
India Trotter	
Kelly Rowland	First Team, 2004
Joy McKenzie	Second Team, 2004
India Trotter	
Julia Schnugg	Second Team, 2004
Sara Wagenfuhr	Second Team, 2005
Kelly Rowland	Third Team, 2005
Katrin Schmidt	Third Team, 2005
Selin Kuralay	First Team, 2006
Katrin Schmidt	
India Trotter	First Team, 2006
Ali Mims	Second Team, 2006
Kelly Rowland	Second Team, 2006
Mami Yamaguchi	
Mami Yamaguchi	
Amanda DaCosta	
Becky Edwards	First Team, 2007
Katrin Schmidt	
Sanna Talonen	Second Team, 2007
Amanda DaCosta	First Team, 2008
Becky Edwards	First Team, 2008
Sanna Talonen	
Sarah Wagenfuhr	First Team, 2008
Ü	,

ALL-FRESHMAN

Danielle Foard Al	ll-Freshman Team, 1997
Emma Breland Al	ll-Freshman Team, 2000
Katie Beal Al	ll-Freshman Team, 2001
Camie Bybee Al	ll-Freshman Team, 2001
Leah Gallegos Al	
Kelly Rowland Al	
India Trotter Al	ll-Freshman Team, 2003
Julia Schnugg Al	ll-Freshman Team, 2003
Becky EdwardsAl	ll-Freshman Team, 2006
Amanda DaCostaAl	
Sanna TalonenAl	ll-Freshman Team, 2007
Marissa KazbourAl	l-Freshman Team, 2007
Erin McNultyAl	ll-Freshman Team, 2007
Tori HusterAl	ll-Freshman Team, 2008
Tiffany McCartyAl	ll-Freshman Team, 2008
Casey ShortAl	ll-Freshman Team, 2008
Ella StephanAl	

CoSIDA/ESPN THE MAGAZINE ACADEMIC ALL-DISTRICT

TICHE EMITC MEE DISTR	101
India Trotter	First Team, 2005
Kelly Rowland	
Holly Peltzer	Third Team, 2005
Katrin Schmidt	
Mami Yamaguchi	Third Team, 2006
Becky Edwards	
Katrin Schmidt	Second Team, 2007
Kirsten van de Ven	
Becky Edwards	Second Team, 2008
Sanna Talonen	
Marissa Kazbour	Third Team, 2008
Katrin Schmidt	Third Team, 2008
Lauren Switzer	Third Team, 2008
Becky Edwards	First Team, 2009
Tori Huster	
Marissa Kazbour	Third Team, 2009
Erin McNulty	Third Team, 2009
Tori Huster	Second Team, 2010
Tori Huster	First Team, 2011
Kassey Kallman	First Team, 2011
Janice Cayman	Second Team, 2011
	<i>'</i>

SOCCERFLA.COM

India Trotter Florida Player of the Year - 2005, 2006

WEEKLY HONORS

Tiffany McCarty.....Player of the Week (8/31/08)

COLLEGE SPORTS TELEVISION

Leah Gallegos Second Team All-American, 2003

SOCCER TIMES

ALL-AMERICANS	
Leah Gallegos	Second Team, 2003
Katie Beal	Honorable Mention, 2003
India Trotter	Honorable Mention, 2003



ACC HONORS
ACC OFFENSIVE PLAYER OF THE YEAR Mami Yamaguchi
ACC FRESHMAN OF THE YEAR Tiffany McCarty
ACC COACH OF THE YEAR Mark Krikorian2005 & 2009
ACC TOURNAMENT MVP Kelsey Wys2011
ACC SCHOLAR-ATHLETE OF THE YEAR Tori Huster2011
ALL-ACC Melissa Juhl, Second 1996 Emma Breland, First 2000 Cindy Schofield, First 2001 Amber Tollefson, Second 2001 Cindy Schofield, First 2002
Kristin Boyce, First
Julia Schnugg, Second 2004 Selin Kuralay, First 2005 Viola Odebrecht, First 2005 India Trotter, First 2005 Selin Kuralay, First 2006 Katrin Schmidt, First 2006
Nathri Schmidt, Frist. 2006 India Trotter, First. 2006 Kelly Rowland, Second. 2006 Mami Yamaguchi, First 2007 Amanda DaCosta, Second. 2007 Amanda DaCosta, First. 2008
Sanna Talonen, First 2008 Sarah Wagenfuhr, First 2008 Becky Edwards, Second 2008 Becky Edwards, First 2009 Tiffany McCarty, First 2009
Amanda DaCosta, Second. 2009 Toni Pressley, Second 2009 Jessica Price, Second 2009 Toni Pressley, First 2010 Amanda DaCosta, First 2010
Tori Huster, Second 2010 Ines Jaurena, Second 2010 Kassey Kallman, Second 2010 Kelsey Wys, Second 2010

 Casey Short, Second
 2010

 Tori Huster, First
 2011

 Ines Jaurena, First
 2011

 Tiffany McCarty, First
 2011



Tiffany McCarty is one of just six players in ACC history to earn both Player & Freshman of the Year accolades.

ALL-ACC FRESHMAN TEAM

Emma Breland2000
Katie Beal2001
Camie Bybee2001
Jez Ratliff2001
Leah Gallegos2002
Julia Schnugg
India Trotter
Libby Gianeskis
Sara Wagenfuhr
Katrin Schmidt
Mami Yamaguchi
Becky Edwards2006
Amanda DaCosta
Tori Huster 2008
Tiffany McCarty
Casey Short2008
Ines Jaurena
Kassey Kallman 2010
Dagny Brynjarsdottir2011
Jamia Fields2011

ACC ALL-TOURNAMENT TEAM

Sarah Crawford	2000
Rachael Watkin	2000
Katie Beal	2001
Heather Dyche	2001
Amber Tollefson	
Katie Beal	2003
Joy McKenzie	2003
Kelly Rowland	2003
Leah Gallegos	
Holly Peltzer	
Ali Mims	2006
Kelly Rowland	2006
India Trotter	2006
Mami Yamaguchi	2006
Amanda DaCosta	2007
Katrin Schmidt	2007
Lauren Switzer	2007
Mami Yamaguchi	2007
Amanda DaCosta	2009
Becky Edwards	2009
Tiffany McCarty	

Jessica Price	2009
Janice Cayman	
Tiffany McCarty	
Toni Pressley	
Jessica Price	
Kelsey Wys	

ACC STATISTICAL LEADERS

ACC STATISTICAL	L LEADERS
Cindy Schofield	17 Goals, 2001
Leah Gallegos	7 GWG, 2003
Mami Yamaguchi	66 points, 2007
Mami Yamaguchi	2.44 points/game, 2007
Mami Yamaguchi	24 goals, 2007
Mami Yamaguchi	0.89 goals/game, 2007
Mami Yamaguchi	18 assists, 2007
Mami Yamaguchi	0.67 assists/game, 2007
Sanna Talonen	6 GWG, 2007
Jessica Price	42 points, 2009
	1.68 points/game, 2009
Tiffany McCarty	17 goals, 2009
Tiffany McCarty	0.68 goals/game, 2009
Jessica Price	8 GWG, 2009
Kelsey Wys	91 saves, 2010
Kelsey Wys	12 shutouts, 2010
Kelsey Wys	0.55 shutouts per game, 2010
Kelsey Wys	

ACC PLAYER OF THE WEEK

ACC PLAYER OF TH	E WEEK
Oct. 21, 1996	Melissa Juhl
Oct. 19, 1998	Jill Ford
Sept. 24, 2001	Amber Tollefson
Oct. 8, 2001	Cindy Schofield
Nov. 5, 2001	Cindy Schofield
Sept. 23, 2002	Leah Gallegos
Oct. 14, 2003	Leah Gallegos
Sept. 20, 2004	Julia Schnugg
Oct. 11, 2004	Joy McKenzie
Sept. 12, 2005	
Sept. 19, 2005	Holly Peltzer
Oct. 31, 2005	Selin Kuralay
Aug. 28, 2006	Mami Yamaguch
Oct. 21, 2008	Sanna Taloner
Nov. 4, 2008	Sanna Taloner
Sept. 8, 2009	Jessica Price
Sept. 22, 2009	Toni Pressley
Sept. 29, 2009	Tiffany McCarty
Oct. 20, 2009	Tiffany McCarty
Oct. 27, 2009	Ella Stephan
Oct. 4, 2010	Rachel Lim
Sept. 6, 2011	Jessica Price
Sept. 13, 2011	Tiffany McCarty



HONORS AN


ACC ALL-ACADEMIC TEAM
By Year:
2005
20064
20076
20084
20096
2010
20118
By Name:
Becky Edwards (4)2006, 2007, 2008, 2009
Katrin Schmidt (4)2005, 2006, 2007, 2008
Tori Huster (3)
Marissa Kazbour (3) 2007, 2008, 2009
Janice Cayman (2)
Kassey Kallman (2)2010, 2011
Erin McNulty (2)
Jessica Price (2)
Sanna Talonen (2)
Kirsten van de Ven (2)2006, 2007
Kelsey Wys (2)2010, 2011
Tiana Brockway (1)2011
Amanda DaCosta (1)2010
Jamia Fields (1)2011
Ines Jaurena (1)2010
Tiffany McCarty (1)
Ali Mims (1)
Viola Odebrecht (1)
Kelly Rowland (1)
Casey Short (1)
Ella Stephan (1)2011
ACC ACADEMIC HONOR ROLL

ACC ACADEMIC HONOR ROLL
Five-Time Honoree

Jessica Price	2007,	2008,	2009,	2010,	2011
Б Ж. П					

Four-Time Honoree	
Kimmy Diaz	2006, 2007, 2008, 2009
Heather Dyche	1998, 1999, 2000, 2001
Jenny Garcia	1999, 2000, 2001, 2002
Ashley Halter	1997, 1998, 1999, 2000
Tori Huster	2008, 2009, 2010, 2011
Ianine Lavoie	1995, 1996, 1997, 1998

E: MALL 2007	2000	2000 20	10
Erin McNulty2007,			
April Murphy1997,			
Katrin Schmidt2005,			
Casey Short2008,	2009,	2010, 20	11
Ella Stephan2008,	2009,	2010, 20	11
Three-Time Honoree			
Kristin Boyce	2001	2002 20	13
Jessica Driscoll			
Becky Edwards			
Marissa Kazbour			
Lauren Lynch			
Jez Ratliff			
Amber Tollefson			
Janna Walkup			
Rachael Watkin			
	,		
Two-Time Honoree			
Katie Beal		2001, 20	03
Jessica Bell		2002, 20	03
Tiana Brockway		2010, 20	11
Jordan Bryant		2004, 20	05
CC Cobb			
Sarah Crawford		1999, 20	00
Sarah Deacon		1999, 20	00
Maren Vik Edvardsen		1999, 20	01
Tori George		2000, 20	01
Libby Gianeskis			
Jamie Gurtov			
Ines Jaurena		2009, 20	10
Meredith Jones			
Rachel Lim		2007, 20	09
Katie Lunn		1996, 199	97
Margo McAuley		2007, 20	08
Tiffany McCarty			
Rachel McDowell			
Ali Mims			
Tifani Mullen			
Molly Nye			
Christy Peacock			
Holly Peltzer			
Erin Preston			
Kelly Rowland			
Melissa Samokishyn			
Nicole Sedgwick		1996, 19	97



)4	Brittany Marriott
)4	Trish Martin
0	Helena Mastrogianis
8	Joy McKenzie
)1	Niki Mercier
7	Kate Milstead
13	Viola Odebrecht
)6	Alexandra Osorio
)5	Kelley Poole
7	Toni Pressley
8	Natalie Punal
6	Katie Riley
	Kelly Robinson
	Cindy Schofield
	Maike Seuren
	Katherine Spicer
Š	Colette Swensen
8	Katie Talley
	Sanna Talonen
	India Trotter
	Sarah Wagenfuhr
	Melissa Wheeler
	Mami Yamaguchi
	Jennifer Yocca
	ACCUMENTED TAXES
	ACC WEAVER-JAME
	POSTGRADUÁTE SO AWARD RECIPIENT
	AWARD RECIPIENT
	Jez Ratliff
A	Kelly Rowland

jessica vaccaro		
Kirsten van de Ven	.2005,	2006
Kelsey Wys	.2009,	2010
Kerry York		
Susanna Zorn	.2008,	2009
One-Time Honoree		
Katie Bolinsky		
Erin Brown		
Dagny Brynjarsdottir		2011
Camie Bybee		2001
Marion Cagle		2001
Janice Cayman		2010
Taryn Cervi		1997
Amanda DaCosta		2009
Leslie Del Rio		1999
Stephanie Dietrich		1997
Marte Vik Edvardsen		
Jamia Fields		2011
Danielle Foard		1997
Ashlee Fontes		2002
Jill Ford		
Ansley Gascoigne		1999
Katya Gokhman		
Janey Hallberg		1999
Kelly Huff		1995
Iraia Iturregi		
Jordan Johnson		
Kim Johnson		
Melissa Juhl		
Kassey Kallman		
Selin Kuralay		
Julie Lancos		
Erica Lewis		
Brittany Marriott		
Trish Martin		
Helena Mastrogianis		
Joy McKenzie		
Niki Mercier		
Kate Milstead		
Viola Odebrecht		
Alexandra Osorio		
Kelley Poole		
Toni Pressley		
Natalie Punal		
Katie Riley		
Kelly Robinson		
Cindy Schofield		
Maike Seuren		
Katherine Spicer		
Colette Swensen		
Katie Talley		2000
Sanna Talonen		
India Trotter		
Sarah Wagenfuhr		
Melissa Wheeler		
Mami Yamaguchi		
Jennifer Yocca		1005
јенине 10сеа		1773

Jessica Vaccaro......2004, 2005

S-CORRIGAN CHOLARSHIP

MINIMED RECTIFIED IN	
Jez Ratliff	2005
Kelly Rowland	2006



In 2011, FSU defeated Wake Forest 3-1 in penalty kicks to claim its first ACC Championship in school history.



FIRST TEAM ALL-AMERICANS



LEAH GALLEGOS 2003 - SOCCER BUZZ

Leah Gallegos made Florida State history in 2003 becoming the first Seminole to garner first team All-America honors. The distinction was well deserved as she played a vital role in leading Florida State to its first College Cup appearance scoring golden goals in back-to-back overtime victories over Auburn and West Virginia in the second and third rounds, respectively. Gallegos started all 26 games for the Garnet

and Gold in 2003 finishing her sophomore campaign with 39 points on 18 goals and three assists. It was a record breaking season for the Los Angeles, Calif., native as she established single-season school records for goals (18), game-winning goals (7), multi-goal games (5), shots (109) and shots on goal (60). She tied an FSU single-game record on October 27 with four goals and eight points in a win over Florida Atlantic. Following her second year at Florida State, Gallegos had scored more goals in her first two seasons (25) than any other player in school history. She went on to garner first team All-ACC accolades, while becoming the first Florida State player to receive All-America honors from the NSCAA (Third Team).



VIOLA ODEBRECHT 2005 - SOCCER BUZZ

In just one season, Viola Odebrecht made a lasting impression at Florida State joining former Seminole Leah Gallegos as the only Seminole to be named a first team All-American by any organization. Odebrecht started 24 games in 2005 finishing second on the team in game-winning goals (5), third in goals (9), points (26) and shots (50) and tied for third in assists with eight. It did not take long for the German junior

midfielder to make herself feel at home scoring the first goal of the 2005 season, the game-winner, in a 4-0 victory over Southern California in what was her first collegiate game. Odebrecht tallied three multi-point games including her first career hat trick as Florida State defeated Virginia Tech 3-0. She led a Seminole offensive attack that established new single-season marks for goals and points. Along with Selin Kuralay and India Trotter, Odebrecht formed the first Seminole trio to tally nine or more goals in one season for the first time in program history. Odebrecht earned a spot on the All-ACC first team and was a Soccer Buzz Player of the Year finalist. She also performed in the classroom as a member of the ACC All-Academic Team and ACC Honor Roll honoree.



SELIN KURALAY 2005 - SOCCER AMERICA 2006 - SOCCER BUZZ

Selin Kuralay earned the distinction as Florida State's first two-time, first team All-American claiming such honors from Soccer America and Soccer Buzz in 2005 and 2006, respectively. Kuralay had the most productive offensive season of any first-year Seminole in team history in 2005 with 41 points on 16 goals and nine assists. The Australian

native recorded either a game-winning goal (6) or game-winning assist (3) in nine of Florida State's school record 20 wins in 2005. She tallied five multi-goal games as a sophomore, while becoming the quickest player in FSU history to reach 10 goals doing so in the ninth game of the season. Kuralay finished the season becoming just the second player at Florida State to lead the team in every offensive category including points, goals, assists, game-winning goals, shots and shots on goal. In 2006, Kuralay led FSU in goals (13), points (29), shots (108) and game-winning goals (5) in 26 games. She began the season registering either a goal or an assist in the first five games. Kuralay was a two-time, first team All-ACC honoree. In 2006, Kuralay joined teammate India Trotter as FSU's first semifinalists for the MAC Hermann Trophy presented to the nation's top collegiate player. The Seminole forward was also a two-time Soccer Buzz Player of the Year finalist.



KELLY ROWLAND

2006 - NSCAA

Kelly Rowland earned first team All-America honors from the NSCAA in her final season at Florida State. She finished her Seminole career appearing in 95 games while establishing a school record for consecutive starts with 87, a mark that stands to this day. Rowland led the Seminoles to three College Cup appearances including trips in her final two seasons. During her senior campaign, Rowland tallied 14 points on

five goals and four assists in over 2,200 minutes of action. She finished second on the team with four game-winning goals including the lone tally in a 1-0 shutout victory over Illinois in the third round of the NCAA Tournament. Rowland will forever be part of Florida State history as she assisted on the first Seminole goal in College Cup play finding India Trotter for a goal against Notre Dame in 2006. The Seminole defender was a two-time, second team All-ACC honoree and was named to the 2006 ACC and NCAA All-Tournament teams. Rowland earned a spot on the 2006 ACC All-Academic Team and was a two-time ACC Academic Honor Roll honoree. The Wallingford, Pa., native was the recipient of the ACC Weaver-James-Corrigan Postgraduate Scholarship in 2006.



INDIA TROTTER 2006 - NSCAA & SOCCER AMERICA

India Trotter garnered first team All-America honors from the NSCAA and Soccer America as a senior in 2006. After receiving second team NSCAA All-America honors in 2005, Trotter became the first two-time NSCAA All-American in school history. In her final season at Florida State, Trotter registered 19 points on eight goals and three assists in 26 games. She led the Seminoles to three appearances in the

College Cup including trips in her final two seasons and was named to the NCAA All-Tournament team in 2003, 2005 and 2006. Trotter had a penchant for playing her best in FSU's biggest games and that was certainly the case in 2006. Among her eight goals, two came against 2006 National Champion North Carolina. Trotter will forever be part of Florida State history as she scored the first Seminole goal in College Cup play finding the back of the net against Notre Dame in 2006. She finished her career as Florida State's all-time leader in games played and the leading scorer in the NCAA Tournament tallying more goals, points and game-winning goals than any Seminole in postseason play. In 2006, Trotter joined teammate Selin Kuralay as FSU's first semifinalists for the MAC Hermann Trophy presented to the nation's top collegiate player. As a member of the All-ACC first team in 2006, the Ft. Lauderdale, Fla., native became FSU's first three-time All-ACC honoree. Trotter was also named one of four finalists for the Honda Award in 2006.





FIRST TEAM ALL-AMERICANS



MAMI YAMAGUCHI*
2007 - NATIONAL PLAYER OF THE YEAR;
SOCCER BUZZ, SOCCER AMERICA,
NSCAA

Mami Yamaguchi became the most decorated player in Florida State soccer history in 2007 as the winner of the M.A.C. Hermann Trophy, presented to the top female player in NCAA Division I soccer, and the school's first consensus first team All-American. Yamaguchi claimed the top individual

honor after leading the country in points (66), while finishing second in goals (24) and assists (18). She concluded the season as the only student-athlete in the nation to rank in the top 10 in three major offensive categories including points per game, goals per game and assists per game. In the 2007 NCAA Tournament, she paced the Seminoles with three goals and eight assists as her assist total set the all-time postseason school mark. The junior forward played a vital role in leading the Seminoles to their first appearance in the national championship game that same year. Yamaguchi began the 2007 season registering a point in her first 10 games, while setting the school record by scoring at least one goal in seven consecutive contests. She finished the season registering a point in 22 of 26 games for the Seminoles. By year's end, Yamaguchi held the FSU singleseason records for points, goals and assists. She also set the school record for points in ACC play with 15. During the 27-game schedule in 2007, Yamaguchi registered 12 multi-point performances to lead the ACC. She tallied three hat tricks that year to become the first Seminole to register three three-goal games in a career. In 2007, the Tokyo, Japan native was also recognized as the NSCAA Player of the Year and the ACC Offensive Player of the Year as well as earning first team All-ACC recognition.



AMANDA DACOSTA 2008 - NSCAA & SOCCER BUZZ

Amanda DaCosta joined Leah Gallegos and Sanna Talonen as the only student-athletes in Florida State history to earn All-America honors as a sophomore. DaCosta finished the season fifth on the team in points with four goals and six assists. The Katonah, N.Y., native was involved in six gamewinning situations in 2008 with two game-winning goals and a team-high four game-winning assists. She notched the first

multi-goal game of her career in the season opener against UCF scoring two first half goals, while tying a career-high with four points. The sophomore midfielder finished the season with three multi-point performances. She was fourth on the team in shots with 43 as she tallied at least one shot in 18 straight contests. DaCosta went on to receive first team All-ACC accolades in 2008 marking the only Seminole to repeat as an all-conference honoree from 2007. She was also named a MAC Hermann Trophy Watch List candidate and a finalist for Soccer Buzz Player of the Year, while adding second team MVP honors to her list of accolades in 2008.



SANNA TALONEN
2008 - SOCCER AMERICA & SOCCER BUZZ

Sanna Talonen joined Leah Gallegos and Amanda DaCosta as the only student-athletes in Florida State history to earn All-America honors as a sophomore. Talonen had a stellar season in 2008 finishing the year as the team leader in points (36), goals (16) and game-winning goals (6) en route to earning first team All-ACC accolades. At one point during the year, Talonen registered a goal in six straight games, the second

longest streak in school history. She wrecked havoc away from home in her two seasons at Florida State notching 32 career points on the road, while 11 of her 16 goals in 2008 came away from home. On the career charts, Talonen sits first all-time at FSU in game-winning goals (12) and multi-goal games (9). She also set the single-season school record for points and goals in ACC play with 19 and nine, respectively. With two goals and an assist against Mississippi Valley State in the first round of the NCAA Tournament, Talonen became the all-time leader at Florida State for points (22) and goals (10) in postseason play. The Finnish native was named a semifinalist for the MAC Hermann Trophy and finalist for Soccer Buzz Player of the Year in 2008, while being named a first team MVP and a second team All-American by Soccer America and the NSCAA, respectively.



BECKY EDWARDS

2008 & 2009 - NSCAA

Becky Edwards became FSU's second two-time, first team All-American by the NSCAA. The Downingtown, Pa., native had a breakout year in her final season at Florida State in 2009 starting all 25 games for the Seminoles in 2009. Edwards finished third on the team in points (18) recording careerhighs in points, goals (5) and shots (46). She tied a careerhigh with eight assists, a mark she established as a freshman

back in 2006. The senior captain finished her Seminole career tied for fifth all-time in appearances with 95, while sitting sixth in career starts with 89. Edwards tallied 20 assists over her four year career, tied for sixth all-time at FSU, including eight game-winners. She earned first team All-ACC accolades as a senior and became the school's first CoSIDA Academic All-American earning third team honors in 2009. In 2008, Edwards appeared in 17 games while making 12 starts and tallied three points on a goal and an assist in over 1,300 minutes of action. Edwards played an integral role in the Seminole backline which gave up just 15 goals all season, the fewest allowed in school history. She was also part of the defensive unit that put together four consecutive shutout victories in league play for the first time in school history. The Seminole defense finished the 2008 season ranked ninth nationally in shutout percentage (.609) and 18th in goals against average (0.632). Edwards went on to claim a gold medal in 2008 as a member of the U.S. U-20 Women's National Team that captured the FIFA Youth World Cup in Chile.



TIFFANY McCARTY*
2009 - NSCAA, SOCCER AMERICA &
TOPDRAWERSOCCER;
2011 - SOCCER AMERICA

Tiffany McCarty was named a consensus first team All-American by the NSCAA, Soccer Amercia and TopDrawerSoccer.com in 2009 following an outstanding sophomore campaign. The Laurel, Md., native finished the season with 41 points on 17 goals and seven assists. She led

the team in goals, shots (67) and a shots on goal percentage of .716, while closing out the year as the ACC leader in goals scored and second in points. She set the single-season record for points in ACC play in 2009 with 20 on eight goals and four assists. McCarty was tabbed ACC Offensive Player of the Year joining Mami Yamaguchi as the only two Seminole student-athletes to earn the honor. At the time, she became just the sixth player in conference history to earn both Freshman of the Year and Player of the Year accolades and is just the second player in the ACC to win Player of the Year honors a year after being named Freshman of the Year (Lindsay Tarpley, North Carolina, 2002-03). In 2011, McCarty set career-highs for points (42), goals (18), shots (80) and GWGs (4), while becoming the school's all-time career leader in points, goals and shots. The speedy forward finished ranked in the top 10 in the ACC in four offensive categories. She started all 26 games in 2011 and played a key role in leading FSU to its fifth College Cup appearance and its first ACC Championship.



TONI PRESSLEY 2010 - SOCCER AMERICA

Toni Pressley earned first team All-America distinction by Soccer America in 2010. The Melbourne, Fla., native finished the season with 10 points on four goals and two assists, while serving as the leader on the Seminole backline. Pressley kicked a team high three game-winning goals, including the game-winning goal against USF in the second round of the NCAA Tournament. She finished the year as

an All-ACC first team member, while garnering third team All-America honors from the NSCAA and fourth team accolades from TopDrawerSoccer.com. Pressley helped lead the Seminoles to the top ranked defense in the ACC allowing a conference low 14 goals during the regular season including five against league foes. After making it to the NCAA Quarterfinals for the third time in her career, the Seminole defense finished the season with the third lowest goals against average in school history at 0.85 allowing only 20 goals in 23 games of action. * denotes consensus first team All-American



ENDOWED SCHOLARSHIPS

Enthusiastic Tallahassee business leaders formed the first Seminole Boosters organization in the summer of 1951. Their purpose was to support an ambitious Seminole football program rapidly growing in popularity. A brand new stadium and increasing program costs motivated the Boosters to make fundraising their first priority, a priority that remains our primary purpose.

The Seminole Boosters experienced great success through Head Football Coach Bill Peterson's tenure (1960-1970). From 1971 through 1973 Boosters served as the reorganized National Seminole Club. In the winter following the winless 1973 season, local leaders again responded to the challenge of University President Dr Stan Marshall, and re-incorporated the Seminole Boosters. In March, 1975 Andy Miller became chief operating officer of the organization, the post he still holds.

Today, Seminole Boosters, Inc. is one of the leading collegiate athletic fundraising organizations in America. Contributors account for more than \$13 million in annual funds, plus at least \$10 million per year in capital gifts. The Seminole Boosters Scholarship Endowment has nearly \$50 million under management, and the Boosters are involved with a wide range of enterprises including affinity programs, logos & licensing, gameday parking, concessions, the University Center Club, skybox management and the construction of athletic facilities.



TALBOT "SANDY" D'ALEMBERTE SCHOLARSHIP

Former Florida State University President Talbot "Sandy" D'Alemberte appreciates the contribution that competitive sports can make to strengthen the intellect as well as the body. A classic Renaissance Man, President D'Alemberte enhanced the entire range of University initiatives through his own personal generosity. With a major gift, he propelled the Seminole Boosters Dynasty Campaign forward by establishing a fully endowed Scholarship for Seminole Women's Soccer.



BRENT SEMBLER "GOALKEEPER POSITION" SCHOLARSHIP

Vice Chairman of the Sembler Company, one of the country's most recognized shopping center development and management companies, Brent Sembler is among the most familiar names and faces in the highest echelons of Florida politics and finance. As renowned philanthropists, Brent and Debbie Sembler are relentless fundraisers for a range of charitable causes. Brent played Club Soccer for the Seminoles as a student in the late 1970s and has continued to follow and

encourage support for the sport among young people. Brent has expressed his love for the sport and for his University by endowing a Named Position Scholarship for Seminole Women's Soccer. The starting goalkeeper at FSU will now carry the Brent Sembler Scholarship.



CHARLES & DIANE MORRIS SCHOLARSHIP

A 1970 West Point graduate, Colonel Charles A. Morris, Ed.D., FSU 1994, honorably served our nation over a distinguished 27-year Army career. Diane faithfully served FSU from 1990-94 as an honored academic advisor in the Department of Psychology while Chuck commanded the Army ROTC Seminole Battalion. The Morris' returned to FSU in 1997 and Chuck began work in the Department of Athletics. Chuck and Diane became fans

of Florida State soccer and recognized the importance of providing scholarships for future generations of student-athletes. As an expression of their loyalty, commitment and admiration for FSU, they have endowed the outside right forward position.



LES & RUTH AKERS SCHOLARSHIP

Successful businessman, tireless fundraiser for Seminole Athletics and leader in all areas of FSU alumni involvement, Les Akers and his wife Ruth, holder of a graduate degree in music, have expressed their love for the University by endowing a scholarship for soccer.



HUNTER MCINTOSH

After playing professional tennis for several years, former FSU student-athlete Hunter McIntosh decided to endow an athletic scholarship for soccer to show his support for women's athletics here at Florida State. Throughout his lifetime, he never lost his love or commitment to Seminole Athletics. Hunter's feeling for FSU can be summed up in his own words of "Once a Nole, always a Nole".

From Miami to Minneapolis, and from Warsaw to Walla Walla, young men and women come to Florida State University to embrace its educational excellence and to compete as a Seminole. Many would not have the opportunity to receive that college education without their athletic scholarship. These young people work hard and proudly represent Florida State as a winner on the national stage, attracting the attention to our University that winners bring.

Florida State Athletics provides each of our men's and women's teams with the maximum number of scholarships allowed by the NCAA. In addition to the field competitors, scholarships are also provided to student trainers, managers and graduate assistants who are vital to an athletic program.

The last 16 years have seen a threefold rise in the cost of athletic scholarships at Florida State. Today, more than \$350,000 is needed to permanently endow a Florida State athletic scholarship. Most of the top public universities with whom Florida State competes and to whom we are compared, have endowed all of their athletic scholarships.

Established in 1986 under the direction of William M. Parker of Clearwater, the Seminole Boosters Endowed Scholarship Program is the final step toward perpetual funding of all scholarships for student-athletes at Florida State. Those individuals who contribute to the endowment fund for athletic scholarships at Florida State University gain membership in the Seminole Heritage Foundation.

Thanks to the efforts of former FSU President Talbot "Sandy" D'Alemberte, Les and Ruth Akers, Charles and Diane Morris, Hunter McIntosh and Brent Sembler an effort has now begun to ensure the endowment of the Florida State soccer program.





ALL-TIME LETTERWINNERS

A Courtney Asbra
B Marta Bakowska-Mathews2011
Katie Beal
Katie Bolinsky 2009
Angela Bonaffino
Kristin Boyce 2000-03 Emma Breland 2000
Tiana Brockway2009-11
Erin Brown 2003 Micah Brown 2010
Rachel Brown2007
Jordan Bryant
Kara Buono2011
Janet Burke
Camie Bybee
C Marion Cagle
Abby Carr2010
Monterae Carter 2011 Janice Cayman 2010-11
Taryn Cervi
Christina (CC) Cobb2010-11
Shannon Coe 2002 Summer Corum 2000-02
Sarah Crawford
Marisha Crowe 2000 Alex Crown 2009
D Amanda DaCosta2007-10
Stephanie Dame
Victoria Damren 2006-07
Sarah Deacon 1998-00 Leslie Del Rio 1996-99
Dana Denker
Kimmy Diaz 2006, 08-09 Stephanie Dietrich 1997-00
Jessica Driscoll
Kelly Duffek 1995-96 Sara Dunlap 2000
Heather Dyche
E
Lizzie Easton
Maren Vik Edvardsen
Becky Edwards
F
Alli Ferreri
Jamia Fields
Danielle Foard
Jill Ford
G
Leah Gallegos
Shane Gallo 2001 Jenny Garcia 2000-02
Ansley Gascoigne
Tori George 2000, 2002 Libby Gianeskis 2004-07
Katya Gokhman 2010-11
Amanda Green
Erin Grimsley
Jamie Gurtov

Н

Janey Hallberg 1999
Ashley Halter 1997-00
Allison Hogan
Kelly Huff
Breezy Hupp2009-10
Tori Huster
I
Gina Iacovella
Iraia Iturregi
iraia iturregi
*
J
Ines Jaurena
Jordan Johnson
Kim Johnson
Meredith Jones
Melissa Juhl
,
K
Kassey Kallman 2010-11
Marissa Kazbour
Eirin Kleppa2010
Selin Kuralay
L
Casey Lademann
Julie Lancos
Janine Lavoie
Erica Lewis
Rachel Lim
Katie Lunn
Lauren Lynch
M
Brittney Marriott
Brittney Marriott 2006 Trish Martin 1999
Brittney Marriott 2006 Trish Martin 1999 Margo McAuley 2007-08
Brittney Marriott 2006 Trish Martin 1999 Margo McAuley 2007-08 Kasey McCall 1996-97
Brittney Marriott 2006 Trish Martin 1999 Margo McAuley 2007-08 Kasey McCall 1996-97 Tiffany McCarty 2008-09, 11
Brittney Marriott 2006 Trish Martin 1999 Margo McAuley 2007-08 Kasey McCall 1996-97 Tiffany McCarty 2008-09, 11 Rachel McDowell 2003-05
Brittney Marriott 2006 Trish Martin 1999 Margo McAuley 2007-08 Kasey McCall 1996-97 Tiffany McCarty 2008-09, 11 Rachel McDowell 2003-05 Kelly McGrath 1995
Brittney Marriott 2006 Trish Martin 1999 Margo McAuley 2007-08 Kasey McCall 1996-97 Tiffany McCarty 2008-09, 11 Rachel McDowell 2003-05 Kelly McGrath 1995 Joy McKenzie 2001-04
Brittney Marriott 2006 Trish Martin 1999 Margo McAuley 2007-08 Kasey McCall 1996-97 Tiffany McCarty 2008-09, 11 Rachel McDowell 2003-05 Kelly McGrath 1995 Joy McKenzie 2001-04 Erin McNulty 2007, 09
Brittney Marriott 2006 Trish Martin 1999 Margo McAuley 2007-08 Kasey McCall 1996-97 Tiffany McCarty 2008-09, 11 Rachel McDowell 2003-05 Kelly McGrath 1995 Joy McKenzie 2001-04 Erin McNulty 2007, 09 Nichole Mercier 2010
Brittney Marriott 2006 Trish Martin 1999 Margo McAuley 2007-08 Kasey McCall 1996-97 Tiffany McCarty 2008-09, 11 Rachel McDowell 2003-05 Kelly McGrath 1995 Joy McKenzie 2001-04 Erin McNulty 2007, 09 Nichole Mercier 2010 Kate Milstead 2007-08
Brittney Marriott 2006 Trish Martin 1999 Margo McAuley 2007-08 Kasey McCall 1996-97 Tiffany McCarty 2008-09, 11 Rachel McDowell 2003-05 Kelly McGrath 1995 Joy McKenzie 2001-04 Erin McNulty 2007, 09 Nichole Mercier 2010
Brittney Marriott 2006 Trish Martin 1999 Margo McAuley 2007-08 Kasey McCall 1996-97 Tiffany McCarty 2008-09, 11 Rachel McDowell 2003-05 Kelly McGrath 1995 Joy McKenzie 2001-04 Erin McNulty 2007, 09 Nichole Mercier 2010 Kate Milstead 2007-08 Ali Mims 2001, 05-06 Tifani Mullen 2009-10
Brittney Marriott 2006 Trish Martin 1999 Margo McAuley 2007-08 Kasey McCall 1996-97 Tiffany McCarty 2008-09, 11 Rachel McDowell 2003-05 Kelly McGrath 1995 Joy McKenzie 2001-04 Erin McNulty 2007, 09 Nichole Mercier 2010 Kate Milstead 2007-08 Ali Mims 2001, 05-06 Tifani Mullen 2009-10
Brittney Marriott 2006 Trish Martin 1999 Margo McAuley 2007-08 Kasey McCall 1996-97 Tiffany McCarty 2008-09, 11 Rachel McDowell 2003-05 Kelly McGrath 1995 Joy McKenzie 2001-04 Erin McNulty 2007, 09 Nichole Mercier 2010 Kate Milstead 2007-08 Ali Mims 2001, 05-06 Tifani Mullen 2009-10 Hikaru Murakami 2011
Brittney Marriott 2006 Trish Martin 1999 Margo McAuley 2007-08 Kasey McCall 1996-97 Tiffany McCarty 2008-09, 11 Rachel McDowell 2003-05 Kelly McGrath 1995 Joy McKenzie 2001-04 Erin McNulty 2007, 09 Nichole Mercier 2010 Kate Milstead 2007-08 Ali Mims 2001, 05-06 Tifani Mullen 2009-10 Hikaru Murakami 2011 April Murphy 1997-00
Brittney Marriott 2006 Trish Martin 1999 Margo McAuley 2007-08 Kasey McCall 1996-97 Tiffany McCarty 2008-09, 11 Rachel McDowell 2003-05 Kelly McGrath 1995 Joy McKenzie 2001-04 Erin McNulty 2007, 09 Nichole Mercier 2010 Kate Milstead 2007-08 Ali Mims 2001, 05-06 Tifani Mullen 2009-10 Hikaru Murakami 2011
Brittney Marriott 2006 Trish Martin 1999 Margo McAuley 2007-08 Kasey McCall 1996-97 Tiffany McCarty 2008-09, 11 Rachel McDowell 2003-05 Kelly McGrath 1995 Joy McKenzie 2001-04 Erin McNulty 2007, 09 Nichole Mercier 2010 Kate Milstead 2007-08 Ali Mims 2001, 05-06 Tifani Mullen 2009-10 Hikaru Murakami 2011 April Murphy 1997-00 Paige Murray 2005
Brittney Marriott 2006 Trish Martin 1999 Margo McAuley 2007-08 Kasey McCall 1996-97 Tiffany McCarty 2008-09, 11 Rachel McDowell 2003-05 Kelly McGrath 1995 Joy McKenzie 2001-04 Erin McNulty 2007, 09 Nichole Mercier 2010 Kate Milstead 2007-08 Ali Mims 2001, 05-06 Tifani Mullen 2009-10 Hikaru Murakami 2011 April Murphy 1997-00 Paige Murray 2005 N
Brittney Marriott 2006 Trish Martin 1999 Margo McAuley 2007-08 Kasey McCall 1996-97 Tiffany McCarty 2008-09, 11 Rachel McDowell 2003-05 Kelly McGrath 1995 Joy McKenzie 2001-04 Erin McNulty 2007, 09 Nichole Mercier 2010 Kate Milstead 2007-08 Ali Mims 2001, 05-06 Tifani Mullen 2009-10 Hikaru Murakami 2011 April Murphy 1997-00 Paige Murray 2005
Brittney Marriott 2006 Trish Martin 1999 Margo McAuley 2007-08 Kasey McCall 1996-97 Tiffany McCarty 2008-09, 11 Rachel McDowell 2003-05 Kelly McGrath 1995 Joy McKenzie 2001-04 Erin McNulty 2007, 09 Nichole Mercier 2010 Kate Milstead 2007-08 Ali Mims 2001, 05-06 Tifani Mullen 2009-10 Hikaru Murakami 2011 April Murphy 1997-00 Paige Murray 2005 N Molly Nye 1995-98
Brittney Marriott 2006 Trish Martin 1999 Margo McAuley 2007-08 Kasey McCall 1996-97 Tiffany McCarty 2008-09, 11 Rachel McDowell 2003-05 Kelly McGrath 1995 Joy McKenzie 2001-04 Erin McNulty 2007, 09 Nichole Mercier 2010 Kate Milstead 2007-08 Ali Mims 2001, 05-06 Tifani Mullen 2009-10 Hikaru Murakami 2011 April Murphy 1997-00 Paige Murray 2005 N Molly Nye 1995-98 O
Brittney Marriott 2006 Trish Martin 1999 Margo McAuley 2007-08 Kasey McCall 1996-97 Tiffany McCarty 2008-09, 11 Rachel McDowell 2003-05 Kelly McGrath 1995 Joy McKenzie 2001-04 Erin McNulty 2007, 09 Nichole Mercier 2010 Kate Milstead 2007-08 Ali Mims 2001, 05-06 Tifani Mullen 2009-10 Hikaru Murakami 2011 April Murphy 1997-00 Paige Murray 2005 N Molly Nye 1995-98 O Viola Odebrecht 2005
Brittney Marriott 2006 Trish Martin 1999 Margo McAuley 2007-08 Kasey McCall 1996-97 Tiffany McCarty 2008-09, 11 Rachel McDowell 2003-05 Kelly McGrath 1995 Joy McKenzie 2001-04 Erin McNulty 2007, 09 Nichole Mercier 2010 Kate Milstead 2007-08 Ali Mims 2001, 05-06 Tifani Mullen 2009-10 Hikaru Murakami 2011 April Murphy 1997-00 Paige Murray 2005 N Molly Nye 1995-98 O
Brittney Marriott 2006 Trish Martin 1999 Margo McAuley 2007-08 Kasey McCall 1996-97 Tiffany McCarty 2008-09, 11 Rachel McDowell 2003-05 Kelly McGrath 1995 Joy McKenzie 2001-04 Erin McNulty 2007, 09 Nichole Mercier 2010 Kate Milstead 2007-08 Ali Mims 2001, 05-06 Tifani Mullen 2009-10 Hikaru Murakami 2011 April Murphy 1997-00 Paige Murray 2005 N Molly Nye 1995-98 O Viola Odebrecht 2005
Brittney Marriott 2006 Trish Martin 1999 Margo McAuley 2007-08 Kasey McCall 1996-97 Tiffany McCarty 2008-09, 11 Rachel McDowell 2003-05 Kelly McGrath 1995 Joy McKenzie 2001-04 Erin McNulty 2007, 09 Nichole Mercier 2010 Kate Milstead 2007-08 Ali Mims 2001, 05-06 Tifani Mullen 2009-10 Hikaru Murakami 2011 April Murphy 1997-00 Paige Murray 2005 N Molly Nye 1995-98 O Viola Odebrecht 2005 Alexandra Osorio 1995-98
Brittney Marriott 2006 Trish Martin 1999 Margo McAuley 2007-08 Kasey McCall 1996-97 Tiffany McCarty 2008-09, 11 Rachel McDowell 2003-05 Kelly McGrath 1995 Joy McKenzie 2001-04 Erin McNulty 2007, 09 Nichole Mercier 2010 Kate Milstead 2007-08 Ali Mims 2001, 05-06 Tifani Mullen 2009-10 Hikaru Murakami 2011 April Murphy 1997-00 Paige Murray 2005 N Molly Nye 1995-98 O Viola Odebrecht 2005 Alexandra Osorio 1995-98
Brittney Marriott 2006 Trish Martin 1999 Margo McAuley 2007-08 Kasey McCall 1996-97 Tiffany McCarty 2008-09, 11 Rachel McDowell 2003-05 Kelly McGrath 1995 Joy McKenzie 2001-04 Erin McNulty 2007, 09 Nichole Mercier 2010 Kate Milstead 2007-08 Ali Mims 2001, 05-06 Tifani Mullen 2009-10 Hikaru Murakami 2011 April Murphy 1997-00 Paige Murray 2005 N Molly Nye 1995-98 O Viola Odebrecht 2005 Alexandra Osorio 1995-98 P Christy Peacock 1998-01
Brittney Marriott 2006 Trish Martin 1999 Margo McAuley 2007-08 Kasey McCall 1996-97 Tiffany McCarty 2008-09, 11 Rachel McDowell 2003-05 Kelly McGrath 1995 Joy McKenzie 2001-04 Erin McNulty 2007, 09 Nichole Mercier 2010 Kate Milstead 2007-08 Ali Mims 2001, 05-06 Tifani Mullen 2009-10 Hikaru Murakami 2011 April Murphy 1997-00 Paige Murray 2005 N N Molly Nye 1995-98 O Viola Odebrecht 2005 Alexandra Osorio 1995-98 P Christy Peacock 1998-01 Holly Peltzer 2004-07
Brittney Marriott 2006 Trish Martin 1999 Margo McAuley 2007-08 Kasey McCall 1996-97 Tiffany McCarty 2008-09, 11 Rachel McDowell 2003-05 Kelly McGrath 1995 Joy McKenzie 2001-04 Erin McNulty 2007, 09 Nichole Mercier 2010 Kate Milstead 2007-08 Ali Mims 2001, 05-06 Tifani Mullen 2009-10 Hikaru Murakami 2011 April Murphy 1997-00 Paige Murray 2005 N N Molly Nye 1995-98 O Viola Odebrecht 2005 Alexandra Osorio 1995-98 P Christy Peacock 1998-01 Holly Peltzer 2004-07 Kelley Poole 1996
Brittney Marriott 2006 Trish Martin 1999 Margo McAuley 2007-08 Kasey McCall 1996-97 Tiffany McCarty 2008-09, 11 Rachel McDowell 2003-05 Kelly McGrath 1995 Joy McKenzie 2001-04 Erin McNulty 2007, 09 Nichole Mercier 2010 Kate Milstead 2007-08 Ali Mims 2001, 05-06 Tifani Mullen 2009-10 Hikaru Murakami 2011 April Murphy 1997-00 Paige Murray 2005 N N Molly Nye 1995-98 O Viola Odebrecht 2005 Alexandra Osorio 1995-98 P Christy Peacock 1998-01 Holly Peltzer 2004-07 Kelley Poole 1996 Jessica Poppel 1999
Brittney Marriott 2006 Trish Martin 1999 Margo McAuley 2007-08 Kasey McCall 1996-97 Tiffany McCarty 2008-09, 11 Rachel McDowell 2003-05 Kelly McGrath 1995 Joy McKenzie 2001-04 Erin McNulty 2007, 09 Nichole Mercier 2010 Kate Milstead 2007-08 Ali Mims 2001, 05-06 Tifani Mullen 2009-10 Hikaru Murakami 2011 April Murphy 1997-00 Paige Murray 2005 N Molly Nye 1995-98 O Viola Odebrecht 2005 Alexandra Osorio 1995-98 P Christy Peacock 1998-01 Holly Peltzer 2004-07 Kelley Poole 1996 Jessica Poppel 1999 Toni Pressley 2008-11
Brittney Marriott 2006 Trish Martin 1999 Margo McAuley 2007-08 Kasey McCall 1996-97 Tiffany McCarty 2008-09, 11 Rachel McDowell 2003-05 Kelly McGrath 1995 Joy McKenzie 2001-04 Erin McNulty 2007, 09 Nichole Mercier 2010 Kate Milstead 2007-08 Ali Mims 2001, 05-06 Tifani Mullen 2009-10 Hikaru Murakami 2011 April Murphy 1997-00 Paige Murray 2005 N N Molly Nye 1995-98 O Viola Odebrecht 2005 Alexandra Osorio 1995-98 P Christy Peacock 1998-01 Holly Peltzer 2004-07 Kelley Poole 1996 Jessica Poppel 1999 Toni Pressley 2008-09, 11
Brittney Marriott 2006 Trish Martin 1999 Margo McAuley 2007-08 Kasey McCall 1996-97 Tiffany McCarty 2008-09, 11 Rachel McDowell 2003-05 Kelly McGrath 1995 Joy McKenzie 2001-04 Erin McNulty 2007, 09 Nichole Mercier 2010 Kate Milstead 2007-08 Ali Mims 2001, 05-06 Tifani Mullen 2009-10 Hikaru Murakami 2011 April Murphy 1997-00 Paige Murray 2005 N N Molly Nye 1995-98 O Viola Odebrecht 2005 Alexandra Osorio 1995-98 P Christy Peacock 1998-01 Holly Peltzer 2004-07 Kelley Poole 1996 Jessica Poppel 1999 Toni Pressley 2008-09, 11 Natalie Punal 2011
Brittney Marriott 2006 Trish Martin 1999 Margo McAuley 2007-08 Kasey McCall 1996-97 Tiffany McCarty 2008-09, 11 Rachel McDowell 2003-05 Kelly McGrath 1995 Joy McKenzie 2001-04 Erin McNulty 2007, 09 Nichole Mercier 2010 Kate Milstead 2007-08 Ali Mims 2001, 05-06 Tifani Mullen 2009-10 Hikaru Murakami 2011 April Murphy 1997-00 Paige Murray 2005 N N Molly Nye 1995-98 O Viola Odebrecht 2005 Alexandra Osorio 1995-98 P Christy Peacock 1998-01 Holly Peltzer 2004-07 Kelley Poole 1996 Jessica Poppel 1999 Toni Pressley 2008-09, 11
Brittney Marriott 2006 Trish Martin 1999 Margo McAuley 2007-08 Kasey McCall 1996-97 Tiffany McCarty 2008-09, 11 Rachel McDowell 2003-05 Kelly McGrath 1995 Joy McKenzie 2001-04 Erin McNulty 2007, 09 Nichole Mercier 2010 Kate Milstead 2007-08 Ali Mims 2001, 05-06 Tifani Mullen 2009-10 Hikaru Murakami 2011 April Murphy 1997-00 Paige Murray 2005 N N Molly Nye 1995-98 O Viola Odebrecht 2005 Alexandra Osorio 1995-98 P Christy Peacock 1998-01 Holly Peltzer 2004-07 Kelley Poole 1996 Jessica Poppel 1999 Toni Pressley 2008-09, 11 Natalie Punal 2011

R	
Toby Ranck	2003-0
Jez Ratliff	2001-0
Armani Rice	200
Lindsey Rice	2010
Katie Riley	
Teresa Rivera	2002-0.
Jenni Roberts	199.
Kelly Robinson	1999
Sarah Rosseau	
Kelly Rowland	2003-0
S	
Melissa Samokishyn	2004-0
Katrin Schmidt	
Julia Schnugg	2003-0
Cindy Schofield	1999-02
Erica Schuler	199.
Nicole Sedgwick	
Maike Seuren	
Jenni Sharpe	199
Sally Shelgren	1997-9
Ceci Shell	
Casey Short	. 2008-1
Jordan Sims	199
Sage Sizemore	
Shannon Smith	
Annie Stalzer	
Ella Stephan	.2008-1
Shannon Stoutamire	199
Jacki Stradtman	
Erika Sutton	
Colette Swensen	
Lauren Switzer	
Autumn Swofford	1990
т	
T Vario Tallor	1000 0
Katie Talley	
Katie TalleySanna Talonen	.2007-0
Katie Talley Sanna Talonen Becky Thompson	.2007-08
Katie Talley Sanna Talonen Becky Thompson Amber Tollefson	.2007-08 2006 2000-03
Katie Talley Sanna Talonen Becky Thompson Amber Tollefson Justina Torres	.2007-03 2006 2000-03 1996-9
Katie Talley Sanna Talonen Becky Thompson Amber Tollefson Justina Torres India Trotter	2007-03 2006 2000-03 1996-9 2003-06
Katie Talley Sanna Talonen Becky Thompson Amber Tollefson Justina Torres	2007-03 2006 2000-03 1996-9 2003-06
Katie Talley Sanna Talonen Becky Thompson Amber Tollefson Justina Torres India Trotter Onnie Trusty	.2007-03 2000 2000-03 1996-93 2003-00
Katie Talley Sanna Talonen Becky Thompson Amber Tollefson Justina Torres India Trotter Onnie Trusty V Iessica Vaccaro	.2007-03 2000 2000-03 1996-9' 2003-00 2000
Katie Talley Sanna Talonen Becky Thompson Amber Tollefson Justina Torres India Trotter Onnie Trusty V Jessica Vaccaro Taylor Vancil	.2007-03 2000-03 1996-93 2003-06 2000 2000
Katie Talley Sanna Talonen Becky Thompson Amber Tollefson Justina Torres India Trotter Onnie Trusty V Jessica Vaccaro Taylor Vancil Kirstin van de Ven	.2007-00
Katie Talley Sanna Talonen Becky Thompson Amber Tollefson Justina Torres India Trotter Onnie Trusty V Jessica Vaccaro Taylor Vancil	.2007-00
Katie Talley Sanna Talonen Becky Thompson Amber Tollefson Justina Torres India Trotter Onnie Trusty V Jessica Vaccaro Taylor Vancil Kirstin van de Ven	.2007-00
Katie Talley Sanna Talonen Becky Thompson Amber Tollefson Justina Torres India Trotter Onnie Trusty V Jessica Vaccaro Taylor Vancil Kirstin van de Ven Erin Vester	.2007-06 2000 2000-03 1996-9' 2003-06 2000 2000 201 2005-0' 1993
Katie Talley	2007-08 2000-03 2000-03 2000 2000 2000 2005-03 2005-03
Katie Talley	2007-0; 2000-0; 1996-9; 2003-0; 2000 2001 2005-0; 1995-9;
Katie Talley Sanna Talonen Becky Thompson Amber Tollefson Justina Tortes India Trotter Onnie Trusty V Jessica Vaccaro Taylor Vancil Kirstin van de Ven Erin Vester W Sarah Wagenfuhr Janna Walkup Rachael Watkin	2007-03 2000-03 1996-9' 2003-04 2000 2001 2005-0' 1995-93 1997-00
Katie Talley Sanna Talonen Becky Thompson Amber Tollefson Justina Tortes India Trotter Onnie Trusty V Jessica Vaccaro Taylor Vancil Kirstin van de Ven Erin Vester W Sarah Wagenfuhr Janna Walkup Rachael Watkin Melissa Wheeler	2007-0; 2000-0; 1996-9; 2003-0; 200: 201: 2005-0; 199: 2005-0; 1995-9; 1997-0; 200:
Katie Talley Sanna Talonen Becky Thompson Amber Tollefson Justina Tortes India Trotter Onnie Trusty V Jessica Vaccaro Taylor Vancil Kirstin van de Ven Erin Vester W Sarah Wagenfuhr Janna Walkup Rachael Watkin	2007-0; 2000-0; 1996-9; 2003-0; 2000 2011 2005-0; 1995-9; 1997-0; 2001
Katie Talley Sanna Talonen Becky Thompson Amber Tollefson Justina Torres India Trotter Onnie Trusty V Jessica Vaccaro Taylor Vancil Kirstin van de Ven Erin Vester W Sarah Wagenfuhr Janna Walkup Rachael Watkin Melissa Wheeler Madison Winter Kelsey Wys	2007-0; 2000-0; 1996-9; 2003-0; 2000 2011 2005-0; 1995-9; 1997-0; 2001
Katie Talley	.2007-0; 2000-0; 1996-9; 2003-0; 2000 2000 2010 1995-9; 1997-0; 2000 2000 2000 2000 2000 2000 2000 2000 2000 2000 2000 2000 2000 2000 2000 2010 2010-1
Katie Talley	.2007-0; 2000 2000 2003-0; 2000 2005-0; 1995-9; 1997-0; 2010-1
Katie Talley Sanna Talonen Becky Thompson Amber Tollefson Justina Torres India Trotter Onnie Trusty V Jessica Vaccaro Taylor Vancil Kirstin van de Ven Erin Vester W Sarah Wagenfuhr Janna Walkup Rachael Watkin Melissa Wheeler Madison Winter Kelsey Wys Y Mami Yamaguchi Jennifer Yocca	2007-0; 2000-0; 1996-9; 2003-0; 200: 200: 201: 2005-0; 1995-9; 1997-0; 2010-1; 2005-0; 1995-9; 1997-0; 2010-1;
Katie Talley Sanna Talonen Becky Thompson Amber Tollefson Justina Torres India Trotter Onnie Trusty V Jessica Vaccaro Taylor Vancil Kirstin van de Ven Erin Vester W Sarah Wagenfuhr Janna Walkup Rachael Watkin Melissa Wheeler Madison Winter Kelsey Wys Y Mami Yamaguchi Jennifer Yocca	2007-0; 2000-0; 1996-9; 2003-0; 200: 200: 201: 2005-0; 1995-9; 1997-0; 2010-1; 2005-0; 1995-9; 1997-0; 2010-1;
Katie Talley Sanna Talonen Becky Thompson Amber Tollefson Justina Torres India Trotter Onnie Trusty V Jessica Vaccaro Taylor Vancil Kirstin van de Ven Erin Vester W Sarah Wagenfuhr Janna Walkup Rachael Watkin Melissa Wheeler Madison Winter Kelsey Wys Y Mami Yamaguchi Jennifer Yocca Kerry York	2007-0; 2000-0; 1996-9; 2003-0; 200: 200: 201: 2005-0; 1995-9; 1997-0; 2010-1; 2005-0; 1995-9; 1997-0; 2010-1;
Katie Talley Sanna Talonen Becky Thompson Amber Tollefson Justina Torres India Trotter Onnie Trusty V Jessica Vaccaro Taylor Vancil Kirstin van de Ven Erin Vester W Sarah Wagenfuhr Janna Walkup Rachael Watkin Melissa Wheeler Madison Winter Kelsey Wys Y Mami Yamaguchi Jennifer Yocca Kerry York	2007-0; 2000-0; 1996-9; 2003-0; 200: 201: 2005-0; 1995-9; 1997-0; 2010-1; 2005-0; 1995-9; 2001-0;
Katie Talley Sanna Talonen Becky Thompson Amber Tollefson Justina Torres India Trotter Onnie Trusty V Jessica Vaccaro Taylor Vancil Kirstin van de Ven Erin Vester W Sarah Wagenfuhr Janna Walkup Rachael Watkin Melissa Wheeler Madison Winter Kelsey Wys Y Mami Yamaguchi Jennifer Yocca Kerry York	2007-08 2000-02 1996-97 2003-06 2000 2001 2005-07 1995 2005-08 1997-06 2010 2010-13



ALL-TIME CAREER PLAYER STATS

Year	ey Asbra GP-GS	Sh	G	A	P	GW
1999	20-20	3	0	0	0	0
Total	20-20	3	0	0	0	0
Katie Be	eal					
Year	GP-GS	Sh	G	A	P	GW
2001	23-23	5	0	1	1	0
2002	17-9	7	0	3	3	0
2003	26-25	28	6	7	19	0
2004	20-20	21	2	1	5	0
Total	86-77	61	8	12	28	0
Jessica E	2.11					
Year	GP-GS	Sh	G	A	P	GW
2002	9-0	2	1	0	2	0
2003	7-0	0	0	0	0	0
Total	16-0	2	1	0	2	0
Katie Bo	olinsky					
Year	GP-GS	Sh	G	A	P	GW
2009 Total	17-0 17-0	7	2 2	0	4 4	0
Total	1/-0	/	2	U	4	U
Angela I Year	Bonaffino	Sh	C	A	P	GW
	GP-GS		G			
1996	20-20	30	4	4	12	1
1997	13-6	13	2	1	5	1
1998	19-17	30	0	3	3	0
1999 Total	20-18 72-61	35 108	7	7 15	9 29	3
		100	/	13	4.Y	3
Kristin 1 Year	Boyce GP-GS	Sh	G	A	P	GW
2000	22-18	3n 9	2	A. 1	5	Gw
		30	5	1	11	1
2001	24-24			1		
2002	23-23	19	1	-	3	0
2003	14-14	14	3	2	8	0
Total	83-78	72	11	5	27	3
Emma E		0.	_		-	-
Year 2000	GP-GS 24-24	Sh 62	G 12	A 7	P 31	GW 5
Total	24-24	62	12	7	31	5
Erin Bro	own					
Year	GP-GS	Sh	G	A	P	
Year 2003	GP-GS 6-0	1	0	0	0	0
Year 2003	GP-GS					0
Year 2003 Total Micah B	GP-GS (6-() 6-0 Brown	1	0	0	0	0
Year 2003 Total Micah E Year	GP-GS 6-0 6-0 Brown GP-GS	1 Sh	0 0 G	0 0 A	0 0 P	0 0 GW
Year 2003 Total Micah E Year 2010	GP-GS (6-() 6-0 Brown	1	0	0	0	0 0 GW
Year 2003 Total Micah E Year 2010 Total	GP-GS 6-0 6-0 Brown GP-GS 6-0 6-0	1 1 Sh 0	0 0 G 0	0 0 A 0	0 0 P	GW
Year 2003 Total Micah E Year 2010 Total Rachel I	GP-GS 6-0 6-0 Brown GP-GS 6-0 6-0 Brown GP-GS	1 1 Sh 0	0 0 G 0	0 0 A 0 0	0 0 P	0 0 GW 0 0
Year 2003 Total Micah E Year 2010 Total Rachel I Year 2007	GP-GS 6-0 6-0 Brown GP-GS 6-0 6-0 Brown GP-GS 17-0	1 1 Sh 0 0	0 0 G 0 0	0 A 0 O	0 P 0 0 0	0 0 0 0 0 0 GW
Year 2003 Total Micah E Year 2010 Total Rachel I Year 2007	GP-GS 6-0 6-0 Brown GP-GS 6-0 6-0 Brown GP-GS 17-0	1 1 Sh 0	0 0 G 0	0 0 A 0 0	0 0 P 0	0 0 0 0 0 0 GW
Year 2003 Total Micah E Year 2010 Total Rachel I Year 2007 Total	GP-GS 6-0 6-0 6-0 6-0 6-0 6-0 6-0 Brown GP-GS 17-0 17-0 Bryant	1 1 Sh 0 0 Sh 9	0 0 0 0 0	0 A 0 0 A 0 0	0 0 P 0 0 P 0	GW 0
Year 2003 Total Micah E Year 2010 Total Rachel I Year 2007 Total Jordan I Year	GP-GS 6-0 6-0 Brown GP-GS 6-0 6-0 Brown GP-GS 17-0 17-0 Bryant GP-GS	1 1 Sh 0 0 Sh 9	0 0 G 0 0 G 0	0 A 0 0 A 0 0	0 P 0 0 P 0 0	0 0 GW 0 0 GW
Year 2003 Total Micah E Year 2010 Total Rachel I Year 2007 Total Jordan I Year 2005	GP-GS 6-0 6-0 6-0 6-0 6-0 6-0 6-0 Brown GP-GS 17-0 17-0 Bryant	1 1 Sh 0 0 Sh 9	0 0 G 0 0 G 0	0 A 0 0 A 0 0	0 P 0 0 P 0 0	0 0 GW 0 0 GW
Year 2003 Total Micah E Year 2010 Total Rachel I Year 2007 Total Jordan I Year 2005 Total	GP-GS 6-0 6-0 Grown GP-GS 6-0 6-0 Brown GP-GS 17-0 17-0 Bryant GP-GS 2-0 2-0	1 1 Sh 0 0 Sh 9 9	0 0 0 0 0 0 0 G 0	0 0 A 0 0 A 0	0 0 P 0 0	0 0 GW 0 0 GW
Year 2003 Total Micah E Year 2010 Total Rachel I Year 2007 Total Jordan I Year 2005 Total Kara Bu	GP-GS 6-0 6-0 Grown GP-GS 6-0 6-0 Brown GP-GS 17-0 17-0 Bryant GP-GS 2-0 2-0	1 1 Sh 0 0 Sh 9 9	0 0 0 0 0 0 0 G 0	0 0 A 0 0 A 0	0 0 P 0 0	GW 0 0 GW 0 0 0 0 0 0 0 0 0 0 0 0 0 0 0
Year 2003 Total Micah E Year 2010 Total Rachel I Year 2007 Total Jordan I Year 2005 Total Kara Bu Year	GP-GS 6-0 6-0 6-0 6-0 6-0 6-0 6-0 6-0 6-0 17-0 17-0 Bryant GP-GS 2-0 2-0	1 1 Sh 0 0 Sh 9 Sh 0 0	G 0 0 0 G 0 0 0	0 0 A 0 0 0	0 0 P 0 0	GW 0 0 0 GW 0 0 GW 0 0 0 0
Year 2003 Total Micah E Year 2010 Total Rachel I Year 2007 Total Jordan I Year 2005 Total Kara Bu Year	GP-GS 6-0 6-0 6-0 6-0 6-0 6-0 6-0 8rown GP-GS 17-0 17-0 17-0 8ryant GP-GS 2-0 2-0 1000 GP-GS	1 1 Sh 0 0 Sh 9 9 Sh 0 Sh Sh	G 0 0 0 G G 0 G G G G G G G G G G G G G	A 0 0 0 A 0 0 A A 0 0 A	0 0 P 0 0	GW 0 0 0 GW 0 0 GW 0 0 0 0
Year 2003 Total Micah E Year 2010 Total Rachel I Year 2007 Total Jordan I Year 2005 Total Kara Bu Year 2011 Total Janet Bu	GP-GS 6-0 6-0 Brown GP-GS 6-0 6-0 Brown GP-GS 17-0 17-0 17-0 2-0 cono GP-GS 3-0 3-0 arke	Sh 0 0 Sh 0 0 Sh 0 0	G 0 0 0 G 0 0 0 0 0 0 0 0 0 0 0 0 0 0 0	A 0 0 0 A 0 0 0 O O O O O O O O O O O O	0 0 P 0 0 0 P 0 0	GW 0 0 0 GW 0 0 0 GW 0 0 0 0 0 0 0 0 0 0
Year 2003 Total Micah E Year 2010 Total Rachel I Year 2007 Total Jordan I Year 2005 Total Kara Bu Year 2011 Total Janet Bu Year	GP-GS 6-0 6-0 6-0 6-0 6-0 6-0 6-0 17-0 17-0 17-0 Bryant GP-GS 2-0 2-0 2-0 3-0	1 1 Sh 0 0 Sh 9 Sh 0 0	G 0 0 G 0 G 0 G 0 G 0 G 0 G 0 G 0 G 0 G	A 0 0 0 A 0 0 A 0 0	P 0 0 P 0 P 0 P 0	GW 0 0 0 GW 0 0 0 GW 0 0 0 0 0 0 0 0 0 0
Year 2003 Total Micah E Year 2010 Total Rachel I Year 2007 Total Jordan I Year 2005 Total Kara Bu Year 2011 Total Janet Bu Year	GP-GS 6-0 6-0 Brown GP-GS 6-0 6-0 Brown GP-GS 17-0 17-0 17-0 2-0 cono GP-GS 3-0 3-0 arke	Sh 0 0 Sh 0 0 Sh 0 0	G 0 0 0 G 0 0 0 0 0 0 0 0 0 0 0 0 0 0 0	A 0 0 0 A 0 0 0 O O O O O O O O O O O O	0 0 P 0 0 0 P 0 0	GW 0 0 0 GW 0 0 GW GW 0 0 GW 0 0 GW 0 0 GW 0
Year 2003 Total Micah B Year 2010 Total Rachel I Year 2007 Total Jordan I Year 2005 Total Kara Bu Year 2011 Total Janet Bu Year 2011	GP-GS 6-0 6-0 6-0 6-0 6-0 6-0 6-0 6-0 6-0 6-0	1 1 Sh 0 0 Sh 0 0 Sh 0 0 Sh Sh 0 0	G O O O G O O G G O O G G O O O G G O O O G G O O O G G O O O O G G O O O C G O O O C G G O O O C G G O O O C G G O O O C G G O O O C G G O O O C G G O O O C G G O O O C G G O O O C G G O O O C G G C G C	A 0 0 0 A 0 0 A A 0 A 0 A A 0 A A 0 A A 0 A A A 0 A	P 0 0 0 P 0 0 P 0 0 P P 0 P P 0 P P 0 P P 0 P P 0 P P 0 P P 0 P P 0 P P 0 P P 0 P P 0 P P 0 P P 0 P P 0 P P 0 P P 0 P P 0 P P 0 P P 0 P P P 0 P P P 0 P P P 0 P P P 0 P	GW 0 0 0 GW 0 G
Year 2003 Total Micah E Year 2010 Total Rachel I Year 2007 Total Jordan I Year 2005 Total Kara Bu Year 2011 Total Janet Bu	GP-GS 6-0 6-0 6-0 6-0 6-0 6-0 6-0 6-0 6-0 17-0 17-0 17-0 3-0 3-0 3-0 17-0 3-0 3-0 17-0 3-0 3-0 3-0	Sh 0 0 Sh 0 0 Sh 14	G G O O G G O O G G O O O G G O O O G G O O O O G G O O O O C G O O O O	0 0 0 0 0 0 0 0 0 0 0 0 0	P 0 0 0 P 0 0 P 3	GW 0 0 0 GW 0 0 0 GW 0 0 0 0 0 0 0 0 0 0
Year 2003 Total Micah E Year 2010 Total Rachel I Year 2007 Total Jordan I Year 2005 Total Kara Bu Year 2011 Total Janet Bu Year 2000 2001 Total Janet Bu Year	GP-GS 6-0 6-0 6-0 6-0 6-0 6-0 6-0 6-0 6-0 6-0	1 1 Sh 0 0 Sh 9 9 Sh 0 0 0 Sh 0 0	G G O O O O O O O O O O O O O O O O O O	0 0 0 0 0 0 0 0 0 0 0 0 0 0	P 0 0 0 P 0 0 P 0 0 0 P 0 0 0 P 0 0 0 P 0 0 0 P 0 0 0 0 P 0 0 P 0 0 D 0 D	GW 0 0 0 GW 0 0 0 GW 0 0 0 0 0 0 0 0 0 0
Year 2003 Total Micah B Year 2010 Total Rachel I Year 2007 Total Jordan I Year 2015 Total Janet Bu Year 2011 Total Janet Bu Year 2000 2001 Total Camie E	GP-GS 6-0 6-0 6-0 6-0 6-0 6-0 6-0 6-0 6-0 6-0	1 1 Sh 0 0 Sh 9 9 Sh 0 0 0 Sh 0 0	G G O O O O O O O O O O O O O O O O O O	0 0 0 0 0 0 0 0 0 0 0 0 0 0	P 0 0 0 P 0 0 P 0 0 0 P 0 0 0 P 0 0 0 P 0 0 0 P 0 0 0 0 P 0 0 P 0 0 D 0 D	GW 0 0 0 0 0 0 0 0 0 0 0 0 0 0 0 0 0 0 0
Year 2003 Total Micah E Year 2010 Total Rachel I Year 2007 Total Jordan I Year 2005 Total Jordan I Year 2011 Total Janet Bu Year 2000 2001 Total Camie E Year	GP-GS 6-0 6-0 6-0 6-0 6-0 6-0 6-0 6-0 6-0 6-0	Sh 0 0 Sh 0 0 Sh 14 4 18	G 0 0 0 G 0 0 G 0 0 0 0 G 0 0 0 0 0 0 0	A 0 0 0 A 0 0 A 3 0 3 3	P 0 0 0 P 0 0 P 3 0 3 3	GW 0 0 0 0 0 0 0 0 0 0 0 0 0 0 0 0 0 0 0
Year 2003 Total Micah E Year 2010 Total Rachel I Year 2007 Total Jordan I Year 2005 Total Kara Bu Year 2011 Total Janet Bu Year 2000 2001 Total Camie E Year	GP-GS 6-0 6-0 6-0 6-0 6-0 6-0 6-0 6-0 6-0 6-0	Sh 0 0 Sh 0 0 Sh 14 4 18 Sh	G G O O O G G G G G G G G G G G G G G G	A 0 0 0 A 0 0 A 3 0 3 A A	P 0 0 0 P 0 0 P 3 0 0 3 P P	GW 0 0 0 0 0 0 0 0 0 0 0 0 0 0 0 0 0 0 0
Year 2003 Total Micah E Year 2010 Total Rachel I Year 2007 Total Jordan I Year 2005 Total Kara Bu Year 2011 Total Janet Bu Year 2000 2001 Total Camie E Year 2001 2001	GP-GS 6-0 6-0 6-0 6-0 6-0 6-0 6-0 6-0 6-0 6-0	Sh 0 0 Sh 0 0 Sh 14 4 18 Sh 49	G G O O O G G O O O O O O O O O O O O O	A 0 0 0 A 0 0 A 3 0 3 A 7	P 0 0 0 P 0 0 0 P 0 0 3 0 3 P 27	GW 0 0 0 GW 0 0 0 GW 2 2 0 0 0 0 0
Micah E Year 2010 Total Rachel I Year 2007 Total Jordan I Year 2005 Total Kara Bu Year 2011 Total Janet Bu Year 2000 2001 Total Camie E Year 2001 2002 2003	GP-GS 6-0 6-0 6-0 6-0 6-0 6-0 6-0 6-0 6-0 6-0	1 1 Sh 0 0 Sh 0 0 Sh 0 0 Sh 14 4 4 18 Sh 49 39	G O O O O O O O O O O O O O O O O O O O	A 0 0 0 A 0 0 A 3 0 3 A 7 5	P 0 0 0 P 0 0 P 3 0 3 P 27 15	GW 0 0 0 0 0 0 0 0 0 0 0 0 0 0 0 0 0 0 0

S	ت		<u>П</u>			
	nie Byrd					
Year	GP-GS	Sh	G	A	P	GW
1995	3-0	0	0	0	0	0
Total	3-0	0	0	0	0	0
Marion	Cagle					
Year	GP-GS	Sh	G	A	P	GW
2001	23-0	2	0	0	0	0
2002	18-0	1	0	0	0	0
2003	23-21	1	0	0	0	0
2004 Total	20-20 84-41	2 4	0	1 2	1 2	0
Iotai	01-11	-	U	2	2	Ū
Abby C	arr					
Year	GP-GS	Sh	G	A	P	GW
2010	6-1	0	0	0	0	0
Total	6-1	0	0	0	0	0
T: (Cayman					
Janice (Year	GP-GS	Sh	G	A	P	GW
2010	22-22	40	9	5	23	2
2011	26-25	37	7	6	20	2
Total	48-47	77	16	11	43	4
_						
Taryn (CI	C		P	CW
Year 1997	GP-GS	Sh 2	G	A 1	P	GW 0
Total	15-12 15-12	2	0	1	1	0
201111	19 12	-	Ü	•	-	Ü
CC Col						
Year	GP-GS	Sh	G	A	P	GW
2010	18-1	5	1	0	2	0
2011	7-1	0	0	_1_	1	0
Total	25-2	5	1	1	3	0
Shanno	n Coe					
Year	GP-GS	Sh	G	A	P	GW
2002	22-3	3	0	1	1	0
Total	22-3	3	0	1	1	0
	r Corum	CI	_		ъ	CW
Year 2000	GP-GS	Sh 16	G	A	P 13	GW
2000	24-23 24-24	7	4	5 7	7	1
2002	21-16	8	3	2	8	2
Total	69-63	31	7	14	28	3
	a Crowe					
Year	GP-GS	Sh	G	A	P	GW
2000 T1	14-0 14-0	2 2	0	0	0	0
Total	14-0	2	U	U	U	U
Alex Cr	own					
Year	GP-GS	Sh	G	A	P	GW
2009	21-1	13	1	2	4	0
Total	21-1	13	1	2	4	0
C 1	. D.					
Stepnai Year	nie Dame GP-GS	Sh	G	A	P	GW
2002	6-0	1	0	0	0	0 0
Total	6-0	1	0	0	0	0
	a DaCosta					
Year	GP-GS	Sh	G	A	P	GW
2007	27-27	34	6	9	21	3
2008	23-23	43	4	6	14	2
2009 2010	24-22 22-22	33 33	3 4	7 2	13 10	0
Total	96-94	143	17	24	58	8
101111	,0,1	110	-/		,,,	Ü
	a Damren					
Year	GP-GS	Sh	G	A	P	GW
2006	6-0	4	0	1	1	0
2007 Total	7-0	2	0	0	0	0
Total	13-0	6	0	1	1	0
Sarah I	Deacon					
Year	GP-GS	Sh	G	A	P	GW
1998	20-12	9	0	0	0	0
1999	20-19	21	2	1	5	0
2000	22-5	10	0	3	3	0
Total	62-36	40	2	4	8	0

Ш		<u> </u>	L	Ш	L	<u> </u>
Y 15 1	D. I.D.					
	Del Rio	- 01				OW.
Year	GP-GS	Sh	G	A	P	GW
1996	3-2	5	0	0	0	0
1997	9-0	6	1	0	2	0
1998	3-2	2	0	0	0	0
1999	20-12	17	1	0	2	0
Total	35-16	35	2	0	4	0
	Denker	01				CW/
Year	GP-GS	Sh	G	A	P	GW
2001	8-0	1	0	0	0	0
Total	8-0	1	0	0	0	0
Stepha	nie Diertri	ch				
Year	GP-GS	Sh	G	A	P	GW
1997	11-7	6	1	1	3	0
1998	18-12	10	0	0	0	0
1999	16-12	7	2	0	4	0
Total	45-31	23	3	1	7	0
Iotai	4)-31	23	3	1	/	U
	Driscoll					
Year	GP-GS	Sh	G	A	P	GW
1995	14-6	8	3	2	8	0
1996	9-0	1	1	0	2	0
1997	14-0	6	3	1	7	1
1998	8-1	2	0	0	0	0
Total	45-7	17	7	3	17	1
TOTAL	1,5-/	1/	/	3	1/	1
•	Duffeck	-	_		_	
Year	GP-GS	Sh	G	A	P	GW
1995	18-16	6	1	0	2	0
1996	10-0	1_	0	0	0	0
Total	28-6	7	1	0	2	0
Sara D	unlap					
Year	GP-GS	Sh	G	A	P	GW
2000	1-0	0	- 0	0	0	0
Total	1-0	0	0	0	0	0
Heathe Year	er Dyche GP-GS	Sh	G	A	P	GW
1998	11-3	2	1	0	2	1
1999	1-0	0	0	0	0	0
2000	17-5	5	1	0	2	0
2001	23-23	13	1	5	13	1
Total	52-31	20	3	5	17	2
Lizzie	Easton					
Year	GP-GS	Sh	G	A	P	GW
1995	17-9	8	1	2	4	0
Total	17-9	8	1	2	4	0
	**** ** 1					
Maren Year	Vik Edvar GP-GS	dsen Sh	G	A	P	GW
1998	20-8	33	8	2	18	1
1999	20-20	30	9	3	21	4
2000	23-0	24	5	4	14	1
2001	24-23	50	6	10	22	0
Total	87-51	137	28	19	75	6
Marte	Vik Edvaro	lsen				
Year	GP-GS	Sh	G	A	P	GW
1998	20-2	23	3	1	7	0
1999	20-20	35	4	3	11	0
2000	24-24	56	5	4	14	2
2001	13-13	18	1	3	5	1
Total	77-59	132	13	11	37	3
	Edwards	et.		4	n	CW
Year	GP-GS	Sh	G	A	P	GW
2006	26-25	13	1	8	10	1
2007	27-27	15	3	3	9	0
2008	17-12	14	1	1	3	0
2009 Total	25-25	46 88	5 10	20	18	1 2
10tai	95-89	88	10	20	40	2
Alli Fe						
Year	GP-GS	Sh	G	A	P	GW
2002	23-0	8	1	1	3	1
2003	21-1	3	1	0	2	0
2004	16-3	7	1	0	2	0
2005	13-1	11	3	0	6	0

Year						
	le Foard GP-GS	Sh	G	A	P	GW
1997	19-12	3	0	1	1	(
1998	17-9	6	0	1	1	(
1999	8-8	1	0	0	0	(
2000	4-1	0	0	0	0	
Total	48-30	10	0	2	2	0
Ashlee	Fontes					
Year	GP-GS	Sh	G	A	P	GW
1999	12-0	0	0	0	0	(
2000	24-24	0	0	0	0	Ò
2001	24-17	2	0	0	1	(
2002	23-22	2	0	0	- 0	(
Total	83-63	4	0	0	1	0
Jill For	·d					
Year	GP-GS	Sh	G	Α	P	GW
1997	20-18	31	5	1	11	1
1998	21-20	44	5	0	10	(
Total	41-38	75	10	1	11	1
Leah G Year	Gallegos GP-GS	Sh	G	A	P	GW
2002	23-4	64	7	7	21	3
2003	26-26	109	18	3	39	7
2004	11-11	24	3	4	10	1
Total	60-41	197	28	14	70	11
Shane	Calla					
Year	GP-GS	Sh	G	A	P	GW
2001	12-0	2	0	1	1	(
Total	12-0	2	0	1	1	0
Jenny (Year	Garcia GP-GS	Sh	G	A	P	GW
2000	20-0	4	0	0	0	(
2001	24-12	15	3	0	6	(
2002	23-23	23	0	2	2	(
Total	67-35	42	3	2	8	(
Ashlev	Gascoigne					
AMMITTEE	amenighe					
Year	GP-GS	Sh	G	A	P	GW
Year 1999	5-0	0	0	0	0	(
Year						(
Year 1999 Total	5-0 5-0	0	0	0	0	(
Year 1999 Total Tori G	5-0 5-0 eorge	0	0	0	0	(
Year 1999 Total Tori Go Year	5-0 5-0 eorge GP-GS	0 0 Sh	0 0 G	0 0 A	0 0 P	GW
Year 1999 Total Tori G Year 2000	5-0 5-0 eorge GP-GS 18-3	0 0 Sh 1	0 0 G 0	0 0 A 0	0 0 P 0	GW
Year 1999 Total Tori Go Year 2000 2002	5-0 5-0 eorge GP-GS 18-3 18-11	0 Sh 1 2	0 0 G 0 1	0 A 0 0	0 P 0 2	GW (
Year 1999 Total Tori G Year 2000	5-0 5-0 eorge GP-GS 18-3	0 0 Sh 1	0 0 G 0	0 0 A 0	0 0 P 0	GW (
Year 1999 Total Tori G Year 2000 2002 Total	5-0 5-0 eorge GP-GS 18-3 18-11	0 Sh 1 2	0 0 G 0 1	0 A 0 0	0 P 0 2	GW (
Year 1999 Total Tori Go Year 2000 2002 Total	5-0 5-0 eorge GP-GS 18-3 18-11 36-4 Gianeskis	0 0 Sh 1 2 3	0 0 G 0 1	0 0 A 0 0	0 0 P 0 2 2	GW (
Year 1999 Total Tori Go Year 2000 2002 Total Libby Year	5-0 5-0 eorge GP-GS 18-3 18-11 36-4 Gianeskis GP-GS	0 0 Sh 1 2 3	0 0 G 0 1 1	0 A 0 0 O	0 0 P 0 2 2	GW GW
Year 1999 Total Tori G Year 2000 2002 Total Libby Year 2004	5-0 5-0 eorge GP-GS 18-3 18-11 36-4 Gianeskis GP-GS 19-4	0 Sh 1 2 3 Sh 2	0 0 G 0 1 1	0 A 0 0 O	0 P 0 2 2 P 1	GW GW
Year 1999 Total Tori G Year 2000 2002 Total Libby Year 2004 2005	5-0 5-0 6P-GS 18-3 18-11 36-4 Gianeskis GP-GS 19-4 19-5	0 Sh 1 2 3 Sh 2 6	0 0 G 0 1 1 G 0 0	0 A 0 0 O A 1 1	0 P 0 2 2 P 1	GW (
Year 1999 Total Tori Go Year 2000 2002 Total Libby Year 2004 2005 2006	5-0 5-0 5-0 eorge GP-GS 18-3 18-11 36-4 Gianeskis GP-GS 19-4 19-5 24-24	0 Sh 1 2 3 Sh 2 6 3	0 0 0 0 1 1 G 0 0 0	0 A 0 0 O A 1 1	0 P 0 2 2 P 1 1 2	GW (
Year 1999 Total Tori Go Year 2000 2002 Total Libby Year 2004 2005 2006 2007	5-0 5-0 eorge GP-GS 18-3 18-11 36-4 Gianeskis GP-GS 19-4 19-5 24-24 27-27	0 Sh 1 2 3 Sh 2 6 3	0 0 0 1 1 G 0 0 1	0 A 0 0 0 A 1 1 0 0	0 P 0 2 2 P 1 1 2 0	GW ((
Year 1999 Total Tori Go Year 2000 2002 Total Libby Year 2004 2005 2006 2007	5-0 5-0 eorge GP-GS 18-3 18-11 36-4 Gianeskis GP-GS 19-4 19-5 24-24 27-27	0 0 Sh 1 2 3 Sh 2 6 3	0 0 0 1 1 G 0 0 1	0 A 0 0 O A 1 1	0 P 0 2 2 P 1 1 2	GW ((
Year 1999 Total Tori Go Year 2000 2002 Total Libby Year 2004 2005 2006 2007 Total	5-0 5-0 eorge GP-GS 18-3 18-11 36-4 Gianeskis GP-GS 19-4 19-5 24-24 27-27 89-60	0 Sh 1 2 3 Sh 2 6 3	0 0 0 1 1 1 G 0 0 1	0 A 0 0 0 A 1 1 0 0	0 P 0 2 2 P 1 1 2 0	GW ((
Year 1999 Total Tori Ge Year 2000 2002 Total Libby Year 2004 2005 2006 2007 Total Katya Ge Saraha	5-0 5-0 eorge GP-GS 18-3 18-11 36-4 Gianeskis GP-GS 19-4 19-5 24-24 27-27 89-60 Gokhman	0 0 Sh 1 2 3 Sh 2 6 3 0	0 0 0 1 1 1 G 0 0 1	0 0 A 0 0 0 0 A 1 1 0 0 0 2 2 2 2 2 2 2 2 2 2 2 2 2 2 2	0 0 P 0 2 2 P 1 1 2 0 4	GW (((((((((((((((((((
Year 1999 Total Tori Ge Year 2000 2002 Total Libby Year 2004 2005 2006 2007 Total Katya Year	5-0 5-0 eorge GP-GS 18-3 18-11 36-4 Gianeskis GP-GS 19-4 19-5 24-24 27-27 89-60 Gokhman GP-GS	0 0 Sh 1 2 3 Sh 2 6 3 0 11	G 0 1 1 0 1 1 G G G G	0 0 0 0 0 0 0 4 1 1 0 0 0 2 2 4 4 4 4 4 4 4 4 5 6 6 4 4 4 4 4 4 4 4 4	0 0 P 0 2 2 P 1 1 2 0 4	GW (() () () () () () () () () () () () ()
Year 1999 Total Tori G Year 2000 2002 Total Libby Year 2004 2005 2006 2007 Total Katya Year 2010	5-0 5-0 eorge GP-GS 18-3 18-11 36-4 Gianeskis GP-GS 19-4 19-5 24-24 27-27 89-60 Gokhman GP-GS 12-2	0 0 Sh 1 2 3 Sh 2 6 3 0 11	G 0 1 1 0 1 G G 1	0 0 0 0 0 0 0 0 0 0 2 2	0 0 P 0 2 2 2 P 1 1 2 0 4	GW (((((((((((((((((((
Year 1999 Total Tori Ge Year 2000 2002 Total Libby Year 2004 2005 2006 2007 Total Katya Year	5-0 5-0 eorge GP-GS 18-3 18-11 36-4 Gianeskis GP-GS 19-4 19-5 24-24 27-27 89-60 Gokhman GP-GS	0 0 Sh 1 2 3 Sh 2 6 3 0 11	G 0 1 1 0 1 G G 1	0 0 0 0 0 0 0 0 0 0 2 2	0 0 P 0 2 2 P 1 1 2 0 4	GW()
Year 1999 Total Tori Gr Year 2000 2002 Total Libby Year 2004 2005 2006 2007 Total Katya Year 2011 Total Total	5-0 5-0 eorge GP-GS 18-3 18-11 36-4 Gianeskis GP-GS 19-4 19-5 24-24 27-27 89-60 Gokhman GP-GS 12-2 7-1 19-3	0 0 Sh 1 2 3 Sh 2 6 3 0 11	G 0 1 1 G 0 0 1 1 0 1	0 0 0 0 0 0 0 0 0 0 0 0 0 0 0 0 0 0 0	P 0 2 2 2 P 1 1 2 0 4 P 3 0	GW()
Year 1999 Total Tori Green Year 2000 Total Libby Green 2004 2005 2006 2007 Total Katya Green 2011 Total Amanda Amanda	5-0 5-0 eorge GP-GS 18-3 18-11 36-4 Gianeskis GP-GS 19-4 19-5 24-24 27-27 89-60 Gokhman GP-GS 12-2 7-1 19-3 la Green	0 0 Sh 1 2 3 Sh 2 6 3 0 11	G 0 1 1 0 1 1 G 1 1 1 1 1 1 1 1 1 1 1 1	0 0 0 0 0 0 0 2 A 1 1 0 0 0 2 1	P 0 2 2 P 1 1 2 2 0 4 P 3 0 3	GW() () () () () () () () () () () () () (
Year 1999 Total Tori Gr Year 2000 Zo02 Total Libby 'Year 2004 2005 2006 Zo07 Total Katya 'Yyear 2011 Total Amand Year	5-0 5-0 eorge GP-GS 18-3 18-11 36-4 Gianeskis GP-GS 19-4 19-5 24-24 27-27 89-60 Gokhman GP-GS 12-2 7-1 19-3 la Green GP-GS	0 0 Sh 1 2 3 Sh 2 6 3 0 11	G G 0 1 1 1 G G 1 0 1 G G G G G G G G G	0 0 0 0 0 0 0 0 0 2 A 1 1 0 0 0 2 1 1 0 1 1 1 1 1 1 1 1 1 1 1	P 0 2 2 2 P 1 1 2 0 4 P 3 0 0 3	GW (((((((((((((((((((
Year 1999 Total Tori G Year 2000 Total Libby t 2005 2007 Total Libby t 2005 2007 Total Total Amand Year 1999	5-0 5-0 eorge GP-GS 18-3 18-11 36-4 Gianeskis GP-GS 19-4 19-5 24-24 27-27 89-60 Gokhman GP-GS 12-2 7-1 19-3 la Green GP-GS 11-0	0 0 Sh 1 2 3 Sh 2 6 3 0 11 Sh 6 6 0	G G 0 1 1 1 G 1 1 G G 1 G G 1 G G G G G	0 0 0 0 0 0 0 0 0 2 A 1 1 0 0 2 1 1 0 0 1 1 0 1 1 0 1 1 1 0 1 1 1 1	P 0 2 2 2 P 1 1 2 2 0 4 P 3 0 3 P 2	GW (() () () () () () () () () (
Year 1999 Total Tori G Year 2000 Total Libby t 2005 2007 Total Libby t 2005 2007 Total Total Amand Year 1999	5-0 5-0 eorge GP-GS 18-3 18-11 36-4 Gianeskis GP-GS 19-4 19-5 24-24 27-27 89-60 Gokhman GP-GS 12-2 7-1 19-3 la Green GP-GS	0 0 Sh 1 2 3 Sh 2 6 3 0 11	G G 0 1 1 1 G G 1 0 1 G G G G G G G G G	0 0 0 0 0 0 0 0 0 2 A 1 1 0 0 0 2 1 1 0 1 1 1 1 1 1 1 1 1 1 1	P 0 2 2 2 P 1 1 2 2 0 4 P 3 0 3 P 2	GW (() () () () () () () () () (
Year 1999 Total Tori Go 2000 2002 Total Libby Vear 2004 2005 2007 Total Katya Vear 2010 2011 Total Amand Year 1999 Total	5-0 5-0 eorge GP-GS 18-3 18-11 36-4 Gianeskis GP-GS 19-4 19-5 24-24 27-27 89-60 Gokhman GP-GS 12-2 7-1 19-3 la Green GP-GS 11-0	0 0 Sh 1 2 3 Sh 2 6 3 0 11 Sh 6 6 0	G G 0 1 1 1 G 1 1 G G 1 G G 1 G G G G G	0 0 0 0 0 0 0 0 0 2 A 1 1 0 0 2 1 1 0 0 1 1 0 1 1 0 1 1 1 0 1 1 1 1	P 0 2 2 2 P 1 1 2 2 0 4 P 3 0 3 P 2	GW (() () () () () () () () () (
Year 1999 Total Tori Go 2000 2002 Total Libby Vear 2004 2005 2007 Total Katya Vear 2010 2011 Total Amand Year 1999 Total	5-0 5-0 eorge GP-GS 18-3 18-11 36-4 Gianeskis GP-GS 19-4 19-5 24-24 27-27 89-60 Gokhman GP-GS 12-2 7-1 19-3 la Green GP-GS 11-0	0 0 Sh 1 2 3 Sh 2 6 3 0 11 Sh 6 6 0	G G 0 1 1 1 G 1 1 G G 1 G G 1 G G G G G	0 0 0 0 0 0 0 0 0 2 A 1 1 0 0 2 1 1 0 0 1 1 0 1 1 0 1 1 1 0 1 1 1 1	P 0 2 2 2 P 1 1 1 2 0 4 P 3 0 3 3 P 2 2	GW GW G
Year 1999 Total Tori G Year 2000 Total Libby tyear 2005 2007 Total Katya tyear 2010 2011 Total Amand Year 1999 Total	5-0 5-0 eorge GP-GS 18-3 18-11 36-4 Gianeskis GP-GS 19-4 19-5 24-24 27-27 89-60 Gokhman GP-GS 12-2 7-1 19-3 la Green GP-GS 11-0 11-0 rimsley GP-GS	0 0 Sh 1 2 3 Sh 2 6 3 0 11 Sh 6 0 0 6 Sh 3 3 0 15 15 15 15 15 15 15 15 15 15 15 15 15	G 0 0 1 1 1 G 1 1 G G 1 1 G G G G G G G	A 0 0 0 0 A 1 1 0 0 0 1 A 0 0 0 A A 0 0 0 A	P 0 2 2 P 1 1 2 0 0 4 P 3 0 0 3 P 2 2 P	GW G
Year 1999 Total Tori Gr Year 20002 Total Libby ty 2005 2006 2007 Total Katya ty 2010 2011 Total Amand Year 1999 Total	5-0 5-0 5-0 corge GP-GS 18-3 18-11 36-4 Gianeskis GP-GS 19-4 19-5 24-24 27-27 89-60 Gokhman GP-GS 12-2 7-1 19-3 la Green GP-GS 11-0 11-0 rimsley GP-GS 16-12	0 0 Sh 1 2 3 Sh 2 6 3 0 11 Sh 6 6 Sh 3 3 0 5 5 6 5 6 7 8 8 8 8 8 8 8 8 8 8 8 8 8 8 8 8 8 8	G 0 1 1 1 G 1 0 1 1 G 4 4	A 0 0 0 0 A 1 1 0 0 0 1 A 0 0 0 A 4 4	P 0 2 2 P 1 1 2 0 4 P 3 0 3 P 2 2 P 12	GW (() () () () () () () () () () () () ()
Year 1999 - Total Tori Go Year 2000 - 2002 Total Libby Vear 2004 2005 2006 2007 Total Katya Vear 2011 Total Amand Year 1999 Total	5-0 5-0 5-0 60rge GP-GS 18-3 18-11 36-4 Gianeskis GP-GS 19-4 19-5 224-24 27-27 89-60 Gokhman GP-GS 12-2 7-1 19-3 la Green GP-GS 11-0 11-0 rimsley GP-GS 16-12 10-6	0 0 Sh 1 2 3 Sh 2 6 3 0 11 Sh 6 0 0 6 Sh 3 3 0 15 15 15 15 15 15 15 15 15 15 15 15 15	G 0 0 1 1 1 G 1 1 G G 1 1 G G G G G G G	A 0 0 0 2 A 1 0 0 0 A A 4 4 1 1	P 0 2 2 P 1 1 2 0 4 P 3 0 3 S P 2 2 P 12 7	GW (() () () () () () () () () () () () ()
Year 1999 Total Tori Gr Year 2000 Total Libby 'Year 2004 2005 2006 2007 Total Total Amand Year 1999 Total Erin G Year 1997 Total	5-0 5-0 5-0 eorge GP-GS 18-3 18-11 36-4 Gianeskis GP-GS 19-4 19-5 24-24 27-27 89-60 Gokhman GP-GS 12-2 7-1 19-3 la Green GP-GS 11-0 11-0 rimsley GP-GS 16-12 10-6 26-18	0 0 Sh 1 2 3 Sh 2 6 3 0 11 Sh 6 0 6 0 Sh 3 3 0 Sh 1 1 1 1 1 1 1 1 1 1 1 1 1 1 1 1 1 1	G 0 1 1 0 1 1 G G 1 1 1 G G 4 3	A 0 0 0 2 A 1 0 0 0 A A 4 4 1 1	P 0 2 2 P 1 1 2 0 4 P 2 2 P 1 2 2 P 1 2 7	GW (() () () () () () () () () () () () ()
Year 1999 - Total Total Color 2000 - Total Libby Year 2005 - 2007 - Total Katya George Total Katya George Total Color Total Color Year 1999 - Total Erin George Total Janey I	5-0 5-0 5-0 corge GP-GS 18-3 18-11 36-4 Gianeskis GP-GS 19-4 19-5 24-24 27-27 89-60 Gokhman GP-GS 12-2 7-1 19-3 la Green GP-GS 11-0 11-0 rimsley GP-GS 16-12 10-6 26-18 Hallberg	Sh 1 2 6 3 0 11 Sh 6 0 6 Sh 3 3 Sh 25 15 40	G G 0 0 1 1 0 1 1 G G 1 1 1 G G 4 3 3 7	A 0 0 0 0 A 1 1 0 0 0 1 A 0 0 0 0 A 4 1 1 5	P 0 2 2 2 P 1 1 2 0 3 0 3 P 2 2 P 12 7 19	GW (() () () () () () () () () () () () ()
Year 1999 Total Libby Vear 2006 2007 Total Libby Vear 2006 2007 Total Katya Vear 2010 2011 Total Amand Year 1999 Total Libby T	5-0 5-0 5-0 60rge GP-GS 18-3 18-11 36-4 Gianeskis GP-GS 19-4 19-5 24-24 27-27 89-60 Gokhman GP-GS 12-2 7-1 19-3 la Green GP-GS 11-0 11-0 rimsley GP-GS 11-0 26-18 Hallberg GP-GS	0 0 Sh 1 2 6 3 0 11 Sh 6 0 6 Sh 3 0 5 5 5 5 5 5 6 7 8 8 8 8 8 9 8 8 8 8 8 8 8 8 8 8 8 8 8	G G 0 1 1 0 1 1 G G 1 1 1 G G 4 3 3 7 G G	A 0 0 0 0 2 A 1 1 0 0 0 0 A 4 1 1 5 A A 1 1 5	P 0 2 2 2 P 1 2 2 P 1 2 7 1 9 P	GW (() () () () () () () () () () () () ()
Year 1999 Total Tori Go Year 2000 2002 Total Libby Vear 2004 2005 2006 Total Katya Vear 2011 Total Amand Year 1999 Total Janey I Janey I Janey I Janey I Year 1999 1000 1000 1000 1000 1000 1000 100	5-0 5-0 5-0 corge GP-GS 18-3 18-11 36-4 Gianeskis GP-GS 19-4 19-5 24-24 27-27 89-60 Gokhman GP-GS 12-2 7-1 19-3 la Green GP-GS 11-0 11-0 rimsley GP-GS 16-12 10-6 26-18 Hallberg	0 0 Sh 1 2 6 3 0 11 Sh 6 0 6 Sh 3 0 5 5 5 5 5 5 6 7 8 8 8 8 8 9 8 8 8 8 8 8 8 8 8 8 8 8 8	G 0 1 1 0 1 1 G G 1 1 1 G G 4 3 3 7 G G 1	A 0 0 0 0 2 A 1 1 0 0 0 0 A 4 1 1 5 A A 1 1 5	P 0 2 2 2 P 1 1 2 0 4 P 3 0 0 3 P 2 2 P 12 7 19	GW() GW() GW() GW() GW() GW() GW() GW()



ALL-TIME CAREER PLAYER STATS

Ashley Year 1997	TT.L.					
1997	GP-GS	Sh	G	A	P	GW
	19-5	10	1	1	3	0
1998	16-2	8	0	0	0	0
1999	19-12	9	3	2	8	2
2000	24-21	7	1	2	4	0
Total	78-40	34	5	5	15	2
101111	, 0 10	5.				-
Allicon	Hogan					
Year	GP-GS	Sh	G	A	P	GW
1995	11-1	5	0	0	0	0
1996	19-5	13	3	1	7	1
1997	4-0	0	0	0	0	0
Total	34-6	18	3	1	7	1
Kelly I	Iuff					
Year	GP-GS	Sh	G	Α	P	GW
1995	19-11	12	1	2	4	1
1996	13-0	9	2	0_	4_	0
Total	32-11	21	3	2	8	1
Breezy	Hupp					
Year	GP-GS	Sh	G	A	P	GW
2009	22-1	18	2	1	5	0
2010	23-9	38	5	2	12	1
Total	45-10	56	7	3	17	1
Tori H						
Year	GP-GS	Sh	G	A	P	GW
2008	22-22	34	4	5	13	2
2009	23-22	31	4	3	11	0
2010	21-21	55	6	7	19	3
2011	26-26	41	6	4	16	0
Total	92-91	161	20	19	59	5
Iotai	72-71	101	20	19	22	,
C: I	11					
	covella	CI			n	CW
Year	GP-GS	Sh	G	A	P	GW
1999	18-9	17	0	7	9	1
Total	18-9	17	0	7	9	1
Iraia It	urregi					
Year	GP-GS	Sh	G	A	P	GW
2006	23-16	27	1	4	6	0
Total	23-16	27	1	4	6	0
Iordan	Johnson					
	GP-GS	Sh	G	A	P	GW
				A. 1	1	
	19-5	4	0			0
2011	3-0	1	0	2	2	0
2011	3-0 22-5	15	0			
2011				2	2	0
2011 Total	22-5			2	2	0
2011 Total Kim Jo	22-5 hnson	5	0	3	3	0
2011 Total Kim Jo Year	22-5 hnson GP-GS	5 Sh	0 G	3 A	3 P	0 0 GW
2011 Total Kim Jo Year 1998	22-5 hnson GP-GS	5 Sh 0	G	2 3 A 0	2 3 P	0 0 GW
2010 2011 Total Kim Jo Year 1998 Total	22-5 hnson GP-GS	5 Sh	0 G	3 A	3 P	0 0 GW
2011 Total Kim Jo Year 1998 Total	22-5 hnson GP-GS ()-() 0-0	5 Sh 0	G	2 3 A 0	2 3 P	0 0 GW
2011 Total Kim Jo Year 1998 Total Meredi	22-5 hnson GP-GS 0-0 0-0 th Jones	5 Sh 0	0 G 0	2 3 A 0 0	2 3 P 0	0 0 GW 0
2011 Total Kim Jo Year 1998 Total Meredi Year	hnson GP-GS 0-0 0-0 th Jones GP-GS	5 Sh 0 Sh	0 G 0 G	2 3 A 0 0	2 3 P 0 0	0 0 GW 0
2011 Total Kim Jo Year 1998 Total Meredi Year 1999	22-5 hnson GP-GS 0-0 0-0 th Jones GP-GS 18-6	5 Sh 0 Sh 4	G 0 G 1	2 3 A 0 0	2 3 P 0 0	0 0 GW 0 0
2011 Total Kim Jo Year 1998 Total Meredi Year	hnson GP-GS 0-0 0-0 th Jones GP-GS	5 Sh 0 Sh	0 G 0 G	2 3 A 0 0	2 3 P 0 0	0 0 GW 0
2011 Total Kim Jo Year 1998 Total Meredi Year 1999 2000	22-5 hnson GP-GS 0-0 0-0 th Jones GP-GS 18-6 24-24	5 Sh 0 Sh 4 8	G G G 1 0	2 3 A 0 0 4	2 3 P 0 0	0 0 GW 0 0
Z011 Total Kim Jo Year 1998 Total Meredi Year 1999 2000 2001	22-5 hnson GP-GS 0-0 0-0 th Jones GP-GS 18-6 24-24 24-9	5 Sh 0 Sh 4 8 10	G 0 G 1 0 1	2 3 A 0 0 A 0 4 2	2 3 P 0 0	0 GW 0 0 GW 0 0
Z011 Total Kim Jo Year 1998 Total Meredi Year 1999 2000 2001 2002	22-5 hnson GP-GS 0-0 0-0 th Jones GP-GS 18-6 24-24 24-9 23-22	5 Sh 0 O Sh 4 8 10 19	G 0 0 1 1	2 3 A 0 0 A 0 4 2 1	2 3 P 0 0 P 2 4 4 4 3	0 0 0 0 0 0 0 0
Z011 Total Kim Jo Year 1998 Total Meredi Year 1999 2000 2001	22-5 hnson GP-GS 0-0 0-0 th Jones GP-GS 18-6 24-24 24-9	5 Sh 0 Sh 4 8 10	G 0 G 1 0 1	2 3 A 0 0 A 0 4 2	2 3 P 0 0	0 GW 0 GW 0 0
Z011 Total Kim Jo Year 1998 Total Meredi Year 1999 2000 2001 2002 Total	22-5 hnson GP-GS 0-0 0-0 th Jones GP-GS 18-6 24-24 24-9 23-22 89-61	5 Sh 0 O Sh 4 8 10 19	G 0 0 1 1	2 3 A 0 0 A 0 4 2 1	2 3 P 0 0 P 2 4 4 4 3	0 0 0 0 0 0 0 0
Z011 Total Kim Jo Year 1998 Total Meredi Year 1999 2000 2001 2002 Total Mariss:	22-5 hnson GP-GS (0-0) 0-0 th Jones GP-GS 18-6 24-24 24-9 23-22 89-61 a Kazbour	5 Sh 0 Sh 4 8 10 19 41	G 0 0 1 1 3	2 3 A 0 0 0 A 0 4 2 1	2 3 P 0 0 P 2 4 4 4 3 13	0 0 0 0 0 0 0 0 0
Z011 Total Kim Jo Year 1998 Total Meredi Year 1999 2000 2001 2002 Total Marissa Year	22-5 hnson GP-GS 0-0 0-0 th Jones GP-GS 18-6 24-24 24-9 23-22 89-61 a Kazbour GP-GS	5 Sh 0 Sh 4 8 10 19 41	G 0 0 1 1 3	2 3 A 0 0 4 2 1 7	2 3 P 0 0 P 2 4 4 4 3 13	GW 0 0 0 0 0 0 0 0 0 0 0 0 0 0 0 0 0 0 0
Z011_Total Kim Jo Year 1998_Total Meredi Year 1999 2000 2001 2002_Total Mariss: Year 2007	22-5 hnson GP-GS 0-0 0-0 th Jones GP-GS 18-6 24-24 24-9 23-22 89-61 a Kazbour GP-GS 27-19	5 Sh 0 Sh 4 8 10 19 41 Sh 18	G 0 0 1 1 3 G 3	2 3 A 0 0 4 2 1 7	2 3 P 0 0 P 2 4 4 4 3 13	GW 0 0 0 0 0 0 0 0 0 0 0 0 0 0 0 0 0 0 0
Z011 Total Kim Jo Year 1998 Total Meredi Year 1999 2000 2001 2002 Total Marissa Year	22-5 hnson GP-GS 0-0 0-0 th Jones GP-GS 18-6 24-24 24-9 23-22 89-61 a Kazbour GP-GS 27-19 21-6	5 Sh 0 Sh 4 8 10 19 41	G 0 0 1 1 3	2 3 A 0 0 4 2 1 7	2 3 P 0 0 P 2 4 4 4 3 13	GW 0 0 0 0 0 0 0 0 0 0 0 0 0 0 0 0 0 0 0
Z011_Total Kim Jo Year 1998_Total Meredi Year 1999 2000 2001 2002_Total Mariss: Year 2007	22-5 hnson GP-GS 0-0 0-0 th Jones GP-GS 18-6 24-24 24-9 23-22 89-61 a Kazbour GP-GS 27-19 21-6	5 Sh 0 Sh 4 8 10 19 41 Sh 18	G 0 0 1 1 3 G 3	2 3 A 0 0 4 2 1 7	2 3 P 0 0 P 2 4 4 4 3 13	GW 0 0 0 0 0 0 0 0 0 0 0 0 0 0 0 0 0 0 0
2011 Total Kim Jo Year 1998 Total Meredi Year 1999 2000 2001 2002 Total Marissa Year 2007 2008	22-5 hnson GP-GS 0-0 0-0 th Jones GP-GS 18-6 24-24 24-9 23-22 89-61 a Kazbour GP-GS 27-19	5 Sh 0 0 Sh 4 8 10 19 41 Sh 18 17	G 0 0 1 1 3 3 G 3 4	2 3 A 0 0 0 A 0 4 2 1 7	2 3 P 0 0 P 2 4 4 4 3 13	GW 0 0 0 0 0 0 0 0 0 0 0 0 0 0 0 0 1 1 0
2011 Total Kim Jo Year 1998 Total Meredi Year 1999 2000 2001 2002 Total Mariss: Year 2007 2008 2009	22-5 hnson GP-GS 0-0 0-0 th Jones GP-GS 18-6 24-24 24-9 23-22 89-61 a Kazbour GP-GS 27-19 21-6 23-7	5 Sh 0 Sh 4 8 10 19 41 Sh 18 17 15	G 0 0 1 1 1 3 3 G 3 4 1	2 3 A 0 0 0 A 0 4 2 1 7	P 0 0 P 2 4 4 4 3 13 P 11 11 5	
2011 Total Kim Jo Year 1998 Total Meredii Year 1999 2000 2001 2002 Total Mariss: 2007 2008 2007 Total	22-5 hnson GP-GS 0-0 0-0 th Jones GP-GS 18-6 24-24 24-9 23-22 89-61 a Kazbour GP-GS 27-19 21-6 23-7 71-32	5 Sh 0 Sh 4 8 10 19 41 Sh 18 17 15	G 0 0 1 1 1 3 3 G 3 4 1	2 3 A 0 0 0 A 0 4 2 1 7	P 0 0 P 2 4 4 4 3 13 P 11 11 5	
2011 Total Kim Jo Year 1998 Total Meredi Year 1999 2000 2001 2002 Total Marissi 2007 2008 2009 Total	22-5 hnson GP-GS 0-0 0-0 th Jones GP-GS 18-6 24-24 24-9 23-22 89-61 a Kazbour GP-GS 27-19 21-6 23-7 71-32	5 Sh 0 0 Sh 4 8 8 10 19 41 Sh 18 17 15 50	G 0 0 1 1 1 3 G 3 4 4 1 8	2 3 A 0 0 0 A 0 4 2 1 7 A 5 3 3 11	2 3 P 0 0 P 2 4 4 4 3 13 P 11 11 5 27	GW 0 0 0 0 0 0 0 0 0 0 0 0 0 0 0 0 0 0 0
2011 Total Kim Jo Year 1998 Total Meredi Year 1999 2000 2001 Total Mariss: 2002 Total Control Mariss: 2007 2008 2009 Total Eirin K	22-5 hnson GP-GS 0-0 0-0 th Jones GP-GS 18-6 24-24 24-9 23-22 89-61 a Kazbour GP-GS 27-19 21-6 23-7 71-32 Gleppa GP-GS	5 Sh 0 0 Sh 4 8 8 10 19 41 Sh 18 17 15 50 Sh	G G 0 0 0 1 1 3 3 4 4 1 8 6 G	2 3 A 0 0 A 0 4 2 1 7 A 5 3 3 11	2 3 P 0 0 P 2 4 4 4 3 13 P 11 11 5 27	GW 0 0 0 0 0 0 0 0 0 0 0 0 0 0 0 0 0 0 0
2011 Total Kim Jo Year 1998 Total Meredi Year 1999 2000 2001 2002 Total Mariss: Year 2007 Total Meriss: Year 2007 Total	22-5 hnson GP-GS 0-0 0-0 th Jones GP-GS 18-6 24-24 24-9 23-22 89-61 a Kazbour GP-GS 27-19 21-6 23-7 71-32 Cleppa GP-GS 19-2	\$\frac{\mathbf{Sh}}{0}\$ \$\frac{\mathbf{Sh}}{0}\$ \$\frac{\mathbf{Sh}}{4}\$ \$\frac{ 8 }{8}\$ \$\frac{10}{19}\$ \$\frac{ 41 }{41}\$ \$\frac{\mathbf{Sh}}{15}\$ \$\frac{\mathbf{Sh}}{50}\$ \$\frac{\mathbf{Sh}}{7}\$ \$\	G 0 0 1 1 3 3 4 1 8 G 0 0	2 3 A 0 0 A 0 4 2 1 7 A 5 3 3 11	P 0 0 P 2 4 4 4 3 13 P 11 11 5 5 27 P 1	GW 0 0 0 0 0 0 0 0 0 0 0 0 0 0 0 0 0 0 0
2011 Total Kim Jo Year 1998 Total Meredi Year 1999 2000 2001 2002 Total Marissi 2007 2008 2009 Total	22-5 hnson GP-GS 0-0 0-0 th Jones GP-GS 18-6 24-24 24-9 23-22 89-61 a Kazbour GP-GS 27-19 21-6 23-7 71-32 Cleppa GP-GS 19-2	5 Sh 0 0 Sh 4 8 8 10 19 41 Sh 18 17 15 50 Sh	G G 0 0 0 1 1 3 3 4 4 1 8 6 G	2 3 A 0 0 A 0 4 2 1 7 A 5 3 3 11	2 3 P 0 0 P 2 4 4 4 3 13 P 11 11 5 27	GW 0 0 0 0 0 0 0 0 0 0 0 0 0 0 0 0 0 0 0
2011 Total Kim Jo Year 1998 Total Meredi Year 1999 2000 2001 2002 Total Marisss Year 2007 2008 2009 Total Eirin K Year 2010 Total	22-5 hnson GP-GS 0-0 0-0 th Jones GP-GS 18-6 24-24 24-9 23-22 89-61 a Kazbour GP-GS 27-19 21-6 23-7 71-32 Cleppa GP-GS 19-2 19-2	\$\frac{\mathbf{Sh}}{0}\$ \$\frac{\mathbf{Sh}}{0}\$ \$\frac{\mathbf{Sh}}{4}\$ \$\frac{ 8 }{8}\$ \$\frac{10}{19}\$ \$\frac{ 41 }{41}\$ \$\frac{\mathbf{Sh}}{15}\$ \$\frac{\mathbf{Sh}}{50}\$ \$\frac{\mathbf{Sh}}{7}\$ \$\	G 0 0 1 1 3 3 4 1 8 G 0 0	2 3 A 0 0 A 0 4 2 1 7 A 5 3 3 11	P 0 0 P 2 4 4 4 3 13 P 11 11 5 5 27 P 1	GW 0 0 0 0 0 0 0 0 0 0 0 0 0 0 0 0 0 0 0
2011 Total Kim Jo Year 1998 Total Meredia 1999 2000 2001 2002 Total Marisss 2009 Total Eirin K Year 2010 Total Selin K	22-5 hnson GP-GS 0-0 0-0 th Jones GP-GS 18-6 24-24 24-9 23-22 89-61 a Kazbour GP-GS 27-19 21-6 23-7 71-32 Cleppa GP-GS 19-2 19-2 Curalay	5 Sh 0 0 0 Sh 4 8 8 10 0 19 41 Sh 18 17 15 50 Sh 7 7	G G 0 0 1 1 3 3 4 4 1 8 G G 0 0	2 3 A 0 0 0 4 4 2 1 7 A 5 3 3 3 11	P 0 0 P 2 4 4 4 3 13 P P 11 11 5 27 P 1 1	GW 0 0 0 0 0 0 0 0 0 0 0 0 0 0 0 0 0 0 0
2011 Total Kim Jo Year 1998 Total Meredi Year 1999 2000 2001 2002 Total Marisss Year 2007 2008 2009 Total Eirin K Year 2010 Total	22-5 hnson GP-GS 0-0 0-0 th Jones GP-GS 18-6 24-24 24-9 23-22 89-61 a Kazbour GP-GS 27-19 21-6 23-7 71-32 Cleppa GP-GS 19-2 19-2	\$\frac{\mathbf{Sh}}{0}\$ \$\frac{\mathbf{Sh}}{0}\$ \$\frac{\mathbf{Sh}}{4}\$ \$\frac{\mathbf{Sh}}{8}\$ \$\frac{19}{19}\$ \$\frac{\mathbf{Sh}}{41}\$ \$\frac{\mathbf{Sh}}{50}\$ \$\frac{\mathbf{Sh}}{7}\$ \$\frac{\mathbf{Sh}}{7}\$ \$\frac{\mathbf{Sh}}{7}\$ \$\frac{\mathbf{Sh}}{7}\$ \$\frac{\mathbf{Sh}}{5}\$	G 0 0 1 1 3 3 4 1 8 6 0 0	2 3 0 0 4 4 2 1 7 A A 5 3 3 11	P 0 0 P 2 4 4 4 3 13 P 11 11 5 5 27 P 1	GW 0 0 0 0 0 0 0 0 0 0 0 0 0 0 0 0 0 0 0
2011 Total Kim Jo Year 1998 Total Meredia 1999 2000 2001 2002 Total Marisss 2009 Total Eirin K Year 2010 Total Selin K	22-5 hnson GP-GS 0-0 0-0 th Jones GP-GS 18-6 24-24 24-9 23-22 89-61 a Kazbour GP-GS 27-19 21-6 23-7 71-32 Cleppa GP-GS 19-2 19-2 Curalay	5 Sh 0 0 0 Sh 4 8 8 10 0 19 41 Sh 18 17 15 50 Sh 7 7	G G 0 0 1 1 3 3 4 4 1 8 G G 0 0	2 3 A 0 0 0 4 4 2 1 7 A 5 3 3 3 11	P 0 0 P 2 4 4 4 3 13 P P 11 11 5 27 P 1 1	GW 0 0 0 0 0 0 0 0 0 0 0 0 0 0 0 0 0 0 0
2011 Total Kim Jo Year 1998 Total Meredi Year 1999 2000 2001 2002 Total Mariss: Year 2007 Total Cirin K Year 2010 Total Selin K Year	22-5 hnson GP-GS 0-0 0-0 th Jones GP-GS 18-6 24-24 24-9 23-22 89-61 a Kazbour GP-GS 27-19 21-6 23-7 71-32 dleppa GP-GS 19-2 19-2 furalay GP-GS	\$\frac{\mathbf{Sh}}{0}\$ \$\frac{\mathbf{Sh}}{0}\$ \$\frac{\mathbf{Sh}}{4}\$ \$\frac{\mathbf{Sh}}{8}\$ \$\frac{19}{19}\$ \$\frac{\mathbf{Sh}}{41}\$ \$\frac{\mathbf{Sh}}{50}\$ \$\frac{\mathbf{Sh}}{7}\$ \$\frac{\mathbf{Sh}}{7}\$ \$\frac{\mathbf{Sh}}{7}\$ \$\frac{\mathbf{Sh}}{7}\$ \$\frac{\mathbf{Sh}}{5}\$	G 0 0 0 1 1 1 3 3 G G 3 4 4 1 8 8 G 0 0 G G	2 3 0 0 4 4 2 1 7 A A 5 3 3 11	P 0 0 0 P 2 4 4 4 3 13 P 11 11 5 5 27 P 1 1 P	GW 0 0 0 0 0 0 0 0 0 0 0 0 0 0 0 0 0 0 0

J	حا				J
Casev L	ademann				
Year	GP-GS	Sh	G	A P	GW
2007	10-0	3	_1_	0 2	0
Total	10-0	3	1	0 2	0
Julie La	ncos				
Year	GP-GS	Sh	G	A P	GW
2008	9-1	4	1	1 3	0
Total	9-1	4	1	1 3	0
Janine I	araia				
Year	GP-GS	Sh	G	A P	GW
1995	19-19	5	3	1 7	0
1996	20-20	15	0	1 1	0
1997	18-5	0	0	1 1	0
1998 Tabl	21-19	1	0	0 0 3 9	0
Total	78-63	21	3	3 9	U
Erica Le	wis				
Year	GP-GS	Sh	G	A P	GW
2002	21-0	27	4	0 8	0
2003 Tatal	5-0 26-0	28	<u>0</u> 4	0 0	0
Total	26-0	28	4	0 8	U
Rachel 1	Lim				
Year	GP-GS	Sh	G	A P	GW
2007	23-0	11	4	3 11	1
2008	23-10	31	3	6 12	0
2009 2010	24-21 19-15	36 12	5	2 12 4 10	2 2
Total	89-46	90	15	15 45	5
Katie Lu					
Year	GP-GS	Sh	G	A P	GW
1995 1996	19-12 18-7	38 22	6 4	2 14 2 10	0
1997	5-1	1	0	0 0	0
Total	42-20	61	10	4 24	1
Lauren 1		CI	_	4 D	CW
Year 1995	GP-GS 19-12	Sh 38	G	A P 2 14	GW 0
1996	18-17	22	4	2 10	1
1997	20-16	13	0	4 4	0
1998	21-19	20	4	3 11	1
Total	78-64	93	14	11 39	2
Brittney	Marriott				
Year	GP-GS	Sh	G	A P	GW
2006	5-0	4	1	0 2	0
Total	5-0	4	1	0 2	0
Trish M	artin				
Year	GP-GS	Sh	G	A P	GW
1999	5-0	1	0	0 0	0
Total	5-0	1	0	0 0	0
Kasev N	r.c.ii				
Year	GP-GS	Sh	G	A P	GW
1996	19-18	38	9	6 24	1
	12-7	16		0 2	0
Total	31-25	54	10	6 26	1
D L - 1 7	McDowell				
Year	GP-GS	Sh	G	A P	GW
2003	26-2	5	1	2 4	0
2004	16-10	10	1	2 4	1
2005	11-1	2	0	0 0	0
Total	53-13	17	2	4 8	1
Kelly M	cGrath				
Year	GP-GS	Sh	G	A P	GW
1995	18-11	14	5	2 12	1
Total	18-11	14	5	2 12	1
Niki Me	rcier				
Year	GP-GS	Sh	G	A P	GW
2010	5-1	2	0	0 0	0
Total	5-1	2	0	0 0	0

		<u> </u>	L	Ш		<u> </u>
April N	Murphy					
Year	GP-GS	Sh	G	A	P	GW
1997	20-13	26	3	6	6	0
1998	21-4	28	4	2	10	1
1999	20-19	28	6	7	19	1
2000	24-6	20	2	2	6	2
Total	85-42	102	14	11	41	3
Paige I Year		Sh	G	Α	P	GW
2005	GP-GS 3-0	3n 2	0	A. ()	0	GW
Total	3-0	2	0	0	0	0
Molly			_		_	
Year	GP-GS	Sh	G	A	P	GW
1995	17-15	0	0	0	0	0
1996	18-7	1	0	0	0	0
1997	11-0	0	0	0	0	0
1998	1-1	0	0	0	0	0
Total	47-23	1	0	0	0	0
Viola (Odebrecht					
Year	GP-GS	Sh	G	A	P	GW
2005	24-24	50	9	8	26	5 5
Total	24-24	50	9	8	26	5
Iotai	21-27	70	,	o	20	,
Alexan	dra Osorio	•				
Year	GP-GS	Sh	G	A	P	GW
1995	19-19	31	6	3	15	1
1996	20-20	31	3	3	9	1
1997	17-12	23	3	6	12	1
1998	21-20	23	4	4	12	1
Total	77-71	108	16	16	48	4
	y Peacock		_		_	
Year	GP-GS	Sh	G	A	P	GW
1999	7-0	0	0	0	0	0
2000	11-1	0	0	0	0	0
2001 Total	18-1 36-2	0	0	0	0	0
Iotai	30-2	U	U	U	U	U
Holly	Peltzer					
Year	GP-GS	Sh	G	A	P	GW
2004	13-0	7	0	1	1	0
2005	23-6	26	7	1	15	1
2006	19-4	8	0	1	1	0
2007	27-23	17	3	1	7	1
Total	82-33	60	10	4	24	2
Kelley			_		_	
Year	GP-GS	Sh	G	A	P	GW
1996 Total	20-20 20-20	56 56	14 14	1 1	29	<u>6</u>
Iotai	20-20	30	14	1	29	o
Jessica	Poppel					
Year	GP-GS	Sh	G	A	P	GW
1999	2-0	0	0	0	0	0
Total	2-0	0	0	0	0	0
Te ! D	lo					
Toni P Year	ressley GP-GS	Sh	G	A	P	GW
2008	23-4	45	4 2	1	9	1 1
2009	25-25 22-22	31	4	6	10	
2010 2011	22-22 26-25	19 22	4	2	10	3
Total	96-76	117	11	11	33	6
10.00	, , , 0	/			55	Ü
Natalie	Punal					
Year	GP-GS	Sh	G	A	P	GW
2011	7-0	1	0	0	0	0
Total	7-0	1	0	0	0	0
Toby F	anck					
Year	GP-GS	Sh	G	A	P	GW
2003	22-2	5	0	0	0	0
2004	20-9	10	1	2	4	0
2005	16-3	7	1	1	3	0
2006	26-13	4	0	3	3	0
Total	64-27	26	2	6	10	0
1						

Jez Rat	liff					
Year	GP-GS	Sh	G	Α	P	GW
2001	24-7	26	5	6	16	1
2002	23-17	32	6	5	17	1
2003	26-26	37	5	7	17	1
2004	20-20	28	6	2	14	5
Total	73-60	123	22	20	64	8
Arman		CI.			P	GW
Year 2004	GP-GS 16-1	Sh 5	G 0	A		GW
Total	16-1	5	0	0	0	0
Lindse						
Year	GP-GS 7-2	Sh	G	A	P	GW
2010 Total		3 3	1 1	0	2 2	0
17 1	N-1					
Katie I Year	GP-GS	Sh	G	A	P	GW
2011	25-2	2	0	4	4	0
Total	25-2	2	0	4	4	0
Teresa		C!				CW
Year	GP-GS	Sh	G	A	P	GW
2002	21-12	1	0	1	1	0
2003	24-16	6	0	3	3	0
2004	20-17	2	1	1	3	0
<u>2005</u> Total	25-25 90-70	13	0 1	11	13	0 0
17.11 T	Robinson					
	GP-GS	Sh	G	Α	P	GW
1999	9-0	2	1	1	3	1
Total	9-0	2	1	1	3	1
Sarah l	Rosseau					
Year	GP-GS	Sh	G	A	P	GW
2003	14-0	3	0	0	0	0
2004	15-6	10	1	0	2	0
2005 Total	13-3 32-9	1 1	0 1	2	7 9	0
Total	32-9	14	1	2	9	U
	Rowland	CI	-		n	CW
Year	GP-GS	Sh	G	A	P	GW
2003	26-26	31	6	4	16	2
2004	20-20	39	3	7	13	1
2005	24-24	15	3	4	10	1
2006	25-25	69	5	4	14	4
Total	95-95	154	17	19	53	8
	a Samokish	,			_	
Year	GP-GS		G	A	P	GW
2004	17-17	4	0	3	3	0
2005	23-9	6	0	2	2	0
2006	6-0	0	0	0	0	0
Total	46-24	10	0	5	5	0
	Schmidt	61	•		ъ	CW
Year	GP-GS	Sh	G	A	P	GW
2005	24-24	11	1	3	5	0
2006	26-26	34	5	3	13	1
2007	27-27	36	1	10	12	1
2008 Total	23-23 100-100	19 100	2 9	2 18	<u>6</u> 36	0 2
		100	7	10	50	2
Julia S Year	chnugg GP-GS	Sh	G	A	P	GW
2003	26-25	53	6	10	22	2
2004	20-19	53	7	3	17	3
Total	46-44	106	13	13	39	5
Cindr	Schofield					
Ciliay	GP-GS	Sh	G	A	P	GW
Year						
Year	18-1	19	3	1	7	1
Year 1999	18-1	19 44	3 5			
Year 1999 2000	18-1 24-19	44	5	7	17	0
Year 1999 2000 2001	18-1 24-19 24-18	44 69	5 17	7 8	17 42	0 6
Year 1999 2000	18-1 24-19	44	5	7	17	0 6 4 11



ALL-TIME CAREER PLAYER STATS

Erica S						
Year 1995	GP-GS	Sh	G	A	P	GW
Total	19-9 19-9	8 8	11	2 2	4 4	0
Iotai	17-7	0	1	2	4	U
Nicole	Sedgwick					
Year	GP-GS	Sh	G	A	P	GW
1996	20-20	26	3	3	9	1
1997	15-12	11	0	1	1	0
Total	35-22	37	3	4	10	1
Mailes	Seuren					
Year	GP-GS	Sh	G	A	P	GW
2006	4-0	2	0	0	0	0
Total		2	0	0	0	0
Jenni S						
Year	GP-GS	Sh	G	A	P	GW
	14-5	2	0	0	0	0
Total	14-5	2	0	0	0	0
Sally S	helgren					
Year	GP-GS	Sh	G	Α	P	GW
1997	16-4	10	0	0	0	0
1998	17-14	15	3	5	11	0
Total	23-18	25	3	5	11	0
Ceci Sl		CI	_			CW
Year 2005	GP-GS 8-0	Sh 7	G	A 1	P 3	GW 0
Total		7	1	1	3	0
101111	0-0	,	•	•	,	Ū
Jordan	Sims					
Year	GP-GS	Sh	G	A	P	GW
1998	8-0	3	0	0	0	0
Total	8-0	3	0	0	0	0
	zemore	CI	_			CW
Year 2004	GP-GS 10-0	Sh 0	G 0	A 1	P 0	GW 0
2004	2-0	0	0	0	0	0
2006	2-0	0	0	0	0	0
Total		0	0	1	0	0
	on Smith					
Year	GP-GS	Sh	G	A	P	GW
1995 To 1	19-18	0	0	0	0	0
Iotal	19-18	0	0	0	0	0
Annie	Stalzer					
Year	GP-GS					
2006		Sh	G	Α	P	GW
	11-0	Sh 5	G	A 0	P 2	GW 0
2007						
	11-0	5	1	0	2	0
2007	11-0 18-0	5 19	1 2	0	2 8	0
2007 2008 Total	11-0 18-0 6-0 35-0	5 19 5	1 2 0	0 4 1	2 8 1	0 0 0
2007 2008 Total Ella Sto	11-0 18-0 6-0 35-0	5 19 5 29	1 2 0 3	0 4 1 5	2 8 1 11	0 0 0 0
2007 2008 Total Ella Sto Year	11-0 18-0 6-0 35-0 ephan GP-GS	5 19 5 29 Sh	1 2 0 3	0 4 1 5	2 8 1 11 P	0 0 0 0
2007 2008 Total Ella Sto Year 2008	11-0 18-0 6-0 35-0 ephan GP-GS 21-21	5 19 5 29 Sh 3	1 2 0 3 G 0	0 4 1 5 A 0	2 8 1 11 P 0	0 0 0 0 GW
2007 2008 Total Ella Sto Year 2008 2009	11-0 18-0 6-0 35-0 ephan GP-GS 21-21 16-14	5 19 5 29 Sh 3 9	1 2 0 3 G 0 3	0 4 1 5 A 0 1	2 8 1 11 P 0 7	0 0 0 0 GW 0 1
2007 2008 Total Ella Ste Year 2008 2009 2010	11-0 18-0 6-0 35-0 ephan GP-GS 21-21	5 19 5 29 Sh 3	1 2 0 3 G 0	0 4 1 5 A 0	2 8 1 11 P 0	0 0 0 0 GW
2007 2008 Total Ella Sto Year 2008 2009	11-0 18-0 6-0 35-0 ephan GP-GS 21-21 16-14 20-18	5 19 5 29 Sh 3 9 6	1 2 0 3 G 0 3 1	0 4 1 5 A 0 1 1	2 8 1 11 P 0 7 3	0 0 0 0 GW 0 1 0
2007 2008 Total Ella Sto Year 2008 2009 2010 2011 Total	11-0 18-0 6-0 35-0 ephan GP-GS 21-21 16-14 20-18 20-15 77-68	5 19 5 29 Sh 3 9 6 13 31	1 2 0 3 G 0 3 1 0	0 4 1 5 A 0 1 1	2 8 1 11 P 0 7 3 1	0 0 0 0 GW 0 1 0
2007 2008 Total Ella Str Year 2008 2009 2010 2011 Total	11-0 18-0 6-0 35-0 ephan GP-GS 21-21 16-14 20-18 20-15 77-68	5 19 5 29 Sh 3 9 6 13 31 ire	1 2 0 3 G 0 3 1 0 4	0 4 1 5 A 0 1 1 1	2 8 1 11 P 0 7 3 1	0 0 0 0 6W 0 1 0 0
2007 2008 Total Ella Str Year 2008 2009 2010 2011 Total Shanne Year	11-0 18-0 6-0 35-0 ephan GP-GS 21-21 16-14 20-18 20-15 77-68 on Stoutam GP-GS	5 19 5 29 Sh 3 9 6 13 31 ire	1 2 0 3 G 0 3 1 0 4	0 4 1 5 A 0 1 1 1 3	2 8 1 11 P 0 7 3 1 11	0 0 0 0 GW 0 1 0 0 1
2007 2008 Total Ella Sta Year 2008 2009 2010 2011 Total Shanna Year 1995	11-0 18-0 6-0 35-0 sphan GP-GS 21-21 16-14 20-18 20-15 77-68 on Stoutam GP-GS 5-0	5 19 5 29 Sh 3 9 6 13 31 ire Sh 0	1 2 0 3 3 1 0 4 G 0	0 4 1 5 A 0 1 1 1 3	2 8 1 11 P 0 7 3 1 11 P	0 0 0 0 GW 0 1 0 0 1
2007 2008 Total Ella Str Year 2008 2009 2010 2011 Total Shanne Year	11-0 18-0 6-0 35-0 ephan GP-GS 21-21 16-14 20-18 20-15 77-68 on Stoutam GP-GS	5 19 5 29 Sh 3 9 6 13 31 ire	1 2 0 3 G 0 3 1 0 4	0 4 1 5 A 0 1 1 1 3	2 8 1 11 P 0 7 3 1 11	0 0 0 0 GW 0 1 0 0 1
2007 2008 Total Ella Str Year 2008 2009 2010 2011 Total Shanner Year 1995 Total	11-0 18-0 6-0 35-0 ephan GP-GS 21-21 16-14 20-18 20-15 77-68 on Stoutam GP-GS 5-0 5-0	5 19 5 29 Sh 3 9 6 13 31 ire Sh 0	1 2 0 3 3 1 0 4 G 0	0 4 1 5 A 0 1 1 1 3	2 8 1 11 P 0 7 3 1 11 P	0 0 0 0 GW 0 1 0 0 1
2007 2008 Total Ella Str Year 2008 2009 2010 2011 Total Shanno Year 1995 Total Jacki S	11-0 18-0 6-0 35-0 ephan GP-GS 21-21 16-14 20-18 20-15 77-68 on Stoutam GP-GS 5-0 5-0 tradtman	5 19 5 29 Sh 3 9 6 13 31 ire Sh 0	1 2 0 3 3 4 4 G 0 0	0 4 1 5 A 0 1 1 1 3 A 0 0 0 0	2 8 1 11 P 0 7 3 1 11 P 0 0	0 0 0 0 0 1 0 0 1 GW 0 0 0 0
2007 2008 Total Ella Sto Year 2008 2009 2010 2011 Total Shanno Year 1995 Total Jacki S Year	11-0 18-0 6-0 35-0 ephan GP-GS 21-21 16-14 20-18 20-15 77-68 on Stoutam GP-GS 5-0 5-0	5 19 5 29 Sh 3 9 6 13 31 ire Sh 0	1 2 0 3 3 3 1 0 4 4 G 0 0 G	0 4 1 5 A 0 1 1 1 3	2 8 1 11 P 0 7 3 1 11 P	0 0 0 0 GW 0 1 0 0 1
2007 2008 Total Ella Sto Year 2008 2009 2010 2011 Total Shanno Year 1995 Total Jacki S Year	11-0 18-0 6-0 35-0 ephan GP-GS 21-21 16-14 20-18 20-15 77-68 Dn Stoutam GP-GS 5-0 5-0 tradtman GP-GS 16-5	5 19 5 29 Sh 3 9 6 13 31 ire Sh 0	1 2 0 3 3 G 0 0 4 4 G 0 G 1	0 4 1 5 A 0 1 1 1 3 A 0 0 0 0	2 8 1 11 P 0 7 3 1 11 P 0 0	0 0 0 0 0 0 0 0 0 0 0 0 0 0 0 0 0 0 0
2007 2008 Total Ella Str Year 2008 2010 2011 Total Shannov Year 1995 Total Jacki S Year 1995 Total	11-0 18-0 6-0 35-0 ephan GP-GS 21-21 16-14 20-18 20-15 77-68 on Stoutam GP-GS 5-0 5-0 tradtman GP-GS 16-5 16-5	5 19 5 29 Sh 3 9 6 13 31 sire Sh 0	1 2 0 3 3 G 0 0 4 4 G 0 G 1	0 4 1 5 A 0 1 1 1 3 A 0 0 0 0 A	2 8 1 11 P 0 7 3 1 11 P 0 P 0 P 4	0 0 0 0 0 0 0 1 1 0 0 0 1 1 GW 0 0 0 0
2007 2008 Total Ella Str Year 2008 2009 2010 2011 Total Shannor Year 1995 Total Jacki S Year 1995 Total Erika S	11-0 18-0 6-0 35-0 ephan GP-GS 21-21 16-14 20-18 20-15 77-68 on Stoutam GP-GS 5-0 5-0 tradtman GP-GS 16-5 16-5	5 19 5 29 Sh 3 9 6 13 31 sire Sh 0 0	1 2 0 3 3 G 0 3 1 0 4 4 G 0 0 G 1 1	0 4 1 5 A 0 1 1 1 3 A 0 0 0 1 1 1 2 0 0 0	2 8 1 11 P 0 7 3 1 11 P 0 0 P 4 4 4	0 0 0 0 0 1 0 0 1 GW 0 0 0 0 0
2007 2008 Total Ella Str Year 2008 2009 2010 2011 Total Shannor Year 1995 Total Jacki S Year 1995 Total Erika S Year	11-0 18-0 6-0 35-0 ephan GP-GS 21-21 16-14 20-18 20-15 77-68 on Stoutam GP-GS 5-0 5-0 tradtman GP-GS 16-5 16-5 Soutton GP-GS	5 19 5 29 Sh 3 9 6 13 31 ire Sh 0 0 Sh 11 11	1 2 0 3 3 G 0 3 1 1 0 4 4 G 0 0 G 1 1 G G	0 4 1 5 A 0 1 1 1 1 3 A 0 0 0 0 0 0 0 0 0 0 0 0 0 0 0 0 0 0	2 8 1 11 P 0 7 3 3 1 11 P 0 0 P 4 4 4 P P	0 0 0 0 0 0 1 0 0 0 1 GW 0 0 0 0 0 0 0 0 0 0 0 0 0 0 0 0 0 0
2007 2008 Total Ella Str Year 2008 2010 2011 Total Shanno Year 1995 Total Jacki S Year 1995 Total Erika S Year 2007	11-0 18-0 6-0 35-0 35-0 35-0 GP-GS 21-21 16-14 20-18 20-15 77-68 on Stoutam GP-GS 5-0 5-0 5-0 tradtman GP-GS 16-5 16-5 Soutton GP-GS 20-15 20-15 30-10 50-10	5 19 5 29 Sh 3 9 6 13 31 ire Sh 0 0 Sh 11 11	1 2 0 3 3 3 1 0 4 4 G 0 0 G 1 1 G 5	0 4 1 5 A 0 1 1 1 3 A 0 0 A 2 2 A 3	2 8 1 11 P 0 7 3 3 1 11 P 0 0 P 4 4 4 P 13	0 0 0 0 0 0 0 1 1 0 0 0 1 1 GW 0 0 0 0 0 0 0 0 0 0 0 0 0 0 0 0 0 0
2007 2008 Total Ella Str Year 2008 2010 2011 Total Shanno Year 1995 Total Jacki S Year 1995 Total Erika S Year 2007 2008	11-0 18-0 6-0 35-0 ephan GP-GS 21-21 16-14 20-18 20-15 77-68 on Stoutam GP-GS 5-0 5-0 5-0 16-5 full-6-5 full	5 19 5 29 Sh 3 9 6 13 31 ire Sh 0 0 Sh 11 11 Sh 32 17	1 2 0 3 3 3 1 0 4 4 G 0 0 G 1 1 C G 5 0 0	0 4 1 5 A 0 1 1 1 3 A 0 0 0 A 2 2 2 2	2 8 1 11 P 0 0 7 3 1 11 11 P 0 0 P 4 4 4 P 13 1	0 0 0 0 0 0 0 1 1 0 0 0 0 0 0 0 0 0 0 0
2007 2008 Total Ella Str Year 2008 2010 2011 Total Shanno Year 1995 Total Jacki S Year 1995 Total Erika S Year 2007	11-0 18-0 6-0 35-0 35-0 35-0 GP-GS 21-21 16-14 20-18 20-15 77-68 on Stoutam GP-GS 5-0 5-0 5-0 tradtman GP-GS 16-5 16-5 Soutton GP-GS 20-15 20-15 30-10 50-10	5 19 5 29 Sh 3 9 6 13 31 ire Sh 0 0 Sh 11 11	1 2 0 3 3 3 1 0 4 4 G 0 0 G 1 1 G 5	0 4 1 5 A 0 1 1 1 3 A 0 0 A 2 2 A 3	2 8 1 11 P 0 7 3 3 1 11 P 0 0 P 4 4 4 P 13	0 0 0 0 0 0 0 1 1 0 0 0 1 1 GW 0 0 0 0 0 0 0 0 0 0 0 0 0 0 0 0 0 0

		10				E
Colette	Swensen					
Year	GP-GS 6-0	Sh	G	A 1	P 1	GW
2003 2004	3-1	2	0	0	0	0
2005	17-0	7	1	1	3	0
2006	10-2	8	0	1	11	0
Total	36-3	17	1	3	5	0
Lauren	Switzer					
Year	GP-GS	Sh	G	A	P	GW
2007 2008	24-4 23-4	11 25	2 5	1	5 19	0
2008	25-6	26	2	9	13	0
Total	72-14	62	9	19	37	1
A	ı Swofford					
Year	GP-GS	Sh	G	A	P	GW
1996	10-1	0	0	0	0	0
Total	10-1	0	0	0	0	0
Katie Ta	allev					
Year	GP-GS	Sh	G	A	P	GW
1999	18-4	3	1	2	4	0
2000	8-0	1	0	0	0	0
2001 2002	24-0 23-1	2	0	0	0	0
Total	73-5	12	2	2	6	0
Sanna T Year	alonen GP-GS	Sh	G	A	P	GW
2007	25-25	68	18	6	42	6
2008	21-18	50	16	4	36	6
Total	46-43	118	34	10	78	12
Amber '	Tollefson					
Year	GP-GS	Sh	G	A	P	GW
2000	22-19	20	3	2	8	1
2001 2002	24-24 23-21	24 28	6	6	18 6	3
2003	26-26	29	4	11	19	2
Total	95-90	101	13	25	51	6
Justina	Torres					
Year	GP-GS	Sh	G	A	P	GW
1996	20-20	2	0	0	0	0
<u>1997</u> Total	20-16 40-36	3	0	1 1	1 1	0
101111	10 50	5	Ü	•	•	Ü
India Ti					_	
Year 2003	GP-GS 26-25	Sh 40	G 2	A	P 10	GW 0
2003	20-23	29	1	0	2	1
2005	25-25	59	13	9	35	4
2006					19	3
Iotai	97-95	194	24	18	66	8
Onnie 7						
Year 2006	GP-GS 14-7	Sh 8	G 1	A	P 3	GW
Total		8	1	1 1	3	1 1
	van de Ven				n	CW
Year 2005	GP-GS 18-17	Sh 29	G 5	A 3	P 13	GW
2006	24-19	32	1	3	5	0
	26-26	49	7	4	18	0
Total	68-62	120	13	10	36	1
Erin Ve	ster					
Year	GP-GS	Sh	G	A	P	GW
1995 Total	19-5 19-5	0	0	0	<u>0</u>	0
20111	-2-9	J	J	3	J	J
	Vagenfuhr	61	_	,		CTT-
Year 2005	GP-GS 25-25	Sh 12	G 1	A 0	P 2	GW
2006	23-23	8	0	1	1	0
2007	10-10	3	1	3	5	0
2008 Total	23-23	19	4	12	16	1 2
Total	81-81	42	6	12	24	2

KI		Щ		ŭ		4
	_			_		
Janna V	Walkup					
Year	GP-GS	Sh	G	A	P	GW
1995	17-15	10	3	0	6	0
1996	17-17	7	2	0	4	0
1997	17-12	23	3	6	11	1
1998 Total	21-15 72-58	23	0 2	0 4	8	0 1
Iotai	/2-30	23	2	-	0	1
Melissa	Wheeler					
Year	GP-GS	Sh	G	A	P	GW
2006	3-1	1	0	0	0	0
Total	3-1	1	0	0	0	0
Rachae	l Watkin					
Year	GP-GS	Sh	G	A	P	GW
1997	19-19	6	1	1	3	0
1998	21-21	7	1	2	4	1
1999	20-20	7	0	0	0	0
2000 Total	23-23 83-83	32 52	5	- <u>4</u> 7	14 21	1 2
Iotai	03-03	32	/	/	21	2
Mami '	Yamagucl	ni				
Year	GP-GS	Sh	G	A	P	$\mathbf{G}\mathbf{W}$
2005	24-24	46	2	8	12	1
2006	26-25	64	6	4	16	2
2007 Total	27-27 79-78	108	24	18 30	66 94	<u>5</u>
Iotai	/9-/8	218	32	30	94	ð
Jennife	r Yocca					
Year	GP-GS	Sh	G	A	P	$\mathbf{G}\mathbf{W}$
1995	16-11	3	0	0	0	0
1996	16-7	7	_1	2	4	0
Total	32-18	10	1	2	4	0
Susann	a Zorn					
Year	GP-GS	Sh	G	A	P	GW
2008	5-0	0	0	0	0	0
2009	15-0	0	0	1	1	0
Total	20-0	0	0	1	1	0
GOA	LKEE	PING 9	STAT	'S		
	rae Carte					
Year	GP-GS	W-L-T	GAA	Sv	GA	Sho
2011		0-0-0			0	
Total	2-0	0-0-0	0.00	1	0	0.0
61.6	Crawford					
Year	GP-GS	W-L-T	GAA	Sv	GA	Sho
1999	11-10	4-5-1	1.90	65	19	1.0
2000	24-24	14-8-2			31	6.0
Total	35-34	18-13-3	1.40	204	50	7.0
***	D:					
Kimmy		W/I T	C11		C.4	CI
Year 2006	GP-GS 2-0	W-L-T ()-()-()	0.00	Sv	GA 0	Sho 0.0
2008	5-0	0-0-0	0.00	2	0	0.0
2009	6-0		0.48		1	0.0
Total	13-0		0.25		1	0.0
	Gianeskis					01
Year 2006	GP-GS 1-0	W-L-T ()-()-()			GA 0	
Total		0-0-0		1	0	0.0
Total	1-0	0-0-0	0.00	•	Ü	0.0
Jamie (
Year		W-L-T			GA	Sho
1996	4-0	0-0-0			3	0.5
1997	7-0	0-0-0		14	4	2.0
1998 1999	20-20 13-10	6-11-3 5-5-0	2.01	108 51	42 20	1.5 5.0
Total		11-16-3				
						-
Melissa						
Year		W-L-T			GA	
1995	15-15	4-11-1		155	43	1.0
1996 1997	20-20 20-20	12-7-1 8-12-0	1.68 2.58		32 44	7.5 4.0
1997	2-20	1-0-0	0,67	4	1	0.5
Total		25-30-2				13.0

Joy Mc	Kenzie									
Year	GP-GS	W-L-T 0-0-0 0-1-0 15-6-1 11-5-3 26-12-4	GAA	Sv	GA	Sho				
2001	2-0	0-0-0	0.00	2	0	0.0				
2002	4-0	0-1-0	2.94	4	4	0.0				
2003	23-22	15-6-1	0.92	78	21	7.0				
2004 T 1	20-19	11-5-3	1.09	68	21	6.0				
Iotal	49-41	26-12-4	1.10	152	46	13.0				
Erin M	Erin McNulty									
Year	GP-GS	W-L-T 18-6-3 18-5-1	GAA	Sv	GA	Sho				
2007	27-27	18-6-3	0.94	84	24	8				
2009	25-25	18-5-1	0.88	58	21	5				
Total	52-52	36-11-4	0.91	142	45	13				
Kate Milstead										
Kate M	CD CC	WIT	CAA	6	CA	CI.				
rear	GP-G3	W-L-T 0-0-0 17-3-3 17-3-3	GAA	3V	GA	Sno				
2007	7-0	17.2.2	0.87	74	1.5	10.0				
2008 T-4-1	20.22	17 2 2	0.08	79	17	10.0				
Iotai	30-23	1/-3-3	0./0	/8	1/	10.0				
Ali Mir	ns									
Year	GP-GS	W-L-T 8-5-1 1-0-0 19-4-1 18-4-4	GAA	Sv	GA	Sho				
2001	18-10	8-5-1	1.59	62	22	1.0				
2004	3-1	1-0-0	0.00	5	0	0.0				
2005	24-24	19-4-1	0.90	79	22	8.0				
2006	26-26	18-4-4	0.65	89	17	11.0				
Total	71-61	46-13-6	0.92	235	61	20.0				
Minna	Pyykko	****				01				
Year	GP-GS	W-L-T 1-0-0	GAA	Sv	GA	Sho				
2005	3-1	1-0-0	0.00	1_	0	1.0				
Total	3-1	1-0-0	0.00	1	0	1.0				
Jenni R	oberts									
Year	GP-GS	W-L-T	GAA	Sv	GA	Sho				
1995	9-3	0-3-0	3,42	42	18	0.0				
Total	9-3	W-L-T ()-3-() 0-3-0	3.42	42	18	0.0				
Becky '	Thompso	W-L-T ()-()-() 0-0-0			۰.					
Year	GP-GS	W-L-T	GAA	Sv	GA	Sho				
2006	2-0	0-0-0	0.00	0	- 0	0.0				
Total	2-0	0-0-0	0.00	0	0	0.0				
Tessica '	Vaccaro									
Year	GP-GS	W-L-T	GAA	Sv	GA	Sho				
2005	1-0	0-0-0	0.00	0	0	0,0				
Total	1-0	0-0-0	0.00	0	0	0.0				
Madiso	n Winter	W-L-T				01				
Year	GP-GS	W-L-I	GAA	Sv	GA	Sho				
2010	3-1	0-1-0	2.48	1	3	0.0				
Iotal	3-1	0-1-0	2.48	1	3	0.0				
Kerry Y	ork									
Year	GP-GS	W-L-T	GAA	Sv	GA	Sho				
2001	14-14	7-3-0	1.67	54	18	4.0				
2002	23-23	13-6-3	1.46	98	33	4.0				
2003	6-4	2-2-0	1.79	12	7	0.0				
Total	43-41	W-L-T 7-3-0 13-6-3 2-2-0 22-11-3	1.50	164	58	8.0				



1995 (4-14-1, 0-7) H 2-3 , A 0-8-1 , N 2-3 HEAD COACH HEATHER KERBY-NELSON





DATE	W/L/T	FSU	OPP	SITE
09/02	FloridaL	0	4	A
09/07	West FloridaW	5	1	Н
09/10	Maryland L	1	5	Н
09/13	JacksonvilleW	11	0	Н
09/16	MemphisW	3	1	N
09/17	LSU T (2ot)	1	1	A
09/24	Duke	0	2	Н
09/25	Georgia Southern L	1	2	Н
09/29	ClemsonL	0	6	Α
09/30	Marquette L	0	1	N
10/07	Iowa StateW	4	1	N
10/08	NebraskaL	0	6	A
10/13	VirginiaL	0	6	Α
10/20	North Carolina L (20t)	1	3	Α
10/23	NC State	0	3	A
10/27	GeorgiaL	4	5	A
10/29	Auburn L	0	1	N
10/30	Wake ForestL	1	4	Α
11/02	North Carolina* L	0	9	N
BOLD = AC	CC Regular Season Opponent; *ACC Tournament, Con	llege Park, MI)	

TEAM STATISTICS		
SHOT STATISTICS	FSU	OPP
Goals-Shot attemptsShot pct	32-165	61-451
Shot pct	194	135
Goals/Game	1.7	3.2
Shots/Game	8.7	23.7
Assists	17	43
GOAL BREAKDOWN		
Total Goals		
Penalty	0	2
Unassisted	13	23
Overtime	0	2
CORNER KICKS		
PENALTIES		
Fouls	194	204
Yellow Cards	14	8
Red Cards	0	0

1996 (12-7-1, 2-5) H 6-4 [,] A 6-2 [,] N 0-1-1 HEAD COACH HEATHER KERBY-NELSON






W/L/T	FSU	OPP	SITE
West FloridaW	4	1	A
Appalachian StateW	4	0	Н
	1	3	H
South AlabamaW	3	0	A
JacksonvilleW	11	0	A
North FloridaW	4	1	A
	West Florida W Appalachian State W Virginia L South Alabama W Jacksonville W	West Florida W 4 Appalachian State W 4 Virginia L 1 South Alabama W 3 Jacksonville W 11	West Florida W 4 1 Appalachian State W 4 0 Virginia L 1 3 South Alabama W 3 0 Jacksonville W 11 0

09/20	East CarolinaW	1	0	A
09/22	Duke L	0	3	A
09/26	North Carolina L	0	9	Н
09/29	FurmanW	4	0	Н
10/01	TennesseeW	5	0	Н
10/04	Mississippi T (2ot)	2	2	N
10/05	Georgia StateW	2	1	A
10/13	Maryland L (2ot)	0	2	A
10/18	Jacksonville StateW	4	0	Н
10/20	ClemsonW	1	0	Н
10/23	Florida L	0	3	Н
10/27	NC StateW	4	2	Н
11/03	Wake ForestL	0	1	Н
11/07	North Carolina* L	1	7	N
SOLD = AC	CC Regular Season Opponent; *ACC Tournament, Clen	nson, SC		

TEAM STATISTICS SHOT STATISTICS	ECII	OPP
Goals-Shot attempts		
Shot pct.		
Shot pct	2.6	1.8
Shots/Game		
Assists	27	19
GOAL BREAKDOWN		
Total Goals		
Penalty	2	
Unassisted	22	19
Overtime		
CORNER KICKS	69	76
PENALTIES		
Fouls		
Yellow Cards		
Red Cards	1	2

1997.....(8-12-0, 0-7) H 4-2 , A 4-9 , N 0-1 HEAD COACH HEATHER KERBY-NELSON





DATE	W/L/T	FSU	OPP	SITE
08/29	Wake ForestL	1	2	Α
08/31	Appalachian StateW	2	0	A
09/05	WoffordW	5	1	Н
09/07	North Carolina L	0	9	Α
09/11	South AlabamaW	2	1	Н
09/14	NC StateL	1	4	Α
09/21	MarylandL	0	4	Н
09/26	ClemsonL	1	2	A
09/28	FurmanL	1	2	A
10/03	UNC Greensboro L	2	3	A
10/05	Elon CollegeW	3	0	A
10/10	StetsonW	3	0	Н
10/12	LSUW	3	0	Н
10/15	FloridaL	0	6	A
10/18	VirginiaL	1	2	Α
10/22	South FloridaW	1	0	A
10/26	DukeL (ot)	2	3	Н
10/31	Alabama-BirminghamW	1	0	A
11/02	Tennessee L	1	4	A
11/06	North Carolina* L	0	5	N
BOID = AC	C Regular Season Opponent: *ACC Tournament Wi	instan-Salem N	JC	



TEAM STATISTICS		
SHOT STATISTICS	FSU	OPP
Goals-Shot attempts	30-219	
Shot pct.		
Goals/Game	1.5	2.4
Shots/Game	11.0	13.0
Assists	23	44
GOAL BREAKDOWN		
Total Goals		
Penalty	1	
Unassisted	9	11
Overtime		
CORNER KICKS	85	92
PENALTIES		
Fouls	178	241
Yellow Cards	10	9
Red Cards		

1998 (7-11-3, 1-5-1) H 3-6-2 · A 3-4-1 · N 1-1 HEAD COACH HEATHER KERBY-NELSON





DATE	W/L/T	FSU	OPP	SITE
09/01	FurmanW	4	2	Н
09/05	SyracuseW	3	2	N
09/07	GeorgiaL	0	2	A
09/11	Virginia L (ot)	3	4	H
09/14	MercerW	4	3	A
09/18	Wake ForestL	1	3	Н
09/20	North Carolina L	0	7	H
09/23	Central Florida L	0	1	A
09/27	ClemsonL	0	2	H
09/28	Georgia State T (2ot)	1	1	Н
10/02	MiamiL	2	4	A
10/06	Florida InternationalW (20t)	1	0	Н
10/09	South Florida T (20t)	1	1	Н
10/10	JacksonvilleL	1	2	Н
10/13	Florida L	0	2	Н
10/15	StetsonW	4	0	A
10/18	MarylandW (ot)	3	2	A
10/23	Duke T (2ot)	0	0	A
10/25	NC StateL	1	2	A
11/01	AuburnW	6	1	Н
11/05	Virginia* L	0	2	N
BOLD = AC	C Regular Season Opponent; *ACC Tournament, Or	lando, FL		

TEAM STATISTICS SHOT STATISTICS Goals-Shot attempts 35-273128 Shot pct. Goals/Game 2.0 Shots/Game 13.0 Assists GOAL BREAKDOWN Total Goals Penalty 20 Unassisted Overtime CORNER KICKS. PENALTIES Fouls 232 Yellow Cards ... Red Cards

1999 (9-10-1, 0-6-1) H 4-3-1 , A 5-6 , N 0-1 HEAD COACH PATRICK BAKER





DATE	W/L/T	FSU	OPP	SITE
08/27	Florida L	1	5	A
08/29	Miami L	0	3	Н
09/03	MercerW	4	1	Н
09/07	South FloridaW	1	0	A
09/09	StetsonW	4	0	A
09/11	Florida InternationalW	3	0	A
09/17	North Carolina L	0	9	Α
09/19	Wake ForestL	1	2	Α
09/24	ClemsonL	0	4	Α
10/01	GeorgiaW	2	0	Н
10/03	South AlabamaW	5	1	Н
10/06	JacksonvilleW	4	1	A
10/10	Wright StateW	3	0	Н
10/15	VirginiaL	0	1	A
10/17	Texas A&ML	1	2	A
10/22	NC State T (2ot)	2	2	Н
10/24	Duke L	1	3	Н
10/28	AuburnW	4	0	A
10/31	MarylandL	0	1	Н
11/04	North Carolina* L	0	4	N
BOLD = AC	CC Regular Season Opponent; *ACC Tournament, Che	apel Hill, NC		

TEAM STATISTICS SHOT STATISTICS	FSU	OPP
Goals-Shot attempts	36-254	39-264
Shot pct.	142	1.48
Goals/Game	1.8	1.9
Shots/Game	12.7	13.2
Assists	28	
GOAL BREAKDOWN		
Total Goals	36	
Penalty Unassisted	1	
Unassisted	7	7
Overtime		
CORNER KICKS	99	89
PENALTIES		
Fouls	204	179
Yellow Cards	9	7
Red Cards	0	0



FLORIDA STATE IN KENNESAW, GA., AT 2011 COLLEGE CUP



2000 (14-8-2, 2-4-1)

H 9-2 , A 5-4-1 , N 0-2-1

HEAD COACH PATRICK BAKER

FINAL RANKING: NSCAA-20; SB-12






DATE	W/L/T	FSU	OPP	SITE
08/25	FloridaW	3	2	Н
08/27	South FloridaW (20t)	2	1	Н
08/30	JacksonvilleW	3	0	Н
09/01	Missouri L	1	2	A
09/03	Ohio State L	1	2	N
09/08	Texas A&MW	4	1	Н
09/10	ClemsonL	2	3	H
09/13	South AlabamaW	2	0	A
09/17	Duke L	2	3	A
09/22	UCFW	3	1	Н
09/24	Florida InternationalW	4	1	Н
09/29	Oregon StateW	2	1	N
10/01	OregonW	1	0	A
10/05	Wake ForestW	2	0	Н
10/14	NC State T (2ot)	0	0	A
10/17	North CarolinaW (20t)	3	2	Н
10/20	MarylandL	0	2	Α
10/25	MiamiW	3	1	A
10/28	VirginiaL	0	1	Н
11/02	Wake Forest* T (2ot)	1	1	N
	(advanced on pks, 5-4)			
11/03	North Carolina* L	0	3	N
11/08	Jacksonville#W	4	1	Н
11/12	Florida@W	2	1	A
11/17	Clemson [^] L	0	2	A

BOLD = ACC Regular Season Opponent; *ACC Tournament, Durham, NC; #NCAA Tournament, Tallahassee, FL; @NCAA Tournament, Gainesville, FL; ^NCAA Tournament, Clemson, SC

TEAM STATISTICS		
SHOT STATISTICS		
Goals-Shot attempts	45-336 .	31-345
Goals scored average	1.78 .	1.23
Shot pct.	134	
Shots on goal-attempts	176-336	151-345
SOG pct	524	
Goals/Game	1.9	1.3
Shots/Game	14.0	14.4
Assists		
GOAL BREAKDOWN		
Total Goals	45 .	
Penalty	2 .	0
Unassisted		
Overtime	2 .	0
CORNER KICKS	123	91
PENALTY KICKS	2-5 .	0-0
OFFSIDES	57 .	17
PENALTIES		
Fouls	254	
Yellow Cards	7 .	8
Red Cards	0	0

2001(15-8-1, 4-3) H 8-0 ' A 5-5-0 ' N 2-3-1 HEAD COACH PATRICK BAKER FINAL RANKING: NSCAA-20; SB-17; ST-18; SA-18





DATE	W/L/T	FSU	OPP	SITE
08/31	George MasonW	3	2	Н
09/02	Loyola CollegeW	2	0	Н
09/07	PortlandL	1	3	N
09/09	Santa Clara L	1	4	N
09/17	ClemsonW	3	2	A
09/21	KansasW	4	1	Н
09/23	NC StateW (ot)	2	1	Н
09/26	FloridaÚ	0	2	A
09/30	LouisvilleW	3	2	Н
10/02	South FloridaW	1	0	A
10/05	UCFW	5	0	A
10/07	DukeW (ot)	3	2	Н
10/12	North CarolinaL	1	4	Α
10/16	Florida InternationalW	4	1	A
10/20	Wake ForestL	2	4	Α
10/25	MiamiW	3	1	Н
10/28	VirginiaL	2	3	A
11/02	MarylandW	2	0	Н
11/04	JacksonvilleW	5	1	A
11/08	Maryland*W	7	2	N
11/09	Virginia* T (4ot)	0	0	N
	(advanced on pks, 3-2)			
11/12	North Carolina* L	0	4	N
11/16	Auburn^W	1	0	N
11/18	Clemson^ L	0	1	A

 $BOLD = ACC\ Regular\ Season\ Opponent; *ACC\ Tournament,\ Winston-Salem,\ NC; ^NCAA\ Tournament,\ Clemson,\ SC$

TEAM STATISTICS

SHOT STATISTICS	FSU	OPP
Goals-Shot attempts		
Goals scored average	2.20	1.60
Shot pct.		
Shots on goal-attempts	178-329	
SOG pct	541	519
Shots/Game	13.7	13.5
Assists	58	
GOAL BREAKDOWN		
Total Goals		
Penalty	2	1
Unassisted	10	8
Overtime	2	0
CORNER KICKS	150	100
PENALTY KICKS	2-3	1-3
OFFSIDES	67	11
PENALTIES		
Fouls	273	296
Yellow Cards	6	4
Red Cards	0	1



2002 (13-7-3, 3-3-1) H 8-5-2, A 4-1-1, N 1-1-0 HEAD COACH PATRICK BAKER





DATE	W/L/T	FSU	OPP	SITE
08/30	Oregon State T (20t)	0	0	Н
09/01	OregonW	2	1	Н
09/06	Missouri T (2ot)	2	2	Н
09/08	LSU Ĺ	1	2	Н
09/11	MiamiW	2	1	A
09/13	Virginia TechW	1	0	N
09/15	CharlotteL	3	4	N
09/20	ClemsonW (ot)	4	3	Н
09/22	South FloridaW	3	2	Н
09/27	FloridaW	2	1	Н
10/04	UCFW	3	1	Н
10/08	Duke T (2ot)	1	1	A
10/12	Wake Forest L (20t)	2	3	Н
10/15	North Carolina L	1	5	H
10/18	NC StateW	5	1	A
10/22	JacksonvilleW	3	1	Н
10/25	MarylandW	1	0	Α
10/27	George MasonW	3	1	A
11/02	VirginiaL	1	2	H
11/07	Maryland* L	2	4	Н
11/15	Ole Miss#W	2	0	Н
11/17	Auburn#W	2	1	Н
11/24	Connecticut@ L	0	1	A

BOLD = ACC Regular Season Opponent; *ACC Tournament, Tallahassee, FL; #NCAA Tournament, Tallahassee, FL; @NCAA Tournament, Storrs, CT

TEAM STATISTICS				
SHOT STATISTICS				
Goals-Shot attempts	46-352	37-277		
Goals scored average	1.92	1.55		
Shot pct	131			
Shots on goal-attempts	178-352	143-277		
SOG pct	506	516		
Shots/Game	15.3	12.0		
Assists	42			
GOAL BREAKDOWN				
Total Goals	46	37		
Penalty	3	1		
Unassisted				
Overtime	1	1		
CORNER KICKS	164	91		
PENALTY KICKS	3-3	1-1		
OFFSIDES				
PENALTIES				
Fouls	295	344		
Yellow Cards	14	16		
Red Cards				

2003 (17-8-1, 4-2-1) H 8-2 , A 6-4-1 , N 3-2 HEAD COACH PATRICK BAKER FINAL RANKING: NSCAA-4; SB-5; ST-5; SA-6





DATE	W/L/T	FSU	OPP	SITE
08/29	Southern Cal L	1	2	Н
08/31	Penn State L	1	2	Н
09/05	Florida L	0	2	A
09/07	JacksonvilleW	3	1	A
09/12	Kansas L	1	3	A
09/14	San Diego StateW	6	1	N
09/19	MiamiW	7	1	Н
09/21	Ole Miss W (ot)	2	1	Н
09/26	MarylandW	2	1	Н
10/01	USFW	3	0	A
10/04	VirginiaL	2	3	A
10/07	UCFW	3	0	A
10/10	DukeW	3	0	Н
10/14	ClemsonW	1	0	A
10/18	Wake Forest T (20t)	0	0	A
10/24	NC StateW	1	0	Н
10/27	Florida AtlanticW	7	0	Н
10/31	North CarolinaL	0	1	Α
11/05	Wake Forest*W	2	1	N
11/17	Maryland*W	1	0	N
11/09	North Carolina* L	2	3	N
11/14	Dartmouth#W	5	0	Н
11/16	Auburn# W (20t)	2	1	Н
11/23	West Virginia [^] W (2ot)	3	2	A
11/28	Florida@W	2	1	A
12/05	Connecticut% L.	0	2	N

BOLD = ACC Regular Season Opponent; *ACC Tournament, Cary, NC; #NCAA Tournament, Tallahassee, FL; NCAA Tournament, Morgantown, WV; @NCAA Tournament, Gainesville, FL; %College Cup,

TEAM STATISTICS		
SHOT STATISTICS	FSU	OPP
Goals-Shot	attempts 60-446	
	d average 2.25	
Shot pct		
	al-Atts 194-446	
SOG pct		
Shots/Game	e 17.2	11.3
Assists		
GOAL BREAKDOW	/N	
Total Goals		28
Penalty		
Unassisted		8
Overtime		0
CORNER KICKS	149	107
PENALTY KICKS	1-1	1-1
OFFSIDES	67	
PENALTIES		
Fouls		
Yellow cards	s 7	12
Red cards		0







DATE	W/L/T	FSU	OPP	SITE
08/27	Arizona StateW	3	2	Н
08/29	Southern CalW	2	1	Н
09/03	GeorgiaW	1	0	Н
09/10	Florida L	1	2	Н
09/12	Stetson W (ot)	1	0	Н
09/14	JacksonvilleW	5	0	Н
09/17	ClemsonW	2	1	Н
09/19	Florida InternationalW	1	0	Н
09/24	VirginiaL	0	1	Н
10/01	Duke L	0	2	A
10/05	USFW	2	0	Н
10/08	Wake ForestW	1	0	Н
10/10	Virginia TechW	1	0	Н
10/13	Maryland T (20t)	1	1	A
10/17	NC StateW	3	2	A
10/19	MiamiW	1	0	A
10/22	North Carolina L	0	4	Н
10/28	UCF L	2	3	Н
11/03	Clemson* T (20t) (lost on pks, 4-3)	2	2	N
11/12	Boston College@ T (20t) (lost on pks, 3-1)	0	0	N

BOLD = ACC Regular Season Opponent; *ACC Tournament, Cary, NC; @NCAA Tournament, Gainesville, FL

TEAM STATISTICS		
SHOT STATISTICS	FSU	OPP
Goals-Shot attempts	29-274	21-219
Goals scored average		
Shot pct		
Shots on goal-Attempts	122-274	94-219
SOG pct		
Shots/Game	13.7	10.9
Assists	32	
GOAL BREAKDOWN		
Total Goals	29	21
Penalty	1	0
Unassisted	6	6
Overtime		
CORNER KICKS	129	
Goals off corners		
PENALTY KICKS	1-1	0-0
OFFSIDES	61	
PENALTIES		
Fouls	154	
Yellow cards	6	
Red cards	0	1





DATE	W/L/T	FSU	OPP	SITE
08/26	Southern CalW	4	0	A
08/28	Loyola Marymount W (20t)	2	1	A
09/01	JacksonvilleW	7	0	Н
09/03	MercerW	2	0	Н
09/07	UCFW	3	0	A
09/11	Ole MissW	1	0	A
09/16	FloridaW	4	2	A
09/22	North CarolinaL	1	4	Н
09/25	NC StateW	3	1	Н
09/29	VirginiaL	0	1	A
10/02	Virginia TechW	3	0	A
10/06	MarylandW	3	1	Н
10/09	Boston CollegeW	3	0	Н
10/16	MiamiW	3	1	A
10/21	Wake ForestW	4	1	Н
10/23	Duke W (2ot)	2	1	Н
10/25	The CitadelW	5	0	Н
10/29	ClemsonW	3	0	A
11/02	Clemson*W	4	0	N
11/04	Virginia* L	0	2	N
11/11	Florida Atlantic~W	3	0	N
11/13	Illinois~W	2	1	N
11/20	California#W	2	1	Н
11/25	North Carolina [^] T (2ot)	1	1	A
	(advanced on pks, 5-4)			
12/02	UCLA%L	0	4	N

BOLD = ACC Regular Season Opponent; *ACC Tournament, Cary, NC; ~NCAA Tournament, Gainesville, FL; #NCAA Tournament, Tallahassee, FL; ^NCAA Tournament, Chapel Hill, NC; %College Cup, College Station, TX

TEAM STATISTICS		
SHOT STATISTICS	FSU	OPP
Goals-Shot attempts	65-407	22-225
Goals scored average		
Shot pct.		
Shots on goal-Attempts		
SOG pct	440	
Shots/Game		
Assists	58	17
GOAL BREAKDOWN		
Total Goals		
Penalty	1	2
Unassisted	15	9
Overtime	2	0
CORNER KICKS	130	76
Goals off corners	5	1
PENALTY KICKS	1-1	2-2
OFFSIDES	86	
PENALTIES		
Yellow cards	8	11
Red cards	0	0







DATE	W/L/T	FSU	OPP	SITE
08/27	Portland W	2	1	Н
09/01	Arizona StateW (ot)	1	0	A
09/03	Loyola (MD)W	3	1	N
09/08	FloridaW	1	0	Н
09/13	UCFW	2	0	Н
09/17	Florida AtlanticW	2	1	A
09/21	North CarolinaL	1	2	A
09/24	NC StateW	2	0	A
09/28	VirginiaT (2ot)	0	0	Н
10/01	Virginia TechW	2	1	Н
10/05	MarylandW	1	0	A
10/08	Boston CollegeT (2ot)	0	0	A
10/11	StetsonW	2	1	Н
10/15	MiamiW	2	0	Н
10/19	Wake ForestW	3	2	A
10/22	DukeL	1	3	A
10/24	JacksonvilleW	3	0	Н
10/27	ClemsonT (2ot)	0	0	Н
11/01	Duke^W	2	0	N
11/03	Wake Forest [^] T (20t) (advanced on pks, 4-2)	0	0	N
11/05	North Carolina^L (ot)	1	2	N
11/10	Jacksonville*W	6	0	Н
11/12	California*W	3	1	Н
11/19	Illinois*W	1	0	Н
11/24	Clemson*W	2	1	Н
12/01	Notre Dame%L	1	2	N
OT D -	ACCD I C AACCT I C NC	WATC 4 4 T	, T 1	1 1 171

BOLD = ACC Regular Season; ^ACC Tournament, Cary, NC; *NCAA Tournament, Tallahassee, FL; % College Cup, Cary, NC

TEAM STATISTICS		
SHOT STATISTICS	FSU	OPP
Goals-Shot attempts	44-468	18-274
Goals scored average	1.63	0.67
Shot pct		
Shots on goal-Attempts		
SOG pct	374	412
Shots/Game	18.0	10.5
Assists		
GOAL BREAKDOWN		
Total Goals	44	18
Penalty	1	0
Unassisted	11	8
Overtime	1	1
CORNER KICKS	115	82
Goals off corners	0	0
PENALTY KICKS	1-1	0-0
OFFSIDES		
PENALTIES		
Yellow cards	20	19
Red cards	0	1





The state of the s				
DATE	W/L/T	FSU	OPP	SITE
09/01	PortlandL (ot)	1	2	A
09/03	Cal State Northridge#W	6	1	N
09/07	Francis MarionW	10	0	Н
09/09	FloridaL	1	2	A
09/12	TroyW	8	0	Н
09/15	AuburnW	3	0	Н
09/18	North FloridaW	7	0	Н
09/22	UCFT (2ot)	3	3	A
09/27	North CarolinaL (ot)	1	2	H
09/30	NC State W	4	1	Н
10/04	VirginiaT (2ot)	1	1	A
10/07	Virginia TechW	1	0	A
10/11	MarylandW	2	0	Н
10/14	Boston CollegeW	1	0	H
10/21	MiamiW	4	1	H
10/25	Wake ForestL	2	3	A
10/27	DukeT (2ot)	1	1	A
11/01	ClemsonW	2	0	A
11/07	Boston College^W	1	0	N
11/09	Wake Forest^W	5	2	N
11/11	North Carolina^L	0	1	N
11/16	Kennesaw State*W	3	0	Н
11/18	LSU*W	4	0	Н
11/23	Texas*W	4	0	Н
11/30	Connecticut*W (2ot)	3	2	Н
12/07	Notre Dame%W	3	2	N
12/09	Southern Cal%L	0	2	N
44 (D //	1 OB BOLD - 400 B 1 C A400 T	. 7 1 1	17' (17	T 40 TC 4 4

at Portland, OR; BOLD = ACC Regular Season; ^ACC Tournament, Lake Buena Vista, FL; *NCAA Tournament, Tallabassee, FL; % College Cup, College Station, TX

TEAM STATISTICS	ECH	ODD
SHOT STATISTICS		
Goals-Shot attempts	81-440	26-308
Goals scored average	2.90	0.93
Shot pct	184	
Shots on goal-Attempts	202-440	121-308
SOG pct	459	393
Shots/Game	16.3	11.4
Assists		
GOAL BREAKDOWN		
Total Goals	81	26
Penalty	2	0
Unassisted	20	10
Overtime	1	2
CORNER KICKS	148	110
Goals off corners	4	1
PENALTY KICKS		
OFFSIDES	81	18
PENALTIES		
Yellow cards	4	10
Red cards	2	0



2008 (17-3-3, 8-1-1)

H 8-2-0 , A 7-1-1 , N 2-0-2

HEAD COACH MARK KRIKORIAN

FINAL RANKING: NSCAA-6; ST-6; SB-6; SA-6






DATE	W/L/T	FSU	OPP	SITE
08/25	UCFW	5	0	Н
08/29	Penn StateW	4	1	A
08/31	Connecticut#W	3	0	N
09/05	Florida InternationalW	5	0	Н
09/07	FloridaL	0	1	Н
09/12	AuburnW	3	0	A
09/14	South Carolina~ T (2ot)	3	3	N
09/21	Florida Gulf CoastW	4	0	Н
09/25	VirginiaL	0	1	Н
09/28	Virginia TechW	3	1	Н
10/02	MarylandW (ot)	1	0	Α
10/05	Boston CollegeW	1	0	Α
10/12	MiamiW	2	0	A
10/16	Wake ForestW	5	0	Н
10/19	DukeW	5	2	Н
10/23	ClemsonW	4	0	Н
10/30	North CarolinaT (20t)	2	2	Α
11/02	NC StateW	5	2	Α
11/05	Virginia Tech^T (2ot)	0	0	N
	(lost on pks, 4-2)			
11/14	Mississippi Valley State*W	7	0	N
11/16	Auburn*W	1	0	A
11/22	Boston College**W	1	0	Н
11/28	Notre Dame%L	0	2	A
# + C+++ C-11	DA = A A A A A A A A A A A A A A A A A	C	~ T	. C NIC.

at State College, PA; ~ at Auburn, AL; BOLD = ACC Regular Season; ^ACC Tournament, Cary, NC; *NCAA Tournament, Auburn, SC; **NCAA Tournament, Tallahassee, FL; %NCAA Tournament, South Bend, IN

TEAM STATISTICS		
SHOT STATISTICS	FSU	OPP
Goals-Shot attempts		
Goals scored average		
Shot pct	136	
Shots on goal-Attempts		
SOG pct	484	417
Shots/Game	20.5	10.0
Assists	66	12
GOAL BREAKDOWN		
Total Goals		
Penalty	3	1
Unassisted	9	3
Overtime	1	0
CORNER KICKS	150	83
Goals off corners	5	3
PENALTY KICKS	3-4	1-1
OFFSIDES	74	11
PENALTIES		
Yellow cards	9	23
Red cards	0	0






DATE	W/L/T	FSU	OPP	SITE
08/21	JacksonvilleW	7	0	Н
08/28	South AlabamaW	8	0	Н
08/30	StetsonW	3	0	A
09/04	Penn StateW	2	1	Н
09/06	Washington StateW	4	1	Н
09/10	UCFL (20t)	0	1	A
09/13	UABW	8	0	Н
09/18	Florida W (ot)	1	0	A
09/24	MarylandW	2	1	Н
09/27	Boston CollegeW	3	2	Н
10/04	MiamiW	4	1	Н
10/08	Wake ForestL	0	3	Α
10/11	DukeT (2ot)	0	0	Α
10/15	ClemsonW	5	1	A
10/22	North CarolinaW (20t)	3	2	Н
10/25	NC StateW	2	0	Н
10/30	VirginiaL	0	1	Α
11/01	Virginia TechW	2	1	A
11/04	Duke^W	2	0	N
11/06	Virginia Tech^W	2	0	N
11/08	North Carolina^L	0	3	N
11/13	Southeastern Louisiana*W	4	1	Н
11/15	California*W	3	0	Н
11/20	Texas A&M* W (20t)	2	1	Н
11/27	Notre Dame*L	0	2	Н
BOLD = A	CC Regular Season: ^ACC Tournament, Cary, NC: *	NCAA Tourn	ament. Tallaha	ssee. FL

TEAM STATISTICS SHOT STATISTICS	FSU	ОРР
Goals-Shot attempts	67-425	22-233
Goals scored average	2.68	0.88
Shot pct	158	
Shots on goal-Attempts	210-425	85-233
SOG pct	494	
Shots/Game	17.0	9.3
Assists	70	19
GOAL BREAKDOWN		
Total Goals	67	22
Penalty	1	1
Unassisted	10	8
Overtime		
CORNER KICKS	175	89
Goals off corners		
PENALTY KICKS		
	54	
PENALTIES		
Yellow cards	4	12
Red cards		







DATE	W/L/T	FSU	OPP	SITE
08/20	Washington State#W	1	0	A
08/22	Gonzaga#W	2	0	N
08/29	StetsonW	6	0	Н
09/03	AuburnL (2ot)	2	3	A
09/05	MercerW	3	0	A
09/10	FloridaL (ot)	1	2	Н
09/12	UCFW	3	1	Н
09/19	ArkansasW (ot)	1	0	Н
09/26	MiamiW	2	0	A
09/30	Wake ForestW (ot)	1	0	Н
10/03	DukeW	3	1	Н
10/07	ClemsonW	3	0	Н
10/14	North CarolinaL	0	1	Α
10/17	NC StateW	4	1	Α
10/21	VirginiaT (2ot)	0	0	Н
10/24	Virginia TechW	2	0	Н
10/28	MarylandL	1	2	Α
10/31	Boston CollegeW	1	0	A
11/03	Wake Forest^L	1	3	N
11/12	Middle Tennessee State*W	3	0	Н
11/14	South Florida*W	2	1	Н
11/20	Marquette*W	3	0	Н
11/26	Stanford%L	0	5	A
11 . 15 22	W/A DOLD ACCD 1 C AACCT		370	

# at Pullman	, WA; BOLD = ACC Regular Season;	^ACC Tournament	t, Cary, NC;
*NCAA Tot	rnament Tallahassee FL: NCAA Tou	rnament Palo Alto	California

TEAM STATISTICS SHOT STATISTICS	FSU	OPP
Goals-Shot attempts	45-300	20-220
Goals scored average	1.96	0.87
Shot pct	150	
Shots on goal-Attempts	147-300	117-220
SOG pct	490	532
Shots/Game	13.0	9.6
Assists	40	19
GOAL BREAKDOWN		
Total Goals		
Penalty	4	0
Unassisted	10	3
Overtime		
CORNER KICKS	109	80
Goals off corners	3	0
PENALTY KICKS	4-4	0-1
OFFSIDES	33	19
PENALTIES		
Yellow cards	6	18
Red cards	0	0





DATE	W/L/T	FSU	OPP	SITE
08/19	Oregon StateW	1	0	A
08/21	PortlandL	1	2	A
08/26	New MexicoW	1	0	Н
08/28	North FloridaW	5	0	Н
09/02	MarquetteW	3	1	Н
09/04	UABW	4	0	A
09/09	FloridaW	3	2	A
09/11	MercerW	4	0	Н
09/15	Wake ForestL	0	2	A
09/18	DukeL	1	2	A
09/22	ClemsonW	6	2	A
09/29	North CarolinaL	0	2	Н
10/02	NC StateW	2	0	Н
10/08	VirginiaL (ot)	3	4	A
10/13	MarylandL	0	3	Н
10/16	Boston CollegeW	1	0	Н
10/23	MiamiW	4	2	Н
10/27	Virginia TechW	2	0	A
10/30	North Carolina^ W (2ot)	1	0	A
11/04	Virginia^^W	2	1	N
11/06	Wake Forest^^ T (20t)	1	1	N
	(won ACC title on pks 3-1)			
11/11	Samford*W	2	0	Н
11/18	Portland**W	3	1	N
11/20	Louisville**W	2	0	N
11/25	Virginia*W	3	0	Н
12/02	Stanford%L	0	3	N
BOLD = ACC	C Regular Season; ^ACC Tournament - First Rouna	; ^^ACC Tou	rnament, Cary,	NC;

*NCAA Tournament, Tallahassee, FL; **NCAA Tournament, Memphis, TN; %College Cup, Kennesaw, GA

TEAM STATISTICS SHOT STATISTICS	ECII	∩DD
Goals-Shot attempts		
Goals scored average	2.12	1.08
Shot pct	147	111
Shots on goal-Attempts	174-373	109-253
SOG pct	466	431
Shots/Game	14.3	9.7
Assists	62	24
GOAL BREAKDOWN		
Total Goals		
Penalty	1	3
Unassisted		
Overtime	1	1
CORNER KICKS		
Goals off corners	2	2
PENALTY KICKS	1-2	3-3
OFFSIDES	48	24
PENALTIES		
Yellow cards	11	17
Red cards	0	0

^{*} denotes ACC Champions

KEY: NSCAA = National Soccer Coaches Association of America; ST = Soccer Times; SA = Soccer America; SB = Soccer Buzz



NCAA TOURNAMENT HISTORY

2000 JACKSONVILLE					
Goals by period	1	2	Tot		
Jacksonville Florida State	0	1 4	1 4		
SCORING SUMMARY 1 49:20 FSU Amber Tollefson (April Murphy; Emma Breland) 2 54:33 FSU Emma Breland (Rachael Watkin) 3 71:20 FSU Kristin Boyce (unassisted) 4 71:42 JU Erika Chapman (unassisted) 5 82:29 FSU Cindy Schofield (Emma Breland) Shots: Jacksonville 7, Florida State 20 Saves: Jacksonville 9 (Melissa Cancio 9), Florida State 5 (Sarah Crawford 5) NOTES: Florida State records first-ever NCAA Tournament win.					
#14 FLORIDA STATE					
Goals by period 1 2 Tot Florida State 1 1 2 Florida 1 0 1					
SCORING SUMMARY 1 4-55 FSU Rochoel Warkin (Cindy Schofield:					

20	JOKIN	G SUM	MAKY
1	4:55	FSU	Rachael Watkin (Cindy Schofield;
			Summer Corum)
2	6.20	LIE	Robin Fulton (unaccieted)

3 47:55 FSU Summer Corum (Marte Vik Edvardsen)

Shots: Florida State 8, Florida 16

Saves: Florida State 6 (Sarah Crawford 6), Florida 2 (Jordan Kellgren 2; TEAM 1)

NOTES: Florida State advance to first ever Sweet 16 with second win of the year against UF.

#14 FLORIDA STATI	E	•••••	0
#5 CLEMSON		•••••	2
Nov. 17, 2000, Clemson, ATTENDANCE: 1,361	SC		
Goals by period Florida State	1 0	2 0	Tot

SCODING	SUMMARY	

1 39:11 CU Tatum Clowney (Julie Augustyniak) 2 63:48 CU Allison Mitchell (Heather Beem; Leigh Clark)

Shots: Florida State 2, Clemson 21

Saves: Florida State 9 (Sarah Crawford 9), Clemson 2 (Katie

Carson 2)

Florida State

Auburn

Clemson

NOTES: Season ends in Sweet 16 in Florida State's first-ever NCAA Tournament appearance.

2001 #16 FLORIDA STA			
AUBURN		•••••	0
Nov. 16, 2001, Clemso ATTENDANCE: 720	n, SC		
Goals by period	1	2	Tot

SCORING SUMMARY

58:01 FSU Camie Bybee (10) (Jez Ratliff; Maren Vik Edvardsen)

Shots: Auburn 9, Florida State 13

Saves: Auburn 5 (Megan Rivera 4; TEAM 1), Florida State 2 (Kerry York 2)

NOTES: Florida State wins opening round NCAA Tournament game for second straight year.

#16 FLORIDA STATE		•••••	U
#18 CLEMSON		•••••	1
Nov. 18, 2001, Clemson, ATTENDANCE: 986	SC		
Cools by montod	1	2	Tat

Goals by period	1	2	lot
Florida State	0	0	0
Clemson	0	1	1

SCORING SUMMARY

#16 ELODIDA CTATE

1 75:24 CU Paige Ledford (10) (Lindsay Browne)

Shots: Florida State 11, Clemson 8

Saves: Florida State 3 (Kerry York 3), Clemson 4 (Katie Carson 2; TEAM 2)

NOTES: Clemson ends Florida State's NCAA Tournament run for the second year in a row.

2002 OLE MISS#21 FLORIDA STA' Nov. 15, 2002, Tallahas ATTENDANCE: 972	ГЕ		
Goals by period Ole Miss	1	2	Tot
Ole Miss	0	0	0
Florida State	1	1	2

SCORING SUMMARY

41:26 FSU Cindy Schofield (Penalty kick)
71:40 FSU Jez Ratliff (6) (Cindy Schofield)

Shots: Ole Miss 16, Florida State 12

Saves: Ole Miss 4 (Brittany Gillespie 4), Florida State 5 (Kerry York 5)

NOTES: Seminoles remain undefeated in NCAA Tournament openers at 3-0.

AUBURN	1
#21 FLORIDA STATE	2
Nov. 17, 2002, Tallahassee, FL	
ATTENDANCE: 685	

Goals by period	1	2	To	
Auburn	0	1	1	
Florida State	1	1	2	

SCORING SUMMARY

1	18:14 FSU	Camie Bybee (5) (Cindy Schofield)
2	63:34 AUB	Christina Culver (9) (Sarah Steinmann)
3	86:19 FSU	Cindy Schofield (15) (Jenny Garcia;
		Leah Gallegos)

Shots: Auburn 3, Florida State 10

Saves: Auburn 6 (Rivera, Megan 5; TEAM 1), Florida State 1 (Kerry York 1)

NOTES: Florida State advances to second Sweet 16 in the last three seasons.

#21 FLORIDA STATE	0
#4 CONNECTICUT	1
Nov. 24, 2002, Storrs, CT	
ATTENDANCE: 1,199	

Goals by period	1	2	Tot
Florida State	0	0	0
Connecticut	1	0	1

SCORING SUMMARY

1:10 UConn Brittany Barakat (11) (Jennifer Sullivan)

Shots: Florida State 10, Connecticut 8

Saves: Florida State 2 (Kerry York 1; Team 1), Connecticut 6 (Maria Yatrakis 5; TEAM 1)

NOTES: Seminoles held without a goal for the first time in 22 matches.



FSU DEFEATS JACKSONVILLE FOR THE SCHOOL'S FIRST VICTORY IN THE NCAA TOURNAMENT IN 2000.



NCAA TOURNAMENT

	TENDA als by p	ANCE:	lllahassee, FL 1,003	2	Tot
Dar	tmouth		0	0	0
Flo	ida State	:	1	4	5
SC	ORING	SHM	MARV		
1	9:36		Julia Schnugg (6) (* Leah Gallegos)	Гегеsa River	a;
2		FSU	Camie Bybee (7) (u		
2 3 4	71:05		India Trotter (2) (L		os)
5	74:32 76:53		Camie Bybee (8) (J Rachel McDowell (Amber Tollefson)		ff;
Sho	ots: Dari	tmouth 9	, Florida State 18		
	es: Dart Kenzie 4		(Marbarger, Anne 4)	, Florida Sta	ate 4 (Joy
NC	TES: T	he five g	goals were the most evournament game.	ver scored b	y Florida
#1 CALIDIDAI					1
#16 AUBURN 1 #6 FLORIDA STATE 2					

No	#6 FLORIDA STATE							
	oals by	period		1	2		02	Tot
	burn orida Stat	e		1	0	0	0	1 2
SCORING SUMMARY 1 29:08 AUB Sarah Steinmann (12) (Kellie Evans; Lindsay Giblin) 2 45:34 FSU Amber Tollefson (4) (India Trotter) 3 101:04 FSU Leah Gallegos (17) (Amber Tollefson) Shots: Auburn 12, Florida State 18 Saves: Auburn 5 (Megan Rivera 5), Florida State 3 (Joy McKenzie 3) NOTES: Gallegos' golden goal is the first ever for Florida State in the NCAA Tournament and ties Gallegos with Cindy Schofield for the single season record (17).								
#9 No	WES'	T VIR 2003, N	STATE GINIA Morganto :: 847		•••••			

Goals by period	1	2	ОТ	02	Tot
Florida State	2	0	0	1	3
West Virginia	0	2	0	0	2
CODING CHMMADV					

SCORING SUMMARY					
1	13:48	FSU	Kelly Rowland (5) (Rachel McDowell;		

			Jez Ratliff)
2	21:30	FSU	Katie Beal Penalty kick
3	46:32	WVU	Lisa Zanti (5) (Lisa Stoia)
4	87:21	WVU	Leslie Barden (6) (Ashley Weimer)
5	109:39	FSU	Leah Gallegos (18) (Katie Beal; Jez Ratliff)

Shots: Florida State 20, West Virginia 20 Saves: Florida State 4 (Joy McKenzie 4), West Virginia 8 (Lana

Bannerman 8)

NOTES: Gallegos' second straight golden goal sends FSU to its first ever Elite Eight.



2003 SEMINOLES AT THE COLLEGE CUP IN CARY, N.C.

Tot

Tot

doals by period				-	-	100
Florida State				0	2	2
Flori	Florida			0	1	1
SCC	PRIN	G SUN	IMARY			
1	56:11	FSU	Kelly Roy	wland (6) (Katie Beal)	
2	68:18	FSU	Jez Řatlif	f (5) (Àmb	ber Tollefson)	
3	87:09	UF	Megan M	IcMillan (4) (Melanie Bc	ooth)
Sho	ts: Flo	rida Sta	te 14, Florio	da 8		
	es: Flo dwin 5		ate 2 (Joy l	McKenzie	2), Florida	5 (Brittni
		Florida S ollege C		s fourth ga	me against Ul	F school's
#18	CO	NNE	CTICUT	٠		2
#6 FLORIDA S			STATE			0
			_			
			y, NC (Col	iege Cup)		
ATTENDANCE:			£ 8.267			

#6 FLORIDA STATE 2 #7 FLORIDA 1

Nov. 28, 2003, Gainesville, FL ATTENDANCE: 3,432

Goals by period

SCORING SUMMARY

Goals by period Connecticut Florida State

1	62:03	UConn Kı	risten Graczyk (19) (Jessio	ca Gjertsen)
2	81:53		risten Graczyk (20) (Jessio	
		Ka	athleen Frank)	· ·

Shots: Connecticut 13, Florida State 20

Saves: Connecticut 5 (Erin Rice 4; TEAM 1), Florida State 2 (Joy McKenzie 2)

NOTES: Connecticut ends Florida State's season for the second straight year and is the first team other than UNC to beat Florida State in a month.

2004	
#17 FLORIDA STATE	0
BOSTON COLLEGE	0
Nov. 12, 2004, Gainesville, FL	
ATTENDANCE: 822	

Goals by period	1	2	OT	O2	Tot
Florida State	0	0	0	0	0
Boston College	0	0	0	0	0

Shots: Boston College 12, Florida State 10 Saves: Boston College 2 (Katie Taylor 2), Florida State 5 (Joy

McKenzie 5)

NOTES: Boston College advances on pk's, 3-1

2005	
#7 FLORIDA STATE	3
FLORIDA ATLANTIC	0
Nov. 11, 2005, Gainesville, FL	
ATTENDANCE: 362	

Goals by period	1	2	Tot
Florida State	1	2	3
Florida Atlantic	0	0	0

SCORING SUMMARY 1 43:01 FSU India India Trotter (Katrin Schmidt:

1	TJ.01	150	maia motter (Katim Schimet,
			Colette Swensen)
2	85:51	FSU	Holly Peltzer (Melissa Samokishyn)
3	89:31	FSU	India Trotter (Viola Odebrecht)
)	09.51	1.30	maia motter (viola Odebrecht)

Shots: Florida Atlantic 6, Florida State 10

Saves: Florida Atlantic 2 (Coyne, Megan 2), Florida State 0 (Ali Mims 0)

NOTES: NCAA Tournament Opening Round

ILLINOIS 1 #7 FLORIDA STATE 2 Nov. 13, 2005, Gainesville, FL ATTENDANCE: 248

Goals by period	1	2	Tot
Illinois	0	1	1
Florida State	1	1	2

SCORING SUMMARY

1	29:21	FSU	Sel Kuralay (Kelly Rowland)
2	63:56	FSU	India Trotter (unassisted)
3	75:43	ILL	Ella Masar (Laura Redmond)

Shots: Illinois 8, Florida State 20

Saves: Illinois 4 (Rachel Frank 4), Florida State 5 (Ali Mims 5)

NOTES: NCAA Tournament Second Round

#6 CALIFORNIA	1
#11 FLORIDA STATE	2
Nov. 20, 2005, Tallahassee, FL	
ATTENDANCE: 802	

Goals by period	1	2	Tot
California *	0	1	1
Florida State	0	2	2

SCORING SUMMARY

1	49:48	FSU	Kelly Rowland (3) (unassisted)
2	85:23	FSU	India Trotter (12) (Sel Kuralay)
3	89:23	CAL	Katie Ratican (3) (Tracy Hamm; Nkechi Kanu

Shots: California 11, Florida State 8

Saves: California 3 (Ashley Sulprizio 3), Florida State 6 (Ali

NOTES: NCAA Tournament Round of 16. FSU advances to quarterfinals for second time in three years. India Trotter becomes all-time leading goal scorer in NCAA play for the Seminoles.



NCAA TOURNAMENT HISTORY

#7 FLORIDA : #2 NORTH C. Nov. 25, 2005, C ATTENDANCE:	AROLINA Chapel Hill,				1 1
Goals by period Florida State North Carolina		1 2 1 0 0 1	OT 0 0	O2 0 0	Tot 1 1
SCORING SUM 1 8:25 FSU 2 56:26 NC	India T Kendal	rotter (13) Fletcher ; Heather	(5) (Lin	ıdsay	
Shots: Florida State Saves: Florida State 2 (Anna Rodenboug NOTES: NCAA T College Cup on pen	e 18 (Ali Mim gh 2) Cournament Q	s 13; Tear			
# 7 FLORIDA #4 UCLA Dec. 2. 2005, Co ATTENDANCE:	llege Statio		•••••	•••••	4
Goals by period Florida State UCLA	1 0 2	2 0 2		Tot 0 4	
SCORING SUMMARY 1 38:08 UCLA Christina DiMartino (4) (unassisted) 2 42:49 UCLA Danesha Adams (21) (Iris Mora) 3 58:35 UCLA Christina DiMartino (5) (McCall Zerboni) 4 77:44 UCLA Kara Lang (17) (Stephanie Kron) Shots: Florida State 9, UCLA 20 Saves: Florida State 3 (Ali Mims 3), UCLA 2 (Valerie Henderson 2) NOTES: NCAA Division I Women's Soccer Championships Semifinal. FSU's second College Cup appearance in last three seasons.					
2006 JACKSONVIL #5 FLORIDA : Nov. 10, 2006, TI ATTENDANCE:	STATE				

JACKSONVILLE	••••••	•••••	0
#5 FLORIDA STATE	•••••		6
Nov. 10, 2006, Tallahassee	, FL		
ATTENDANCE: 1,076			

Goals by period	1	2	Tot
Jacksonville	0	0	0
Florida State	4	2	6

SC	ORIN	G SUM	MARY
1	3:09	FSU	Kelly Rowland (4)
			(Selin Kuralay; Becky Edwards)
2	22:40	FSU	Katrin Schmidt (3) (Kelly Rowland)
3	36:38	FSU	Katrin Schmidt (4) (Iraia Iturregi)
4	43:02	FSU	Katrin Schmidt (5) (Kirsten van de Ven)

Brittney Marriott (1) (unassisted) Annie Stalzer (1) (Victoria Damren)

FSU

FSU

47.42

66:28

NOTES: FSU improves to 7-0 all-time at home in NCAA Tourn	ey
#21 CALIFORNIA	1
#F ELODIDA CTATE	2

Mims 0; Kimmy Diaz 0; Becky Thompson 0)

" J I DOIGIDM G IMI D
Nov. 12, 2006, Tallahassee, FL
ATTENDANCE: 825

Goals by period	1	2	Tot
California *	0	1	1
Florida State	3	0	3

SCORING SUMMARY

1	6:52	FSU	Selin Kuralay (12)(unassisted)
2	10:55	FSU	India Trotter (7) (Selin Kuralay)
3	26:27	FSU	Mami Yamaguchi (6) (Toby Ranck)
4	48:14	CAL	Katie Ratican (6)(unassisted)

Shots: California 12, Florida State 16

Saves: California 2 (Nicole Jarbo 2), Florida State 2 (Ali Mims 2) NOTES: FSU moves to round of 16 for third time in four years

#15 ILLINOIS	0
#5 FLORIDA STATE	
Nov. 19, 2006, Tallahassee, FL	
ATTENDANCE: 1,206	

Goals by period	1	2	Tot
Illinois	0	0	0
Florida State	1	0	1

SCORING SUMMARY

Kelly Rowland (5) (Katrin Schmidt) 19:08 FSU

Shots: Illinois 6. Florida State 9

Saves: Illinois 4 (Lindsey Carstens 4), Florida State 1 (Ali Mims 0: Team 1)

NOTES: FSU moves to quarterfinals for 3rd time in four years; Seminoles improve to 9-0 all-time at home in NCAA's

#23 CLEMSON...... 1 #5 FLORIDA STATE2 Nov. 19, 2006, Tallahassee, FL

ATTENDANCE: 1,754	•		
Goals by period	1	2	Tot
Clemson	1	0	1

SCORING SUMMARY

Florida State

1	30:27	CU	Molly Franklin (6) (unassisted)
2	49:17	FSU	Selin Kuralay (13) (Sarah Wagenfuhr
3	62:43	FSU	Becky Edwards (1) (unassisted)

Shots: Clemson 11. Florida State 25

Saves: Clemson 5 (Ashley Phillips 5), Florida State 3 (Ali Mims 3) NOTES: FSU goes to back-to-back College Cups; Seminoles have been to three of the last four College Cups

Saves: Jacksonville 9 (Michelle Kmiotek 9), Florida State (Ali	
NCAA DENS DE LA COMPANS DE LA	
COLLEGE CUP CYLLEGE STATION, TEXAS	

2005 SEMINOLES AT THE COLLEGE CUP IN COLLEGE STATION, TEXAS

#5 FLORIDA STATE	1
#1 NOTRE DAME	2
Dec. 1, 2006, Cary, NC (College Cup)	
ATTENDANCE: 8,412	

Goals by period	1	2	Tot
Florida State	0	1	1
Notre Dame	2	0	2

SCORING SUMMARY

1	35:32	ND	Courtney Rosen (2)(unassisted)
2	38:21	ND	Jill Krivacek (5) (Brittany Bock;
			Kerri Hanks)
3	51:22	FSU	India Trotter (8) (Kelly Rowland)

Shots: Florida State 10, Notre Dame 15

Saves: Florida State 8 (Ali Mims 7; Libby Gianeskis 1), Notre Dame 1 (Lauren Karas 1)

NOTES: NCAA Division I Women's Soccer Championship Semifinal; FSU's third College Cup appearance in four years; score first-ever College Cup goal

2007

2007
KENNESAW STATE0
#14 FLORIDA STATE 3
Nov. 16, 2007, Tallahassee, FL
ATTENDANCE: 963

Goals by period	1	2	Tot
Kennesaw State	0	0	0
Florida State	3	0	3

SCORING SHMMARY

3	$\omega_{\mathbf{u}}$	3 SOMIN	1/1/1/1
1	11:03	FSU	Sanna Talonen (11) (Mami Yamaguchi)
2	14:52	FSU	Sanna Talonen (12) (Mami Yamaguchi)
3	26:43	FSU	Sanna Talonen (13) (Mami
			Yamaguchi; Marissa Kazbour)

Shots: Kennesaw State 6, Florida State 26

Saves: Kennesaw State 10 (Katie Piotrowski 8; Team 2), Florida State 3 (Erin McNulty 0; Kate Milstead 3)

LSU0 #14 FLORIDA STATE4 Nov. 18, 2007, Tallahassee, FL ATTENDANCE: 861

Goals by period	1	2	Tot
LSU	0	0	0
Florida State	1	3	4

SCORING SUMMARY

1	20:24	FSU	Holly Peltzer (3) (Marissa Kazbour)
2	66:43	FSU	Kirsten van de Ven (6) (unassisted)
3	73:27	FSU	Kirsten van de Ven (7) (Mami
			Yamaguchi; Rachel Lim)
4	74:36	FSU	Mami Yamaguchi (22) (Katrin Schmidt
Sh	ots: LSU	J 10, Flor	rida State 30
Sa	vec• I SI	6 (Valer	ie Vogler 6: Jackie Moseley (1) Florida Stat

ves: LSU 6 (Valerie Vogler 6; Jackie Moseley 0), Florida State 1 (Erin McNulty 1)

NOTES: Florida State advances to the third round of the NCAA Tournament and will face Texas

#10 TEXAS...... 0 #14 FLORIDA STATE4 Nov. 23, 2007, Tallahassee, FL ATTENDANCE: 1,091

Goals by period	1	2	Tot
Texas	0	0	0
Florida State	1	3	4

SCORING SHMMADV

3C	ORING	JOIN	IIVIAKI
1	37:54	FSU	Sanna Talonen (14) (Katrin Schmidt)
2	46:47	FSU	Mami Yamaguchi (23) (Holly Peltzer)
3	67:35	FSU	Marissa Kazbour (3) (Mami Yamaguchi)
4	69:53	FSU	Rachel Lim (4) (Mami Yamaguchi
			Lauren Switzer)

Shots: Texas 5, Florida State 29

Saves: Texas 7 (Dianna Pfenninger 4), Florida State 2 (Erin McNulty 2) NOTES: Florida State advances to NCAA Quarterfinals for third straight year





2007 SEMINOLES AT THE COLLEGE CUP IN COLLEGE STATION, TEXAS

#24 CONNECTIC #14 FLORIDA STA Nov. 30, 2007, Tallaha ATTENDANCE: 1,70	ATE ussee, FL				2008 MISSISSIPPI #6 FLORIDA : Nov. 14, 2008, A	STATEuburn, AL		
Goals by period Connecticut	1 2 1 1	OT	O2 0	Tot 2	ATTENDANCE:	390		
Florida State	1 1	0	1	3	Goals by period Mississippi Valley St	1 ate 0	2 0	Tot 0
SCORING SUMMAR 1 3:51 UConn B		(3) (Megl	han Scl	nnur)	Florida State	3	4	7
3 57:47 UConn A 4 81:38 FSU S 5 103:56 FSU S	Brittany Tegeler (anna Talonen (1 Annie Yi (7) (una anna Talonen (1 anna Talonen (1	issisted) .6) (Katr	in Schr	nidt)	SCORING SUM 1 6:55 FSU 2 10:56 FSU	Tiffany McCa DaCosta; San Sanna Talone	n (15) (Rachel :	
Shots: Connecticut 12, Fl Saves: Connecticut 10 (S (Erin McNulty 3; Team 1) NOTES: Florida State ac and fourth in last five years	tephanie Labbe lvances to third s.	straight	Colleg	e Cup	3 25:51 FSU 4 49:25 FSU 5 61:00 FSU 6 62:12 FSU 7 64:01 FSU	Julie Lancos (Lauren Switze Toni Pressley	dt) n (16) (Julie La 1) (Lauren Swi er (5) (Jessica P (4) (unassisted our (4) (Toni F	tzer) 'rice))
#11 NOTRE DAM #14 FLORIDA STA Dec. 7, 2007, College ATTENDANCE: 7,50	TE Station, TX (3	Shots: Mississippi V Saves: Mississippi V Florida State 0 (Kate NOTES: NCAA record for goals in a	Valley State 12 (Kris e Milstead 0; Kimm Fournament Open	tin Swanson 11 ny Diaz 0) ing Round; FS	
Goals by period	1 1	2		Tot	#6 FLORIDA	STATE		1
Notre Dame Florida State	2	1 1		2 3	AUBURN			
2 14:16 ND 3 32:22 FSU	Y Mami Yamaguchi Carrie Dew (2) Sanna Talonen (1) Elise Weber (3)	(Kerri H 8) (Mami	anks) Yamagı	,	Nov. 16, 2008, A ATTENDANCE: Goals by period Florida State	345 1	2 0	Tot 1
5 71:30 FSU	Amanda DaCosta			nen)	Auburn	0	0	0
Shots: Notre Dame 16, F Saves: Notre Dame 2 (Laurer NOTES: FSU wins first 0	n Karas 2), Florida				SCORING SUM 1 38:46 FSU Shots: Florida State	Jessica Price (3) (Amanda D	aCosta)
#14 FLORIDA STA #9 SOUTHERN CA Dec. 9, 2007, College ATTENDANCE: 8,25	AL Station, TX (•••••		2	Saves: Florida Stat Whitworth 12) NOTES: FSU adva for fourth consecuti	nces to third round	l of NCAA To	urnament
Goals by period Florida State Southern Cal	1 0 1	2 0 1		Tot 0 2	#10 BOSTON #6 FLORIDA : Nov. 22, 2008, T ATTENDANCE:	STATE allahassee, FL		
	Marihelen Tome Janessa Currier				Goals by period Boston College Florida State	1 0 0	2 0 1	Tot 0 1
Saves: Florida State 4 (Erin NOTES: NCAA Divisio Final; FSU plays in first-ev	n I Women's So	occer Cl	nampio	nship	SCORING SUM 1 64:32 FSU		4) (Sarah Wage	nfuhr)

Shots: Boston College Saves: Boston College 1 State 3 (Kate Milstead 3) NOTES: FSU remains u play running record to 15 consecutive year and for	0 (Jillian Mastroiai) indefeated all-time -0-0; advances to c	nni 9; Team 1 at home in po quarterfinals f	ostseason
#6 FLORIDA STA #1 NOTRE DAM Nov. 28, 2008, South ATTENDANCE: 23	Eh Bend, IN		
Goals by period Florida State Boston College	1 0 1	2 0 1	Tot 0 2
SCORING SUMMA 1 18:10 ND 2 76:06 ND Shots: Florida State 11, Saves: Florida State 3 (H. Lysander 2, Team 1) NOTES: NCAA Quart	Jessica Schuveille Taylor Knaack (Notre Dame 12 Kate Milstead 3), N	5) (Kerri Har	ıks)
2009 SOUTHEASTER #6 FLORIDA STA Nov. 13, 2009, Talla ATTENDANCE: 80	ATEhassee, FL		
Goals by period Southeastern Louisiana Florida State	1 1 4	2 0 0	Tot 1 4
SCORING SUMMA 1 0.57 FSU 2 13:39 FSU 3 19:16 SLU 4 27:46 FSU 5 43:21 FSU Shots: SE Louisiana 5, Saves: SE Louisiana 4 (I 1 (Erin McNulty 1)	Jessica Price (13) Jessica Price (14) Maiya Cooper (1 Ella Stephan (3) Breezy Hupp (2) Florida State 22	(Lauren Swi 4) (unassiste (Becky Edwi (Alex Crow	itzer) d) ards) n)
CALIFORNIA #6 FLORIDA STA Nov. 15, 2009, Talla ATTENDANCE: 96	ATEhassee, FL		
Goals by period California Florida State	1 0 2	2 0 1	Tot 0 3
SCORING SUMMA 1 33:03 FSU 2 40:18 FSU 3 73:12 FSU Shots: California 8, Flo	Jessica Price (15) Tiffany McCarty Toni Pressley (2) Lauren Switzer)	(17) (A. Da	Costa)
Saves: California 2 (Gi McNulty 5	ina Pellegrini 2),		`
#6 FLORIDA STA Nov. 20, 2009, Talla ATTENDANCE: 16	ATE hassee, FL		

OT O2 Tot

Goals by period Texas A&M Florida State

1 (Erin McNulty 1)

SCORING SUMMARY

1 54:49 TAMU Rachel Shipley (unassisted)
2 64:48 FSU Lauren Switzer (2) (Casey Short)
3 107:59 FSU Jessica Price (16) (Tiffany McCarty)

Saves: Texas A&M 8 (Kristin Arnold 7; Team 1), Florida State

NOTES: Advances to quarterfinals for fifth consecutive year and for sixth time in school history.

Shots: Texas A&M 8, Florida State 21

Shots: Boston College 10, Florida State 27



NCAA TOURNAMENT HISTORY

84:25

POR

Shots: Portland 8, Florida State 14

#5 NOTRE DAM #6 FLORIDA ST Nov. 27, 2009, Talla ATTENDANCE: 20	ATEhassee, FL		
Goals by period Notre Dame	1 2	2 0	Tot 2
SCORING SUMMA 1 38:35 ND 2 39:26 ND Shots: Notre Dame 14 Saves: Notre Dame 5 McNulty 1) NOTES: FSU falls for ending a streak of 18 co	Melissa Henders Haley Ford (3) (1 Florida State 14 (Nikki Weiss 5), the first time at ho	Rose August Florida Stat me in postse	in) e 1 (Erin
2010 MIDDLE TENN #15 FLORIDA S' Nov. 12, 2010, Talla ATTENDANCE: 83	TATE hassee, FL		
Goals by period Middle Tennessee State Florida State	1 0 1	2 0 2	Tot 0 3
SCORING SUMMA 1 44:58 FSU 2 50:28 FSU 3 59:32 FSU Shots: Middle Tenness Saves: Middle Tenenss State 4 (Kelsey Wys 4)	Breezy Hupp (4) Casey Short (4) (Casey Short (5) (see State 5, Florida	(unassisted) (Amanda Da State 15	Costa)
#25 SOUTH FLO #15 FLORIDA S Nov. 12, 2010, Talla ATTENDANCE: 7	TATE hassee, FL		
Goals by period South Florida Florida State SCORING SUMMA 1 23:59 FSU 2 44:45 USF 3 59:47 FSU Shots: USF 5, Florida Saves: USF 4 (Nicole M	Kassey Kallman Sharla Passariello Toni Pressley (4) State 12	(4) (unassis (Penalty Ki	eted) ck)
#12 MARQUET #11 FLORIDA S' Nov. 20, 2010, Talla ATTENDANCE: 9	TATEhassee, FL		3
Goals by period Marquette Florida State	1 0 1	2 0 2	Tot 0 3
SCORING SUMMA 1 7.51 FSU 2 54:37 FSU 3 83:18 FSU Shots: Marquette 16, F Saves: Marquette 4 (N Wys 5, Team 2)	Rachel Lim (3) (1) Ella Stephan (1) Breezy Hupp (5) Florida State 12	(Pressley, H (Ines Jaurer	uster) na)
#11 FLORIDA S' #1 STANFORD Nov. 26, 2010, Palo ATTENDANCE: 2) Alto, CA		
Goals by period Florida State Stanford	1 0 1	2 0 4	Tot 0 5

			ш	ЦСП			
SCORING SUMM 1 30:44 STAN 2 55:35 STAN 3 59:25 STAN 4 77:34 STAN 5 85:14 STAN Shots: Stanford 22, F	Mariah Noguer Alina Garciame Lindsay Taylor Christen Press Teresa Noyola (Marjani Hing-Glo orida State 6	endez) (10) (Camille (26) (Annie C 10) (Kristy Zu over (4) (Morgan	Levin) ase) rmuhlen) n Redman)	HOUISVILLE #9 FLORIDA S' Nov. 20, 2011, Me ATTENDANCE: 1 Goals by period Louisville	TATE	2 0	2
Saves: Stanford 0 (Emi	y Oliver 0), Florida	State 1 (Kelsey	Wys 10)	Florida State	1	1	2
2011 SAMFORD #9 FLORIDA ST Nov. 11, 2011, Tall	TATE			SCORING SUMM 1 23:56 FSU 2 76:48 FSU Shots: Louisville 11, Saves: Louisville 4 (Ch	Kassey Kallma Tiffany McCar Florida State 12	ty (17) (Janice	Cayman)
ATTENDANCE: 1	035			#8 VIRGINIA			
Goals by period Middle Tennessee Stat Florida State	1 0 0	2 0 2	Tot 0 2	#9 FLORIDA S' Nov. 25, 2011, Tal ATTENDANCE: 1	lahassee, FL	•••••	3
SCORING SUMM 1 57:34 FSU 2 64:58 FSU	ARY Janice Cayman Jessica Price) Tiana Brockwa		•	Goals by period Virginia Florida State	1 0 1	2 0 2	Tot 0 3
Shots: Samford 1, Flo		, (<u>=</u>) (armoore	caj	SCORING SUMM			
Saves: Samford 11 (Al 0 (Kelsey Wys 0)	yssa Whitehead 10	, Team 1), Flo	rida State	1 34:45 FSU 2 70:56 FSU 3 75:14 FSU		ottir (5) (Kasse	(Kallman)
PORTLAND #9 FLORIDA ST Nov. 18, 2011, Me	TATE			Shots: Virginia 15, Fl Saves: Virginia 5 (Chai NOTE: FSU advance	ntel Jones 5), Florid		sey Wys 6)
ATTENDANCE: 1	637			#9 FLORIDA S'			
Goals by period Portland Florida State	1 0 2	2 1 1	Tot 1 3	#1 STANFORD Dec. 2, 2011, Ken ATTENDANCE: 9	nesaw, GA	•••••	3
SCORING SUMM 1 8:30 FSU 2 15:01 FSU 3 58:44 FSU	Janice Cayman Tori Huster) Dagny Brynjarso	lottir (4) (Janice	Cayman)	Goals by period Florida State Stanford	1 0 2	2 0 1	Tot 0 3
3 58:44 FSU	Kristin Grubka		ey,	SCORING SUMM		(10) /T	N T 1 \

SCORING SUMMARY

1	21:13	STAN	Chioma Ubogagu (10) (Teresa Noyola)			
2	23:44	STAN	Kristy Zurmuhlen (6)			
			(Chioma Ubogagu; Lindsay Taylor)			
3	63:45	STAN	Alina Garciamendez (1)			
			(Madeleine Thompson)			
C	Chats, Florida State 12 Stanford 0					

Shots: Florida State 12, Stanford 9

Saves: Florida State 0 (Kelsey Wys 0, Taylor Vancil 0), Stanford 6 (Emily Oliver 6)



2011 SEMINOLES AT THE COLLEGE CUP IN KENNESAW, GA.

Tiana Brockway)

Saves: Portland 4 (Hailee DeYoung 4), Florida State 4 (Kelsey Wys 4)

Taylor Brooke (1) (unassisted)



FSU MEDIA INFORMATION

A NOTE TO THE MEDIA, FANS AND OPPONENTS

Assistant Sports Information Director Jason Leturmy of the Florida State Sports Information Office is ready to assist you with any questions or requests you may have regarding the 2012 Women's Soccer program, alamanac, coaches and student-athletes. Please do not hesitate to phone - (850) 644-3920, cell - (850) 228-7568, fax - (850) 644-3920, email - jleturmy@fsu.edu or write a letter to the sports information office at PO Drawer 2195, Tallahassee, FL 32316. All package shipments should be sent to Florida State Sports Information, 403 Stadium Drive West, Room D0107, Tallahassee, Fla., 32306.

PLAYERS AND COACHES INTERVIEWS

All player and coach interviews must be arranged through the Florida State Sports Information Office by contacting Jason Leturmy at (850) 644-3920 or via cell at (850) 228-7568. Player's home phone numbers and cell phone numbers will not be given to members of the media. Players and coaches should not be called directly under any circumstances including contact through Facebook, Twitter or any other social media outlet.

HOW TO COVER THE SEMINOLES

Members of the media will be provided with weekly releases and games notes, while the alamanac will be available online at www.seminoles.com. Updated individual and team stats will be available immediately following every match and games stories with a box score will be emailed and posted to the official athletic department web site at www.seminoles.com following each match. If you would like to be included on an email list, please contact Jason Leturmy. Media wishing to report on the game from the press box or the stands do not need to request credentials for regular season home matches and seating will be provided for any media covering FSU women's soccer games on a first come basis. Credentials are required for all photographers wishing to gain field access during the game. Credentials are also required if Florida State hosts any NCAA Tournament matches. All home matches are played at the Seminole Soccer Complex (1,500). The complex is located just north of the FSU football practice field off of Spirit Way. Guests may park in the Spirit Way parking lot located to the northeast of the Softball Complex or the parking garage located to the north of the Seminole Soccer Complex.

FSU ON THE WEB

All the game stories, updated stats, weekly releases, photo galleries, live stat links and Seminole soccer news you could ever ask for is available 24 hours a day, seven days a week at www.seminoles.com, the official athletic website for Florida State University. Be sure to make Seminoles.com your first stop for all Florida State women's soccer information.

SPORTS INFORMATION DIRECTORY



Jason Leturmy Assistant SID/Soccer



Kerwin Lonzo



Steve Stone Assistant SID



Elliott Finebloom SID/Assistant AD



Bob Thomas Associate SID



Maryjane Gardner Program Associate



Chuck Walsh Deputy SID



Zach Stipe Assistant SID



Christa Salerno SID Assistant

Contact Us At: Phone: 850-644-1403 / Fax: 850-644-3820

Address Inquiries To: Florida State Sports Information PO Drawer 2195 Tallahassee, FL 32316

Ship Overnight Packages To: Florida State Sports Information 403 Stadium Drive West, Room D0107 Tallahassee, FL 32306

DIGITAL MEDIA DIRECTORY



Ryan Pensy Director



Layne Herdt
Assistant Director



Scott Kotick Assistant Director



Brandon Mellor Senior Writer

2012 SCHEDULE

AUG. 17 AUG. 19 AUG. 24 AUG. 31

AT MINNESOTA AT MARQUETTE AT UCF FLORIDA 8:00 P.M. 2:00 P.M. 7:00 P.M. 7:00 P.M.

SEPT. 2 SEPT. 7 SEPT. 18 SEPT. 16 SEPT. 21 SEPT. 27 SEPT. 80 COL. OF CHARLESTON
CAL STATE FULLERTON
AT ARKANSAS
DUKE
UAKE FOREST
JACKSON STATE
AT NORTH CAROLINA
AT NE STATE

1:00 P.M. 7:00 P.M. 2:00 P.M. 7:00 P.M. 1:00 P.M. 5:00 P.M. 7:00 P.M.

067. 4 067. 11 067. 14 067. 18 067. 21 067. 25 CLEMSON
VIRCINIA TECH
VIRCINIA
AT BOSTON COLLECE
AT MARYLAND
AT MICMI

7:00 P.M. 3:00 P.M. 1:00 P.M. 7:00 P.M. 1:00 P.M. 7:00 P.M.

FL®RIDA STATE 2012 SOCCER

