Track: **Streets of Long Beach** Round 2

1.968 mile(s)

Report:

Event:

Pit Stop Summary

Session: Race

image-INDYCAR.jpg **April 13, 2014**



Rank	Car	Driver	C/E/T	Total			Pit Stop Da	ta
1	20	Conway, Mike	D/C/F	2 Pit Stops	Stop	Lap	Race Lap	Time of Race
					1	22	22	00:28:00.6295
					2	53	53	01:11:36.9623
2	12	Power, Will	D/C/F	2 Pit Stops	Stop	Lap	Race Lap	Time of Race
					1	21	21	00:26:47.4051
					2	53	53	01:11:34.5833
3	34	Munoz, Carlos (R)	D/H/F	2 Pit Stops	Stop	Lap	Race Lap	Time of Race
					1	22	22	00:27:59.4664
					2	54	54	01:12:50.9582
4	2	Montoya, Juan Pablo	D/C/F	3 Pit Stops	Stop	Lap	Race Lap	Time of Race
					1	28	28	00:35:47.8126
					2	29	29	00:38:08.2304
					3	54	54	01:13:06.6165
5	77	Pagenaud, Simon	D/H/F	3 Pit Stops	Stop	Lap	Race Lap	Time of Race
					1	26	26	00:32:28.5199
					2	32	32	00:43:50.8704
					3	54	54	01:13:18.7069

Event: Track:		
Report: Session:	Pit Stop Summary	

Rank Car Driver C/E/T Total Pit Stop Data


Track: **Streets of Long Beach**

Round 2 1.968 mile(s)

Report: **Pit Stop Summary**

Session: Race

Event:





Rank	Car	Driver	C/E/T	Total			Pit Stop Da	ta
6	7	Aleshin, Mikhail (R)	D/H/F	4 Pit Stops	Stop	Lap	Race Lap	Time of Race
				•	1	5	5	00:08:06.4457
					2	29	29	00:38:00.0259
					3	32	32	00:43:37.3771
					4	53	53	01:11:59.6093
7	16	Servia, Oriol	D/H/F	2 Pit Stops	Stop	Lap	Race Lap	Time of Race
					1 2	23	23	00:29:24.4407
					2	52	52	01:10:55.5110
_					_	_	_	
8	25	Andretti, Marco	D/H/F	4 Pit Stops	Stop	Lap	Race Lap	Time of Race
8	25	Andretti, Marco	D/H/F	4 Pit Stops	1	23	23	00:29:05.5403
8	25	Andretti, Marco	D/H/F	4 Pit Stops	1 2	23 43	23 43	00:29:05.5403 00:57:57.1564
8	25	Andretti, Marco	D/H/F	4 Pit Stops	1	23	23	00:29:05.5403
8	25	Andretti, Marco	D/H/F	4 Pit Stops	1 2 3	23 43 58	23 43 58	00:29:05.5403 00:57:57.1564 01:19:52.7071
	25 17	Andretti, Marco Saavedra, Sebastian	D/H/F D/C/F	4 Pit Stops 3 Pit Stops	1 2 3	23 43 58 66	23 43 58 66	00:29:05.5403 00:57:57.1564 01:19:52.7071 01:36:21.5530 Time of Race
					1 2 3 4 Stop	23 43 58 66 Lap	23 43 58 66 Race Lap	00:29:05.5403 00:57:57.1564 01:19:52.7071 01:36:21.5530 Time of Race 00:16:31.1621
					1 2 3 4 Stop 1 2	23 43 58 66 Lap 12 29	23 43 58 66 Race Lap 12 29	00:29:05.5403 00:57:57.1564 01:19:52.7071 01:36:21.5530 Time of Race 00:16:31.1621 00:37:56.8067
					1 2 3 4 Stop	23 43 58 66 Lap	23 43 58 66 Race Lap	00:29:05.5403 00:57:57.1564 01:19:52.7071 01:36:21.5530 Time of Race 00:16:31.1621
					1 2 3 4 Stop 1 2	23 43 58 66 Lap 12 29	23 43 58 66 Race Lap 12 29	00:29:05.5403 00:57:57.1564 01:19:52.7071 01:36:21.5530 Time of Race 00:16:31.1621 00:37:56.8067
9					1 2 3 4 Stop 1 2	23 43 58 66 Lap 12 29	23 43 58 66 Race Lap 12 29	00:29:05.5403 00:57:57.1564 01:19:52.7071 01:36:21.5530 Time of Race 00:16:31.1621 00:37:56.8067
9	17	Saavedra, Sebastian	D/C/F	3 Pit Stops	1 2 3 4 4 Stop 1 2 3 Stop	23 43 58 66 Lap 12 29 58	23 43 58 66 Race Lap 12 29 58	00:29:05.5403 00:57:57.1564 01:19:52.7071 01:36:21.5530 Time of Race 00:16:31.1621 00:37:56.8067 01:19:51.2219 Time of Race
9	17	Saavedra, Sebastian	D/C/F	3 Pit Stops	1 2 3 4	23 43 58 66 Lap 12 29 58	23 43 58 66 Race Lap 12 29 58	00:29:05.5403 00:57:57.1564 01:19:52.7071 01:36:21.5530 Time of Race 00:16:31.1621 00:37:56.8067 01:19:51.2219

Event: Track:		
Report: Session:	Pit Stop Summary	

Rank Car Driver C/E/T Total Pit Stop Data


Track: **Streets of Long Beach**

Round 2 1.968 mile(s)

Report: **Pit Stop Summary**

Session: Race

Event:





Rank	Car	Driver	C/E/T	Total			Pit Stop Da	ta
 11	3	Castroneves, Helio	D/C/F	6 Pit Stops	Stop	Lap	Race Lap	Time of Race
				•	1	20	20	00:25:35.6439
					2	53	53	01:11:35.4499
					3	56	56	01:15:58.2691
					4	58	58	01:20:07.2291
					5	60	60	01:24:48.5491
					6	72	72	01:45:32.8581
12	9	Dixon, Scott	D/C/F	3 Pit Stops	Stop	Lap	Race Lap	Time of Race
					1	29	29	00:37:39.4561
					2	43	43	00:58:03.9049
					3	78	78	01:52:30.1868
13 15	15	Rahal, Graham	D/H/F	4 Pit Stops	Stop	Lap 3	Race Lap	Time of Race 00:05:40.4175 00:37:57.1445
					2	29 37	29 37	
					3 4	37 52	37 52	00:37:37:1443 00:49:13:3966 01:10:46:3228
14		Bourdais, Sebastien	D/C/F	5 Pit Stops	3	37	37	00:49:13.3966
14		Bourdais, Sebastien	D/C/F	5 Pit Stops	3 4 Stop	37 52 Lap 25 26	37 52 Race Lap 25 27	00:49:13.3966 01:10:46.3228 Time of Race 00:31:13.3847 00:34:38.7391
14	11	Bourdais, Sebastien	D/C/F	5 Pit Stops	3 4 Stop 1 2 3	37 52 Lap 25 26 34	37 52 Race Lap 25 27 35	00:49:13.3966 01:10:46.3228 Time of Race 00:31:13.3847 00:34:38.7391 00:46:52.4536
 14	11	Bourdais, Sebastien	D/C/F	5 Pit Stops	3 4 Stop 1 2 3 4	37 52 Lap 25 26 34 39	37 52 Race Lap 25 27 35 42	00:49:13.3966 01:10:46.3228 Time of Race 00:31:13.3847 00:34:38.7391 00:46:52.4536 00:56:45.6471
14	11	Bourdais, Sebastien	D/C/F	5 Pit Stops	3 4 Stop 1 2 3	37 52 Lap 25 26 34	37 52 Race Lap 25 27 35	00:49:13.3966 01:10:46.3228 Time of Race 00:31:13.3847 00:34:38.7391 00:46:52.4536
 14 	11	Bourdais, Sebastien Hawksworth, Jack (R)	D/C/F	5 Pit Stops 4 Pit Stops	3 4 Stop 1 2 3 4	37 52 Lap 25 26 34 39	37 52 Race Lap 25 27 35 42	00:49:13.3966 01:10:46.3228 Time of Race 00:31:13.3847 00:34:38.7391 00:46:52.4536 00:56:45.6471
					Stop 1 2 3 4 5	37 52 Lap 25 26 34 39 57	37 52 Race Lap 25 27 35 42 60	00:49:13.3966 01:10:46.3228 Time of Race 00:31:13.3847 00:34:38.7391 00:46:52.4536 00:56:45.6471 01:24:49.1600
					Stop 1 2 3 4 5	37 52 Lap 25 26 34 39 57	37 52 Race Lap 25 27 35 42 60	00:49:13.3966 01:10:46.3228 Time of Race 00:31:13.3847 00:34:38.7391 00:46:52.4536 00:56:45.6471 01:24:49.1600 Time of Race 00:30:20.5352
					Stop 1 2 3 4 5	37 52 Lap 25 26 34 39 57 Lap 24	37 52 Race Lap 25 27 35 42 60	00:49:13.3966 01:10:46.3228 Time of Race 00:31:13.3847 00:34:38.7391 00:46:52.4536 00:56:45.6471 01:24:49.1600 Time of Race

Event:		
Track:		
Report: Session:	Pit Stop Summary	

Rank Car Driver C/E/T Total Pit Stop Data


Track: **Streets of Long Beach**

Round 2 1.968 mile(s)

Report: **Pit Stop Summary**

Session: Race

Event:





Rank	Car	Driver	C/E/T	Total			Pit Stop Da	ta
16	19	Wilson, Justin	D/H/F	2 Pit Stops	Stop	Lap	Race Lap	Time of Race
					1 2	29 43	29 43	00:37:52.4637 00:58:14.8505
17	8	Briscoe, Ryan	D/C/F	4 Pit Stops	Stop	Lap	Race Lap	Time of Race
					1	16	16	00:20:59.3316
					2	20	21	00:26:23.6987
					3 4	23 38	26 58	00:33:02.3876 01:19:55.9434
18	10	Kanaan, Tony	D/C/F	3 Pit Stops	Stop	Lap	Race Lap	Time of Race
					1	9	9	00:12:36.0012
					2	29 55	29 55	00:37:46.0536 01:14:03.8346
19	67	Newgarden, Josef	D/H/F	2 Pit Stops	Stop	Lap	Race Lap	Time of Race
					1	25 55	25 55	00:31:33.1914
					Z	33	55	01:14:06.2908
20	28	Hunter-Reay, Ryan	D/H/F	2 Pit Stops	Stop	Lap	Race Lap	Time of Race
		- · · -		•			-	00.22.00 0254
		numer-neay, nyan			1	26	26	00:32:09.9354
					1 2	26 54	26 54	00:32:09.9354 01:12:42.6361

Event: Track:		
Report: Session:	Pit Stop Summary	

Pit Stop Data Rank Car Driver C/E/T Total

Track: **Streets of Long Beach**

Round 2 1.968 mile(s)

Report:

Event:

Pit Stop Summary

Session: Race

image-INDYCAR.jpg **April 13, 2014**



Rank	Car	Driver	C/E/T	Total			Pit Stop Da	ta
21	27	Hinchcliffe, James	D/H/F	2 Pit Stops	Stop	Lap	Race Lap	Time of Race
					1 2	25 54	25 54	00:31:14.0296 01:12:54.1579
22	14	Sato, Takuma	D/H/F	3 Pit Stops	Stop	Lap	Race Lap	Time of Race
22	14	Sato, Takuma	D/H/F	3 Pit Stops	1	6	6	00:09:06.2013
22	14	Sato, Takuma	D/H/F	3 Pit Stops	1 2	6 29	6 29	00:09:06.2013 00:37:54.6838
22	14	Sato, Takuma	D/H/F	3 Pit Stops	1	6	6	00:09:06.2013
					1 2 3	6 29 54	6 29 54	00:09:06.2013 00:37:54.6838 01:12:52.4028
22	14	Sato, Takuma Kimball, Charlie	D/H/F D/C/F	3 Pit Stops 1 Pit Stops	1 2	6 29	6 29	00:09:06.2013 00:37:54.6838

Event: Track:					
Report: Session:	Pit Stop Summary				
Rank Car	Driver	C/E/T	Total	Pit Stop Data	

(C)hassis: D=Dallara \mid (E)ngine: C=Chevy, H=Honda \mid (T)ire: F=Firestone