

# **USA Powerlifting Technical Rules**

Adapted from the International Powerlifting Federation Technical Rulebook

Last Updated: January 01, 2013

Note: Updates for 2013 indicated in RED

USA Powerlifting
P.O. Box 668, Columbia City, Indiana 46725
Telephone: (260) 248-4889 / Fax: (260) 248-4879

nationaloffice@usapowerlifting.com http://www.usapowerlifting.com



# **Table of Contents**

| USAPL Registration   |  |
|--|--|
|  | 1  |
| Club/Team Affiliation  | 1  |
| State Affiliation  | 2  |
| Club/Team Registration   |  |
| Rules Concerning Club/Team Membership  |  |
| Rules Concerning Club/Team Participation in USAPL Sanctioned Meets   |  |
| General Rules of Powerlifting  |  |
| USAPL National Championships   |  |
| IPF Age Categories   |  |
| Men  |  |
| Women  |  |
| Contest Placing  |  |
| USAPL Age Categories   |  |
| Men  |  |
| Women  |  |
| Weight Classes for USAPL National Championships  |  |
| IPF Bodyweight Categories  |  |
| Men  |  |
| Women  |  |
| USAPL Bodyweight Categories  |  |
| Men  |  |
| Women  |  |
|  |  |
| IPF World Competition Nation Scoring   | 9  |
| Team Scoring for USAPL National and Regional Events  |  |
| Equipment and Specifications for National and International Competitions   |  |
| Scales   |  |
| Platform   |  |
| Bar  |  |
| Discs  |  |
| Collars  | 11   |
|  |  |
| Squat Racks  | 12   |
| Bench  | 12<br>13                                     |
| BenchClock   | 12<br>13<br>13                               |
| Bench  | 12<br>13<br>13                               |
| Bench Clock Lights Scoreboard.   | 12<br>13<br>13<br>13                         |
| Bench Clock Lights Scoreboard Amendments for USAPL Local/State Competitions  | 12<br>13<br>13<br>13<br>13                   |
| Bench  | 12<br>13<br>13<br>13<br>13                   |
| Bench Clock Lights Scoreboard Amendments for USAPL Local/State Competitions Failure Cards/Paddles Referee's Numbered Card System - Reason for Failure  | 12<br>13<br>13<br>13<br>14<br>14             |
| Bench Clock Lights Scoreboard Amendments for USAPL Local/State Competitions Failure Cards/Paddles. Referee's Numbered Card System - Reason for Failure.  Personal Equipment.   | 12<br>13<br>13<br>13<br>14<br>14             |
| Bench Clock Lights Scoreboard Amendments for USAPL Local/State Competitions Failure Cards/Paddles Referee's Numbered Card System - Reason for Failure.  Personal Equipment Costume   | 12<br>13<br>13<br>13<br>14<br>16<br>16       |
| Bench Clock Lights Scoreboard Amendments for USAPL Local/State Competitions Failure Cards/Paddles. Referee's Numbered Card System - Reason for Failure.  Personal Equipment.   | 12<br>13<br>13<br>13<br>14<br>16<br>16       |
| Bench Clock Lights Scoreboard Amendments for USAPL Local/State Competitions Failure Cards/Paddles Referee's Numbered Card System - Reason for Failure.  Personal Equipment Costume   | 12<br>13<br>13<br>13<br>14<br>14<br>16<br>16 |
| Bench Clock Lights Scoreboard Amendments for USAPL Local/State Competitions Failure Cards/Paddles Referee's Numbered Card System - Reason for Failure.  Personal Equipment Costume T-Shirt / Supportive Shirt  | 12<br>13<br>13<br>13<br>14<br>16<br>16<br>17 |
| Bench Clock Lights Scoreboard. Amendments for USAPL Local/State Competitions Failure Cards/Paddles Referee's Numbered Card System - Reason for Failure.  Personal Equipment Costume T-Shirt / Supportive Shirt Briefs  | 12<br>13<br>13<br>13<br>14<br>16<br>16<br>18 |
| Bench Clock Lights Scoreboard. Amendments for USAPL Local/State Competitions Failure Cards/Paddles Referee's Numbered Card System - Reason for Failure.  Personal Equipment. Costume T-Shirt / Supportive Shirt Briefs Socks   | 12 13 13 13 14 14 16 17 18 18                |
| Bench. Clock. Lights Scoreboard. Amendments for USAPL Local/State Competitions. Failure Cards/Paddles. Referee's Numbered Card System - Reason for Failure.  Personal Equipment. Costume. T-Shirt / Supportive Shirt. Briefs. Socks. Belt.                               | 12 13 13 13 14 14 16 18 18 18 19             |
| Bench. Clock. Lights Scoreboard. Amendments for USAPL Local/State Competitions. Failure Cards/Paddles. Referee's Numbered Card System - Reason for Failure.  Personal Equipment. Costume. T-Shirt / Supportive Shirt. Briefs Socks Belt Footwear.                        | 13 13 13 13 14 16 17 18 18 19 20             |
| Bench Clock Lights Scoreboard Amendments for USAPL Local/State Competitions Failure Cards/Paddles Referee's Numbered Card System - Reason for Failure  Personal Equipment Costume T-Shirt / Supportive Shirt Briefs Socks Belt Footwear Wraps                            | 12 13 13 13 14 16 16 18 18 18 12 20 20       |
| Bench. Clock. Lights Scoreboard. Amendments for USAPL Local/State Competitions. Failure Cards/Paddles. Referee's Numbered Card System - Reason for Failure.  Personal Equipment. Costume. T-Shirt / Supportive Shirt. Briefs Socks Belt Footwear. Wraps. Wrist Wraps.    | 12 13 13 14 14 16 17 18 18 19 20 20 20       |
| Bench Clock Lights Scoreboard Amendments for USAPL Local/State Competitions. Failure Cards/Paddles. Referee's Numbered Card System - Reason for Failure.  Personal Equipment Costume T-Shirt / Supportive Shirt. Briefs Socks Belt Footwear Wraps Wrist Wraps Knee Wraps | 13 13 13 13 14 16 16 18 18 18 20 20 20 20    |



| Personal Equipment - con't   |    |
|--|----|
| Inspection of Personal Equipment   |    |
| Sponsors Logos for International/Regional Competitions (IPF/Member Nations)  |    |
| Logos for USAPL National and Regional Competitions                           | 22 |
| General  |    |
| Powerlifts and Rules of Performance  | 23 |
| Squat  |    |
| Causes for Disqualification of a Squat                                       | 23 |
| Illustration of Squat Depth and Bar Placement                                | 24 |
| Bench Press  |    |
| Causes for Disqualification of a Bench Press                                 | 25 |
| Rules for the Disabled Competing in USAPL and IPF Single-lift Bench Press    |    |
| Competitions   | 26 |
| Deadlift   | 26 |
| Causes for Disqualification of a Deadlift                                    | 26 |
| Weighing In  | 27 |
| USAPL Drug Testing Policies  |    |
| Notification of Drug Testing During a Competition                            | 29 |
| Athlete Doping Control Resources   |    |
| Order of Competition   |    |
| The Rounds System  | 30 |
| Attempt Cards  | 31 |
| Responsibilities of Officials at USAPL and IPF Competitions                  | 34 |
| Appointments Made by the Technical Committee at National/International Meets |    |
| Responsibilities of the Officials  |    |
| Meet Protocol  |    |
| Referees   | 40 |
| Referee Responsibilities and Protocol  | 40 |
| Referee Qualifications, Certifications, and Testing Procedures               | 43 |
| USAPL State Referee  |    |
| USAPL National Referee   | 43 |
| IPF International Referee  | 44 |
| Jury and Technical Committee for National and International Competitions     | 47 |
| Jury   |    |
| Technical Committee  | 48 |
| Records  | 49 |
| American Records   | 49 |
| National Meet Records  | 50 |
| State Records  | 51 |
| World and International Records  | 51 |
| Appendix   | 53 |
| USAPL Jury Decision Sheet  | 54 |



#### INTRODUCTION

Per the USA Powerlifting Federation (USAPL) National Governing Body (NGB) meeting in 2004, the USAPL adopted the International Powerlifting Federation (IPF) Technical Rules of Performance. However, the USAPL continues to allow exceptions to IPF standards in many instances such as weight classes and standards for state and local USAPL competitions. Thus, this rulebook is adapted from the IPF rulebook and contains all IPF rules and regulations. Throughout this book, the reader should note shaded boxes when there are instances in which more information is needed, or there are rules and regulations that are specific to USAPL and USAPL-sanctioned competitions.

In addition, if there are any questions pertaining to USAPL rules or policies that one feels are not answered by this rulebook, contact information for the USAPL Executive Committee, State Chairpersons, Athlete's Representatives, and the USAPL Home Office can be found at www.usapowerlifting.com. The website also has qualifying information for various USAPL National Championships and how one can qualify to lift in the IPF World Championships or IPF Regional Championships. Membership information and the USAPL By-Laws can also be found on the website. In addition, the website has updates to USAPL policies, a calendar of events, and links to various forums where one can interact and ask questions of other USAPL members. For updates or further clarification of IPF technical rules, please visit the IPF website at www.powerlifting-ipf.com.

Throughout this rule book, for reasons of brevity, wherever the words "he" or "his" occur, such reference is deemed to apply to either sex.

### **USAPL REGISTRATION**

All lifters, administrators, referees, and committee members participating in USAPL sanctioned competitions, national meetings, and any other form of official USAPL business must maintain current USAPL registration. Competition is restricted to the minimum age of 14, with no maximum age limit. Youth lifters as young as 8 years old may lift in USAPL sanctioned meets as guest lifters with USAPL registration. Several membership categories exist (including non-compete memberships); please refer to the Bylaws of USAPL (located at www.usapowerlifting.com) for more information on membership categories.

Annual registration will cover the period of January 1 through December 31. Annual registration on or after November 1 of each year will be valid until December 31 of the following year. For example, a membership purchased on November 1, 2012 would be valid until December 31, 2013 whereas a membership purchased on October 31, 2012 would be valid only until December 31, 2012.

USAPL registration can be completed at all USAPL competitions, via the website (www.usapowerlifting.com), by mail, or by calling the National Office at (260) 248-4889.

#### Club/Team Affiliation

Upon registration, lifters have the option of establishing club/team membership by filling out the appropriate section on the USAPL registration card. Lifters choosing to compete unattached (i.e., not with a registered team) would leave the "Team Preference" section of the card blank. During the year of registration, if a lifter changes from the "unattached" status to lifting with a registered team, that lifter should present his card to one of the referees at the



meet who will check the registration of the club of choice. If the club/team is registered with USAPL, that official will print the name of the club/team on the card in ink along with his initials. Each lifter may represent only one local/state team and/or one national championship team of his or her choice during the registration year. Lifters may be members of both a national championship team and a local/state team at the same time. A lifter may not change team affiliations in the middle of the registration year. Changes in club/team affiliations may only be made during the registration for the next year.

#### State Affiliation

Upon registration, lifters (via their residence mailing address) will designate the specific state they will represent when competing in state championships. A lifter who is registered in one state during the year and then moves to another state has the option to maintain the original state residency registration, compete in that state's championships, and qualify for state records until December 31 of that year. If the lifter chooses to compete in the state championships of his new location, the lifter must return his registration card to the National Office along with the new mailing address listing the new state residency. The lifter will receive a new registration card with the new address at no additional charge and will then be able to compete in the state championships of the new location as well as qualify for setting state records in that new state. A lifter may compete in only one state championship per year.

- Lifters may not simultaneously set state records in two different states. If a lifter re-registers, he could hold records in two different states with the respective records set during different meets.
- Out-of-state college students have the option of registering in either their home state
  or the state in which the college is located (if residency in their college's state has
  been established).
- Members of the Armed Forces have the option of registering in the state of their permanent residency or in the state of their base assignment.

# Club/Team Registration

The USAPL recognizes and registers clubs/teams, provided the following criteria have been met:

- 1. The club must complete the Club Registration Application (found at www.usapowerlifting.com) and file it with the National Office or a meet director.
- 2. The club must pay the annual registration fee.
- 3. The club must contain at least three registered USAPL lifters.
- 4. The club must list the names and mailing addresses of two of the club officers.

Upon registration of the club, the National Office will add the newly registered club to the official list and document that by sending to the club president the USAPL "Certificate of Club Registration" indicating the registration number of that club.

A listing of USAPL registered clubs will be included in the "Meet Directors Packet" going to each meet director of every USAPL sanctioned meet. A listing of USAPL registered clubs will be sent to each of the following:

- State Chairs
- National and International Referees
- Executive Committee Members and Officers



# **Rules Concerning Club/Team Membership**

- 1. The USAPL registered club may be composed of registered lifters from any state.
- 2. Lifters will designate club/team affiliation on their USAPL registration application and will be limited to competing for that specific club/team.
- 3. During the course of a year's registration, if a team member wishes to change teams, that lifter must wait until the next registration year. A lifter may only represent one national team per registration year.

# Rules Concerning Club/Team Participation in USAPL Sanctioned Meets

#### **State Championship**

Each USAPL registered club/team may only compete as a team in one state championship. This state championship will be the residence state of the club/team as established by the mailing address of the club/team president. During the state championship, only those club/team members with a residency in that state (as evidenced by the mailing address of their USAPL registration card) may be included on the team roster.

#### **Regional Championship**

Any USAPL registered club/team may compete as a team in the regional championship which includes the state of the registered team. During a regional championship, only those club/team members with residency in the contested region may be included on the team roster. Used in this context, the term "regional" is taken to mean a region of the United States (e.g., USAPL Northeast Regional Championships).

#### **National Championship**

Any USAPL registered club/team may compete as a team in any national championship sanctioned by USAPL. During the national championships, the team roster may include USAPL lifters from any state as long as those lifters are registered with that USAPL club/team.



## GENERAL RULES OF POWERLIFTING

- 1. Competition
  - (a) USAPL recognizes the following lifts which must be taken in the same sequence in all competitions conducted under USAPL/IPF rules :

A. Squat B. Bench Press C. Deadlift D. Total

- (b) The rules apply to all levels of competition.
- (c) Each competitor is allowed three attempts on each lift. The lifter's best valid attempt on each lift counts toward his competition total. If two or more lifters achieve the same total, the lighter lifter ranks above the heavier lifter.
- (d) If two lifters register the same bodyweight at the weigh-in and eventually achieve the same total at the end of the competition, the lifter making the total first will take precedence over the other lifter. Where awards are presented for best squat, bench press and deadlift, or if a record is broken, the same procedure will apply.
- 2. The IPF, through its member federations (of which the USAPL is one), conducts, sanctions and maintains meet records for the following World Championships:
  - Men's and Women's combined Open World Powerlifting Championships
  - Men's and Women's combined Sub-Junior & Junior World Powerlifting Championships
  - Men's and Women's combined Master's World Powerlifting Championships
  - Men's and Women's combined Open, Junior and Sub-Junior Bench Press World Championships
  - Men's and Women's combined Master's Bench Press World Championships

# **USAPL National Championships**

**USAPL** awards sanctions and maintains National Meet records for the following National Championship events:

- Men's Open, Teen, and Junior
- Women's Open, Teen, Junior, and Masters
- Men's Masters
- Collegiate
- High School
- Military
- Bench Press (Open, Junior, Sub-Junior, Masters)
- Deadlift and Push-Pull
- American Open Championships and Police/Fire
- Raw/Unequipped



3. The IPF also recognizes and registers world records for the same lifts within the categories described hereunder:

# **IPF Age Categories**

#### Men

- Open: from the day he reaches 14 years and upwards (no category restrictions need apply).
- **Sub-Junior:** from the day he reaches 14 years and throughout the full calendar year in which he reaches 18 years.
- **Junior:** from 1 January in the calendar year he reaches 19 years and throughout the full calendar year in which he reaches 23 years.
- **Master I:** from 1 January in the calendar year he reaches 40 years and throughout the full calendar year in which he reaches 49 years.
- **Master II:** from 1 January in the calendar year he reaches 50 years and throughout the full calendar year in which he reaches 59 years.
- Master III: from 1 January in the calendar year he reaches 60 years and throughout the full calendar year in which he reaches 69 years.
- Master IV: from 1 January in the calendar year he reaches 70 years and upwards.

#### Women

- **Open:** from the day she reaches 14 years and upwards (no category restrictions need apply).
- **Sub-Junior**: from the day she reaches 14 years and throughout the full calendar year in which she reaches 18 years.
- **Junior:** from 1 January in the calendar year she reaches 19 years and throughout the full calendar year in which she reaches 23 years.
- **Master I:** from 1 January in the calendar year she reaches 40 years and throughout the full calendar year in which she reaches 49 years.
- **Master II:** from 1 January in the calendar year she reaches 50 years and throughout the full calendar year in which she reaches 59 years.
- Master III: from 1 January in the calendar year she reaches 60 years and upwards.

Note: Competitive lifting shall be restricted to competitors aged 14 years and older.

# **Contest Placing**

Placing for all age categories shall be determined by the totals of the lifters in accordance with the standard rules of lifting. Age categories and their further subdivision may be adapted for use at national events at the discretion of USAPL per IPF rules. The IPF has determined that in international competitions:

- Master IV men will receive medals for placing 1st, 2nd, and 3rd in their weight classes.
- Both Master III and IV women will receive medals for placing 1st, 2nd, and 3rd in their weight classes.



#### **USAPL** Age Categories

USAPL also recognizes and registers American Records for the same lifts within the categories for both men and women described hereunder:

- (a) Open from the day he reaches 14 years and upwards (no category restrictions need apply)
- (b) Teenage USAPL recognizes the following Teenage divisions:
  - 1. From the day he reaches 14 years to the day before he reaches 16 years
  - 2. From the day he reaches 16 years to the day before he reaches 18 years
  - 3. From the day he reaches 18 years to the day before he reaches 20 years
    - Note: Eligible High School National lifters cannot turn 19 prior to 1 September of the academic school year
- (c) Junior From the day he reaches 20 years to the day before he reaches 24 years
- (d) Masters USAPL recognizes the following age categories for Master's lifters:
  - 1A From 1 January in the calendar year he reaches 40 years and throughout the full calendar year in which he reaches 44 years
  - 1B From 1 January in the calendar year he reaches 45 years and throughout the full calendar year in which he reaches 49 years
  - 2A From 1 January in the calendar year he reaches 50 years and throughout the full calendar year in which he reaches 54 years
  - 2B From 1 January in the calendar year he reaches 55 years and throughout the full calendar year in which he reaches 59 years
  - 3A From 1 January in the calendar year he reaches 60 years and throughout the full calendar year in which he reaches 64 years
  - 3B From 1 January in the calendar year he reaches 65 years and throughout the full calendar year in which he reaches 69 years
  - 4A From 1 January in the calendar year he reaches 70 years and throughout the full calendar year in which he reaches 74 years
  - 4B From 1 January in the calendar year he reaches 75 years and throughout the full calendar year in which he reaches 79 years
  - 5 From 1 January in the calendar year he reaches 80 years and upwards
- The USAPL encourages local meet directors to allow youths age 8 to 13 years to compete. The particulars may be found at this link:

http://www.usapowerlifting.com/programs/youth/index.shtml

• Guest lifters are not allowed to compete at national events unless they meet basic qualifications of the meet (age or male/female).



# **Weight Classes for USAPL National Championships**

The following USAPL National Championships will use the following weight classes (in kilograms):

High School National Championships Military National Championships American Open Championships

Men: 52 (Youth, Teenage, and Junior), 56, 60, 67.5, 75, 82.5, 90, 100, 110, 125, 125+ Women: 44 (Youth, Teenage, and Junior), 48, 52, 56, 60, 67.5, 75, 82.5, 90, 90+

The following USAPL National Championships and all IPF World and Regional Championships will use the following weight classes (in kilograms):

- USAPL Bench Press National Championships
- USAPL Men's Teenage/Junior and Open National Powerlifting Championships
- USAPL Women's Teenage, Junior, Master and Open National Powerlifting Championships
- USAPL Men's Masters National Powerlifting Championships
- USAPL Men's and Women's Raw/Unequipped National Powerlifting Championships
- USAPL Men's and Women's Collegiate National Powerlifting Championships

Men's classes: 53 (junior/sub-junior only), 59, 66, 74, 83, 93, 105, 120, 120+ Women's classes: 43 (junior/sub-junior only), 47, 52, 57, 63, 72, 84, 84+

# **Bodyweight categories (IPF)**

As of January 1, 2011, the classifications below represent the standard weight classes to be contested at all international and regional events sanctioned by the IPF and its regional federations (e.g., North American Powerlifting Federation - NAPF).

#### Men

**53.0kg class:** up to 53.0kg (this class only applies to sub-junior and junior lifters)

**59.0kg class:** up to 59.0kg

**66.0kg class:** from 59.01kg up to 66.0kg **74.0kg class:** from 66.01kg up to 74.0kg **83.0kg class:** from 74.01kg up to 83.0kg **93.0kg class:** from 83.01kg up to 93.0kg **105.0kg class:** from 93.01kg up to 105.0kg **120.0kg class:** from 105.01kg up to 120.0kg **120.0+kg class:** from 120.01kg up to unlimited

#### Women

43.0kg class: up to 43.0kg (this class only applies to sub-junior and junior lifters)

47.0kg class: up to 47.0kg

**52.0kg class:** from 47.01kg up to 52.0kg **57.0kg class:** from 52.01kg up to 57.0kg **63.0kg class:** from 57.01kg up to 63.0kg **72.0kg class:** from 63.01kg up to 72.0kg **84.0kg class:** from 72.01kg up to 84.0kg **84.0+kg class:** from 84.01kg up to unlimited

# U.S.A. POWERLIFTING AMERICA'S CHOICE

#### www.usapowerlifting.com

## **Bodyweight Categories (USAPL)**

The weight classification system below represents the weight classes that will be contested at all USAPL local, state, regional, and national events. These are the traditional weight classes that have been in place for many years within USAPL.

#### Men

```
52.0kg class: up to 52.0kg (this class only applies to sub-junior/junior lifters)
56.0kg class: up to 56.0kg
60.0kg class: from 56.01kg to 60.0kg
67.5kg class: from 60.01kg to 67.5kg
75.0kg class: from 67.51kg to 75.0kg
82.5kg class: from 75.01kg to 82.5kg
90.0kg class: from 82.51kg to 90.0kg
100.0kg class: from 90.01kg to 100.0kg
110.0kg class: from 100.01kg to 110.0kg
125.0kg class: from 125.01kg to unlimited
```

#### Women

```
44.0kg class: up to 44.0kg (this class only applies to sub-junior/junior lifters)
48.0kg class: up to 48.0kg
52.0kg class: from 48.01kg to 52.0kg
56.0kg class: from 52.01kg to 56.0kg
60.0kg class: from 56.01kg to 60.0kg
67.5kg class: from 60.01kg to 67.5kg
75.0kg class: from 67.51kg to 75.0kg
82.5kg class: from 75.01kg to 82.5kg
90.0kg class: from 82.51kg to 90.0kg
90+kg class: from 90.01kg to unlimited
```

Note: The USAPL recognizes the 52kg class for men and 44kg class for women at Teen, Junior, High School and Collegiate Nationals.

# POWERLIFTING AMERICA'S CHOICE FOR DRIUG-FREE STREAMTH SPORT

#### www.usapowerlifting.com

## IPF World Competition Nation Scoring

- 1. Each nation is allowed a maximum of eight competitors spread throughout the range of the eight bodyweight categories for men and seven competitors throughout the range of seven bodyweight categories for women. Junior and Sub-Junior competitions allow nine for men and eight for women. There must not be more than two competitors from any one nation in any particular bodyweight category. In regard to Masters Championships, an extra three lifters may be nominated in the Women's M-III and the Men's M-IV to compete (only) for medals relative to their age group based on Wilks points.
- 2. Each nation is allowed a maximum of five alternates or reserves. To take part in the competition they must have been nominated 60 days before the date of the championships on the preliminary nomination with the bodyweight categories and best totals achieved at national or international championships during the last 12 months.
- 3. Each nation must submit a team roster giving the name of each lifter and his/her body weight category. Personal bests from national or international Championships during the previous 12 months shall be stated. This may include his result achieved at the previous international championships in the same bodyweight category. The date and title of the competition in which the total was achieved must also be stated. These details must be submitted to the Championship Secretary of the IPF or Region and also the Meet Director at least 60 days before the date of the championships on the preliminary nomination. Final selection, submitted not later than 21 days before the date of the championship, must be made from those nominated 60 days before the date of the championships. This is inclusive of reserve or alternate lifters. At this point in time each lifter must nominate the bodyweight category in which they wish to lift in these championships. After the final selection (final nomination) no changes in the weight category in which the lifter is nominated will be allowed. Nominated lifters without results from any of the above championships will be ranked in the first group to lift if his bodyweight category will be split into groups. Failure to comply with any of these requirements may result in disqualification of the offending team. A lifter cannot produce a qualifying total via his national federation for entry to world, international or regional championships while he is under suspension by the IPF or Region.
- 4. Point scoring for all world, continental and regional championships shall be: 12, 9, 8, 7, 6, 5, 4, 3, and 2, for the first 9 placing in any bodyweight category. Thereafter, each lifter who makes a total in the competition shall be awarded one point. Point scoring for all national competitions shall be at the discretion of the national federation.
- 5. Only the point scores of the five best placed lifters of each nation will be counted for the team competition at all international championships. In the case of a tie for the classification of a team, the team having the greater number of first places will be ranked first (see Item 7). In the case of a tie between two teams having the same number of first places, the one having the most second places will be classified first, and so on throughout the ten places. If a member of a team is found to have committed a violation of the USAPL and/or IPF anti-doping rules during an event where a team ranking is based on the addition of individual results (points), the points of the athlete committing the violation will be subtracted from the team result and may not be repeated by the resulting points of another team member.
- 6. Any nation having been a member of the IPF for more than three years should include at least one international referee among its team officials at world championships. If a referee from that nation is not present or, if present, makes himself unavailable to act in the capacity of either referee or member of the jury during the championships, then only the four best placed lifters from that nation will be counted for the team competition.
- 7. Team awards shall be given for the first three places. In the case of a tie for the classification of a team or a nation, the team having the greatest number of first places will be ranked first. In the case of a tie between two nations having the same number of first places, the one having the most second places will be classified first, and so on



through the placing of the five scoring lifters. Should teams or nations finish equally after this procedure has been applied, then the team or nation with the greater total number of Wilks points will be declared the higher placed.

- 8. At all IPF Championships a "best lifter" award shall be given to the lifter who produces the best performance based upon the Wilks formula. Awards will also be presented to second and third places.
- 9. At international championships, medals will be presented for first, second and third places for each category based upon totals. In addition, medals or merit award certificates shall be presented for first, second and third places in the individual lifts of squat, bench press and deadlift in each category. Should a lifter fail to succeed in either or both of the squat or bench press disciplines he may continue to compete for the remainder of the contest, and the lifter will be eligible for awards in any discipline in which he records a successful lift or lifts. To receive this award the lifter must make a bona fide attempt on each of the three disciplines. Dress code for athletes at world championships medal ceremonies is: full team track suit, T-shirt, and athletic footwear. Compliance will be monitored by the Technical Controller for the session. Failure to adhere to these requirements shall disqualify the lifter from receiving the medal(s), although their place in contest results will stand.

# **Team Scoring for USAPL National and Regional Events**

- Each USAPL team is allowed a maximum of ten competitors spread throughout the range of the ten bodyweight categories for men and nine competitors throughout the range of nine bodyweight categories for women. Teen and Junior teams have eleven members for men and ten for women. There must not be more than two competitors from any one team in any particular bodyweight category
- 2. A registered USAPL team is allowed a maximum of two alternates or reserves. These alternates may be substituted at any time prior to the commencement of the weigh-in for their bodyweight category. Each team roster (individual's name and bodyweight class) must be turned in to either the Meet Director or Technical Secretary before the weigh-in of the first competitive session. Usually, this would take place before the weigh-in of the Men's Teens/Juniors 52.0kg class and before the weigh-in of the Women's Teens/Juniors 44.0kg class. The team roster should be accompanied by a copy of the USAPL Club Registration Form (www.usapowerlifting.com).
- 3. Team point scoring for all national championships shall be: 12, 9, 8, 7, 6, 5, 4, 3, 2, and 1 for the first 10 placing in any bodyweight category. Team point scoring for all other competitions (regional and local) championships shall be: 7, 5, 3, 2, and 1 for the first 5 placing in any bodyweight category.
- 4. In a national championship, team awards shall be given for the first three places. In the case of a tie for the classification of a team, the team having the greater number of first places will be ranked first. In the case of a tie between two teams having the same number of first places, the one having the most second places will be classified first, and so on throughout the ten places. To obtain team points in a national championship, a lifter must post the minimum qualification total in his/her respective weight class.
- 5. Each school is allowed to have one team per sex (i.e., one male team and one female team) to score at Collegiate Nationals.
- 6. High School National lifters representing a team must all attend the respective high school, or participate in a state certified co-op program, as a full-time student and be in academically good standing. An eligibility form must be signed with all lifters' names and the principal and/or athletic director's signature.

# EQUIPMENT AND SPECIFICATIONS FOR NATIONAL AND INTERNATIONAL COMPETITIONS

#### **Scales**

For all USAPL local, state, regional, and national championships, scales must be of an electronic digital type and register to the first place (i.e., tenths place) of decimals. They must have the capacity to weigh up to 180kg. A scales certificate to accompany the scales must be current to within one year of the date of the competition.

#### **Platform**

All lifts shall be carried out on a platform measuring between 2.5m x 2.5m minimum and 4.0m x 4.0m maximum. It must not exceed 10cm in height from the surrounding stage or floor. The surface of the platform must be flat, firm and level and covered with a material of non-slip smooth carpet (i.e. free from irregularities and projections). Rubber matting or similar sheeting materials are not permitted.

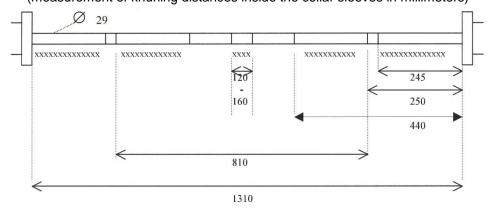
#### Bar

For all powerlifting contests organized under the rules of the IPF, only disc barbells are permitted. The use of discs which do not meet the current specifications will invalidate the contest and any records accomplished. Only those bars and discs that meet all specifications may be used throughout the entire competition and for all lifts. The bar shall not be changed during the competition unless it is bent or damaged in some way as determined by the Technical Committee, Jury or Referees. Bars to be used at all IPF Championships shall not be chromed on the knurling. Only bars and discs that have official IPF approval may be used at IPF World Championships or the setting of world records. As from 2008 the "knurling" distances on IPF approved bars will become universal/standard based on one of the originally approved bars.

The bar shall be straight, well-knurled/grooved and conform to the following dimensions:

- 1. Total overall length not to exceed 2.2m.
- 2. Distance between collar faces is not to exceed 1.32m or be less than 1.31m.
- 3. Diameter of the bar is not to exceed 29mm or be less than 28mm.
- 4. Weight of the bar and collars are to be 25kg.
- 5. Diameter of the sleeve not to exceed 52mm or be less than 50mm.
- 6. There shall be a diameter machined marking (or the bar taped) so as to measure 81cm between marking (or tape).

# IPF recognized powerlifting bar - guideline of knurling distances (measurement of knurling distances inside the collar sleeves in millimeters)





#### **Discs**

1. All discs used in competition must weigh within 0.25 percent or 10 grams of their face value.

| Face Value (kg) | Maximum (kg)    | Minimum (kg) |  |
|-----------------|-----------------|--------------|--|
| 25.0            | 25.0625 24.9375 |              |  |
| 20.0            | 20.05 19.95     |              |  |
| 15.0            | 15.0375         | 14.9625      |  |
| 10.0            | 10.025          | 9.975        |  |
| 5.0             | 5.0125          | 4.9875       |  |
| 2.5             | 2.51            | 2.49         |  |
| 1.25            | 1.26            | 1.24         |  |
| 0.5             | 0.51            | 0.49         |  |
| 0.25            | 0.26            | 0.24         |  |

- 2. The hole size in the middle of the disc must not exceed 53mm or be less than 52mm.
- 3. Discs must be within the following range: 0.25kg, 0.50kg, 1.25kg, 2.5kg, 5kg, 10kg, 15kg, 20kg and 25kg.
- 4. For record purposes, lighter discs may be used to achieve a weight of at least 0.5kg greater than the existing world or American record.
- 5. Discs weighing 20kg and over must not exceed 6cm in thickness. Discs weighing 15kg and under must not exceed 3cm in thickness. Rubber discs do not have to conform to the stated thickness.
- 6. Discs must conform to the following color code:
  - 10kg and under any color
  - 15kg yellow
  - 20kg blue
  - 25kg red
- 7. All discs must be clearly marked with their weight and loaded in the sequence of heavier discs innermost with the smaller discs in descending weight arranged so that the referees can read the weight on each disc.
- 8. The first and heaviest discs loaded on the bar must be loaded face in; with the rest of the discs loaded face out.
- 9. The diameter of the largest discs shall not be more than 45cm.
- 10. Rubber or rubber covered discs are acceptable provided there is a minimum of 10cm from the outside of the collars to the end of the bar, for spotter grip outside of the discs.

#### Collars

- 1. Shall always be used.
- 2. Must weigh 2.5kg each.

# **Squat Racks**

- 1. Only squat racks from commercial manufacturers officially registered and approved by the IPF Technical Committee shall be permitted for use in International Championships.
- 2. The squat racks shall be designed to adjust from a minimum height of 1.00m in the lowest position to extend to a height of at least 1.70m in 5cm increments.
- 3. All hydraulic racks must be capable of being secured at the required height by means of pins.



#### **Bench**

Only bench racks and benches from commercial manufacturers officially registered and approved by the IPF Technical Committee shall be permitted for use in International Championships.

The bench shall conform to the following dimensions:

- 1. Length not less than 1.22m and shall be flat and level.
- 2. Width not less than 29cm and not exceeding 32cm.
- 3. Height not less than 42cm and not exceeding 45cm measured from the floor to the top of the padded surface of the bench without it being depressed or compacted. The height of the uprights, which must be adjustable, shall be a minimum of 75cm to a maximum of 110cm measured from the floor to the bar rest position.
- 4. Minimum width between insides of bar rests shall be 1.10m.
- 5. The head of the bench shall extend 22cm beyond the center of the uprights with a tolerance of 5cm either way.
- 6. Attached safety stands must be used in all events.

#### Clocks

Timing clocks visible to all (venue, platform, warm-up area) must be used which operate continuously up to a minimum of twenty minutes and display elapsed time. Additionally, a clock displaying time left in which to enter the next attempts should also be made visible to the coach or lifter.

# Lights

A system of lights shall be provided whereby the referees make known their decisions. The referee should not activate their light until a lift is completed. Each referee will control a white and a red light. These two colors represent a "good lift" and "no lift" respectively. The lights shall be arranged horizontally to correspond with the positions of the three referees. They must be wired in such a way that they light up together and not separately when activated by the three referees. For emergency purposes (i.e., a breakdown in the electrical system), the referees will be provided with small white or red flags or paddles with which to make known their decisions on the Chief Referee's audible command "flags".

#### Scoreboard

A proper detailed scoreboard visual to the spectators, officials, and all concerned with the progress of the competition must be provided. The lifters names should be arranged by lot numbers for each session. The current record must be displayed and updated as necessary.

# **Amendments for USAPL State and Local Competitions**

All equipment and platform specifications outlined above also apply to USAPL state and local competitions. However, the following amendments apply:

- 1. The use of pound discs (2.5lb, 5lb, 10lb, 25lb, 35lb, 45lb and 100lb) is permitted and collars must weigh 5lb each.
- 2. The use of a 45lb bar is permitted.
- 3. The use of 50kg discs is permitted.
- 4. In the absence of a usable lights system, the referees may use small white (good lift) and red (no lift) flags or paddles.
- 5. Platform equipment need not be approved by the IPF technical committee (i.e., need not be on the IPF Approved Equipment List) but must meet the IPF equipment specifications as previously defined (with the exception of the kilogram weight standards in the cases of the discs, collars, and bar).



# Failure Cards / Paddles

After the lights have been activated and appeared, the referee(s) will raise a card/paddle or activate a light system to make known the reason(s) why the lift has been failed.

# Referees numbered card system - reason for failure

Color of the cards:

Failure no. 1 = Red Card Failure no. 2 = Blue Card Failure no. 3 = Yellow Card







| SQUAT   | SQUAT BENCH PRESS  |  |  |
|---|--|--|--|
| 1. Red  | 1. Red   | 1. Red   |  |
| Failure to bend the knees and lower the body until the top surface of the legs at the hip joint are lower | Bar is not lowered to chest or abdominal area (i.e., not reaching the chest or abdominal area, or is | Failure to lock the knees straight at the completion of the lift.  |  |
| than the top of the knees.  | touching the belt).  | Failure to stand erect with the shoulders back   |  |
| 2. Blue   | 2. Blue  | 2. Blue  |  |
|   |  |  |  |
| Failure to assume an upright position with the knees locked at commencement and completion of the lift.   | Any downward movement of the whole of the bar in the course of being pressed out.                    | Any downward movement of the bar before it reaches the final position. If the bar settles as the shoulders come back this should not |  |
|   | Failure to press the bar to straight arms length elbows locked at the                                | be reason to disqualify the lift.  |  |
|   | completion of the lift.  | Supporting the bar on the thighs during the  |  |
|   |  | performance of the lift. If the bar edges up the thighs but  |  |
|   |  | is not supported, this is not reason for disqualification.   |  |

continued on next page →



#### 3. Yellow

Stepping backward or forward or moving the feet laterally. Rocking the feet between the ball and heel is permitted.

Failure to observe the Chief Referee's signals at the commencement or completion of the lift.

Double bouncing or more than one recovery attempt at the bottom of the lift or any downward movement during the ascent.

Contact with bar or lifter by the spotters/loaders between the Chief Referee's signals, in order to make the lift easier.

Contact of elbows or upper arms with the legs, which has supported and been of aid to the lifter. Slight contact that is of no aid may be ignored.

Any dropping or dumping of the bar after completion of the lift.

Failure to comply with any of the requirements contained in the general description of the lift, which precedes this list of disqualification.

#### 3. Yellow

Heaving, or sinking the bar after it has been motionless on the chest or abdominal area, in such a way as to aid the lifter.

Failure to observe the Chief Referee's signals at the commencement, during or completion of the lift.

Any change in the elected lifting position during the lift proper, i.e. any raising movement of the head, shoulders, or buttocks from their original points of contact with the bench, or lateral movement of the hands on the bar.

Contact with the bar or the lifter by the spotters / loaders between the Chief Referee's signals, in order to make the lift easier.

Any contact of the lifter's feet with the bench or its supports.

Deliberate contact between the bar and the bar rest supports during the lift in order to make the lift easier.

Failure to comply with any of the requirements contained in the general description of the lift, which precedes this list of disqualification.

#### 3. Yellow

Lowering the bar before receiving the Chief Referee's signal.

Allowing the bar to return to the platform without maintaining control with both hands (i.e., releasing the bar from the palms of the hand).

Stepping backward or forward or moving the feet laterally. Rocking the feet between the ball and heel is permitted. Foot movement after the command "Down" will not be cause for failure.

Failure to comply with any of the requirements contained in the general description of the lift, which precedes this list of disqualification.



### PERSONAL EQUIPMENT

All items worn on the platform must be clean, untorn, and in a good state of repair or they will not pass the equipment check procedures. Support briefs or support underwear are not allowed. Obscenities or profanities are not allowed on any attire to be worn in the competitive area. Leotards are not permitted. Hats are not permitted on the platform; the lifter may wear professionally-made headbands.

#### Costume

<u>Supportive:</u> Only costumes officially registered and approved by the IPF Technical Committee shall be permitted for use in Powerlifting and Bench Press competitions. All approved gear (Stand: 01.07.2010) is frozen from 01.07.2010 - 31.12.2014.

Non-Supportive: Weightlifting and wrestling singlets are subject to the specifications itemized (c), (d) and (e). The suit does not require Technical Committee approval.

A lifting costume must be worn and shall be of a one piece full length lifting suit of one-ply stretch material without any patches, padding or division into panels by means of seams not necessary in the manufacture of the costume. Any seams, false or otherwise, that in the opinion of the Technical Committee, Jury, (or in their absence the referees) are incorporated into the costume purely as a form of reinforcement or bracing, shall invalidate the costume from being used in the competition.

The costume must be form fitting without any looseness when worn by the lifter. The straps must be worn over the shoulders at all times while lifting in competition. The lifting suit shall be subject to the following requirements:

- (a) It may be of any color or colors.
- (b) The lifting suit may bear the badge, emblem, logo and/or inscription of the lifter's national or local level association, his/her USAPL registered club or sponsor, or his/her USAPL Regional/State logo. That which is offensive or liable to bring the sport into disrepute is not allowed. The lifter's name may be placed on the costume or on any item of personal apparel.
- (c) Seams and hems must not exceed 3cm in width and 0.5cm in thickness. Only non-supportive singlet suits may have seams and hems exceeding 3cm in width. The non-supportive leotard or singlet may also have a double thickness of the same material size 12cm x 24cm in the area of the crotch.
- (d) Seams may be protected or strengthened by narrow gauge webbing or stretch material not exceeding 2cm in width and 0.5cm in thickness.
- (e) It must have legs. The length of leg must be a minimum of 3cm and maximum of 15cm. Measurement is to be taken on a line from the top of the crotch down the inside of the leg. The leg of the suit needs not to be cut to form exactly a parallel around the leg. It may be cut higher on the outside of the leg. Non-supportive costumes may have leg length to a maximum of 25cm.
- (f) Any alterations to the costume which exceed the established widths, lengths or thicknesses previously stated shall make the suit illegal for competition.
- (g) Although alterations/pleats to form a tightening of the suits and supportive shirts do not make them illegal, these must be made on the original seams. Non-factory alterations to tighten suits and shirts are not illegal when done in the form of pleats. However, the pleats must be made only on the manufacturer's original seams. These pleats must be made on the inside of the suit or shirt. Any alterations made on areas other than the manufacturer's seams are illegal. Pleats may not be sewn back onto the body of the garment.



(h) Where a tightening has been made in the shoulder straps and the excess material is longer than 3cm, this must then be turned inside the suit and fixed flat. The straps are not to be sewn down. No more than 3cm length may protrude outside the suit. Any cutting of the excess material is not allowed.

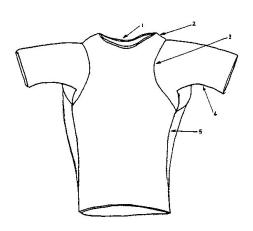
In High School-only meets sanctioned by USAPL, form-fitting shorts and T-shirts may be worn as approved by the officials.

## **T-Shirt / Supportive Shirt**

A T-shirt or supportive shirt (the supportive shirt shall be of one-ply stretch material) of any color or colors must be worn under the lifting suit during the performance of the squat and bench press, but is optional for men in the deadlift. A combination of the two is forbidden. Women must wear a T-shirt or supportive shirt while competing on all lifts. The "support shirt" as used in the squat and deadlift may be "sleeveless".

## **Supportive Shirt**

Supportive shirts as approved by the IPF Technical Committee and noted in the list of approved equipment and clothing issued periodically by the committee may be worn for all lifts. All of the conditions as defined for the T-shirt also apply to the supportive shirt. The supportive shirt cannot be so long as to cover the buttocks when tucked into the suit and therefore serve as extra support. In addition seams may only be placed in the positions indicated in the diagram to the right. Supportive shirts may only have their sleeves tightened through the use of pleats (on the inside of the shirt) on the original manufacturer's seams. Pleats may not be sewn back onto the body of the garment.



Any manipulation of doctoring of the bench shirt from the original design as supplied by the manufacturer and approved by the Technical Committee will render the shirt illegal for use in the competition. The material must cover the whole of the deltoid area as indicated by arrow #2 in the illustration above.

#### T-shirt

The T-shirt is subject to the following conditions:

- (a) Does not consist of any rubberized or similar stretch material.
- (b) Does not have any pockets, buttons, zippers, collar, or V-neck.
- (c) Does not have reinforced seams.
- (d) Is made of cotton or polyester or a mixture of cotton and polyester. Denim is not acceptable.
- (e) It shall not have sleeves which terminate either below the elbow or at the deltoid. Lifters may not push or roll the sleeves of the T-shirt up to the deltoid when competing in IPF/USAPL competition. T-shirts must not be worn inside out. [Note: the T-shirt must have sleeves; "sleeveless" T-shirts are strictly prohibited]
- (f) Is plain, the official T-shirt of the contest or bears the badge and/or inscription of the lifter's nation, national or regional federation or sponsor [note: powerlifting federation references are limited to USAPL, NAPF or IPF]. That which is offensive or likely to bring the sport into disrepute is not allowed. The sponsor's logo must also conform to the criteria listed under "Inspection of Personal Equipment" (i.e., "Sponsor's Logos for International/Regional Competitions - IPF and Member Nations").

# U.S.A. POWERLIFTING AMERICA'S HORDER OF STREET HORDER TO A STREET

#### www.usapowerlifting.com

#### T-shirt Emblems/Logos at USAPL Events

With regards to T-shirts: emblems/logos may be worn at all USAPL sanctioned competitions if the emblems/logos meet the following requirements:

- 1. They are USAPL related, or
- 2. They are powerlifting related, or
- 3. They are not obscene or degrading, or
- 4. They do not have an emblem/logo from powerlifting organizations other than USAPL or the IPF or its member nations, or
- 5. They may bear the logo of a manufacturer, but such use may be subject to an annual sponsor's fee

A lifter can wear a T-shirt (on the platform) from a sponsor that is willing to help an individual lifter or team without the requirements of #1, 2, or 5 (listed above).

# **Briefs and Undergarments**

- (a) A standard commercial "athletic supporter" or standard commercial briefs (not boxer shorts) of any mixture of cotton, nylon or polyester shall be worn under the lifting suit. Note: briefs may not have "legs" of any kind (shorts, boxer shorts, boxer briefs, and bike/cycling shorts are not allowed).
- (b) Women may also wear a commercial or sports bra.
- (c) Swimming trunks or any garment consisting of rubberized or similar stretch material (except in the waistband) shall not be worn under the lifting costume.
- (d) Any supportive undergarment is not legal for use in IPF/USAPL competition.

#### Socks

- (a) They may be of any color or colors and may have manufacturer's logos.
- (b) They shall not be of such length on the leg that they come into contact with the knee wraps or knee cap supporter.
- (c) Full length leg stockings, tights or hose are strictly forbidden.
- (d) Light protective guards between sock and shin may be worn.



#### Belt


Competitors may wear a belt. If worn, it shall be on the outside of the lifting suit. Materials and construction of the belt are as follows:

- (a) The main body shall be made of leather, vinyl or other similar non-stretch material in one or more laminations which may be glued and/or stitched together.
- (b) It shall not have additional padding, bracing or supports of any material either on the surface or concealed within the laminations of the belt.
- (c) The buckle shall be attached at one end of the belt by means of studs and/or stitching.
- (d) The belt may have a buckle with one or two prongs or "quick release" type ("quick release" referring to lever). Velcro is not allowed.
- (e) A tongue loop shall be attached close to the buckle by means of studs and/or stitching.
- (f) The name of the lifter, the lifter's nation, state or club may appear on the outside of the belt.

#### **Belt Dimensions:**

- 1. Width of belt: maximum 10cm.
- 2. Thickness of belt: maximum 13mm along the main length.
- 3. Inside width of buckle: maximum 11cm.
- 4. Outside width of buckle: maximum 13cm.
- 5. Tongue loop width: maximum 5cm.
- 6. Distance between end of belt and far end of tongue loop: maximum 25cm.

#### **Correct Points of Measurement:**





#### **Footwear**

Shoes or boots shall be worn.

- (a) Shoes shall include only sports shoes/sports boots, weightlifting/powerlifting boots or deadlift slippers. The above is referring to indoor sports (e.g., wrestling/basketball). Hiking boots and cleated shoes do not fall into this category.
- (b) No part of the underside shall be higher than 5cm.
- (c) The underside must be flat (i.e., no projections, irregularities, or a doctoring from the standard design).
- (d) Loose inner soles that are not part of the manufactured shoe shall be limited to one centimeter thickness.

## **Wraps**

Only wraps of one-ply commercially woven elastic that is covered with polyester, cotton or a combination of both materials or medical crepe are permitted.

#### **Wrists**

- Wrist wraps shall not exceed 1m in length and 8cm in width. Any sleeves, and Velcro
  patches or tabs for securing, must be incorporated within the one-meter length. A
  loop may be attached as an aid to securing. The loop shall not be over the thumb or
  fingers during the actual lift.
- Standard commercial sweat bands may be worn, not exceeding 12cm in width. A combination of wrist wraps and sweat bands is not allowed.
- 3. A wrist covering shall not extend beyond 10cm above and 2cm below the center of the wrist joint and shall not exceed a covering width of 12cm.

#### **Knees**

- 1. Wraps not exceeding 2m in length and 8cm in width may be used. A knee wrap shall not extend beyond 15cm above and 15cm below the center of the knee joint and shall not exceed a total covering width of 30cm. An elasticized knee cap supporter not exceeding 30cm in length may be worn. Knee sleeves 30cm in length are also legal and the medical/surgical sleeves are also an option. A combination of the two is strictly forbidden. Neoprene may be "synthetic" rubber but is only acceptable in the knee sleeve.
- 2. Wraps shall not be in contact with the socks or lifting suit.
- 3. Wraps shall not be used elsewhere on the body.

# Supportive wraps:

Only wraps from commercial manufacturers officially registered and approved by the IPF Technical Committee shall be permitted for use in powerlifting competitions.

# Non-supportive wraps:

Wraps made of medical crepe or bandage and sweatbands do not require Technical Committee approval.

- (a) Two layers of medical tape may be worn around the thumbs. Medical tape or its like may not be worn anywhere else on the body without official permission of the Jury or Chief Referee. Medical tape may not be used as aids to the lifter in holding the bar.
- (b) Contingent upon prior approval by the Jury, Official Doctor, Paramedic or Paramedical personnel on duty medical tape may be applied to bodily injuries in a fashion that would not grant the lifter an undue advantage.
- (c) At all competitions where a jury may not be present and no medical personnel are on duty the Chief Referee shall have jurisdiction over the use of medical tape.



#### **USAPL** Raw/Unequipped Standards

Raw/Unequipped lifting is defined in USAPL competition as using only the following gear and accessories as previously described above:

- (a) Non-supportive singlet
- (b) T-shirt
- (c) Briefs
- (d) Socks
- (e) Belt
- (f) Shoes
- (g) Wrist wraps
- (h) Single-ply neoprene knee sleeves without attaching and/or tightening mechanisms like Velcro, clips, or straps

# **Inspection of Personal Equipment**

- (a) The inspection of personal equipment for every lifter in the competition may take place at any time (times may be announced at the Technical Meeting) throughout the meet prior to within twenty minutes of the start for their respective bodyweight category.
- (b) A minimum of two referees shall be appointed to fulfill this duty. All items shall be examined and approved before being officially stamped or marked.
- (c) Wraps over permitted length shall be rejected, but may be cut to the correct length and resubmitted.
- (d) Any item considered unclean or torn shall be rejected.
- (e) The signed inspection sheet shall be handed to the President of the Jury at the end of the inspection period.
- (f) If after the inspection a lifter appears on the platform wearing or using any illegal item, other than that which may have inadvertently been passed by the referees, the lifter shall immediately be disqualified from the competition.
- (g) All items mentioned previously under personal equipment shall be inspected.
- (h) Hats are strictly forbidden to be worn on the platform during lifting. Items such as watches, costume jewelry, mouthpieces, eye wear and feminine hygiene articles need not be inspected.
- (i) Before attempting a world record the lifter will be inspected by the Technical Controller. If the lifter is found to be wearing or using any illegal item, other than that which may have inadvertently been passed by the referees, the lifter shall be disqualified from the competition.

At state or local competitions, one referee may be assigned for this duty. Further, if no jury is present at a local, state, or regional competition, inspected personal costume items should be noted on the lifter's registration card and signed by the referee.

# U.S.A. POWERLIFTING AMERICA'S CHOICE FOR DRING-FREE STEEMACH SODAY

#### www.usapowerlifting.com

# Sponsor's Logos for International / Regional Competitions (IPF and Member Nations)

Nations or lifters wishing to take advantage of the rules regarding sponsor's logos being worn on articles of personal equipment must apply for permission to the General Secretary. The application must be made at least three months prior to the publication of the first competition, and must be accompanied by a fee to be determined by the Executive. Upon permission being granted, the logo may be suitably displayed in a position agreed upon between the IPF and the nation or lifter. It may be worn for the remainder of the year and the following calendar year. The fee shall cover one sponsor and one nation.

The IPF reserves the right to refuse permission if it considers that a logo falls below the required standard of good taste or contravenes any prior commitment undertaken by the IPF with any contractor such as television or championship promoter.

The IPF Executive Committee reserves the right to limit the size of the logo. Nations or lifters may display national emblems or badges without payment of a fee. Similarly manufacturer's logos displayed upon IPF approved items of equipment for which a sanction fee has been paid will not require additional fees.

Lifters wishing to wear sponsor's logos must present a current permit or receipt to the referees examining equipment unless it is featured on the IPF approved list. Manufacturer's logos printed or embroidered, measuring no more than 10cm x 2cm, on non-supportive suits, T-shirts, and belts need not be masked/covered. Should the logo also feature a manufacturer's emblem, this need not be masked.

# **Logos for USAPL National and Regional Competitions**

One logo may be worn on the lifting suit and/or T-shirt in national or local level competition representing the USAPL national organization, the lifter's USAPL registered club/team, or the lifter's USAPL regional/state logo.

Manufacturers wishing to display their logos on the competition platform should apply for permission to the USAPL Secretary/Treasurer. The inclusion of such a logo may require the payment to USAPL of an annual sponsor's fee. The USAPL Executive Committee reserves the right to refuse permission for such use if it considers that the logo falls below the standard of good taste or conflicts with any previous agreement with another manufacturer. A single fee shall cover the various items presented by the manufacturer and shall be in effect for a single calendar year.

#### General

- (a) The use of oil, grease or other lubricants on the body, or personal equipment is strictly forbidden.
- (b) Baby powder, resin, talc or magnesium carbonates are the only substances that may be added to the body and attire. No substance may be directly applied to the wraps.
- (c) The use of any form of adhesive on the underside of footwear is strictly forbidden. This applies to any built-in adhesive (e.g., glass paper, emery cloth, etc.) and includes resin and magnesium carbonate. A spray of water is acceptable.
- (d) No foreign substances may be applied to the powerlifting equipment. This takes into account all substances other than that which may be used periodically as a sterile agent in the cleaning of the bar, bench, or platform.
- (e) Socks may be worn in the squat and bench press. Shin-length socks <u>must</u> be worn to cover and protect the shins while performing the deadlift.

# POWERLIFTING FOR DRUG-FREE STRENGTH SPORT

#### www.usapowerlifting.com

### POWERLIFTS AND RULES OF PERFORMANCE

## **Squat**

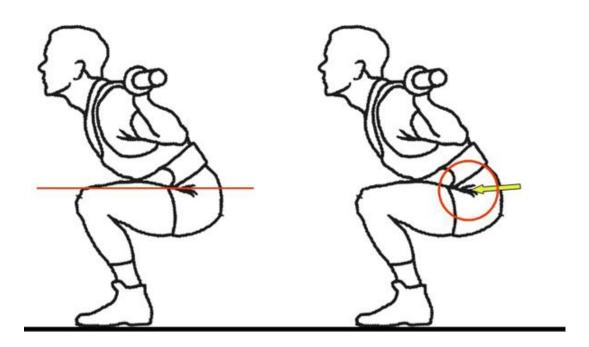
- 1. The lifter shall face the front of the platform. The bar shall be held horizontally across the shoulders, hands and fingers gripping the bar. The hands may be positioned anywhere on the bar inside and or in contact with the inner collars.
- 2. After removing the bar from the racks, (the lifter may be aided in removal of the bar from the racks by the spotters/loaders) the lifter must move backwards to establish the starting position. When the lifter is motionless and erect (slight deviation is allowable) with knees locked the Chief Referee will give the signal to begin the lift. The signal shall consist of a downward movement of the arm and the audible command "Squat". Before receiving the signal to "squat" the lifter may make any position adjustments within the rules, without penalty. For reasons of safety the lifter will be requested to "Replace" the bar, together with a backward movement of the arm, if after a period of five seconds he is not in the correct position to begin the lift. The Chief Referee will then convey the reason why the signal was not given.
- 3. Upon receiving the Chief Referee's signal the lifter must bend the knees and lower the body until the top surface of the legs at the hip joint is lower than the top of the knees. Only one decent attempt is allowed. The attempt is deemed to have commenced when the lifters knees have unlocked.
- 4. The lifter must recover at will to an upright position with the knees locked. Double bouncing at the bottom of the squat attempt or any downward movement is not permitted. When the lifter is motionless (in the apparent final position) the Chief Referee will give the signal to rack the bar.
- 5. The signal to rack the bar will consist of a backward motion of the arm and the audible command "Rack". The lifter must then move forward and return the bar to the racks. Foot movement after the rack signal will not be cause for failure. For reasons of safety the lifter may request the aid of the spotters/loaders in returning the bar to, and replacing it in the racks. The lifter must stay with the bar during this process.
- 6. Not more than five and not less than two spotters/loaders shall be on the platform at any time. The Referees may decide to the number of spotters/loaders required on the platform at any time 2, 3, 4, or 5.

## Causes for disqualification of a squat:


- 1. Failure to observe the Chief Referee's signals at the commencement or completion of a lift.
- 2. Double bouncing at the bottom of the lift, or any downward movement during the ascent.
- 3. Failure to assume an upright position with the knees locked at the commencement or completion of the lift.
- 4. Stepping backward or forward or moving the feet laterally. Rocking the feet between the ball and heel is permitted.
- 5. Failure to bend the knees and lower the body until the top surface of the legs at the hip joint is lower than the top of the knees, as in the diagram (see diagram on the following page).
- 6. Contact with the bar or the lifter by the spotter/loaders between the Chief Referee's signals in order to make the lift easier.
- 7. Contact of the elbows or upper arms with the legs. Slight contact is permitted if there is no supporting that might aid the lifter.
- 8. Any dropping or dumping of the bar after completion of the lift.
- 9. Failure to comply with any items outlined under "Rules of Performance" for the squat.



The figure below indicates the <u>required</u> depth for the squat.



The figure below indicates the typical (but not obligatory) bar position for the squat.





#### **Bench Press**

- 1. The bench shall be placed on the platform with the head facing the front or angled up to 45 degrees.
- 2. The lifter must lie on his back with head, shoulders and buttocks in contact with the bench surface. The feet must be flat on the floor (as flat as the shape of the shoe will allow). His hands and fingers must grip the bar positioned in the rack stands with a "thumbs around" grip. This position shall be maintained throughout the lift. Foot movement is permissible but must remain flat on the platform. The hair of the athlete must not hide the back of the head when lying down on the bench (pony tail is preferred).
- 3. To achieve firm footing the lifter may use flat surfaced plates, or blocks not exceeding 30cm in total height and a minimum dimension of 60cm x 40cm, to build up the surface of the platform. Blocks in the range of 5cm, 10cm, 20cm, and 30cm should be made available for foot placement at all international competitions.
- 4. Not more than five and not less than two spotters/loaders shall be on the platform at any time. After correctly positioning himself, the lifter may enlist the help of the spotter/ loaders in removing the bar from the racks. The lift-off if assisted by the spotter/loaders must be at arms length.
- 5. The spacing of the hands shall not exceed 81cm measured between the forefingers (both forefingers must be within the 81cm marks and the whole of the forefingers must be in contact with the 81cm marks if maximum grip is used). If in the case of some old injury or anatomically the lifter is unable to grip the bar equally with both hands he must inform the referees prior to lift-off for each attempt and if necessary the bar will be marked accordingly. The use of the reverse grip is forbidden.
- 6. After removing the bar from the racks, with or without the help of the spotters/loaders, the lifter shall wait with [elbows locked into the starting position] for the Chief Referee's signal. The signal shall be given as soon as the lifter is motionless and the bar properly positioned. For reasons of safety the lifter will be requested to "Replace" the bar, together with a backward movement of the arm, if after a period of five seconds he is not in the correct position to begin the lift. The Chief Referee will then convey the reason why the signal was not given.
- The signal to begin the attempt shall consist of a downward movement of the arm together with the audible command "Start".
- 8. After receiving the signal, the lifter must lower the bar to the chest or abdominal area (the bar shall not touch the belt), hold it motionless on the chest, after which the Chief referee will signal the audible command "Press". The lifter must then return the bar to straight arms length elbows locked. When held motionless in this position the audible command "Rack" shall be given together with a backward motion of the arm. If the bar is lowered to the belt and stays on it for 5 seconds the Chief Referee's command is "replace."

# **Causes for Disqualification of a Bench Press:**

- 1. Failure to observe the Chief Referee's signals at the commencement, during or completion of the lift.
- 2. Any change in the elected lifting position during the lift proper (i.e., any raising movement of the head, shoulders, or buttocks, from the bench, or lateral movement of hands on the bar).
- 3. Heaving or sinking the bar into the chest or abdominal area after it is motionless in such a way as to make the lift easier.
- 4. Any downward movement of the whole of the bar in the course of being pressed out.
- 5. Bar is not lowered to the chest (i.e., not reaching the chest or abdominal area, or the bar is touching the belt).
- 6. Failure to press the bar to [arms length with elbows locked into the finished position] at the completion of the lift.
- Contact with the bar or the lifter by the spotters/loaders between the Chief Referee's signals in order to make the lift easier.
- 8. Any contact of the lifter's feet with the bench or its supports.
- 9. Deliberate contact between the bar and the bar rests support.
- 10. Failure to comply with any of the items outlined under the "Rules of Performance".



# Rules for the Disabled Competing in USAPL and IPF Single-lift Bench Press Competitions

Bench press competitions shall be organized without a special division for disabled lifters (e.g., blind, sight impaired, mobility impaired) except at the local level. They may be assisted to and from the bench. Assisted to mean "with the help of the coach or/and with use of crutches, sticks/canes or wheelchair. The rules of competition apply equally to that of the able-bodied. For lifters who have an amputated lower limb, a prosthetic device shall be considered the same as the natural limb. The lifter shall be weighed in without the device, with compensatory weight added according to the established fraction chart. Refer to Item 5 in the "Weighing In" section. For lifters with dysfunctional lower limbs that require leg braces or similar devices for walking, the device shall be considered as part of the natural limb and the lifter shall be weighed in wearing the device.

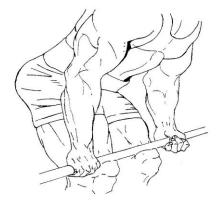
#### **Deadlift**

- 1. The lifter shall face the front of the platform with the bar laid horizontally in front of the lifter's feet, gripped with an optional grip in both hands and lifted until the lifter is standing erect.
- On completion of the lift the knees shall be locked in a straight position and the shoulders back.
- 3. The Chief Referee's signal shall consist of a downward movement of the arm and the audible command "Down". The signal will not be given until the bar is held motionless and the lifter is in the apparent finished position.
- 4. Any rising of the bar or any deliberate attempt to do so will count as an attempt. Once the attempt has begun no downward movement is allowed until the lifter reaches the erect position with the knees locked. If the bar settles as the shoulders come back (slightly downward on completion) this should not be reason to disqualify the lift.

# Causes for Disqualification of a Deadlift

- 1. Any downward movement of the bar before it reaches the final position.
- 2. Failure to stand erect with the shoulders back.
- 3. Failure to lock the knees straight at the completion of the lift.
- 4. Supporting the bar on the thighs during the performance of the lift. If the bar edges up the thigh but is not supported this is not reason for disqualification. The lifter should benefit in all decisions of doubt made by the referee.
- 5. Stepping backward or forward or moving the feet laterally. Rocking of the feet between ball and heel is permitted. Foot movement after the command "Down" will not be cause for failure.
- 6. Lowering the bar before receiving the Chief Referee's signal.
- 7. Allowing the bar to return to the platform without maintaining control with both hands (i.e., releasing the bar from the palms of the hand).
- 8. Failure to comply with any of the items outlined under "Rules of Performance".

The figure to the right shows a description of supporting the bar on the thighs.



# POR DRILLE FIRE STERMETH SPORT

#### www.usapowerlifting.com

# Weighing In

- Weighing in of the competitors must take place no earlier than two hours before the start
  of the competition for any particular category/categories. All lifters in the
  category/categories must attend the weigh-in, which will be carried out in the presence of
  two or three appointed referees. Weight categories may be combined in a single lifting
  session.
- 2. In Regional, National, and World competitions, if not already done, lots will be drawn to establish the order of weigh-in. The lots drawn also establish the order of lifting throughout the competition when lifters require the same weights for their attempts.
- 3. The weigh-in period will last one-and-a-half hours.
- 4. The weigh-in for each competitor will be carried out in a room with the door closed, with only the competitor, his coach or manager and the two/three referees present. For reason of hygiene, the lifter should wear socks or place a paper towel on the scales platform.
- 5. Lifters may be weighed nude or in underwear which complies with the specifications set out in the appropriate section of the rule book and which does not effectively change the lifter's weight. If a question exists regarding weight of undergarments, a re-weigh-in the nude may be requested. In competitions in which women are competitors, the weigh-in procedure may be altered to ensure that lifters are weighed by officials of the same sex. Additional female officials (not necessarily referees) may be appointed for this purpose. Disabled/Amputee lifters who are competing in bench press championships will have the following additions to their bodyweight:
  - For each below ankle amputation = 1/54 of bodyweight
  - For each below knee amputation = 1/36 of bodyweight
  - For each above knee amputation = 1/18 of bodyweight
  - For each hip disarticulation = 1/9 of bodyweight
  - For lifters with dysfunctional lower limbs that require leg braces or similar devices for walking, the device shall be considered as part of the natural limb and the lifter shall be weighed in wearing the device.
- 6. Each lifter may only be weighed once. Only those whose bodyweight is heavier or lighter than the category limits of the category entered are allowed to return to the scales. They must return to the scales and make weight within the limits of the hour and a half allowed for the weigh-in; otherwise they will be eliminated from the competition. A lifter can only be re-weighed as often as time and orderly progression by lots allows. A lifter may only be weighed outside the time limit of one and a half hours if he presents himself within the time limit, but due to the number of lifters trying to make weight, he is denied the opportunity of mounting the scales. He may then be allowed one re-weigh at the discretion of the referees. The lifter's agreed bodyweight must not be made public until all lifters competing in the particular category/categories have been weighed in.



7. In USAPL local, state, regional, and national championships, a lifter shall be nominated in his normal bodyweight category. However, each lifter will have the option of changing categories up or down from that in which he was originally nominated on the final team nomination form. If the lifter wishes to exercise this option, he must present himself to the Chief Referee at the weigh-in room ten minutes before the commencement of the weighin for his final choice of bodyweight category. If he wishes to move up, the lifter must also report to the Chief Referee of his originally nominated lower category, ten minutes before the commencement of the weigh-in for that category in order to be excused. If a lifter changes categories and the lot draw has already been carried out, then the lifter shall be placed at the top of the draw. The lifter may go up in weight category as long as his qualifying total matches or exceeds the qualifying total for the higher weight class. If the lifter is moving down a weight category or the original qualifying total does not allow the athlete to move up, the lifter must produce irrefutable evidence of a total made in the new category during the preceding twelve months. It is also courteous to let the Chief Referee from one's originally nominated class know of the move as he may not have received the information or he may not have been in the vicinity of the venue at the time.

**Example A** - A lifter nominated at 90kg wishes to lift at 82.5kg. He must present himself to the Chief Referee of the 82.5kg category ten minutes before the commencement of the weigh-in for that category.

**Example B** - A lifter nominated at 90kg wishes to lift at 100kg. He must report to the Chief Referee of the 90kg category ten minutes before the weigh-in commences and state that he wishes to move up into the 100kg category and therefore does not wish to weigh-in. He must then also present himself to the Chief Referee of the 100kg category ten minutes before the commencement of the weigh-in for that category. It is the responsibility of the lifter to know the bodyweight category for which he was originally nominated. A claim that an error had been made on the final nomination form will not be accepted.

In the case where groups are formed (e.g., A, B, and C) in a particular weight class, and the B and C group lift earlier in the day compared to that of the A group, any lifter moving up from his nominated weight category at the Technical Meeting must present himself ten minutes before the scales open for his nominated category and inform the officials of his intentions. Any lifter changing weight categories will be placed in the C group if groups are split into three, or the B group if split into two.

8. Lifters should check squat and bench press rack heights and foot blocks prior to the start of the competition. The rack height sheet must be signed or initialed after it has been checked by the lifter or coach. It is in their interest. A copy of this official document goes to the Jury, Speaker, and Platform Manager.

# POWERLIFTING LID DOING LOSE OTDERNITA SCHOOLE LID DOING LOSE OTDER

#### www.usapowerlifting.com

#### **USAPL Drug Testing Policies**

Competition in USAPL is limited to lifters who have not used any form of strength enhancing drugs or hormones for 36 months prior to the specific meet date, and who have not used prescription diuretics or psychomotor stimulants during the 7 days prior to the specific meet date.

USAPL sanctioned competition must include drug testing using the USAPL recognized testing procedures for drug detection (i.e., urinalysis) and must be evaluated by a USAPL approved laboratory. Reimbursement to the Meet Director includes 15% of drug testing costs on single and double lift meets, and 20% of drug testing costs on full powerlifting meets. Meet Directors who do not test the minimum 10% of the lifters will NOT receive a drug testing reimbursement. They may also be denied future sanctions.

National Meet Directors who do additional drug testing at a National Meet should be eligible for drug testing reimbursement. Meet Directors of IPF meets who have obtained a USAPL sanction in addition to the IPF sanction for the international contest will be covered under USAPL insurance and will be eligible for the drug testing reimbursements.

#### **Notification of Drug Testing During a Competition**

At all USAPL competitions, a "Drug Testing Notification Form" should be signed by the athletes immediately after they are informed they will be drug tested.

#### **Athlete Doping Control Resources**

The USAPL follows the guidelines of the IPF. For a complete set of the IPF/USAPL rules and anti-doping resources for coaches and athletes, please see the IPF website: www.powerlifting-ipf.com.

In addition, it is the policy of the USAPL/IPF that the athlete is responsible for what they put in their body. Several common over-the-counter-medications can cause a positive drug test, resulting in suspension of the lifter. For a complete list of banned substances, please visit www.usantidoping.org. This website also has an interactive online drug reference database in which one can search for a specific brand name of medication to see if it contains a banned substance. In addition, this website provides a hotline athletes and coaches can call if they have specific questions.



# **Order of Competition**

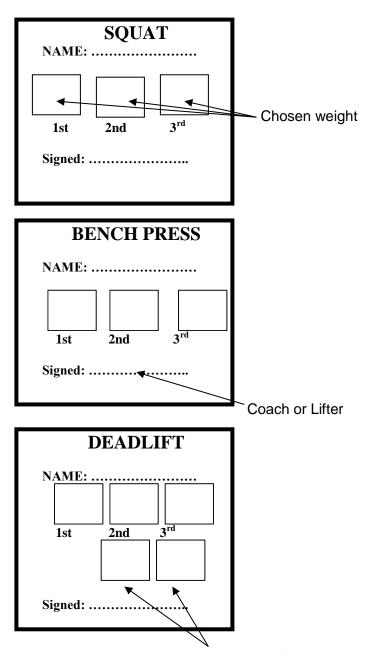
### The Rounds System

(a) At weigh-in, the lifter or his coach must declare an opening attempt for all three lifts. These must be entered on the appropriate first attempt card, signed by the lifter or his coach and retained by the official conducting the weigh-in. The speaker's card (illustrated below) is deemed to be the appropriate first attempt card. The lifter will then be given eleven blank attempt cards for use during the competition. Three are needed for the squat, three for the bench press, and five for the deadlift. Each lift distinguished by using a different colored card. Having made his first attempt at a lift, the lifter or his coach must decide upon the weight required for his second attempt. This weight must be filled in where indicated upon the card and submitted to the competition secretary or other appointed official before the one minute time allowance has elapsed. The same procedure is to be used for the second and third attempts on all three lifts. Responsibility for submitting attempts within the time limit rests solely with the lifter or his coach. Under the round system, the need for numerous marshals is eliminated with the attempt cards being handed directly to the designated official. Examples of attempt cards are illustrated on the following page. Remember that the box for first attempts on the cards in the lifters possession is only to be used for the permitted first attempt change if required. Similarly, the fourth and fifth boxes on the deadlift card are only to be used for the two permitted changes on the third attempt deadlift if required. In single bench press competitions a card similar to that of the deadlift will be used

| SPEAKER'S            | CARD                    |                         |                         |              |          |
|----------------------|-------------------------|-------------------------|-------------------------|--------------|----------|
| Name, Surname:       |                         | Birth date:             |                         |              |          |
| Nation:              |                         | Bodyweight:             |                         | Class:       |          |
| Wilks formula:       |                         | Lot number:             |                         |              |          |
| Signature: li        | fter / coach            |                         |                         |              |          |
| Discipline           | 1 <sup>st</sup> attempt | 2 <sup>nd</sup> attempt | 3 <sup>rd</sup> attempt | Best attempt |          |
| Squat                |                         |                         |                         |              |          |
| Bench<br>press       |                         |                         |                         |              |          |
| Subtotal             |                         |                         |                         |              | Subtotal |
| Deadlift             |                         |                         |                         |              |          |
| Grouping: 1,<br>4, 5 | , 2, 3, Placir          | ng:                     | Wilks points            | s: Total     |          |



# **Attempt Cards:**



For changing 3<sup>rd</sup> attempt

(b) Where 10 or more lifters are competing in a session, groups may be formed consisting of approximately equal numbers of lifters. However, groups must be formed when 15 or more lifters are competing in the same session. A session can be composed of a single bodyweight category or any combination of bodyweight categories at the discretion of the organizer for purpose of presentation. In single lift Bench Press Championships groups of up to twenty may be formed.



- (c) Grouping shall be determined by examining the lifters' best totals achieved at national or international level during the previous twelve months. The lifters with the lowest totals will form the first group to lift with progressively higher totals forming further groups as necessary. Where a lifter has not provided a total for the previous twelve months, then that lifter shall automatically be placed in the first group to lift.
- (d) Each lifter will take his first attempt in the first round, his second attempt in the second round and his third attempt in the third round.
- (e) When a group consists of fewer than 6 lifters, compensatory time allowances shall be added at the end of each round as follows: For 5 lifters add 1 minute; 4 lifters add 2 minutes; 3 lifters add 3 minutes. Three minutes is the maximum allowance permitted at the end of a round. Should a lifter follow himself when the compensatory clock is in operation, 3 minutes is the maximum allowance permitted. For compensatory time where groups are involved, unloading of the bar will take place at the end of the compensatory time, reloaded, then the one minute to begin the attempt.
- (f) The bar must be loaded progressively during each round on the principle of a rising bar. At no time will the weight on the bar be lowered within a round except for errors as described in item (i), and then only at the end of a round.
- (g) Lifting order within each round will be determined by the lifter's choice of weight for that round. In the event of two lifters choosing the same weight, the lifter with the lowest lot number drawn at the weigh-in, will lift first. The same applies to third round deadlift attempts, whereby the weight may be changed twice, subject to the bar not having already been loaded to the lifter's originally chosen weight and the lifter having been called to the bar by the speaker.

Example: Lifter A with lot number 5 puts in 250.0kg

Lifter B with lot number 2 puts in 252.5kg

Lifter A fails with 250.0kg. Can Lifter B drop the weight to 250.0kg to win?

**Answer:** No, the order of lifting is still determined by the lot number.

- (h) If unsuccessful with an attempt, the lifter may not follow himself, but must wait until the next round before he can attempt that weight again.
- (i) If in a round an attempt is unsuccessful due to a wrongly loaded bar, spotter error or equipment failure, the lifter will be granted a further attempt at the correct weight. If the fault is a wrongly loaded bar and the attempt has not actually started, then the lifter shall be given the option of either continuing at that time or taking another attempt at the end of the round. In all other cases, the lifter shall take his extra attempt at the end of the round. If the lifter also happens to be the last lifter in the round, he shall be granted a three minute rest prior to making his attempt, last but one in the round two minutes, last but two in the round one minute. In these cases where lifters are following themselves and given compensatory rest time the bar will be loaded as soon as the new attempt is turned in. The compensatory time will then be added to the usual one minute to begin the attempt. The clock will be started and the lifter will have that time to begin his attempt. Lifters following themselves will have four minutes placed on the clock, during which time the lifter can begin his attempt as soon as he is ready. Lifters last but one in the round will be given three minutes, last but two in the round will be given two minutes, all others will be given the usual one minute to begin the attempt.



- (j) A lifter is permitted one change of weight on the first attempt of each lift. The change of weight may be higher or lower than that originally submitted and the order of lifting in the first round will change accordingly. If he is in the first group, this change may take place at any time up to within three minutes before the start of the first round of that lift. The following groups are accorded a similar privilege up to within three attempts from the end of the previous group's last round of that lift. Prior notice of these deadlines shall be announced by the speaker. If proper notice of these deadlines is not given, then an announcement authorizing such changes shall be made and a lifter may make a change within one minute of such announcement.
- (k) A lifter must submit his second and third attempts within one minute of completing his preceding attempt. The one minute will begin from the time that the lights are activated. If no weight is submitted within the one minute time allowance, the lifter will be granted a 2.5kg increase on his next attempt. Should the lifter have failed his previous attempt and not submitted a weight for a further attempt within the one minute time allowance, then the bar will be loaded to the failed weight.
- (I) Weights submitted for second round attempts on all three lifts cannot be changed. Similarly third round attempts on the squat and bench press cannot be changed. Under this rule once an attempt is turned in, it cannot be withdrawn. The bar shall be loaded to the turned in weight and the clock will be run.
- (m) In the third round of the deadlift, two changes are permitted. The change of the weight may be higher or lower than the lifter's previously submitted third attempt. However, these are only permitted provided that the lifter has not been called to the bar (already loaded to his previously submitted weight) by the speaker.
- (n) In bench press single-lift competition rules in general are the same as for three lift competitions. However, in the third round, two weight changes are permitted and the rules as stated in (m) above for the deadlift apply equally here.
- (o) If a lifting session consists of a single group (i.e., up to a maximum of 14 lifters), an interval of 20 minutes shall be allowed between the lifts. This is to ensure adequate time for warm up and platform organization.
- (p) When two or more groups take part in a session upon a single platform, lifting will be organized on a group repetition basis. No time interval will be allowed between rounds other than that necessary for arranging the platform. For example, if there are two groups taking part in a session, the first group will complete all three rounds of the squat. They will be followed immediately by the second group who will complete their three rounds of squat. The platform will then be set up for the bench press and the first group will complete their three rounds of the bench press. The platform will then be set up for the deadlift and the first group will complete their three rounds of the deadlift, immediately followed by the second group who will similarly complete their three rounds of the deadlift. This system thus eliminates any time waste other than that necessary for arranging the platform between the lifts.

In state and local competitions, it is permissible to forgo the use of attempt cards and verbally indicate second and third attempts to the scorer's table directly.



## RESPONSIBILITIES OF OFFICIALS AT USAPL AND IPF COMPETITIONS

Note: This section contains numerous regulations and standards that do not apply to local and state level USAPL competitions. The shaded boxes below each section make note of these discrepancies.

## The Technical Committee with the cooperation and assistance of the organizer will appoint the following officials:

- (a) Speaker/Announcer; should be either a national or international referee who is able to converse in English and the language of the host nation.
- (b) Technical Secretary; an International Referee preferably able to converse and write in English and that of the host nation.
- (c) Time Keeper (a qualified referee).
- (d) Marshals/Expeditors.
- (e) Scorers.
- (f) Spotters/Loaders. Correct code of dress Meet T-shirt or regular T-shirt uniform in color. Track suit trousers uniform in color. Trainers or sports shoes. Athletic shorts may be worn in hot weather on the ruling of the jury. Additional officials may be appointed as required (e.g., doctors, paramedics etc.).
- (g) Technical Controller (a qualified international referee at International meets).

#### For state and local competitions, the following officials are required:

- Speaker/Announcer
- Time Keeper
- Scorer(s)
- Spotters/Loaders

The responsibilities of these officials are the same as they are for the national and international competition format, however, where applicable, one official may perform multiple duties. For instance, the head referee may also serve as the time keeper.

### Responsibilities of the Officials are:

(a) The speaker is responsible for the efficient running of the competition. He acts as Master of Ceremonies and arranges the attempts chosen by the lifters in an orderly fashion, dictated by weight and, if necessary, lot number. He announces the weight required for the next attempt and the name of the lifter. When the bar is loaded and the platform cleared for lifting, the Chief Referee will indicate the fact to the Speaker. When the Speaker announces that the bar is ready and calls the lifter to the platform, the clock will begin. To clarify: when the Speaker announces that the bar is "ready/loaded", then the lifter is committed to the attempt. Attempts announced by the speaker must be displayed upon the scoreboard erected in a prominent position, with the lifters' names in order of lot number.

At state and local meets, it is often not practical to have a prominent scoreboard visible. In these instances, the speaker must be sure to frequently call out the order of lifters.



(b) The Technical Secretary is responsible for attending the technical meeting prior to the competition. In the absence of the Technical Committee or a member of that committee the Technical Secretary will compile the Jury and Referee schedules from the names of those referees declared available for duty throughout the competition. He will complete the necessary "Duty Referees and Jury Members" lists for the competition and inform referees of categories to which they have been allocated. After the technical meeting when final team nominations have been compiled, the technical secretary will initiate a score sheet, non-itemized equipment check sheet, rack height sheet and order of weighin sheet for each category in the competition, entering the names of all lifters nominated in that category. Lots may also be drawn at this stage to establish weigh-in and lifting order. He will also make out speaker competition cards for every lifter in the category. The above paper work together with an adequate supply of lifter's attempt slips/cards will be placed in the appropriate envelope for each bodyweight category in the competition and handed to the Chief Referee for that category. The technical secretary will attend each weigh-in and advise the duty referees upon procedure and any matters that require attention. He should be an international referee preferably from the host nation and able to deal with any problem that may arise due to language difficulties at the venue. It is the responsibility of the meet director to provide all necessary blank forms and paperwork to enable the technical secretary to carry out his work. A complete dossier on the job description together with all relative paperwork can be obtained from the Technical Committee free of charge available to all Meet Directors.

Technical Secretaries are not necessary at state/local competitions. It is assumed the meet director and/or state chair will assign the officials and their duties.

- (c) The time keeper is responsible for accurately recording the lapse between the announcement that the bar is ready and the lifter starting his attempt. He is also responsible for recording time allowances whenever required (e.g., after an attempt the lifter shall leave the platform within 30 seconds). Once the clock is running for a lifter, it can only be stopped by the completion of a time allowance, by the start of the lift, or at the discretion of the Chief Referee. Consequently, it is of great importance that the lifter or his coach check the height of the squat racks prior to being called, as once the bar is announced as being ready, the clock will be started. Any further adjustments to the racks must be made within the lifter's one minute allowance, unless the lifter has nominated his rack height and this has been incorrectly set by the spotters/loaders. It is therefore essential that the rack height sheet be signed or initialed by the lifter or coach. This is an official document, which should verify in any dispute. The lifter is allowed one minute in which to start his attempt after the Speaker calls the lifter to the bar. If he does not start his attempt within this time allowance, the time keeper will call time and the Chief Referee shall give the audible command "rack" together with a backward movement of the arm. The lift will be declared "no lift" and the attempt forfeited. When the lifter starts the lift within the prescribed time allowance, the clock will be stopped. The definition of the start of an attempt depends upon the particular lift being performed. In the squat and bench press, the start is to coincide with the Chief Referee's commencement signal. Refer to "Referees" item 3. In the deadlift, the start is when the lifter makes a determined attempt to raise the bar.
- (d) Marshals/Expeditors are responsible for collecting the weight of required attempts from the lifters or their coaches and passing the information without delay to the speaker. The lifter is allowed one minute between completing his last attempt and informing the speaker, via the marshal, of the weight required for his next attempt.



- (e) Scorers are responsible for accurately recording the progress of the competition, and on completion, ensuring that the three referees sign the official score sheets, record certificates or any other document requiring signatures. Speaker to make an announcement to this effect before the referees disappear.
- (f) Spotters/loaders are responsible for loading and unloading the bar, adjusting squat racks and benches as required, cleaning the bar or platform at the request of the Chief Referee, and generally ensuring that the platform is well maintained and presents a neat and tidy appearance at all times. At no time shall there be less than two or more than five spotters/loaders on the platform. When the lifter prepares for his attempt, the spotters/loaders may assist him in removing the bar from the racks. They may also assist in replacing the bar after the attempt. However, they shall not touch the lifter or the bar during the actual attempt (i.e., during the period of time that elapses between the commencement and completion signals). The only exception to this rule being that if the lift is in jeopardy and likely to result in injury to the lifter, the spotters/loaders may, either at the request of the Chief Referee or the lifter himself, step in and relieve the lifter of the bar. If the lifter himself is deprived of an otherwise successful attempt by the error of a spotter/loader and through no fault of his own, he shall be awarded another attempt at the discretion of the Referees and Jury at the end of the round.
- (g) The Technical Controller will:
  - a. ensure the lifter that is announced and called is properly attired before proceeding to the platform.
  - b. ensure the preparation/on-deck area is clear to allow unobstructed access for the lifters called to the platform.
  - c. when assigned, assist in marshaling the athletes for the award ceremony.
  - d. be available to assist with the equipment check for his or her assigned session.

Note: The Drug Testing Committee will assign Doping Control personnel for all national meets. The Drug Testing Committee also holds the responsibility for Doping Control Training Seminars at all national competitions.

A Technical Controller is not necessary at state and local competitions. It is assumed the referees will perform this duty.

# POWERLIFTING AMERICA'S CHOICE FOR DRIVE-FORE STREINETH SPORE

#### www.usapowerlifting.com

#### MEET PROTOCOL

- 1. During any competition taking place on a platform or stage, only the lifter and his coach, members of the Jury, officiating referees, spotters/loaders and the Technical Controller will be allowed around the platform or on the stage. During the execution of the lift, only the lifter, spotters/loaders and the referees are permitted to be present on the platform. Coaches shall remain within the designated coaching area as defined by the Jury or Technical Officer in charge. The coaching area must be made in such a way that allows the coach to place himself with a good view to the lifter with the possibility to give instructions and signals to the lifter regarding technical details (e.g., depth in squat). Dress code for Coaches at international events shall be national team tracksuit plus team or IPF approved T-shirt, or sport shorts plus team or IPF approved T-shirt and the coach must adhere to this code failing which on the ruling of the Technical Controller or Jury it may result in the Coach being excluded from the event warm up room and competition surrounds.
- 2. A lifter shall not wrap, adjust his costume or use ammonia within view of the public. The only exception to this rule being that he may adjust his belt.
- 3. In international matches between two lifters or two nations contested in different bodyweight categories, the lifters may alternate irrespective of weight required for the attempts. The lifter requiring the lightest weight in his initial lift shall lift first and thereby set the order for the alternate attempts throughout that particular lift
- 4. The weight of the barbell must always be a multiple of 2.5kg. Unless attempts are made on records, the progression must be at least 2.5kg between all attempts.
  - (a) In an American or World record attempt, the weight of the barbell must be at least 0.5kg in excess of the current record.
  - (b) During the course of competition a lifter may request a record attempt that is not a multiple of 2.5kg. If the attempt is successful, it will be added to both the individual lift and total.
  - (c) Record attempts may be taken on any or all of the lifter's prescribed attempts.
  - (d) A lifter may only take increments of less than 2.5kg for record attempts in the championship in which he is competing (e.g., a Master lifting in an open competition cannot take less than 2.5kg to achieve Master's records).
  - (e) In the event of a weight posted for the following round, which is not a multiple of 2.5kg (or 5lb in a Local or State/Regional competition) to exceed a record, the weight will be reduced to the nearest multiple of 2.5kg or 5lbs, should a fellow competitor have exceeded this weight in the previous round.
    - **Example 1:** The current record is 302.5kg. Lifter A squats 300kg in the first round, then posts 303.5kg. Lifter B squats 305kg in the first round. Lifter A's second attempt now is reduced to 302.5kg.
    - Example 2: The current record is 300kg. Lifter A posts only a 1kg increment (i.e., 301kg) having achieved his first attempt of 300kg in the above scenario. Lifter B squats 305kg in the first round, Lifter A must now take the nearest 2.5kg above (i.e., 302.5kg).

State and local meets often do not have access to kilogram plates. In the event of a weight posted for the following round which is not a multiple of 5lb to exceed a record, the weight will be reduced to the nearest multiple of 5lb, should a fellow competitor have exceeded this weight in the previous round.



5. The Chief Referee will be solely responsible for decisions taken in the case of loading errors or incorrect announcements by the speaker. His decisions will be given to the speaker who will make the appropriate announcement.

#### Examples of Errors in Loading:

- (a) If the bar is loaded to a lighter weight than originally requested and the attempt is successful, the lifter may accept the successful attempt or elect to take the attempt again at the originally requested weight. If the attempt is not successful, the lifter will be granted a further attempt at the originally requested weight. In both the above cases, further attempts may only be taken at the end of the round in which the error occurred.
- (b) If the bar is loaded to a heavier weight than originally requested and the attempt is successful, the lifter will be granted the attempt. However, the weight may be reduced again if required for other lifters. If the attempt is not successful, the lifter will be granted a further attempt at the end of the round in which the error occurred.
- (c) If the loading is not the same on each end of the bar; or any change occurs to the bar or discs during the execution of the lift; or the platform is disarranged, if despite these factors, the lift is successful, the lifter may accept the attempt or elect to take the attempt again. If the successful attempt is not a multiple of 2.5kg, then the lower closest, multiple of 2.5kg will be recorded on the score sheet. If the attempt is unsuccessful, the lifter will be granted a further attempt. Further attempts may only be taken at the end of the round in which the error occurred.
- (d) If the speaker makes a mistake by announcing a weight lighter or heavier than that requested by the lifter. The Chief Referee will make the same decisions as for errors in loading.
- (e) If for any reason it is not possible for the lifter or his coach to remain in the vicinity of the platform in order to follow the progress of the competition and the lifter misses his attempt because the speaker omitted to announce him at the appropriate weight, then the weight will be reduced as necessary and the lifter allowed to take his attempt, but only at the end of the round.
- 6. Three unsuccessful attempts in any lift will automatically eliminate the lifter from the overall competition, but he may still compete for awards on individual lifts if he makes bona fide attempts on each of the lifts (i.e., weights attempted must be within his reasonable capabilities). If this is questionable the Jury will decide.
- 7. Other than initial removal of the bar from the racks, the lifter will not receive any help from the spotters/loaders in positioning himself for an attempt.
- 8. On the completion of an attempt, a lifter shall leave the platform within 30 seconds; failure to comply with this rule may result in disqualification of the attempt at the discretion of the referees. This rule was designed for lifters who may have received some injury during the course of the lift, or perhaps the less able bodied (e.g., the blind lifter).
- 9. If, during warm up or competition, a lifter suffers injury or in any other way exhibits signs of a condition which may unduly or significantly jeopardize the competitor's health and well being, the official doctor has the right to examination. If the doctor considers it inadvisable for the lifter to continue, he may, in consultation with the Jury, insist upon the lifter retiring from the competition. The team manager or coach must be officially informed of such a decision. To avoid contamination a solution of one part household bleach to 10 parts water is recommended to clean blood or tissue from the bar or platform and in the warm-up area should "accidents" occur.
- 10. Any lifter or coach, who by reason of his misconduct upon or near the competition platform is likely to discredit the sport, shall be officially warned. If the misconduct continues, the Jury, or Referees in the absence of the Jury, may disqualify the lifter or coach and order the lifter or coach to leave the venue. The team manager must be officially informed of both warning and disqualification.



- 11. The Jury and Referees may by a majority decision immediately disqualify a lifter or official if they are of the opinion that any misconduct is serious enough to warrant immediate disqualification rather than an official warning. The team manager must be informed of the disqualification.
- 12. In international competition, all appeals against referee's decisions, complaints regarding the progress of the competition or against the behavior of any person or persons taking part in the competition must be made to the Jury. The Jury may require the appeal to be made in writing. The appeal or complaint must be lodged with the Chairman of the Jury by the team manager, coach or in his absence, by the lifter. This must be done immediately following the action upon which the appeal or complaint is based. It will not be considered unless these terms are met.
- 13. If deemed necessary, the Jury may temporarily suspend the progress of the competition and retire to consider its verdict. After due consideration and upon reaching a unanimous verdict, the Jury will return and the Chairman will inform the complainant of its decision. The Jury's verdict will be considered final and there will be no right of appeal to any other body. Upon recommencement of the competition which has been suspended, the next lifter shall be given three minutes in which to commence his lift. In the event of a complaint being made against a lifting member or official of an opposing team, the written complaint shall be accompanied by the cash sum of Euro 75 (\$100.00 USD) or its equivalent in any currency. Should the Jury in its verdict consider that the complaint is of a frivolous or mischievous nature, then the whole or any portion of the sum may be retained and donated to the IPF at the discretion of the Jury.
- 14. The coach is forbidden to slap or strike a lifter in front of the audience and/or media.

# POWERLIFTING AMERICA'S CHOICE FOR DRUG-FREE STRENGTH SPORT

#### www.usapowerlifting.com

### **REFEREES**

### **Referee Responsibilities and Protocol**

- 1. The referees shall be three in number, the Chief Referee or Center Referee and two side referees. Their International Referee Cards should be in date, and that of the Technical Controller, and placed on the Jury Table.
- 2. The Chief Referee is responsible for giving the necessary signals for all three lifts.
- 3. Signals required for the three lifts are as follows:

| Lift   | Commencement  | Completion   |
|--|---|--|
| Squat  | A visual signal consisting of<br>a downward movement of<br>the arm together with the<br>audible command "squat"   | A visual signal consisting of<br>a backward movement of<br>the arm together with the<br>audible command "rack" |
| Bench Press  | A visual signal consisting of a downward movement of the arm together with the audible command "start".  During: The audible command "Press" after motionless at the chest. | A visual signal consisting of<br>a backward movement of<br>the arm together with the<br>audible command "rack" |
| Deadlift   | No signal required  | A visual signal consisting of<br>a downward movement of<br>the arm together with the<br>audible command "down" |
| When a lifter fails to complete a squat or a bench press, the command is "rack." |   |  |

- 4. Once the bar has been replaced in the racks or on the platform at the completion of the lift, the referees will announce their decisions by means of the lights. A white light is given for a "good lift" and a red light for "no lift". The cards will then be raised to indicate the reason for the "no lift".
- 5. The three referees may seat themselves in what they consider to be the best viewing positions around the platform for each of the three lifts. However, the Chief Referee must always bear in mind the need to be visible to the lifter performing the squat or deadlift, and the side referees should always bear in mind the need to be visible to the Chief Referee so that he can observe their raised arms.



- 6. Before the contest, the three referees shall jointly ascertain that:
  - (a) The platform and competition equipment comply in all respects with the rules. Bars and discs are checked for weight discrepancies and defective equipment discarded. A second bar and collars should be readied and put aside in case of damage to the original bar or collars.
  - (b) The scales work correctly and are accurate and currently certified ("current" to mean within the past 12 months).
  - (c) The lifters weigh in within the limits of weight and time for their bodyweight category.
  - (d) The lifter's personal equipment has been inspected to comply with the rules in all respects. It is the duty of the lifter to ensure that all items he wishes to wear on the platform have passed the scrutiny of the examining referees. Lifters discovered wearing or using apparel that has not been checked in may be subject to penalty (e.g., disqualification of the last attempt).
- 7. During the contest the three referees must jointly ascertain that:
  - (a) The weight of the loaded bar agrees with the weight announced by the speaker. Referees may be issued with loading charts for this purpose. It is their joint responsibility.
  - (b) On the platform the lifter's personal equipment complies with the rules. If any referee has reason to doubt a lifter's integrity in this respect he must after completion of the lift, inform the Chief Referee of his suspicions. The president of the Jury may then examine the lifter's personal equipment. If the lifter is found to be wearing or using any illegal item other than that which may have inadvertently been passed in error by the examining referees, the lifter shall be immediately disqualified from the competition. If wearing any illegal item passed in error by the examining referees, and the lift in which the discovery was made is successful, the lift will be rejected and then the lifter will be granted a new attempt (having removed the illegal item) at the end of the round. Should a Technical Controller be in evidence, the lifter's attire will be scrutinized before he/she is allowed onto the platform.
- 8. Prior to the commencement of the Squat and Bench Press, side referees will raise their arms and keep them raised until the lifter is in the correct position to begin the lift. If there is a majority opinion among the referees that a fault exists, the Chief Referee will not give the signal to commence the lift. The lifter has the remainder of his unexpired time allowance in which to correct the position of the bar or his stance in order to receive the commencement signal. Once a lift has commenced, the side referees will not call attention to faults during the execution of the lift.
- Referees shall abstain from commentary and not receive any document or verbal account concerning the progress of the competition. Therefore, it is essential that the lot number of each lifter accompanies his name on the scoreboard so that the referees can follow the order of lifting.
- 10. A referee shall not attempt to influence the decisions of the other referees.
- 11. The Chief Referee may consult with the side referees, the Jury or any other official as necessary in order to expedite the competition.
- 12. At his discretion, the Chief Referee may order that the bar and/or platform be cleaned. If the lifter or coach request the bar and/or platform to be cleaned, the request must be made via the Chief Referee not the spotters/loaders. In the final round of the deadlift the bar must be cleaned before every attempt and in any of the other two rounds, should the coach or lifter desire.
- 13. After the competition, the three referees shall sign the official score sheets, record certificates or any other documents requiring a signature.
- 14. In International Competition, referees will be selected by the Technical Committee and must have proved their competence at International or National Championships.



- 15. In International Competition two referees of the same nationality cannot be selected to adjudicate the same category in a contest of more than two nations. If a category consists of more than one group, all groups should have the same referees. If a change of referees is necessary the change should be made between the disciplines, so that all lifters have the same referees in the same discipline.
- 16. The selection of a referee to act as Chief Referee in one category does not preclude his selection as side referee in another category.
- 17. At World Championships, or any other championships where attempts may be made on world records, only IPF Category 1 or Category 2 referees adjudicate. Each nation may nominate a maximum of three referees to serve at the World Championships, plus extra Category One referees for Jury duty, if there is an insufficient number. All nominated referees attending a championship must be available for at least two days.
- 18. At National and World Championships, referees and members of the Jury will be uniformly dressed as follows:

Men (Winter): Dark blue blazer with appropriate IPF badge on left breast, grey

trousers with a white shirt and appropriate IPF tie.

Men (Summer): Grey trousers with a white shirt and appropriate IPF tie.

Women (Winter): Dark blue blazer with appropriate IPF badge on left breast, grey

skirt or trousers and a white blouse or shirt and appropriate

scarf/tie.

Women (Summer): Grey skirt or trousers and a white blouse or shirt.

Note: IPF badges and scarf/ties are red for Category I referees and blue for Category II referees. The Jury shall determine whether winter or summer dress will be worn. Dress/day wear shoes must be worn. Athletic shoes, "trainers" and sandals are not allowed.

At state and local competitions, the referee dress code is khaki slacks and a USAPL polo shirt. Referees may also follow national and world championship dress codes if they choose.

# U.S.A. POWERLIFTING AMERICA'S CHOICE FOR DRIJE-18FF STEPROTH SPORT

#### www.usapowerlifting.com

### **USAPL** Referee Qualifications, Certifications, and Testing Procedures

#### **USAPL State Referee**

State officiating tests are administered by the USAPL State Chairperson, upon request. They are evaluated by the appointed member of the Referee's Committee. Requirements for taking the state referee test are:

- 1. Candidates must be a minimum of 18 years of age. Candidates must be current members of USAPL. Registration cards must be presented to the State Chairperson prior to test administration.
- 2. Candidates must have approval of their State Chair to take the test.
- 3. Candidates must be actively involved in the sport of powerlifting for a minimum time period of one year in one of the following capacities: athlete, coach, meet director, or scoring table official.
- 4. Candidates must pass the written and practical sections of the state referee's test. A minimum score of 90% is required on each section.
- 5. When necessary, re-test arrangements may be made after a minimum of six weeks following the previous test date.

#### **USAPL National Referee**

National officiating tests are administered at all National Championships. These examinations may also be given at Regional or State Championships at the discretion of the Chair of the Referee's Committee and the approval of the USAPL President. Requirements for taking the National Referee test are:

- 1. Candidates must be a minimum of 20 years of age.
- 2. Candidates must be current members of USAPL. Registration cards must be presented to the State Chairperson prior to test administration.
- 3. Candidates must have approval of their State Chair and the Technical /Referee Committee to take the test.
- 4. Candidates must be a State Referee for two or more years before taking the national referee's test.
- 5. Candidate must have officiated at a minimum of six (6) powerlifting meets in the position of platform referee. Included in the six meets will be two sessions as Chief Referee. By "officiating" it is meant to be a full session of a powerlifting meet (i.e., a three-lift contest).
- 6. Candidates must be actively involved in the sport of powerlifting for a minimum time period of three years in one of the following capacities: athlete, coach, meet director, or scoring table official.
- 7. A résumé of the candidates work should be mailed to the Chair of the Referee's Committee at least one month prior to the test date.
- 8. Candidates must pass the written and practical sections of the national referee's test. A minimum score of 90% is required on each section. These tests are evaluated by the appointed member of the Technical/Referee Committee.
- 9. When necessary, re-test arrangements may be made after a minimum of six weeks following the previous test date.

Note: National referees must make themselves available for judging at least 4 National Meets over a 4 year period. Failure to do so will result in suspension of the referee's credentials. Referee credit is given for the following assignments: Chief Referee, Side Referee, Jury, Technical Controller, Expeditor, Scoring, Weigh-in and Equipment Check.



#### **IPF** Referee

- 1. <u>Category II</u>: The qualifications for an IPF Category II referee are as follows:
  - (a) A National Referee of at least two years standing, having officiated in the position as a referee with a minimum of four National Powerlifting Championships (including two as Chief Referee) within any four year period.
  - (b) Must be recommended by National Federation.
  - (c) Must take the Category II written and practical examination at a World Championship, Continental Championship, or Regional Championship.
  - (d) Must achieve a passing score of 90 percent or more on both written and practical examinations.
- 2. Category I: Qualifications for an IPF Category I Referee are as follows:
  - (a) Must be a Category II referee in good standing for a period of at least 4 years.
  - (b) Must have adjudicated at least 4 International Championships, (excluding World Bench Press Championships).
  - (c) Must take Category I practical examination at any World Championship (excluding the World Bench Press Championship), Continental Championship, Regional Games or International Tournament.
  - (d) Must adjudicate at least 75 attempts, 35 of which must be squats, while serving as Chief Referee. First round attempts by lifters will not be counted.
  - (e) The candidate will also be credited with 25 points / marks, and observed for competence by the examiner(s) during gear check, weigh-in and while seated on the platform. A deduction of 0.5, (half a point/mark) will be made for any error that may contravene the technical rules. The examiner will be a member of the IPF Technical Committee or an Official appointed by the IPF Technical Committee and Referee Registrar.
  - (f) The candidate must score at least 90 percent on his total examination. This includes the 75 points on his decisions made on the platform as compared with those of the Jury members and not those of his fellow platform referees. The other 25 points coming from his decisions and performance of the necessary duties (i.e., gear check, weigh-in, and platform control).
  - (g) Must be nominated by his National Federation to the Chairman of the Technical Committee and Referee Registrar three months prior to his examination. Basis for nomination should be as follows:
    - i. Candidate's competence as a referee.
    - ii. Priority ranking as a Category II.
    - iii. Availability to referee at future international events.
    - iv. Knowledge of English language.
  - (h) A requirement of the Category I candidate is that he/she is able to converse in English to a standard that will allow complete comprehension in disputes, particularly when asked to partake in jury duty. In this respect, the examiners will decide the proficiency of the candidate.
- 3. The selection of a candidate for examination by the IPF will be subject to the following criteria:
  - (a) The number of nominations received
  - (b) The number of examination positions available
  - (c) The current requirements for Category I referees within the various nations



#### 4. IPF Testing Procedures are as follows:

#### (a) Category II

A written examination will be given only after a complete and comprehensive rules clinic has been conducted under the direction of an approved Category 1 referee who has been appointed as Chief Examiner by the IPF Technical Committee and Referee Registrar.

A practical examination will be given after the written examination during the competition; the candidate will be side referee and will adjudicate a total of 100 attempts, 40 of which must be squats. The candidate must be scrutinized by at least one Category 1 Referee and score at least 90 percent on all his decisions when compared with a majority of the scrutinizing referees. Adjudication will begin with the first round attempts. The written and practical Category II examination will be held only in conjunction with international or regional powerlifting championships.

#### (b) Category I

A practical examination will be given to a candidate at any World Championship (excluding the World Bench Press Championships), Continental Championship, Regional Games or International Tournament. The candidate will be scrutinized by the Jury. The candidate must score at least 90 percent on all his decisions when compared with a majority of the scrutinizing Jury members, this includes the candidates observed competence in handling all other duties, such as equipment check examinations and weigh-in procedures. The first round of attempts will not be counted. Adjudication will begin with the second round attempts.

- 5. In the event of a nation not having active Category I referees, the IPF Technical Committee and Referee Registrar may appoint a Category II referee to administer and monitor the Category II written examinations.
- 6. The examination fee shall be paid to the Chief Examiner before the examination. All examination score sheets shall be marked by the scrutinizing referee(s). When marking is complete, the candidate shall be informed of the results. Marked score sheets shall be sent to the Referee's Registrar. Examination fees to the IPF Treasurer.
- 7. After receiving the examination results, the Referee Registrar will inform the candidates Federation's National Secretary of the results and forward the appropriate credentials to the candidate.
- A candidate taking a practical examination will be scrutinized by the Jury (for Category I)
  or the appointed scrutinizing referee(s) (for Category II) to determine his success or
  failure.
- 9. Upon passing the examination, a referee's date of promotion shall be the date of the examination.
- 10. Candidates who fail the examination must wait at least six months before taking the examination again.



#### 11. IPF Registration:

- (a) All referees must re-register with the IPF in order to maintain their current qualifications and at an acceptable standard.
- (b) Re-registration shall take place on the first of January in each Olympic year.
- (c) A referee's national federation is responsible for sending the necessary 50 Euro registration fee to the IPF Treasurer and a resume of his international and national experience during the previous registration period to the IPF Referee Registrar.
- (d) A referee who has been inactive for a four-year period or who fails to re-register will forfeit his credentials. Then need to retake examinations.
- (e) A card which is issued within the twelve months prior to the first of January in each Olympic year need not be renewed until the first of January the following Olympic year.
- 12. The IPF Referee Registrar shall provide each national federation with :
  - (a) A current list of accredited referees. Updated annually.
  - (b) A list of referees who need to re-register in order to remain accredited.
- 13. International Referees, both Category I and II, must have refereed a minimum of two International and two National Powerlifting Championships during the previous four year period between Olympic years in order to be acceptable for re-registration. One National Bench Press Championships is allowed. One unequipped/raw competition is allowed for re-registrations.

## U.S.A. POWERLIFTING AMERICA'S CHOICE FOR DRUG-FORE STRENGTH SPORT

#### www.usapowerlifting.com

## JURY AND TECHNICAL COMMITTEE FOR NATIONAL AND INTERNATIONAL COMPETITIONS

#### Jury

- 1. At National, World, and Continental Championships, a Jury will be appointed to preside over each lifting session.
- 2. The Jury shall consist of three or five Category 1 referees. In the absence of a member of the Technical Committee, the most senior member of the three or five shall be designated President of the Jury. The five man jury can be installed only at the World Games or Men's and Women's Open Championships in Powerlifting.
- 3. In International Competitions, the members of the Jury shall all be from different nations with the exception of the IPF President and the Chairman of the Technical Committee.
- 4. The function of the Jury is to ensure that the technical rules are correctly applied.
- 5. During the competition the Jury may, by a majority vote, replace any referee whose decisions in its opinion, prove him to be incompetent. The referee concerned must have received a warning prior to any action of dismissal.
- 6. The impartiality of referees cannot be doubted, but a mistake in refereeing can be committed in good faith. In such a case, the referee shall be allowed to give his explanation for making the decision which is the subject of his warning.
- 7. If a protest is made to the Jury against a referee, then the referee may be informed of the protest. The Jury should not put unnecessary stress on platform referees.
- 8. If a serious mistake occurs in the refereeing which is contrary to the technical rules, the Jury may take appropriate action to correct the mistake. They may at their discretion, grant the lifter a further attempt.
- 9. Only in extreme circumstances when there has been an obvious or blatant mistake in the refereeing will the Jury in consultation with the referees, by unanimous jury vote, reverse the decision. Only 2-to-1 referees' decisions can be considered by the jury.
- 10. The members of the Jury will be positioned to ensure an unimpeded view of the competition.
- 11. Before each competition, the President of the Jury must satisfy himself that the members of the Jury have a complete knowledge of their role and any new regulations that amend or supplement those contained in the current edition of the handbook.
- 12. The selection of lifters for drug testing shall always be made by the Doping Commission.
- 13. If music accompanies the lifting, the Jury will determine the volume. The music will terminate when the lifter takes the weight of the bar in the squat and bench press or begins the pull in the deadlift.
- 14. The referees' cards will be signed at the completion of the weight class.

At all USAPL events with a jury present, the Jury is required to use the "USAPL Jury Decision Sheet" to document the reasons for:

- granting a new attempt
- · overturning the decision of platform referees
- · replacing a referee
- disqualification/removal of lifter or coach

The jury decision sheet will be a part of the Technical Secretary's forms and will be returned to the UASPL office with the official score sheets and a copy provided to the Referee Committee.

Note: A copy of the USAPL Jury Decision Sheet can be found in the Appendix.



#### **Technical Committee**

- 1. Will consist of a Chairman (who shall be a Category I referee elected by the General Assembly in international competitions), up to ten members from various regions and/or nations appointed by the Executive Committee in consultation with the Chairman of the Technical Committee, and a coach/lifter representative.
- 2. Will be entrusted with the examination of all requirements and proposals of a technical nature submitted by the affiliated federations.
- 3. Decisions are subject to approval of the USAPL Executive Committee and/or IPF Congress for international competitions.
- 4. Appoints the Chief Referee, side referees and the jury for the Championships.
- 5. Trains and instructs referees who have not yet reached the national or international level and re-examines those who have already reached that level.
- 6. Informs the USAPL Referee Committee Chair and/or the IPF General Assembly, President and General Secretary via the Referee Registrar as to which referees are eligible to referee after examination or re-examination.
- 7. Organizes courses for referees before any major competition such as the National or World Championships. The expense involved in organizing such courses or clinics must be borne by the organizing federation.
- 8. Makes proposals to the USAPL Executive Committee or the IPF General Assembly for the withdrawal of an international referee's card when it deems such action necessary.
- 9. Publishes via the Executive, material of a technical nature that deals with training methods and performance of competition lifts.

10.

- (a) Will be responsible for inspecting all competition and personal equipment as defined in the handbook. Also equipment that has been submitted by various manufacturers for the sole purpose of being able to use the words "IPF Approved" in their commercial advertisements. If the item or items submitted meet all current IPF rules and regulations, and the IPF Executive Committee agree with the decision of the Technical Committee, a fee for each item shall be levied by the IPF Executive and a certificate of approval will be issued by the Technical Committee.
- (b) At the end of each year, a renewal fee for each item as levied by the IPF Executive must be submitted to the IPF for purposes of re-certification of approval. If the design has been changed, the item must be submitted to the Technical Committee for inspection and re-certification.
- (c) If, at any time after the certificate of approval has been issued, the manufacturer changes the design of the competition or personal equipment that was previously submitted for approval and it no longer meets current IPF rules and regulations, the IPF shall withdraw approval. The IPF will not issue another certificate until changes in design have been corrected and the item or items submitted to the Technical Committee for inspection.

# OU.S.A. POWERLIFTING AMERICA'S CHOICE FOR DRUG-FREE STRENGTH SPORT

#### www.usapowerlifting.com

#### RECORDS

#### **American Records**

- 1. Certification (see American Record Application Form, www.usapowerlifting.com) of the following is required for the recognition of an American record:
  - (a) Record-setting lift: the official American Record Application Form must be filled out completely by the athlete and the Record's Processor/Official(s) and signed by each of the necessary officials as listed on the form.
  - (b) Meet sanction: a copy of the meet sanction must accompany the record application.
  - (c) Accuracy of scales used in the meet: a copy of the scale certification must accompany the record application. Meet scale must have been certified within twelve months prior to the contest date.
  - (d) Contest results: a copy of the contest results must accompany the record application.
  - (e) Age group records (i.e., Master, Teen, Junior, and Collegiate) refer to Item 11.
  - (f) Collegiate records refer to Items 11 & 12.
- 2. The American record attempt must exceed the existing listed record by a minimum of 0.5kg (or 1.1lb).
- 3. American records may be attempted in any sanctioned USAPL or IPF competition where the appropriate officials are in the refereeing positions, where the scale has the proper certification, and where testing for drug usage is available. Three national/international referees are necessary for adjudicating an American Record attempt.
- 4. Setting of American records:
  - (a) Three-lift American records must be set in full powerlifting meets.
  - (b) Single-lift American records may be set in single-lift, two-lift or full powerlifting meets. To receive credit for a single-lift American record the lifter must register a total.
- 5. A lifter successful in setting an Open American Record must be drug tested to be credited with the record. This includes all geared and raw Open American Records.
- 6. USAPL policy is that all American Records require drug testing. A discretionary exception to this policy has been adopted by the National Governing Body, effective June 17, 1996. American Records established in the Teen, Junior, Collegiate, and Masters Divisions will be drug tested at the combined discretion of three officials: The Meet Director, the Head Referee in charge, and the USAPL President. In the absence of the President, the third official will be selected in the following order: 1) the Drug Testing Officer, 2) the USAPL State Chair, and 3) another referee adjudicating the competition. All of the aforementioned official signatures of these officials at the appropriate place on the record form will constitute a waiver of the drug testing requirements for this particular American Record Application. If any of the Officials mentioned here do not agree that a waiver should be granted, then drug testing requirement must be fulfilled.
- 7. Small discs may be added to the load to increase the actual weight of the American record attempt. Discs smaller than 1.25kg (2.5lb) may be used on any American record attempt. When discs smaller than the 1.25kg are used for the first, second, or third attempt in any event, the exact weight on the bar will be counted for the record lift, the meet total and the meet results.
- 8. American record attempts may take place on any of the three attempts, regardless of the degree of success or the amount of weight used on previous attempts.
- 9. Immediately after successful completion of an American Record, the lifter will be available for inspection by the three National/International Referees to assure legality of the lifting attire and equipment.
- For American records set within age constraints (Master, Teen, Junior, Collegiate), a copy of the lifter's birth certificate (or a copy of a government-issued I.D.) must be part of the record package.



- 11. For American records set within the Collegiate category, in addition to the certification requirements of number one as listed above, a notarized letter from the University/College Registrar indicating that the lifter is/was, during the meet date, a full-time student and in good standing with that institution must also be sent to the National Office. Collegiate records may not be considered for students enrolled in Vocational or Trade Schools.
- 12. It will be the athlete's responsibility to ensure that his or her American Record Package is complete, submitted correctly, and forwarded to the National Office. The complete Record Application Package must be sent to the Record Registrar and/or National Office within 30 days of the competition date.
- 13. In the event of two lifters breaking either a current individual lift or total record with the same weight, the lighter lifter will be declared the new record-holder. If both lifters were of identical weight at the weigh-in, the lifter setting the record first will be declared the record holder. If two lifters in different meets held on the same day achieve the identical new record, the record will go to the lighter lifter. In the case of equal body weights, both lifters will hold the record.
- 14. American Record Applications are not required to be submitted for records broken at a National Championship. The lifter must present themselves to the Technical Secretary and/or Doping Control Officer to get credit for the record. The records will be taken from meet results. Proof of age for age category records (per Item 11) and/or full-time student status for Collegiate records (per Item 12) will still be required to be submitted by the athlete to the Records Registrar and/or National Office within 30 days for the record to be valid.

#### **National Meet Records**

- National Meet records may only be set in National Championships sanctioned by USAPL. National Meet records can only be set in increments of 2.5kg (5.5lb). Lifters will not be allowed to add 0.25kg and 0.5kg plates for the sole purpose of breaking a National Meet record. However, the lifter may add 0.25kg and 0.5kg plates for American record attempts at a National Championship.
- The National Meet record attempt must be judged by three National/International Referees. Immediately after successful completion of an Open National record, the lifter must be available for inspection by the three National/International Referees to assure legality of the lifting attire and equipment.
- 3. A lifter successful in setting a National Meet record may be selected for Doping Control. The lifter must pass the Drug Testing Procedure in order to maintain the record.
- 4. In the event of two lifters breaking either a current individual lift or total record with the same weight, the lighter lifter will be declared the new record-holder. If both lifters were of identical weight at the weigh-in, the lifter setting the record first will be declared the record holder.
- 5. A Records Processor should be in charge of handling the update of all National Meet Records during the National Championships. A list of the new National Meet records, lifter information, scale certification, meet sanction certification, age certification when necessary, and full-time student in good-standing certification, when necessary, will be sent to the National Office within 30 days of the competition date.

# POWERLIFTING AMERICA'S CHOICE FOR DRILLG-FIRE STRENGTH SPORT

#### www.usapowerlifting.com

#### **State Records**

- 1. The individual state records should be maintained by the State Chair or by a Record Keeper assigned by the State Chair.
- 2. State Records may be set under all circumstances in which an American record is possible as well as in the following competitive situations:
  - (a) During sanctioned USAPL three-lift, two-lift or single-lift meets held in that state and judged by certified State, National, or International referees.
  - (b) During USAPL sanctioned National Championships judged by National or International referees.
  - (c) During USAPL Sanctioned Regional Championships judged by certified State, National, or International referees.
- 3. In order to set a state record, the lifter must be registered with USAPL in that state. This registration is evidenced by the lifter's mailing address on the USAPL registration card.

#### World and International Records

#### **International Competitions**

- 1. World and international records may only be made at the above named. That is, championships sanctioned and recognized by the IPF. World and international records will be accepted without weighing the barbell or the lifter, provided that the lifter had weighed in correctly before the competition and that the referees or the Technical Committee had checked the weight of the barbell and the discs before the competition. Men's 50-59 records exceeding those gained in the 40-49 age group will be included in the 40-49 category. Men's 60-69 records exceeding those gained in the 50-59 age group will be included in the 50-59 category. Women 50-59 records exceeding those gained in the 40-49 age group will be included in the 40-49 category. Women's 60+ records exceeding those gained in the 50-59 age group will be included in the 50-59 category. Likewise Sub-Junior 14/18 records exceeding those gained in the Junior 19-23 age group will be included in this group.
- 2. Requirements for recognition of a world and international record are as follows:
  - (a) The international competition must be held under the sanction of the IPF.
  - (b) Each of the adjudicating referees must hold a current IPF international referee's card and be a member of a national federation affiliated to the IPF. There must be a three member Jury.
  - (c) The good faith and competence of referees of all member nations is beyond dispute. World records can only be accepted if drug testing was carried out on the lifter immediately following the competition for his bodyweight category and in accordance with IPF WADA drug testing protocol. The result of the analysis must be negative and must be forwarded to the IPF President within 3 months beginning from the date of the competition. In accordance with the IPF Anti-Doping Rules, Master lifters (except Master 1) will not be mandatory drug tested should they make a Master's record claim, but may be subjected to random testing. Should an Open or a Master 1 record be claimed by a Master lifter, then mandatory testing will apply.
  - (d) Only bars and discs and racks that are listed on the IPF Approved List of apparel and equipment for use at IPF sanctioned competition, as current at the time, may be used in the setting of world and international records.
  - (e) Records on individual lifts must be accompanied by a total of the three lifts. Single-lift bench press records made at a three-lift (i.e., powerlifting) event do not need to be accompanied by a total but bona fide attempts must be made both on squat and deadlift.



- (f) In the event two (2) lifters request the same weight for a new record, and if the first lifter by lot number succeeds, the second lifter must add 0.5kg to his/her attempt to claim the record. Where the question is of the record in total, the record holder is determined in accordance with item (1d) on page 4 under GENERAL RULES OF POWERLIFTING.
- (g) New records are only valid if they exceed the previous record by at least 0.5kg.
- (h) All records broken under the same conditions as those listed above shall be recognized and registered.
- 3. World single-lift bench press records may be made at any of the forenamed championships known as single lift or as in (a) below. The same criterion applies to that of all world powerlifting records.
  - (a) Should a lifter exceed the single lift bench press record whilst lifting in a three-lift powerlifting contest, he may claim the single-lift bench press record if bona fide attempts are made on both squat and deadlift.
  - (b) Should a lifter in a single lift bench press contest exceed the three-lift powerlifting record he cannot claim the three-lift powerlifting record.



### **APPENDIX**



Agree/Disagree (ref)

#### www.usapowerlifting.com

#### USAPL Jury Decision Sheet Location: \_\_\_ Name of Competition: Meet director: Date: Name of Athlete/Coach/Official filing the protest: \_\_\_ Event: Squat Bench Deadlift (circle one) Attempt: 1 2 3 (circle one) Nature of protest or reason for jury action (Note: the jury may act to correct a mistake even if no protest is filed.) Referees' Decisions: failure card \_\_\_\_white / red Chief:\_\_\_ Side:\_ failure card 3 \_\_\_\_\_white / red 3 failure card Side:\_\_\_ Majority Decision and Rationale: Name Signature Agree/Disagree (jury) Agree/Disagree (jury) Agree/Disagree (jury) Agree/Disagree (ref) Agree/Disagree (ref)

(Use reverse side for additional comments if necessary)

Affected Athletes/Coaches/Managers/Officials notified of this decision: yes / no (circle one)