Annual of the 2013 Southern Baptist Convention

One Hundred Fifty-Sixth Session One Hundred Sixty-Eighth Year

> Houston, Texas June 11–12, 2013

FUTURE SBC ANNUAL MEETING SITES

Baltimore, Maryland – June 10–11, 2014 Columbus, Ohio – June 16–17, 2015 St. Louis, Missouri – June 14–15, 2016 Phoenix, Arizona – June 13–14, 2017 Dallas, Texas – June 12–13, 2018

Prepared and distributed by
EXECUTIVE COMMITTEE, SOUTHERN BAPTIST CONVENTION
FRANK S. PAGE, President and Chief Executive Officer
901 Commerce Street
Nashville, TN 37203

Reviewed by JOHN L. YEATS, Recording Secretary, Southern Baptist Convention

Copyright 2013 by the Executive Committee of the Southern Baptist Convention. All rights reserved. The contents of this book may not be reproduced in any form in whole or in part without the consent of the copyright holder except for uses which are permitted under federal copyright law.

Table of Contents

PART 1-LEGAL AUTHORITIES, BUSINESS PROCEDURES,
AND STATEMENT OF FAITH
Charter, Southern Baptist Convention6
Constitution6
Bylaws
Business and Financial Plan23
Organization Manual31
Legal Names and Current Addresses of Corporations Related to the SBC42
The Baptist Faith and Message
PART 2-PROCEEDINGS, 156th Session, 168th Year
Proceedings of the Convention
Registration of Messengers by State
President Fred Luter, Jr.'s Address 102
Daniel Akin's Convention Message 108
PART 3-MINISTRY REPORTS to the SOUTHERN BAPTIST CONVENTION
Executive Committee
Southern Baptist Foundation
•
General Boards: GuideStone Financial Resources149
International Mission Board
LifeWay Christian Resources
North American Mission Board177
Institutions:
Seminary Comparative Data186
Golden Gate Seminary190
Midwestern Seminary195
New Orleans Seminary199
Southeastern Seminary207
Southern Seminary210
Southwestern Seminary215
Seminary Extension (supplement to report of seminaries)220
Southern Baptist Historical Library and Archives221
Commission:
The Ethics and Religious Liberty Commission224
Auxiliary Organization:
Woman's Missionary Union231
PART 4-FINANCIAL STATEMENTS of ENTITIES RELATED to the
SOUTHERN BAPTIST CONVENTION239
PART 5-ELECTED OFFICERS, DIRECTORS and TRUSTEES, and COMMITTEES
Convention Officers422
Directors and Trustees of Convention Entities
Standing Committee440
Committee on Nominations441
PART 6-DIRECTORIES of CORPORATIONS RELATED to the
SOUTHERN BAPTIST CONVENTION443
PART 7-DIRECTORIES of STATE CONVENTIONS489
PART 8-HISTORICAL TABLE517
INDEX TO PROCEEDINGS, 2013 CONVENTION522

Part 1

Legal Authorities, Business Procedures, and Statement of Faith

Charter

page 6

Constitution

page 6

Bylaws

page 10

Business and Financial Plan

page 23

Organization Manual

page 31

Legal Names and Addresses

page 42

The Baptist Faith and Message

page 43

Charter

An Act

To Incorporate ... the Southern Baptist Convention

Be it enacted by the Senate and House of Representatives of the State of Georgia in General Assembly met, and it is hereby enacted by the authority of the same, that from and after the passing of this act ... that William B. Johnson, Wilson Lumpkin, James B. Taylor, A. Docrey, R. B. C. Howell and others their associates and successors be and they are hereby Incorporated and made a body politic by the name and style of the Southern Baptist Convention with authority to receive hold possess retain and dispose of property either real or personal to sue and be sued and to make all bye-laws, rules and regulations necessary to the transaction of their business not inconsistent with the laws of this state or of the United States, said corporation being created for the purpose of eliciting combining and directing the energies of the Baptist denomination of Christians for the propagation of the gospel any law usage or custom to the contrary notwithstanding.

[Signed:]

Charles J. Jenkins Speaker of The House of Representatives

Absalom H. Chappell President of the Senate

Approved December 27th 1845 Geo. W. Crawford Governor

(Act 203, Georgia Archives RG 37-01-15 Enrolled Acts & Resolutions, Georgia Laws - 1845, Vol. 2-9838 Acts 98-228 pp. 428-431.)

Constitution

The messengers from missionary societies, churches, and other religious bodies of the Baptist denomination in various parts of the United States met in Augusta, Georgia, May 8, 1845, for the purpose of carrying into effect the benevolent intention of our constituents by organizing a plan for eliciting, combining, and directing the energies of the denomination for the propagation of the gospel and adopted rules and fundamental principles which, as amended from time to time, are as follows:

Article I. The Name: The name of this body is the "Southern Baptist Convention."

Article II. Purpose: It is the purpose of the Convention to provide a general organization for Baptists in the United States and its territories for the promotion of Christian missions at home and abroad and any other objects such as Christian education, benevolent enterprises, and social services which it may deem proper and advisable for the furtherance of the Kingdom of God.

Article III. Membership: The Convention shall consist of messengers who are members of missionary Baptist churches cooperating with the Convention as follows:

 One (1) messenger from each church which: (1) Is in friendly cooperation with the Convention and sympathetic with its purposes and work. Among churches not in cooperation with the Convention are churches which act to affirm, approve, or Constitution

endorse homosexual behavior. And, (2) Has been a bona fide contributor to the Convention's work during the fiscal year preceding.

- One (1) additional messenger from each such church for every two hundred and fifty (250) members; or for each \$250.00 paid to the work of the Convention during the fiscal year preceding the annual meeting.
- 3. The messengers shall be appointed and certified by the churches to the Convention, but no church may appoint more than ten (10).
- 4. Each messenger shall be a member of the church by which he is appointed.

Article IV. Authority: While independent and sovereign in its own sphere, the Convention does not claim and will never attempt to exercise any authority over any other Baptist body, whether church, auxiliary organizations, associations, or convention.

Article V. Officers:

- 1. The officers of the Convention shall be a president, a first and a second vice president, a recording secretary, a registration secretary, and a treasurer.
- 2. The officers shall be elected annually and shall hold office until their successors are elected and qualified. The term of office for the president is limited to two (2) years, and a president shall not be eligible for re-election until as much as one (1) year has elapsed from the time a successor is named. The first vice president shall be voted upon and elected after the election of the president has taken place; and the second vice president shall be voted upon and elected after the election of the first vice president has taken place.
- 3. The president shall be a member of the several boards and of the Executive Committee.
- 4. The treasurer of the Executive Committee shall be the treasurer of the Convention.
- 5. In case of death or disability of the president, the vice presidents shall automatically succeed to the office of president in the order of their election.

Article VI. The Boards, Institutions, and Commissions – Their Constitution and Powers:

- 1. The general boards of the Convention shall be composed as follows, unless otherwise provided in their charters.
 - (1) Twelve (12) members chosen from the city or vicinity of the state in which the board is located, but not more than three (3) local members elected from the same church.
 - (2) One (1) member chosen from each cooperating state; and one (1) additional member from each state having two hundred and fifty thousand (250,000) members, and another additional member for each additional two hundred and fifty thousand (250,000) members in such state.
 - (3) The members shall be divided into four (4) groups as nearly equal as possible, and one (1) group shall be elected each year to serve four (4) years. Board members having served two (2) full terms of four (4) years shall not be eligible for reelection until as much as two (2) years have elapsed. This shall also apply to the Executive Committee.

- 2. The trustees of institutions and directors shall be composed as follows:
 - (1) The trustees or directors shall be elected in keeping with the requirements of the charter of the entity as printed in the 1948 *Book of Reports* or subsequently amended with the prior approval of the Convention.
 - (2) If the composition of the trustees or directors is not determined by charter requirements, the body of trustees or directors shall be composed of one (1) member chosen from each cooperating state and eight (8) local members from the city or vicinity in which the entity is located, but not more than two (2) local members shall be chosen from the same church.
 - (3) Unless it is contrary to the charter requirements of the entity, the trustees or directors shall be divided into four (4) groups as nearly equal as possible and one (1) group shall be elected each year to serve four (4) years. Members having served two (2) full terms of four (4) years shall not be eligible for re-election until as much as two (2) years have elapsed after one has served two (2) full terms.
 - (4) Regardless of charter provisions, no trustee or director shall be eligible for re-election until as much as two (2) years have elapsed after the trustee or director has served two (2) full terms.
- Terms of Service: No trustee of a board, institution, or commission, or a member of
 the Executive Committee shall be eligible to serve for more than two consecutive
 terms. A trustee or member of the Executive Committee who has served more than
 half a term shall be considered to have served a full term.
- 4. The governing groups of the entities may elect executive, administrative, finance, investment, and other committees if desired.
- Each entity shall elect a president, a recording secretary, a treasurer, and such other officers as may be required. The president may be named as treasurer.
- 6. The compensation of its officers and employees shall be fixed by each entity, but no salaried employee or officer shall be a member of the directors of the entity.
- 7. Each entity is authorized to adopt its own bylaws.
- 8. Fifty percent of the members of the governing group shall constitute a quorum of the entity directors for transaction of any business.

Article VII. Duties of Officers of Boards, Institutions, and Commissions: All officers shall be subject to the control and direction of their directors in matters pertaining to the work and obligations of the board, institution, or commission. They shall perform such duties as commonly appertain to such officers.

- The executive head of each board, institution, and commission shall be responsible
 to the directors for all the work of the entity and shall carry on the work as the
 directors may direct.
- The recording secretary of each entity shall keep a record of all meetings of directors, if not otherwise provided for, and shall keep the records in fireproof safes, vaults, or files.
- 3. The treasurer of each entity shall follow approved methods of accounting, keep the books, receipt for all monies and securities, deposit all funds with a depository or depositories approved by the directors, and render full statements as required to the directors or to the Convention. The treasurer shall not pay out money except as the directors may order and direct.

Constitution

Article VIII. Church Membership: Officers of the Convention, all officers and members of all boards, trustees of institutions, directors, all committee members, and all missionaries of the Convention appointed by its boards shall be members of Baptist churches cooperating with this Convention.

Article IX. Missionaries' Qualifications: All missionaries appointed by the Convention's boards must, previous to their appointment, furnish evidence of piety, zeal for the Master's kingdom, conviction of truth as held by Baptists, and talents for missionary service.

Article X. Distribution of Funds: The Convention shall have the right to designate only undesignated funds, the right of contributors to the work of the Convention to designate the objects to which their contributions shall be applied being fully recognized.

Article XI. Meetings:

- The Convention shall hold its meetings annually at such time and place as it may choose.
- The president may call special meetings with the concurrence of the other officers of the Convention and of the Executive Committee.
- The Executive Committee may change the time and place of meeting if the entertaining city withdraws its invitation or is unable to fulfill its commitments.
- 4. The Convention officers, the Executive Committee, and the executive heads of the Convention's boards and institutions acting in a body may, in case of grave emergency, cancel a regular meeting or change the place of meeting.

Article XII. As to Conflict with State Laws: All incorporated entities of the Convention shall be required to comply with the letter and spirit of this Constitution, the Bylaws, and the Business and Financial Plan insofar as they are not in conflict with the statute law of the state in which an entity is incorporated, and nothing herein contained shall be construed to require any such incorporated entity to act and carry on its affairs in conflict with the law of the state of its incorporation. In case any action of any entity of the Convention is found to be a violation of the law of the state of its incorporation, said action shall be reported by that entity to the Convention for appropriate action.

Article XIII. Definition of a State: The District of Columbia shall be regarded as a state for the purpose of this Constitution, the Bylaws, and all actions of the Convention.

Article XIV. Amendments: Any alterations may be made in these Articles at any annual meeting of the Convention by a vote of two-thirds of the members present and voting at the time the vote is taken, provided that an amendment shall be so approved by two (2) consecutive annual meetings of the Convention.

In order to carry out the provisions of the Constitution, the following Bylaws are adopted for the government of the Convention:

1. Convention Session:

- A. The Convention shall open with the Tuesday morning session and continue through Wednesday, holding such sessions as the Committee on Order of Business finds necessary for the conduct of business, except that sufficient time on Wednesday afternoon shall be reserved for seminary luncheons and other necessary meetings.
- B. The Convention sermon and the president's message shall be considered as fixed orders at the time designated by the Committee on Order of Business.
- C. A messenger may speak in debate for longer than three minutes only with the permission of the Convention granted by a two-thirds vote.
- D. A messenger may introduce a second motion during a business session only if no other messenger is seeking the floor who has not made a motion during that session.
- 2. Presentation of Outside Causes: Causes other than those provided for in the regular work of the Convention may be presented to the Convention upon authority of officers of the Convention in conference with the Committee on Order of Business in such ways and at such times as may be dictated by the courtesies of the case and the necessities of the program.

3. Convention Site:

- A. No city shall be considered as a meeting place for the Southern Baptist Convention in which there is a considerable distance between the available hotels and the Convention hall
- B. No meetings other than the Convention services shall be held in the Convention hall during the sessions of the Convention. Every service held in the Convention auditorium shall be under the direction of the Committee on Order of Business
- 4. Exhibits: All exhibits of every description shall be rigidly excluded from those parts of the place of meeting where the people visiting the exhibits will disturb the proceedings of the Convention, their locations to be determined by the Executive Committee or its agent. The Executive Committee of the Convention shall have exclusive control of all exhibit space.

5. Book of Reports:

- A. Copy for reports and recommendations to the Convention shall be submitted to the recording secretary by March 1, unless circumstances beyond the control of the reporting entity or committee make it impossible.
- B. Recommendations of entities and committees of the Convention may not be voted upon until the recommendations have been printed in the *Book of Reports* or the Convention *Bulletin*. The recording secretary is authorized to provide the Baptist Press and other interested parties, upon their request, copies of recommendations requiring Convention action.
- 6. Convention Annual: The Convention Annual containing reports and actions of the Convention and other pertinent material shall be published as soon as possible after the meeting of the Convention and shall be made available without charge to all active pastors and denominational agents.

7. Bulletin:

- A. The Executive Committee of the Convention shall have printed each day a sufficient number of brief reports, or bulletins, of the Journal of Proceedings, reporting specifically matters of business proposed and acted upon, including the names of committees appointed, reports of the committees, and such business as may be transacted and carried over to the following day, also including a list of the titles or subjects of the resolutions presented and the names of the persons presenting them.
- B. Such report, or bulletin, shall not include speeches or addresses or any comment thereon, a photograph, or any personal reference to any messenger of the Convention, but shall be only a resumé of the business transacted during that day.

8. Messenger Credentials and Registration:

- A. Each person elected by a church cooperating with the Southern Baptist Convention as a messenger to the Southern Baptist Convention shall be registered as a messenger to the Convention upon presentation of proper credentials. Credentials shall be presented by each messenger, in person, at the Convention registration desk and shall be in the following form:
 - (1) A completed, properly authorized, official Southern Baptist Convention registration document, certifying the messenger's election in accordance with Article III. Membership, of the Constitution of the Southern Baptist Convention; but if the messenger does not have the messenger registration document,
 - (2) A letter from the messenger's church, signed by the pastor, clerk or moderator of the church, certifying the messenger's election in accordance with Article III. Membership, of the Constitution of the Southern Baptist Convention; or
 - (3) Some other document (which may include a fax, email, or other physical or electronically transmitted document) from the messenger's church which is deemed reliable by the Credentials Committee or qualifies under guidelines approved by the registration secretary and the Credentials Committee.

Messengers registered in accordance with this section shall constitute the Convention.

- B. The president of the Convention, in consultation with the vice presidents, shall appoint, at least thirty (30) days before the annual session, a Credentials Committee to serve at the forthcoming sessions of the Convention. This committee shall review and rule upon any questions which may arise in registration concerning the credentials of messengers. Any such ruling may be appealed to the Convention during business session. Any contention arising on the floor concerning seating of messengers shall be referred to the committee for consideration and the committee shall report back to the Convention.
- C. The registration secretary shall be at the place of the annual meeting at least one (1) day prior to the convening of the first session of the Southern Baptist Convention for the purpose of opening the registration desk and registering messengers. The registration secretary also shall convene the Credentials Committee at least one day prior to the annual meeting and shall assist the committee in reviewing questions concerning messenger credentials. The registration secretary shall report to the Convention the number of registered messengers.
- **9. Address of Welcome:** There may be one (1) address of welcome limited to ten (10) minutes and one (1) response thereto limited to ten (10) minutes.

10. Election of Officers:

- A. The president, the first and second vice presidents, and the secretaries shall be elected at the Convention, their terms of office to begin at the final adjournment.
- B. Election of officers shall be by ballot, provided however that if there is only one (1) nomination, and no other person desires to nominate, the secretary or anyone designated for the purpose may cast the ballot of the Convention. If an officer does not receive a majority of votes cast on the first ballot, subsequent ballots shall carry the names of those who are included in the top 50 percent of the total votes cast in the previous ballot.
- C. Nominating speeches for officers of the Convention shall be limited to one (1) address of not more than three (3) minutes for each nominee.
- D. The president, in consultation with the registration secretary, shall appoint the tellers. The tabulation of any vote by the tellers shall be under the supervision of the registration secretary.
- E. Printed ballots shall be provided each messenger upon registering. The chairperson of the tellers shall report the vote to the secretaries. The tabulation of the vote on all issues and elections will be announced to the Convention as soon as possible by the secretaries
- 11. Parliamentary Authority and Parliamentarians: The parliamentary authority of the Southern Baptist Convention shall be *Robert's Rules of Order* (latest revised edition). The Convention president, in conference with the vice presidents, shall select a chief parliamentarian and assistant parliamentarians, as necessary, to advise the presiding officers of the Convention on matters of parliamentary procedure. The chief parliamentarian shall be a person of experience and knowledge, sufficient to qualify him or her to serve as parliamentarian to the Southern Baptist Convention, and he or she shall be certified by the American Institute of Parliamentarians and/or the National Association of Parliamentarians. It shall be the responsibility of the president and treasurer of the Executive Committee of the Southern Baptist Convention to sign, on behalf of the Executive Committee, any contracts or letters of agreement related to the services of the chief parliamentarian.
- 12. Ministry Leaders: Leaders of Southern Baptist Convention entities shall be admitted to the Convention sessions and shall be authorized to serve as resource persons for discussion of those matters which affect their areas of ministry responsibility.
- **13. Memorial Services:** The Committee on Order of Business is instructed to arrange for any memorial service to be held during the Convention.

14. Entities and Auxiliary of the Convention:

A. The entities of the Convention are as follows:

- (1) General Boards: The International Mission Board of the Southern Baptist Convention, Richmond, Virginia; The North American Mission Board of the Southern Baptist Convention, Inc., Alpharetta, Georgia; LifeWay Christian Resources of the Southern Baptist Convention, Nashville, Tennessee; GuideStone Financial Resources of the Southern Baptist Convention, Dallas, Texas.
- (2) Institutions: The Southern Baptist Theological Seminary, Louisville, Kentucky; The Southwestern Baptist Theological Seminary, Fort Worth, Texas; New Orleans Baptist Theological Seminary, New Orleans, Louisiana; Golden Gate

- Baptist Theological Seminary, Mill Valley, California; The Southeastern Baptist Theological Seminary, Inc., Wake Forest, North Carolina; Midwestern Baptist Theological Seminary, Inc., Kansas City, Missouri.
- (3) Commission: The Ethics and Religious Liberty Commission of the Southern Baptist Convention, Nashville, Tennessee.
- Auxiliary: Woman's Missionary Union, Birmingham, Alabama, is an auxiliary of the Convention.

15. Committee on Nominations:

- A. The Committee on Nominations shall be composed of two (2) members from each qualified state, who shall be elected by the Convention. Nominations for each position shall be made by the Committee on Committees. The Committee on Committees shall make its recommendation of nominees to the Convention in the form of a single motion to elect all those persons it recommends for the Committee on Nominations. The motion may be amended but no messenger shall be allowed to propose more than one (1) person at a time for election. When adopted by the Convention, the motion of the Committee on Committees, as amended, shall constitute the election of the persons named in the motion to the Committee on Nominations. One (1) person nominated to the Committee on Nominations from each state shall be a person not employed full time by (or retired from) a church or denominational entity. Persons nominated to the Committee on Nominations shall have been resident members for at least three (3) years of Southern Baptist churches either geographically within the states or affiliated with the conventions of the states from which they are elected.
- B. The Committee on Nominations thus elected shall prepare its report through the year, carefully following the provisions of the Constitution and Bylaws of the Convention and the documents of the respective Convention entities, and shall recommend to the next Convention the following:
 - (1) Members of the Executive Committee of the Southern Baptist Convention
 - (2) Directors/trustees of the boards of the Convention
 - (3) Trustees of the institutions of the Convention
 - (4) Trustees of the commissions of the Convention
 - (5) Members of any standing committees
- C. Excluding the president and recording secretary of the Convention, and the president of Woman's Missionary Union, and unless otherwise specifically permitted or required by these bylaws, no person shall be eligible to be elected or appointed to serve simultaneously on more than one of the boards, institutions, commissions, or committees of the Convention, or as a member of the Executive Committee, and no person shall be elected or appointed to serve on one of these bodies if that person's spouse has been elected or appointed to serve on one of these bodies for a time which would be simultaneous.
- D. The committee shall not recommend a fellow committee member or the member's spouse or a member of the previous year's Committee on Committees or the member's spouse for a first term on an entity.
- E. The committee shall recognize the principle that the persons it recommends shall represent the constituency of the Convention, rather than the staff of the entity.

- F. No person and no person's spouse shall be eligible to serve on the board of any one of the above entities (1) from which the person receives, directly or indirectly, any form of payment or financial benefit except for reimbursements for reasonable and authorized expenses incurred in the performance of the duties of a trustee, or, (2) which provides funds for which he/she has a duty of administration. When such conditions become applicable, that person or that person's spouse shall be considered as having resigned and such vacancy shall be filled in accordance with established Convention procedure.
- G. All of the above entities shall include both church or denominational employees and those who are not church or denominational employees. Not more than two-thirds of the members of any of these entities shall be drawn from either category. Where a person was serving as a church or denominational employee at the time of retirement, he/she should be counted as a church or denominational employee after retirement as far as the work of the Committee on Nominations is concerned.
- H. Any person elected to serve on any of the boards, institutions, commissions, or the Executive Committee, shall at the time of such election have been continuously a resident member for at least the preceding three (3) years of a church or churches which were in those years in friendly cooperation with the Convention and sympathetic with its purposes and work, and, where representation is by qualifying states, which were either geographically within the state or affiliated with the convention of the state from which the person is elected. Any person who is a member of one of these entities shall be considered as having resigned when the person ceases to be a resident member of a church either geographically within the state or affiliated with the convention of the state from which he/she has been elected as a representative.
- I. No person who has served on the board of an entity or on the Executive Committee shall be eligible to serve on the board of any entity or on the Executive Committee until two years after the conclusion of his or her term of office, except that a person may be re-elected to an authorized successive term or serve by virtue of a separate office.
- J. The report of the Committee on Nominations shall be released to Baptist Press no later than 45 days prior to the annual meeting of the Convention and shall be published in the first day's *Bulletin*. Persons desiring to amend the report of the Committee on Nominations are encouraged to publicize the nature of their amendment sufficiently in advance of the annual meeting of the Convention to allow information concerning the amendment to be made available to Convention messengers.
- K. The Committee on Nominations shall make its recommendation to the Convention in the form of a motion to elect those persons it recommends for specific terms of office. The motion may be amended but no messenger shall be allowed to propose more than one (1) person at a time for election. When adopted by the Convention, the motion of the Committee on Nominations, as amended, shall constitute the election of the persons named in the motion to their respective terms of office.
- 16. Vacancies on Boards: All entities shall report all vacancies on the entities to the Committee on Nominations immediately on the occurrence of such vacancies. Any entity's board may make interim appointments only when authorized by its charter. Any such appointment shall only be of a person who is eligible and qualified both to be elected by the Convention and to serve according to the Constitution and Bylaws of the Southern Baptist Convention.

17. Fraternal Messengers:

- A. The Convention shall send a fraternal messenger to the annual sessions of the American Baptist Churches and the National Baptist conventions. The expenses of the fraternal messengers incurred while in attendance upon the conventions herein named shall be included in the items of Convention expenses.
- B. The fraternal messenger to the American Baptist Churches shall be the president of the Southern Baptist Convention at the time of the meeting of the American Baptist Churches, and he shall also be the fraternal messenger to the other National Baptist conventions named. If the president is unable to attend, he shall be authorized to name another officer as a substitute.
- C. The fraternal messengers to other Baptist bodies or other religious bodies may be elected by the Convention as occasion may require. The expenses of such messengers shall be borne by the messengers themselves unless specifically provided for by the Convention.

18. The Executive Committee:

- The Executive Committee shall consist of the president and the recording secretary of the Convention, the president of the Woman's Missionary Union, and one (1) member from each cooperating state of the Convention subject to the provisions of Section 30 of the Bylaws. When the membership of cooperating Baptist churches in a given state shall have reached two hundred and fifty thousand (250,000), there shall be elected an additional member of the Executive Committee, one (1) of whom shall be a person not employed full time by a church or denominational entity; and, further, there shall be an additional member for each two hundred and fifty thousand (250,000) members providing that the number of members from each cooperating state shall be limited to five (5); and, further, that not more than two-thirds shall be drawn from either persons employed full time by a church or denominational entity or persons not employed full time by a church or denominational entity. No salaried official of the Convention or of any of its entities or any member of any board or board of trustees or commission of the Convention or any salaried official of any state convention or of any entity of a state convention may be a member of the Executive Committee, but these restrictions shall not apply in case of the president, the president of Woman's Missionary Union, and the recording secretary of the Convention.
- B. Members shall be divided into four (4) groups as nearly equal as possible and shall hold office for four (4) years, one-fourth going out of office each year.
- C. A majority of the Committee shall constitute a quorum.
- D. The Executive Committee shall elect a president, who shall also be treasurer, and other officers and staff who may be needed. All the main executive officers and all the office employees who handle funds shall be bonded, and no salaried officer or employee shall be a member of the Executive Committee.
- E. The Executive Committee shall be the fiduciary, the fiscal, and the executive entity of the Convention in all its affairs not specifically committed to some other board or entity.
 - The Executive Committee is specifically authorized, instructed, and commissioned to perform the following functions:
 - (1) To act for the Convention ad interim in all matters not otherwise provided for.

- (2) To be named in transfers of real and personal property for the use and benefit of the Convention either by deed, conveyance, will, or otherwise and to affix the seal of the Convention to all approved transactions; and to take title to and hold or to convey title to all properties, real or personal, and all funds, monies, and securities that are donated or transferred or left by will to or for the use of the Convention. As to such properties, funds, monies, and securities as the Executive Committee shall hold and not convey title to, the Executive Committee shall be custodian of such, holding them in trust for the Convention to be managed, controlled, and administered by the Executive Committee in accordance with the direction, general or specific, of the Convention. Rules governing the handling of securities set out in Article VII, Section 3, of the Constitution shall be observed by the Executive Committee.
- (3) To receive and receipt for all current funds of the Convention including all undesignated cooperative missionary, educational, and benevolent funds and all current special or designated funds for missionary, educational, and benevolent purposes which may be contributed by individuals, churches, societies, corporations, associations, or state conventions; and to disburse all undesignated funds, according to the percentages fixed by the Convention and all the designated funds according to the stipulations of the donors. The Executive Committee shall keep the accounts of all inter-entity groups and shall disburse their funds on requisition of the properly constituted officers of the inter-entity organization.
- (4) To recommend to the Convention a time and place and to have oversight of the arrangements for the meetings of the Convention, with authority to change both the time and place of the meetings in accordance with the provisions of Article XI, Section 3, of the Constitution.
- (5) To act in an advisory capacity on all questions of cooperation among the different entities of the Convention, and among the entities of the Convention and those of other conventions, whether state or national.
- (6) To present to the Convention each year a consolidated and comprehensive financial statement of the Convention and all its entities, which statement shall show the assets and liabilities of the Convention and all its entities, and all the cash and other receipts of the year.
- (7) To present to the Convention a comprehensive budget for the Convention and for all its entities, which budget shall include the budgets of all the entities of the Convention whether or not they receive Cooperative Program funds, as reviewed by the Executive Committee. The Executive Committee shall recommend the amount of Convention funds which may be allocated to each cause. It shall not recommend any direct allocation of funds for any entity or institution for which the Convention does not elect trustees or directors.
- (8) To conduct the general work of promotion and the general work of publicity for the Convention in cooperation with the entities of the Convention. The Executive Committee shall provide a Convention relations service and a Convention news service to interpret and publicize the overall Southern Baptist ministry. These services shall be available to support the work of all Convention entities and ministries.
- (9) To maintain open channels of communication between the Executive Committee and the trustees of the entities of the Convention, to study and make recommendations to entities concerning adjustments required by ministry statements or by established Convention policies and practices, and, whenever

- deemed advisable, to make recommendations to the Convention. The Executive Committee shall not have authority to control or direct the several boards, entities, and institutions of the Convention. This is the responsibility of trustees elected by the Convention and accountable directly to the Convention.
- (10) To make its own bylaws in keeping with the Constitution and Bylaws of the Convention in carrying out these instructions to the Executive Committee; to hold meetings whenever deemed necessary; to make reports of all meetings to the Convention; to notify all the boards, entities, and institutions of the actions of the Convention and to advise with them as to the best way of promoting all the interests of the Convention.
- (11) To derive, in accordance with the action of the Convention in Atlanta in 1944, the expenses of the Executive Committee from the Operating Budget of the Convention specifically established for this purpose and formally approved by the Convention.
- (12) To utilize an appropriate report format which will enable the Executive Committee to obtain from the entities adequate and comparable information about ministry plans, accomplishments, and financial data.
- (13) To maintain an official organization manual defining the responsibilities of each entity of the Convention for conducting specific ministries and for performing other functions. The manual shall cite the actions of the Convention that assigned the ministries and other functions to the entity. The Executive Committee shall present to the Convention recommendations required to clarify the responsibilities of the entities for ministries and other functions, to eliminate overlapping assignments of responsibility, and to authorize the assignment of new responsibilities for ministries or functions to entities.
- (14) To send copies of the minutes of the Executive Committee to the heads of all Southern Baptist Convention entities, and copies of the minutes of all entities shall be sent to the office of the Executive Committee.
- 19. Committee on Committees: A Committee on Committees, composed of two (2) members from each qualified state or defined territory, shall be appointed by the president, in conference with the vice presidents, of whom one (1) shall be designated as chairperson. Persons named to the Committee on Committees shall have been resident members for at least three (3) years of Southern Baptist churches either geographically within the states or affiliated with the conventions of the states from which they are appointed. Members so named shall be notified by the president in writing, at least 45 days before the meeting of the Convention. Their names shall be released by the president to Baptist Press no later than 45 days prior to the annual meeting of the Convention, and their names shall be published in the first issue of the Convention *Bulletin*. The president may fill any vacancies on the committee when those originally named do not attend the Convention. This committee shall nominate all special committees authorized during the sessions of the Convention not otherwise provided for. All special Convention committees shall transfer, upon their discharge, all official files to the Executive Committee of the Southern Baptist Convention.
- 20. Committee on Resolutions: At least seventy-five (75) days in advance of the Convention, the president, in conference with the vice presidents, shall appoint a Committee on Resolutions to consist of ten (10) members, any two (2) of whom shall have served as Committee on Resolutions members during the prior year, and any three (3) of whom shall be members of the Executive Committee. One of the Committee members shall be

designated as chairperson. Members so named shall be notified by the president in writing at least 75 days before the annual meeting of the Convention. The names of the members of the Committee on Resolutions shall be released by the president to Baptist Press no later than 75 days prior to the annual meeting of the Convention, and their names shall be published in the first issue of the Convention *Bulletin*.

In order to facilitate thorough consideration and to expedite the Committee's work, all proposed resolutions shall:

- 1) Be submitted to the Committee for review and consideration as early as April 15th, but no later than fifteen (15) days prior to the next SBC annual meeting,
- Be addressed to the Committee on Resolutions in care of the Executive Committee of the Southern Baptist Convention at its registered or e-mail address (electronic copies are preferred),
- 3) Be typewritten, titled, and dated,
- 4) Be accompanied by a letter from a church qualified to send a messenger to the annual meeting of the Southern Baptist Convention certifying that the person submitting the resolution is a member in good standing, and
- Include complete contact information for both the person submitting it, and his or her church.

No person may submit more than three resolutions per year. The Committee on Resolutions shall prepare and submit to each annual meeting of the Convention only such resolutions the Committee recommends for adoption. Such resolutions may be based upon proposals received by the Committee or may originate with the Committee. Only resolutions recommended by the Committee may be considered by the Convention, except the Convention may, by a 2/3 vote, consider any other resolution properly submitted to the Committee.

A list of the titles of all properly submitted proposed resolutions shall be printed in the Convention *Bulletin*. The list shall include the name and city of each person properly submitting a resolution, and the disposition of each proper submission.

21. Committee on Order of Business: The Committee on Order of Business, a standing committee, shall consist of seven (7) members – the president of the Convention and six (6) other members, two (2) of whom shall be elected each year for a term of three (3) years and two (2) of whom shall be persons not employed full time by a church or denominational entity. No member of the committee can succeed himself or herself. The committee shall suggest an order of business for the next meeting of the Convention. It shall provide periods of time during the Convention for the introduction of all matters requiring a vote not scheduled on the agenda, and, when introduced (unless the Convention then gives its unanimous consent for its immediate consideration) shall fix times for the consideration of the same. All such matters of business shall be introduced to the Convention by the end of the afternoon session of the first day of the annual meeting of the Convention. When practicable it shall give notice in the Convention Bulletin of the substance of the motion or resolution and the time for its consideration. If unable to give notice in the Bulletin, it shall cause announcement to be made from the floor of the Convention of the same, action thereon to be taken at the subsequent session of that Convention. The committee shall recommend to the Convention a preacher for the succeeding Convention sermon and the director of music. The director of music shall be elected annually and the term of office is limited to two (2) years. The director of music shall not be eligible for re-election until as much as one (1) year has elapsed from the time a successor is named.

- 22. Notification of Committees: Within thirty (30) days after the Convention adjourns, the recording secretary shall notify the members of all committees of their appointment and all chairpersons of their position and furnish each one a list of that committee. The recording secretary shall also notify all board members, trustees of institutions, and commission members of their appointment.
- 23. The Great Commission Council: The Great Commission Council shall serve as the organization through which the various entities and the auxiliary of the Convention will correlate their work. The membership of the Great Commission Council shall be composed of the chief executives of The Executive Committee of the Southern Baptist Convention, the auxiliary of the Convention, and the entities named in Bylaw 14.
 - A. The work of the Council shall be in keeping with its prescribed functions. It will neither launch nor execute ministries; it will formulate no policies, except those which govern its own activities. Its chief purpose is that of consultation, communication, and cooperation. The scope of its work will be that of:
 - finding ways of mutual re-enforcement in assigned responsibilities and distinctive ministries:
 - considering and seeking to avoid overlapping endeavors and competitive ministries;
 - (3) considering the means for helping the churches fulfill their divine mission in Bible teaching, evangelism, world missions, stewardship, Christian training, education, and Christian social service;
 - (4) finding ways for effective cooperation in promoting the total work of the Southern Baptist Convention;
 - (5) considering the significant factors affecting the work and witness of the denomination; and
 - (6) seeking to find the means through which the power of the Christian gospel may be comprehensively and effectively applied to the ends of the earth.
 - B. In the matter of relationships:
 - (1) the Council is not, itself, an entity of the Convention;
 - (2) it has no authority over the several entities;
 - (3) its decisions are not binding on the entities, since the boards and commissions must retain the authority to reach the decisions required to carry out their own responsibilities;
 - (4) its relationship to the entities is purely advisory;
 - (5) the Council does not report formally either to the Convention or the Executive Committee, nor does the Convention refer matters directly to the Great Commission Council;
 - (6) it may receive from and refer to the Executive Committee problems for consideration:
 - (7) it is not required to take formal action with regard to matters referred to it by the Executive Committee in serving as a channel of cooperation and correlation relative to the work of the Convention; and

- (8) the Council sustains no direct relationship with state conventions or local churches, but it will strive to be mindful of the needs of the churches as well as the functions and ministries of the several conventions.
- **24. Ministry Statements:** The ministry statements of the entities as approved by the Southern Baptist Convention and published in the 1967 *Annual* and subsequently amended, renamed, or rewritten, and approved by the Convention, express the policy of the Convention with respect to the ministries of the entities of the Convention.
- 25. New Enterprises and Abolishing of Entities: No new enterprise, involving expenditure of money, shall be authorized by the Convention except upon favorable action by the Convention in two (2) succeeding annual meetings; provided, however, that this restriction shall not apply to a recommendation of an entity of the Convention concerning its own work. No entity shall be discontinued without a majority vote at two (2) successive annual sessions of the Convention.

26. Procedures:

- A. *Method of Procedure for Entities:* To facilitate consideration and discussion of the interests of the Convention, the following method of procedure is hereby adopted:
 - (1) Printed reports of the boards, institutions, commissions, and standing committees shall be consolidated into the *Book of Reports* for distribution to messengers on their enrollment;
 - (2) Reports of all special commissions and standing committees, containing recommendations for the Convention's action, shall be included in the *Book of Reports*; and
 - (3) All recommendations of each board, institution, commission, special committee, and standing committee shall be printed together at the end of its report before they may be considered by the Convention. In case any entity or committee shall be unable to comply with this requirement, its recommendation shall be printed in the Convention Bulletin before consideration and action by the Convention. Recommendations by an entity which are not published in the Book of Reports or the Convention Bulletin shall, when presented to the Convention, be referred to the Executive Committee or to such other committee as the Convention may direct.
- B. Procedure for Motions of Messengers Concerning Entities: Motions made by messengers dealing with internal operations or ministries of an entity shall be referred to the elected board of the entity for consideration and report to the constituency and to the next annual meeting of the Convention for action with the exception that the Committee on Order of Business may be instructed by a two-thirds vote to arrange for consideration at a subsequent session of the same Convention, subject to provision of Bylaw 21.
 - On all matters referred by the Convention, entities shall respond in writing at the close of their report in the *Book of Reports* and *Annual*, giving specific information on:
 - (1) how the matter referred was considered;
 - (2) how it was reported to the constituency; and
 - (3) any actions on the matter taken by the entity or action proposed to the Convention.
- C. *Limitations*: The last one-third of the time allotted for consideration of every entity report before the Convention shall be reserved for discussion from the floor.

27. Publicity and Press Representative:

- A. Boards, institutions, and special committees dealing with matters of general importance and interest shall have in the hands of the press representative of the Convention, at least one (1) week in advance, copies of digests of their report to be submitted to the approaching Convention.
- B. The press representative shall cooperate with the representatives of the secular press in furnishing intelligent, accurate, and creditable reports of this Convention while in session.
- **28.** Closing of Books: Entities of the Convention shall close their books and accounts and have them audited as of midnight September 30, or in the case of the seminaries, July 31, or in the case of the International Mission Board and GuideStone Financial Resources, December 31. Supplemental reports for the period between the closing of the books of the entities and the Convention session should be included in the reports to the Convention.
- **29.** Participation in Convention Affairs: To allow participation in the affairs of the Convention, any member of a church who is eligible to be a messenger to the Convention may be appointed teller, a member of the Credentials Committee, a member of the Committee on Resolutions, and/or a member of the Convention's special committees.

30. Representation From Qualified States and Territories:

- A. When the cooperating Baptist churches in a state or defined territory have fifteen thousand (15,000) members, an initial application may be filed for representation on the Executive Committee, the Committee on Committees, and the Committee on Nominations
- B. When the cooperating Baptist churches have twenty thousand (20,000) members, an updated application may be filed for representation on the International Mission Board, North American Mission Board, and LifeWay Christian Resources of the Southern Baptist Convention, unless otherwise provided in the Board's charter.
- C. When the cooperating Baptist churches have twenty-five thousand (25,000) members, an updated application may be filed for representation on GuideStone Financial Resources, the commissions, and institutions, unless otherwise provided in the commission's or institution's charter, and on the standing committees of the Convention, all as provided by the Bylaws of the Convention.
- D. The application in each instance shall be filed with the Executive Committee, through its president, prior to its February meeting. The application shall contain information as specified by the Executive Committee.
- E. Upon receiving the initial application, the Executive Committee shall investigate all matters pertaining to the request and make a recommendation to the Southern Baptist Convention at its next annual meeting. If the recommendation of the Executive Committee is favorable to the application, a copy of the recommendation shall be forwarded to the president of the Southern Baptist Convention and the chairman of the Committee on Committees prior to the next annual meeting of the Convention.
- F. Upon receipt of the favorable recommendation of the Executive Committee on the initial application in (1) above, the president of the Convention, in conference with the vice presidents, shall appoint two (2) persons from the state or territory to serve as members of the Committee on Committees, and the Committee on Committees shall nominate two (2) persons from the state or territory to serve on the Committee on Nominations, all conditional upon the approval of the application by the Southern Baptist Convention.

- G. Those elected by the Convention shall be immediately eligible to begin their appropriate terms of service.
- **31. Adoption of Reports:** The adoption of recommendations contained in reports to the Convention shall not bind the Convention on any other matters in the body of the reports; but the Convention reserves the right to consider and amend the body of all reports.
- 32. As to Violation of State Laws: All incorporated entities of the Convention shall be required to comply with the letter and spirit of the Constitution insofar as it is not in conflict with the statute law of the state in which an entity is incorporated, and nothing herein contained shall be construed to require any such incorporated entity to act and carry on its affairs in conflict with the law of the state of its incorporation. In case any action of any entity of the Convention is found to be a violation of the law of the state of its incorporation, said action shall be reported by that entity to the Convention for appropriate action.
- 33. Charters of Entities, Subsidiaries, and Ancillary Organizations: The charters of all entities of the Convention shall provide that the trustees or directors of such entities be elected by the Convention, and that the charters may not be further amended without the prior consent of the Convention. The charters of all subsidiaries of any entity of the Convention shall provide that they may not be further amended without the prior consent of the Convention or its Executive Committee. No entity of the Convention shall establish a subsidiary corporation or any other legal entity or form for conducting its affairs, nor acquire a controlling interest or greater than a 25% interest in any other corporation or business enterprise, until the Convention or its Executive Committee has approved the same and its governing instruments. An entity of the Convention shall not undertake through a subsidiary or by any other means any action which, if undertaken by the entity itself, would violate the Constitution, Bylaws, or Business and Financial Plan of the Convention.

34. Voting:

- A. All propositions, decisions, and choices shall be by a majority vote of the registered messengers present and voting, except where provisions have been made for a greater than majority vote. The vote shall be taken by ballot, by voice, by rising, by show of hands, by common consent, or by some other acceptable method.
- B. In order to cast a vote, a messenger must be present at the time the vote is taken. Voting by proxy is not permitted.
- **35. Quorum:** The quorum for conducting business during the annual meeting of the Southern Baptist Convention shall be a minimum of 25 percent of those duly registered and seated messengers.

36. Trustee Absenteeism:

- A. Upon the request of any entity, the Convention may remove from office any trustee/ director of that entity who has excessive unexcused absences. Following such removal, the Convention shall elect a successor to complete the term of office of the person removed.
- B. An entity shall give written notice of any request to remove a trustee/director for absenteeism at least one hundred twenty (120) days prior to the meeting of the Convention which shall consider the removal. The notice shall be given to the president of the Convention, the president/chief executive officer of the Executive Committee,

- the chairman of the Committee on Nominations, and the individual trustee/director whose removal shall be considered.
- C. If required by state law, an entity shall incorporate this procedure in its charter or bylaws prior to requesting the Convention to remove any trustee.
- **37. Amendments:** The Bylaws may be amended pursuant to Bylaw 21 by a two-thirds majority vote at any time except during the last session of the Convention. Bylaw 14, which lists the entities and auxiliary of the Convention, may be amended by a majority vote of two (2) successive annual meetings.

Business and Financial Plan

- I. Convention Budget: Each entity of the Convention shall submit to the Executive Committee for its review:
 - A. an itemized estimate of its receipts for the next fiscal year, and
 - B. an itemized estimate of its expenditures for the next fiscal year according to the rule set forth below (See Section II-C) for making operating budgets.

The Executive Committee shall present to the Convention a budget, which budget shall consist of all the budgets of all the entities which have been submitted to the Executive Committee and reviewed by it, and recommend the amount of Convention funds to be allocated to each cause or entity.

II. Operating Budgets:

- A. Convention Operating Budget The Executive Committee shall recommend to the Convention an operating budget which shall include all expenses of the Convention, committees, and other items included in the Convention Operating Budget. The Executive Committee shall also recommend to the Convention the source of these funds.
- B. *Entities Not Sharing in Table of Percentages* The entities of the Convention not sharing in the table of percentages for distribution of funds shall be provided for as follows:
 - Expenses of Standing Committees The Executive Committee shall approve or recommend to the Convention, after a personal conference or correspondence with chairpersons of standing committees, a sum of money to be appropriated to each of them for the Convention year.
 - 2. Expenses of Special Committees
 - a. The expenses incurred by special committees appointed by the Convention to perform duties connected with one or more entities of the Convention shall be borne by the entity or entities concerned on a basis pro rata to receipts unless the expenses are otherwise specifically provided.
 - b. The expenses incurred by special committees which do not directly concern any of the entities of the Convention shall be paid out of the Convention Operating Budget. Unless the amount of expenses is fixed by the Convention, the Executive Committee must agree to the amount to be expended before such expenditure is incurred.
 - c. Itemized accounts of expenses of members of such committees shall be required and approved by the chairperson before the same shall be paid.

- C. *Entities Sharing in the Direct Allocation* The entities of the Convention sharing in the direct allocation for the distribution of funds shall make their operating budgets in the following manner:
 - The current operating budget of the entities of the Convention shall be made on the basis of the current distributable operating allocation, plus any other anticipated receipts which can be substantiated by previous experience, not including wills, bequests, and special gifts for special purposes; and any debt incurred within the current year shall become a preferred item in the budget of the Convention year immediately following.
 - 2. In making the annual appropriations on the basis set forth, a contingent item shall be set up in the budget according to the needs of the entity.
 - 3. It is understood that an entity may borrow money for seasonable needs, provided, however, that such borrowing shall not exceed the amount of its budget allowance remaining at the time of borrowing, and provided further that if an emergency should arise, additional money may be borrowed on the approval of the Executive Committee of the Convention.
- III. Convention Year: The financial affairs of the Convention and all its entities, except those of the theological seminaries, GuideStone Financial Resources, and the International Mission Board, shall be operated on the fiscal year beginning October 1 and closing September 30. The seminaries owned and operated under the authority of the Convention shall use the fiscal year beginning August 1 and closing July 31. GuideStone Financial Resources and the International Mission Board shall use the fiscal year beginning January 1 and closing December 31.
- IV. The Disbursing Entity: By agreement, all sums collected in the states for the causes fostered by this Convention will be forwarded at least monthly by each state office to the Executive Committee of this Convention, which shall act as the disbursing agent of this Convention. The Executive Committee shall remit at least weekly to each of the entities of the Convention the funds, distributable and designated, belonging to each entity. The first distribution in each month shall be on the seventh day of the month, or the nearest working day thereafter. The Executive Committee shall make monthly reports of receipts by states, and of disbursements by entities, and shall forward each month copies of these reports to the executives of the entities of the Convention, to the state offices, and to the denominational papers.
- V. Distribution of Cooperative Program Receipts: In order that the financial plans and purposes of the Convention may operate successfully, the Convention appeals to its constituents to give to the whole Cooperative Program and to recognize the wisdom and right of the Convention to distribute its receipts from the Cooperative Program, thus assuring an equitable distribution among the entities of the Convention.

VI. Fund Raising Activities:

A. Approval of Financial Activities – No entity of the Southern Baptist Convention shall conduct any type of fund raising activity without the advance approval of the Convention, or its Executive Committee. No advance approval shall be required for the two Convention approved special offerings: Lottie Moon Christmas Offering for International Missions and Annie Armstrong Easter Offering for North American Missions.

- B. Reporting Fund Raising Activities Each Convention entity shall report annually to the Executive Committee of the Southern Baptist Convention on any type of fund raising activity conducted by the entity. The report shall include a summary of the activity, its title, financial goals, structure, cost, and the results of such fund raising during the past year. No report shall be required for the Lottie Moon Christmas Offering for International Missions and the Annie Armstrong Easter Offering for North American Missions.
- C. Cooperative Program Promotion Each Convention entity shall report on its efforts during the year in promoting Cooperative Program missions giving.
- D. *No Financial Appeals to Churches* In no case shall any Convention entity approach a church for inclusion in its church budget or appeal for financial contributions.
- **VII. Designated Gifts:** The Convention binds itself and its entities faithfully to apply and use such gifts as designated by the donor.
- VIII. Trust Funds: Each entity of the Convention is hereby instructed and ordered to keep all trust funds and designated gifts (for they are trust funds) sacred to the trust and designation; that they be kept separate from all other funds of such entity; that they are not to be used even temporarily for any other purpose than the purpose specified; and that such funds shall not hereafter be invested in the securities of any denominational body or entity.
 - IX. Gift Annuity Agreements: All entities of this Convention writing gift annuity agreements in the future, and the Executive Committee when writing gift annuity agreements on behalf of the Southern Baptist Convention, are encouraged to place the annuity portion of each gift annuity on deposit with the Southern Baptist Foundation or GuideStone Financial Resources of the Southern Baptist Convention and enter into a contractual agreement with the Southern Baptist Foundation or GuideStone Financial Resources to pay the annuity payments required under the gift annuity agreement. This provision shall not apply to gifts of property, real or personal, the income of which is to go to the donor without further or additional obligation on the part of the entity accepting the gift. The Southern Baptist Foundation and GuideStone Financial Resources of the Southern Baptist Convention shall, when determining the amounts required to fund the annuity portion of any gift annuity agreement, use mortality, interest, and expense rates which are approved or recommended by any appropriate regulatory authority, if any, or which are based on sound actuarial statistics.
 - X. Indebtedness/Liability: An entity or institution shall not create any liability or indebtedness, except such as can and will be repaid out of its anticipated receipts for current operations within a period of three (3) years, without the consent of the Convention or the Executive Committee. In order to obtain such approval, the entity must file a statement showing the source of such anticipated receipts.
 - Such consent must be likewise obtained for a purchase of properties (directly or indirectly or through ownership of controlling stock in other corporations or otherwise) subject to liens or encumbrances which cannot be repaid out of its anticipated receipts for current operations within a period of three (3) years.

XI. Capital Fund Allocations: Capital funds are allocated for the purpose of obtaining, expanding, improving, or maintaining properties owned by entities of the Southern Baptist Convention and essential to implementing entity program assignments.

Capital funds are used in projects which add to the long-range assets of the entity.

In making allocations for capital funds, priority shall be given to those projects which make the greatest contribution to advancing the overall objectives of the Southern Baptist Convention in bringing men to God through Jesus Christ.

Capital funds projects shall cost more than \$5,000 and have a projected life span of more than five (5) years.

Items such as office equipment, furniture replacement, or books shall not be acquired through the capital fund allocation process.

Repairs and maintenance of income-producing property shall be made from earned income. Major repairs to non income-producing property may be considered as being eligible for capital fund allocations.

XII. Contingent Reserves: Each entity of this Convention shall set up as soon as possible a reserve for contingencies to provide for deficits that may occur either through decreased receipts or through emergencies or both. The maximum amount of contingent reserve of any entity shall be determined by the entity, subject to the approval of the Convention. Entities shall state on the balance sheets of the annual audits the amounts in Contingent Reserve Funds.

XIII. Financial Report:

A. Audit Reports – The entities of the Convention and the Executive Committee shall close their books and accounts as of the close of business on September 30 of each year, or July 31 in the case of the seminaries, or December 31 in the case of the International Mission Board and GuideStone Financial Resources, and have them audited by an independent certified public accountant (the external auditor) in accordance with auditing standards generally accepted in the United States of America.

Each entity of the Convention shall forward a copy of its external auditor's audit report (or, if more than one, all such reports) to the Executive Committee, as soon as possible after the close of its fiscal year. Additionally, as a part of this annual submission process, each entity shall also submit a statement signed by its chief executive officer and the chief financial officer which affirms that the books and accounts are accurate and complete to the best of the officer's knowledge, and that the officer believes the corporation's internal controls are adequate.

Each entity and the Executive Committee shall appoint a committee of its own trustees to undertake and accomplish duties pertinent to audit reports. These committees shall be appointed, and the trustees serving on the committees shall operate, independent of influence by their corporation's management, and each such committee shall include at least one trustee who is competent by training and experience in fiscal matters. The duties these committees shall perform for their respective entities shall include:

- 1) recommending the appointment of the external auditor.
- 2) studying the external auditor's audit report upon its completion,
- 3) maintaining the independence of the entity's financial auditors,

- reviewing the entity's critical accounting policies and decisions and the adequacy of its internal control systems,
- preserving the integrity of the financial reporting process implemented by management, and
- 6) assuring that the business procedures listed in Article XVII are followed.

As a part of each external auditor's audit report, the external auditor shall prepare for the entity's audit committee a separate letter on the auditing firm's letterhead (the "management letter") in which the external auditor makes any recommendations concerning the entity's financial and accounting policies, processes, internal controls, or other matters. If the external auditor has no recommendations, he should so state in the management letter to the entity's audit committee. The entity's administration shall forward a copy of the management letter along with any comments that the administration might deem desirable to the Executive Committee simultaneously with the external auditor's audit report, for review and response (if appropriate) by the Executive Committee. The process of submission and review of the external auditors' audit reports and management letters of the several entities by the Executive Committee shall be governed by the assigned responsibilities and limitations upon authority described in SBC Bylaw 18 E and its subparagraphs (6), (7), (9), and (12).

When securities are placed for holding with a trustee (i.e. bank, trust company, foundation, etc.), a certified statement from such trustee should be made to the external auditor and be made a part of the annual external auditor's audit report or submitted as a supplement to the report.

- B. *Printing of Reports* The financial report of each entity and of the Executive Committee shall be printed in the Convention *Book of Reports*, or the Convention *Annual*, and shall contain the following six items, the first five of which come from its latest annual audit report:
 - 1. Statement of Financial Position
 - 2. Statement of Activities (revenues, expenses, and other changes in net assets)
 - 3. Statement of Cash Flows
 - 4. Classified list of investments by fund and type of investment
 - 5. Receipts by states of contributions. These should show:
 - a. Cooperative Program receipts received through the Executive Committee
 - b. Designated receipts received through the Executive Committee
 - c. Gifts not received through the Executive Committee
 - 6. A statement executed by the chair of the entity's board attesting that the board's officers confirm the following fiscal conditions exist:
 - a. The expenses and perquisites of the president are not excessive and are in keeping with biblical stewardship, including every emolument and personal benefit of any kind (and specifically including housing, travel, automobile(s), and personal assistants) all valued at market rates.
 - b. All corporate expenses are reasonable and incurred to accomplish the entity's Organization Manual mission statement, Organization Manual ministry assignments, and any other responsibilities previously approved by the messengers of the Southern Baptist Convention and still in force.

c. All corporate expenses are incurred by the administration in a manner that reflects integrity and avoids appearances of impropriety while upholding a positive Christian witness to the Convention and beyond.

LifeWay Christian Resources shall include in its annual report to the Convention information on the amount of funds transferred to state conventions during the preceding year.

At the end of the presentation of entity financial data in each SBC *Book of Reports*, a statement shall be inserted which discloses that the entities have all supplied (or naming which have and which have not, if some have not) the statement required by Article XIII B 6, above, and setting forth the elements thereof, in order that the messengers and the Convention's affiliated churches may be annually reassured that those fiscal conditions set forth are continuing to be maintained by the Convention's entities.

XIV. Safeguarding of Funds: All persons who transfer or safeguard funds or securities of the Convention or any entity of the Convention shall be bonded in an amount sufficient to protect against loss of the funds or securities involved. Such bonds may be reviewed and approved by the Convention or its Executive Committee.

Members of cooperating Southern Baptist churches shall have access to information from the records of Southern Baptist Convention entities regarding income, expenditures, debts, reserves, operating balances, and salary structures.

The securities of all Convention entities shall be held and maintained in a prudent manner, including under such internal controls as may be recommended in the entity's annual audit

- XV. New Enterprises: No new enterprise involving expenditure of money shall be authorized by the Convention except upon favorable action by the Convention in two (2) succeeding annual meetings; provided, however, that this restriction shall not apply to a recommendation of any entity of the Convention concerning its own work. In the event any new hospital propositions are made, they must be considered as new enterprises of the Convention, whether money is involved at the time of the acquiring of such property or not, and must be presented to two (2) succeeding annual sessions of the Convention.
- **XVI. Appropriations by the Entities:** No entity shall make any appropriation to any cause or for any purpose other than for the promotion of its own work except by the approval or upon the instruction of the Convention or of the Executive Committee.

LifeWay Christian Resources shall be required to transfer funds to the Southern Baptist Convention each year to be used as the Convention determines. LifeWay Christian Resources shall not be permitted or required to transfer funds to other Southern Baptist Convention entities or committees.

XVII. Business Procedure: Entity boards of trustees should oversee the operations of the entity in such a manner as will assure effective and ethical management. Disclosures of the entity's relationship with other entities, its activities, liabilities, commitments, and results of operations should be accurate and complete and include all material information. The entity should not make any loan from funds of the entity to a trustee. The entity should not make any loan from funds of the entity to an officer or employee without having first obtained the approval of its board (or its delegated subcommittee) after disclosure of all relevant details. Employees and trustees should not appropriate for personal advantage any corporate property or business opportunities which should be enjoyed by the entity.

As a normal operating policy, each entity of the Southern Baptist Convention shall refrain from entering any business transaction with a trustee or employee, or a business enterprise in which a trustee or employee has an interest. An exception to this policy may be made, at the discretion of the board of trustees, in any case wherein it appears that a commodity or service is unavailable on a more favorable basis from any other source, or a commodity or service, at the discretion of the board, is found to be in the best interest of the entity. Competitive bids should be taken if possible. In any case being considered for exception, the extent of the trustee's or employee's interest shall be disclosed to the entire board.

XVIII. Professional Services: The Executive Committee at its discretion may employ an auditor to study the audited report with the auditors of the entities in the light of Convention instructions.

The Executive Committee at its discretion may employ an engineer or architect to study proposed capital projects or maintenance of present capital assets.

XIX. Film, Publication, and Merchandising Policy: All entities of the Convention should utilize the services of LifeWay Christian Resources to the maximum feasible extent for editing, publishing, and distributing printed materials, films, filmstrips, recordings, and other materials that are to be sold.

LifeWay Christian Resources should continue to pay royalties to entities that originate materials, as to other publishers. Entities that originate materials should have the option of having them published by LifeWay Christian Resources or by other publishers. Entities should be authorized to publish in their own names periodicals that promote their own work, books, and manuals dealing with principles and methods of programs for which they are responsible, materials subject to early obsolescence, and other materials for free distribution. Entities other than LifeWay Christian Resources that find it necessary to establish editing services and to contract for printing services should do so only to meet their own requirements unless specifically authorized by the Convention to provide such services to other entities.

A. All entities should distribute through the book stores of LifeWay Christian Resources the materials that are to be sold, with the exception that periodicals and other materials subject to early and/or frequent obsolescence may be distributed from their own principal offices. No entity other than LifeWay Christian Resources should be authorized to operate book stores or other retail or wholesale outlets at any location other than its principal office.

The Executive Committee of the Southern Baptist Convention should review periodically the financial agreements entered into by LifeWay Christian Resources and other Convention entities and should, whenever appropriate, recommend changes in Convention policies and revisions of existing policies related to such agreements. At the request of any Convention entity, this committee should also suggest to LifeWay Christian Resources and other Convention entities steps that they should take to resolve any disagreements that arise concerning financial agreements.

- B. The North American Mission Board should be designated and recognized as the sole producer and distributor of films for television consistent with its statement of Ministry Relationships. It is understood that the North American Mission Board may use for television other films, at its own discretion, produced by other entities.
- C. LifeWay Christian Resources should make available any films which it produces for use by the churches to the North American Mission Board for use in television

without charge, except print cost, and the North American Mission Board should provide for distribution by LifeWay Christian Resources to the churches any films which it produces for radio and television without charge, except print cost. The North American Mission Board may also use film produced by other entities of the Convention for distribution to the churches without charge, except print cost, if such film is to be used in television.

- D. Any entity producing films of any type should notify other entities regularly producing films of the content and purpose of the film while in the planning stages in order that duplication may be avoided.
- E. No entity shall launch a new periodical for general distribution to the churches or to members of the churches without first outlining the purpose of the periodical and obtaining the approval of the Convention or its Executive Committee. This shall not apply to curriculum materials published for use by church program organizations.
- F. The North American Mission Board shall offer records or tapes it has produced for radio and television use to LifeWay Christian Resources on consignment, or some other basis mutually agreeable to both parties, for sale in the book stores or through record clubs. The North American Mission Board shall be authorized to offer to listeners recordings it has produced for radio and television use and which are not selected by LifeWay Christian Resources. The North American Mission Board shall be authorized to make use of records and tapes returned by LifeWay Christian Resources in audience building.
- **XX. Publications:** The plans and methods herein set forth shall be published each year in the Convention *Annual*, following the Bylaws of the Convention.
- **XXI. Amendments:** This Business and Financial Plan may be amended by two-thirds of the messengers present and voting at any time except during the last session of the Convention.

Organization Manual

PREFACE

In 1960 the Southern Baptist Convention adopted the following bylaw. It shall be the function of the Executive Committee:

~To maintain an official organization manual defining the responsibilities of each agency of the Convention for conducting specific programs and for performing other functions. The manual shall cite the actions of the Convention that assigned the programs and other functions to the agency. The Executive Committee shall present to the Convention recommendations required to clarify the responsibilities of the agencies for programs and other functions, to eliminate overlapping assignments of responsibility, and to authorize the assignment of new responsibilities for programs or functions to agencies.

—SBC Annual 1960, p. 5

Beginning that same year the Convention approved program statements for all the entities. These were brought into uniform styling and form by another bylaw approved by the Convention in 1967:

14. Program Statements. The program statements of the agencies as approved by the Southern Baptist Convention and published in the *1967 Annual* and subsequently amended express the policy of the Convention with respect to the programs of the agencies of the Convention.

—SBC Annual 1967, p. 61

On November 1, 1967, the Executive Committee published its first complete organization manual. Since then the Convention has made numerous changes in the ministries (formerly programs) of the entities which render this first manual out of date.

In the following pages are presented all of the ministries, as approved by the Convention. At the bottom of the last page for each one of them, you will find the dates when these ministries were approved, or when changes were made.

Please find at the end of this manual the procedures adopted by the Executive Committee for changing ministry statements.

On June 20, 1995, the Southern Baptist Convention adopted Covenant for a New Century with an introduction to ministry statements as follows:

Ministry statements assigned to each Southern Baptist Convention entity are rooted in and measured by our shared mission. The charge assigned to each entity is founded upon the conviction that the entities of the Convention exist to serve the churches, their ministries, and mission. The statements have been developed in order that each entity will serve the Convention's mission to the greatest standard of faithfulness and the maximum standard of stewardship.

These ministry statements will replace the present program statements as assigned to the entities of the Convention. The ministry statements, a statement of cooperation, a listing of relationships for cooperation, and details of the process of cooperation will be published in the *Organization Manual of the Southern Baptist Convention* as required by SBC Bylaw 20,(5),(m). [Note: This is now Bylaw 18E (13).

Beginning in the fall of 2006, *The Organization Manual* began being printed in each year's *SBC Annual* and *SBC Book of Reports* among the other governing documents of the Convention to keep Southern Baptists apprised of each entity's charge. (See Item 160, 2006 *SBC Annual*, p. 94, and pp. 204-205.)

THE INTERNATIONAL MISSION BOARD

of the Southern Baptist Convention

MISSION

The International Mission Board exists to assist the churches of the Southern Baptist Convention to be on mission with God in penetrating the unevangelized world outside the United States and Canada with the gospel and making Christ known among all people.

MINISTRIES

1. Assist churches by evangelizing persons, planting Baptist churches, and nurturing church planting movements among all people groups outside the United States and Canada; and, provide specialized, defined and agreed upon assistance to the North American Mission Board in assisting churches to reach unreached and underserved people groups within the United States and Canada.

Develop and maintain a systematic strategy for gospel proclamation and planting churches that will result in the rapid reproduction and multiplication of local indigenous congregations that will make the gospel accessible to all persons among every ethno-linguistic people group; assist national conventions and unions in providing programs of discipleship and leadership training; develop and distribute relevant electronic and print media that support evangelism and church planting, and facilitate the translation and distribution of the Bible, Scripture portions, and other materials in indigenous languages.

2. Assist churches in sending and supporting Southern Baptist missionaries and volunteers by enlisting, equipping, and enabling them to fulfill their calling.

Enlist, appoint, equip, and provide support for God-called Southern Baptist missionaries to serve in long-term and short-term channels of service who give evidence of piety, zeal for their Master's kingdom, conviction of truth as held by Southern Baptists, and giftedness for cross-cultural witness; inform, promote, and provide opportunities for Southern Baptist volunteers to assist in the ministries of the International Mission Board through projects of various duration, and provide resources and materials for training and equipping these volunteers.

3. Assist churches and partners to mobilize Southern Baptists to be involved in international missions through praying, giving, and going.

Inform, challenge, and work in partnership with local churches, associations, state conventions, and other SBC entities to enable Southern Baptists to fulfill the Great Commission overseas by facilitating involvement in prayer strategies, encouraging generous and sacrificial giving to missions through the Cooperative Program and Lottie Moon Christmas Offering, and promoting channels for volunteer and missionary service.

4. Assist churches in fulfilling their international missions task by developing global strategies, including human needs based ministries, and providing leadership, administrative support, and financial accountability for implementation of these strategies.

Provide and maintain an organizational structure and support staff with appropriate leadership and financial management that are designed to implement a comprehensive program to reach the whole world with the gospel through direct evangelism and creative access platform ministries; utilize hospitals, clinics, community health, agricultural, and other development programs, hunger relief and disaster response to meet human needs and share the gospel.

RELATIONSHIPS

The International Mission Board will work within the Southern Baptist Convention entity relationship guidelines approved by the Great Commission Council and the Executive Committee and printed in the *Organization Manual of the Southern Baptist Convention*.

First ministry statement approved by the Southern Baptist Convention June 20, 1995. See SBC Annual 1995, p. 46 and pp. 165-173

Organization Manual

THE NORTH AMERICAN MISSION BOARD

of the Southern Baptist Convention

MISSION

The North American Mission Board exists to work with churches, associations and state conventions in mobilizing Southern Baptists as a missional force to impact North America with the Gospel of Jesus Christ through evangelism and church planting by:

MINISTRIES

1. Assisting churches in planting healthy, multiplying, evangelistic Southern Baptist churches in the United States and Canada.

Work in partnership with churches, associations, and state conventions to start new congregations with a priority to reach population centers and underserved people groups; lead a missional movement to encourage Southern Baptist churches to become church planting congregations.

2. Assisting churches in the ministries of evangelism and making disciples.

Equip Southern Baptists for faithful evangelism; encourage churches in evangelism and discipleship; implement direct evangelism projects; prioritize spiritual awakening; develop an evangelism strategy for reaching North America with the Gospel.

3. Assisting churches by appointing, supporting and assuring accountability for missionaries serving in the United States and Canada.

Appoint, approve, support and supervise missionaries assigned to accomplish the ministries of NAMB; endorse chaplains; enlist and assist bivocational ministers in mission service.

4. Assisting churches by providing missions education and coordinating volunteer missions opportunities for church members.

Develop organizations, services, and materials for establishing, enlarging, and improving missions and ministry learning and involvement experiences in churches; assist in volunteer mission involvement.

5. Assisting churches by providing leadership development.

Equip pastors for effective congregational leadership, contextual evangelism, and church planting; connect pastors to pastors through leadership development; encourage pastors as they serve in diverse congregational settings.

6. Assisting churches in relief ministries to victims of disaster and other people in need.

Provide appropriate assistance and coordination in service to state Baptist conventions when multi-state and national disaster responses are needed; coordinate with federal government as well as national disaster relief entities to ensure good response coordination on behalf of Southern Baptist Disaster Relief; direct and assist Christian social ministries.

RELATIONSHIPS

The North American Mission Board will work within the Southern Baptist Convention entity relationship guidelines approved by the Great Commission Council and the Executive Committee and printed in the *Organization Manual of the Southern Baptist Convention*.

First ministry statement approved by the Southern Baptist Convention June 20, 1995. See SBC Annual 1995, p. 46 and pp. 165-173.

LIFEWAY CHRISTIAN RESOURCES

of the Southern Baptist Convention

MISSION

LifeWay Christian Resources exists to assist churches and believers to evangelize the world to Christ, develop believers, and grow churches by being the best provider of relevant, high quality, high value Christian products and services.

MINISTRIES

1. Assist churches in the development of church ministries.

Provide programs, products, and services that help churches grow in the areas of Bible study, discipleship, music, worship, administration, media/library, recreation, fellowship, and family ministry; consult with church leaders regarding total church growth concepts, strategies, and resources.

2. Assist churches in ministries to college and university students.

Contribute to the effectiveness of churches and to individual spiritual growth by developing a program, products, and services that may be used in establishing, administering, enlarging, and improving ministry with college students, faculty, and administration.

3. Assist churches with Christian schools and homeschool ministries.

Provide consultation, products, and services needed by churches with Christian schools and members educating through homeschools.

4. Assist churches in ministries to men and women.

Contribute to the effectiveness of churches and to individual spiritual growth by developing a program, products, and services that may be used in establishing, administering, and improving ministries to men and women.

5. Assist churches through the operation of conference centers and camps.

Develop, promote, and operate conference and resident camp facilities useful to Southern Baptist Convention entities, state conventions, associations, and churches in establishing, enlarging, and improving their ministries.

6. Assist churches through the publication of books and Bibles.

Produce, publish, and distribute products, including books, of Christian content and purpose and Bibles that contribute to the effectiveness of churches and individuals.

7. Assist churches through the operation of LifeWay Christian Stores.

Serve people and the churches, associations, state conventions, and agencies of the Southern Baptist Convention by distributing appropriate products through LifeWay Christian Stores.

8. Assist churches through church architecture consultation and services.

Develop products and services needed by Southern Baptist churches, associations, state conventions, and denominational entities to assist them in planning, financing, furnishing, equipping, and utilizing property.

9. Assist churches in capital fund raising.

Provide leadership to churches in securing funds for capital needs.

10. Assist churches by conducting research and compiling statistics.

Conduct research and compile statistics on matters relating to, and of interest to, Southern Baptists, noting future trends and possible effects on church practice, productivity, witness, and health, and tender reports to the Executive Committee for review and possible report or action in an SBC annual meeting.

RELATIONSHIPS

LifeWay Christian Resources will work within the Southern Baptist Convention entity relationship guidelines approved by the Great Commission Council and the Executive Committee and printed in the *Organization Manual of the Southern Baptist Convention*.

Original program statement approved June 2, 1965. See SBC Annual 1965, pp. 61-67.

Finally approved May 31, 1967. See SBC Annual 1967, pp. 61, 103-117.

New statement approved by the Southern Baptist Convention June 6, 1972. See SBC Annual 1972, pp. 60-67.

Amended June 12, 1973. See SBC Annual 1973, p. 55.

Amended June 11, 1974. See SBC Annual 1974, p. 60.

Amended June 10, 1975. See SBC Annual 1975, pp. 59-60.

Amended June 15, 1976. See SBC Annual 1976, pp. 36-37.

Amended June 13, 1984. See SBC Annual 1984, pp. 49-50.

Revised June 11, 1985. See SBC Annual 1985, pp. 38-58.

Amended June 13, 1989. See SBC Annual 1989, pp. 36-37.

Amended June 4, 1991. See SBC Annual 1991, pp. 46, 48.

First ministry statement approved by the Southern Baptist Convention June 20, 1995. See SBC Annual 1995, p. 46 and pp. 165-173.

Amended June 13, 2006. See SBC Annual 2006, pp. 62-64.

Amended June 12, 2007. See SBC Annual 2007, pp. 68-69.

THEOLOGICAL SEMINARIES

of the Southern Baptist Convention

MISSION

Southern Baptist Theological Seminaries exist to prepare God-called men and women for vocational service in Baptist churches and in other Christian ministries throughout the world through programs of spiritual development, theological studies, and practical preparation in ministry.

MINISTRIES

1. Assist churches by programs of prebaccalaureate and baccalaureate theological education for ministers.

Provide for students who have at least the equivalent of high school education biblical, theological, historical, and practical studies designed to develop ministerial competencies; provide extension study opportunities for persons in church vocations who have not completed college or seminary training, persons not in church vocations who desire theological training which is academically oriented, and seminary-trained persons desiring opportunities for continuing education.

2. Assist churches by programs of master's level theological education for ministers.

Provide theological education leading to a Master's Degree for those whom the churches recommend as called by God for a lifetime of leadership in the various ministries of the churches and other areas of Christian service.

3. Assist churches by programs of professional doctoral education for ministers.

Provide advanced theological education for persons who have earned a basic theological degree and have given evidence of capacity for effective performance in ministry to the churches.

4. Assist churches by programs of research doctoral education for ministers and theological educators.

Provide graduate theological education for persons who have completed their basic theological studies and have given evidence of academic ability and capacity for research, writing, and teaching.

5. Assist churches through the administration of the Southern Baptist Historical Library and Archives.

Operate the official Southern Baptist Convention library and archives as a national center for the study of Baptists.

RELATIONSHIPS

Southern Baptist seminaries will work within the Southern Baptist Convention entity relationship guidelines approved by the Great Commission Council and the Executive Committee and printed in the *Organization Manual of the Southern Baptist Convention*.

First program statement approved by the Southern Baptist Convention May 20, 1964. See SBC Annual 1964, pp. 60-62.

Finally approved May 31, 1967. See SBC Annual 1967, pp. 61, 120-122.

Amended June 12, 1973. See SBC Annual 1973, pp. 69-70.

Amended June 11, 1974. See SBC Annual 1974, pp. 57-59.

Completely rewritten and approved by the Southern Baptist Convention June 12, 1979. See SBC Annual 1979, pp. 37-39.

Amended June 15, 1993. See SBC Annual 1993, p. 74.

First ministry statement approved by the Southern Baptist Convention June 20, 1995. See SBC Annual 1995, p. 46 and pp. 165-173.

THE ETHICS AND RELIGIOUS LIBERTY COMMISSION

of the Southern Baptist Convention

MISSION

The Ethics and Religious Liberty Commission exists to assist the churches by helping them understand the moral demands of the gospel, apply Christian principles to moral and social problems and questions of public policy, and to promote religious liberty in cooperation with the churches and other Southern Baptist entities.

MINISTRIES

1. Assist churches in applying the moral and ethical teachings of the Bible to the Christian life.

Provide research, information resources, consultation, and counsel to denominational entities, churches, and individuals with regard to the application of Christian principles in everyday living and in the nation's public life.

2. Assist churches through the communication and advocacy of moral and ethical concerns in the public arena.

Represent Southern Baptists in communicating the moral and ethical positions of the Southern Baptist Convention to the public and to public officials.

3. Assist churches in their moral witness in local communities.

Provide information resources that inform and equip churches for active moral witness in their communities.

4. Assist churches and other Southern Baptist entities by promoting religious liberty.

Provide information and counsel to denominational entities, churches, and individuals regarding appropriate responses to religious liberty concerns; represent Southern Baptists in communicating the positions of the Southern Baptist Convention on religious liberty issues to the public and to public officials.

RELATIONSHIPS

The Ethics and Religious Liberty Commission will work within the Southern Baptist Convention entity relationship guidelines approved by the Great Commission Council and the Executive Committee and printed in the *Organization Manual of the Southern Baptist Convention*.

First ministry statement approved by the Southern Baptist Convention June 20, 1995. See SBC Annual 1995, p. 46 and pp. 165-173.

GUIDESTONE FINANCIAL RESOURCES

of the Southern Baptist Convention

MISSION

GuideStone Financial Resources exists to assist the churches, denominational entities, and other evangelical ministry organizations by making available retirement plan services, life and health coverage, risk management programs, and personal and institutional investment programs.

MINISTRIES

 Assist churches, denominational entities, and other evangelical ministry organizations by making available retirement plan programs for their ministers and employees.

Make available retirement plan programs and related services for ministers and denominational employees.

Assist churches, denominational entities, other evangelical ministry organizations, and like-minded individuals by making available life and health coverage and risk management programs.

Make available medical, life, and disability programs and other risk management programs to respond to the needs of churches, denominational entities, other evangelical ministry organizations, and like-minded individuals.

3. Assist churches and denominational entities through relief to Southern Baptist ministers and Southern Baptist denominational employees.

Make available a channel through which Southern Baptists can extend systematic financial help to Southern Baptist ministers and denominational employees and their widows who are in need and to interpret the channel to Southern Baptists for the purpose of eliciting support.

4. Assist churches, denominational entities, other evangelical ministry organizations, and like-minded investors by making available a personal investment program to their ministers and employees and their spouses, and to like-minded investors.

Make available personal investment program and related services to further enhance the financial security of ministers and other employees and their spouses.

5. Assist churches and denominational entities by making available institutional investment services through cooperative agreements with state Baptist foundations (or state Baptist conventions where no foundation exists). Assist other evangelical ministry organizations by making available institutional investment services.

Develop mutually beneficial relationships with the state Baptist conventions and foundations and the Southern Baptist Foundation to assist Southern Baptist institutions in the states and the Southern Baptist Convention entities with their institutional investment needs. Develop relationships with other organizations that will enhance investment opportunities.

RELATIONSHIPS

GuideStone Financial Resources will work within the Southern Baptist Convention entity relationship guidelines approved by the Great Commission Council and the Executive Committee and printed in the *Organization Manual of the Southern Baptist Convention*.

First program statement approved by the Southern Baptist Convention May 8, 1963. See *SBC Annual 1963*, pp. 55-56. Amended May 25, 1966. See *SBC Annual 1966*, pp. 56-57.

Finally approved May 31, 1967. See SBC Annual 1967, pp. 61, 118-119.

Amended June 14, 1988. See SBC Annual 1988, pp. 52-53.

First ministry statement approved by the Southern Baptist Convention June 20, 1995. See SBC Annual 1995, p. 46 and pp. 165-173.

Amended June 13, 2000. See SBC Annual 2000, pp. 66-67.

Amended June 12, 2007. See SBC Annual 2007, pp.74-75.

Amended June 11, 2013. See SBC Annual 2013, pp. 64-66.

Organization Manual

THE EXECUTIVE COMMITTEE

of the Southern Baptist Convention

MISSION

The Executive Committee exists to minister to the churches of the Southern Baptist Convention by acting for the Convention ad interim in all matters not otherwise provided for in a manner that encourages the cooperation and confidence of the churches, associations, and state conventions and facilitates maximum support for worldwide missions and ministries.

MINISTRIES

 Assist churches through conducting and administering the work of the Convention not otherwise assigned.

Manage according to the Southern Baptist Convention Bylaws, Bylaw 18, The Executive Committee; manage the operation of the Southern Baptist Convention Building according to guidelines adopted by building occupants.

2. Assist churches by providing a Convention news service.

Provide regular news releases about Southern Baptists; serve as the Convention's press representative; coordinate news operations for annual meetings of the Southern Baptist Convention.

3. Assist churches by providing a Convention public relations service.

Interpret the Southern Baptist Convention to internal and external publics.

4. Assist churches, denominational agencies, and state conventions through estate planning consultation and investment management for funds designated for support of Southern Baptist causes.

Consult with individuals, denominational agencies, and state conventions regarding wills, gifts, trusts, or deeds which benefit Baptist causes; provide investment management for a balanced portfolio of securities.

5. Assist churches through the promotion of cooperative giving.

Consult with state conventions and Southern Baptist Convention entities regarding cooperative giving advancement; interpret the Cooperative Program as the basic channel of support for the ministries of the state conventions and the Southern Baptist Convention.

6. Assist churches in stewardship education.

Produce, develop, publish, and distribute products that help Southern Baptists to grow in commitment to Jesus Christ by applying biblical principles of stewardship.

RELATIONSHIPS

The Executive Committee will work within the Southern Baptist Convention entity relationship guidelines approved by the Great Commission Council and the Executive Committee and printed in the *Organization Manual of the Southern Baptist Convention*.

First program statement approved by the Southern Baptist Convention May 31, 1967. See SBC Annual 1967, pp. 61, 55-56.

Revised statement approved by the Southern Baptist Convention June 9, 1992. See SBC Annual 1992, pp. 43-46.

First ministry statement approved by the Southern Baptist Convention June 20, 1995. See SBC Annual 1995, p. 46 and pp. 165-173.

Amended June 13, 2006. See SBC Annual 2006, pp. 62-64.

Southern Baptist Convention Entity Relationship Guidelines

- 1. Entities are to relate to each other cooperatively and voluntarily out of deep convictions of faith in Christ and the urgency to serve Him effectively in assisting churches.
- Entities are to respect Ministry Statements as both directives and restraints in the same manner as the SBC Bylaws and Business and Financial Plan and honor them in working together to assist churches in their ministries.
- 3. Entities are to work together through established processes of the Great Commission Council to determine needs of churches and ways to meet these needs, and, wherever appropriate, to coordinate the activities and resources involved in meeting them.
- 4. Entities are to work together for mutual reinforcement and for promoting the total work of the Convention.
- 5. Entity administrators are to ensure that their employees understand the need and the processes for working cooperatively with the personnel of all entities in the spirit of Matthew 7:12 (HCSB): "Therefore, whatever you want others to do for you do also the same for them," and are committed to honor them in day-to-day operations.
- 6. Entities exploring the possibility of launching new programs, projects, or services are to provide information to the Great Commission Council and/or its committees and other entities whose assignment(s) may be closely related to the new venture in order to avoid conflict with another entity's Ministry Statement and to allow for timely review, feedback, clarification of relationships, and discovery of supportive activities by other entities.
- 7. Entities are to communicate with state convention, association, and church leadership in keeping with their Ministry Statements and in order to provide churches maximum service with minimum confusion
- 8. Entities are to initiate relationships with or respond to initiatives of organizations outside the Southern Baptist Convention according to their respective Ministry Statements and assist, as needed, by directing such organizations to appropriate entities.

Organization Manual

WOMAN'S MISSIONARY UNION

Auxiliary to Southern Baptist Convention

MISSION

Woman's Missionary Union assists churches in developing and implementing a comprehensive strategy of missions in order that a church can fulfill its total mission in the world. Woman's Missionary Union challenges Christian believers to understand and be radically involved in the mission of God

MINISTRIES

1. Assist churches in the development of Woman's Missionary Union organizations.

Provide programs, products and services that help churches and individuals grow in missions awareness and involvement.

2. Assist churches in Christian development for women in missions.

Assist churches by providing plans and materials that contribute to the individual woman's spiritual growth and missions consciousness.

3. Assist churches through the publication and distribution of magazines and products.

Produce, publish, and distribute magazines and products that help churches and individuals grow in commitment to Jesus Christ by applying biblical concepts of missions.

RELATIONSHIPS

Woman's Missionary Union will work within the Southern Baptist Convention entity relationship guidelines approved by the Great Commission Council and the Executive Committee and printed in the *Organization Manual of the Southern Baptist Convention*.

As an auxiliary, Woman's Missionary Union's program statement is at the discretion of the WMU. The Southern Baptist Convention does not assign ministries to Woman's Missionary Union

PROCEDURE FOR CHANGING MINISTRY STATEMENTS

- A. Amendments to ministry statements may be initiated by any messenger or by the SBC Executive Committee. Amendments may also be initiated by any SBC entity at any time with the approval of the entity's trustees. Conferences with Executive Committee staff on matters of form and relationship are desirable. Where relationships are involved, these are discussed with all parties concerned before submission to the Executive Committee.
- B. Proposed changes in ministry statements are circulated to SBC entity executives, state convention executives, and state Baptist paper editors before presentation to the Executive Committee for approval as recommendations to the SBC.
- C. Amendments are presented to the Cooperative Program Subcommittee of the Executive Committee and all parties have opportunity to express their point of view before that committee makes its final recommendation to the Executive Committee. Ministry statement changes approved by the Executive Committee are recommended to the Southern Baptist Convention at its next meeting.
- D. All ministry changes must be approved by a majority vote of the messengers present in the Southern Baptist Convention in session.
 - Approved by the SBC Executive Committee, February 20, 2007

Legal Names and Addresses

of CORPORATIONS RELATED to the SOUTHERN BAPTIST CONVENTION

The Executive Committee of the Southern Baptist Convention

901 Commerce Street, Nashville, TN 37203-3699

The International Mission Board of the Southern Baptist Convention

P.O. Box 6767, Richmond, VA 23230-0767 3806 Monument Avenue, Richmond, VA 23230

The North American Mission Board of the Southern Baptist Convention, Inc.

4200 North Point Parkway, Alpharetta, GA 30022

LifeWay Christian Resources of the Southern Baptist Convention

One LifeWay Plaza, Nashville, TN 37234

GuideStone Financial Resources of the Southern Baptist Convention

2401 Cedar Springs Road, Dallas, TX 75201

The Southern Baptist Theological Seminary

2825 Lexington Road, Louisville, KY 40280

The Southwestern Baptist Theological Seminary

P.O. Box 22000, Fort Worth, TX 76122 2001 W. Seminary Drive, Fort Worth, TX 76115

New Orleans Baptist Theological Seminary

3939 Gentilly Boulevard, New Orleans, LA 70126

Golden Gate Baptist Theological Seminary

201 Seminary Drive, Mill Valley, CA 94941

The Southeastern Baptist Theological Seminary, Inc.

P.O. Box 1889, Wake Forest, NC 27587 120 South Wingate Street, Wake Forest, NC 27587

Midwestern Baptist Theological Seminary, Inc.

5001 North Oak Trafficway, Kansas City, MO 64118

The Ethics and Religious Liberty Commission of the Southern Baptist Convention

901 Commerce Street, Suite 550, Nashville, TN 37203-3696

Woman's Missionary Union, Auxiliary to Southern Baptist Convention

P.O. Box 830010, Birmingham, AL 35283-0010

100 Missionary Ridge, Birmingham, AL 35242

The Baptist Faith and Message



adopted by the Southern Baptist Convention June 14, 2000, Orlando, Florida

Baptists are a people of deep beliefs and cherished doctrines. Throughout our history we have been a confessional people, adopting statements of faith as a witness to our beliefs and a pledge of our faithfulness to the doctrines revealed in Holy Scripture.

Our confessions of faith are rooted in historical precedent, as the church in every age has been called upon to define and defend its beliefs. Each generation of Christians bears the responsibility of guarding the treasury of truth that has been entrusted to us [2 Timothy 1:14]. Facing a new century, Southern Baptists must meet the demands and duties of the present hour.

New challenges to faith appear in every age. A pervasive anti-supernaturalism in the culture was answered by Southern Baptists in 1925, when the *Baptist Faith and Message* was first adopted by this Convention. In 1963, Southern Baptists responded to assaults upon the authority and truthfulness of the Bible by adopting revisions to the *Baptist Faith and Message*. The Convention added an article on "The Family" in 1998, thus answering cultural confusion with the clear teachings of Scripture. Now, faced with a culture hostile to the very notion of truth, this generation of Baptists must claim anew the eternal truths of the Christian faith.

Your committee respects and celebrates the heritage of the *Baptist Faith and Message*, and affirms the decision of the Convention in 1925 to adopt the *New Hampshire Confession of Faith*, "revised at certain points and with some additional articles growing out of certain needs" We also respect the important contributions of the 1925 and 1963 editions of the *Baptist Faith and Message*.

With the 1963 committee, we have been guided in our work by the 1925 "statement of the historic Baptist conception of the nature and function of confessions of faith in our religious and denominational life" It is, therefore, quoted in full as a part of this report to the Convention:

- (1) That they constitute a consensus of opinion of some Baptist body, large or small, for the general instruction and guidance of our own people and others concerning those articles of the Christian faith which are most surely held among us. They are not intended to add anything to the simple conditions of salvation revealed in the New Testament, viz., repentance toward God and faith in Jesus Christ as Saviour and Lord.
- (2) That we do not regard them as complete statements of our faith, having any quality of finality or infallibility. As in the past so in the future, Baptists should hold themselves free to revise their statements of faith as may seem to them wise and expedient at any time.
- (3) That any group of Baptists, large or small, have the inherent right to draw up for themselves and publish to the world a confession of their faith whenever they may think it advisable to do so.
- (4) That the sole authority for faith and practice among Baptists is the Scriptures of the Old and New Testaments. Confessions are only guides in interpretation, having no authority over the conscience.
- (5) That they are statements of religious convictions, drawn from the Scriptures, and are not to be used to hamper freedom of thought or investigation in other realms of life.

Baptists cherish and defend religious liberty, and deny the right of any secular or religious authority to impose a confession of faith upon a church or body of churches. We honor the principles of soul competency and the priesthood of believers, affirming together both our liberty in Christ and our accountability to each other under the Word of God.

Baptist churches, associations, and general bodies have adopted confessions of faith as a witness to the world, and as instruments of doctrinal accountability. We are not embarrassed to state before the world that these are doctrines we hold precious and as essential to the Baptist tradition of faith and practice.

As a committee, we have been charged to address the "certain needs" of our own generation. In an age increasingly hostile to Christian truth, our challenge is to express the truth as revealed in Scripture, and to bear witness to Jesus Christ, who is "the Way, the Truth, and the Life."

The 1963 committee rightly sought to identify and affirm "certain definite doctrines that Baptists believe, cherish, and with which they have been and are now closely identified." Our living faith is established upon eternal truths. "Thus this generation of Southern Baptists is in historic succession of intent and purpose as it endeavors to state for its time and theological climate those articles of the Christian faith which are most surely held among us."

It is the purpose of this statement of faith and message to set forth certain teachings which we believe.

Baptist Faith and Message

I. The Scriptures

The Holy Bible was written by men divinely inspired and is God's revelation of Himself to man. It is a perfect treasure of divine instruction. It has God for its author, salvation for its end, and truth, without any mixture of error, for its matter. Therefore, all Scripture is totally true and trustworthy. It reveals the principles by which God judges us, and therefore is, and will remain to the end of the world, the true center of Christian union, and the supreme standard by which all human conduct, creeds, and religious opinions should be tried. All Scripture is a testimony to Christ, who is Himself the focus of divine revelation.

Exodus 24:4; Deuteronomy 4:1-2; 17:19; Joshua 8:34; Psalms 19:7-10; 119:11,89,105,140; Isaiah 34:16; 40:8; Jeremiah 15:16; 36:1-32; Matthew 5:17-18; 22:29; Luke 21:33; 24:44-46; John 5:39; 16:13-15; 17:17; Acts 2:16ff.; 17:11; Romans 15:4; 16:25-26; 2 Timothy 3:15-17; Hebrews 1:1-2; 4:12; 1 Peter 1:25: 2 Peter 1:19-21.

II. God

There is one and only one living and true God. He is an intelligent, spiritual, and personal Being, the Creator, Redeemer, Preserver, and Ruler of the universe. God is infinite in holiness and all other perfections. God is all powerful and all knowing; and His perfect knowledge extends to all things, past, present, and future, including the future decisions of His free creatures. To Him we owe the highest love, reverence, and obedience. The eternal triune God reveals Himself to us as Father, Son, and Holy Spirit, with distinct personal attributes, but without division of nature, essence, or being.

A. God the Father

God as Father reigns with providential care over His universe, His creatures, and the flow of the stream of human history according to the purposes of His grace. He is all powerful, all knowing, all loving, and all wise. God is Father in truth to those who become children of God through faith in Jesus Christ. He is fatherly in His attitude toward all men.

Genesis 1:1; 2:7; Exodus 3:14; 6:2-3; 15:11ff; 20:lff; Leviticus 22:2; Deuteronomy 6:4; 32:6; 1 Chronicles 29:10; Psalm 19:1-3; Isaiah 43:3,15; 64:8; Jeremiah 10:10; 17:13; Matthew 6:9ff; 7:11; 23:9; 28:19; Mark 1:9-11; John 4:24; 5:26; 14:6-13; 17:1-8; Acts 1:7; Romans 8:14-15; 1 Corinthians 8:6; Galatians 4:6; Ephesians 4:6; Colossians 1:15; 1 Timothy 1:17; Hebrews 11:6; 12:9; 1 Peter 1:17; 1 John 5:7.

B. God the Son

Christ is the eternal Son of God. In His incarnation as Jesus Christ He was conceived of the Holy Spirit and born of the virgin Mary. Jesus perfectly revealed and did the will of God, taking upon Himself human nature with its demands and necessities and identifying Himself completely with mankind yet without sin. He honored the divine law by His personal obedience, and in His substitutionary death on the cross He made provision for the redemption of men from sin. He was raised from the dead with a glorified body and appeared to His disciples as the person who was with them before His crucifixion. He ascended into heaven and is now exalted at the right hand of God where He is the One Mediator, fully God, fully man, in whose Person is effected the reconciliation between God and man. He will return in power and glory to judge the world and to consummate His redemptive mission. He now dwells in all believers as the living and ever present Lord.

Genesis 18:1ff.; Psalms 2:7ff.; 110:1ff.; Isaiah 7:14; 53; Matthew 1:18-23; 3:17; 8:29; 11:27; 14:33; 16:16,27; 17:5; 27; 28:1-6,19; Mark 1:1; 3:11; Luke 1:35; 4:41; 22:70; 24:46; John 1:1-18,29; 10:30,38; 11:25-27; 12:44-50; 14:7-11; 16:15-16,28; 17:1-5, 21-22; 20:1-20,28; Acts 1:9; 2:22-24; 7:55-56; 9:4-5,20; Romans 1:3-4; 3:23-26; 5:6-21; 8:1-3,34; 10:4; 1 Corinthians 1:30; 2:2; 8:6; 15:1-8,24-28; 2 Corinthians 5:19-21; 8:9; Galatians 4:4-5; Ephesians 1:20; 3:11; 4:7-10; Philippians 2:5-11; Colossians 1:13-22; 2:9; 1 Thessalonians 4:14-18; 1 Timothy 2:5-6; 3:16; Titus 2:13-14; Hebrews 1:1-3;

4:14-15; 7:14-28; 9:12-15,24-28; 12:2; 13:8; 1 Peter 2:21-25; 3:22; 1 John 1:7-9; 3:2; 4:14-15; 5:9; 2 John 7-9; Revelation 1:13-16; 5:9-14; 12:10-11; 13:8; 19:16.

C. God the Holy Spirit

The Holy Spirit is the Spirit of God, fully divine. He inspired holy men of old to write the Scriptures. Through illumination He enables men to understand truth. He exalts Christ. He convicts men of sin, of righteousness, and of judgment. He calls men to the Saviour, and effects regeneration. At the moment of regeneration He baptizes every believer into the Body of Christ. He cultivates Christian character, comforts believers, and bestows the spiritual gifts by which they serve God through His church. He seals the believer unto the day of final redemption. His presence in the Christian is the guarantee that God will bring the believer into the fullness of the stature of Christ. He enlightens and empowers the believer and the church in worship, evangelism, and service.

Genesis 1:2; Judges 14:6; Job 26:13; Psalms 51:11; 139:7ff.; Isaiah 61:1-3; Joel 2:28-32; Matthew 1:18; 3:16; 4:1; 12:28-32; 28:19; Mark 1:10,12; Luke 1:35; 4:1,18-19; 11:13; 12:12; 24:49; John 4:24; 14:16-17,26; 15:26; 16:7-14; Acts 1:8; 2:1-4,38; 4:31; 5:3; 6:3; 7:55; 8:17,39; 10:44; 13:2; 15:28; 16:6; 19:1-6; Romans 8:9-11,14-16,26-27; 1 Corinthians 2:10-14; 3:16; 12:3-11,13; Galatians 4:6; Ephesians 1:13-14; 4:30; 5:18; 1 Thessalonians 5:19; 1 Timothy 3:16; 4:1; 2 Timothy 1:14; 3:16; Hebrews 9:8,14; 2 Peter 1:21; 1 John 4:13; 5:6-7; Revelation 1:10; 22:17.

III. Man

Man is the special creation of God, made in His own image. He created them male and female as the crowning work of His creation. The gift of gender is thus part of the goodness of God's creation. In the beginning man was innocent of sin and was endowed by his Creator with freedom of choice. By his free choice man sinned against God and brought sin into the human race. Through the temptation of Satan man transgressed the command of God, and fell from his original innocence whereby his posterity inherit a nature and an environment inclined toward sin. Therefore, as soon as they are capable of moral action, they become transgressors and are under condemnation. Only the grace of God can bring man into His holy fellowship and enable man to fulfill the creative purpose of God. The sacredness of human personality is evident in that God created man in His own image, and in that Christ died for man; therefore, every person of every race possesses full dignity and is worthy of respect and Christian love.

Genesis 1:26-30; 2:5,7,18-22; 3; 9:6; Psalms 1; 8:3-6; 32:1-5; 51:5; Isaiah 6:5; Jeremiah 17:5; Matthew 16:26; Acts 17:26-31; Romans 1:19-32; 3:10-18,23; 5:6,12,19; 6:6; 7:14-25; 8:14-18,29; 1 Corinthians 1:21-31; 15:19,21-22; Ephesians 2:1-22; Colossians 1:21-22; 3:9-11.

IV. Salvation

Salvation involves the redemption of the whole man, and is offered freely to all who accept Jesus Christ as Lord and Saviour, who by His own blood obtained eternal redemption for the believer. In its broadest sense salvation includes regeneration, justification, sanctification, and glorification. There is no salvation apart from personal faith in Jesus Christ as Lord.

A. Regeneration, or the new birth, is a work of God's grace whereby believers become new creatures in Christ Jesus. It is a change of heart wrought by the Holy Spirit through conviction of sin, to which the sinner responds in repentance toward God and faith in the Lord Jesus Christ. Repentance and faith are inseparable experiences of grace.

Repentance is a genuine turning from sin toward God. Faith is the acceptance of Jesus Christ and commitment of the entire personality to Him as Lord and Saviour.

- B. Justification is God's gracious and full acquittal upon principles of His righteousness of all sinners who repent and believe in Christ. Justification brings the believer unto a relationship of peace and favor with God.
- C. Sanctification is the experience, beginning in regeneration, by which the believer is set apart to God's purposes, and is enabled to progress toward moral and spiritual maturity through the presence and power of the Holy Spirit dwelling in him. Growth in grace should continue throughout the regenerate person's life.
 - D. Glorification is the culmination of salvation and is the final blessed and abiding state of the redeemed.

Genesis 3:15; Exodus 3:14-17; 6:2-8; Matthew 1:21; 4:17; 16:21-26; 27:22-28:6; Luke 1:68-69; 2:28-32; John 1:11-14,29; 3:3-21,36; 5:24; 10:9,28-29; 15:1-16; 17:17; Acts 2:21; 4:12; 15:11;

16:30-31; 17:30-31; 20:32; Romans 1:16-18; 2:4; 3:23-25; 4:3ff.; 5:8-10; 6:1-23; 8:1-18,29-39; 10:9-10,13; 13:11-14; 1 Corinthians 1:18,30; 6:19-20; 15:10; 2 Corinthians 5:17-20; Galatians 2:20; 3:13; 5:22-25; 6:15; Ephesians 1:7; 2:8-22; 4:11-16; Philippians 2:12-13; Colossians 1:9-22; 3:1ff.; 1 Thessalonians 5:23-24; 2 Timothy 1:12; Titus 2:11-14; Hebrews 2:1-3; 5:8-9; 9:24-28; 11:1-12:8,14; James 2:14-26; 1 Peter 1:2-23; 1 John 1:6-2:11; Revelation 3:20; 21:1-22:5.

V. God's Purpose of Grace

Election is the gracious purpose of God, according to which He regenerates, justifies, sanctifies, and glorifies sinners. It is consistent with the free agency of man, and comprehends all the means in connection with the end. It is the glorious display of God's sovereign goodness, and is infinitely wise, holy, and unchangeable. It excludes boasting and promotes humility.

All true believers endure to the end. Those whom God has accepted in Christ, and sanctified by His Spirit, will never fall away from the state of grace, but shall persevere to the end. Believers may fall into sin through neglect and temptation, whereby they grieve the Spirit, impair their graces and comforts, and bring reproach on the cause of Christ and temporal judgments on themselves; yet they shall be kept by the power of God through faith unto salvation.

Genesis 12:1-3; Exodus 19:5-8; 1 Samuel 8:4-7,19-22; Isaiah 5:1-7; Jeremiah 31:31ff.; Matthew 16:18-19; 21:28-45; 24:22,31; 25:34; Luke 1:68-79; 2:29-32; 19:41-44; 24:44-48; John 1:12-14; 3:16; 5:24; 6:44-45,65; 10:27-29; 15:16; 17:6, 12, 17-18; Acts 20:32; Romans 5:9-10; 8:28-39; 10:12-15; 11:5-7,26-36; 1 Corinthians 1:1-2; 15:24-28; Ephesians 1:4-23; 2:1-10; 3:1-11; Colossians 1:12-14; 2 Thessalonians 2:13-14; 2 Timothy 1:12; 2:10,19; Hebrews 11:39-12:2; James 1:12; 1 Peter 1:2-5,13; 2:4-10; 1 John 1:7-9; 2:19; 3:2.

VI. The Church

A New Testament church of the Lord Jesus Christ is an autonomous local congregation of baptized believers, associated by covenant in the faith and fellowship of the gospel; observing the two ordinances of Christ, governed by His laws, exercising the gifts, rights, and privileges invested in them by His Word, and seeking to extend the gospel to the ends of the earth. Each congregation operates under the Lordship of Christ through democratic processes. In such a congregation each member is responsible and accountable to Christ as Lord. Its scriptural officers are pastors and deacons. While both men and women are gifted for service in the church, the office of pastor is limited to men as qualified by Scripture.

The New Testament speaks also of the church as the Body of Christ which includes all of the redeemed of all the ages, believers from every tribe, and tongue, and people, and nation.

Matthew 16:15-19; 18:15-20; Acts 2:41-42,47; 5:11-14; 6:3-6; 13:1-3; 14:23,27; 15:1-30; 16:5; 20:28; Romans 1:7; 1 Corinthians 1:2; 3:16; 5:4-5; 7:17; 9:13-14; 12; Ephesians 1:22-23; 2:19-22; 3:8-11,21; 5:22-32; Philippians 1:1; Colossians 1:18; 1 Timothy 2:9-14; 3:1-15; 4:14; Hebrews 11:39-40; 1 Peter 5:1-4; Revelation 2-3; 21:2-3.

VII. Baptism and the Lord's Supper

Christian baptism is the immersion of a believer in water in the name of the Father, the Son, and the Holy Spirit. It is an act of obedience symbolizing the believer's faith in a crucified, buried, and risen Saviour, the believer's death to sin, the burial of the old life, and the resurrection to walk in newness of life in Christ Jesus. It is a testimony to his faith in the final resurrection of the dead. Being a church ordinance, it is prerequisite to the privileges of church membership and to the Lord's Supper.

The Lord's Supper is a symbolic act of obedience whereby members of the church, through partaking of the bread and the fruit of the vine, memorialize the death of the Redeemer and anticipate His second coming.

Matthew 3:13-17; 26:26-30; 28:19-20; Mark 1:9-11; 14:22-26; Luke 3:21-22; 22:19-20; John 3:23; Acts 2:41-42; 8:35-39; 16:30-33; 20:7; Romans 6:3-5; 1 Corinthians 10:16,21; 11:23-29; Colossians 2:12.

VIII. The Lord's Day

The first day of the week is the Lord's Day. It is a Christian institution for regular observance. It commemorates the resurrection of Christ from the dead and should include exercises of worship and spiritual devotion, both public and private. Activities on the Lord's Day should be commensurate with the Christian's conscience under the Lordship of Jesus Christ.

Exodus 20:8-11; Matthew 12:1-12; 28:1ff.; Mark 2:27-28; 16:1-7; Luke 24:1-3,33-36; John 4:21-24; 20:1,19-28; Acts 20:7; Romans 14:5-10; I Corinthians 16:1-2; Colossians 2:16; 3:16; Revelation 1:10.

IX. The Kingdom

The Kingdom of God includes both His general sovereignty over the universe and His particular kingship over men who willfully acknowledge Him as King. Particularly the Kingdom is the realm of salvation into which men enter by trustful, childlike commitment to Jesus Christ. Christians ought to pray and to labor that the Kingdom may come and God's will be done on earth. The full consummation of the Kingdom awaits the return of Jesus Christ and the end of this age.

Genesis 1:1; Isaiah 9:6-7; Jeremiah 23:5-6; Matthew 3:2; 4:8-10,23; 12:25-28; 13:1-52; 25:31-46; 26:29; Mark 1:14-15; 9:1; Luke 4:43; 8:1; 9:2; 12:31-32; 17:20-21; 23:42; John 3:3; 18:36; Acts 1:6-7; 17:22-31; Romans 5:17; 8:19; 1 Corinthians 15:24-28; Colossians 1:13; Hebrews 11:10,16; 12:28; 1 Peter 2:4-10; 4:13; Revelation 1:6,9; 5:10; 11:15; 21-22.

X. Last Things

God, in His own time and in His own way, will bring the world to its appropriate end. According to His promise, Jesus Christ will return personally and visibly in glory to the earth; the dead will be raised; and Christ will judge all men in righteousness. The unrighteous will be consigned to Hell, the place of everlasting punishment. The righteous in their resurrected and glorified bodies will receive their reward and will dwell forever in Heaven with the Lord.

Isaiah 2:4; 11:9; Matthew 16:27; 18:8-9; 19:28; 24:27,30,36,44; 25:31-46; 26:64; Mark 8:38; 9:43-48; Luke 12:40,48; 16:19-26; 17:22-37; 21:27-28; John 14:1-3; Acts 1:11; 17:31; Romans 14:10; 1 Corinthians 4:5; 15:24-28,35-58; 2 Corinthians 5:10; Philippians 3:20-21; Colossians 1:5; 3:4; 1 Thessalonians 4:14-18; 5:1ff; 2 Thessalonians 1:7ff; 2; 1 Timothy 6:14; 2 Timothy 4:1,8; Titus 2:13; Hebrews 9:27-28; James 5:8; 2 Peter 3:7ff; 1 John 2:28; 3:2; Jude 14; Revelation 1:18; 3:11; 20:1-22:13.

XI. Evangelism and Missions

It is the duty and privilege of every follower of Christ and of every church of the Lord Jesus Christ to endeavor to make disciples of all nations. The new birth of man's spirit by God's Holy Spirit means the birth of love for others. Missionary effort on the part of all rests thus upon a spiritual necessity of the regenerate life, and is expressly and repeatedly commanded in the teachings of Christ. The Lord Jesus Christ has commanded the preaching of the gospel to all nations. It is the duty of every child of God to seek constantly to win the lost to Christ by verbal witness undergirded by a Christian lifestyle, and by other methods in harmony with the gospel of Christ.

Genesis 12:1-3; Exodus 19:5-6; Isaiah 6:1-8; Matthew 9:37-38; 10:5-15; 13:18-30, 37-43; 16:19; 22:9-10; 24:14; 28:18-20; Luke 10:1-18; 24:46-53; John 14:11-12; 15:7-8,16; 17:15; 20:21; Acts 1:8; 2:8:26-40; 10:42-48; 13:2-3; Romans 10:13-15; Ephesians 3:1-11; 1 Thessalonians 1:8; 2 Timothy 4:5; Hebrews 2:1-3; 11:39-12:2; 1 Peter 2:4-10; Revelation 22:17.

XII. Education

Christianity is the faith of enlightenment and intelligence. In Jesus Christ abide all the treasures of wisdom and knowledge. All sound learning is, therefore, a part of our Christian heritage. The new birth opens all human faculties and creates a thirst for knowledge. Moreover, the cause of education in the Kingdom of Christ is co-ordinate with the causes of missions and general benevolence, and should receive along with these the liberal support of the churches. An adequate system of Christian education is necessary to a complete spiritual program for Christ's people.

In Christian education there should be a proper balance between academic freedom and academic responsibility. Freedom in any orderly relationship of human life is always limited and never absolute. The freedom of a teacher in a Christian school, college, or seminary is limited by the pre-eminence of Jesus Christ, by the authoritative nature of the Scriptures, and by the distinct purpose for which the school exists.

Deuteronomy 4:1,5,9,14; 6:1-10; 31:12-13; Nehemiah 8:1-8; Job 28:28; Psalms 19:7ff.; 119:11; Proverbs 3:13ff.; 4:1-10; 8:1-7,11; 15:14; Ecclesiastes 7:19; Matthew 5:2; 7:24ff.; 28:19-20; Luke 2:40; 1 Corinthians 1:18-31; Ephesians 4:11-16; Philippians 4:8; Colossians 2:3,8-9; 1 Timothy 1:3-7; 2 Timothy 2:15; 3:14-17; Hebrews 5:12-6:3; James 1:5; 3:17.

XIII. Stewardship

God is the source of all blessings, temporal and spiritual; all that we have and are we owe to Him. Christians have a spiritual debtorship to the whole world, a holy trusteeship in the gospel, and a binding stewardship in their possessions. They are therefore under obligation to serve Him with their time, talents, and material possessions; and should recognize all these as entrusted to them to use for the glory of God and for helping others. According to the Scriptures, Christians should contribute of their means cheerfully, regularly, systematically, proportionately, and liberally for the advancement of the Redeemer's cause on earth.

Genesis 14:20; Leviticus 27:30-32; Deuteronomy 8:18; Malachi 3:8-12; Matthew 6:1-4,19-21; 19:21; 23:23; 25:14-29; Luke 12:16-21,42; 16:1-13; Acts 2:44-47; 5:1-11; 17:24-25; 20:35; Romans 6:6-22; 12:1-2; 1 Corinthians 4:1-2; 6:19-20; 12; 16:1-4; 2 Corinthians 8-9; 12:15; Philippians 4:10-19; 1 Peter 1:18-19.

XIV. Cooperation

Christ's people should, as occasion requires, organize such associations and conventions as may best secure cooperation for the great objects of the Kingdom of God. Such organizations have no authority over one another or over the churches. They are voluntary and advisory bodies designed to elicit, combine, and direct the energies of our people in the most effective manner. Members of New Testament churches should cooperate with one another in carrying forward the missionary, educational, and benevolent ministries for the extension of Christ's Kingdom. Christian unity in the New Testament sense is spiritual harmony and voluntary cooperation for common ends by various groups of Christ's people. Cooperation is desirable between the various Christian denominations, when the end to be attained is itself justified, and when such cooperation involves no violation of conscience or compromise of loyalty to Christ and His Word as revealed in the New Testament.

Exodus 17:12; 18:17ff.; Judges 7:21; Ezra 1:3-4; 2:68-69; 5:14-15; Nehemiah 4; 8:1-5; Matthew 10:5-15; 20:1-16; 22:1-10; 28:19-20; Mark 2:3; Luke 10:1ff.; Acts 1:13-14; 2:1ff.; 4:31-37; 13:2-3; 15:1-35; 1 Corinthians 1:10-17; 3:5-15; 12; 2 Corinthians 8-9; Galatians 1:6-10; Ephesians 4:1-16; Philippians 1:15-18.

XV. The Christian and the Social Order

All Christians are under obligation to seek to make the will of Christ supreme in our own lives and in human society. Means and methods used for the improvement of society and the establishment of righteousness among men can be truly and permanently helpful only when they are rooted in the regeneration of the individual by the saving grace of God in Jesus Christ. In the spirit of Christ, Christians should oppose racism, every form of greed, selfishness, and vice, and all forms of sexual immorality, including adultery, homosexuality, and pornography. We should work to provide for the orphaned, the needy, the abused, the aged, the helpless, and the sick. We should speak on behalf of the unborn and contend for the sanctity of all human life from conception to natural death. Every Christian should seek to bring industry, government, and society as a whole under the sway of the principles of righteousness, truth, and brotherly love. In order to promote these ends Christians should be ready to work with all men of good will in any good cause, always being careful to act in the spirit of love without compromising their loyalty to Christ and His truth.

Exodus 20:3-17; Leviticus 6:2-5; Deuteronomy 10:12; 27:17; Psalm 101:5; Micah 6:8; Zechariah 8:16; Matthew 5:13-16,43-48; 22:36-40; 25:35; Mark 1:29-34; 2:3ff.; 10:21; Luke 4:18-21; 10:27-37; 20:25; John 15:12; 17:15; Romans 12-14; 1 Corinthians 5:9-10; 6:1-7; 7:20-24; 10:23-11:1; Galatians 3:26-28; Ephesians 6:5-9; Colossians 3:12-17; 1 Thessalonians 3:12; Philemon; James 1:27; 2:8.

XVI. Peace and War

It is the duty of Christians to seek peace with all men on principles of righteousness. In accordance with the spirit and teachings of Christ they should do all in their power to put an end to war.

The true remedy for the war spirit is the gospel of our Lord. The supreme need of the world is the acceptance of His teachings in all the affairs of men and nations, and the practical application of His law of love. Christian people throughout the world should pray for the reign of the Prince of Peace.

Isaiah 2:4; Matthew 5:9,38-48; 6:33; 26:52; Luke 22:36,38; Romans 12:18-19; 13:1-7; 14:19; Hebrews 12:14; James 4:1-2.

XVII. Religious Liberty

God alone is Lord of the conscience, and He has left it free from the doctrines and commandments of men which are contrary to His Word or not contained in it. Church and state should be separate. The state owes to every church protection and full freedom in the pursuit of its spiritual ends. In providing for such freedom no ecclesiastical group or denomination should be favored by the state more than others. Civil government being ordained of God, it is the duty of Christians to render loyal obedience thereto in all things not contrary to the revealed will of God. The church should not resort to the civil power to carry on its work. The gospel of Christ contemplates spiritual means alone for the pursuit of its ends. The state has no right to impose penalties for religious opinions of any kind. The state has no right to impose taxes for the support of any form of religion. A free church in a free state is the Christian ideal, and this implies the right of free and unhindered access to God on the part of all men, and the right to form and propagate opinions in the sphere of religion without interference by the civil power.

Genesis 1:27; 2:7; Matthew 6:6-7, 24; 16:26; 22:21; John 8:36; Acts 4:19-20; Romans 6:1-2; 13:1-7; Galatians 5:1,13; Philippians 3:20; 1 Timothy 2:1-2; James 4:12; 1 Peter 2:12-17; 3:11-17; 4:12-19.

XVIII. The Family

God has ordained the family as the foundational institution of human society. It is composed of persons related to one another by marriage, blood, or adoption.

Marriage is the uniting of one man and one woman in covenant commitment for a lifetime. It is God's unique gift to reveal the union between Christ and His church and to provide for the man and the woman in marriage the framework for intimate companionship, the channel of sexual expression according to biblical standards, and the means for procreation of the human race.

The husband and wife are of equal worth before God, since both are created in God's image. The marriage relationship models the way God relates to His people. A husband is to love his wife as Christ loved the church. He has the God-given responsibility to provide for, to protect, and to lead his family. A wife is to submit herself graciously to the servant leadership of her husband even as the church willingly submits to the headship of Christ. She, being in the image of God as is her husband and thus equal to him, has the God-given responsibility to respect her husband and to serve as his helper in managing the household and nurturing the next generation.

Children, from the moment of conception, are a blessing and heritage from the Lord. Parents are to demonstrate to their children God's pattern for marriage. Parents are to teach their children spiritual and moral values and to lead them, through consistent lifestyle example and loving discipline, to make choices based on biblical truth. Children are to honor and obey their parents.

Genesis 1:26-28; 2:15-25; 3:1-20; Exodus 20:12; Deuteronomy 6:4-9; Joshua 24:15; 1 Samuel 1:26-28; Psalms 51:5; 78:1-8; 127; 128; 139:13-16; Proverbs 1:8; 5:15-20; 6:20-22; 12:4; 13:24; 14:1; 17:6; 18:22; 22:6,15; 23:13-14; 24:3; 29:15,17; 31:10-31; Ecclesiastes 4:9-12; 9:9; Malachi 2:14-16; Matthew 5:31-32; 18:2-5; 19:3-9; Mark 10:6-12; Romans 1:18-32; 1 Corinthians 7:1-16; Ephesians 5:21-33; 6:1-4; Colossians 3:18-21; 1 Timothy 5:8,14; 2 Timothy 1:3-5; Titus 2:3-5; Hebrews 13:4; 1 Peter 3:1-7.

Baptist Faith and Message Study Committee: Max Barnett (OK), Steve Gaines (AL), Susie Hawkins (TX), Rudy A. Hernandez (TX), Charles S. Kelley, Jr. (LA), Heather King (IN), Richard D. Land (TN), Fred Luter (LA), R. Albert Mohler, Jr. (KY), T.C. Pinckney (VA), Nelson Price (GA), Adrian Rogers (TN), Roger Spradlin (CA), Simon Tsoi (AZ), Jerry Vines (FL). Adrian Rogers (TN) was appointed chairman.

Proceedings 156th Session, 168th Year

PROCEEDINGS SOUTHERN BAPTIST CONVENTION Houston, Texas, June 11–12, 2013

Annual Meeting Theme:

REVIVE US THAT WE MAY BE ONE



I give you a new commandment: love one another.

Just as I have loved you, you must also love one another.

By this all people will know that you are My disciples,

if you have love for one another.

(John 13:34-35, Holman Christian Standard Bible)

TUESDAY MORNING, JUNE 11, 2013

- 1. Charles Billingsley (VA), Convention music director, worship pastor of Thomas Road Baptist Church, Lynchburg, led congregational praise and worship.
- 2. Frank S. Page (TN), president and CEO of the SBC Executive Committee, Nashville, presented the Broadus Gavel to President Fred Luter (LA). Luter called to order the one hundred fifty-sixth session of the Southern Baptist Convention in the one hundred sixty-eighth year of its history at 8:12 a.m. in the George R. Brown Convention Center, Houston, TX.
- 3. President Luter (LA) introduced the parliamentarians: John Sullivan (FL), Craig Culbreth (FL), and C. Barry McCarty, chief parliamentarian.
- 4. President Luter (LA) gave instructions to the messengers about how to make motions. Details are included in the SBC Bulletin, Tuesday, Part 2.
- 5. President Luter (LA) introduced James H. (Jim) Wells (MO), SBC registration secretary, for the registration report and the constituting of the annual meeting. Wells reported that as of 8:15 a.m., there were 4,205 messengers. The report was adopted.
- 6. President Luter (LA) introduced Clifton S. Perry, chaplain colonel, United States Air Force, to lead the Convention in prayer and in the pledge to the flag.
- 7. President Luter (LA) recognized Andy Chambers (MO), chairman, Committee on Order of Business. Chambers moved the adoption of the agenda as printed in the 2013 Convention Program and also in the SBC Bulletin, Tuesday, Part 1. The motion was adopted. (See following pages for agenda.)
- 8. President Luter (LA) introduced Paige Patterson (TX), president, Southwestern Baptist Theological Seminary, to welcome the messengers.
- 9. President Luter (LA) announced the following committees: Committee on Committees and Committee on Resolutions as listed in *SBC Bulletin, Tuesday, Part 1*, page 6; and Credentials Committee and Tellers Committee as listed in *SBC Bulletin, Tuesday, Part 2*, page 8 (and following).

2013 Committee on Committees*: Robert J. Anderson, Jr., MD/DE, chair

Chip Starnes, AL; Derek Staples, AL; Ruby Stogsdill, AK; Don Shannon, AK; Debra Wolfrey, AZ; John Guillott, AZ; Bill Bowen, AR; Archie Mason, AR; A. B. Vines, CA; Deryl Lackey, CA; AnnaLee Stultz, CO; Tom Atkinson, CO; Mike Rogers, DC; R. J. Sweetman, DC; Elizabeth Traylor, FL; Michael Orr, FL; John Waters, GA; Herman Parker, GA; Stephen Kaneshiro, HI; Josh Marburger, HI; Noah Adams, IL; Clifford Woodman, IL; J. R. Hume, IN; Rick Porter, IN; Tom Edwards, KS/NE; Voyt Lynn, KS/NE; Ben Dockery, KY; Mark Payton, KY; Merci Dixon, LA; David Goza, LA; Bucas Sterling, MD/DE; Justin Miller, MI; Scott Blanchard, MI; Jeff Anderson, MO; Sandee Hedger, MO; Ronnie Hatfield, MS; Jim Phillips, MS; Rit Varriale, NC; J. Bartley Wooten, NC; Steve Hankins, New England; David Smith, New England; Jay McCollum, NM; Jennings Hamilton, NM; William Crews, Northwest; Steve Schenewerk, Northwest; Donna Savage, NV; Lawrence Haley, NV; Cathy Meyer, NY; To Be Announced, NY; Jeremy Westbrook, OH; Marvin Sands, OH; Scott Watkins, OK; Walter Wilson, OK; Ricky Wilson, PA/S. Jersey; Darius Nable, PA/S. Jersey; David Bagwell, SC; J. Stuart Houston, SC; Melissa Gay, TN; Tim Gutrie, TN; Rebecca Lightner, TX; Keith Sanders, TX; Richard Dugger, UT/ID; Brittany McNair, UT/ID; Stewart McCarter, VA; Milton Harding, VA; Matthew Shamblin, WV; Jacob Atchley, WV; Dale Bascue, WY; Bill Morris, WY

Order of Business, 2013 Southern Baptist Convention Tuesday Morning, June 11, 2013

- 8:00 Worship through Music Charles Billingsley, Convention
 music director, worship pastor,
 Thomas Road Baptist Church,
 Lynchburg, VA
- 8:10 Call to Order Fred Luter, Jr., president, Southern Baptist Convention, senior pastor, Franklin Avenue Baptist Church, New Orleans, LA

Registration Report and Constitution of the Convention -James H. (Jim) Wells, SBC registration secretary, strategic partners team leader, Missouri Baptist Convention, Jefferson City, MO

8:15 Prayer - Clifton S. Perry, chaplain, colonel, United States Air Force, senior agency staff chaplain, San Antonio, TX

Pledge of Allegiance to the Flag

- 8:20 Committee on Order of Business (First Report) - Andy Chambers, chair, senior vice president for student development, Missouri Baptist University, St. Louis, MO
- **8:25 Welcome** Paige Patterson, *president,* Southwestern Baptist Theological Seminary, Ft. Worth, TX
- 8:30 Announcement of Committee on Committees, Credentials, Resolutions, and Tellers Fred Luter, Jr.
- 8:35 Local Arrangements Committee
 Presentation William E. (Bill) Townes, vice

william E. (Bill) Townes, vice president for Convention Finance, SBC Executive Committee, Nashville, TN

- 8:40 Crossover Evangelism Report -Al Gilbert, vice president, evangelism, North American Mission Board, Alpharetta, GA
- 8:45 Worship through Music
- **8:50** Introduction of Motions Fred Luter, Jr.
- 9:15 Executive Committee Report (Part 1) - Frank S. Page, president and CEO, Nashville, TN
- 10:15 Worship through Music
- 10:20 SBC Historical Library and
 Archives Report R. Albert (Al) Mohler, Jr.,
 president, Southern Baptist
 Theological Seminary,
 Louisville, KY
- 10:25 Southeastern Baptist Theological Seminary Report -Daniel L. (Danny) Akin, president, Wake Forest, NC
- 10:40 GuideStone Financial Resources - O. S. Hawkins, president and CEO, Dallas, TX
- 10:55 Worship through Music
- 11:05 North American Mission Board Report - Kevin Ezell, *president*, North American Mission Board, Alpharetta, GA
- 11:15 North American Mission Board Presentation - Kevin Ezell
- **12:05 Benediction -** Wesley Hammond, senior pastor, First Baptist Church, Paris, MO

Tuesday Afternoon, June 11, 2013

- 1:30 Concert of Praise Charles Billingsley, Convention
 music director, worship pastor,
 Thomas Road Baptist Church,
 Lynchburg, VA
- **1:40 Prayer -** Terry Turner, *pastor*, Mesquite Friendship Baptist Church, Mesquite, TX
- 1:45 Midwestern Baptist Theological Seminary Report -Jason K. Allen, *president*, Midwestern Baptist Theological Seminary, Kansas City, MO
- 2:00 Business Committee on Order of Business (Second Report) Andy Chambers, chair, senior vice president for student development, Missouri Baptist University, St. Louis, MO

Referrals/Introduction of Motions

- 2:15 Executive Committee Report
 (Part 2) Frank S. Page, president
 and CEO, Nashville, TN
- 2:45 Golden Gate Baptist
 Theological Seminary Report Jeff Iorg, president,
 Mill Valley, CA
- 3:00 Election of Officers (First)
- 3:10 Committee on Nominations
 Report Don Pucik, chairman,
 executive support team leader
 and associate executive
 director, Arkansas Baptist State
 Convention, Little Rock, AR

- 3:20 Worship through Music
- 3:25 The Ethics & Religious Liberty
 Commission Report Richard D. Land, president
 emeritus, Nashville, TN
- 3:35 The Ethics & Religious Liberty
 Commission Presentation Richard D. Land; Russell D.
 Moore, president
- 3:55 Election of Officers (Second)
- 4:05 Southwestern Baptist
 Theological Seminary Report Paige Patterson, president,
 Fort Worth, TX
- 4:20 Introduction of New Motions
 (Last Opportunity) Fred Luter, Jr., president,
 Southern Baptist Convention,
 senior pastor, Franklin Avenue
 Baptist Church, New Orleans, LA
- 4:30 Worship through Music
- **4:35 LifeWay Christian Resources Report -** Thom S. Rainer,

 president & CEO, Nashville, TN
- **4:45 LifeWay Christian Resources Presentation -** Thom S. Rainer
- **5:05 Benediction** Adam Cruse, *senior pastor*, First Baptist Church, Mt. Carmel, IL

Tuesday Evening, June 11, 2013

REVIVAL SERVICE

7:00 Praise and Worship -

Charles Billingsley, Convention music director, worship pastor, Thomas Road Baptist Church, Lynchburg, VA

7:20 President's Sermon -

Fred Luter, Jr., president, Southern Baptist Convention, senior pastor, Franklin Avenue Baptist Church, New Orleans, LA

Benediction - Fred Luter, Jr.

Wednesday Morning, June 12, 2013

- 8:00 Worship through Music Charles Billingsley, Convention
 music director, worship pastor,
 Thomas Road Baptist Church,
 Lynchburg, VA
- **8:10** Prayer Jason Lee, *pastor*, Tallowood Chinese Baptist Church, Houston, TX
- 8:15 Business Committee on Order of Business (Third Report) Andy Chambers, *chair, senior vice president for student development,* Missouri Baptist University, St. Louis, MO
- 8:35 Election of Officers (Third)
- 8:45 Committee on Committees
 Report Robert J. Anderson, Jr.,
 chair, senior pastor,
 Colonial Baptist Church,
 Randallstown, MD
- 8:55 Worship through Music
- 9:00 New Orleans Baptist
 Theological Seminary Report Charles S. (Chuck) Kelley, Jr.,
 president, New Orleans, LA
- 9:15 Previously Scheduled Business -Fred Luter, Jr., president, Southern Baptist Convention, senior pastor, Franklin Avenue Baptist Church, New Orleans, LA

- 9:35 Election of Officers (Fourth)
- 9:45 Worship through Music
- 9:50 The Southern Baptist
 Theological Seminary Report R. Albert (Al) Mohler, Jr.,
 president, Louisville, KY
- 10:05 Woman's Missionary Union -Wanda Lee, executive director/ treasurer, Birmingham, AL
- **10:15 Previously Scheduled Business -** Fred Luter, Jr.
- 10:35 Election of Officers (Fifth)
- 10:45 Committee on Resolutions
 (First Report) Steve Lemke,
 chair, provost, New Orleans
 Baptist Theological Seminary,
 New Orleans LA
- 11:15 International Mission Board Report - Tom Elliff, president, Richmond, VA
- 11:25 International Mission Board Presentation Tom Elliff
- **12:15 Benediction** Danny R. Decker, *pastor,* First Baptist Church, Warsaw, MO

Wednesday Afternoon, June 12, 2013

- 3:00 Worship through Music Charles Billingsley, Convention
 music director, worship pastor,
 Thomas Road Baptist Church,
 Lynchburg, VA
- **3:05 Prayer** Leon Thompson, *deacon*, Broadview Missionary Baptist Church, Chicago, IL
- 3:10 Previously Scheduled Business Fred Luter, Jr., president, Southern Baptist Convention, senior pastor, Franklin Avenue Baptist Church, New Orleans, LA
- 3:25 Committee on Resolutions
 (Final Report) Steve Lemke,
 chair, provost, New Orleans
 Baptist Theological Seminary,
 New Orleans, LA
- 3:50 Business Committee on Order of Business (Fourth Report) Andy Chambers, *chair, senior vice president for student development,* Missouri Baptist University, St. Louis, MO

Election of 2014 Convention Sermon Preacher, Alternate Preacher, and Music Director

- **4:00 Presentation of Outgoing Officers -** Fred Luter, Jr.
- 4:05 Presentation of New Officers -Frank S. Page, president and CEO, SBC Executive Committee, Nashville, TN
- **4:10 Recognition of Past SBC Presidents -** Fred Luter, Jr.
- 4:15 Worship through Music
- 4:25 Convention Sermon Daniel L. (Danny) Akin,
 president, Southeastern Baptist
 Theological Seminary, Wake
 Forest, NC
- **4:55 Benediction** David Smith, *vice chair,* SBC committee on order of business, *executive director of missions,* Austin Baptist Association, Austin, TX

All Scripture quotations are taken from the Holman Christian Standard Bible® Copyright © 1999, 2000, 2002, 2003 by Holman Bible Publishers. Used by permission. Holman Christian Standard Bible®, Holman CSB®, and HCSB® are federally registered trademarks of Holman Bible Publishers.

2013 Committee on Resolutions*: Steve Lemke, LA, chair

Matthew Arbo, MO; Tom Biles, FL; David Crosby, LA; David Dykes, TX; Richard Gaines, KY; Galen Jones, GA; Manpoong Dennis Kim, MD; Joe Wright, TN; Carol Yarber, TX

2013 Credentials Committee*: Royce Sweatman, AR, chair

Brad Bakane, AL; Horace Brown, TN; Brian Burkhead, KY; Paul Cooper, IL; Mike Cummings, NC; Doug Echols, VA; John Freeman, WV; Paul Greene, MO; Jeff Hardy, MO; David Jones, TX; Linda Jones, LA; Gary Mack, LA; Candace McIntosh, AL; Steve Patterson, MO; Diann Patterson, MO; Van Richmond, TN; Jack Roland, FL; Paul Sadler, IL; Phillip Shuford, MO

2013 Tellers Committee*: Kenneth Priest, TX, chair

Brian Baker, MO; Rick Blount, TX; James Bynum, LA; Leonard Carter, LA; Ray Dean Davis, AR; Danny Decker, MO; John Elkins, TX; Daniel Hu, TX; Jack Hunter, LA; Artia Hypolite, LA; Dale Inman, TX; Ryan Jennings, TX; Ian Jones, LA; James Jordan, TX; Randy LaLanne, TX; Cliff Lea, FL; Robby Magee, TX; Jerry McCurdy, TX; Mike Naron, TX; Coleman Philley, TX; Billy Puckett, LA; Wade Rials, AL; Sonny Steed, TX; Rudy Valdes, TX

- *Of the 123 individuals appointed by the SBC president to serve on committees under his purview, thirteen are African American, two are Hispanic American, three are Asian American, and one is Native American; the remainder are Anglo American.
- President Luter (LA) introduced William E. (Bill) Townes (TN), vice president for convention finance, SBC Executive Committee, Nashville, for the Local Arrangements Committee presentation.
- 11. President Luter (LA) introduced Al Gilbert (GA), vice president for evangelism, North American Mission Board for the Crossover Evangelism Report. Over 4,100 volunteers participated in over 100 venues, and 582 decisions for Christ were recorded. Gilbert challenged messengers to participate in Crossover Baltimore.
- 12. Charles Billingsley (VA), Convention music director, led the congregation in worship and praise.
- 13. Due to the impact of the storm in Moore, Oklahoma, President Luter (LA) directed messengers who would like to give an offering for Oklahoma disaster relief to www. okdisasterhelp.com.
- 14. President Luter (LA) announced the time of introduction of motions.
- 15. Tim Overton (IN) presented a motion: Requesting the Executive Committee to Publish a Theological Position Paper on Using Gender Neutral Bibles.
 - "That a request be made of the Executive Committee to publish a theological position paper on whether or not to recommend that Southern Baptists use gender-neutral Bibles, including the 2011 NIV, that considers the three SBC resolutions opposing the use of such translations and consults the scholarly work found in CBMW's article entitled 'An Evaluation of Gender Language in the 2011 Edition of the NIV Bible.'" (Items 15 and 48)
- 16. Harold M. Phillips (MD) presented a motion: Requesting the Executive Committee to Appoint a Task Force to Explore Alternatives to the Boy Scouts.
 - "That the messengers of the annual meeting of the Southern Baptist Convention meeting in Houston, Texas, June 11-12, 2013, request the Executive Committee appoint a special task force to consult with LifeWay, the Brotherhood Department, the WMU Department, the Sunday School Department, as well as other organizations inside our SBC or like-

minded groups outside the SBC that are affected by the recent decision of the Boy Scouts of America to alter their membership standards. We request that this task force explore any available youth programs as well as the possibility of offering a substitute program for those desiring to find an avenue for their boys to learn leadership skills and moral standards once offered by the Boy Scouts of America, seeing they have lost their way and lost their moral compass, the Bible.

We request that this task force report their progress to the state conventions in the fall of this year at their annual meetings and report their final plans, if any, at the annual meeting of Southern Baptists in Baltimore, MD, June of 2014." (Items 16 and 48)

- 17. Wiley Drake (CA) presented a motion: Requesting the SBC President to Lead the SBC to Join a Specific Prayer Movement.
 - "That the SBC meeting in Houston, TX, 2013, ask the newly-elected president to lead our Convention to follow www.call2fall.com project with the 1.5 million people of the Family Research Council from Washington, DC, to designate "call 2 fall" in June 2013." (Items 17 and 49)
- Jay Adkins (LA) presented a motion: Requesting a List of all Convention-Elected Trustees be Posted on SBC.net.
 - "That a list of all Convention-elected trustees (including the name, church, state, and term) be made available through the Convention website (<u>www.sbc.net</u>) preferably through a tab added to the home page for convenient access." (Items 18 and 47)
- 19. Under Bylaw 1D, Wiley Drake's offer of a second motion was ruled out of order at this time
- Ronnie Floyd (AR) presented a motion: Requesting the Executive Committee and SBC Entities to Assist Churches with Mental Health Ministries
 - "That the messengers of the 2013 Southern Baptist Convention meeting in Houston, Texas, request that the Executive Committee and the Bylaw 14 entities of the Southern Baptist Convention, work in cooperation to assist our churches in the challenge of ministry to those suffering from mental health issues, and that each entity in their written annual ministry report inform the messengers what they have done, are doing, and will do annually to assist our churches in equipping and ministering to the people in our churches and communities who suffer with mental health challenges." (Items 20 and 48)
- 21. Steven Ball (TX) presented a motion: Requesting the SBC to Withdraw Fellowship from Lake Shore Baptist Church, Waco, TX.
 - "Because Lake Shore Baptist Church in Waco, Texas, actively supports the abortion provider, Planned Parenthood, even advertising on their website that Lake Shore is committed to support the efforts of our local affiliate by keeping the congregation informed about the mission and operations of Planned Parenthood and by encouraging direct support," I move to withdraw fellowship from them; to disaffiliate Lake Shore Baptist Church from the Southern Baptist Convention." (Items 21 and 48)
- 22. Wiley Drake (CA) presented a motion: Asking the SBC President to Lead the SBC in Celebrating the Saturday Sabbath and Lord's Day on Sunday.
 - "That the SBC meeting in Houston, TX, 2013, to ask our newly-elected president to lead us to honor the Fourth Commandment to honor and observe the biblical celebration of the Saturday Sabbath along with our traditional Lord's Day on Sunday." (Items 22 and 49)

- 23. President Luter (LA) recognized Frank S. Page (TN), president and CEO, Executive Committee, Nashville, for the Executive Committee Report (Part 1). During his report, Page introduced Ken Weathersby (TN), vice president for convention advancement.
- 24. Frank S. Page (TN) introduced Ernest Easley (GA), chairman of the SBC Executive Committee, for recommendations. Easley introduced Roger Spradlin (CA) to present Recommendation 7a, and it was adopted.

Recommendation 7a: Amendment of SBC Bylaw 19, Committee on Committees, and Territorial Adjustments Involving the District of Columbia

Recommendation: The Executive Committee of the Southern Baptist Convention recommends the Southern Baptist Convention adopt the following:

- a) That the combination of the District of Columbia, Maryland, and Delaware be designated to constitute a "defined territory" (or "cooperating" or "qualified" state) for the purpose of determining eligibility for representation on Convention committees and boards of trustees of Convention entities; and that this change not affect the present term of office to which any person has been elected or appointed prior to or in the Convention's 2013 annual meeting; and that the Convention hereby approve the amendment of the charter of any Convention entity or the subsidiary of any entity necessitated by this change, and
- 25. Roger Spradlin (CA) presented Recommendation 7b, and it was adopted.

Recommendation 7b:

b) That the first sentence of SBC Bylaw 19 be amended, effective upon the adjournment of the Convention's 2013 annual meeting, to delete "and the District of Columbia," and add "or defined territory", causing that sentence to read in relevant part: "A Committee on Committees, composed of two (2) members from each qualified state or defined territory and the District of Columbia, shall be appointed by the president"

26. Rodney Autry (VA) presented Recommendation 1, and it was adopted.

Recommendation 1: 2013–14 SBC Cooperative Program Allocation Budget

The Executive Committee of the Southern Baptist Convention recommends the Southern Baptist Convention adopt the 2013–14 Southern Baptist Convention Cooperative Program Allocation Budget in the amount of \$191,500,000, as follows:

2013–14 SOUTHERN BAPTIST CONVENTION COOPERATIVE PROGRAM ALLOCATION BUDGET PROPOSAL

	Proposed 2013–2014 Budget <u>Allocation</u>	Proposed* 2013–2014 % of Total <u>Allocation</u>
World Mission Ministries		
International Mission Board	\$ 96,535,150	50.41%
North American Mission Board	43,642,850	22.79%
Total World Mission Ministries	<u>\$140,178,000</u>	<u>73.20%</u>
Theological Education Ministries		
Seminaries:		
SWBTS	8,796,539	4.58%
SBTS	9,196,638	4.80%
NOBTS	7,282,933	3.80%
SEBTS	8,011,668	4.18%
GGBTS	4,021,314	2.10%
MWBTS	4,667,718	2.44%
Total Seminaries	\$ 41,976,800	21.92%
Historical Library and Archives	459,700	0.24%
Total Theological Education Ministries	<u>\$ 41,436,400</u>	22.16%
Christian Ethics and Religious Liberty Ministries		
Ethics & Religious Liberty Commission	\$ 3,159,750	1.65%
Total Christian Ethics		
& Religious Liberty Ministries	3,159,750	<u> 1.65%</u>
Facilitating Ministries		
SBC Operating	\$ 5,725,850	2.99%
Total Facilitating Ministries	<u>\$ 5,725,850</u>	<u>2.99%</u>
Total Budget Allocation	<u>\$191,500,000</u>	<u>100.00%</u>

27. Frank S. Page (TN) continued the Executive Committee report emphasizing the reach and impact of the Cooperative Program, the missions funding process of Southern Baptists. Page introduced Gregg and Donna Fort and family who have served as International Mission Board missionaries to Zimbabwe. Page prayed for the Fort family and their ministry. The presentation included a video explaining the Cooperative Program.

28. Chris Osborne (TX) presented Recommendation 2, and it was adopted.

Recommendation 2: 2013-14 Proposed SBC Operating Budget

The Executive Committee of the Southern Baptist Convention recommends the Southern Baptist Convention adopt the 2013–14 SBC Operating Budget in the amount of \$7,286,350, as follows:

SOUTHERN BAPTIST CONVENTION OPERATING BUDGET SUMMARY STATEMENT OF INCOME

	2013-2014**	2012-2013*
Cooperative Program	\$ 5,725,850	\$ 6,016,000
Designations	352,000	325,000
LifeWay Christian Resources	250,000	250,000
Interest/Dividends	400,000	275,000
Materials Distribution – (SBC LIFE, etc.)	356,000	348,000
Other Income	202,500	<u>275,000</u>
Total Income	<u>\$ 7,286,350</u>	<u>\$ 7,489,000</u>
	2013-2014**	<u>2012–2013*</u>
Convention Administration Expenses		
SBC General Operations		\$ 672,000
Global Evangelical Relations		107,500
SBC Committees		90,000
Annual Meeting		970,000
SBC Building Management		644,127
Subtotal	<u>\$ 2,428,783</u>	<u>\$ 2,483,627</u>
Executive Committee Operations Expenses		
Administration		1,655,867
Executive Committee Meetings		215,000
Southern Baptist Foundation		100,000
Convention Policy		789,813
Convention Relations		855,927
Convention News		607,371
Cooperative Program/Stewardship		<u>781,395</u>
Subtotal	\$ 4,857,567	\$ 5,005,373
Total Expenses	<u>\$ 7,286,350</u>	<u>\$ 7,489,000</u>

^{*} Numbers are taken from the SBC Operating Budget – approved September 2012.

29. Tommy Middleton (LA) presented Recommendation 4, and it was adopted.

Recommendation 4: North American Mission Board: Contingency Reserve Fund

The Executive Committee of the Southern Baptist Convention recommends the Southern Baptist Convention approve the request of the North American Mission Board that the maximum amount of the contingency reserve fund for the North American Mission Board be changed to an amount equal to six months of the operating budget requirement of the North American Mission Board

^{**} Numbers are estimates for the year requested based on anticipated income.

30. Tim Ohls (KS) presented Recommendation 5, and it was adopted.

Recommendation 5: SBC Calendar of Activities

The Executive Committee of the Southern Baptist Convention recommends the Southern Baptist Convention adopt the 2017–2018 SBC Calendar of Activities as follows:

October 2017

Cooperative Program Emphasis

Soul-Winning Commitment Day, **October 1** World Hunger Sunday, **October 8**

November 2017

Disaster Relief Appreciation Day, November 5

December 2017

Week of Prayer and Mission Study for International Missions and the Lottie Moon Christmas Offering, **December 3-10**

January 2018

Call to Prayer

January Bible Study, **January 7-14**Sanctity of Human Life Sunday, **January 21**

February 2018

"True Love Waits" Emphasis

Racial Reconciliation Sunday, **February 11**Focus on WMU, **February 12-18**Children's Ministry Day, **February 18**

March 2018

Youth Week, March 4-10

Week of Prayer and Mission Study for North American Missions and the Annie Armstrong Easter Offering, March 4-11 Church Planting Emphasis Sunday, March 18 Substance Abuse Prevention Sunday, March 18

April 2018

Cooperative Program Sunday, April 8 Baptist Doctrine Study, April 15 SBC Seminaries Sunday, April 22

May 2018

Senior Adult Sunday, May 6 Christian Home Week, May 13-19 Baptist Association Emphasis, May 20-27 Life Commitment Sunday, May 27

June 2018

Crossover – SBC, Dallas, TX (June 12-13, 2018), **June 9** Baptist Men's Emphasis, **June 17** Mission:Dignity Sunday, **June 24**

July 2018

Citizenship and Religious Liberty Sunday, July 1 LoveLoud Sunday, July 22

August 2018

Social Issues Sunday, August 5 Student Evangelism Day, August 12 Worship Music Week, August 19-25

September 2018

Discipleship Rally, September 2 Single Adult Sunday, September 2 Anti-Gambling Sunday, September 16

- 31. Frank S. Page (TN) continued the Executive Committee report emphasizing the Cooperative Program with college and university students. Page introduced Keith and Paige Weiser (WA) and Jacob and Jessica Dahl (WA) to share a testimony about the work of the Cooperative Program. After the couples shared specific prayer requests, Page prayed for the couples.
- 32. Frank S. Page (TN) continued his report and introduced Jeremy Westbrook (OH) for a testimony on the value of the Cooperative Program to church planters. Westbrook shared specific prayer requests, and Page interceded in their behalf.
- 33. Rodney Autry (VA) presented Recommendation 3, and it was adopted.

Recommendation 3: GuideStone Financial Resources of the Southern Baptist Convention: Request for Approval of Ministry Statement Amendment

The Executive Committee of the Southern Baptist Convention recommends the Southern Baptist Convention adopt the following amendments to the ministry statement of GuideStone Financial Resources of the Southern Baptist Convention.

(Addition of text is indicated by <u>underline</u>, and deletion of text is indicated by <u>strikethrough</u>.)

GUIDESTONE FINANCIAL RESOURCES of the Southern Baptist Convention

MINISTRIES

 Assist churches, denominational entities, and other evangelical ministry organizations by making available retirement plan programs for their ministers and employees.

Make available retirement plan programs and related services for ministers and denominational employees.

 Assist churches, denominational entities, and other evangelical ministry organizations, and like-minded individuals by making available life and health coverage and risk management programs.

Make available medical, life, and disability programs and other risk management programs to respond to the needs of churches, denominational entities, and other evangelical ministry organizations, and like-minded individuals.

3. Assist churches and denominational entities through relief to Southern Baptist ministers and Southern Baptist denominational employees.

Make available a channel through which Southern Baptists can extend systematic financial help to Southern Baptist ministers and denominational employees and their widows who are in need and to interpret the channel to Southern Baptists for the purpose of eliciting support.

 Assist churches, denominational entities, and other evangelical ministry organizations, and like-minded investors by making available a personal investment program to their ministers and employees and their spouses, and to like-minded investors.

Make available personal investment program and related services to further enhance the financial security of ministers and other employees and their spouses.

5. Assist churches and denominational entities by making available institutional investment services through cooperative agreements with state Baptist foundations (or state Baptist conventions where no foundation exists). Assist other evangelical ministry organizations by making available institutional investment services.

Develop mutually beneficial relationships with the state Baptist conventions and foundations and the Southern Baptist Foundation to assist Southern Baptist institutions in the states and the Southern Baptist Convention entities with their institutional investment needs. Develop relationships with other organizations that will enhance investment opportunities.

Upon approval of the amendments, GuideStone's Ministry Statement would read as follows:

GUIDESTONE FINANCIAL RESOURCES of the Southern Baptist Convention

MINISTRIES

1. Assist churches, denominational entities, and other evangelical ministry organizations by making available retirement plan programs for their ministers and employees.

Make available retirement plan programs and related services for ministers and denominational employees.

Assist churches, denominational entities, other evangelical ministry organizations, and like-minded individuals by making available life and health coverage and risk management programs.

Make available medical, life, and disability programs and other risk management programs to respond to the needs of churches, denominational entities, and other evangelical ministry organizations, and like-minded individuals.

3. Assist churches and denominational entities through relief to Southern Baptist ministers and Southern Baptist denominational employees.

Make available a channel through which Southern Baptists can extend systematic financial help to Southern Baptist ministers and denominational employees and their widows who are in need and to interpret the channel to Southern Baptists for the purpose of eliciting support.

- Assist churches, denominational entities, other evangelical ministry organizations, and like-minded investors by making available a personal investment program to their ministers and employees and their spouses, and to like-minded investors.
 - Make available personal investment program and related services to further enhance the financial security of ministers and other employees and their spouses.
- 5. Assist churches and denominational entities by making available institutional investment services through cooperative agreements with state Baptist foundations (or state Baptist conventions where no foundation exists). Assist other evangelical ministry organizations by making available institutional investment services.
 - Develop mutually beneficial relationships with the state Baptist conventions and foundations and the Southern Baptist Foundation to assist Southern Baptist institutions in the states and the Southern Baptist Convention entities with their institutional investment needs. Develop relationships with other organizations that will enhance investment opportunities.
- 34. Bill Prince (GA) presented Recommendation 6, and it was adopted. Frank S. Page (TN) presented a plaque to Richard D. Land (TN), honoring him upon his retirement after 25 years of service. Land, joined by his wife Becky, responded.

Recommendation 6: Resolution of Appreciation for Richard D. Land, President, The Ethics and Religious Liberty Commission of the Southern Baptist Convention

Recommendation: The Executive Committee of the Southern Baptist Convention recommends to the Southern Baptist Convention the following Resolution of Appreciation for Richard D. Land on the occasion of his retirement as president of The Ethics and Religious Liberty Commission of the Southern Baptist Convention.

EXECUTIVE COMMITTEE OF THE SOUTHERN BAPTIST CONVENTION, NASHVILLE, TENNESSEE

RESOLUTION OF APPRECIATION FOR RICHARD D. LAND

WHEREAS, Richard D. Land will retire October 23, 2013, after twenty-five years as president of The Ethics and Religious Liberty Commission of the Southern Baptist Convention (ERLC, formerly the Christian Life Commission); and

WHEREAS, As ERLC president, Land led the Commission to keep Southern Baptists and other Christians informed about and engaged in the national debate on a wide range of religious, social, moral, and ethical issues; and

WHEREAS, Land and the ERLC staff participated in thousands of meetings with congressmen, senators, congressional staff, and White House personnel throughout his tenure, advocating on behalf of Southern Baptists from a biblical perspective; mailed tens of thousands of letters to national and state-level political leaders and lawmakers, informing them of Southern Baptists' viewpoints on moral and ethical issues; and participated in hundreds of television, print, and radio interviews each year advocating for religious liberty and ethical issues from a biblical worldview; and

WHEREAS, During Land's tenure, the ERLC filed sixty-two amicus briefs with the Supreme Court and lower courts championing religious freedom, basic human rights for all people, sanctity of human life from conception to natural death, the role and sanctity of biblical marriage, and addressing other issues such as education, fiscal policy, gambling, health care, homosexuality, and obscenity from a biblical perspective; and

WHEREAS, Land worked tirelessly to effect racial reconciliation in the Convention and in American life through service on the Baptist World Alliance Special Commission on Racism; as a principal architect of the SBC's 1995 Resolution on Racial Reconciliation;

as chair of the SBC Inter-Agency Council Task Force on Racial Reconciliation; and as a member of the 2000 *Baptist Faith and Message* Study Committee, which included specific language identifying racism as one of the systemic social and personal sins that all Christians should oppose; and

WHEREAS, Land helped Southern Baptists take positive, proactive steps to minister to those ensnared in the homosexual lifestyle or by drug abuse, serving as a founding co-chair of the Convention Ministry to Homosexuals Task Force; chairing the SBC Drug Abuse Task Force; and serving on the board of the Alliance for a Drug-Free Society; and

WHEREAS, Land was a founding fellow of the ERLC Research Institute, an evangelical think tank designed to provide resources to equip Southern Baptists and other Christians as they engage a rapidly changing culture with the Gospel; and served as a commissioner for the United States Commission on International Religious Freedom for five terms under two presidential administrations; and

WHEREAS, Land began and served as host of four radio programs over the past thirty-two years, including the ERLC's For Faith & Family and Richard Land Live!; authored five books, including The Divided States of America: What Liberals and Conservatives Get Wrong about Faith and Politics; Imagine! A God Blessed America: What It Would Look Like and How It Could Happen; and Real Homeland Security; served as contributing editor for The Criswell Study Bible and The Believer's Study Bible; was the executive editor of the ERLC's Faith & Family Values; contributed to the electronic news digest, ERLC Weekly; and edited and/or contributed to many other books and publications; and

WHEREAS, Land served as a visiting or adjunct professor at Midwestern, New Orleans, Southeastern, Southern, and Southwestern Baptist Theological Seminaries; Beeson Divinity School; and Southwestern Seminary's Richard Land Center for Cultural Engagement for the study and research of ethics and public policy issues; and

WHEREAS, Land received numerous honors and awards including an honorary doctorate and the W. A. Criswell Award for Public Service from Criswell College; the H. Paul Pressler Service Award by Southern Baptists of Texas Convention; The Ethics & Religious Liberty Commission Distinguished Service Award and the John Leland Religious Liberty Award by the ERLC; the Champions of Justice Award by the National Hispanic Christian Leadership Conference; the Philip E. Johnson Award for Liberty and Truth by Biola University; and the Truth and Media Award by Tennessee Right to Life; and

WHEREAS, In addition to his other awards and recognitions, Land served as administrative assistant and senior advisor to the Honorable William P. Clements, Jr., Governor of Texas; and was named one of the "25 Most Influential Evangelicals" by *Time* Magazine in 2005; and

WHEREAS, Prior to his service at the ERLC, Land served as pastor of two churches, Vieux Carre Baptist Church in New Orleans, Louisiana, and South Oxford Baptist Church in Oxford, England; served on church staff or as interim pastor of sixteen churches in Arkansas, North Carolina, Tennessee, and Texas over a span of thirty-six years; and taught as professor and served as academic dean and vice president for academic affairs at Criswell College in Dallas, Texas; and

WHEREAS, Land received the Master of Theology degree from New Orleans Baptist Theological Seminary, where he served as student body president and received the Broadman Seminarian Award as the outstanding graduating student in 1972 and the Outstanding Alumnus Award in 1997; and also received the Bachelor of Arts degree from Princeton University and the Doctor of Philosophy degree from Oxford University in England; and

WHEREAS, Land and his wife, the former Rebekah Ruth Van Hooser, happily married since 1971, raised their three adult children in a Christian home, Jennifer Land Graham, Richard Dale Land Jr., and Rachel Land Lewis; now, therefore, be it

RESOLVED, That the members of the Executive Committee of the Southern Baptist Convention meeting in Nashville, Tennessee, February 18-19, 2013, and the messengers of the Southern Baptist Convention meeting in Houston, Texas, June 11-12, 2013, express sincere gratitude to God for the life and ministry of Richard and Rebekah Land; and be it finally

RESOLVED, That the Executive Committee of the Southern Baptist Convention expresses best wishes to Richard and Becky for the years ahead and assures them of our prayers.

- 35. Charles Billingsley (VA), Convention music director, led in congregational praise and worship. Holly Tucker (TX) was a featured soloist.
- 36. President Luter (LA) introduced R. Albert (Al) Mohler (KY), president, Southern Baptist Theological Seminary, for the SBC Historical Library and Archives Report.
- President Luter (LA) introduced Daniel L. (Danny) Akin (NC), president, Southeastern Baptist Theological Seminary, Wake Forest, for the Southeastern Baptist Theological Seminary Report.
- 38. President Luter (LA) introduced O.S. Hawkins, president and CEO, GuideStone Financial Resources, for the GuideStone Financial Resources 95th report. Hawkins presented the Harold and Judy Vick Mission:Dignity Award to John Morgan (TX), pastor of the Sagemont Baptist Church, Houston. Tim Rogers (NC) and Andrew Green (MO) asked questions. Hawkins responded.
- 39. Charles Billingsley (VA), Convention music director, led in congregational praise and worship.
- President Luter (LA) introduced Kevin Ezell (GA), president, North American Mission Board for the North American Mission Board report. Robin Foster (AR) asked a question, and Ezell responded.
- 41. Kevin Ezell (GA), president, North American Mission Board, challenged messengers with the multifaceted ministries of the North American Mission Board. As a part of the presentation, testimonies and challenges were heard from church planters Scott and Karen Blanchard (MI); major general (retired) chaplain Doug Carver; Navy commander chaplain Don Biadog; Oklahoma disaster relief director Sam Porter; and NAMB vice president for the Midwest Gary Frost. The presentation closed with an emphasis on prayer.
- 42. President Luter (LA) recognized Wesley Hammond (MO), pastor, First Baptist Church, Paris, to lead the benediction.

TUESDAY AFTERNOON, JUNE 12, 2013

- 43. Charles Billingsley (VA), Convention music director, worship pastor of Thomas Road Baptist Church, Lynchburg, introduced *Avalon*, Greg and Jana Long (TX), for a musical feature.
- 44. Dave Miller (IA), second vice president, introduced Terry Turner (TX), pastor, Mesquite Friendship Baptist Church, to lead the congregation in prayer.
- 45. Dave Miller (IA), recognized Kevin Shrum (TN) to introduce the family of Jason K. Allen (MO), president, Midwestern Baptist Theological Seminary. Allen presented the seminary's report.

- 46. President Luter (LA) recognized Andy Chambers (MO), chairman, Committee on Order of Business, to present the second report of the Committee on Order of Business.
- 47. Chairman Chambers (MO) stated that the Committee determined the following motion deals with the internal operations or ministries of Convention entities. Under SBC Bylaw 26B, this motion is automatically referred to the appropriate SBC entity for consideration and report to the 2014 Southern Baptist Convention: to the Executive Committee Jay Adkins (LA), Requesting a List of all Convention-Elected Trustees be Posted on SBC. net. President Luter (LA) ruled that under the Convention's rules, this motion is referred as indicated by the Committee on Order of Business.
- 48. Andy Chambers (MO), chairman, Committee on Order of Business, moved that the following motions be referred as follows for consideration and report to the 2014 Southern Baptist Convention: to the Executive Committee Tim Overton (IN), Requesting the Executive Committee to Publish a Theological Position Paper on Using Gender Neutral Bibles; Harold M. Phillips (MD), Requesting the Executive Committee to Appoint a Task Force to Explore Alternatives to the Boy Scouts; Steven Ball (TX), Requesting the SBC to Withdraw Fellowship from Lake Shore Baptist Church, Waco TX. To the Executive Committee and all SBC entities Ronnie Floyd (AR), Requesting the Executive Committee and SBC Entities to Assist Churches with Mental Health Ministries. The motion carried.
- 49. Chairman Chambers (MO) stated that the Committee on Order of Business requests the chair rule the following motions are not in order: Wiley Drake (CA), Requesting the SBC President to Lead the SBC to Join a Specific Prayer Movement; Wiley Drake (CA), Asking the SBC President to Lead the SBC in Celebrating the Saturday Sabbath and Lord's Day on Sunday. The Committee determined these motions to be an effort to have the Convention express its opinion on the issues concerned, which the Convention does through the resolution process. The motions also seek to impose responsibilities on the president that are not within the scope of his duties under the Constitution and Bylaws. President Luter ruled that the motions were not in order for the reasons given.
- 50. President Luter (LA) announced that it was time for the introduction of new business.
- 51. Channing Kilgore (TN) presented a motion: Requesting that Persons Speaking in an Official SBC Capacity Refrain from Speaking about Immigration Issues as if there is an Official Position.
 - "In light of the diversity of views among Southern Baptists and often the manipulation of social issues by politicians, I make a motion that any person speaking for Southern Baptists in an official capacity, graciously consider to refrain from stating a supposed unified and/or official position of Southern Baptists regarding immigration, amnesty, and/or a pathway to citizenship views." (Items 51 and 83)
- 52. President Luter (LA) recognized Ronnie Floyd (AR) for a point of order.
- 53. President Luter (LA) requested Ronnie Floyd (AR) meet with the Committee on Order of Business to address his question.
- 54. John Mark Yeats (TX) presented a motion: Requesting the Executive Committee to Update the Provisions of Article III of the SBC Constitution Regarding Minimal Standards and Additional Messengers.
 - "Since the Southern Baptist Convention is a network of autonomous churches that enjoy the sacrificial giving of its member churches to accomplish its shared Gospel mission, and since there is no threshold gift that qualifies a congregation as able to send messengers, and since the base gift of \$250 required to send each additional messenger to the Southern Baptist Convention has not changed since 1888 a sacrificial amount then, but a token

amount today, and since reported membership numbers may vary in accuracy, I move that the Executive Committee of the Southern Baptist Convention form a study committee to re-evaluate Article III, particularly sub-points 1 & 2 for the purpose of updating our minimal standards for the purposes of defining participating churches and messengers and bring a recommendation to the Southern Baptist Convention meeting in annual session at Baltimore, Maryland, June 10-11, 2014." (Items 54 and 83)

- 55. President Luter (LA) recognized Frank S. Page (TN), president and CEO, SBC Executive Committee, to bring Part 2 of the Executive Committee report. He began his report calling the Convention to prayer. Page was joined by Gary Frost (TN) and Gordon Fort (VA) to lead the Convention in prayer.
- 56. As a part of his report, Frank Page (TN) introduced leaders of the ethnic fellowships, Daniel Sanchez (TX), A. B. Vines (CA), and K. Marshall Williams (PA) and asked them to join him in prayer.
- 57. Frank Page (TN) introduced the Calvinism Advisory Committee that produced a theological paper providing a conversational framework for future civil discussions about missions and ministry in the midst of theological diversity. Page led in prayer.
- 58. Frank Page (TN) challenged the messengers with a new initiative called *Great Commission Advance*. The initiative will be comprehensively rolled out at the 2014 Convention. His report concluded with the 1% Percent Challenge video.
- President Luter (LA) recognized Jeff Iorg (CA), president, Golden Gate Baptist Theological Seminary, Mill Valley, for their report.
- 60. President Luter (LA) recognized First Vice President Nathan Lino (TX) to preside.
- 61. First Vice President Nathan Lino (TX) announced the time for nominations of president. Mark Croston (VA) nominated Fred Luter, Jr. (LA). There were no other nominations. First Vice President Lino called on Registration Secretary James H. (Jim) Wells (MO) to cast the ballot for the Convention. First Vice President Nathan Lino declared Fred Luter, Jr. president elect.
- 62. President Luter (LA) recognized Don Pucik (LA), chairman, Committee on Nominations, to present the Committee on Nominations report as printed on pages 5-8 in SBC Bulletin, Tuesday, Part 2, and moved its adoption. The report was adopted.

Report of the 2012–2013 Committee on Nominations

Don Pucik, Chairman

Members Rotating

Status Nominees to be Elected

EXECUTIVE COMMITTEE

State or Defined Territory Representation Term Expiring 2014

Rick Lineberger, FL First, Bradenton R Stephen N. Rummage, FL Bell Shoals, Brandon

Term Expiring 2016

Ed Yount, NC Woodlawn, Conover R Stanley J. Welch, NC West Asheville, Asheville

Term Expiring 2017

Scott A. Ferguson, AL Westview, Opp

I *Benjamin F. Kelley, Jr., AL First, Montgomery

Proceed	lings	
Michael W. (Mike) Routt, CO	Е	Michael W. (Mike) Routt, CO
Circle Drive, Colorado Springs		Circle Drive, Colorado Springs
Darrell P. Orman, FL	I	Timothy D. Maynard, FL
First, Stuart		First Cove, Jacksonville
Wayne Robertson, GA	E	Wayne Robertson, GA
Morningside, Valdosta		Morningside, Valdosta
Charles W. Boling, IL	E	Charles W. Boling, IL
Second, Marion		Second, Marion
* Wilma J. Booth, IL	E	*Wilma J. Booth, IL
Calvary, Elgin		Calvary, Elgin
David F. Skidmore, IN	I	*Franklin D. (Frank) Kovaleski, IN
Charlestown Road, Jeffersonville		Kingston Avenue, Anderson
Timothy A. (Tim) Ohls, KS-NE	E	Timothy A. (Tim) Ohls, KS-NE
Believers Southern, Wichita, KS		Believers Southern, Wichita, KS
* Stephen D. Wilson, KY	I	*Arnaldo (Timo) Soto-Cuevas, KY
Lone Oak, Paducah		Immanuel, Corbin
* William E. (Eddie) Kinchen, MS	E	*William E. (Eddie) Kinchen, MS
First, Jackson		First, Jackson
Jeff L. Paul, MO	E	Jeff L. Paul, MO
Country Meadows, Kansas City		Country Meadows, Kansas City
Adam W. Houston, NE	I	Mark H. Ballard, NE
Providence, Chester, NH		Capstone, North Bennington, VT
Dale R. Suel, NY	E	Dale R. Suel, NY
Amherst, Amherst		Amherst, Amherst
Bryan (Scott) Davis, NC	E	Bryan (Scott) Davis, NC
Pitts, Concord		Pitts, Concord
* Jeffrey B. (Jeff) Watson, NC	E	*Jeffrey B. (Jeff) Watson, NC
Center Grove, Winston-Salem		Center Grove, Winston-Salem
* J. Paul Cunningham, OK	DS	*Michael L. (Mike) Scifres, OK
Northwest, Oklahoma City		North Fork, Eufaula
Joe E. Wright, Jr., TN	I	Tony L. Crisp, TN
First, Dyersburg		Eastanallee, Riceville
Danny S. Sinquefield, TN	E	Danny S. Sinquefield, TN
Faith, Bartlett		Faith, Bartlett
Michael L. (Mike) Lawson, TX	E	Michael L. (Mike) Lawson, TX
First, Sherman		First, Sherman
* James T. (Jim) Davis, VA	I	Phillip Herring, VA
Kingsland, Chester		First, Norfolk
* Sarah C. (Lynn) Talley, WV	I	*Robert E. Stennett, WV
Cross Lanes, Nitro		Good Shepherd, Scott Depot

GUIDESTONE FINANCIAL RESOURCES

State or Defined Territory Representation Term Expiring 2017

E	Wes George, AR
	First, Rogers
I	Darren Gaddis, FL
	First, Ocala
E	Bryant Wright, GA
	Johnson Ferry, Marietta
	I

* Richard E. (Dick) Landry, LA Trinity, Lake Charles

Crossroads Community, Brighton James W. (Jim) Barnhart, MO

Maureen Collins, MI

Miner, Sikeston

72 2013 Southern Baptist Convention <i>Annual</i>						
J. Wesley Noss, KY	Е	J. Wesley Noss, KY				
New Hope, Versailles		New Hope, Versailles				
* James W. (Jim) Hixson, MI	E	*James W. (Jim) Hixson, MI				
Bethany, Lansing		Bethany, Lansing				
Gerald R. Davidson, MO	E	Gerald R. Davidson, MO				
First, Arnold		First, Arnold				
* Kirk R. Hudson, NM	E	*Kirk R. Hudson, NM				
Hoffmantown, Albuquerque		Hoffmantown, Albuquerque				
* George B. Walker, NC	I	*Jack M. Stancil, NC				
Cornerstone, Greensboro		Christ, Raleigh				
* Ronald E. (Ron) Brown, OH	E	*Ronald E. (Ron) Brown, OH				
First, Newton Falls		First, Newton Falls				
William R. (Bill) Dunning, PA-SJ	E	William R. (Bill) Dunning, PA-SJ				
North Park, Allison Park, PA		North Park, Allison Park, PA				
* Shadd Kennedy, WV	E	*Shadd Kennedy, WV				
Cross Lanes, Cross Lanes		Cross Lanes, Cross Lanes				
INTERNATIO	ONAL MIS	SION BOARD				
State or Defined Territory Representation						
	n Expiring					
Glynn Stone, Jr., TX	R	Robert M. (Mike) Simmons, TX				
Mobberly, Longview		Hillcrest, Cedar Hill				
	n Expiring					
Paul Blizard, WV	R	Seth N. Polk, WV				
Memorial, Beckley		Cross Lanes, Cross Lanes				
Term Expiring 2017						
Rick L. Lewis, CO	Е	Rick L. Lewis, CO				
Ken Caryl, Littleton		Ken Caryl, Littleton				
David F. Uth, FL	Е	David F. Uth, FL				
First, Orlando		First, Orlando				
Marty A. Carnes, GA	R	J. Allen Hill, GA				
First, Thomasville		Clarkston International, Clarkston				
* Kenneth I. (Ken) Kuwahara, HI	I	Blane A. DeLoach, HI				
Olivet, Honolulu		Palisades, Pearl City				
* Harold C. Booze, IL	I	NOT TO BE REPLACED				
Woodland, East Peoria						
* Nelda Y. Smothers, IL	DS	*Sheila K. Satterthwaite, IL				
First, Metropolis		First, Maryville				
Sandra E. (Sandie) Anderson,	Е	Sandra E. (Sandie) Anderson,				
KS-NE		KS-NE				
New Hope, Manhattan, KS		New Hope, Manhattan, KS				
Charlie W. Davis, KY	E	Charlie W. Davis, KY				
Hunsinger Lane, Louisville	_	Hunsinger Lane, Louisville				

Dawson L. Bailey, LA

Trinity, Lake Charles

*Karen A. Villalpando, MI

Matt Taylor, MO

First, Lebanon

Memorial, Sterling Heights

I

DS

Ι

Jeffrey A. (Jeff) Long, NC	Е	Jeffrey A. (Jeff) Long, NC
Parkwood, Gastonia		Parkwood, Gastonia
Richard A. (Rick) Byrd, NC	I	NOT TO BE REPLACED
Cornerstone, Summerfield		
* Audrey L. Smith, NW	E	*Audrey L. Smith, NW
Embrace, Burlington, WA		Embrace, Burlington, WA
Michael A. (Mike) Butler, OK	I	NOT TO BE REPLACED
First, Purcell		
Doyle R. Pryor, OK	E	Doyle R. Pryor, OK
First, Sapulpa		First, Sapulpa
Kenneth P. (Ken) Cademartori, PA-SJ	I	*Nancy J. Patrick, PA-SJ
Friendship, New Freedom, PA		Living Legacy, Harrisburg, PA
Scott C. Harris, TN	E	Scott C. Harris, TN
Brentwood, Brentwood		Brentwood, Brentwood
Charles A. Fowler, TN	I	David B. Miller, TN
Germantown, Germantown		Green River, Waynesboro
John B. Mann, TX	E	John B. Mann, TX
LaJunta, Springtown		LaJunta, Springtown
Michael A. (Mike) Gonzales, TX	I	*Geronimo M. Disla, TX
First, Colleyville		Primera Iglesia Bautista,
, ,		Grand Prairie
* Connie E. Ward, UT-ID	Е	*Connie E. Ward, UT-ID
Calvary, Boise, ID		Calvary, Boise, ID
Herbert Brisbane, VA	R	Ken R. McLemore, VA
Antioch, Haymarket		Liberty, Hampton
		CCVON DO A DD

NORTH AMERICAN MISSION BOARD

State or Defined Territory Representation Term Expiring 2014

R

Danny Wood, AL

Randall E. Ingram, AL

randan E. mgram, rie	1.	Buility Wood, TE			
Riverside, Mobile		Shades Mountain, Birmingham			
Term Expiring 2017					
William L. (Billy) VanCamp, Jr., AZ	Е	William L. (Billy) VanCamp, Jr., AZ			
Heart Cry, Queen Creek		Heart Cry, Queen Creek			
William G. (Bill) Ingram, CO	E	William G. (Bill) Ingram, CO			
Mississippi Avenue, Aurora		Mississippi Avenue, Aurora			
Robert V. Roberts, FL	I	Daniel W. deArmas, FL			
Scott Lake, Lakeland		First, Orlando			
Shane H. Sowers, HI	E	Shane H. Sowers, HI			
Central, Honolulu		Central, Honolulu			
Brent L. Campbell, MO	E	Brent L. Campbell, MO			
First, Troy		First, Troy			
Natalie White, NY	E	Natalie White, NY			
North Buffalo Community, Buffalo		North Buffalo Community, Buffalo			
William (Blake) Gideon, OK	E	William (Blake) Gideon, OK			
First, Edmond		First, Edmond			
Richard G. (Rick) Pudliner, PA-SJ	DS	*Paula M. Cordray, PA-SJ			
Charleroi, Charleroi, PA		Living Faith, Coraopolis, PA			
Cleatus J. Blackmon, Jr., SC	E	Cleatus J. Blackmon, Jr., SC			
First, Greer		First, Greer			

* Donna C. Medcalf, SC
Edwards Road, Greenville
David D. Green, TN
First, Greeneville
Heath C. Peloquin, TX
Rockpointe, Mound
* Mark J. Dyer, TX
Parkway Hills, Plano
Michael G. (Mike) Palmer, UT-ID

Salmon Valley, Salmon, ID

R *Betty Jo (B.J.) Bateman, SC First, Taylors

E David D. Green, TN First, Greeneville

E Heath C. Peloquin, TX Rockpointe, Mound

E *Mark J. Dyer, TX
Parkway Hills, Plano

I Dan Walker, UT-ID Alta Canyon, Sandy, UT

LIFEWAY CHRISTIAN RESOURCES

State or Defined Territory Representation Term Expiring 2017

Cliff L. Knight, AL Lakeview, Auburn * Howard L. Zach, AK University, Fairbanks * David R. Love, CO Cornerstone, Parker Robert D. (Bob) Greene, FL Olive, Pensacola James A. Wells, FL First, Eustis Paul R. Baxter, GA First, LaGrange * Faye King, GA Dawson Street, Thomasville Timothy D. Turner, KY Porter Memorial, Lexington * Ronald G. (Ronnie) Smith, MS Broadmoor, Jackson Don Clifford (Cliff) Day, MO Cross Keys, Florissant David H. Horner, NC Providence, Raleigh * Larry Payton, OK Parkview, Tulsa * Franklin R. (Frank) Reeder, SC Northwood, North Charleston * Joseph A. (Alan) Hayes, TN Victory, Mt. Juliet

- *Trudie Beth Guffin, AL Liberty Park, Birmingham
- I Peter J. MacMaster, AK Morning Star, Healy
- I *Charles E. Green, CO

 Monument, Grand Junction
- E Robert D. (Bob) Greene, FL Olive, Pensacola
- E James A. Wells, FL
- First, Eustis
 E Paul R. Baxter, GA
 First, LaGrange
- I *Wayne C. Morgan, GA First, Covington
- E Timothy D. Turner, KY
 Porter Memorial, Lexington
- R *D. Weldon Aultman, MS
- First, Indianola
 I Darron L. Edwards, MO
 United Believers, Kansas City
- E David H. Horner, NC Providence, Raleigh
- D *Christopher (Blake) Lindley, OK Trinity, Norman
- I Jerry C. White, SC Casey Creek, Chesnee
- E *Joseph A. (Alan) Hayes, TN Victory, Mt. Juliet
- E *Robert A. Pryor, Sr., VA Kempsville, Virginia Beach

SOUTHERN SEMINARY

State or Defined Territory Representation Term Expiring 2014

James A. (Jim) Smith, Sr., FL Grace Pointe, St. Augustine

Kempsville, Virginia Beach

* Robert A. Pryor, Sr., VA

R James B. (Jim) Henry, FL First, Orlando

Term Expiring 2015

Rick W. Byargeon, LA Temple, Ruston

D *Julie C. Emerson, LA First, Lafayette

Term Expiring 2018

John C. Thweatt, AL First, Pell City

Phillip A. (Phil) Bray, MO

First. Macon New Trustee

John C. Thweatt, AL E First, Pell City

Phillip A. (Phil) Bray, MO E First, Macon

James L. Walls, IN Ν First, Charlestown

SOUTHWESTERN SEMINARY

State or Defined Territory Representation Term Expiring 2015

Jimmy Jackson, AL Whitesburg, Huntsville *Mark Hindman, AL First, Prattville

Term Expiring 2017

Stephen P. Davis, IN Living Faith, Indianapolis *Kerry N. Jones, IN Halteman Village, Muncie

Term Expiring 2018

I

* Harlan D. Lee, AZ North Phoenix. Phoenix Charles E. (Bobby) Holt, CO Vista Grande, Colorado Springs Herb M. Reavis, Jr., FL North Jacksonville, Jacksonville Edward N. (Ed) Knox, MS Antioch, Columbus Dan Brandel, NW Valley Hills, Springfield, OR D. Hance Dilbeck, Jr., OK Ouail Springs, Oklahoma City

Mark S. Mucklow, AZ First Southern, Glendale Calvin R. Wittman, CO I Applewood, Wheat Ridge Е Herb M. Reavis, Jr., FL North Jacksonville, Jacksonville Ι *David F. Maron, MS First, Jackson

Ι Ronny L. Cooksey, NW Valley, McMinnville, OR I Michael W. Mings, OK First, Valliant

At-Large Representation **Term Expiring 2016**

* Johnny W. McGregor, TX First. Gainesville

Kevin M. Ueckert, TX R South Side, Abilene

*John S. Brunson, TX

Term Expiring 2018

* John S. Brunson, TX First, Houston * Don R. O'Neal, TX First, Euless

First, Houston Ι *Jamie R. Green, TX First, Houston

NEW ORLEANS SEMINARY

State or Defined Territory Representation Term Expiring 2016

* Lonnie Riley, KY Teetersville, Harlan R *Ralph C. Prince, KY Lone Oak, Paducah

Term Expiring 2017

Alan Floyd, FL First, Middleburg R George H. Kemp, FL First, Jacksonville

Term Expiring 2018

* Donald E. (Don) Setser, AL Dauphin Way, Saraland J. Kent Shirley, CO Monument, Grand Junction William E. (Bill) Bailey, IN Parkside, Columbus

* Gregory C. Carter, LA Franklin Avenue, New Orleans Rob Boyd, NV

Green Valley, Henderson

* Steven A. Meek, NW Dishman, Spokane, WA E *Donald E. (Don) Setser, AL
Dauphin Way, Saraland

R Mitchell A. Hamilton, CO Mississippi Avenue, Aurora

I *John C. Greenbank, IN Northwoods, Evansville

DS *Jackie A. Myers, LA First, Sicily Island

E Rob Boyd, NV Green Valley, Henderson

E *Steven A. Meek, NW Dishman, Spokane, WA

Local Representation Term Ending 2018

*Mack Grubbs, MS
Temple, Hattiesburg
David E. Cranford, LA
First, Ponchatoula
*Marsha H. Dyess, LA

Victory, Walker Thomas F. Harrison, LA Broadmoor, Shreveport *Gary W. Fordham, MS First, Petal

E David E. Cranford, LA First, Ponchatoula

E *Marsha H. Dyess, LA Victory, Walker

E Thomas F. Harrison, LA Broadmoor, Shreveport

SOUTHEASTERN SEMINARY

State or Defined Territory Representation Term Expiring 2016

Kevin L. Apperson, NV North Las Vegas, North Las Vegas R Jeremy E. Dollar, NV Grace City Romanian, Las Vegas

Term Expiring 2018

Dwayne E. Mercer, FL
First, Oviedo

* Joe Forrester, GA
Hebron, Dacula
Todd A. Linn, KY
First, Henderson

* A. Earle Finley, II, NC

Providence, Raleigh

I Israel Kim, CA
New Life One Way, Irvine

E *Joe Forrester, GA Hebron, Dacula

E Todd A. Linn, KY First, Henderson

E *A. Earle Finley, II, NC Providence, Raleigh

Local Representation Term Expiring 2018

* David K. Wagoner, NC Hickory Grove, Charlotte Daniel G. Godfrey, SC Arrowwood, Chesnee I *Melinda Delahoyde, NC
 Providence, Raleigh
 E Daniel G. Godfrey, SC

Arrowwood, Chesnee

MIDWESTERN SEMINARY

Proceedings

State or Defined Territory Representation Term Expiring 2018

Term Expring 2010					
Emilio M. Meza, CA	I	Wayne H. Parker, MI			
Iglesia Bautista Emanuel,		Merriman Road, Garden City			
Chula Vista					
* Dan T. McDonald, GA	E	*Dan T. McDonald, GA			
First, Woodstock		First, Woodstock			
Larry T. Lewis, KY	E	Larry T. Lewis, KY			
Reidland, Paducah		Reidland, Paducah			
Edwin C. Meyers, NM	I	Gordon R. Sidwell, NM			
First, Raton		Bethel, Roswell			
* Richard Mathis, SC	I	Frankie J. Melton, SC			
First, Spartanburg		Heath Springs, Heath Springs			

Local Representation Term Expiring 2018

* Sanford W. Peterson, KS

Emmanuel, Overland Park

Kenneth J. Parker, MO

First, Kearney

E *Sanford W. Peterson, KS

Emmanuel, Overland Park

Kenneth J. Parker, MO

First, Kearney

GOLDEN GATE SEMINARY

State or Defined Territory Representation Term Expiring 2018

E Joseph C. Chan, AZ
Tucson Chinese, Tucson
E Janet Y. Springer, CO
North Metro, Thornton
I Cody D. Busby, KS-NE
First, Mulvane, KS
E Michael C. Routon, MS
Greens Creek, Petal
I *Gayle A. Fee, NV
Summerlin Community,
Las Vegas
E Dennis Humphreys, OH
Calvary, Wilmington

At-Large Representation Term Expiring 2018

1erm Expiring 2018				
E	*William C. (Bill) Moffitt, WA			
	Richland, Richland, WA			
E	Rickey P. Scott, OR			
	Harvest Community, Eugene			
I	*Timothy J. (Tim) Rost, TX			
	Church at the Cross, Grapevine			
	E E			

ETHICS AND RELIGIOUS LIBERTY COMMISSION

State or Defined Territory Representation Term Expiring 2017

* Eunie W. Smith, AL	I	William R. (Bill) Morgan, AL
First, Birmingham		First, Prattville
Richard D. Piles, AR	E	Richard D. Piles, AR
First, Camden		First, Camden
Dennis M. Schmierer, CA	E	Dennis M. Schmierer, CA
Woodward Park, Fresno		Woodward Park, Fresno
* Stephen G. Veteto, CO	I	Lewis Adkison, CO
Community of Grace, Centennial		Circle Drive, Colorado Springs
Glen E. Owens, Jr., FL	I	Ron D. Harvey, FL
First, Jacksonville		First, Pompano Beach
* Donald L. Mason, GA	I	Timothy D. Jones, GA
First, Locust Grove		Britt David, Columbus
James L. Reamer, NV	E	James L. Reamer, NV
Renaissance, North Las Vegas		Renaissance, North Las Vegas
* Lee Bright, SC	E	*Lee Bright, SC
Roebuck, Roebuck		Roebuck, Roebuck

At-Large Representation Term Expiring 2017

* Reed E. Johnston, III, VA
Wayne Hills, Waynesboro

E *Reed E. Johnston, III, VA
Wayne Hills, Waynesboro

COMMITTEE ON ORDER OF BUSINESS

Term Expiring 2016

1	Ron L. Crow, MO
	First, Diamond
I	*Cathy A. McAdoo, NV
	Calvary, Elko
	I

	Definitions used in this report:					
DS	Declined to Serve	I	Ineligible for Second	*	Non-Church/Denomi-	
D	Deceased		Term		national-Related	
Е	Eligible for Second	R	Resigned		(Vocation)	
	Term	l _N	New Member	l		

- 63. Charles Billingsley (VA), Convention music director, led the congregation in praise and worship.
- 64. President Luter (LA) recognized Richard D. Land (TN), president emeritus, The Ethics and Religious Liberty Commission, for their report. John Killian (AL) asked a question. Richard Land responded. Lee Bright (SC) asked a question. Russell Moore (TN) and Richard Land responded.
- 65. Richard Land (TN) introduced Richard Piles (AR), chairman of The Ethics and Religious Liberty Commission, for a presentation. A video was shown honoring the ministry of Richard Land for his 25 year tenure at the Ethics and Religious Liberty Commission. Richard Piles introduced the new president of The Ethics and Religious Liberty Commission, Russell Moore (TN), to give the entity's presentation to the Convention.

- 66. President Luter (LA) announced the time of nominations for first vice president. Steve Gaines (TN) nominated Bart Barber (TX). There were no other nominations. President Luter called on Registration Secretary James H. (Jim) Wells (MO) to cast the ballot for the Convention. President Luter announced **Bart Barber**, first vice president elect.
- 67. President Luter (LA) recognized Paige Patterson (TX), president of Southwestern Baptist Theological Seminary, to bring the Southwestern Baptist Theological Seminary Report. Brad Atkins (SC) asked a question. Patterson responded.
- 68. President Luter (LA) announced he was extending a courtesy to Ronnie Floyd (AR) to speak to a motion that he presented earlier in the day.
- 69. President Luter (LA) introduced the final time for new motions.
- Phillip Senn (TN) presented a motion: Requesting Entities "Overseeing the Ministries of the Churches of this Convention" to Refrain from Using Commercial Advertising to Solicit Funds.
 - "That the messengers to the Southern Baptist Convention meeting in Houston, TX, June 11-12, ask the entities overseeing the ministries of the churches of this Convention to refrain from utilizing commercial advertisements to solicit funding from sources other than from the churches affiliated with the Southern Baptist Convention." (Items 70 and 84)
- 71. Kenneth Reiter (TX) presented a motion: Instructing The Ethics & Religious Liberty Commission to Investigate the American Cancer Society's Stand on Stem Cell Research.
 - "That The Ethics & Religious Liberty Commission investigate the American Cancer Society's stand on stem-cell research and release a statement regarding the ethics of their stand." (Items 71 and 84)
- 72. Paul Cunningham (OK) presented a motion: Requesting a Change in Reserve Seating Allocations at the Convention.
 - "That except for seating for the press and the handicapped, all reserved seating on the Convention floor be open to any messenger on a first come, first served basis." (Items 72 and 83)
- 73. Charles Billingsley (VA), Convention music director, led the congregation in praise and worship.
- 74. President Luter (LA) recognized Adam Greenway (KY), chairman of the LifeWay trustees, to introduce Thom S. Rainer (TN), Nashville, president & CEO, LifeWay Christian Resources. Rainer presented the LifeWay Christian Resources Report. Kent Cochran (MO) asked a question. Rainer responded.
- 75. Thom Rainer (TN), president & CEO, LifeWay Christian Resources, introduced the LifeWay Christian Resources presentation.
- 76. Adam Cruse (IL), senior pastor, First Baptist Church, Mt. Carmel, led the benediction.

TUESDAY EVENING, JUNE 12, 2013

REVIVAL SERVICE

- 77. Charles Billingsley (VA), Convention music director, worship pastor of Thomas Road Baptist Church, Lynchburg, led congregational praise and worship.
- 78. President Fred Luter, Jr. (LA), senior pastor, Franklin Avenue Baptist Church, New Orleans, brought a message from God's Word to a standing room only crowd of messengers and guests.
- 79. President Luter (LA) led the benediction.

WEDNESDAY MORNING, JUNE 12, 2013

- 80. Charles Billingsley (VA), Convention music director, worship pastor, Thomas Road Baptist Church, Lynchburg, led in praise and worship.
- 81. President Fred Luter, Jr. (LA) recognized Jason Lee (TX), pastor, Tallowood Chinese Baptist Church in Houston, to lead the congregation in prayer.
- 82. President Luter (LA) recognized Andy Chambers (MO), chairman of the Committee on Order of Business, to give the third Committee on Order of Business report.
- 83. Andy Chambers (MO), chairman of the Committee on Order of Business, reported that the committee determined that the following motions deal with the internal operations or ministries of Convention entities. Under SBC Bylaw 26B, these motions are automatically referred to the appropriate SBC entities for consideration and report to the 2014 Southern Baptist Convention: to the Ethics and Religious Liberty Commission Channing Kilgore (TN), Requesting that Persons Speaking in an Official SBC Capacity Refrain from Speaking about Immigration Issues as if there is an Official Position; to the Executive Committee John Mark Yeats (TX), Requesting the Executive Committee to Update the Provisions of Article III of the SBC Constitution Regarding Minimal Standards and Additional Messengers; Paul Cunningham (OK), Requesting a Change in Reserve Seating Allocations at the Convention. President Luter (LA) ruled that under the Convention's rules, these motions are referred as indicated by the Committee on Order of Business.
- 84. On behalf of the Committee on Order of Business, Chairman Chambers (MO) requested that the chair rule the following motions are not in order: Phillip Senn (TN), Requesting Entities "Overseeing the Ministries of the Churches of this Convention" to Refrain from Using Commercial Advertising to Solicit Funds (There are no SBC entities which "oversee the ministries of the churches of this Convention."); Kenneth Reiter (TX), Instructing the Ethics & Religious Liberty Commission to Investigate the American Cancer Society's Stand on Stem Cell Research (The work of an SBC entity is directed by its board of trustees. A motion which seeks to have the Convention exercise the authority of an entity's board is not in order. Messengers may offer motions which request, but not direct, that an entity take an action.). President Luter (LA) ruled that the motions are not in order for the reasons given.
- 85. Chairman Chambers (MO) announced that the report of the Committee on Order of Business was complete at this time.
- 86. President Luter (LA) announced the time of nominations for second vice president. Jeff Wright (TN) nominated Jared Moore (KY). Bob Pearle (TX) nominated Don Cass (TX).
- 87. President Luter (LA) called on James H. (Jim) Wells (MO), registration secretary, to give balloting instructions to the messengers. Wells reported that at 8:15 a.m. on June 12, 2013, there were 5.066 messengers registered. Ballots were cast.
- 88. President Luter (LA) expressed thanks to the messengers for their participation in last night's revival service.
- 89. President Luter (LA) recognized Robert J. Anderson, Jr. (MD), chairman of the Committee on Committees, to bring their report. Anderson moved the adoption of the report found in the SBC Bulletin, Tuesday, Part 2, page 4. (See following pages.) Jerry Johnson (TX), president, Criswell College, was nominated to serve as chairman. The report was adopted.
- 90. Charles Billingsley (GA) introduced featured soloist Tommy Walker (CA).

Report of the 2013 SBC COMMITTEE ON COMMITTEES

Robert J. Anderson, Jr., Chair

(2013–2014 Committee on Nominations)

(State Convention/Name/Church Membership)

* indicates layperson from each state or regional convention

ALABAMA

* Barbara Moore First Baptist Pelham, AL

David Chambers First Baptist of Fairview Cullman, AL

Alaska

* Judy Rice First Baptist Anchorage, AK

Thomas Hoffman Fairview Loop Baptist Wasilla, AK

ARIZONA

* Julie Evans Second Mile Baptist Tucson, AZ

Cecil Pratt First Southern Baptist Wellton, AZ

ARKANSAS

* Richard Proctor Wynne Baptist Wynne, AR

Michael G. Seabaugh Central Baptist Magnolia, AR

CALIFORNIA

* Herbert Brown New Seasons Spring Valley, CA

Ruben Galarza The Vine Rancho Cucamonga, CA

Colorado

* James W. Parr. Jr. Applewood Baptist Wheat Ridge, CO

Patrick "Ross" Jagers Circle Drive Baptist Colorado Springs, CO

DISTRICT OF COLUMBIA

* James Kneale First Baptist Upper Marlboro, MD

* Salvatore Galeano First Baptist Upper Marlboro, MD

FLORIDA

* Randy Knepper Hibernia Baptist Fleming Island, FL

Ricky E. Powell Fort Caroline Baptist Jacksonville, FL

GEORGIA

* Dianne Fountain Cedar Creek Baptist Winder, GA

Fred McCov Houston Lake Baptist Perry, GA

HAWAII

* Kenneth Sakai Valley Isle Fellowship Wailuku, HI

Richard "Rick" Lazor Olanui Baptist Honolulu, HI

ILLINOIS

* Sharon Carty **Emmanuel Baptist** Carlinville, IL

Wes Feltner Tabernacle Baptist Decatur, IL

Indiana

* Deborah Dills Davidson First Baptist Sellersburg, IN

Wayne Gullion Wayneboro Baptist Ft. Wayne, IN

Kansas/Nebraska

* Susan Pederson Prairie Hills Baptist Augusta, KS

> Timothy Boyd First Baptist Shawnee, KS

KENTUCKY

* David Chrisman Kings Mountain Baptist Mt. Washington, KY

Ed Amundson High Street Baptist Somerset, KY

LOUISIANA

* Carolyn Sue French Jefferson Baptist Baton Rouge, LA

Rav Swift First Baptist Lafayette, LA

MARYLAND/DELAWARE

* José Anderson Colonial Baptist Randallstown, MD

André Williams Kettering Baptist Upper Marlboro, MD

MICHIGAN

* Sharon Greer The Orchard Traverse City, MI

Marc Bewley LakePointe Clinton Township, MI

MISSISSIPPI

* Jim Edwards Harrisburg Baptist Tupelo, MS

Randy Turner First Baptist Laurel, MS

Missouri

* Jennifer Farr First Baptist Speelville, MO

Ted D. Middleton First Baptist Lewistown, MO

NEVADA

* Lisa McCabe Mason Valley Southern Baptist Yerington, NV

Rodney Melhuish Shadow Hills Baptist Las Vegas, NV

NEW ENGLAND

* Jay Smith Seacoast Community Portsmouth, NH

Neal Davidson Hope Chapel Baptist Sterling, MA

New Mexico

* Paul Tankersley First Baptist Clovis, NM

Kevin Parker First Baptist Aztec. NM

New York

* Robert (Bob) Cope Christ Community Waldwick, NJ

James D. Hundley Emmanuel Baptist Cortland, NY

NORTH CAROLINA

* Kenneth W. Goetze Wake Cross Roads Baptist Raleigh, NC

Sandy Maurice Marks Alexis Baptist Alexis, NC

Northwest

* Rusty Allen Greater Gresham Baptist Gresham, OR

Scott Brewer Meadowbrook Redmond, WA

Оню

* Larry Randolph Living Hope Marysville, OH

Matthew Stauffer First Baptist Miamisburg, OH

OKLAHOMA

* Shirley Pogue First Baptist Ada. OK

> Artie E. Hudson, Jr. First Baptist Pawhuska, OK

PENNSYLVANIA/S. JERSEY

* Stephen King
The Church of the Good
Shepherd
Cherry Hill, NJ

Ed Roman Carlisle Baptist Carlisle, PA

SOUTH CAROLINA

* Haley Atkins Powdersville First Baptist Easley, SC

Brad Goodale Philippi Baptist Union, SC

TENNESSEE

* Dena Rivers Lee Third Baptist Murfreesboro, TN

David Worley Bethel Baptist Greenfield, TN

TEXAS

* Sarah Pitts Minden Baptist Minden, TX

Jerry A. Johnson First Baptist Rockwall, TX

UTAH/IDAHO

* Judy Barking
First Baptist
West Valley City, UT

Lionel D. (Dan) Robinson Calvary Baptist Boise, ID

VIRGINIA

* Terry R. Tinsley Centreville Baptist Centreville, VA

Reggie Hester Bethel Baptist Chesapeake, VA

WEST VIRGINIA

* Christopher Gomes
The Church at
Martinsburg
Martinsburg. WV

Andrew DeHart Centerpointe Hurricane, WV

WYOMING

* Larry Wilke Wilderness Baptist Dubois, WY

Mark Hensley Hilltop Baptist Green River, WY

- 91. President Luter (LA) recognized Charles S. (Chuck) Kelley, Jr. (LA), president, New Orleans Baptist Theological Seminary, to bring their report. Kelley announced the seminary is launching the Fred Luter Jr. PhD Fellowship for African American students.
- 92. President Luter (LA) called on Andy Chambers (MO), chairman of the Committee on Order of Business, for a report. Chambers moved that the time be adjusted ahead 20 minutes. The motion was adopted.
- 93. President Luter (LA) announced the time of nominations for recording secretary. John Mark Yeats (TX) nominated John L. Yeats (MO). There were no other nominations, and Luter called on James H. (Jim) Wells (MO), registration secretary, to cast the Convention ballot for John L. Yeats. President Luter announced John L. Yeats recording secretary elect.
- 94. President Luter (LA) recognized James H. (Jim) Wells (MO) for a report on the election of second vice president. Wells reported that 682 ballots were cast. Jared Moore (KY) received 451, or 66.13%, and Don Cass (TX) received 223, or 32.70%. President Luter announced Jared Moore as **second vice president elect.**
- 95. Charles Billingsley (GA), introduced featured soloist Tommy Walker (CA), who led in praise and worship.
- 96. President Luter (LA) recognized R. Albert Mohler, Jr. (KY), president, The Southern Baptist Theological Seminary, to give their report. Mohler shared that twenty years ago, he was introduced in Houston as the new president of Southern Seminary.
- 97. President Luter (LA) recognized Wanda Lee, executive director/treasurer, Woman's Missionary Union, to give their report. Lee celebrated the 125 years of the WMU. She introduced the newly re-elected WMU president, Debbie Akerman (SC). They promoted a stand against pornography because of the importance of believers living worthy of their devotion to God's calling.
- 98. President Luter (LA) introduced Andy Chambers (MO) for a motion. Chambers moved that the morning agenda be advanced 20 minutes. The motion was adopted.
- 99. President Luter (LA) announced the time for nominations for Registration Secretary. Jim Richards (TX) nominated James H. (Jim) Wells (MO). There were no other nominations, and Luter called on John L. Yeats (MO), recording secretary, to cast the Convention ballot for James H. (Jim) Wells. President Luter declared James H. (Jim) Wells registration secretary elect.
- 100. President Luter (LA) recognized Steve Lemke (LA), chairman of the Resolutions Committee and provost, New Orleans Baptist Theological Seminary, to give the first report of The Committee on Resolutions.
- 101. Manpoong Dennis Kim (MD) moved the adoption of Resolution 1, and it was adopted.

RESOLUTION 1 ON APPRECIATION

WHEREAS, The messengers to the 156th session of the Southern Baptist Convention have enjoyed a time of worship, encouragement, and fellowship in the Lord Jesus Christ; and

WHEREAS, We acknowledge God's providence in all these blessings; and

WHEREAS, We also acknowledge the kind hospitality of the people of Houston, Texas; and

WHEREAS, We also acknowledge our local Southern Baptist churches, associations, state Baptist conventions, SBC committees, and volunteers of the Houston area who have worked so diligently to make our stay a pleasant one; and

WHEREAS, We especially acknowledge the Lord's grace in enabling our president, officers, various committees, musicians, and other platform personnel to conduct the affairs of this Convention with dignity and a Christ-like spirit; now, therefore, be it

RESOLVED, That the messengers to the Southern Baptist Convention meeting in Houston, Texas, June 11–12, 2013, express our profound gratitude to the Lord and to all those He has used to bring about an annual meeting characterized by grace, evangelism, worship, encouragement, cooperation, and purpose.

102. Tom Biles (FL) moved the adoption of Resolution 2, and it was adopted.

RESOLUTION 2 IN RECOGNITION OF THE BILLY GRAHAM EVANGELISTIC TEAM

WHEREAS, William Franklin "Billy" Graham II has been a monumental force for the Gospel of Jesus Christ for sixty-three years as the founder, chairman, and CEO of the Billy Graham Evangelistic Association; and

WHEREAS, George Beverly Shea went to be with his Lord on April 16, 2013, at age 104, having sung to more people in person than anyone else in history as the featured soloist with the Billy Graham evangelistic crusades; and

WHEREAS, Clifford Burton Barrows, who led music for the Billy Graham crusades and hosted "The Hour of Decision" radio and television programs, celebrated his 90th birthday on April 6, 2013; and

WHEREAS, The Billy Graham team shared the Good News of God's love with nearly 215 million people at more than four hundred crusades, missions, and evangelistic rallies in North America and around the world, and with more than two billion people via their radio and television ministry, leading millions to a personal relationship with Jesus; and

WHEREAS, Billy Graham will celebrate his 95th birthday on November 7, 2013; and

WHEREAS, In conjunction with his 95th birthday, the Billy Graham Evangelistic Association is partnering with churches across the United States and Canada to present "My Hope" with Billy Graham, a neighborhood-focused outreach event designed to share the Gospel with millions of people; now, therefore, be it

RESOLVED, That in celebration of his 95th birthday, the messengers to the Southern Baptist Convention meeting in Houston, Texas, June 11–12, 2013, express our profound appreciation for the evangelistic zeal, the missionary spirit, and the personal integrity of Billy Graham and his team; and be it further

RESOLVED, That churches in the Southern Baptist Convention be encouraged to participate in and pray for the "My Hope" campaign in the autumn of 2013; and be it finally

RESOLVED, That following the example of Billy Graham, George Beverly Shea, and Cliff Barrows, we encourage all Christians in the United States and Canada to reach their friends, neighbors, and co-workers with the Gospel of Jesus Christ during the "My Hope" campaign.

103. Joe Wright (TN) moved the adoption of Resolution 3. Peter Lumpkins (GA) moved to amend by striking the word "Finally" from the next to last paragraph and inserting "RESOLVED, that we encourage all denominational leaders and employees of the Southern Baptist Convention to utilize the highest sense of discernment in affiliating with groups and/or individuals that possess questionable policies and practices in protecting our children from criminal abuse." Steve Lemke (LA) spoke against the amendment and in support of the Committee's report. Tim Rogers (NC) spoke for the amendment. Scott Gordon (MO) spoke against the amendment. John Yeats (MO) reread the amendment. The amendment was adopted. Bob Cleveland (AL) moved to amend in the second resolve following the words "moral responsibility to report to authorities" by adding the words "any accusations of child abuse." Joe Wright (TN) spoke for the committee to receive the amendment. The amendment was adopted. Wiley Drake (CA) moved the previous question. The previous question was ordered. Resolution 3 was adopted as amended.

RESOLUTION 3 ON SEXUAL ABUSE OF CHILDREN

WHEREAS, The Bible is clear in its affirmation that children are a gift from the Lord (Psalm 127:3–5); and

WHEREAS, The Lord Jesus demonstrated His love for children by encouraging them to follow Him, correcting those who hindered them, and condemning those who harmed them (Matthew 18:3–6; Mark 10:13–14); and

WHEREAS, The sexual abuse of children remains an ever-increasing criminal offense with more than 1.8 million reported victims of sexual abuse by more than 750,000 child abuse perpetrators identified in the United States alone; and

WHEREAS, Tragically, instances of sexual abuse have been perpetrated within Southern Baptist congregations, churches of other denominations, and other Christian ministries; now, therefore, be it

RESOLVED, That the messengers to the Southern Baptist Convention meeting in Houston, Texas, June 11–12, 2013, call upon Southern Baptists to stand with our Lord Jesus in loving and protecting children as He does; and be it further

RESOLVED, That we remind all Southern Baptists of their legal and moral responsibility to report any accusations of child abuse to authorities in addition to implementing any appropriate church discipline or internal restoration processes; and be it further

RESOLVED, That we likewise call upon all Southern Baptists to cooperate fully with law enforcement officials in exposing and bringing to justice all perpetrators, sexual or otherwise, who criminally harm children placed in our trust; and be it further

RESOLVED, That we strongly urge Southern Baptist churches to utilize background checks like those provided through LifeWay Christian Resources (www.lifeway.com/backgroundchecks), databases of sexual predators such as the US Department of Justice sex offender database linked at SBC.net (www.SBC.net/localchurches/ministryhelp. asp), or other relevant resources in screening all potential staff and volunteer workers, particularly those who minister to children and youth; and be it further

RESOLVED, That we encourage pastors and church leaders to develop and implement sound policies and procedures to protect our children; and be it further

RESOLVED, That we encourage all denominational leaders and employees of the Southern Baptist Convention to utilize the highest sense of discernment in affiliating with

groups and or individuals that possess questionable policies and practices in protecting our children from criminal abuse; and be it finally

RESOLVED, That we urge all Southern Baptists to pray for children who are victims of abuse, to stand for their protection from abuse, and to support safe and healthy children's ministries in our churches and communities.

104. Galen Jones (GA) moved the adoption of Resolution 4. Jim Gregory (ID) raised a point of order on Resolution 3. The chair received the messenger's point, and the Convention proceeded. Resolution 4 was adopted.

RESOLUTION 4 ON HUMAN TRAFFICKING

WHEREAS, Human trafficking is criminal activity in which human beings are treated as possessions to be controlled and exploited through the use of force, threats of force, fraud, or coercion for the purpose of involuntary subjection to labor or commercial sex acts (see Trafficking Victims Protection Acts of 2000 and 2013); and

WHEREAS, The form of slavery known as human trafficking knows no borders and preys on victims of any age, race, gender, or nationality, involving an estimated 600,000 to 800,000 persons being transported from place to place each year into some form of forced labor, including about 17,500 persons who are trafficked into the United States each year; and

WHEREAS, It is estimated that as many as twenty-seven million persons worldwide are now being held in some form of slavery, including commercial sexual exploitation, forced labor, child labor, and forced organ harvesting, producing annual profits of over \$32 billion; and

WHEREAS, Human trafficking preys upon the poor and the most vulnerable members of a society, especially women and children, the overwhelming majority of whom are younger than twenty-four years old, and many who are young children; and

WHEREAS, About 1.2 million children are trafficked every year, with two children being sold into slavery every minute; and

WHEREAS, The irresponsible use of salacious explicit sexual material through various media is promulgated in cultures around the world, thus perpetuating demand for selfish sexual gratification, reducing the stigma of commercial sex, and creating a demand for sexual slavery; and

WHEREAS, The Bible describes each individual as being created in the image of God (Genesis 1:26–27), affirms the sanctity and dignity of all human life (Psalm 8:4–5), and calls upon believers to speak up for those who cannot defend themselves (Proverbs 31:8–9); now, therefore, be it

RESOLVED, That the messengers to the Southern Baptist Convention meeting in Houston, Texas, June 11–12, 2013, commit to pray for the victims of human trafficking and sexual exploitation; and be it further

RESOLVED, That we urge all Southern Baptists to educate themselves and others about the various expressions of modern-day slavery, how to prevent it, and how to minister to those who have been victimized by it; and be it further

RESOLVED, That we commend the Southern Baptist churches and individuals who are already bringing healing and restoration to trafficking victims in the name of Jesus Christ; and be it further

RESOLVED, That we encourage Southern Baptists to support agencies and ministries which help rescue and rehabilitate trafficking victims; and be it further

RESOLVED, That we call upon Southern Baptists to support public policies at the local, state, national, and international level which combat human trafficking; and be it finally

RESOLVED, That we affirm the important work of persons in law enforcement, education, medicine, counseling, and other professions who address human trafficking through their assigned responsibilities, pledging our prayerful support.

- 105. Manpoong Dennis Kim (MD) moved the adoption of Resolution 5. Channing Kilgore (TN) moved to amend by adding a new second "RESOLVED, That we affirm Scripture to be the final authority on all mental health issues." Kilgore spoke to his amendment. Steve Lemke (LA) spoke against the amendment for the Resolutions Committee. Michael Crisp (TX) spoke for. Bob Cleveland (AL) spoke against the amendment. Wiley Drake (CA) spoke for the amendment. Tom Ascol (FL) spoke against the amendment and moved the previous question. The question was ordered. Luter (LA) reread the amendment. The amendment failed. Steven Owensby (SC) moved to amend by adding a new resolution following the first RESOLVED to add "RESOLVED, that the mission Jesus described as His own in Luke 4:18-19 should also be the mission of His church, namely to proclaim liberty to those who are oppressed with godly biblical counsel." Lemke (LA) shared that the committee received the amendment. The amendment was adopted.
- 106. Chairman Chambers (MO) moved to extend the time 25 minutes. The time was extended.
- 107. Channing Kilgore (TN) moved to amend before the last RESOLVED, "RESOLVED, that we affirm Scripture to be the final authority on all mental health issues." Kilgore spoke to the amendment. Resolutions Committee member David Crosby (LA) spoke against the amendment. President Luter (LA) reread the amendment. The amendment failed. Resolution 5 was adopted as amended.

RESOLUTION 5 ON MENTAL HEALTH CONCERNS AND THE HEART OF GOD

WHEREAS, God made all things perfectly good in design for His glory and the good of humanity (Genesis 1–2); and

WHEREAS, Adam and Eve rebelled against Him, choosing their own way and the way of the Evil One, and consequently ushered sin and disorder into our world and the whole human race (Genesis 3; Romans 5:12–21; 8:22); and

WHEREAS, As a consequence of this Fall, humanity is subjected to many kinds of mental health problems including autism spectrum disorders; intellectual disability; mental health conditions like schizophrenia, clinical depression, anxiety disorders, bipolar disorders, and eating disorders; and diseases of the aged such as dementia and Alzheimer's disease; and

WHEREAS, God did not abandon fallen humanity but loved the world (John 3:16–17) and launched a plan of redemption—a restoration that is incomplete in this age but will be perfected in heaven (1 Peter 1:3–9); and

WHEREAS, Those with mental health concerns, like all people, are crowned with honor and dignity, being made in the image and likeness of God (Psalm 8:4–6; James 3:9); and

WHEREAS, Those with mental health concerns are disproportionately represented among the homeless and in our correctional systems, indicating a tragic neglect of these persons who are made in God's image; and

WHEREAS, Those who are struggling with mental health concerns often feel isolated, stigmatized, and rejected, sometimes resorting to self-destructive behaviors, including suicide; and

WHEREAS, Suicide is a tragedy, leaving heartache, pain, and unanswered questions in its wake; and

WHEREAS, Recent events in our nation and among God's people have underscored the tragedy of mental health concerns and their devastating toll within our families, our churches, and our culture; and

WHEREAS, Jesus Christ spent time with and healed some of the most marginalized members of the culture of His day; and

WHEREAS, God has appointed His people to be the main representatives of His heart and values to the world: and

WHEREAS, God has called us to share the Gospel of Christ with all people, including those suffering various mental health concerns; now, therefore, be it

RESOLVED, That the messengers to the Southern Baptist Convention meeting in Houston, Texas, on June 11–12, 2013, affirm that those with mental health concerns are of immeasurable value to God: and be it further

RESOLVED, That the mission Jesus described as His own in Luke 4:18-19 should also be the mission of His church, namely to proclaim liberty to those who are oppressed by means of godly biblical counsel; and be it further

RESOLVED, That we commit to affirm, support, and share God's love and redemption with those with mental health concerns; and be it further

RESOLVED, That we oppose all stigmatization and prejudice against those who are suffering from mental health concerns; and be it further

RESOLVED, That we support the wise use of medical intervention for mental health concerns when appropriate; and be it further

RESOLVED, That we support research and treatment of mental health concerns when undertaken in a manner consistent with a biblical worldview; and be it further

RESOLVED, That families who have lost a member to suicide deserve great care, concern, and compassion from Christians and their churches, including the assurance that those in Christ cannot be separated from the eternal love of God that is in Christ Jesus; and be it finally

RESOLVED, That we call on all Southern Baptists and our churches to look for and create opportunities to love and minister to, and develop methods and resources to care for, those who struggle with mental health concerns and their families.

108. David Dykes (TX) moved the adoption of Resolution 6. Wes Taylor (FL) spoke for the resolution. Charlie Dale (AL) spoke against. Mike Janz (CA) moved to strike the 6th and 7th Resolved. Janz spoke to his amendment. Dykes spoke against the amendment. Byron Edens (GA) spoke against the amendment and moved the previous question. The previous question for the amendment was ordered. Amendment failed. Paul Taylor (TX) moved to amend by striking the words from the seventh Resolve by striking "that choose to remain in relationship with the Boy Scouts." Taylor spoke to his amendment. Dykes spoke that the committee was in friendly agreement. The amendment was adopted. David Uth (FL) moved to amend the seventh Resolve after the word "families" to read, "RESOLVED,

That we encourage churches and families that seek to remain in the Boy Scouts to impact as many boys as possible with the life-changing Gospel of Jesus Christ, and . . ." The resolutions committee considered the motion to amend as friendly. The motion to amend was adopted.

- 109. Mike Janz (CA) moved to replace the word "orientation" with the word "preference." David Dykes (TX) spoke against the amendment. The amendment failed.
- 110. President Luter asked the body if they preferred to vote now or in the afternoon session. The question was ordered. The resolution as amended was adopted.

RESOLUTION 6 ON THE CHANGE OF MEMBERSHIP POLICY OF THE BOY SCOUTS OF AMERICA

WHEREAS, For more than a century, the Boy Scouts of America (BSA) has been a values-based boys organization designed to "prepare young people for a lifetime of character and leadership," equipping them "to make ethical and moral choices over their lifetimes by instilling in them the values of the Scout Oath and Law"; and

WHEREAS, The Scout Oath contains language that is consistent with belief in God and biblical precepts that serve as the basis for Christian faith: "On my honor I will do my best to do my duty to God and my country and to obey the Scout Law; to help other people at all times; to keep myself physically strong, mentally awake, and morally straight"; and

WHEREAS, The leadership of the Boy Scouts throughout its history has restricted from membership and leadership those persons who would affect the group's ability to advocate its viewpoints in regard to belief in God and His moral precepts; and

WHEREAS, In 1992, and again in 2000, the Southern Baptist Convention adopted resolutions affirming the Boy Scouts in their stand that homosexual conduct is inconsistent with the obligations of the Scout Oath, encouraging the BSA "to maintain its historic commitments" (1992) and "to hold fast to its traditional ideals" (2000); and

WHEREAS, The United States Supreme Court ruled in 2000 that the constitutional right to freedom of association allows a private organization, as part of its "expressive message," to exclude a person from membership when "the presence of that person affects in a significant way the group's ability to advocate public or private viewpoints" and that allowing homosexuals as adult leaders would interfere with that message (*Boy Scouts of America et al. v. Dale*); and

WHEREAS, In 2004, the Boy Scouts adopted a policy statement that said, in part, "Boy Scouts of America believes that homosexual conduct is inconsistent with the obligations in the Scout Oath and Scout Law to be morally straight and clean in thought, word, and deed"; and

WHEREAS, In 2012, an eleven-person committee appointed by the National Council of the Boy Scouts completed a two-year study and reported its unanimous decision that the Boy Scouts retain the current policy as outlined above; and

WHEREAS, NBC News reported in breaking news on January 28, 2013, that the BSA executive leadership, in concert with certain members of the BSA board of directors, was poised to change the Scouts' historic policy at its February 4–5 board meeting the following week to allow avowed homosexuals into membership and leadership positions within the Boy Scouts of America; and

WHEREAS, During the week between when news broke of this proposed policy change and the February board meeting, the Boy Scouts received an outpouring of feedback from Scouts, Scouting families, sponsoring organizations, and the American public; and

WHEREAS, On February 6, 2013, the BSA board determined that, "due to the complexity of this issue, the organization needs time for a deliberate review of its membership policy"; and

WHEREAS, The National Council of the Boy Scouts voted on May 23, 2013, to approve new membership guidelines that state, "no youth may be denied membership in the Boy Scouts of America on the basis of sexual orientation or preference alone"; and

WHEREAS, While those who embrace a biblical worldview are grateful that the leadership policy of the BSA remains unchanged, the executive leadership and certain members of the Boy Scouts board clearly signaled their desire to change both the membership and leadership policies of the BSA; and

WHEREAS, This decision of the BSA is viewed by many homosexual activists as merely the first step in a process that will fundamentally change the BSA, putting the Scouts at odds with a consistent biblical worldview on matters of human sexuality; and

WHEREAS, This decision has the potential to complicate basic understandings of male friendships, needlessly politicize human sexuality, and heighten sexual tensions within the Boy Scouts; and

WHEREAS, Many Southern Baptist churches sponsor Boy Scout troops and many Southern Baptists are involved in Scouting; and

WHEREAS, *The Baptist Faith and Message* states that "Christians should oppose . . . all forms of sexual immorality, including adultery, homosexuality, and pornography," and Southern Baptists consistently have expressed their opposition to the normalization of homosexual behavior in American culture through more than a dozen resolutions over the past thirty years; now, therefore, be it

RESOLVED, That the messengers to the Southern Baptist Convention meeting in Houston, Texas, June 11–12, 2013, express our continued opposition to and disappointment in the decision of the Boy Scouts of America to change its membership policy; and be it further

RESOLVED, That we express our gratitude for the thousands of individuals within the Scouting family and the culture at large who expressed their opposition to the BSA executive leadership's intent to change its membership and leadership policies in regard to homosexuality, leading to the compromise recommendation it presented to the BSA National Council; and be it further

RESOLVED, That we express our gratitude to each voting member of the National Council who voted in opposition to the policy change for membership; and be it further

RESOLVED, That we express our well-founded concern that the current executive leadership of the BSA, along with certain board members, may utilize this membership policy change as merely the first step toward future approval of homosexual leaders in the Scouts; and be it further

RESOLVED, That we call on the Boy Scouts to remove from executive and board leadership those individuals who, earlier this year, sought to change both the membership and leadership policy of the Scouts without seeking input from the full range of the Scouting family; and be it further

RESOLVED, That we affirm the right of all families and churches prayerfully to assess their continued relationship with the BSA, expressing our support for those churches and families that as a matter of conscience can no longer be part of the Scouting family; and be it further

RESOLVED, That we encourage churches and families that remain in the Boy Scouts to seek to impact as many boys as possible with the life-changing Gospel of Jesus Christ, to work toward the reversal of this new membership policy, and to advocate against any future change in leadership and membership policy that normalizes sexual conduct opposed to the biblical standard; and be it further

RESOLVED, That we encourage churches that choose to sever ties with the Boy Scouts not to abandon their ministry to boys but consider expanding their Royal Ambassadors ministry, a distinctively Southern Baptist missions organization to develop godly young men; and be it finally

RESOLVED, That we declare our love in Christ for all young people regardless of their perceived sexual orientation, praying that God will bring all youth into a saving knowledge of our Lord Jesus Christ.

- 111. President Luter (LA) introduced Tom Elliff (VA), president, International Mission Board, to give their report. Elliff challenged the messengers to expend greater energy declaring the faith than defending the faith. Although thrilled with the third highest Lottie Moon Offering, Elliff pointed out the difference between the amount of offerings Southern Baptists receive and the amount invested in missions. Doug Wendling (NM) asked a question. Elliff responded.
- 112. Tom Elliff (VA) led the International Mission Board presentation and challenged messengers and Southern Baptists with the importance of cooperative missions to reach the vast lostness of the world. He implored Southern Baptists to personally and generationally embrace the heart of God for the unreached people groups.
- 113. Danny Decker (MO), senior pastor, First Baptist Church, Warsaw, led the benediction.

WEDNESDAY AFTERNOON, JUNE 12, 2013

- 114. Charles Billingsley (VA), Convention music director, worship pastor, Thomas Road Baptist Church, Lynchburg, led in praise and worship.
- 115. Leon Thompson (IL), deacon, Broadview Missionary Baptist Church, Chicago, led the congregation in prayer.
- 116. President Fred Luter, Jr. (LA) called on James H. (Jim) Wells (MO) for a registration report. At 12:00 p.m. there were 5,112 registered messengers. Wells took a moment of personal privilege to say thanks to the messengers for their intercession in his behalf. President Luter prayed for Wells.
- 117. President Luter (LA) introduced Andy Chambers (MO), chairman of the Committee on Order of Business, for a motion. Chambers moved that the schedule be advanced by 10 minutes. The motion was adopted.
- 118. President Luter (LA) recognized Steve Lemke (LA), chairman of the Resolutions Committee and provost, New Orleans Baptist Theological Seminary, to give the final report of the Committee on Resolutions.
- 119. Carol Yarber (TX) moved the adoption of Resolution 7. James Hammack (KY) moved to amend the resolution after the word "cheerfully" by adding the words "and give sacrificially as good stewards of God's blessings" and then complete the balance of the

sentence. Yarber shared that the committee considered it to be a friendly amendment. The amendment was adopted. Field Thigpen (LA) moved to amend the resolution after the first RESOLVE: "RESOLVED, that Southern Baptists and Southern Baptist churches evaluate the faithfulness of their stewardship to financially support missionaries and ministries at home and abroad through the Cooperative Program and Great Commission Giving." The committee considered it to be a friendly amendment. The amendment was adopted. The resolution was adopted as amended.

RESOLUTION 7 ON TITHING, STEWARDSHIP, AND THE COOPERATIVE PROGRAM

WHEREAS, Biblical stewardship is a generous response of loving obedience that constitutes an essential part of our worship of God (2 Corinthians 9:6–7); and

WHEREAS, Tithing predates the Law of Moses (Genesis 14:20; 28:22; Hebrews 7:2) and is affirmed in the Old Testament (Numbers 18: 21–24) as well as in the New Testament (Luke 11:42); and

WHEREAS, The Scripture equates failure to tithe with robbing God (Malachi 3:8); and

WHEREAS, Christ affirmed the tithe (Matthew 23:23); and

WHEREAS, Proportional giving of at least a tithe is expected by God throughout Scripture (Numbers 18:21–24; 1 Corinthians 16:1–2; Hebrews 7:2); and

WHEREAS, Tithing is essential for Kingdom work through the local church and ministries around the world (1 Corinthians 9:13–14); and

WHEREAS, According to the Great Commission Task Force Report, Southern Baptists give just 2.5 percent of their annual income to the local church, demonstrating the need for Southern Baptists to teach and faithfully obey the biblical command to tithe; and

WHEREAS, The current economic climate and other factors have resulted in financial challenges for many of our churches and mission entities; and

WHEREAS, Faithful stewardship is a privilege and an honor for all Christians; and

WHEREAS, The Cooperative Program is funded solely by tithes, offerings, and gifts through the churches; and

WHEREAS, Cooperative Program giving from the churches has declined significantly from \$548 million in 2007–2008 to \$488 million in 2010–2011, reducing our support of missions and ministries by \$60 million; and

WHEREAS, Frank S. Page, president of the SBC Executive Committee, has challenged Southern Baptist churches to increase their Cooperative Program giving by at least 1 percent; now, therefore, be it

RESOLVED, That the messengers to the Southern Baptist Convention meeting in Houston, Texas, June 11–12, 2013, exhort all Southern Baptists to tithe cheerfully and give sacrificially as good stewards of God's blessings to their local churches; and be it further

RESOLVED, That Southern Baptists and Southern Baptist churches evaluate the faithfulness of their stewardship to financially support missionaries and ministries at home and abroad through the Cooperative Program and Great Commission Giving; and be it finally

RESOLVED, That we commend those who tithe faithfully in loving obedience to God.

120. David Crosby (LA) moved the adoption of Resolution 8, and it was adopted.

RESOLUTION 8 ON RECOGNITION OF THE 125TH ANNIVERSARY OF THE WOMAN'S MISSIONARY UNION

WHEREAS, The Woman's Missionary Union (WMU) was created in 1888 with Annie Armstrong as its first corresponding secretary; and

WHEREAS, WMU has been an auxiliary to the Southern Baptist Convention for the past 125 years, supporting Southern Baptist missions through prayer, missions education, sacrificial giving, and mission activities; and

WHEREAS, The passion for missions stirred and channeled through WMU has assisted Southern Baptists in developing one of the most extensive mission networks in church history; now, therefore, be it

RESOLVED, That the messengers to the Southern Baptist Convention meeting in Houston, Texas, June 11–12, 2013, express gratitude to God for our partnership with WMU in impacting the nations with the Gospel of Jesus Christ, joining WMU in celebrating 125 years of mission support to the Southern Baptist Convention and its cooperating churches for international and North American missions; and be it further

RESOLVED, That we commend WMU for its faithful and continued partnership in Southern Baptist missions through prayer support, and educational programming such as, Women on Mission, Adults on Mission, myMISSION, Acteens, Challengers, Youth on Mission, Girls in Action, Royal Ambassadors, Children in Action, and Mission Friends; and be it further

RESOLVED, That we commend WMU for its faithful financial support of missions through the special offerings for international, North American, and state missions, and through the Cooperative Program; and be it further

RESOLVED, That we commend the members of WMU for their personal engagement in mission activities, such as Baptist Nursing Fellowship, Christian Men's Job Corps, Christian Women's Job Corps, International Initiatives, Missionary Housing, Project HELP, Pure Water, Pure Love, WorldCrafts, Acteens Activators, Acteens Activators Abroad, MissionsFEST, FamilyFEST, and Youth Missions Teams; and be it finally

RESOLVED, That we encourage WMU to continue to fan the flames for missions with Southern Baptists until our Lord returns.

121. Galen Wendell Jones (GA) moved the adoption of Resolution 9, and it was adopted.

RESOLUTION 9 ON PRAYER FOR THE PRESIDENT AND OTHER POLITICAL LEADERS

WHEREAS. Scripture teaches that God is sovereign over all nations of the earth (Psalm

93:1–2; 103:19; 113:4–5); and

WHEREAS, God, in His permissive will, may allow political leaders, both in biblical times and the present day, to enact policies that are opposed to His revealed will (1 Kings 16:25, 30); and

WHEREAS, It is in God's power to prompt the hearts and minds of political authorities to His purposes and furnish wisdom and guidance in their decisions (Ezra 1:1–3; Proverbs 21:1; Daniel 3:26–30; 4:34–37); and

WHEREAS, Government is appointed by God as His servant to encourage good and restrain evil to the end that all people are blessed and His people are enabled to live quiet and peaceful lives in all godliness and holiness (Romans 13:1–7; 1 Timothy 2:1–3; 1 Peter 2:14); and

WHEREAS, God commands His people to respect the authority of political leaders and honor them (1 Peter 2:13–17); and

WHEREAS, God commands His people to pray for their political leaders (1 Timothy 2:1–3); now, therefore, be it

RESOLVED, That the messengers to the Southern Baptist Convention meeting in Houston, Texas, June 11–12, 2013, urge the churches of the Southern Baptist Convention to pray confidently, regularly, and fervently for our President, members of Congress, Supreme Court justices, and all local, state, and national governmental leaders.

122. Matthew Arbo (MO) moved the adoption of Resolution 10, and it was adopted.

RESOLUTION 10 ON VIOLATIONS OF RELIGIOUS FREEDOM AND ASSEMBLY IN THE UNITED STATES

WHEREAS, God has granted religious freedom to humanity, even in matters of eternal significance (Genesis 2:16–17; Luke 13:34; Acts 4:19–21; 5:29; 17:16–34); and

WHEREAS, Religious freedom is an indispensable human right and an essential component of a free society; and

WHEREAS, Religious freedom by definition includes the freedom of the individual to live in accordance with his or her religiously-informed values and beliefs as illustrated by Article 18 of the United Nations Declaration on Human Rights: "Everyone has the right to freedom of thought, conscience, and religion; this right includes freedom to change his religion or belief, and freedom, either alone or in community with others in public or private, to manifest his religion or belief in teaching, practice, worship and observance"; and

WHEREAS, The First Amendment of the United States Constitution guarantees religious freedom for everyone under its jurisdiction, declaring that "Congress shall make no law respecting an establishment of religion, or prohibiting the free exercise thereof"; and

WHEREAS, Religious freedom must include the freedom of assembly based on religiously-informed beliefs and is guaranteed by the First Amendment of the United States Constitution; and

WHEREAS, In deciding *NAACP v. Alabama, 357 U.S. 449 (1958)* the United States Supreme Court declared, "It is beyond debate that freedom to engage in association for the advancement of beliefs and ideas is an inseparable aspect of the 'liberty' assured by the Due Process Clause of the Fourteenth Amendment, which embraces freedom of speech"; and

WHEREAS, In order to retain their official standing as a campus organization, Christian and other religious groups on some prominent college and university campuses are being required to allow into membership and leadership individuals who do not affirm the moral and religious convictions of the organizations; and

WHEREAS, Some people of faith are being denied the right to operate their businesses in a manner consistent with their religiously-informed beliefs, especially with regard to their convictions about homosexuality, resulting in loss of status, income, and livelihood; and WHEREAS, Some officials and municipalities have discriminated against constitutionally-protected religious activities in public housing, public schools, and other tax-supported spaces; and

WHEREAS, Despite the long and honorable tradition of respect for religious freedom within the ranks of the United States armed services, many members of the United States military are experiencing heightened levels of animosity and hostility because of their faith; and

WHEREAS, Chaplains in the United States military are growing increasingly concerned about their freedom to minister to America's servicemen and women according to the dictates of their faith without fear of reprisal or intimidation; and

WHEREAS, The federal government is denying the right of its citizens to exercise their religious freedom by its insistence that they provide in their employee healthcare plans for contraceptives and abortion-causing drugs and devices; now, therefore, be it

RESOLVED, That the messengers to the Southern Baptist Convention meeting in Houston, Texas, June 11–12, 2013, express our gratitude for our God-granted religious freedom; and be it further

RESOLVED, That we call on college administrators to respect the right of students to freedom of association and stop requiring religious student groups to accept as members or select as leaders those who do not share their core religiously-informed beliefs; and be it further

RESOLVED, That we call upon the federal, state, and local governing authorities to hold any college or university accountable that discriminates on the basis of religion, violating students' constitutionally-guaranteed freedom of religion and association; and be it further

RESOLVED, That we implore the United States Department of Defense and each branch of the military to reaffirm their commitment to the freedom of all servicemen and women to conduct themselves in accordance with the dictates of their faith; and be it further

RESOLVED, That we call on these same military organizations to respect and continue to uphold the right of their chaplains to minister freely according to the dictates of their faith; and be it further

RESOLVED, That we ask these military entities to communicate consistently throughout every branch of the armed forces and to every person who provides instruction or guidance to our servicemen and women the right of all servicemen and women, and the chaplains who serve them, to conduct themselves in accordance with the dictates of their faith; and be it further

RESOLVED, That we call on every branch of government to investigate all claims of First Amendment violations and to educate, discipline, or prosecute any who are involved in these violations; and be it further

RESOLVED, That we call on the current administration to uphold the constitutional protections accorded people of faith to provide healthcare for their employees that is consistent with their core religious beliefs; and be it further

RESOLVED, That we urge those who engage in defending the legal rights of people of faith to come to the aid of those who are facing discrimination for their faith by federal, state, and local governments, institutions, or individuals; and be it further

RESOLVED, That we urge The Ethics and Religious Liberty Commission of the Southern Baptist Convention to continue its faithful defense and advocacy of the God-given and constitutionally-guaranteed rights of freedom of religion and assembly; and be it finally

RESOLVED, That we commit to stand with and pray for those in our nation and around the world who are persecuted for their faith.

123. Steve Lemke (LA) moved the adoption of Resolution 11, and it was adopted.

RESOLUTION 11 ON THE DANGER OF AGE DISCRIMINATION IN HEALTHCARE RATIONING

WHEREAS, The Bible regards senior adults as persons deserving of honor and esteem (Leviticus 19:32; Proverbs 16:31); and

WHEREAS, Scripture affirms the sanctity of life for all persons, including senior adults, and regards all persons as bearers of God's image (Genesis 1:26–28); and

WHEREAS, There are credible reports that the elderly who are extremely sick are routinely neglected—and in some instances die prematurely—under the national healthcare systems in other countries; and

WHEREAS, Some notable policy advocates have argued that healthcare for the elderly should be rationed in the United States; now, therefore, be it

RESOLVED, That the messengers to the Southern Baptist Convention meeting in Houston, Texas, June 11–12, 2013, express our opposition to any public policy which might function to discriminate against the elderly in their access to quality healthcare; and be it further

RESOLVED, That we encourage all Southern Baptists to honor our elders and seek ways to express our appreciation for senior adults; and be it finally

RESOLVED, That we encourage Southern Baptists to engage in ministry to senior adults, particularly those who are hospitalized, in nursing home facilities, and those who are homebound.

124. David Crosby (LA) moved the adoption of Resolution 12. D. Heath Woolman (KY) moved to amend the resolution after the 3rd RESOLVE. "RESOLVED, that we urge all federal, state, and local criminal justice agencies to increase the support, training and resources for their personnel and to increase their cooperation with the Southern Baptist Convention and other like-minded organizations who seek to reach offenders with the life-transformational Gospel of Jesus Christ; and be it further". Crosby stated that the committee considered the amendment friendly. The motion to amend was adopted. Doug Wendling (NM) spoke against the resolution. Crosby responded. The resolution was adopted as amended.

RESOLUTION 12 ON AMERICA'S GROWING PRISON POPULATION

WHEREAS, The rate of incarceration in the United States is among the highest of all nations; and

WHEREAS, Prison populations in the United States have risen from approximately 100 prisoners per 100,000 in 1974 to a current number of about 750 per 100,000, resulting in an unprecedented percentage of adults behind bars; and

WHEREAS, The cost of incarceration, averaging more than \$30,000 per inmate per year, absorbs a significant percentage of governmental budgets at the federal, state, and local levels; and

WHEREAS, The number of elderly inmates, whose healthcare costs are a growing part of the overall cost of incarceration, has increased dramatically due to longer sentences; and

WHEREAS, Probation and parole systems, if utilized effectively, offer less expensive supervision, employ new monitoring techniques, reunite families, and actively work toward social reintegration of prisoners; and

WHEREAS, Public revenues saved by lower incarceration rates could be applied to improve and expand parole, probation, and reintegration programs; and

WHEREAS, Prolonged incarceration of nonviolent offenders, who make up roughly half of all inmates, frequently contributes to the disintegration of family structures, increases dependency on state aid, and reduces the economic viability of individuals, families, and communities, thus hindering their reintegration into society; and

WHEREAS, Incarceration rates are at or near the highest levels in Southern states, as is the case, for instance, in Louisiana which now incarcerates one out of every eighty-six adults, the highest documented rate of incarceration in the world; and

WHEREAS, Many people serving disproportionately long sentences for nonviolent offenses are routinely housed with hardened offenders; now, therefore, be it

RESOLVED, That the messengers to the Southern Baptist Convention meeting in Houston, Texas, June 11–12, 2013, declare our support and appreciation for all who work in the criminal justice system to protect our communities, often bearing heavy loads with limited resources; and be it further

RESOLVED, That we express our support of legislative policies that seek to reduce high incarceration rates without jeopardizing public safety; and be it further

RESOLVED, That we affirm that probation and parole may serve as a wise, just, and effective alternative to prolonged incarceration for certain nonviolent offenders; and be it further

RESOLVED, That we urge all federal, state, and local criminal justice agencies to increase the support, training, and resources for their personnel and to increase their cooperation with the Southern Baptist Convention and other like-minded organizations who seek to reach offenders with the life-transformational Gospel of Jesus Christ; and be it further

RESOLVED, That we affirm our prison chaplains, local church ministries, seminary educational initiatives, and other ministries that serve in prisons and youth detention centers and operate programs that seek to reintegrate prisoners into their communities, and reduce recidivism through moral and spiritual transformation; and be it finally

RESOLVED, That we urge churches and other ministries to participate in programs that assist prisoners with reintegration into society, including transitional housing, vocational and drug rehabilitation, and family support, heeding the words of Jesus, "I was in prison, and you came to visit me" (Matthew 25:36)

125. President Luter asked if there were any other Resolutions for consideration. There were none, and the Resolutions Committee was dismissed.

- 126. President Luter (LA) recognized Andy Chambers (MO), chair, to give the fourth report of the Committee on Order of Business. Chambers moved to nominate John Meador (TX) as Convention preacher, John Avant (TN) as the alternate preacher, and Roger McGee (VA) as the Convention music director. The motion was adopted.
- 127. Chairman Chambers recognized the members of the Committee on Order of Business. Chambers recognized John B. Hoychick (LA), Marvin Parker (IL), Lester Hoffman (OH), Stephen Horn (LA), and David Smith (TX).
- 128. Chairman Chambers took personal privilege to recognized June Turner, who is retiring soon after the Convention for her many years of service with the Executive Committee and LifeWay.
- 129. President Luter (LA) honored the outgoing officers. President Luter recognized David Miller (IA) for his service as second vice president and Nathan Lino (TX) as first vice president.
- 130. Frank S. Page (TN), president and chief executive officer of the Executive Committee, introduced the newly elected officers of the Southern Baptist Convention and their wives: Dr. and Mrs. Fred Luter (LA), president; Dr. Bart Barber (TX), first vice president; Rev. Jared Moore (KY), second vice president; Dr. and Mrs. John L. Yeats (MO), recording secretary; Dr. and Mrs. James H. (Jim) Wells (MO), registration secretary.
- 131. President Luter (LA) recognized former SBC Presidents on the platform: Dr. and Mrs. Jimmy Draper (TX); Joyce Rogers (TN), wife of the late Dr. Adrian Rogers; Dr. and Mrs. Frank Page (TN); Dr. and Mrs. Bryant Wright (GA).
- 132. Charles Billingsley (GA), Convention music director, led in praise and worship.
- 133. President Luter (LA) introduced Daniel L. (Danny) Akin (NC), president, Southeastern Baptist Theological Seminary, to preach the Annual Sermon.
- 134. President Luter (LA) expressed gratitude for the Convention allowing him to serve, for chief parliamentarian Barry McCarty, others on the platform, Frank Page, and the Executive Committee.
- 135. President Luter recognized David Smith (TX), vice chairman of the Committee on Order of Business, to lead the messengers and guests in the final benediction.
- 136. President Luter (LA) pronounced the 156th Annual Meeting of the Southern Baptist Convention adjourned.

2013 SBC Annual Meeting Statistics Houston, Texas, June 11–12, 2013

	Count	Spouse's Vocation	
Gender:		Associational Missions	20
Male	3,255	Evangelism	6
Female	1,848	Homemaking	438
Total Present	5,103	North American or Int'l. Missions	6
		Other	315
Total Survey Takers	1,001	Other Church Staff	51
		Other Denominational	7
Age Breakdown		Seminary Student	7
18-29	47	Senior Pastor	126
30-34	72	State Convention,	
35-39	84	Agency/Institution	25
40-44	108	Total	1,001
45-49	97		
50-54	156	Number of times attended	
55-59	171	1st Time	186
60+	266	5 or less	338
Total	1,001	6-10	209
		11 or more	268
Travel Mode		Total	1,001
Car	503		
Plane	459	Expense Breakdown	
Other	39	Under \$100	51
Total	1,001	\$100-\$299	57
		\$300-\$599	119
Your Vocation		\$600-\$999	235
Associational Missions	44	\$1,000-1,499	276
Evangelism	14	\$1,500-\$1,999	186
Homemaking	112	\$2,000+	77
North American or Intl Missions	14	Total	1,001
Other	154		
Other Church Staff	111	Number of other Family Members	5
Other Denominational	18	None	329
Seminary Student	20	1	492
Senior Pastor	464	2-4	157
State Convention,		5+	23
Agency/Institution	50	Total	1,001
Total	1,001		
		Number of unique churches that s	ent
		messengers	
		Number of churches	2,370
		Number of states that sent messen	gers
		Number of states + D.C. + PR	49

SOUTHERN BAPTIST CONVENTION Registration of Messengers by State Houston, Texas, June 11–12, 2013

ilouston, icaas, dunc 11–12, 2013							
G	Number of	Percent of	Churches with	Rank			
State	Messengers	Messengers	Messengers	(1-25)			
AK	12	0.24%	8				
AL	258	5.06%	131	6			
AR	188	3.68%	84	13			
AZ	25	0.49%	13	25			
CA	113	2.21%	66	15			
CO	41	0.80%	20	21			
CT	2	0.04%	1				
DC	11	0.22%	2				
DE	3	0.06%	1				
FL	259	5.08%	123	8			
GA	313	6.13%	151	3			
HI	12	0.24%	7				
IA	7	0.14%	5				
ID	8	0.16%	6				
IL	95	1.86%	42	16			
IN	63	1.23%	31	19			
KS	39	0.76%	18	22			
KY	226	4.43%	107	9			
LA	383	7.51%	143	5			
MA	3	0.06%	2				
MD	67	1.31%	32	18			
ME	1	0.02%	1				
MI	10	0.20%	7				
MN	6	0.12%	3				
MO	184	3.61%	83	14			
MS	295	5.78%	149	4			
MT	2	0.04%	1	•			
NC	281	5.51%	131	7			
ND	0	0.00%	0				
NE	0	0.00%	0				
NH	1	0.02%	1				
NJ	17	0.33%	7				
NM	45	0.88%	22	20			
NV	30	0.59%	15	23			
NY	28	0.55%	15	24			
OH	71	1.39%	33	17			
OK	195	3.82%	92	10			
OR	2	0.04%	2	10			
	17		10				
PA	3	0.33%					
PR		0.06%	3				
RI	1	0.02%	1	10			
SC	144	2.82%	85	12			
SD	6	0.12%	3	2			
TN	379	7.43%	169	2			
TX	1,032	20.22%	428	1			
UT	9	0.18%	5				
VA	173	3.39%	88	11			
VT	0	0.00%	0				
WA	12	0.24%	7				
WI	5	0.10%	2				
WV	15	0.29%	8				
WY	11	0.22%	6				
Total	5,103	100.00%	2,370				

Southern Baptist Convention Text of Convention Messages June 11–12, 2013 Houston, Texas

President Fred Luter, Jr.'s Convention Address (pages 102–107)

> Daniel Akin's Convention Message (pages 108–114)

President Fred Luter, Jr.'s Address

SBC PRESIDENT'S MESSAGE President Fred Luter, Jr. 2013 Southern Baptist Convention, Houston, Texas, June 11, 2013

Sermon Text: John 13:34-35

It's Time for Revival!

We're at a very critical time in the life of our country. We're at a very critical time in the life of our cities. We're at a very critical time in the life of our churches. We're at a very critical time in the life of our Convention. And the reason that the time is critical is because the spiritual pulse of our nation is at an all-time low. The time is critical because the spiritual heartbeat of our society is at an all-time low. The time is critical because the spiritual outlook of our country is at an all-time low. As a matter of fact our country is in critical condition!

Brothers and sisters, you do not have to be a Bible scholar to realize that we're living during some critical times. You do not have to know Bible prophecy to realize that we're living during some critical times. Just look at your local news. Just look at your state news. Just look at your national news, and you will see and hear that we're living during some critical times. Check out the Internet. Read any national newspaper, and you will see and hear that we're living during some critical times.

Look at some of the things that are happening in your town and in my town; in your city and in my city; in your state and in my state. The senseless shootings, the brazen robberies, the rampant sexual abuse of children, the growing disrespect for adults and those in authority, the tragic killings of babies, the enemy's attack on traditional marriage and the family, the basic disregard for life – period.

Oh brothers and sisters, we're living in a critical time in our country, in our cities, in our churches, and in our Convention. As a matter of fact, the times we are living in today sound so much like the times that the Apostle Paul warned Timothy about in 2nd Chapter 3. Listen and hear how accurate Paul was in describing these critical times: "But know this, that in the last days perilous times will come. For men shall be lovers of themselves, lovers of money, boasters, proud, blasphemers, disobedient to parents, unthankful, unholy, unloving, unforgiving, slanderers, without self-control, brutal, despisers of good, traitors, headstrong, haughty, lovers of pleasure rather than lovers of God, having a form of godliness, but denying its power." Brothers and sisters, what an accurate picture of our culture. What an accurate picture of our country. What an accurate picture of our communities. What an accurate picture of our cities.

The Apostle Paul's prophecy to Timothy is unfortunately a reality today. Look around us; the sitcoms that are being made, the movies that are being produced, the music that is being played, the videos that our kids watch on MTV and BET, the violent video games our kids play. Rampant crime in our cities and neighborhoods, drug abuse, alcohol abuse, sex abuse, rape, adultery, child molestation, abortion, homosexuality, same-sex marriage, racism, pornography, and gang violence are all common occurrences in our country, are all common crises in our cities, are all common experiences in our nation. What a tragic picture of our society. What a tragic description of our states. What a tragic portrayal of our nation.

However, my brothers and sisters, the thing that truly bothers me about this tragic picture of our society; the thing that truly concerns me about this tragic description of our states; the thing that truly upsets me about this tragic portrayal of our nation is, what difference is the church

making on all of this darkness? What difference is the church making on all of this lostness? What difference is the church making during these perilous times?

Now, ladies and gentlemen, I need to get a little bit more specific about this question. I'm not asking what difference the Methodist church is making about this lostness; I'm not asking what difference the Lutheran church is making about this lostness; I'm not asking what difference the Catholic church is making about this lostness; I'm not asking what difference the Assembly of God church is making about this lostness; I'm not asking what difference the Presbyterian church is making about this lostness; I'm not asking what difference the Full Gospel church is making about this lostness; I'm not asking what difference COGIC churches are making about this lostness.

Brothers and sisters, I cannot speak for any of those churches. I cannot speak for any of those denominations. However, I just happen to be the president of the largest protestant denomination in the world! I just happen to be the president of the largest protestant denomination in America! I just happen to be president of the Southern Baptist Convention! SO I CAN speak for this Convention!!

A Convention made up of over 16 million members.

A Convention made up of over 45,000 churches.

A Convention made up of 6 of the best seminaries in the world.

A Convention made up of some of the best colleges and universities in the world.

So, the question I am asking of all the messengers here at our convention in the great city of Houston; the question I am asking of all the SBC members who are not here but are watching by way of the Internet is, what difference are we making in this lostness? What difference are we making in all of this darkness? The question of the hour is: Have we been lights in a dark world and salt in a sodium, saltless society?

Well, according to the latest statistics issued by Dr. Thom Rainer of LifeWay last week, we're not making much of a difference at all. According to the numbers reported by our churches, we are down in every category. Membership is down in our churches; attendance is down in our churches; and baptisms are down in our churches. As a matter of fact, baptisms in Southern Baptist churches are the lowest since 1948! Let me do the math for you. Baptisms in our churches are the lowest in 65 years! Oh, what a tragedy! With all of these churches in all of these states! With all of these churches in all of these towns, and yet our numbers across the board are down.

But I can hear someone say, "Wait a minute, Fred, my church is growing, so we're good! I can hear some pastor say, "Wait a minute, preacher, attendance is up at my church, so we're good! I can hear some leader say, "Whoa, Fred; baptisms are up at my church, so we're good! And therein lies the problem, my friends. Therein lies the problem, my brothers and sisters. We need to understand that we're all in this together! We need to recognize that we're all in this together! It is not about your church and my church! It is not about your ministry and my ministry. It is not about your kingdom and my kingdom. It is about all of us as Southern Baptist working together, praying together, planning together, and in ministry together. It is about all of us in repentance to God! It is about all of us crying out to God! I need you, you need me, we need each other! LORD REVIVE US, that we may be one!

Brothers and sisters, my heart desire is that we will cry out, LORD REVIVE US! That our churches may be one. That our Convention may be one. That our denomination may

hat our churches may be one. That our Convention may be one. That our denomination may be one. Lord, revive us and make us one like the early believers in Acts 2 where the Scriptures say that the believers in Jesus Christ were all with one accord in one place. Therefore as a consequence, they turned the world upside down! In other words, my brothers and sisters, if it

can happen for the early believers, I believe it can happen for the Southern Baptist Convention. In other words, it's time for REVIVAL! It's time for RENEWAL. It's time for RESTORATION!

So how do we do it? How do we pull it off? How can we expect for revival to happen among us? How can we expect for revival to happen with us? How can we expect for revival to happen through us? Well, I believe our text gives us the answer. Jesus tells His disciples that there are three things that we must do if we're going to impact our world.

#1. We Must Have a Love for the Scriptures. (v. 34a)

My friends, one of the things that has always impressed me with our denomination is that we've always had a love for the Scriptures. One of the things that I know about this Convention; one of the things that I am proud of about this Convention, is that the Southern Baptist Convention is known across the world because of our love for the Scriptures! And because of our love for the Scriptures, we should not compromise the Scripture when it comes to standing up for biblical principles! Particularly in this politically correct society. Therefore, our standards for biblical authority should not be based on what the Democrats say! It should not be based on what the Republicans say! It should not be based on who is riding a donkey! It should not be based on who is riding an elephant! It should not be based on if you live in a blue state or if you live in a red state! Brothers and sisters, I have said it before, and I will say it again at this convention: Nothing; I said nothing; absolutely nothing can be POLITICALLY RIGHT if it is BIBLICALLY WRONG!

I don't care how popular it is in our society.

I don't care how well-liked it is in our society.

I don't care how pleasing it is in our society.

I don't care how celebrated it is in our society.

I don't care how well-received it is in our society.

Nothing can be POLITICALLY RIGHT if it is BIBLICALLY WRONG!

And if revival is going to happen in America,

We need preachers across America;

We need pastors across America;

We need Sunday School teachers across America;

We need Bible study teachers across America;

We need seminary students across America;

We need college and university students across America;

We need members of our churches across America who can boldly, who can proudly, who can bravely, and who can firmly stand up and proclaim to all the world that, "I am not ashamed of the gospel of Jesus Christ, for it is the power of God unto salvation."

And because of our love for the Scriptures, we've had some strong debates. We've had some strong discussions about our beliefs of what the Scripture says about certain topics. However, the problem is, while we are debating and discussing these topics, lost men and women are dying and going to hell everyday. In other words, lost folks are burning in the lake of fire while many of us are debating about which hose to use to put out the fire. Brothers and sisters, time is running out. Time is running short. We do not have time for a debate. We do not have time for a discussion. Let's acknowledge the fact that there are some topics; there are some issues that we just do not see eye-to-eye on. Therefore, for the sake of those who are lost; for the sake of those who are dying and on their way to hell, let's find the hose that's closet to us and use it to put out the sin-sick fire of those who are lost and on their way to hell!

Let's make the main thing the main thing, and the main thing is that all of us must carry out the Great Commission of our Lord and Savior Jesus Christ to take the Gospel to a lost world! But in order for that to happen among us, with us, and through us, there is a second thing that must happen.

#2. We Must Have a Love for the Saints. (v. 34b)

Oh my friend, when you think about all our Savior did just for you and for me! Think about it. He was born of a virgin, just for you and for me. He was lied to and talked about, just for you and for me. He was denied and demeaned, just for you and for me. He was spit on and stripped, just for you and for me. He was mocked and misused, just for you and for me. He was pushed and pulled, just for you and for me. He was shoved and slandered, just for you and for me. He was abused and assaulted, just for you and for me. He left His home in glory to bring us redemption's story. He brought salvation, just for you and for me. He brought redemption, just for you and for me. He brought sanctification, just for you and for me. He brought justification, just for you and for me. He brought renewal, just for you and for me. He brought regeneration, just for you and for me. Besides that, He loves us, He lived for us, He died for us, and He redeemed us! How can you not want to stand for Him? How can you not want to win for Him? How can you not want to be faithful to Him? How can you not want to live for Him? The nails in His hands just for you. The nails in His feet just for you. The spear in His side just for you. The crown of thorns on His head just for you. He cried those last seven sayings from the cross just for you. He could have called thousands of angels to rescue Him, but He decided to die just for you and for me. But that's not how the story ends. Three days later, He rose again with all power in His hands! Oh, how can you not have a love for the Savior? I am convinced, you cannot have a genuine, authentic love for the Savior and not have revival. Oh, Lord, revive us that we may be one!

Now the amazing thing about our Savior is that He loves us with an unconditional love. He loves us, not because of, but in spite of. In spite of the fact we mess up sometimes, He loves us. In spite of the fact we don't pray like we should, He loves us. In spite of the fact we don't study like we should, He loves us. In spite of the fact we don't love like we should, He loves us. In spite of the fact that we fall sometimes, our Savior still loves us! What if we had that kind of love? A love that's genuine, a love that's authentic, and a love that's real for one another. I have no doubt that if the Body of Christ had that kind of love on a consistent basis that the Lord would send revival to our churches, to our Convention, and to our denomination. Oh, brothers and sisters, It's Time for Revival! Finally, if we want to see God revive us that we may be one, there is one more thing that must happen.

#3. We Must Have a Love for the Saints. (vv. 34-35)

You want to know why there is so much lostness in the world? You want to know why there is so much darkness in the world? Could it be that a lot of those folks do not see enough of us loving one another? Could it be the reason that lost friend, that lost relative, that lost coworker, that lost neighbor, or that lost classmate has not yet turned from darkness to light? Could it be because they do not see us loving one another? My friend, how is it that we say we love God, whom we have never seen, and hate our brother that we see on a daily basis; that we see on a weekly basis? We pass each other in the sanctuary, and don't speak. We pass each other in the hallway and don't speak. We see each other on the way to Sunday School and don't speak. We see each other at this convention and don't speak. That reminds me of the saying, "To live above with those we love will certainly be glory. To live below with those we know, well that's another story." Jesus says that the world, the lost, the unchurched would know that we are His disciples; they would know that we are His followers simply by the love that we express to each other.

Brothers and sisters, if you want to see God, send revival to the SBC. I dare you to start having a genuine, authentic love for each other! What about you, my brother? What about you, my sister? Do we have a genuine love for each other? Do we have a genuine love for one another? Not just for those who are in your group? Not just for those who are in your clique? I am talking all the saints of God.

That saint sitting to your left, do you love him?
That saint sitting to your right, do you love him?
That saint in front of you, do you love him?
That saint sitting behind you, do you love him?
Those saints who love contemporary music, do you love them?
Those saints who love traditional music, do you love them?
Those saints who love praise songs, do you love them?
Those saints who are Calvinist, do you love them?
Those saints who are not Calvinist, do you love them?
Those saints who love the King James Bible only, do you love them?
Those saints who love the Holman Christian Standard Bible, do you love them?
Those saints whose churches have Baptist in their name, do you love them?

Those saints whose churches do not have Baptist in their name, do you love them?

Brothers and sisters, the question of the hour is, do you love the saints of God enough to come together, to work together, to pray together, to impact lostness in America? Jesus says in the text that we should love each other, as He loved us. And He loved us so much that He died for us. In spite of our sins, Jesus loves us. In spite of our iniquities, Jesus loves us. In spite of our issues, Jesus loves us. In spite of our faults, Jesus loves us. In spite of our bad habits, Jesus loves us. And with that same type of love, He expects us to love one another.

And this is His promise to us: If we show genuine, authentic, sincere love to each other, the world will know! The country will know! The nation will know! Even the lost will know! First John 4:7-8 says, "Beloved let us love one another, for love is of God; and everyone who loves is born of God and knows God. He who does not love God does not know God, for God is love". Brothers and sisters, how do we expect for the lost, the dying, and the hopeless to see and know the love of Christ when we cannot put aside our personal agendas and truly show genuine, authentic love for each other? In other words, we will never see revival in the world until we first see revival among the preachers! We will never see revival among the people until we first see revival among the leaders! That sounds like 2nd Chronicles 7:14: "If my people who are called by my name, shall humble themselves and pray and seek my face, and turn from their wicked ways, then I will hear from heaven and will forgive their sins and will heal their land."

Brothers, it's Time for Revival! Sisters, it's Time for Revival! Pastors, it's Time for Revival! Preachers, it's Time for Revival! Churches, it's Time for Revival! Associations, it's Time for Revival! State conventions, it's time for Revival! And if revival is going to happen, we must work together as one! And if we work together as one, Whites, Blacks, Hispanics, and Asians; large churches, small churches, older churches and new churches; seminaries, colleges, and universities; LifeWay, NAMB, IMB, and WMU; couples, singles, widows, senior soldiers, yuppies, and buppies must work together! Then I truly believe it can be said of us like it was said of those saints in the early church in Acts chapter 17. When people see us attacking lostness together. When people see us attacking darkness together. When people see us winning the lost together. When they see us evangelizing the sinner together. When they see baptisms increasing. When they see our attendance increasing. Then I have no doubt we would hear the conversations in every city. We would hear the conversations

in every state. We would hear the conversations across this country. I could hear them saying, "There they are." Who? "That's them." Who? "You haven't heard?" Who? "You mean you don't know about them?" Who? Well, those are the individuals; those are the people; those are the members of the Southern Baptist Convention who are turning our communities; who are turning our cities; who are turning our sates; who are turning our society; who are turning our nation; who are turning our country upside down!

Southern Baptists, can you repeat this after me? LORD, SEND A REVIVAL, and let it begin with me!

May God Bless and keep you is my prayer.

—from the office of Dr. Fred Luter, Jr.

Daniel L. Akin's Convention Message

WILL SOUTHERN BAPTISTS BE GREAT COMMISSION BAPTISTS? (SIX MARKS OF A GREAT COMMISSION PEOPLE)

Convention Sermon – 2013 Southern Baptist Convention Romans 15:14-24 Dr. Daniel L. Akin June 12, 2013

Romans 15:14-24: "I myself am satisfied about you, my brothers, that you yourselves are full of goodness, filled with all knowledge and able to instruct one another. But on some points I have written to you very boldly by way of reminder, because of the grace given me by God to be a minister of Christ Jesus to the Gentiles in the priestly service of the gospel of God, so that the offering of the Gentiles may be acceptable, sanctified by the Holy Spirit. In Christ Jesus, then, I have reason to be proud of my work for God. For I will not venture to speak of anything except what Christ has accomplished through me to bring the Gentiles to obedience—by word and deed, by the power of signs and wonders, by the power of the Spirit of God—so that from Jerusalem and all the way around to Illyricum I have fulfilled the ministry of the gospel of Christ; and thus I make it my ambition to preach the gospel, not where Christ has already been named, lest I build on someone else's foundation, but as it is written.

'Those who have never been told of him will see, and those who have never heard will understand.'

This is the reason why I have so often been hindered from coming to you. But now, since I no longer have any room for work in these regions, and since I have longed for many years to come to you, I hope to see you in passing as I go to Spain, and to be helped on my journey there by you, once I have enjoyed your company for a while."

At the Southern Baptist Convention in New Orleans in 2012, messengers approved by a slim 53% margin using the name "Great Commission Baptists" as an alternative or complementary designation for our convention of churches. The recommendation came from a blue-ribbon committee and inspired spirited debate on the convention floor. Some saw this decision as helpful for describing who we have become and hope to be in the future. Others felt the whole issue was an unnecessary waste of time. For them, the name "Southern Baptist Convention" has served us well in the past, and it will serve us well in the future.

For me, the issue is not will we be *called* Great Commission Baptists. The real issue is will we *be* Great Commission Baptists. Will we, as we move forward in the 21st century, be a convention of churches that bears the marks of a Great Commission people, serving faithfully King Jesus as He reclaims that which rightly belongs to Him? Or will we find ourselves sitting on the sidelines, fading off the scene in distraction, division, and disobedience? Will we pine for better days in the past, or will we plead with our God to give us our best days in the future for His glory and for our good?

The great missionary to the Lisu people group of China, James Fraser, was moved to hope and work for a better day after reading a small booklet entitled *Do Not Say*. It inspired him to forego a promising career as an engineer and concert pianist, and to give his life to see an unreached and unengaged people group hear the name of Jesus. What were the words that changed the course of his and the Lisu people forever? They are simple and clear: "A command has been given: 'Go ye into all the world and preach the Gospel to every creature.' It has not been obeyed. More than half the people in the world have never yet heard the Gospel. What are we to say

to this? Surely it concerns us Christians very seriously. For we are the people who are responsible....If our Master returned today to find millions of people un-evangelized, and looked as of course He would look, to us for an explanation, I cannot imagine what explanation we should have to give....Of one thing I am certain – that most of the excuses we are accustomed to make with such good conscience now, we should be wholly ashamed of then." These words, written by a missionary in China, compelled James Fraser to leave England and run to China where he gave the rest of his life in order that the Lisu people might exalt the Lamb, the Lord Jesus, who redeemed us to God by his blood. They scarred him for life with the marks of the Great Commission, marks I want in my life, marks I want for the people I love called Southern Baptists.

Paul puts before us six identifiable marks of such people in Romans 15:14-24. I will quickly highlight them for our careful consideration. What are the undeniable marks of a Great Commission people?

I. They keep their focus on the most important things while still doing many good things. (15:14-16)

Paul was confident that the church at Rome was doing many good things. He notes in verse 14 that they were 1) full of goodness, 2) filled with knowledge, and 3) able to instruct (or "admonish") one another. They had good lives and good theology. What they believed and how they lived mattered and matched up, and if either got off course, they were able to instruct, admonish, and correct one another.

"But" ("Nevertheless," *HCSB*), Paul could write them "very boldly by way of reminder." I think Paul knew "the good" is always the greatest danger to "the best" or "the most important." So in grace he reminds them of that which they already knew: his and our calling to be "ministers of Christ Jesus to the Gentiles." "Gentiles" is an inadequate translation in this context. The word is *ethne*, the same Greek word translated "nations" in Matthew 28:19. It does not mean political or national boundaries. It means "peoples" or "people groups," persons with a distinct language, culture, and identity.

Today we know there are almost 16,600 distinctive people groups in the world. We also know according to the "Joshua Project" that over 7,100 are unreached. The International Mission Board tells us of the almost 7 billion people on planet earth, 3.7 billion do not have adequate access to the gospel; 1.27 billion have never and will never hear the name of Jesus in their lifetime as things now stand. That means most of them will be born, live, die and go to hell, and they never even one time will hear a clear presentation of the gospel. That means there are places in the world where you and I could be dropped by helicopter or parachute in, and we could walk days, weeks, and months, and we would never encounter a church, and we would never meet a Christian.

Southern Baptists do many good things, and we should. But we must keep the focus on the most important thing. After all, the Baptist theologian Carl F.H. Henry was right: "The Gospel is only good news if it gets there in time." Missionary John Falconer would add, "I have but one candle of life to burn, and I would rather burn out in a land filled with darkness than in a land flooded with light." Southern Baptists must keep their focus on lands filled with darkness.

II. They see the ministry of bringing the nations to Jesus as an offering of worship to the triune God. (15:16, 19)

I believe missions and theology must always be seen together. They must stay "joined at the hip." There are several reasons I believe this. First, the greatest missionary who ever lived was also the greatest theologian who ever lived. His name was Jesus. Second, the greatest Christian theologian who ever lived was also the greatest Christian missionary who ever lived. His name was Paul. And he was a missionary before he became a writing theologian! His theology is

missionary theology! In fact, it could be argued that Paul was a theologian because he was a missionary. Indeed a major purpose of Paul writing Romans was to get them to help him get the gospel to Spain. It is clear the early church's theology arose out of missions. The epistles were written in the midst of church planting. Missions gives birth to theology, and good theology gives birth to more missions. Third, you cannot be a good missionary, then, without also being a good theologian. And you cannot be a good theologian without also being a good missionary. Missions and theology are mutually reinforcing. And any theology that does not issue forth in a passion for missions is not a truly Christian theology. Fourth, keeping missions and theology together will help us see that the proper motivation for doing missions is "gospel gratitude" and not "legalistic guilt." Fifth, keeping missions and theology together will help us see missions as a service of worship to our triune God. Listen to Paul's argument.

Because of the grace of God given to me by God (the Father), I am a minister of Christ Jesus (the Son) to the nations "serving as a priest of God's good news" (*HCSB*). I serve as a priest in this act of worship so that the offering of the nations may be acceptable to Christ, an offering made acceptable and sanctified (made holy) by the Holy Spirit. Missions is a work of worship started by God and accomplished by God through his believer-priests.

Missionary service is like priests bringing offerings to God in worship, all for his glory. This is why John Stott says,

"The highest of missionary motives is neither obedience to the Great Commission (important as that is), nor love for sinners who are alienated and perishing (strong as that incentive is, especially when we contemplate the wrath of God...), but rather zeal – burning and passionate zeal – for the glory of Jesus Christ.... Only one imperialism is Christian...and that is concern for His Imperial Majesty Jesus Christ, and for the glory of his empire."

The triune God is made supreme in our offerings of the nations in worship because each member of the Godhead is exalted in His role of salvation. The Father in grace initiated it, the Son in the gospel provided it, and the Holy Spirit in power (v. 19) has accomplished it.

Missions is worship, and worship provides a motivation and power no amount of guilt could ever provide. World missions is God's work and our worship. John Piper says it best:

"Missions is not the ultimate goal of the church. Worship is. Missions exists because worship doesn't. Worship is ultimate, not missions, because God is ultimate, not man. When this age is over, and the countless millions of the redeemed fall on their faces before the throne of God, missions will be no more. It is a temporary necessity. But worship abides forever.

Worship, therefore, is the fuel and goal of missions. It's the goal of missions because in missions we simply aim to bring the nations into the white-hot enjoyment of God's glory. The goal of missions is the gladness of the peoples in the greatness of God.... Missions begins and ends in worship."

III. They are a Christ-centered people who boast only in Jesus and not in themselves. (15:17-19)

In Galatians 6:14 Paul said, "But far be it from me to boast except in the cross of our Lord Jesus Christ, by which the world has been crucified to me, and I to the world." In this missions manifesto in Romans 15, Paul says very much the same thing. He can be proud of his work for God, but only in Christ Jesus (v. 17). He will only speak of "what Christ has accomplished through me to bring the nations to obedience – by word and deed" (v. 18). This was accomplished by the "power" of signs and wonders [as the Gospel advanced into new territories] by the power of the Spirit of God, which enabled him to fulfill "the ministry of the gospel of Christ" (v. 19).

Paul knew that a Great Commission people would be a J. C. people, a Jesus Christ people. In Romans 15 alone he will refer to Christ 12 times. Paul knew that being Christ-centered would radically impact how we *think*, how we *speak*, how we *act*, how we *live*. He knew it would implant the missionary spirit in our soul and infect us with a Great Commission germ!

Henry Martyn was a missionary to India and Persia. In God's mysterious providence, the Lord took him at age 31. A prolific writer, Martyn well said, "The Spirit of Christ is the spirit of missions. The nearer we get to Him, the more intensely missionary we become."

Count Nicolaus Ludwig Von Zinzendorf, a great Moravian missionary, would add in this context, "I have but one passion: it is Christ. It is Christ alone. The world is the field and the field is the world; and henceforth that country shall be my home where I can be most used in winning souls for Christ."

Could it be, by God's grace and work of the Spirit, that Southern Baptists would become so Christ-centered and passionate for Jesus that we might actually become known as the "Jesus people," the "Christ Convention." Now that is a name worth having! There is a people known in America and around the world who sound like Jesus, act like Jesus, and love like Jesus. It is as if they were intoxicated with Christ and an extension of His very life! That is a reputation I would gladly bear. That is a reputation we should aspire to have.

IV. They never lose sight of the centrality and nature of the gospel. (15:16, 19-20)

The book of Romans is a gospel book. Indeed its theme is captured in Romans 1:16-17, "For I am not ashamed of the gospel, for it is the power of God for salvation to everyone who believes, to the Jew first and also to the Greek. For in it the righteousness of God is revealed from faith for faith, as it is written, 'The righteous shall live by faith.'" Here in our text Paul mentions the gospel three times, calling it the "gospel of God" (v. 16), "the gospel of Christ" (v. 19), and simply "the gospel" (v. 20). Paul knew the power of salvation was not in him or any man. The power of salvation is in the gospel made real in the lives of sinners by the Spirit of God (vv. 16, 19).

This fact raises the question: "What is the gospel?" Is it something similar to what Mark Twain said about the church: "The church is good people standing in front of good people telling them how to be good." Unfortunately and tragically, I fear too many people, even in our churches, have a definition not too far from this.

Several years ago, my wife Charlotte and I had the wonderful privilege of going to the home of Billy Graham and spending several hours with him. It was a blessing in every way. During our visit I told him that I had heard him say on a number of occasions that he believed on any given Sunday, 50% of those attending church were lost. I asked him if he still believed that. His answer startled me. He said, "No. I think the number is much higher than that." When I asked him why this was the case, he simply said, "Because they have not believed the gospel."

So again I ask, "What is the gospel?" Let me answer the question from several complementary perspectives.

<u>A Twitter summary</u>: "The gospel is the good news that King Jesus died and paid the full penalty of sin, rose from the dead and saves all who repent of sin and trust Him."

<u>A clear contrast</u>: Every religion in the world can be located under one of two words: <u>do</u> or <u>done</u>. Christianity is a <u>done</u> religion; we are saved by what Christ has done for us.

A striking declaration: "The gospel is the good news that God killed His Son so He would not have to kill you" (Isa 53:10).

<u>A wonderful promise</u>: "The gospel is the good news that the person who has Jesus plus nothing actually has everything." And "the person who has everything minus Jesus actually has nothing" (Mark 8:36).

Charlotte and I met a pastor named Sam a couple of years ago when we visited South Sudan. His parents and siblings had been murdered when he was a boy, but by God's grace he had come to Christ. He pastored a church plant that met under three mango trees. He only owned two sets of clothes, a pair of sandals, and a Bible. We purchased for him two oxen, a plow, and the hut he now lives in. By our standards he is very poor. By God's standards he is very rich! That is the nature and the power of the gospel!

V. They are consumed with getting the gospel to those who have never heard the name of Jesus. (15:20-24)

It is not uncommon among well-meaning believers to hear things like, "The light that shines farthest shines brightest at home," or "Missions begins with our Jerusalem and then moves to the ends of the earth," or "People are just as lost in Arkansas, Oklahoma, and Louisiana as they are in Algeria, Oman, and Laos." Such statements, though well intended, reveal a fundamental flaw theologically and missiologically. Missiologically the issue is not one of lostness but access to the gospel. Theologically, it misses the clearly laid out strategy of the apostle Paul and is a misreading of the Great Commission text of Acts 1:8.

Paul says in verse 19 that he has fulfilled his gospel ministry from Jerusalem to Illyricum (modern Albania). In verse 20 he says it is his ambition to preach the gospel where the name of Jesus is unknown, fulfilling a prophecy found in Isaiah 52:15. Then in verses 23-24 he makes an amazing statement. He will now head to Spain, passing through Rome on the way, because "I no longer have any room for work in these regions." The HCSB reads in verse 23, "But now I no longer have any work to do in these provinces."

Paul, are you saying everyone who needs to hear the gospel in these areas has heard? Response: "I'm not saying that." Paul, are you saying all the churches that need to be planted in these areas have been planted? Response: "I'm not saying that either. What I am saying is there is now a gospel witness there but there is not a gospel witness everywhere, and I, we, must be consumed with a passion to get the gospel to the 'elsewheres,' to those places where the name of Christ is not known." Here is a divine blueprint for global evangelism and world conquest. Here is a missions strategy that should guide and direct Southern Baptists.

Now, if this vision is to move forward, I believe without any doubt at all it will be because men step up and pastors lead out. In 2009 I discovered that in our "Journeymen" program, there were 331 journeygirls and 126 journeymen serving overseas. In West Africa there were 50 journeymen total: 48 females and 2 males. And in 2012 I discovered that among all IMB personnel who were single, there were 533 females and 167 males serving our Lord overseas. This is shameful, men. This is unacceptable, pastors. We who lead the body of Christ must chart a different course that sees each local church as an outpost for Great Commission advance; as a Camp Lejeune for training missionary marines! The gospel demands this! Christ deserves this!

VI. They see themselves as a missionary people, with each one doing their part to see the mission completed. (15:24)

Charles Spurgeon said, "Every Christian is either a missionary or an imposter." Wrongly understood, this statement can send us on a spiritual guilt trip. Rightly understood, it can be liberating.

Paul wants to go to Spain to take the gospel to those who have never heard the name of Jesus. What does he want from the church in Rome? "To be helped" ("assisted," *HCSB*). He wanted them, as William Carey asked British Baptists in 1792, "to hold the ropes." Paul knew, Carey knew, and we should know, that not everyone goes to the nations. But, we are all called to pray, give, and go if called. We are all called to help. We are all called to do our part. Getting church planters, evangelists, and missionaries to the underserved areas and unreached peoples is the holy responsibility of us all. No exceptions. No exemptions. However, given our drop from

5,600 missionaries to less than 5,000 in recent years, it appears that instead of "holding the ropes" back home, we have "let go of the ropes," and the consequences are being felt around the world.

Oswald Smith (1889-1986) was blunt and to the point: "If God wills the evangelization of the world, and you refuse to support missions, then you are opposed to the will of God."

At Southeastern Baptist Theological Seminary we have a motto and a vision. It goes like this: "Every professor a Great Commission professor. Every classroom a Great Commission classroom. Every student a Great Commission student. Every graduate a Great Commission graduate. Every pastor a Great Commission pastor. Every church a Great Commission church. Every Christian a Great Commission Christian. Each one doing their part until the mission is complete."

Some practical questions to consider:

Do I model Great Commission Christianity before my children and grandchildren?

Do I pray that God would call my children and grandchildren to be international missionaries?

Do I have a missions savings account for my children/grandchildren?

Do I have the work of my Lord in my will?

Am I generous, even sacrificial, in giving to my church, the Cooperative Program, Annie Armstrong, Lottie Moon?

Have I adopted a people group, international and here in North America?

Have I gone on a short-term trip to see just how lost the world is?

Am I involved in church planting?

Do I pray regularly for the nations?

In a recent edition of *Revive* magazine of LifeAction ministries, Tom Elliff, president of the IMB, expressed the dire need for God to send revival in order to "get the job done." He said.

"So what is the answer? It's for God's people to respond to the Great Commission. It is here that we find the utter necessity of revival. During periods of revival, there is a resurgence of interest in missions, and willingness to commit a lifetime to mission service. Every great missions movement in Christian history was born out of some type of spiritual awakening among believers.

Today, we see evidence that God is stirring hearts. A new generation has interest in going to the ends of the earth, giving their lives to reach the most remote corners of the world. But the sad fact that is so distressing to me is that there are now far more people who are willing to go than there are resources being made available to send them. God must stir not only those willing to go, but also the hearts of those who will help them go financially, as well as the hearts of moms and dads who will let them go, and the passions of people who will pray for those who are going.

In my own organization alone, we ended last year with over 600 very qualified individuals who applied to give their lives to global missions, that we could not resource to send. Here's the simple truth: Apart from revival in the church, the pool of people willing to be sent and the pool of people willing to send them is insufficient and shrinking. Only the Holy Spirit can stir up the supply needed in our churches to meet these great needs.

What a tragedy it would be if we lost our opportunity to play a significant role in God's plan to save! How tragic to forfeit such vast opportunity because of our unwillingness to surrender to the lordship of Christ."

Conclusion

Just a few months before he died, I had lunch with my spiritual hero Adrian Rogers. He shared with me his concerns that Southern Baptists had become distracted and even divisive over petty and non-important issues. When I asked him what the problem was, as he saw it, he used a striking analogy that I will always remember.

He said that during the Conservative Resurgence those of us who believed the Bible to be the infallible and inerrant Word of God were on the battlefield shoulder to shoulder fighting a common enemy. We won that battle but then retreated to the barracks. Now we are no longer shoulder to shoulder but face to face. And since we are used to fighting, we are no longer fighting the enemy on the battlefield, we are now fighting our brother in the barracks. We have turned our brothers into our enemies.

He then said what Southern Baptists need to do is get out of the barracks and back on the battlefield where the real enemy is, the real enemies of sin, Satan, death and hell. I believe Adrian Rogers was right. Our real enemies are not Calvinists or Traditionalists, those with different worship styles or dress codes, those who prefer Southern Baptist or Great Commission Baptists. No, our real enemies are sin, Satan, death and hell. Southern Baptists must be Great Commission Baptists taking the battlefield under the bloodstained banner of a crucified and resurrected King whose marching orders are clear and whose promise to be with us as we go is certain. Let's once more declare war on the evil, satanic empire whose doom is certain, answering the call to arms of the Captain of our Salvation.

The Great Commission is not an option to be considered. It is a "war-time gospel command" to be obeyed. By His grace and for His glory alone may Southern Baptists be an obedient people. May Southern Baptists be Great Commission Baptists until the day we see coming in heaven a rider on a white horse! Then and only then will we know our mission is over.

- From the office of Dr. Daniel L. Akin
- All Scripture quoted directly from the English Standard Version unless otherwise noted.

Ministry Reports to the Southern Baptist Convention

Executive Committee

Eighty-Sixth Annual Report

EXECUTIVE COMMITTEE

901 Commerce Street, Nashville, Tennessee 37203

ERNEST L. EASLEY, Chairman

FRANK S. PAGE, President and Chief Executive Officer

The Executive Committee of the Southern Baptist Convention is pleased to present this eighty-sixth annual report to the Southern Baptist Convention meeting in Houston, Texas, June 11–22, 2013.

There are 83 persons from 35 states and territories who are elected as members of the Executive Committee

The Executive Committee met as follows during 2012–13:

June 18, 2012 New Orleans, LA September 17–18, 2012 Nashville, TN February 18–19, 2013 Nashville, TN June 10, 2013 Houston, TX

 Officers of the Executive Committee – The following persons have served as officers of the Executive Committee during the past year:

Chair: Ernest L. Easley, senior pastor, Roswell Street Baptist Church, Marietta, GA

Vice Chair: Michael W. (Mike) Routt, lead pastor, Circle Drive Baptist Church, Colorado Springs, CO

Secretary: Stephen D. Wilson, vice president for Academic Affairs, Mid-Continent University, Paducah, KY

The following persons served as chair of the three standing committees and the eight workgroups:

Administrative Committee: John L. Yeats, state executive director, Missouri Baptist Convention, Jefferson City, MO

Bylaws Workgroup: Wayne Robertson, pastor, Morningside Baptist Church, Valdosta, GA Communications Workgroup: Bill Prince, vocational evangelist, Covington, GA

Personnel Workgroup: David F. Skidmore, pastor, Charlestown Road Southern Baptist Church, Jeffersonville, IN

Business and Finance Committee: Chris S. Osborne, senior pastor, Central Baptist Church, College Station, TX

Audit Workgroup: David E. Hamilton, senior pastor, West Heights Baptist Church, Pontotoc, MS

Business and Financial Plan Workgroup: Tommy G. Middleton, association executive director, Baton Rouge, LA

Convention Arrangements Workgroup: Rick Lineberger, pastor, First Baptist Church Bradenton, Bradenton, FL

Cooperative Program Committee: Rodney F. Autry, senior pastor, Union Baptist Church, Gloucester, VA

Convention Ministries Workgroup: Timothy A. (Tim) Ohls, senior pastor, Believers Southern Baptist Church, Wichita, KS

Cooperative Program Development Workgroup: Robert D. (Dan) Summerlin, senior pastor, Lone Oak First Baptist Church, Paducah, KY

Total

Cooperative

2. Cooperative Program Giving – The giving record of Southern Baptists during the fiscal year October 1, 2011–September 30, 2012, is as follows:

	_	2011-2012	_	2010-2011	% Change
Total CP as a %					
of Undesignated Gifts 2		5.41%		5.41%	0.00%
Total Receipts 1	\$1	1,521,418,784	\$	11,805,027,705	-2.40%
Total Undesignated Gifts	\$	8,891,673,582	\$	9,023,216,896	-1.46%
Total Cooperative Program ²	\$	481,409,006	\$	487,884,065	-1.33%
State Convention Share					
of Total CP ²	\$	294,768,525	\$	301,498,029	-2.23%
SBC Share of Total CP ²	\$	186,640,481	\$	186,386,036	0.14%

3. Trends in Giving – The five-year record of gifts to Southern Baptist churches and through the Cooperative Program is as follows:

Undesignated

%

%

Total

	10tai	/0	Undesign	ateu	/0	Cooperative	/0
Year	Receipts 1	Change	Gifts		Change	Program ²	Change
2007-08	\$12,121,220,925	2.44%	\$9,013,80	7,646	3.61%	\$541,898,661	1.73%
2008-09	\$11,912,179,313	-1.72%	\$8,961,68	4,260	-0.58%	\$520,355,537	-3.98%
2009-10	\$11,720,820,320	-1.61%	\$8,911,79	6,522	-0.56%	\$495,168,022	-4.84%
2010-11	\$11,805,057,705	0.72%	\$9,023,21	6,896	1.25%	\$487,884,065	-1.47%
2011-12	\$11,521,418,784	-2.40%	\$8,891,67	3,582	-1.46%	\$481,409,006	-1.33%
Average (Change 1970s	9.94%			N/A		8.97%
_	Change 1980s	7.58%			5.10%		6.83%
	Change 1990s	5.42%			4.91%		2.68%
	Change 2000s	4.12%			4.82%		2.23%
Average	-						
Last Fi	ve Years	-0.51%			0.45%		-1.98%
	SBC			S	BC	Total CP 2 as a	a % of
	\$ Share o	of	%	% S	hare of	Total	Undesig.
Year	Total CP	2	Change	Tota	al CP 2	Receipts 1	Gifts
2007-08	\$198,079,1	54	-0.37%	36	5.55%	4.47%	6.01%
2008-09	\$194,310,6	532	-1.90%	37	.34%	4.37%	5.81%
2009-10	\$186,520,6	660	-4.01%	2.5	(70/	4.220/	5.56%
2010-11	Ψ100,0=0,0	,00	-4.01/0	37	'.67%	4.22%	5.5070
2010-11	\$186,386,0		-0.07%		3.20%	4.22% 4.13%	5.41%
2010–11	. , ,	036		38			
2011–12	\$186,386,0	036	-0.07%	38 38	3.20%	4.13%	5.41%
2011–12 Average (\$186,386,0 \$186,640,4	036	-0.07% 0.14%	38 38 34	3.20% 3.77%	4.13% 4.18%	5.41% 5.41%
2011–12 Average Average	\$186,386,0 \$186,640,4 Change 1970s	036	-0.07% 0.14% 8.92%	38 38 34 37	3.20% 3.77% 4.41%	4.13% 4.18% 8.94%	5.41% 5.41% N/A
2011–12 Average (Average (\$186,386,0 \$186,640,4 Change 1970s Change 1980s	036	-0.07% 0.14% 8.92% 7.98%	38 38 34 37 37	3.20% 3.77% 4.41% 4.47%	4.13% 4.18% 8.94% 8.55%	5.41% 5.41% N/A 10.50%
2011–12 Average (Average (\$186,386,0 \$186,640,4 Change 1970s Change 1980s Change 1990s Change 2000s	036	-0.07% 0.14% 8.92% 7.98% 2.06%	38 38 34 37 37	3.20% 3.77% 4.41% 4.47% 4.04%	4.13% 4.18% 8.94% 8.55% 7.00%	5.41% 5.41% N/A 10.50% 8.73%
Average (Average (Ave	\$186,386,0 \$186,640,4 Change 1970s Change 1980s Change 1990s Change 2000s	036	-0.07% 0.14% 8.92% 7.98% 2.06%	38 38 34 37 37	3.20% 3.77% 4.41% 4.47% 4.04%	4.13% 4.18% 8.94% 8.55% 7.00%	5.41% 5.41% N/A 10.50% 8.73%

Notes

Due to a change LifeWay made in the ACP information it requested for 2011, Total Gifts were not calculable. Therefore, Total Receipts are reported above for 2007-08 through 2011-12 for comparative purposes. Over the last 20 years, Total Receipts averaged 7.25% more than Total Gifts.

For 2007-08 through 2011-12, in keeping with the convention-approved definition of The Cooperative Program, the Total Cooperative Program category does not include church contributions given directly to the national Convention that are directed only to the national SBC CP Allocation budget.

4. Cooperative Program Distribution – Cooperative Program funds received by the Southern Baptist Convention were distributed in keeping with the action of the Southern Baptist Convention when the 2011–2012 Southern Baptist Convention Cooperative Program Allocation Budget was approved. The 2011–2012 SBC Cooperative Program funds distributed include funds received from state conventions and identified by them as Cooperative Program funds, though some were restricted in their distribution.

Disbursements - SBC Cooperative Program Allocation Budget 2010-2011 2011-2012 International Mission Board \$ 96,268,287.16 \$ 95,939,322.57 North American Mission Board 43,683,642.77 43,729,142.92 Southwestern Seminary 9,357,128.51 9,327,860.65 Southern Seminary 9,361,694.98 9,227,968.83 New Orleans Seminary 7,873,450.68 8,232,060.92 Southeastern Seminary 7,694,689.41 7,630,696.32 Golden Gate Seminary 3.859.273.11 3,653,728.91 Midwestern Seminary 4,003,524.95 3,853,758.08 Historical Library and Archives 460,029.56 460,508.76 Ethics & Religious Liberty Comm 3,162,703.44 3,165,997.17 6,523,873.88 SBC Operating 6,088,295.86 **Grand Totals** \$191,678,994,28 \$191,878,645.16

5. Southern Baptist Statistics – A summary of the statistical record for the Southern Baptist Convention for 2011–12* is as follows:

(See page 120 for chart of Southern Baptist Statistics by State Convention.)

Southern Baptist Convention Statistical Summary – 2012

			2012–2011 Numeric	2012–2011 Percent
Item/Statistic	2012	2011	Change	Change
State Conventions	42	42	0	0.00%
Associations	1,169	1,174	-5	-0.43%
Churches	46,034	45,764	270	0.59%
Total Membership	15,872,404	15,978,112	-105,708	-0.66%
Baptisms	314,956	333,341	-18,385	-5.52%
Ratio of Baptisms:				
Total Membership	1:50	1:48	_	_
Weekly Worship Attendance	5,966,735	6,155,116	-188,381	-3.06%
Church-type Missions				
Operating ¹	4,992	4,952	40	0.81%

Note

Some state conventions no longer use the designation of Church-type mission to categorize congregations which are not self-determining, self-sustaining, and self-propagating. This practice has impacted the number of churches and church-type missions.

Other 2012 Items — Not Asked by All State Conventions 1							
Item/Statistic	2012	2011					
Other Additions ²	293,951	303,881					
Undesignated Receipts ²	\$ 8,891,673,582	\$ 9,023,216,896					
Total Receipts ²	\$11,521,418,784	\$11,805,027,705					
Total Mission Expenditures ²	\$ 1,314,875,376	\$ 1,328,672,872					
Great Commission Giving 3	\$ 744 043 625	\$ 695 694 322					

Notes

- Totals for items in this table have incomplete data for 2012 due to the fact that not all state conventions asked the item or did so in a way
 not comparable with the standard definition. Similar actions occurred in 2011. Thus, comparisons between the two years may not be
 appropriate. See the Notes in the 2011 SBC Statistical Summary for specific details to determine if a comparison is desirable.
- 2. The California Southern Baptist Convention did not ask this item or the information necessary to obtain the item.
- The Arkansas Baptist State Convention and Illinois Baptist State Association did not ask this item or the information necessary to obtain the item. In 2011 there were 4 state conventions that did not ask this item or the information necessary to obtain the item.

Prepared by: LifeWay Insights, LifeWay Christian Resources, One LifeWay Plaza, Nashville, TN 37234-0127, June 4, 2013.

Church Plants Plus New Affiliates for 2012, SBC: 1,084*

Source: Reports from State Directors of Missions compiled by the Ministry Controls Group, NAMB, Alpharetta, GA

* Note: 2010 was the first year a SBC ID # was requested for each reported congregation. In 2012, partners reported 929 new church starts and 155 new affiliations.

	Year end		Gain or	Gain or
	2012	2010-11*	(Loss)	(Loss)
International Missionaries	4,851	4,857	(6)	(0.12)%
North American Missionaries	2,400	2,616	(216)	(9.00)%

- * Beginning in 2011, NAMB no longer included non-appointed spouses in the missionary count.
- 6. Special Missions Offerings Southern Baptists contributed a special missions offering total of \$189,681,107 for North American and International Missions in 2011–2012. The record is as follows:

	2011–2012	2010–2011	Gain or (Loss)	Percent Gain or (Loss)
			•	
Lottie Moon				
Christmas Offering for				
International Missions	\$123,738,642	\$126,520,940	\$(2,782,298)	(2.20)
Annie Armstrong				
Easter Offering for				
North American Missions	\$ 55,472,759	\$ 54,673,399	\$ 799,360	1.46

7. World Hunger Relief Funds – Southern Baptists contributed a total of \$4,966,920 for world hunger relief in 2011–2012. The record is as follows:

			Percent
	2011-2012	2010-2011	Gain
Received by Executive Committee	\$4,966,920	\$4,610,427	7.73
Forwarded to Interntional Mission Board	\$3,902,359	\$3,616,174	7.91
Forwarded to North American Mission Board	\$1,064,561	\$ 994,253	7.07

Southern Baptist Statistics by State Convention – 2012⁽¹⁾

SBC and State				Other	Total	Total	Total Mission
Conventions	Associations	Churches 3	Baptisms	Additions ²	Membership	Receipts 2	Expenditures ²
	75	3.233	18.236	20.900	1.020.235	\$718.897.051	\$86.475.201
Alaska	4	83	, 522	532	14,635	\$13,288,483	\$1,916,789
Arizona	13	376	2,393	2,344	91,421	879,630,769	88,609,968
Arkansas	42	1,436	11,524	11,352	513,174	\$341,818,583	\$45,898,224
California (4)	31	1,743	11,206	See Footnote 4	401,781	See Footnote 4	See Footnote 4
Colorado	==	272	1,522	1,901	49,098	\$46,201,936	\$5,888,335
Dakota	7	81	215	172	5,010	\$5,516,171	\$686,329
District of Columbia		128	273	255	8,758	\$8,374,983	\$710,792
Florida (5)	49	2,485	49,010	24,862	1,112,795	\$749,879,935	\$79,569,565
Georgia	93	3,302	27,455	29,967	1,407,324	\$1,023,826,492	\$93,298,599
Hawaii-Pacific	9	111	815	884	16,069	\$17,271,205	\$2,447,334
Illinois	34	945	4,891	3,128	212,364	\$116,372,878	\$14,722,910
Indiana	14	370	2,671	2,209	95,520	\$60,549,610	\$7,683,355
Iowa	7	86	969	413	12,054	\$14,359,275	\$1,689,211
Kansas-Nebraska	14	306	3,088	1,704	90,365	\$85,407,515	\$9,662,004
Kentucky	71	2,476	14,725	12,457	727,073	\$376,716,335	\$48,325,718
Louisiana	41	1,479	11,231	10,387	549,500	\$373,245,123	\$48,155,861
Maryland-Delaware	Ξ	495	1,850	1,798	112,931	\$106,764,435	\$11,727,248
Michigan	15	262	1,136	1,009	31,929	\$23,006,065	\$3,961,096
Minnesota-Wisconsin	∞	125	573	474	15,065	\$14,637,181	\$1,528,970
Mississippi	99	2,092	12,157	14,650	685,901	\$510,500,291	\$73,080,564
Missouri	61	1,859	10,364	9,950	580,201	\$341,936,105	\$44,735,073
Montana	9	1117	909	357	10,894	\$10,453,160	\$1,209,567
Nevada	4	159	1,330	1,313	31,951	\$26,896,339	\$2,190,997
New England	7	236	1,306	641	24,230	\$16,683,275	\$2,336,546
New Mexico	13	316	2,685	1,733	88,448	\$65,928,814	89,670,629
New York	10	370	2,289	183	35,259	\$5,916,151	\$754,333
North Carolina	79	4,178	18,591	19,148	1,233,197	\$891,929,414	\$104,375,468
Northwest	15	410	2,068	1,770	61,341	\$53,896,584	\$6,937,225
Ohio	16	609	4,171	2,950	122,085	\$82,626,011	\$10,255,256
Oklahoma	43	1,707	13,224	11,570	707,298	\$419,226,812	\$56,010,761
Pennsylvania-South Jersey	∞ :	306	1,495	936	30,130	\$13,976,295	\$1,614,772
South Carolina	43	2,087	16,929	15,326	698,923	\$534,146,342	\$70,916,432
Tennessee	6/	5,024	21,012	22,496	1,052,042	\$ /40,013,441	595,816,241
Iexas (0)	1001	7,001	36 344	30,090	2,75,340	61,750,030,362	\$220,713,134
SBTC	801	2,182	24,344	23,678	1 132 844	\$1,738,513,533	\$90,010,058
Utah-Idaho	=	126	403	415	16.530	\$10,717,744	\$1.404.381
Virginia (7)	42	1,834	11,642	11,850	611,202	\$481,854,569	\$53,706,120
BGAV	42	1,314	6,155	7,188	440,639	\$308,315,846	\$33,742,802
SBCV		588	6,371	5,848	215,502	\$206,270,685	\$23,772,198
West Virginia	10	181	653	419	30,134	\$19,910,163	\$3,160,088
Wyoming	∞	85	432	386	11,007	\$8,824,734	\$1,545,954
Puerto Rico-US Virgin Islands	3	46	199	35	3,383	\$1,630,515	\$137,279
Subtotal	1,169	46,008	347,025	305,783	15,854,270	\$11,224,005,274	\$1,280,294,004
Adjustments (8)		26	-32,069	-11,832	18,134	\$297,413,510	\$34,581,372
Grand Total For SBC (2)	1,169	46,034	314,956	293,951	15,872,404	\$11,521,418,784	\$1,314,875,376

Notes:

- 1. All information as of June 4, 2013.
- Total impacted by incomplete data from some state conventions. See body of table and Notes for details. Care should be exercised in comparing SBC Totals to previous years.
- Some state conventions no longer use the designation of church-type mission to categorize congregations which are not self-determining, self-sustaining, and self-propagating. This practice has impacted the number of churches and church-type missions.
- 4. California Southern Baptist Convention did not ask the following items: Other Additions, Total Receipts, and Total Mission Expenditures.
- 5. There are 1,525 church-type missions located in Hatit which are recorded as cooperating with the Florida Baptist Convention (FBC) during the 2012 reporting year. Statistics for these missions are included in FBC's total for the following items reported in this table: namber of baptisms and number of total members. These missions are not considered a part of the Southern Baptist Convention (SBC) and the statistics for these missions are not included in the reported SBC totals (Grand Total for SBC).
- 6. Two conventions exist within the state of Texas. The Texas summary line does not show the arithmetic sum of the two State Convention figures, because some congregations are affiliated with both State Conventions, and their numbers are reflected in the totals for both State Conventions.
- 7. Two conventions exist within the state of Virginia. The Virginia summary line does not show the arithmetic sum of the two State Convention figures, because some congregations are affiliated with both State Conventions, and their numbers are reflected in the totals for both State Conventions.
- This line includes four types of adjustments to the data:
 - a. The removal of duplicate data caused by 878 congregations that are affiliated with more than one State Convention
 - b. The removal of data from 65 congregations affiliated with a State Convention but not affiliated with the SBC.
 - c. The addition of data from 1,332 congregations affiliated with the SBC but not affiliated with a State Convention.
 d. The addition of data "pulled forward" from previous ACP reporting cycles for 6,431 congregations that did not report in 2012.

Significant Actions of the Executive Committee

The following actions of the Executive Committee of the Southern Baptist Convention are reported to the Southern Baptist Convention meeting in Houston, Texas, June 11–12, 2013, for information.

- 1. **2013-14 SBC Cooperative Program Allocation Budget** In February 2013, the Executive Committee adopted the 2013-14 Southern Baptist Convention Cooperative Program Allocation Budget Proposal in the amount of \$191,500,000 and will recommend the budget to the Southern Baptist Convention meeting in Houston, Texas, June 11-12, 2013, for adoption.
- 2. **2013-14 Proposed SBC Operating Budget** In February 2013, the Executive Committee adopted the 2013-14 Proposed SBC Operating Budget in the amount of \$7,286,350 and will recommend the budget to the Southern Baptist Convention meeting in Houston, Texas, June 11-12, 2013, for adoption.
- 3. GuideStone Financial Resources of the Southern Baptist Convention: Request for Approval of Ministry Statement Amendment (See Recommendation 3, pages 64-66.) In February 2013, the Executive Committee adopted a recommendation to recommend the Southern Baptist Convention meeting in Houston, Texas, June 11-12, 2013, amend the ministry statement of GuideStone Financial Resources of the Southern Baptist Convention.
- 4. North American Mission Board: Contingency Reserve Fund (See Recommendation 4, page 62.) In February 2013, the Executive Committee adopted a recommendation to recommend to the Southern Baptist Convention meeting in Houston, Texas, June 11-12, 2013, that the Southern Baptist Convention approve the request of the North American Mission Board that the maximum amount of the contingency reserve fund for the North American Mission Board be changed to an amount equal to six months of the operating budget requirement of the North American Mission Board.
- 5. **SBC Calendar of Activities** (See **Recommendation 5**, pages 63-64.) In February 2013, the Executive Committee approved recommendations of the Great Commission Council for the 2017-18 *SBC Calendar of Activities* and will recommend the calendar to the Southern Baptist Convention meeting in Houston, Texas, June 11-12, 2013, for adoption.
- 6. **2013-14 Southern Baptist Convention Comprehensive Budget** On June 10, 2013, prior to presenting the budget to the Southern Baptist Convention meeting in Houston, Texas, June 11-12, 2013, the Executive Committee will review the 2013-14 SBC Comprehensive Budget and a summary recap of entity operating budget totals. (See pages 129-135.)
- 7. **Ken Weathersby, Vice President for Convention Advancement, Executive Committee of the Southern Baptist Convention** On April 1, 2013, Ken Weathersby began serving as vice president for convention advancement of the Executive Committee of the Southern Baptist Convention. Prior to coming to the Executive Committee, Weathersby served as presidential ambassador of ethnic church relations at the North American Mission Board, Alpharetta, Georgia.
- 8. **Executive Committee Bylaw Amendments** In June 2012, the Executive Committee adopted amended bylaws for the Executive Committee to take effect immediately upon passage.
- Election of Southern Baptist Foundation Trustees In February 2013, the Executive Committee directed its president, as the agent designated to represent it as the Member

of the Southern Baptist Foundation, to elect John G. Blackman, Tennessee, and Marshall Albritton, Tennessee, as directors of the Southern Baptist Foundation, for terms of office expiring 2016 and until their successors are elected, the terms to begin immediately upon their election during the Southern Baptist Foundation's annual members' meeting to be held in June 2013.

- 10. SBC Parliamentarian: Contract with C. Barry McCarty In February 2013, the Executive Committee received as information the fact that Frank S. Page, president and chief executive officer of the Executive Committee of the Southern Baptist Convention, would secure the full execution of a contract with C. Barry McCarty to serve as the chief parliamentarian during the annual meeting of the Southern Baptist Convention in Houston, Texas, June 11-12, 2013.
- 11. Amendment of SBC Bylaw 19, Committee on Committees, and Territorial Adjustments involving the District of Columbia In February 2013, the Executive Committee adopted a recommendation to consider during its June 2013 pre-Convention meeting possible amendments to SBC Bylaw 19, Committee on Committees, and territorial adjustments involving the District of Columbia. If adopted, the Executive Committee will recommend amendments to SBC Bylaw 19. Committee on Committees to the Southern Baptist Convention meeting in Houston, Texas, June 11-12, 2013, for adoption. Proposed amendments will be printed in the SBC Bulletin, Tuesday, Part 2.
- 12. GuideStone Financial Resources: Review of Legal Documents Pertaining to GuideStone's Like-Minded Investor Initiative and Request to form Subsidiary Corporations In February 2013, pursuant to SBC Bylaw 33, the Executive Committee approved the establishment by GuideStone Financial Resources of the Southern Baptist Convention of the following subsidiary corporations and their charters:
 - Certificate of Formation for GuideStone Capital Management, LLC, along with the Limited Liability Company Agreement for GuideStone Capital Management, LLC
 - Articles of Amendment to Amended and Restated Articles of Incorporation of GuideStone Investment Services
 - c. Certificate of Formation for GuideStone Resource Management, Inc.

The approvals were conditioned on the Executive Committee's approval of a recommendation to the Southern Baptist Convention, and the Convention's adoption of the recommendation, to amend GuideStone's Ministry Statements sufficient to authorize GuideStone to expand the provision of its services to like-minded investors and clients, and the approvals above were conditioned upon receipt by the Executive Committee from GuideStone of true and correct copies of the duly authenticated and file-marked original documents relating to each approved subsidiary within a reasonable time following their filing, and further conditioned upon the agreement of GuideStone Financial Resources to make available to the Executive Committee the audited financial statements, when available, for these subsidiaries as are required of GuideStone Financial Resources for its own financial reports pursuant to Article XIII of the Business and Financial Plan of the Southern Baptist Convention. The Executive Committee authorized its chairman, president, or executive vice-president to execute a resolution, certificate of approval, or such other substantiating documentation as may be necessary in order to evidence this Executive Committee approval as a prerequisite to filing the approved documents with the proper authorities.

 LifeWay Christian Resources: Request to Form a Subsidiary Corporation, LifeWay Global, Inc. – In February 2013, pursuant to SBC Bylaw 33, the Executive Committee approved the request of LifeWay Christian Resources of the Southern Baptist Convention to form LifeWay Global, Inc., a for-profit subsidiary, by filing Articles of Incorporation for same, conditioned upon the agreement of LifeWay Christian Resources to make available to the Executive Committee the same financial reports for this subsidiary as are required of LifeWay Christian Resources for its own financial reports pursuant to Article XIII of the Business and Financial Plan of the Southern Baptist Convention. The Executive Committee authorized its chairman, president, or executive vice-president to execute a resolution, certificate of approval, or such other substantiating documentation as may be necessary in order to evidence this Executive Committee approval as a prerequisite to filing the Articles of Incorporation for LifeWay Global, Inc. with the proper authorities.

- 14. North American Mission Board: Request to Form a Canadian Corporation, NAMB Canada In February 2013, pursuant to SBC Bylaw 33, the Executive Committee approved the request of The North American Mission Board of the Southern Baptist Convention to form NAMB Canada, a non-profit Canadian corporation, by filing the Articles of Incorporation for same, upon the agreement of the North American Mission Board to make available to the Executive Committee the same financial reports for this entity as are required of the North American Mission Board for its own financial reports pursuant to Article XIII of the Business and Financial Plan of the Southern Baptist Convention. The Executive Committee of the Southern Baptist Convention authorized its chairman, president, or executive vice-president to execute a resolution, certificate of approval, or such other substantiating documentation as may be necessary in order to evidence this Executive Committee approval as a prerequisite to filing the Articles of Incorporation for NAMB Canada with the proper authorities.
- 15. Executive Committee Resolution: On the Boy Scouts of America Consideration of Changing its Membership and Leadership Policies In February 2013, the Executive Committee adopted a resolution disapproving the Boy Scouts of America's proposal to change its membership and leadership policies.
- 16. **Meeting Hall Expenses of the SBC Pastors' Conference** In February 2013, the Executive Committee amended its February 21, 2012, action regarding the SBC Pastors' Conference requested reimbursement and instead implemented a three-year plan to increase the requested reimbursement from the SBC Pastors' Conference of the base cost attributed to the SBC Pastors' Conference for the use of the SBC Annual Meeting hall and facilities by \$10,000 per year. The Executive Committee requested the SBC Pastors' Conference to reimburse the Executive Committee \$60,000 for the year 2013 for its use of the meeting hall and facilities at the annual meeting of the Southern Baptist Convention. The Executive Committee requested the staff to continue documenting the variable cost attributed to the SBC Pastors' Conference and requested a written financial report be provided by the SBC Pastors' Conference leadership by October 30, 2013, to the Executive Committee for review during its February 2014 meeting.
- Amendment of Exhibitor Policy for the SBC Annual Meeting In February 2013, the Executive Committee adopted revisions to the Exhibitor Policy for the SBC Annual Meeting.
- 18. **Report of Audits of SBC Entities** In September 2012, the Executive Committee received as information the fact that the Audit Workgroup of the Business and Finance

Committee received and reviewed the 2011 required communications submitted to the Executive Committee as outlined by Article XIII of the SBC Business and Financial Plan. In February 2013, the Executive Committee received as information the fact that the Audit Workgroup and the Business and Finance Committee reviewed and approved the 2011-12 audited financial statements of the Executive Committee as prepared by the firm of CapinCrouse, LLP, and acknowledged that these audited financial statements were made a part of the official records of the Executive Committee; and the Executive Committee received as information the fact that the Audit Workgroup and the Business and Finance Committee received and approved the management letter from CapinCrouse, LLP. The Executive Committee also received as information the fact that the Audit Workgroup and the Business and Finance Committee received and reviewed the 2011-12 required communications submitted to the Executive Committee as outlined by Article XIII of the SBC Business and Financial Plan.

- 19. North American Mission Board: Church Finance Ministry Report In February 2013, the Executive Committee received as information the report of the Church Finance Ministry Division of the North American Mission Board which reflects 0.00% borrowing as of September 30, 2012, and total investable assets (unaudited) of \$274,469,218. The North American Mission Board will report its loan status to the Executive Committee during its February 2014 meeting.
- 20. Loan Status Reports In June 2012, the Executive Committee approved The Southern Baptist Theological Seminary's request to borrow one or more loans in the combined amounts of up to \$20,000,000 to finance Phase One of the Master Plan. In February 2013, the Executive Committee received as information loan status reports from The Southern Baptist Theological Seminary regarding the Legacy Conference Center (formerly Rice/Judson Project)/Grinstead South and Phase I of the Master Plan, Southeastern Baptist Theological Seminary detailing previously approved indebtedness to tax-exempt bonds, and Southwestern Baptist Theological Seminary regarding the design and construction of 252 new student housing units in the Student Village. The Southern Baptist Theological Seminary, Southeastern Baptist Theological Seminary, and Southwestern Baptist Theological Seminary will report their loan status to the Executive Committee during its February 2014 meeting.
- 21. Southeastern Baptist Theological Seminary: Extension Request for Fund Raising Activity for Scholarship on Fire! In September 2012, the Executive Committee approved the fund raising activity extension request from Southeastern Baptist Theological Seminary for the Scholarship on Fire! Campaign to be completed by December 31, 2013. Southeastern Baptist Theological Seminary will report its fund raising status to the Executive Committee during its September 2013 meeting.
- 22. Review of SBC Entity Fund Raising Reports In September 2012, in accordance with SBC Business and Financial Plan Article VI, Fund Raising Activities, the Executive Committee received as information the fund raising reports of the entities of the Southern Baptist Convention.
- 23. **Review of the Opdyke Scholarship Fund Report** In February 2013, the Executive Committee received as information the report of the Dorothea Van Deusen Opdyke Scholarship Fund, dated January 16, 2013, which reflected that a total of \$1,677,836 had been granted since 1961.

24. **Amendments to the** *Personnel Policies of the Executive Committee* – In June 2012 and February 2013, the Executive Committee approved amendments to the *Personnel Policies of the Executive Committee* regarding post-employment benefits and social security.

25. Resolutions of Appreciation

- (1) Richard D. Land (See Recommendation 6, SBC Bulletin, First Day, Part 2, p. 2.) In February 2013, the Executive Committee adopted a resolution of appreciation for Richard D. Land on the occasion of his retirement as president of The Ethics and Religious Liberty Commission of the Southern Baptist Convention, effective October 23, 2013.
- (2) William O. (Bill) Crews In September 2012, the Executive Committee adopted a resolution of appreciation for William O. (Bill) Crews on the occasion of his retirement as executive director-treasurer of the Northwest Baptist Convention, effective December 31, 2012.
- (3) Emil Turner In September 2012, the Executive Committee adopted a resolution of appreciation for Emil Turner on the occasion of his retirement as executive director of the Arkansas Baptist State Convention, effective February 28, 2013.
- (4) David H. Lee In February 2013, the Executive Committee adopted a resolution of appreciation for David H. Lee on the occasion of his retirement as executive director of the Baptist Convention of Maryland/Delaware, effective July 31, 2013.

Matters Referred by the Convention

During the annual meeting of the Southern Baptist Convention in New Orleans, Louisiana, June 19-20, 2012, the Convention referred the following motions to the Executive Committee of the Southern Baptist Convention for consideration, action, and report. The disposition of the referral is noted following its description in adherence to SBC Bylaw 26B which states, in part, as follows:

"On all matters referred by the Convention, entities shall respond in writing at the close of their report in the *Book of Reports* and *Annual*, giving specific information on:

- (1) how the matter referred was considered;
- (2) how it was reported to the constituency; and
- (3) any actions on the matter taken by the entity or action proposed to the Convention."
- 1. SBC Referral: On Requesting the Executive Committee to Create a Program for Training All Convention-Elected Trustees (Items 14 and 97, Proceedings of the Southern Baptist Convention, June 19-20, 2012, SBC Annual, pp. 59, 83)

Motion: David Atchison, Tennessee

"That the Southern Baptist Convention, through the Executive Committee, establish a process and curriculum for properly training and equipping all elected trustees of all SBC agencies that is preliminary to and separate from the individual agencies' processes of orientation, and due to the fact that many of those Baptists elected as trustees have little or no experience in serving institutions as large and complex as Southern Baptist agencies, this training and equipping process for all incoming trustees include the dissemination of duties, responsibilities, and appropriate behavior required to faithfully execute the office of trustee as each one serves the Lord and Southern Baptists in these agencies."

Executive Committee Action: The Executive Committee reports to the Southern Baptist Convention that in 2005 it approved an annual dissemination of trustee orientation materials and information supplemental to that offered by the various SBC entities, many of which materials have since been disseminated via SBC.net in the form of books, periodicals, pamphlets, and videos. The Executive Committee still intends to formulate some methodology by which a more comprehensive, direct and concentrated orientation may be undertaken, inadequate funding having operated to delay the inception of such a program. Increased orientation of trustees has occurred and will continue to be offered, however, in the form of live presentation and training for all those SBC entities and state conventions requesting same for their trustees.

2. SBC Referral: On Requesting the Seminaries and the Executive Committee to Concur in a Cooperative Program Reallocation to Benefit the International Mission Board (Items 17 and 56, Proceedings of the Southern Baptist Convention, June 19-20, 2012, SBC Annual, pp. 60, 70)

Motion: Brad Akins, South Carolina

"That in view of the historic national GCR adoption in Orlando, Florida, 2 years ago and in response to the subsequent actions that have been taken by our state conventions and the Southern Baptist Convention Executive Committee, that the presidents and trustees of our Southern Baptist Convention seminaries prayerfully consider the possibility of them blessing the efforts of the International Mission Board by allowing their current portion of the Cooperative Program budget be reallocated from 21.92% to 21.0% and request that the Executive Committee channel this percentage difference to then be given to the International Mission Board in an effort to help our Southern Baptist Convention missionaries reach the unreached people groups around the world, and that after prayerfully researching over the feasibility of this action, report back to the Southern Baptist Convention meeting next year in Houston, Texas."

Executive Committee Action: The Executive Committee reports to the Southern Baptist Convention that after doing its due diligence in weighing the request to alter the SBC Cooperative Program Allocation Budget, specifically to reduce the current seminary allocation percentage and thereby increase the allocation percentage of the International Mission Board, in consultation with the six SBC seminaries and the president of the International Mission Board, it declines to consider a seminary – IMB percentage reallocation/exchange at this time.

3. SBC Referral: On Requesting the SBC to Meet Every Other Year (Items 19, 58, and 99, Proceedings of the Southern Baptist Convention, June 19-20, 2012, SBC Annual, pp. 60, 70, and 83-84)

Motion: Daniel Palmer, North Carolina

"That the Southern Baptist Convention amend the SBC Constitution and Bylaws to reflect moving to a biennial meeting instead of an annual meeting.

I further move that whatever adjustments to future trustee terms and limits that are necessitated by moving to a biennial meeting scheduled be approved by the Southern Baptist Convention.

I further move that, should the aforementioned changes be approved by the Convention, that any contractual obligations for existing scheduled Conventions be met by the Convention's approval of a "special called meeting" to take place at those pre-approved convention sites during the dates that have already been scheduled."

Executive Committee Action: The Executive Committee reports to the Southern Baptist Convention that it has closely studied the implications of the possibility of holding a bi-annual meeting and declines the recommendation in favor of our current practice of holding an annual meeting to inform Southern Baptists about their missions and ministries, encourage them to reach the world with the Gospel of Jesus Christ, and conduct the business necessary to facilitate Southern Baptist missions and ministries.

4. SBC Referral: On Requesting a Bylaw Amendment Requiring Certain Content in Nominating Speeches (Items 20 and 58, Proceedings of the Southern Baptist Convention, June 19-20, 2012, SBC Annual, pp. 60, 70)

Motion: R. Richard Tribble, Jr., Illinois

"That Bylaw 10, paragraph C, be amended by adding the following after the period following the word "nominee," to wit: Nominating speeches will include the following information as a minimum: the individual's name, the office to which being nominated, the name of the nominee's church, and the percentage of undesignated offerings given to the Cooperative Program followed by any other information deemed appropriate or desired."

Executive Committee Action: The Executive Committee reports to the Southern Baptist Convention that, though it acknowledges the generally-recognized importance of various elements of church activity such as number of baptisms and Cooperative Program giving, it declines to recommend the requirement of any particular nominating speech content, believing the messengers to be fully capable of assessing whether the information given about any nominee is accurate, sufficient, and persuasive.

5. SBC Referral: On Requesting the 2015 Annual Meeting be Moved to Memphis, Tennessee (Items 21, 59, and 97, Proceedings of the Southern Baptist Convention, June 19-20, 2012, SBC Annual, pp. 60, 70, 83)

Motion: Gary Griffis, Tennessee

"That the Convention of 2015 be changed to Memphis, Tennessee, as its location with a theme celebrating the 90th anniversary of the founding of the Cooperative Program."

Executive Committee Action: The Executive Committee reports to the Southern Baptist Convention that the Executive Committee declines to act on the referred motion, believing that the lack of adequate meeting facilities in Memphis, Tennessee, and current contractual agreements in Columbus, Ohio, preclude consideration at this time.

6. SBC Referral: On Requesting the Executive Committee to Schedule Future SBC Annual Meetings During the Last Week of June (Items 22 and 56, Proceedings of the Southern Baptist Convention, June 19-20, 2012, SBC Annual, pp. 61, 70)

Motion: R. Richard Tribble, Jr., Illinois

"That the Executive Committee be instructed to (1) schedule future annual meetings during the last week of June so as not to conflict with Father's Day and (2) contact those venues we already have scheduled to try to arrange a date change to facilitate this our promotion of Father's Day in our churches at the earliest possible date."

Executive Committee Action: The Executive Committee reports to the Southern Baptist Convention that the Executive Committee declines to act on the referred motion to regularly schedule the Southern Baptist Convention the last week of June noting that the schedules for the currently approved dates from 2013-2018, for the Southern Baptist Convention Annual Meeting, do not conflict with the week following Father's Day, and defining a specific week for the Convention could reduce the availability of facilities to consider

in the site selection process by the Convention Arrangements Workgroup. However, the Convention Arrangements Workgroup will intentionally seek to avoid recommending the third week of June for future SBC Annual Meetings in order to encourage our churches to promote, celebrate, and support godly fathers. Additionally, the Convention Arrangements Workgroup will study possible alternatives to the 2019 Convention approved SBC Annual Meeting dates to eliminate the current conflict with Father's Day.

7. SBC Referral: On Requesting the Executive Committee to Create an SBC Officer Policy Manual Addressing Vacancies and Other Issues (Items 23 and 59, Proceedings of the Southern Baptist Convention, June 19-20, 2012, SBC Annual, pp. 61, 70)

Motion: R. Richard Tribble, Jr., Illinois

"That the Executive Committee of the Southern Baptist Convention be tasked with the responsibility of developing a Convention officer's policy and procedures manual that will set forth the responsibilities and duties of each office as well as procedures for (1) the filling of Convention officer positions that may become vacant during the period between annual meetings and, (2) the establishment of the means and procedures for receiving complaints, allegations, and/or information of immoral, illegal, or questionable actions, to include misconduct of Convention officers, investigative procedures, decision-making guidelines, and disciplinary actions authorized, to include removal from office. In addition, the Executive Committee is tasked with the development of required changes to the Constitution and Bylaws that would result from adoption and implementation of this manual. These actions are to be completed and presented to the messengers at the 2013 annual meeting, Houston, Texas."

Executive Committee Action: The Executive Committee reports to the Southern Baptist Convention that it respectfully declines to develop a "Convention officer's policies and procedures manual" or a complaints and/or removal process pertaining to SBC officers.

COMPREHENSIVE SUMMARY OPERATING BUDGETS

	2013-2014*	2012-2013*	2011-2012*
Convention Operating Budget	\$ 7,286,350	\$ 7,489,000	\$ 7,133,185
International Mission Board	317,800,000	323,800,000	324,300,000
North American Mission Board	118,100,000	114,500,000	114,900,000
LifeWay Christian Resources	524,084,000	509,467,000	488,878,000
GuideStone Financial Resources	86,848,032	81,516,153	72,377,852
Golden Gate Seminary	11,904,000	11,265,000	10,239,000
Midwestern Seminary	11,284,956	9,069,655	9,562,360
New Orleans Seminary	22,576,125	21,617,681	22,728,637
Southeastern Seminary	24,187,320	22,967,716	21,657,912
Southern Seminary	38,108,846	37,022,513	34,694,516
Southwestern Seminary	35,884,896	44,944,846	37,852,451
Ethics & Religious Liberty Comm.	3,195,750	3,259,487	2,844,654
Historical Library and Archives	507,230	509,000	530,667
TOTAL OF ALL BUDGETS	<u>\$1,201,767,505</u>	\$1,187,428,051	<u>\$1,147,699,234</u>

^{*} Actual budget years will vary within each Convention year.

CONVENTION OPERATING BUDGET

I. STATEMENT OF INCOME	<u>20</u>	13-2014***		2012-2013**		2011-2012*
Cooperative Program	\$	5,725,850	\$	6,016,000	\$	6,088,296
Designations		352,000		352,000		527,173
LifeWay Christian Resources		250,000		250,000		250,000
Interest/Dividends		400,000		312,500		306,017
Materials Distribution – (SBC LIFE, etc.)		356,000		356,000		476,649
Other Income		202,500	_	202,500		206,316
TOTAL INCOME	<u>\$</u>	7,286,350	<u>\$</u>	7,489,000	<u>\$</u>	7,854,451
II. ENTITY SUMMARY OPERATING BUDGET	<u>20</u>	13-2014***		2012-2013**		2011-2012*
Convention Administrative Expenses						
SBC General Operations				\$ 672,000		\$506,704
Global Evangelical Relations				107,500		155,211
SBC Committees				90,000		94,688
Annual Meeting				970,000		1,189,739
SBC Building Management			_	644,127	_	544,929
SUBTOTAL	\$	2,433,627	\$	2,631,564	\$	2,491,271
Executive Committee Operations Expenses						
Administration			\$	1,655,867	\$	1,576,431
Executive Committee Meetings				215,000		196,361
Southern Baptist Foundation				100,000		200,000
Convention Policy				789,813		698,886
Convention Relations				855,927		750,532
Convention News				607,371		542,156
Cooperative Program/Stewardship			_	781,395	_	677,748
SUBTOTAL	\$	4,852,723	\$	5,005,373	\$	4,641,914
TOTAL EXPENSES	<u>\$</u>	7,286,350	<u>\$</u>	7,489,000	<u>\$</u>	7,133,185

^{*} Numbers are taken from preliminary 2012-2013 audit figures. (Total Expenses do not include \$169,100 of net unrealized changes/ non-cash adjustments.)

Numbers are taken from the SBC Operating Budget – approved September 2012.

*** Numbers are estimates for the year requested.

INTERNATIONAL MISSION BOARD

STATEMENT OF INCOME	2014**	2013**	<u>2012*</u>
Cooperative Program	\$ 98,000,000	\$ 94,376,000	\$ 93,000,000
Lottie Moon	175,000,000	175,000,000	175,000,000
Investment Income	11,000,000	11,624,000	14,000,000
Hunger and Relief	6,000,000	6,000,000	6,000,000
Field Generated Funds	15,800,000	25,800,000	25,800,000
Other Income	12,000,000	11,000,000	_10,500,000
TOTAL INCOME	<u>\$317,800,000</u>	<u>\$323,800,000</u>	<u>\$324,300,000</u>
CP as Percent of Total Income	30.83%	29.15%	28.60%
ENTITY SUMMARY OPERATING BUDGET	<u>2014</u>	<u>2013</u>	<u>2012</u>
Personnel Ministry	\$216,000,000	\$218,801,511	\$216,795,000
Logistic Support Ministry	61,000,000	61,926,400	59,145,000
Strategy Ministry	26,100,000	27,366,729	33,270,000
Church/Partner Min.	5,200,000	5,617,000	5,850,000
Finance Ministry	1,700,000	2,122,925	2,150,000
Leadership Ministry	1,800,000	1,965,435	1,090,000
Hunger and Relief	6,000,000	6,000,000	6,000,000
TOTAL MINISTRY COSTS	<u>\$317,800,000</u>	<u>\$323,800,000</u>	<u>\$324,300,000</u>

^{*} Audited figures were used, if available.

NORTH AMERICAN MISSION BOARD

STATEMENT OF INCOME	2013-2014*	2013*	2012*
Cooperative Program	\$ 44,000,000	\$ 43,000,000	\$ 43,000,000
Annie Armstrong	58,000,000	56,000,000	56,000,000
Unrestricted Gifts	5,000,000	4,200,000	4,200,000
Investment & Interest	11,000,000	10,900,000	11,300,000
Other	100,000	400,000	400,000
TOTAL INCOME	<u>\$118,100,000</u>	<u>\$114,500,000</u>	<u>\$114,900,000</u>
CP as Percent of Total Income	37.26%	37.55%	37.42%
ENTITY SUMMARY OPERATING BUDGET	2013-2014**	2013	2012
Church Planting	\$ 54,300,000	\$ 51,467,000	\$ 47,864,000
Evangelization	11,000,000	10,795,000	9,350,000
Sending Missionaries	25,500,000	25,138,000	27,981,000
Missions Education & Missions Opportunities	3,600,000	3,537,000	3,589,000
Leadership Development	3,100,000	3,059,000	3,740,000
Relief Ministries	2,300,000	2,279,000	3,434,000
Administration	16,200,000	16,147,000	17,193,000
Missions Advancement	2,100,000	2,078,000	1,749,000
TOTAL	<u>\$118,100,000</u>	<u>\$114,500,000</u>	<u>\$114,900,000</u>

^{*} Audited figures were used, if available.

^{**} Numbers are estimates for the year requested.

^{**} Numbers are estimates for the year requested.

LIFEWAY CHRISTIAN RESOURCES			
ENTITY SUMMARY OPERATING BUDGET	<u>2013-2014</u>	2012-2013 ⁽¹⁾	2011-2012 ⁽²⁾
Revenue			
Product Sales	\$462,574,000	\$449,101,000	\$440,249,000
Conference Center Revenue	13,388,000	13,388,000	13,755,000
Events & Services Sales	39,292,000	38,148,000	25,726,000
Other Operating Revenue	8,830,000	8,830,000	9,148,000
Total Revenue from Operations	\$524,084,000	\$509,467,000	\$488,878,000
Costs and Expenses			
Product Costs/Operating Expenses	514,654,000	500,003,000	478,976,000
Cooperative Work with State Conventions	3,940,000	4,159,000	3,568,000
Southern Baptist Convention Support	250,000	250,000	250,000
Total Costs and Expenses	518,844,000	504,412,000	482,794,000
Funds Provided from Operations	5,240,000	5,055,000	6,084,000
•	1.0%	1.0%	1.2%
Net Realized/Unrealized Reserve Fund Income	4,500,000	4,874,000	5,039,000
Pension / Postretirement Credit / Other	(7,500,000)	(8,569,000)	(48,854,000)
Other Adjustments	0	0	3,042,000
HBOI and Donated Activity	0	0	(238,000)
Inc (Dec) in Unrestricted Net Assets	\$ 2,240,000	\$ 1,360,000	\$ (34,927,000)
Inc (Dec) in Temporarily Restricted Net Assets	0	0	(566,000)
Inc (Dec) in Net Assets	\$ 2,240,000	\$ 1,360,000	\$ (35,493,000)

- (1) Information is based on 2013 budget which was approved by trustees August 27-28, 2012.
- (2) Information is based on year-end audited financial statements.

GUIDESTONE FINANCIAL RESOURCES

	2013*	2012**	2011**
STATEMENT OF INCOME			
Operating Revenue	\$102,218,217	\$ 97,924,434	\$ 92,943,604
Net Investment Income			
Retirement Servicing	200,059	507,428	91,406
Health and Welfare	3,284,435	1,656,217	298,344
Financial Assistance	1,568,909	5,297,941	71,085
Operating Reserves	8,577,045	21,754,259	3,918,725
	13,630,448	29,215,845	4,237,390
TOTAL INCOME	115,848,665	127,140,279	97,180,994
ENTITY SUMMARY OPERATING BUDGET			
Retirement Servicing	55,019,670	52,078,485	47,716,536
Health and Welfare	30,654,906	27,707,000	23,669,830
Financial Assistance	1,173,456	1,100,668	991,486
TOTAL	<u>\$ 86,848,032</u>	<u>\$ 81,516,153</u>	<u>\$ 72,377,852</u>

^{*} Projected

^{**} Restated based on new allocation to Operating Reserves Fund.

GOLDEN O	GATE SEMINARY 2013-2014*	2012-2013*	2011-2012
STATEMENT OF INCOME	2013-2014	2012-2013	2011-2012
Educational and General:			
Student Tuition	\$ 3,818,000	\$ 3,200,000	\$ 2,879,000
Endowment and Investment	782,000	400,000	448,000
Cooperative Program	4,021,000	4,020,000	3,857,000
Other Gifts	1,112,000	1,780,000	4,651,000
Other Income	103,000	130,000	137,000
Total educational & general	9,836,000	9,530,000	11,972,000
Auxiliary enterprises	2,068,000	2,035,000	2,019,000
Total current & auxiliary revenue	11,904,000	11,565,000	13,991,000
Faculty & staff housing grant	0	0	0
TOTAL INCOME	<u>\$ 11,904,000</u>	<u>\$ 11,565,000</u>	<u>\$ 13,991,000</u>
CP as Percent of Total Income	34%	35%	33%
ENTITY SUMMARY OPERATING BUDGET	2013-2014	<u>2012-2013</u>	<u>2011-2011</u>
Instruction	\$ 4,883.000	\$ 4,755,000	\$ 4,215,000
Academic Support	360,000	350,000	331,000
Student Services	762,000	730,000	688,000
Institutional Support	2,444,000	2,070,000	1,991,000
Libraries	847,000	810,000	675,000
Plant Operations & Maintenance	1,237,000	1,210,000	1,090,000
SUBTOTAL	10,533,000	9,925,000	8,990,000
Auxiliary Enterprises	1,371,000	1,340,000	1,249,000
Transfers	0	0	0
SUBTOTAL	1,371,000	1,340,000	1,249,000
TOTAL EXPENSE BUDGET	<u>\$ 11,904,000</u>	<u>\$ 11,265,000</u>	<u>\$ 10,239,000</u>
* Projected.	ERN SEMINARY		
STATEMENT OF INCOME	2013-2014	2012-2013	2011-2012
Cooperative Program	\$ 3,884,910	\$ 4,186,355	\$ 3,884,910
Student Fees	5,272,085	4,136,320	4,789,733
Other Gifts	500,000	250,000	100,000
Auxiliary Enterprises	817,832	815,000	867,641
Other Income	810,129	54,500	117,500
TOTAL INCOME	\$ 11,284,956	\$ 9,442,175	\$ 9,759,784
CP as Percent of Total Income	34%	44%	40%
ENTITY SUMMARY OPERATING BUDGET	2013-2014	2012-2013	2011-2012
Instruction	\$ 4,211,741	\$ 4,233,926	\$ 4,445,252
Administrative and General	3,477,192	2,676,727	2,917,705
Student Services	824,875	740,546	682,069
Operations and Maintenance	1,025,449	970,253	1,110,018
Auxiliary Enterprises	406,380	448,203	407,316
Capital Expenses	891,863	-	-
Debt Retirement	447,456		
TOTAL EXPENSES	<u>\$ 11,284,956</u>	<u>\$ 9,069,655</u>	<u>\$ 9,562,360</u>

<u>\$ 22,967,716</u> <u>\$ 21,657,912</u>

Excutive Co.	minituee		133
NEW ORLEANS SEMINARY			
STATEMENT OF BUDGETED INCOME	2013-2014	2012-2013	2011-2012
Student Fees	\$ 8,843,409	\$ 8,103,739	\$ 7,606,723
Cooperative Program	7,283,716	7,344,942	7,792,804
Other Gifts	2,100,000	1,900,000	2,515,744
Endowment Income	875,000	825,000	1,337,067
Other Income	1,400,000	1,370,000	1,739,189
Auxiliary Income	2,074,000	2,074,000	2,102,567
TOTAL INCOME	<u>\$ 22,576,125</u>	<u>\$ 21,617,681</u>	<u>\$ 23,094,094</u>
CP as Percent of Total Income	32%	33%	33%
ENTITY SUMMARY OPERATING BUDGET	2013-2014	2012-2013	2011-2012
Academic	\$ 10,315,577	\$ 9,729,346	\$ 10,385,563
Administrative and General	3,333,346	3,102,533	2,825,500
Maintenance	2,015,000	1,990,000	1,950,000
SUBTOTAL EDUCATION AND GENERAL	15,663,923	14,821,879	15,161,063
Auxiliary Expenses	5,812,202	5,695,802	5,530,643
Student Aid	1,100,000	1,100,000	2,036,931
TOTAL	<u>\$ 22,576,125</u>	<u>\$ 21,617,681</u>	<u>\$ 22,728,637</u>
SOUTHEASTE	RN SEMINARY		
STATEMENT OF INCOME	2013-2014	<u>2012-2013</u>	2011-2012
Cooperative Program	\$ 7,917,504	\$ 7,664,016	\$ 7,547,688
Student Fees	10,223,496	9,457,660	8,607,744
Auxiliary Enterprises	4,400,880	4,282,284	4,017,204
Other Gifts	859,020	724,008	680,988
Investment Income	552,708	483,768	514,488
Miscellaneous	233,712	355,980	290,796
INCOME TOTALS	<u>\$ 24,187,320</u>	<u>\$ 22,967,716</u>	<u>\$ 21,657,912</u>
CP as Percent of Total Income	33%	34%	35%
ENTITY SUMMARY OPERATING BUDGET	<u>2013-2014</u>	<u>2012-2013</u>	<u>2011-2012</u>
Administrative & General	\$ 5,445,876	\$ 5,295,228	\$ 4,876,872
Auxiliary Expenses	4,190,928	3,972,576	3,761,028
Capital Expenditures	857,280	950,008	800,004
Instruction	9,985,128	9,053,772	8,652,564
Plant Operation	2,579,232	2,712,408	2,659,344
Student Services	1,128,876	983,724	908,100

\$ 24,187,320

TOTAL

SOUTHERN SEMINARY			
STATEMENT OF INCOME*	<u>2013-2014</u>	2012-2013	2011-2012
Educational and General:			
Tuition and Fees	\$ 17,884,220	\$ 17,518,591	\$ 15,637,692
Cooperative Program	8,971,000	8,971,001	8,971,000
Other Gifts	1,920,004	1,780,416	1,745,504
Endowment and Other Investment Income	3,580,950	3,132,824	3,019,678
Other Income	927,745	807,696	792,770
Total Educational and General	33,283,919	32,210,528	30,166,644
Auxiliary Enterprises	4,824,927	4,811,985	4,527,872
TOTAL INCOME	<u>\$ 38,108,846</u>	<u>\$ 37,022,513</u>	<u>\$ 34,694,516</u>
CP as percent of total income	23.50%	24.20%	25.90%
ENTITY SUMMARY OPERATING BUDGET*	2013-2014	2012-2013	2011-2012
Educational and General:			
Administrative and General	\$ 10,445,346	\$ 11,229,920	\$ 10,161,904
Instruction	11,173,241	10,976,649	10,801,147
Library	1,304,898	1,290,093	1,283,997
Student Financial Aid	1,131,831	992,671	973,545
Operation and Maintenance of Physical Plant	3,958,080	3,984,768	3,712,612
Total Educational and General	28,013,396	28,474,101	26,933,205
Auxiliary Enterprises	5,258,565	4,841,492	4,849,979
Debt Service and Capital Appropriations	4,836,885	3,706,920	2,911,332
TOTAL OPERATING EXPENSES	\$ 38,108,846	\$ 37,022,513	\$ 34,694,516

^{*} The amounts shown for 2013-2014 are estimates since the budget, at the time this report was prepared, had not been finalized or approved by the Southern Seminary Board of Trustees.

SOUTHWESTERN SEMINARY				
STATEMENT OF INCOME	<u>2013-2014</u>	<u>2012-2013</u>	<u>2011-2012</u>	
Education & General				
Cooperative Program	\$ 8,701,297	\$ 9,023,287	\$ 9,115,539	
Tuition and Fees	10,249,580	11,014,506	10,917,326	
Income from Investment Funds	3,875,641	4,061,665	4,126,140	
Gifts and Grants	1,000,000	1,970,291	1,631,628	
Other Operating Income	778,861	1,343,728	1,666,144	
Student Aid	2,955,000	2,955,000	2,955,000	
Total Educational & General	27,560,379	30,368,477	30,412,077	
Auxiliary Enterprises	8,324,516	18,493,804	7,440,404	
TOTAL INCOME	<u>\$ 35,884,895</u>	<u>\$ 48,862,281</u>	<u>\$ 37,852,481</u>	
CP as percent of Income	24.25%	18.47%	24.08%	
ENTITY SUMMARY OPERATING BUDGET	2013-2014	<u>2012-2013</u>	2011-2012	
Academic-Instruction and Support	\$ 13,883,349	\$ 16,763,247	\$ 15,704,684	
Student Services and Communications	2,647,447	2,927,694	2,507,466	
Student Aid	2,955,000	2,955,000	2,955,000	
General Administration	5,561,860	6,529,354	6,374,516	
Institutional Advancement	1,428,482	1,208,962	1,348,488	
Operation and Maintenance of Physical Plant	3,260,235	3,411,461	2,989,585	
Total Educational and General	29,736,373	33,795,718	31,879,739	
Auxiliary Enterprises	6,148,520	11,199,128	5,972,712	
TOTAL OPERATING EXPENSE	<u>\$ 35,884,893</u>	<u>\$ 44,994,846</u>	<u>\$ 37,852,451</u>	

Executive Committee		135		
THE ETHICS & RELIGIO	US LI	BERTY COM	MMISSION	
STATEMENT OF INCOME		2013-2014	<u>2012-2013</u>	2011-2012
Cooperative Program	\$	3,159,750	\$ 3,223,307	\$ 3,162,703
Designations/Other		27,300	27,240	27,100
Literature and Other Products		8,700	8,940	4,958
TOTAL INCOME	<u>\$</u>	3,195,750	<u>\$ 3,259,487</u>	<u>\$ 3,194,761</u>
CP as Percent of Total Income		98.87%	98.89%	99.00%
SUMMARY OF OPERATING BUDGET		2013-2014	<u>2012-2013</u>	<u>2011-2012</u>
Staff and Commission	\$	2,407,375	\$ 2,425,552	\$ 2,167,162
Business & Finance		155,575	156,775	139,607
Communication		573,100	617,460	504,628
Public Policy and Research	_	59,700	59,700	33,257
TOTAL	<u>\$</u>	3,195,750	<u>\$ 3,259,487</u>	<u>\$ 2,844,654</u>
HISTORICAL LIB	RARY	Y & ARCHIV	ES	
STATEMENT OF INCOME		2013-2014	<u>2012-2013</u>	2011-2012
Cooperative Program	\$	460,030	\$ 451,200	\$ 462,046
Interest		18,000	27,100	16,630
Microfilm		20,000	18,000	36,677
Designated & Miscellaneous		9,200	12,700	8,400
TOTAL INCOME	<u>\$</u>	507,230	<u>\$ 509,000</u>	<u>\$ 523,753</u>
CP as Percent of Total Income		91%	89%	89%
SUMMARY OF OPERATING BUDGET		<u>2013-2014</u>	<u>2012-2013</u>	<u>2011-2012</u>
Personnel	\$	376,500	\$ 376,000	\$ 379,852
Office Expenses/Equipment		56,400	57,600	71,416
Outreach/Promotion		5,500	6,000	8,233

14,000

18,000

9,800

4,030

2,000

507,230

21,000

0

15,000

16,500

12,000

20,000

3,900

2,000

\$ 509,000

19,434

18,656

7,571

21,167

1,281

3,057

530,667

0

Acquisitions

Special Projects

Advisory Board

Preservation/Microfilm

Information Services

Travel/Employee Development

TOTAL BUDGET/EXPENSES

Contingency/Miscellaneous

FINANCIAL STATEMENTS

OF THE ENTITIES OF THE SOUTHERN BAPTIST CONVENTION AND THE SOUTHERN BAPTIST CONVENTION OPERATING BUDGET

(Total Assets, Liabilities, and Receipts for 2012)

GUIDESTONE FINANCIAL RESOURCES OF THE SOUTHERN BAPTIST CONVENTION, as of December 31, 2012, UNAUDITED

Assets

Investment in Blended and Select Funds	\$ 10,378,000
Affiliated Companies	8,000,000
Notes receivable from participants	128,000,000
Other Assets	33,000,000
Total Assets	\$ 10,547,000
Liabilities and Net Assets	

Liabilities	\$ 45,000,000
Participant Accumulations	10,436,000
Restricted Insurance Reserves	66,000,000
Total Liabilities and Net Assets	\$ 10,547,000

In compliance with Article XIII B of the Southern Baptist Convention's Business and Financial Plan, along with the other financial data pertaining to GuideStone Financial Resources for the most recent fiscal year, the chair of GuideStone Financial Resources' board submitted a signed statement attesting that the board's officers confirm the existence of the conditions itemized in subparts 6a through 6c of that article. (See pages 27–28.)

ETHICS & RELIGIOUS LIBERTY COMMISSION, as of September 30, 2012

Assets	
Current Assets	\$ 2,353,375
Reserve Funds	75,987
Property and Equipment	337,246
Total Assets	\$ 2,766,608
Liabilities and Net Assets	
Current Liabilities	\$ 93,428
Post-retirement Benefit Liability	1,998,562
Unrestricted Net Assets	660,694
Temporarily Restricted	13,924

Total Liabilities and Net Assets

In compliance with Article XIII B of the Southern Baptist Convention's Business and Financial Plan, along with the other financial data pertaining to the Ethics & Religious Liberty Commission for the most recent fiscal year, the chair of the Ethics & Religious Liberty Commission's board submitted a signed statement attesting that the board's officers confirm the existence of the conditions itemized in subparts 6a through 6c of that article. (See pages 27–28.)

2.766,608

GOLDEN GATE BAPTIST THEOLOGICAL SEMINARY, as of July 31, 2012

Assets	
Current Assets	\$ 8,891,788
Investments	17,980.658
Property and Equipment	9,989,235
Total Assets	\$ 36,861,681
Liabilities and Net Assets	
Current Liabilities	\$ 1,074,653
Post-retirement Benefit Liability	5,758,838
Unrestricted Net Assets	9,576,945
Restricted Net Assets	20,451,245
Total Liabilities and Net Assets	\$ 36,861,681

In compliance with Article XIII B of the Southern Baptist Convention's Business and Financial Plan, along with the other financial data pertaining to Golden Gate Baptist Theological Seminary for the most recent fiscal year, the chair of Golden Gate Baptist Theological Seminary's board submitted a signed statement attesting that the board's officers confirm the existence of the conditions itemized in subparts 6a through 6c of that article. (See pages 27–28.)

LIFEWAY CHRISTIAN RESOURCES, as of September 30, 2012

Assets	
Current Assets	\$ 138,151,000
Reserve Funds	71,300,000
Property and Equipment	167,808,000
Other Noncurrent Assets	18,923,000
Total Assets	\$ 396,179,000
Liabilities and Net Assets	
Current Liabilities	\$ 55,082,000
Long-term Debt	4,603,000
Post-retirement Benefit Liability	242,647,000
Net Assets	93,847,000
Total Liabilities and Net Assets	\$ 396,179,000

In compliance with Article XIII B of the Southern Baptist Convention's Business and Financial Plan, along with the other financial data pertaining to LifeWay Christian Resources for the most recent fiscal year, the chair of LifeWay Christian Resource's board submitted a signed statement attesting that the board's officers confirm the existence of the conditions itemized in subparts 6a through 6c of that article. (See pages 27–28.)

MIDWESTERN BAPTIST THEOLOGICAL SEMINARY, INC., as of July 31, 2012

Assets	
Current Assets	\$ 2,212,546
Investments	4,592,972
Property and Equipment	17,631,866
Other Assets	341,893
Total Assets	\$ 24,779,277
Liabilities and Net Assets	
Current Liabilities	\$ 1,892,159
Unrestricted Net Assets	14,295,085
Restricted Net Assets	8,592,033
Total Liabilities and Net Assets	\$ 24,779,277

In compliance with Article XIII B of the Southern Baptist Convention's Business and Financial Plan, along with the other financial data pertaining to Midwestern Baptist Theological Seminary for the most recent fiscal year, the chair of Midwestern Baptist Theological Seminary's board submitted a signed statement attesting that the board's officers confirm the existence of the conditions itemized in subparts 6a through 6c of that article. (See pages 27–28.)

NEW ORLEANS BAPTIST THEOLOGICAL SEMINARY, as of July 31, 2012 Assets Current Assets 7,393,690 72,306,712 Investments Property and Equipment 17,146,037 **Total Assets** \$ 96,846,439 Liabilities and Net Assets \$ Current Liabilities 3,949,602 Unrestricted Net Assets 44,507,087 Restricted Net Assets 48,389,750 **Total Liabilities and Net Assets** 96,846,439

In compliance with Article XIII B of the Southern Baptist Convention's Business and Financial Plan, along with the other financial data pertaining to New Orleans Baptist Theological Seminary for the most recent fiscal year, the chair of New Orleans Baptist Theological Seminary's board submitted a signed statement attesting that the board's officers confirm the existence of the conditions itemized in subparts 6a through 6c of that article. (See pages 27–28.)

SOUTHERN BAPTIST CONVENTION OPERATING BUDGET, as of September 30, 2012

Assets	
Current Assets	\$ 10,221,831
Investments	9,168,746
Property and Equipment	3,499,746
Other Noncurrent Assets	3,289,582
Total Assets	\$ 22,890,323
Liabilities and Net Assets	
Liabilities and Net Assets Current Liabilities	\$ 6,710,671
	\$ 6,710,671 3,090,821
Current Liabilities	\$, ,
Current Liabilities Post-retirement Benefit Liability	\$ 3,090,821

In compliance with Article XIII B of the Southern Baptist Convention's Business and Financial Plan, along with the other financial data pertaining to the Southern Baptist Convention for the most recent fiscal year, the chair of the Southern Baptist Convention's Executive Committee submitted a signed statement attesting that the Executive Committee's officers confirm the existence of the conditions itemized in subparts 6a through 6c of that article. (See pages 27–28.)

SOUTHERN BAPTIST THEOLOGICAL SEMINARY, as of July 31, 2012

Assets	
Current Assets – Unrestricted	\$ 6,382,069
Current Assets – Restricted	15,619,123
Property and Equipment	58,154,690
Investments	71,639,565
Other assets	520,557
Total Assets	\$ 152,316,004
Liabilities and Net Assets	
Current Liabilities	\$ 13,280,933
Post-retirement Benefit Liability	3,703,068
Unrestricted Net Assets	52,721,058
Restricted Net Assets	82,610,945
Total Liabilities and Net Assets	\$ 152,316,004

In compliance with Article XIII B of the Southern Baptist Convention's Business and Financial Plan, along with the other financial data pertaining to the Southern Baptist Theological Seminary for the most recent fiscal year, the chair of the Southern Baptist Theological Seminary's board submitted a signed statement attesting that the board's officers confirm the existence of the conditions itemized in subparts 6a through 6c of that article. (See pages 27–28.)

SOUTHEASTERN BAPTIST THEOLOGICAL SEMINARY, as of July 31, 2012

Assets	
Current Assets	\$ 12,593,630
Investments	22,379,353
Property and Equipment	38,905,063
Total Assets	\$ 73,878,046
Liabilities and Net Assets	
Current Liabilities	\$ 6,610,643
Post-retirement Benefit Liability	9,511,254
Long-term Debt	6,775,000
Unrestricted Net Assets	29,115,704
Restricted Net Assets	25,865,445
Total Liabilities and Net Assets	\$ 73,878,046

In compliance with Article XIII B of the Southern Baptist Convention's Business and Financial Plan, along with the other financial data pertaining to Southeastern Baptist Theological Seminary for the most recent fiscal year, the chair of Southeastern Baptist Theological Seminary's board submitted a signed statement attesting that the board's officers confirm the existence of the conditions itemized in subparts 6a through 6c of that article. (See pages 27–28.)

$\textbf{SOUTHWESTERN BAPTIST THEOLOGICAL SEMINARY,} \ as \ of \ July \ 31, 2012$

Assets	
Current Assets	\$ 5,763,712
Investments	123,000,650
Property and Equipment	102,740,501
Other Assets	3,097,241
Total Assets	\$ 234,602,104
Liabilities and Net Assets	
Current Liabilities	\$ 19,932,135
Post-retirement Benefit Liability	982,656
Unrestricted Net Assets	102,411,801
Restricted Net Assets	111,275,512
Total Liabilities and Net Assets	\$ 234.602.104

In compliance with Article XIII B of the Southern Baptist Convention's Business and Financial Plan, along with the other financial data pertaining to Southwestern Baptist Theological Seminary for the most recent fiscal year, the chair of Southwestern Baptist Theological Seminary's board submitted a signed statement attesting that the board's officers confirm the existence of the conditions itemized in subparts 6a through 6c of that article. (See pages 27–28.)

INTERNATIONAL MISSION BOARD, as of December 31, 2012

Assets	
Current Assets - Unrestricted	\$ 95,317,000
Current Assets – Restricted	333,245,000
Property and Equipment	29,397,000
Other Assets	1,045,000
Total Assets	\$ 470,709,000
Liabilities and Net Assets	
Current Liabilities	\$ 48,291,000
Post-retirement Benefit Liability	229,888
Unrestricted Net Assets	91,078,000
Temporarily Restricted Net Assets	10,311,000
Permanently Restricted Net Assets	139,432,000
Total Liabilities and Net Assets	\$ 470,709,000

In compliance with Article XIII B of the Southern Baptist Convention's Business and Financial Plan, along with the other financial data pertaining to the International Mission Board for the most recent fiscal year, the chair of the International Mission Board's board submitted a signed statement attesting that the board's officers confirm the existence of the conditions itemized in subparts 6a through 6c of that article. (See pages 27–28.)

NORTH AMERICAN MISSION BOARD, as of September 30, 2012

Assets		
Current Assets	\$ 2	224,570,978
Investments	1	143,354,831
Property and Equipment		16,240,288
Other Assets		2,014,471
Total Assets	\$ 3	386,180,568
Liabilities and Net Assets		
Current Liabilities	\$	5,498,682
Post-retirement Benefit Liability	1	101,791,446
Unrestricted Net Assets	2	228,756,935
Restricted Net Assets		50,133,505
Total Liabilities and Net Assets	\$ 3	386,180,568

In compliance with Article XIII B of the Southern Baptist Convention's Business and Financial Plan, along with the other financial data pertaining to the North American Mission Board for the most recent fiscal year, the chair of the North American Mission Board's board submitted a signed statement attesting that the board's officers confirm the existence of the conditions itemized in subparts 6a through 6c of that article. (See pages 27–28.))

Summary of Compliance of Section XIII B6 of the Southern Baptist Convention's Business and Financial Plan

The statements of the chairs of each entity's board confirming that the officers of their board can attest to the matters prescribed by Section XIII B6 of the Business and Financial Plan have been received by the Executive Committee.

Contributions by State

Cooperative Program Allocation Budget Receipts, Southern Baptist Convention Executive Committee October 1, 2011 – September 30, 2012

Conventions	2011–2012	2010-2011	%Change
Alabama	\$ 17,719,982.12	\$ 18,102,416.48	(2.11)
Alaska	218,128.94	227,174.42	(3.98)
Arizona	797,812.71	805,381.76	(0.94)
Arkansas	8,711,108.91	8,608,795.23	1.19
California	2,007,708.90	2,029,144.44	(1.06)
Colorado	566,391.14	622,002.92	(8.94)
Dakota	44,359.90	45,235.80	(1.94)
D. C.	31,345.43	37,699.01	(16.85)
Florida	12,878,495.64	12,696,488.52	1.43
Georgia	18,871,247.07	17,316,108.33	8.98
Hawaii Pacific	369,933.14	379,587.08	(2.54)
Illinois	2,405,803.79	2,417,367.58	(0.48)
Indiana	848,306.45	937,892.69	(9.55)
Iowa	100,310.66	98,787.21	1.54
Kansas-Nebraska	631,663.47	606,866.86	4.09
Kentucky	9,850,198.26	8,520,432.23	15.61
Louisiana	7,713,828.80	8,265,432.62	(6.67)
Maryland-Delaware	1,811,301.88	1,786,370.32	1.40
Michigan	307,252.73	551,434.83	(44.28)
Minnesota-Wisconsin	69,122.26	60,227.72	14.77
Mississippi	11,465,331.64	11,510,624.14	(0.39)
Missouri	5,535,357.03	5,524,149.58	0.20
Montana	101,894.25	103,394.97	(1.45)
Nevada	202,783.28	263,274.87	(22.98)
New England	89,991.00	106,163.81	(15.23)
New Mexico	935,479.42	1,060,760.16	(11.81)
New York	207,515.77	221,045.89	(6.12)
North Carolina	10,392,319.24	10,460,352.42	(0.65)
Northwest	677,314.80	671,950.56	0.80
Ohio	1,767,759.78	1,721,278.96	2.70
Oklahoma	10,195,034.90	10,067,046.92	1.27
Pennsylvania-South Jersey	208,128.86	201,395.49	3.34
Puerto Rico/Virgin Islands	5,540.53	6,579.00	(15.78)
South Carolina	11,646,769.34	11,881,780.74	(1.98)
Tennessee	14,730,099.62	14,913,745.00	(1.23)
Texas - BGCT	11,392,056.83	12,362,618.99	(7.85)
Texas - SBTC	14,625,469.57	14,064,961.10	3.99
Utah - Idaho	169,635.70	176,238.73	(3.75)
Virginia - BGAV	1,730,678.85	1,934,385.13	(10.53)
Virginia - SBCV	4,009,262.52	4,374,842.04	(8.36)
West Virginia	454,948.84	482,306.14	(5.67)
Wyoming	142,806.69	162,295.73	(12.01)
Subtotal	<u>\$186,640,480.66</u>	<u>\$186,386,036.42</u>	0.14
Churches	\$ 4,826,616.19	\$ 5,075,886.46	(4.91)
Miscellaneous/Individual	211,897.43	416,722.28	(49.15)
Subtotal	\$ 5,038,513.62	\$ 5,492,608.74	(8.27)
Grand Total:	\$191,678,994.28	<u>\$191,878,645.16</u>	(0.10)

Executive Committee of the Southern Baptist Convention 2011–2012 Disbursements

	Cooperative Program Allocation Budget	% of CP	Designated	% of Design.	Total Gifts	% of Total
International Mission Board	\$ 96,268,287.16	50.22	\$131,642,860.23	69.02	\$227,911,147.39	59.60
North American Mission Board	43,683,642.77	22.79	58,038,246.28	30.43	\$101,721,889.05	26.60
Southwestern Seminary	9,357,128.51	4.88	40,238.03	0.05	\$ 9,397,366.54	2.46
Southern Seminary	9,227,968.83	4.81	62,038.15	0.03	\$ 9,290,006.98	2.43
New Orleans Seminary	7,873,450.68	4.11	23,860.56	0.01	\$ 7,897,311.24	2.07
Southeastern Seminary	7,694,689.41	4.01	27,840.11	0.01	\$ 7,722,529.52	2.02
Golden Gate Seminary	3,859,273.11	2.01	18,007.98	0.01	\$ 3,877,281.09	1.01
Midwestern Seminary	4,003,524.95	2.09	18,341.99	0.01	\$ 4,021,866.94	1.05
Historical Library and Archives	460,029.56	0.24	861.27	0.00	\$ 460,890.83	0.12
Ethics & Religious Liberty Comm	3,162,703.44	1.65	9,124.72	0.00	\$ 3,171,828.16	0.83
GuideStone Financial Resources	0.00	0.00	18,917.77	0.01	\$ 18,917.77	0.00
SBC Operating	\$ 6,088,295.86	3.18	\$ 844,603.19	0.44	\$ 6,932,899.05	1.81
Grand Totals	\$191,678,994.28	100.00	\$190,744,940.28	100.00	\$382,423,934.56	100.00

Direct Contributions from Churches Received by the Executive Committee for the Support of Southern Baptist Convention Causes 10/01/2011 – 09/30/2012

3 7		0/01/2011	07/50/2012	en.	
Name	City	Amount	Name	City	Amount
Alabama			Georgia		
Arley, First Baptist Church	Arley	\$24,156.55	A'Neway Baptist Church	Nashville	\$500.00
Brook, The	Madison	\$2,000.00	Burnt Hickory Baptist Church	Powder Springs	\$170,076.59
Christ Fellowship Baptist Church	Mobile	\$12,251.02	Cedarcrest Church	Acworth	\$2,289.00
Christ Fellowship Church	Birmingham	\$100.00	Crossroads Church	Douglasville	\$1,600.00
Church at Brook Hills, The	Birmingham		Dogwood Hills Baptist Charitable	Atlanta	\$6,336.48
Farmstead Baptist Church	Jasper	\$6,517.01	Harmony Community Church	Fort Valley	\$3,037.53
Grace Covenant Baptist Church	Arab	\$1,000.00	North Broad Baptist Church	Rome	\$48.93
Living Hope Church	Mobile	\$375.00	Northeast Baptist Church	Atlanta	\$2,232.75
Logos Baptist Church	Dothan	\$87,966.14	People's Full Gospel Baptist Churc	h Helena	\$100.00
Morningview Baptist Church	Montgomery	\$17,541.13	Redeemer Fellowship Church	Chestnut Mountain	\$500.00
Mount Calvary Baptist Church	Albertville	\$6,309.52	SouthCrest Baptist Church	Newnan	\$5,400.00
Providence Baptist Church	Huntsville	\$17,144.00	-		
Rainsville, First Baptist Church	Rainsville	\$28,167.00	Iowa		
Redeemer Church	Dothan	\$619.60	New Life Baptist Church	Davenport	\$1,150.26
Shiloh Baptist Church	Saraland	\$32,486.11	*	•	
The Vineyard	Mobile	\$500.00	Illinois		
,			Dow Southern Baptist Church	Dow	\$7,875.00
Arkansas			Holiday Shores Baptist Church	Edwardsville	\$8,318.77
Brinkley, First Baptist Church	Brinkley	\$15,000.00	Second Baptist Church	Mt. Vernon	\$11,138.37
Central City, 1st Sou. Bapt. Church		\$4,525.62	Second Baptist Church	Marion	\$19,994.34
Fort Smith, First Baptist Church	Fort Smith	\$36,307.50	Second Baptist Church	West Frankfort	\$13,500.00
Grace Baptist Church	Paragould	\$275.00	Second Baptist Charen	West Frankfort	\$15,500.00
Grace Life Church of Forrest City	Forrest City	\$2,345.00	Indiana		
Harvard Avenue Baptist Church	Siloam Springs	\$15,811.45	Barrington Ridge Baptist Church	Hobart	\$10,425.43
Immanuel Baptist Church	Springdale	\$1,200.00	Castleview Baptist Church	Indianapolis	\$500.00
Tumbling Shoals Baptist Church	Tumbling Shoals	\$4,155.55	Huntertown, First Baptist Church	Fort Wayne	\$316.92
Twin Lakes Baptist Church	Mountain Home	\$250.00	Huntertown, I not Bupust Church	Tort wayne	\$510.72
I win Lukes Baptist Charen	Wountain Home	\$250.00	Kansas		
Arizona			Blue Valley Baptist Church	Overland Park	\$87,241.57
Apollo Baptist Church	Glendale	\$15,537.65	Immanuel Baptist Church	Wichita	\$47,696.83
Catalina, First Baptist Church	Tucson	\$3,624.00	Lenexa Baptist Church	Lenexa	\$106,002.71
Church of the Cross	Peoria	\$100.00	West Haven Baptist Church	Tonganoxie	\$9,647.07
	Tucson	\$2,710.08	west Haven Baptist Church	Tonganoxie	\$9,047.07
Drexel Heights Baptist Church Tucson True Light Church	Tucson	\$2,710.08	Vantualis		
rueson True Light Church	Tucson	\$700.00	Kentucky	Baskett	\$3,301.73
G-116			Advance Baptist Church		
California Cornerstone Christian Church	El Dorado Hills	\$2,500.00	Auburndale Baptist Church Ballardsville Baptist Church	Louisville Crestwood	\$5,597.06 \$540.98
	Red Bluff	\$2,300.00		Louisville	
Red Bluff Community Church			Bashford Manor Baptist Church		\$3,891.25
Sandals Church of Temecula Valley		\$50.00	Blue Springs Baptist Church	Cadiz	\$13,341.38
Woodland United Fellowship	Woodland	\$8,452.41	Cedar Grove Baptist Church	Shepherdsville	\$7,183.26
61.1			Center Point Church	Lexington	\$11,700.00
Colorado	777 - D. I	0.50.245.00	Clifton Baptist Church	Louisville	\$61,381.00
Applewood Baptist Church	Wheat Ridge	\$58,346.00	Corinth Baptist Church	McQuady	\$1,416.64
Vista Grande Baptist Church	Colorado Springs	\$82,478.29	Crestwood Baptist Church	Crestwood	\$297.08
Westwoods Community Church	Lakewood	\$2,176.60	Crossing Community Church	Louisville	\$11,059.26
			Crossing, The	Hopkinsville	\$200.00
Connecticut		0.4.7.00	Crossroads Baptist Church	THE 1	#2 #00 00
New Creation Baptist Fellowship	Gales Ferry	\$45.00	of Elizabethtown	Elizabethtown	\$3,500.00
Primera Iglesia Bautista-Hartford	Hartford	\$249.96	Forks of Dix River Baptist Church	Lancaster	\$38,280.30
			Grace Tabernacle	Louisville	\$600.00
District of Columbia			Heritage Baptist Church	Owensboro	\$250.00
Capitol Hill Baptist Church	Washington	\$197,187.47	Immanuel Baptist Church	Louisville	\$2,350.00
			Kirksey Baptist Church	Kirksey	\$3,311.62
Florida	_		Laurel River Baptist Church	London	\$1,064.00
Heritage Baptist Church	Cantonment	\$13,119.06	Little Mount Baptist Church	Taylorsville	\$10,444.23
Park Avenue Baptist Church	Titusville	\$100.00	Mill Creek Baptist Church	Radcliff	\$329.00
Providence Village	Lake Butler	\$5,828.49	New Work Fellowship	Hopkinsville	\$6,000.00
St. Andrew Baptist Church	Panama City	\$44,453.85	Pilot Knob Baptist Church	Big Hill	\$390.44
Starke, First Baptist Church	Starke	\$2,373.00	River View Baptist Church	Coxs Creek	\$12,737.21
Taft, First Baptist Church	Orlando	\$141.31	Sharpe Missionary Baptist Church	Benton	\$21,279.76
Venice, First Baptist Church	Venice	\$42,102.00	Walnut Memorial Baptist Church	Owensboro	\$16,462.00
Village of Faith Baptist Church	Sumerfield	\$37,718.85			

Name	City	Amount	Name Mississippi	City	Amount
Louisiana Calvary Chapel of New Orleans	Metairie	\$1,700.00	Mississippi Carriage Hills Baptist Church	Southaven	\$55,749.72
Clifton Baptist Church	Franklinton	\$6,886.01	Durant, First Baptist Church	Durant	\$7,220.17
Crystal Springs Baptist Church	Anacoco	\$1,200.00	Fairhaven Baptist Church	Olive Branch	\$7,848.00
Good Hope Baptist Church	Anacoco	\$1,200.00	Glenfield Baptist Church	New Albany	\$21,506.25
Journey Christian Church	Metairie	\$1,000.00	Grace Baptist Church	Grenada	\$500.00
Old Anacoco Baptist Church	Leesville	\$6,420.00	Grace Bible Church of Oxford	Oxford	\$2,300.00
Pine Hill Baptist Church	Leesville	\$6,830.00	Immanuel Baptist Church	Vicksburg	\$30,108.05
River Valley Church	Bossier City	\$150.00	Mathiston, First Baptist Church	Mathiston	\$42,999.04
Rosepine, First Baptist Church	Rosepine	\$8,172.59	New Zion Baptist Church	Crystal Springs	\$12,827.09
Westside Baptist Church	Lake Charles	\$1,249.19	Southside Baptist Church	Vicksburg	\$250.00
			Vietnamese Baptist Church	Biloxi	\$20.00
Maryland	D 1: 11	60 225 22	West Ellisville Baptist Church	Ellisville	\$9,985.77
Beltsville, First Baptist Church Calvary Baptist Church	Beltsville Bel Air	\$9,335.32	North Carolina		
Cockeysville Baptist Church	Cockeysville	\$43,849.67 \$752.00	North Carolina Abundant Life Fellowship	Oxford	\$50.00
South Shore Baptist Church	Crownsville	\$12,007.16	Alexis Baptist Church	Alexis	\$24,114.42
South Shore Baptist Charen	Crownsvine	\$12,007.10	Altapass Baptist Church	Spruce Pine	\$11,686.00
Michigan			Anderson Creek Community Church	Spring Lake	\$988.85
Cornerstone Baptist Church	Roseville	\$1,800.00	Autryville Baptist Church	Autryville	\$3,645.61
Flushing, First Baptist Church	Flushing	\$420.00	Beaver Creek Baptist Church	Spruce Pine	\$2,539.59
			Beaverdam Baptist Church	Asheville	\$4,611.43
Missouri			Beulah Christian Baptist Church	Zebulon	\$518.64
Antioch Bible Baptist Church	Gladstone	\$6,000.00	Blue Creek Baptist Church	Jacksonville	\$3,905.33
Arnold, First Baptist	Arnold	\$35,024.25	Calvary's Cross Baptist Church	Rolesville	\$2,989.06
Blue Ridge Baptist Church	Independence	\$6,820.26	Central Baptist Church	Dunn	\$1,100.00
Community Baptist Chruch, SBC	Sikeston	\$3,746.00	Christ Baptist Church of Wilson	Wilson	\$4,200.00
Concord Baptist Church	Bates City	\$225.00	Christ Church Rolesville	Raleigh	\$280.00
Ellington, First Baptist Church	Ellington	\$10,000.00	Cornerstone Baptist Church	High Point	\$2,338.51
Farmington, 1st Baptist Church Fee Fee Baptist Church	Farmington Bridgeton	\$51,737.69 \$34,281.13	Denver Baptist Church Eller Memorial Baptist Church	Denver Greensboro	\$53,609.00 \$2,400.00
Frazier Baptist Church	Agency	\$11,253.00	Faith Baptist Church	Durham	\$7,352.62
Genesis Church	Eureka	\$5,838.74	Freedom Church	Lincolnton	\$2,000.00
Glenwood Baptist Church	Kansas City	\$720.00	Fuquay Springs Church	Fuquay Varina	\$100.00
Grace Community Fellowship	Shell Knob	\$840.00	Gethsemane Baptist Church	Fayetteville	\$987.20
Grace Point Baptist Church	Kansas City	\$3,557.67	Glorieta Baptist Church	Concord	\$6,481.00
Grant Avenue Baptist Church	Springfield	\$3,729.14	Hales Chapel Baptist Church	Zebulon	\$10,500.00
Highland View Baptist Church	St. Charles	\$7,378.85	Harvest Bible Chapel North Raleigh	Raleigh	\$1,975.00
Highlandville, 1st Baptist Church	Highlandville	\$1,519.90	Hillcrest Baptist Church	Kernersville	\$7,288.00
Hopewell Baptist Church	Cowgill	\$1,583.80	Horse Shoe Baptist Church	Horse Shoe	\$836.64
Karis Community Church	Columbia	\$1,155.64	Imago Dei Church	Raleigh	\$8,742.15
Lee's Summit, First Baptist Church		\$49,584.89	Lake Gaston Baptist Church	Littleton	\$10,000.00
LifePoint Church	Ozark	\$6,581.25	Lakehaven Community Church	Huntersville	\$1,500.00
Linden Baptist Church Lynwood Baptist Church	Kansas City Cape Girardeau	\$22,648.23 \$44,104.23	Lakewood Baptist Church Lighthouse Baptist Church	Kannapolis Webster	\$960.10 \$634.13
Maplewood Baptist Church	Maplewood	\$4,533.12	Lily Memorial Baptist Church	Shelby	\$2,970.02
New Life Fellowship	Anderson	\$840.00	Little River Baptist Church	Penrose	\$15,000.00
New Life Ministries	Kansas City	\$250.00	Merrimon Avenue Baptist Church	Asheville	\$43,240.00
Noland Road Baptist Church	Independence	\$33,376.87	Messiah Baptist Church	Wake Forest	\$250.00
Northgate Baptist Church	Kansas City	\$12,133.09	Millersville Baptist Church	Taylorsville	\$24,677.51
Northland Chinese Christian Churc	h Gladstone	\$600.00	Montwood Baptist Church	Roxboro	\$2,250.00
Orrick, First Baptist Church	Orrick	\$7,948.40	Mount Olive Baptist Church	Marshville	\$750.00
Providence Baptist Church	New Bloomfield	\$245.29	North Wake Baptist Church	Wake Forest	\$45,430.39
Rising Sun Baptist Church	Auxvasse	\$5,592.79	Oak View Baptist Church	High Point	\$10,000.00
Rock Falls Baptist Church	Excelsior Springs	\$16.18	Open Door Baptist Church	Raleigh	\$5,000.00
Rogersville, First Baptist Church	Rogersville	\$4,534.39	Parkview Baptist Church	Morehead City	\$16,929.96
Sherwood Bible Church	Kansas City	\$200.00	Parkwood Baptist Church	Durham	\$3,305.93
Southside Baptist Church	Aurora	\$1,007.00	Penders Chapel Missionary Baptist C		\$5,656.12
St. James, First Baptist Church	St. James	\$6,838.19	Potecasi Baptist Church	Potecasi	\$500.00
Stonebridge Church Valley View Baptist Church	Nixa	\$1,800.00	Providence Baptist Church	Raleigh	\$10,000.00
Windsor Baptist Church	Marionville Imperial	\$923.30 \$8,881.53	Rehoboth Baptist Church Restoration Church of Wake Forest	Waynesville Youngsville	\$8,477.00 \$1,865.70
Winkler Baptist Church	St. James	\$1,314.00	Richland Creek Community Church	Wake Forest	\$12,650.00
Whikier Buptist Church	ot. Junes	\$1,514.00	Rock Spring Baptist Church	Louisburg	\$9,189.50
			Rocky Knoll Baptist Church	Greensboro	\$19,754.42
			Sandy Creek Baptist Church	Liberty	\$3,278.30
			Smith Grove Baptist Church	Linwood	\$11,009.31
			Somerset Baptist Church	Roxboro	\$23,913.84
			South Durham Church	Durham	\$1,640.88
			Stedman Baptist Church	Stedman	\$19,713.05
			Summit Church,The	Durham	\$20,416.67
			Thompsonville Baptist Church	Reidsville	\$7,700.00
			Union Grove Baptist Church	Oak Ridge	\$600.00
			Union Grove Baptist Church Waco Baptist Church Wake Cross Roads Baptist Church	Oak Ridge Waco Raleigh	\$600.00 \$3,223.75 \$57,000.00

Name	City	Amount	Name	City	Amount
North Dakota New Life On Main Church.org	Harvey	\$4,396.00	Texas Alvarado, First Baptist Church	Alvarado	\$250.00
Riverwood Baptist Church	Bismarck	\$250.00		Beaumont	\$2,158.00
				Angleton	\$18,000.00
New Mexico			Arp Emmanuel Baptist Church	Arp	\$35,084.43
J Bar J Country Church, Inc.	Ruidoso	\$9,376.40	Austin Stone Community Church, The	Austin	\$1,200.00
				Antonio	\$240.00
Nevada	a	00.552.04	Baptist Church of the Redeemer	Stafford	\$7,130.00
Amazing Grace Southern Baptist		\$8,663.91		w Caney	\$16,994.34
Reno-Tahoe New Testament Chur		\$25.00	Bolton Street Baptist Church	Amarillo	\$12,987.00
Shadow Hills Church	Las Vegas Pahrump	\$17,500.00	Brazos Meadows Baptist Church Bridge Fellowship, The Su	Hewitt gar Land	\$4,400.00 \$19,500.00
South Valley Baptist Church	ramump	\$1,657.45		us Christi	\$19,300.00
New York				ownsville	\$8,650.00
Canaan Baptist Church	Corona	\$500.00	Buna, First Baptist Church	Buna	\$18,039.00
Clearview Baptist Church	Chester	\$150.00	Calvary Baptist Church	Kemp	\$4,676.45
		•		lederland	\$1,751.44
Ohio			Calvary Baptist Church	Talco	\$6,374.73
College Heights Baptist Church	Elyria	\$17,275.00	Calvary Baptist Church Pe	ort Arthur	\$4,484.25
Grace Community Church	Waverly	\$750.00	Calvary Baptist Church I	Beaumont	\$660,741.46
Rising Star Baptist Church	Youngstown	\$200.00	, 1	Cameron	\$4,196.65
			Carpenter's Way Baptist Church	Lufkin	\$42,709.50
Oklahoma	D1. 4	605.00		Carrollton	
Living Stones Church	Broken Arrow	\$95.00	Cedar Springs Baptist Church	Ore City	\$10,654.00
Mosaic Church Shawnee Bible Church	Oklahoma City	\$2,282.61 \$250.00		Ft. Worth Crandall	\$12,000.00
Soldier Creek Baptist Church	Shawnee Midwest City	\$7,832.01	Central Baptist Church Central Baptist Church	Cirbyville	\$38,754.09 \$18,319.15
Soldier Creek Baptist Church	windwest City	\$7,032.01		ppell Hill	\$7,591.18
Oregon				exarkana	\$500.00
Hinson Memorial Church	Portland	\$500.00		ort Worth	\$9,000.00
		********		Cleveland	\$17,882.58
Pennsylvania				e Colony	\$4,405.51
Compass Point Church	New Cumberland	\$1,443.71	Columbus, First Baptist Church	Columbus	\$15,400.94
Red Land Baptist Church	New Cumberland	\$7,825.00	Copperas Cove, First Baptist Church Coppe	ras Cove	\$22,952.06
Three Rivers Grace Church	Pittsburgh	\$2,800.00	Cornerstone Baptist Church	Terrell	\$400.00
			Cornerstone Baptist Church	Wylie	\$300.00
South Carolina		*******	Cornerstone Baptist Church	Hutto	\$2,100.00
East Cooper Baptist Church	Mount Pleasant	\$35,000.00	Cottonwood Creek Baptist Church	Allen	\$24,000.00
Fort Mill, First Baptist Church	Fort Mill Hartsville	\$82,793.12	Crosby, First Baptist Church	Crosby	\$109,146.33 \$7,101.01
Lakeview Baptist Church	Haitsville	\$7,928.35		Crosbyton ntgomery	\$5,890.72
South Dakota			Dalhart, First Baptist Church	Dalhart	\$40,361.67
Prairie Baptist Church	New Underwood	\$195.94		ew Caney	\$1,453.12
			Eastside Baptist Church	Baytown	\$1,522.20
Tennessee				enderson	\$504.00
Boone Trail Baptist Church	Gray	\$71,984.44	Emmanuel Baptist Church	Pittsburg	\$14,622.65
Broadmoor Baptist Church	Memphis	\$28,501.00	Estelline, First Baptist Church	Estelline	\$1,015.04
Crossway Baptist Church	Lenoir City	\$1,444.60	Fannin Terrace Baptist Church	Midland	\$65,000.00
Destination Church	Johnson City	\$150.00	Fellowship at the Ranch	Denton	\$1,637.68
Donelson Fellowship, The	Nashville	\$1,090.05		ntgomery	\$1,400.00
Foothills Baptist Church	Maryville	\$960.00		Arlington	\$89,603.72
Grace Community Church	Brentwood Johnson City	\$45,942.28		Beaumont	\$1,160.00 \$4,548.10
Heritage Baptist Church Hillsboro Baptist Church	Franklin	\$12,550.00 \$684.00	Frontier Baptist Church Bra Gateway Baptist Church	ckettville	\$1,500.00
Laurel Bank Baptist Church	Friendsville	\$7.055.20		Spring den Rose	\$38,821.77
Middle Valley Baptist Church	Hixson	\$743.18	, 1	ilen Rose	\$300.00
North Athens Baptist Church	Athens	\$4,332.26	Grace Reformed Baptist Church	Humble	\$1,200.00
North Johnson City Baptist Churc		\$2,420.00		Alvarado	\$150.00
Providence Baptist Church	Ooletewah	\$286.36	Groceville First Baptist Church	Conroe	\$6,645.51
Ridgeview Baptist Church	Cleveland	\$3,600.00	Hainesville Baptist Church	Mineola	\$2,200.00
Rome Baptist Church	Lebanon	\$3,658.95	Haslem, First Baptist Church	Joaquin	\$1,800.00
Second Baptist Church	Clinton	\$10,500.00	Heights Baptist Church	Alvin	\$62,772.69
Sevier Heights Baptist Church	Knoxville	\$250,318.90		ig Spring	\$24,521.96
Somerville, First Baptist Church	Somerville	\$1,081.50	Holly Springs Baptist Church	Jasper	\$8,656.03
Sylvan Park Free Will Baptist Ch		\$250.00		izon City	\$2,400.00
Tri-Cities Baptist Church	Gray	\$50,507.50		ort Worth	\$4,800.00
Viola Baptist Church	Columbia Langin City	\$308.64	Hyde Park Baptist Church	Austin	\$93,600.00
	Lenoir City	\$1,200.00	Iglesia Bautista La Hermosa Ne Irving, First Baptist Church	w Caney	\$480.00
West Broadway Baptist Church					
	Newport	\$500.00		Irving	
West Broadway Baptist Church		\$500.00	Jacinto City, First Baptist Jac	into City	\$8,661.82
West Broadway Baptist Church		\$500.00	Jacinto City, First Baptist Jac Joy Baptist Church	einto City Henrietta	\$8,661.82 \$259.36
West Broadway Baptist Church		\$500.00	Jacinto City, First Baptist Jac Joy Baptist Church Kerville, First Baptist Church	into City	\$60,154.08 \$8,661.82 \$259.36 \$9,435.32 \$20,647.00

	LAC	cutive Co
Name	City	Amount
Lake Fork Baptist Church	Alba	\$43,715.25
Lakeside City, First Baptist Church	Wichita Falls	\$1,136.29
Lakeview Baptist Church	Fort Worth	\$45,208.73
Lamar Baptist Church	Arlington	\$10,137.90
Lancewood Baptist Church	Lufkin	\$136.25
Lawler Baptist Church Live Oak First BC	Florence Live Oak	\$3,165.00 \$141.47
Lometa, First Baptist Church	Lometa	\$1,240.58
Loveview Baptist Church	Itasca	\$984.70
Mansfield, First Baptist Church	Mansfield	\$9,013.88
McNeil Baptist Church	Luling	\$11,245.38
Meadows Baptist Church Memorial Drive Baptist Church	Plano Houston	\$64,320.40 \$6,456.79
Midessa Height Baptist Church	Midland	\$1,526.60
Miller Heights Baptist Church	Belton	\$3,250.00
Morse, 1st Baptist Church	Morse	\$7,777.04
New Beginnings Baptist Church of I		
New Life Baptist Church	College Station	\$2,200.00
North Main Baptist Church	Liberty Austin	\$33,000.00 \$2,692.10
Oak Hill, First Baptist Church Oak Island Baptist Church	Anahuac	\$81.81
Oakwood Baptist Church	New Braunfels	\$24,999.96
Ore City, First Baptist Church	Ore City	\$17,431.96
Park Cities Baptist Church	Dallas	\$2,500.00
Parkway Baptist Church	McKinney	\$46,680.60
Patillo Baptist Church PaulAnn Baptist Church	Lipan San Angelo	\$2,467.67 \$40,282.40
Pearland, First Baptist Church	Pearland	\$340.18
Perrin, First Baptist Church	Perrin	\$4,424.06
Pine Drive Community Church	Dickinson	\$8,893.06
Pinecrest Baptist Church	Silsbee	\$27,850.78
Pittsburg, First Baptist Church	Pittsburg	\$30,983.16
Ponder, First Baptist Church Potosi Baptist Church	Ponder Abilene	\$17,967.10 \$3,043.42
Redeemer Church of Lubbock	Lubbock	\$1,800.00
Rhea's Mill Baptist Church	McKinney	\$1,500.00
Richards Baptist Church	Richards	\$8,999.51
Ridgemont Baptist Church	Abilene	\$4,588.00
Ridglea Baptist Church River Road Baptist Church	Fort Worth Austin	\$45,894.34 \$4,125.54
Rosston Baptist Church	Rosston	\$300.00
Rule, First Baptist Church	Rule	\$822.40
Runge, First Baptist Church	Runge	\$3,977.14
Rural Shade Baptist Church	Cleveland	\$1,298.00
Shady Acres, First Baptist Church Shepherd, First Baptist Church	Brazoria Shepherd	\$10,242.75 \$11,050.00
Shiloh Baptist Church	Thrall	\$2,915.42
South Oaks Baptist Church	Arlington	\$16,161.24
Southcrest Baptist Church	Lubbock	\$238,536.16
Speegleville Baptist Church	Waco	\$3,464.99
Stamford, First Baptist Church	Stamford Sunnyvale	\$3,271.52
Sunnyvale, First Baptist Church of Sunset Baptist Church	Mountain Home	\$1,550.00 \$901.00
Sweet Spirit Baptist Church	St. Hedwig	\$1,359.05
Tallowood Baptist Church	Houston	\$5,600.00
Temple Baptist Church	Gainesville	\$40,771.34
Temple Oaks Baptist Church	Houston	\$50.00
The Heights	San Angelo	\$4,966.37
Travis Avenue Baptist Church Trinity Baptist Church	Fort Worth Ft. Worth	\$27,046.18 \$17,152.05
Trinity Baptist Church	McAllen	\$1,534.45
Trinity Baptist Church	Smithville	\$6,806.45
Tuscola, First Baptist Church	Tuscola	\$12,632.30
View Baptist Church	Abilene	\$2,355.00
Way Baptist Church of Marshall, Th Weches Baptist Church	e Marshall Alto	\$3,300.00 \$4,147.10
Wedgwood Baptist Church	Fort Worth	\$113,267.42
West Mesquite Baptist Church	Mesquite	\$666.57
Wichita Falls, 1st Baptist Church	Wichita Falls	\$152,810.13
Willia Paint First Partit Church	Houston	\$16,593.50
Wills Point, First Baptist Church	Wills Point Winnsboro	\$1,907.11 \$33,168,20
Winnsboro First Baptist Church	vv IIIISUUFU	\$33,168.20

Name	City	Amount
Virginia		
Azalea Baptist Church	Norfolk	\$250.00
Franconia Baptist Church	Alexandria	\$12,870.60
Friendship Baptist Church	Drakes Branch	\$30,500.00
Piney Grove Baptist Church	Gretna	\$1,373.35
Sunset Hills Baptist Church	Alexandria	\$536.00
Woodland Heights Baptist Church	Richmond	\$120.00
Washington		
Trinity Baptist Church	Renton	\$2,600.00
Wisconsin		
Highland Crest Baptist Church	Green Bay	\$92,524.61
Total:	S	7,119,373.93

SOUTHERN BAPTIST FOUNDATION

901 Commerce Street, Suite 600, Nashville, Tennessee 37203

FRANK S. PAGE, Chairman WARREN PEEK, President

"Helping This Generation... Touch the Next Generation... For Christ"

These words express what those of us who work at the Southern Baptist Foundation believe is the purpose of the Foundation. Our strong commitment to this purpose is evident to our donors and is seen by our working relationships with other Southern Baptists. Furthermore, this purpose helps guide me and my decisions about serving others in my own life.

By partnering with the Southern Baptist Foundation, the world can be changed. Through the help of the Foundation, the gospel has been taken across the world, missionaries have been trained and encouraged, students have been educated to share the gospel, churches have been planted, disaster relief has been funded, and so much more.

The Southern Baptist Foundation was created in 1947 to help manage and distribute donations that strengthen Southern Baptist ministries. The Foundation enables individuals and families to accumulate and preserve wealth, shelter estates from paying more taxes than necessary, and to make both a temporal and eternal impact through generosity. The Foundation is committed to serve your vision, your mission, and your values as we follow the Great Commission. We are ready to assist in discerning God's purposes for the resources He has entrusted to you, providing counsel about the most effective planning techniques to achieve those goals, and to assist you in completion of those plans.

We desire every believer to have the opportunity to participate in quality estate planning as an act of stewardship. Our desire is that the resources and the services offered may be of use to all Christians, bring glory to our Lord, and result in the advancement of His kingdom. Imagine the impact if God's people developed plans that resulted in releasing billions of dollars to kingdom work in the next generation. That goal is absolutely within reach, and that is the vision of My Legacy of Faith. By visiting the website www.mylegacyoffaith.org, one can access a variety of materials and information. It covers a spectrum of topics—from the plan of salvation, to a biblical basis for giving, to databases of stewardship sermons.

This report provides ample evidence that the Southern Baptist Foundation has been graced with yet another solid year. For the year ending September 30, 2012, the Southern Baptist Foundation's assets that God has entrusted us increased 5.6%, from \$178 to \$186 million. In addition to this increase, the Foundation distributed more than \$36 million to further His kingdom. In 2012, the Foundation hired a new investment consultant to review our procedures and our investment performance. Based on their investigation, several changes were made. The Foundation streamlined our operations by reducing our six custodians to one master custodian and outsourcing our income fund to outside managers. The changes that were implemented proved to be very beneficial and made the Foundation more efficient. Our Income Fund finished the year at 6.02%, and our Flexible Income Fund earned 8.02%, compared to a benchmark of 3.89% and 4.82%, respectively.

Our vision is for a transformed world as the consequence of believers integrating biblical stewardship into their financial lives. Only Jesus Christ can transform the world one heart at a time. Thank you for your confidence shown to us each day. We pledge to continue to seek His wisdom as we make decisions regarding the investments and management of the assets you have placed with us.

General Boards

Ninety-Fifth Annual Report

GUIDESTONE FINANCIAL RESOURCES

2401 Cedar Springs Road, Dallas, Texas 75201-1498

TIM WILKES, Chairman O.S. HAWKINS, President and Chief Executive Officer

Introduction

"The Year of Engagement" was the theme that guided our work during 2012 as our staff seized opportunities to engage the vision of our long-range strategic plan, GuideStone 100, on behalf of our participants.

Since 1918 Mission:Dignity has been, and today remains, the heart of GuideStone. In 2012, Mission:Dignity recorded 1,577 churches celebrating Mission:Dignity Sunday on June 24 – more than double the number of churches that participated in 2011. Almost 200,000 bulletin inserts were placed in the hands of congregations nationwide. While those numbers are impressive, GuideStone remains committed to further expanding our ministry to the almost 2,000 ministers and their widows who we are privileged to serve through this vitally important ministry.

In the face of the world's large-scale debt and economic problems, investment markets surprised on the upside with an exceptional year in 2012. Non-U.S. markets led stocks higher while U.S. stocks posted similar returns as interest rates continued to fall. We believe well-diversified portfolios will continue to serve investors well, so long as investors can maintain a steady hand and a long-term perspective on risk-taking.

All 27 GuideStone funds posted positive returns in 2012, led by the Equity Select Funds and certain bond funds concentrated in corporate debt securities. GuideStone Funds continues to receive industry recognition for their performance compared to mutual fund peers. Among those rewards was the prestigious Lipper Award for Best Overall Small Fund Group. In measuring the competitiveness of the GuideStone Funds mutual funds as a whole, industry ratings firm fi360 reported results at year end showing GuideStone ranked No. 8 out of 226 (fourth percentile), better than 96% of all mutual fund families. The latest fund rankings can be viewed by going to www.GuideStoneFunds.org and clicking on Fund Ratings and Rankings. As always, past performance is no guarantee of future results.

The capstone initiative in GuideStone's long-range strategic plan, GuideStone 100, is its Like-Minded Initiative. Under this initiative GuideStone is requesting a change in its ministry assignment that would allow it to offer investment and insurance products to like-minded investors and individuals with an emphasis on those who belong to Southern Baptist and other evangelical churches. Following approval by GuideStone trustees in July of 2012 and with the support of the SBC Executive Committee in its February 18-19th meeting this year, GuideStone's request is on the agenda for this year's annual meeting of the SBC in Houston. This initiative, if approved, will benefit GuideStone's current participants, GuideStone's Mission:Dignity program, and possibly provide future support for Southern Baptist mission causes on both state and national levels.

The Supreme Court decision in June 2012, followed by President Obama's re-election in November, has paved the way for full implementation of the President's healthcare reform legislation. Because this legislation did not address church health plans, GuideStone has joined with other denominational benefit boards across the country in aggressively pursuing

assistance for church plan participants. GuideStone is actively engaged in efforts to develop comprehensive protections for religious employers related to sanctity of life and other matters of religious liberty. GuideStone is closely monitoring lawsuits filed by religious organizations – including some within our own Baptist family – challenging various provisions of the law. We fully support these lawsuits and share the foundational commitment to safeguard religious liberty. Notwithstanding the uncertainty created by healthcare reform, GuideStone remains committed to its ministry of providing healthcare plans uniquely designed for ministers and others serving churches and ministry organizations.

During 2012, GuideStone worked diligently to serve the pastor at the crossroads with new products and services meant to add to our goal of being a lifelong partner with our participants in enhancing their financial security.

As such, enhancements to the retirement portion of GuideStone's website were launched in early 2012. The new framework will be leveraged for targeted promotions, improved web traffic, and increased online transactions. A module was added to the *My*GuideStone participant dashboard to illustrate a participant's estimated future retirement income and account value based on current accumulations, contributions, and various return factors.

GuideStone also launched a new functionality in 2012 that allows participants and eligible family members to open personal investment accounts and Individual Retirement Accounts (IRAs) online. Since the launch of the initial phase, almost 44% of new retail investment accounts were opened using the new online account setup functionality.

In 2012 GuideStone introduced a significant change in its insurance program. GuideStone entered into an alliance with Brotherhood Mutual Insurance Company (BMIC) to endorse them as the nationwide Property and Casualty insurance provider for Southern Baptists. GuideStone Agency Services, the distribution arm of the P&C program, was also appointed by Brotherhood Mutual as its exclusive agent to serve churches and ministries in Texas and Alabama. The book of business at year-end was \$5.2 million with 300 churches and ministries served, an increase of nearly 70% from 2011 to 2012.

During 2012 GuideStone's Enterprise Risk Management program continued to evolve and grow with participation by executive management in key training events. Likewise, GuideStone's Business Recovery Program is focused on restoring essential internal and customer-facing services in the event of a disaster or other business interruption. Several testing cycles were undertaken to enhance GuideStone's ability to respond in the event a real disaster ever strikes.

Coming off the heels of a successful 2012 – highlighted by the Lipper Award our GuideStone Funds family received, successes in investment returns, new insured lives and other achieved goals – we are mindful of the exciting opportunities we face in 2013. As we look back at 2012, it is with gratitude to the Lord for His blessings, and as we enter 2013, we are full of optimism for the future.

You should carefully consider the investment objectives, risks, charges and expenses of the GuideStone Funds before investing. A prospectus with this and other information about the Funds may be obtained by calling 1-888-98-GUIDE (1-888-984-8433) or download one at www.GuideStone.org. It should be read carefully before investing.

GuideStone Funds shares are distributed by BNY Mellon Distributors Inc., not an advisor affiliate.

Program Report

The Program of Management of Retirement Accounts

The Program of Management of Retirement Accounts has as its objective making available age retirement plans for all ministers and all other full-time Southern Baptist denominational workers. The objective is accomplished through a combination of plans.

Following is the statistical report of the retirement plans as of December 31, 2012.

Church Retirement Plan. – Participation in the Church Retirement Plan continued strong in 2012. At year end there were 20,272 active churches with a total of 51,794 active member participants.

403(b)(9) Retirement Plan. – A total of 366 agencies and institutions provides retirement plans for their employees. A total of 37,480 employees comprises active participation in these agencies' plans.

Ministers and Chaplains Plan. – The Ministers and Chaplains Plan enrolled 47 during the year.

Qualified Plans. – GuideStone Financial Resources provides IRC 401(a) qualified plans as an alternative for use by Southern Baptist Convention organizations when IRC 403(b) approaches do not meet their needs. This includes 401(a) defined benefit and 401(k) defined contribution plans. At the end of the year, there were seven qualified plans being serviced, covering 359 participants who had a contribution in 2012.

Voluntary Retirement Plan. – The Voluntary Retirement Plan records 996 participants with an account balance at the close of 2012.

Benefits Paid to Annuitants

The heart of the ministry is the recipients. Annuity benefits were paid to 31,364 participants/beneficiaries in 2012. Installment payments were paid to 5,697 participants.

The Program of Ministers' Financial Assistance

Since 1918 GuideStone has been on a mission to help retired ministers, denominational workers, their spouses, and widows live with dignity in their declining years. The Mission:Dignity ministry is at the heart of that endeavor. Approximately 60% of Mission:Dignity recipients are widows of pastors, and one in four is over the age of 85.

Individuals who meet guidelines for income, assets, and 10 or more years of paid Southern Baptist service are eligible for \$200 per month, if single, or \$265 per month, if married. Applicants who meet the additional guidelines of poverty-level income and 30 or more years of ministerial service are eligible for \$400 per month, if single, or \$530 per month, if married.

There were 1,884 individuals or couples receiving financial assistance grants at year end. This total compares to 1,956 receiving financial assistance at the end of 2011.

One-time emergency grants were granted to 54 persons.

A total of \$6,141,425 was paid out in financial assistance in 2012, compared to \$6,279,446 in 2011.

Donations from churches and individuals provide the funding for the Mission:Dignity program. Fully 100% of direct annual gifts received by GuideStone Financial Resources is used to provide financial assistance to retirees in need and is not utilized for any of GuideStone's operating expenses or overhead.

The Program of Insurance Plans and Related Services

GuideStone Financial Resources administers an insurance program that includes life, long-term disability, personal accident, accidental death and dismemberment, and medical coverage for employees of churches and agencies and products for trustees and seminary students.

The following is the statistical report of the insurance plans.

- Life claims paid totaled \$14,023,982.
- Disability claims paid totaled \$637,699.
- Medical claims paid totaled \$150,671,364.
- Retail and mail order prescription drug claims paid totaled \$42,950,517.

Personal Plans (PSP):

Personal Plans Employee Term Life Plans. – A total of 19,871 members actively participated on December 31, 2012, a decrease of 791 since the same time last year. The volume of insurance in force amounted to \$1,944,753,200.

Personal Plans Disability Plans. – A total of 1,363 members participated in the Short-Term Disability Plans, and 6,829 members participated in the Long-Term Disability Plans.

Personal Plans Medical Plans. – Members covered totaled 12,888, a decrease of 895 since the same time last year.

Premium Waiver. – The Personal Plans employee life plans had 288 members with a volume of \$15,421,000.

Personal Plans Personal Accident Plan. – Members covered totaled 3,612. The volume of coverage in force totaled \$478,145,000.

Personal Plans Accidental Death and Dismemberment. – Members covered totaled 9,259. The volume of coverage in force totaled \$1,122,050,000.

Personal Plans Dental. - Members covered totaled 9,872.

Group Plans:

Group Plans Employee Life Plans. – A total of 30,535 members in 537 agencies or large churches were covered on December 31, 2012, an increase of 631 since the same time last year. Volume of insurance in force amounted to \$2,438,648,665.

Group Plans Medical Plans. - A total of 13,681 members in 455 agencies or large churches were covered.

Group Plans Dental Plan. – A total of 6,808 members in 340 agencies or large churches were covered in a dental plan.

Group Plans Disability Plan. – A total of 1,189 members in 83 agencies participated in the Short-Term Disability Plans, and 12,102 members in 423 agencies participated in the Long-Term Disability Plans.

Group Plans Personal Accident Plan. – A total of 5,117 employees in 268 agencies or large churches were billed. The volume of insurance in force amounted to \$703,575,000.

Group Plans Accidental Death and Dismemberment Plan. – A total of 6,586 employees in 207 agencies or large churches were covered. The volume of insurance amounted to \$542,059,000.

Business Travel Accident. – A total of 3,083 executives, trustees, and directors in 91 agencies were protected. The volume of insurance in force amounted to \$358,350,000.

Premium Waiver. – The Group Plans employee life plans had 273 members with a volume of \$13,311,000.

Property and Casualty Insurance Program

The GuideStone Property and Casualty Program provides broad property and casualty coverages for eligible Southern Baptist churches and entities. Those coverages include property and liability, worker's compensation, commercial auto, and foreign missions and travel. An important aspect of the program is providing ministry protection education and resources for churches and ministries. The related distribution affiliate, GuideStone Agency Services, now serves 300 clients with a premium volume of approximately \$5.2 million at the end of 2012. In 2012, GuideStone Agency Services entered into an alliance with Brotherhood Mutual Insurance Company to become their exclusive agent serving Texas and Alabama. GuideStone Property & Casualty endorses Brotherhood Mutual as the property and casualty provider of choice for GuideStone's participant churches and ministries.

Matters Referred by the Convention

During the annual meeting of the Southern Baptist Convention in New Orleans, Louisiana, June 19–20, 2012, the Convention referred no items to GuideStone Financial Resources for consideration, action, and report.

One Hundred Sixty-Eighth Annual Report

INTERNATIONAL MISSION BOARD

P.O. Box 6767 (3806 Monument Avenue), Richmond, Virginia 23230

DAVID F. UTH, Chairman THOMAS D. ELLIFF, President

Introduction

International Mission Board is grateful to Southern Baptists for their support through the Cooperative Program and the Lottie Moon Offering for International Missions. Through IMB and approximately 4,900 missionaries sent out by their churches, Southern Baptists are faithfully sharing the gospel in virtually every corner of the world.

Fiscal realities, such as level or declining giving through the Cooperative Program over the past decade, have caused IMB to seriously curtail the number of missionaries sent around the world. This is disturbing in light of both the 6.7 billion outside the borders of the United States who desperately need the gospel, and the multiplied hundreds of individuals more eager than ever to respond to God's call to missions.

Currently, though the largest evangelical missions agency of its nature, less than three one-hundredths of one percent of the SBC population is deployed through IMB, a sad reality for which God most certainly will hold us accountable. IMB urges Southern Baptists to rise to the challenge in this hour of greatest need for the gospel. Rather than retrenching, we call upon our churches to run toward the Goliath of this world's massive lostness through strong participation in both the Cooperative Program and Lottie Moon Offerings for World Missions.

In light of current realities, IMB is taking deliberate steps to maintain its missions "footprint," though now unable to facilitate the sending and support of a mission force commensurate to the challenge. IMB is employing significant components, such as:

- "Embrace" (an invitation for SBC churches and entities to join in reaching the world's unengaged and unreached people groups).
- Ready Reserves (focused on the utilization of previously employed personnel in strategic areas).
- Global Strategic Mobilization (training and strategic deployment for SBC businesses and professionals).
- Global Connect (a strategic initiative under review through which IMB can both train and supervise individuals in conjunction with hands-on local church involvement).
- Internationalization of Missions (utilizing IMB's broad experience and training skills to assist other national Baptists and GCC Partners in effective mission endeavors).

This year, IMB trustees have endorsed the establishment of a School of Prayer for All Nations, a determined effort to train and mobilize Southern Baptists and their churches in the practice of intercessory prayer. Utilizing the campus of our International Learning Center, we will provide the best in preparation, training, and practice in the fulfillment of the first command of missions to "pray to the Lord of the harvest." This component will focus on the great need of spiritual awakening in our nation, and the resulting mission impetus which invariably accompanies such an awakening.

It is with heartfelt gratitude that we enter our report for this year's annual meeting of the Southern Baptist Convention. With that expression of gratitude, we also call upon Southern Baptists, their churches, and state conventions to rise to the challenge, responding to God's call to missions in this, the world's greatest hour of need.

Reports of Ministries

Ministry Statement: Assist churches by evangelizing persons, planting Baptist churches, and nurturing church planting movements among all people groups outside the United States and Canada; and, provide specialized, defined and agreed upon assistance to the North American Mission Board in assisting churches to reach unreached and underserved people groups within the United States and Canada.

There remain a total of 2,125 people groups with a population of greater than 100,000 who are still unreached. Over 500 of these large people groups remain unengaged, and more than 3,000 people groups of all sizes remain unengaged. This means that no one is working to evangelize and plant reproducing churches among them.

During 2011, 1,430,627 people were reported as hearing a gospel witness from IMB missionaries and those with whom they are directly working. Of these, 882,242 were reported as having an opportunity to respond to Christ; 226,524 of those were reported as being classified as seekers. We rejoice that 337,385 were reported as new believers, and 266,451 of those were reported as being baptized.

In addition, 10,312 groups intending to become churches were reported as meeting; and, 24,073 new churches were reported.

As of the end of 2011, 355,532 people were reported as meeting in ongoing Bible studies; 26,358 people were reported as being personally mentored; 21,797 men were reported as receiving practical pastoral training; 51,547 people were reported as receiving training to start new churches; and 4,311 people were reported as receiving advanced theological education.

Ministry Statement: Assist churches in sending and supporting Southern Baptist missionaries and volunteers by enlisting, equipping, and enabling them to fulfill their calling.

Three hundred (300) new long-term personnel have been appointed during 2012, along with the approval of 291 new short-term personnel.

Strategic selection and deployment of new personnel is operating very well, enabling us to place new personnel in the most strategic assignments around the world, with continuing emphasis on unreached peoples.

We are continuing to make Southern Baptists aware of opportunities for mission service, and seek to enable those who are most qualified and most suitable for strategic needs around the world to be placed in those places of service.

Ministry Statement: Assist churches and partners to mobilize Southern Baptists to be involved in international missions through praying, giving, and going.

The Embrace initiative was launched at the 2011 Southern Baptist Convention. Churches have been invited to embrace one of the 3,800 UUPGs and lead in sharing the gospel and starting churches among that unreached, unengaged people group. In addition, many churches have continued their work in strategic partnerships with field teams to reach the unreached. Numerous equipping conferences and training events have been held throughout the United States to equip and empower churches to be strategically involved. Missional church strategists continue to walk alongside churches as they fulfill their Acts 1:8 strategies. Resources to match a church's mindset and missional vision are provided.

The Lottie Moon Christmas Offering goal was \$175,000,000, and the amount received was \$146,828,116. Receipts through Cooperative Program were also less than the budgeted amount. IMB continues to promote giving through the Cooperative Program and the Lottie Moon

Christmas Offering in a variety of ways. Missionaries express appreciation and encourage churches to continue to support international missions through the Cooperative Program and the Lottie Moon Christmas Offering. The promotion done by pastors is often the most effective, leading their churches to be strategically involved and give sacrificially to reach a lost world. IMB assists in making personal connections and providing resources that can be used by pastors and mission leaders as they challenge their members.

A growing number of churches are strategically involved with many sending short-term mission teams to work alongside field personnel or initiate work among an unreached, unengaged people group. Trustees approved a pilot project for Great Commission Global Connect (GC2) personnel. Churches, working strategically with field leadership, develop a strategy for reaching an UPG or UUPG and, as an outgrowth of that strategy, enter into a partnership with IMB to send and support personnel.

The number of new long-term personnel and the number of new 2- 3-year personnel sent and supported by IMB continues to be limited by finances. Global Strategic Mobilization (GSM) is a new IMB initiative that will offer business leaders and their organizations training and equipping to be active, effective sowers of the seed of the gospel across the world. The GSM initiative is an acknowledgement of the first-century practice of believers carrying the gospel along Roman roads of commerce. Through the addition of this component, missionaries and business leaders will work together toward the vision of a multitude from every language, people, tribe, and nation knowing and worshiping our Lord Jesus Christ.

Ministry Statement: Assist churches in fulfilling their international missions task by developing global strategies, including human needs based ministries, and providing leadership, administrative support, and financial accountability for implementation of these strategies.

Transition to new presidential leadership has been completed very successfully, and the entire IMB is focused on the vision of a multitude from every language, people, tribe, and nation knowing and worshiping our Lord Jesus Christ.

Leadership training opportunities are being increased and more thoroughly integrated throughout the organization, at the same time that accountability processes are being adjusted for maximum effectiveness and efficiency.

Morale and focus on the vision is at a high level, and every element of the organization is seeking to work together for greater advance.

IMB's human needs operations administered 439 relief and development projects in 65 countries. People were helped in more than 3,400 communities through development projects, and another 1,320 communities were touched by disaster relief projects.

These IMB ministries helped more than 1.5 million people with basic life essentials. Food assistance was received by 500,000, and 400,000 received help with their water needs. These projects also provided 67,300 people with training in the areas of agriculture, health care, community development, literacy and job skills. They implemented water systems in 300 communities, giving over 200,000 access to clean and safe sources of drinking water.

Matters Referred by the Convention

During the annual meeting of the Southern Baptist Convention in New Orleans, Louisiana, June 19–20, 2012, the Convention referred no items to the International Mission Board for consideration, action, and report.

2012 ANNUAL STATISTICAL REPORT

Global Summary reflecting work in 2011, reported during 2012

International Mission Board	2012
Churches	199,162
New churches	24,073
Total outreach groups	10,312
New outreach groups	5,204
Unsaved who heard a gospel witness	1,430,627
New believers	337,385
Baptisms	266,451
Active baptized church membership	2,578,919
Students in ongoing Bible study	355,532
Believers being personally mentored	26,358
In practical pastoral training	21,797
In training to start new churches	51,547
In advanced theological education	4,311

The International Mission Board's Annual Statistical Report (ASR) contains the most accurate information for the stated reporting period available at the time of publication. Figures reported are for work related to IMB personnel only, and no longer include reports from partner conventions and unions.

After publication, the board's Global Research Department continues to process both new and revised reports as field personnel continually strive to provide the most accurate picture of the board's work and influence during the given reporting period. Field offices may submit new or revised reports for a variety of reasons: typographical errors in the original report, newly received or corrected information, clarification of reporting categories, etc.

After publication of the ASR, all analyses utilize the most current data for the reporting period available at that time (including all new and revised reports submitted since the ASR's publication). Thus, subsequent ASRs will reflect corrected data and may differ from previously published reports.

For current data regarding a given reporting period, including the latest revisions, contact the Global Research Information Center (GRIC@imb.org).

LIFEWAY CHRISTIAN RESOURCES

One LifeWay Plaza, Nashville, Tennessee 37234 ADAM GREENWAY, Chairman THOM S. RAINER, President and CEO

Introduction

At LifeWay Christian Resources, we are constantly alert to expanding opportunities that present ways to help spiritually transform people and cultures by offering biblical solutions for life.

Our vision statement is: As God works through us ... We will help individuals and churches by providing biblical solutions for life.

We have five priority commitments that guide our efforts as we seek God to work in and through everything we do:

- A commitment to being a ministry-first organization.
- A commitment to biblical depth.
- A commitment to relevance.
- A commitment to the Great Commission.
- · A commitment to building strong relationships.

LifeWay Christian Resources has never received Cooperative Program funds from the Southern Baptist Convention, but is self-supporting. LifeWay invests a significant amount in Southern Baptist missions and ministries worldwide.

Through published resources, consultants, technology, improved and enlarged ways to deliver resources and hands-on ministry, we proclaim that Christ is the Way, the Truth, and the Life.

Jesus told him, "I am the way, the truth, and the life. No one comes to the Father except through Me." (John 14:6, HCSB)

Ministry Report, LifeWay Church Resources

Assist Churches in the Development of Church Ministries

Sunday School

Significant Goals and Accomplishments – Sunday School ministry continues to focus on helping churches advance the Sunday School movement, especially in Southern Baptist churches. Most SBC churches continue to view Sunday School strategically as the second step in a disciple-making process that begins with worship. Groups or classes for all ages are typically offered on or near the church campus immediately before and/or after the primary weekend worship experience. Some churches are accomplishing this step through groups that meet during the week away from the church building.

A growing number are operating a hybrid program, offering weekend groups on campus and/or weekday groups on or off campus. Whatever the occasion or location, if these groups subscribe to the basic principles of Sunday School, they can be considered its functional equivalent, whatever the program is called. Many churches utilize a different name for the ministry of Sunday School.

Each week in the average Southern Baptist church, an estimated two of every three worship attendees will also attend Sunday School or its functional equivalent by another name. Approximately 400,000 Sunday School classes assemble in Southern Baptist churches each week, with about 9-10 persons present, on average, per class.

In 2012, LifeWay published *Missionary Sunday School: One Mission, His Story, Every Person,* written by David Francis, director of Sunday School. It was available as a purchasable booklet and as a free download as a PDF from LifeWay.com/DavidFrancis. This resource included teaching plans, PowerPoint® presentations, and other downloads for Sunday School leaders of every age group. Free downloads of the book were also available for iPad users through the iTunes store.

Seven previous books and associated training helps remain available at LifeWay.com/DavidFrancis, as well as numerous articles typically viewed thousands of times. In 2012, there were 1.2 million page views at LifeWay.com associated with the term "Sunday School," including articles, resources, and products.

Almost 70,000 page views were for EXTRA! helps. The popular EXTRA! supplements include up-to-date additions to printed lessons. Supplemental ideas and activities are posted about two weeks prior to the suggested use date of the lesson.

A new line of Bible study curriculum materials, The Gospel Project, was launched fall 2012. The response from churches was incredibly positive. The Gospel Project for Kids takes children on a three-year chronological journey through the Bible, showing how individual stories are part of God's ultimate plan of redemption through Christ. Both The Gospel Project for Students and The Gospel Project for Adults take group members through the basics of biblical theology while focusing on the grand narrative of Scripture and the calling to live on mission for the Kingdom of Christ. Visit LifeWay.com and search "The Gospel Project" for more information.

Vacation Bible School (VBS) continues to be one of the most effective evangelistic opportunities for churches. In 2011 (2012 statistics not available at time this report was printed), 24,941 churches reported conducting a VBS with a combined enrollment of 2,832,379. These Vacation Bible Schools resulted in 79,876 professions of faith, 2,281 decisions for vocational ministry, and 231,213 unchurched individuals discovered. In the same year, state and associational teams trained more than 70,000 individuals to work in all aspects of VBS. Most of the churches utilized one of LifeWay's two curriculum choices for VBS.

Future Plans – Sunday School work with churches will continue to focus on the strengths of this ministry as a proven strategy for involving members and prospective members in ongoing open groups – an effective means to move those whose participation is limited to worship to a second step of foundational discipleship, fellowship, and ministry. Sunday School will also work with churches that choose to accomplish this step in their disciple-making process through off-campus small groups, encouraging them to utilize Sunday School principles whenever possible.

In 2013, the new book, *Extreme Sunday School Challenge: Engaging Our World Through New Groups* will support the annual training emphasis and include the same types of downloadable resources available at LifeWay.com/SundaySchool for previous annual emphases. Written by David Francis and director of leadership training Bruce Raley, this resource will equip churches to execute the irreducible law of Kingdom growth: starting new groups. A weekend conference supporting this effort will be offered at LifeWay Ridgecrest Conference Center July 19-22, 2013. Visit LifeWay.com/Events for full details.

In fall 2013, LifeWay will re-launch its most popular curriculum series, Bible Studies for Life. General Editor for the series is Dr. Ronnie Floyd, senior pastor of Cross Church in Northwest Arkansas. The Managing Editor for the series is David Francis. More than 30,000 churches used the materials in 2012, including Bible Teaching for Kids, which will become Bible Studies for Life: Kids. Confusing titles will be replaced with easy-to-understand names. Other improvements will be made in response to feedback from churches. Field test results indicate strong acceptance of the improvements.

The theme for the series is Where the Bible Meets Life. The curriculum promises to help churches accomplish three things: Connect the unconnected, Strengthen families, and Disciple people with wisdom. Curriculum materials will be available for all age groups from preschool to senior adults. Materials will be available in print and digital formats and offer a choice of several Bible translations. Optional videos will be offered to enhance the group experience and compel people to engage in groups. Robust online support will be available to help leaders and parents.

An exciting new tool, One ConversationTM, will equip parents to have a spiritual conversation each week with their students and kids. This will be made possible because adults, students, and kids will study Scripture passages aligned around a key biblical concept each week. The series is built around engaging six-week units of study. Quarterly editions will also include a special focus session. Each six-week unit for adults will also be offered separately to meet the needs of off-campus groups that do not meet every week.

Twice each year, the six-week unit of study will align around the same Scripture passage in all age groups, providing churches with an opportunity to plan a campaign to engage more people in groups and/or align the learning experience "from pulpit to preschool," as described by Dr. Floyd. Visit BibleStudiesForLife.com for complete details.

Discipleship

Significant Goals and Accomplishments – The mission statement of the Church Resources division of LifeWay Christian Resources is to "serve churches in their mission of making disciples." The task of disciple-making is primary in the mission of every local church, and the LifeWay Discipleship Team continues to work diligently to recognize, promote, and resource churches to that end.

The core components of making disciples are consistent across the varied landscape of churches; these practices remain the same. Consistent study and application of the Word of God, prayer, living on mission with God, and establishing true Christ-centered relationships have been and continue to be among these biblical practices.

It is important to recognize that even though these components are consistent across churches of varied sizes, shapes, and types, the methodology and implementation of these components vary significantly from local church to local church. As part of serving churches in their mission of making disciples, the Discipleship Ministry Team must continue to gain a deeper understanding of how to best help churches on an individual basis depending on their given context.

In 2012, the Discipleship Ministry Team began a new initiative called Discipleship in Context (DiscipleshipInContext.com). This process serves as a ministry partner for individual churches by producing trustworthy content created specifically with a given church in mind. These custom Bible studies embrace the uniqueness of each individual congregation and produce custom content with those specific preferences in mind.

Also in 2012, the Discipleship Ministry Team began relationships with more than 200 churches and developed more than 500 custom weeks of Bible study for individual congregations. These Bible studies included material written for adults, students, and children, depending on the church relationship. These congregations were able to receive these custom studies in as few as 30 days from point of initial contact. The trustworthy content was built around the specific goals and structure of the church, whether an in-depth study of an individual book of the Bible in Sunday School classes or the study of a pastor's sermon text in small groups.

Future Plans – The Discipleship Ministry team will continue to do everything possible to support churches in their mission of making disciples by delivering trustworthy content to be implemented for use in churches. Throughout 2013, the team will continue to pursue deep

relationships with individual churches in order to support their specific and unique needs for Bible study in all of their ministries.

The team will accomplish this pursuit by expanding the staff to include more Discipleship Strategists. These team members currently function like proxy staff members to local churches and ensure the delivery of appropriate and trustworthy Bible study content week in and week out. The team will continue to add to its writing staff individuals of a high theological and educational quality to produce more content.

In process is the development of a completely automated tool by which a church, class, small group, or church member can custom build their own Bible study using a trustworthy storehouse of conservative, evangelical content.

Leadership Development

The church in the United States faces two prominent problems: (1) the struggle to train leaders and (2) declining health and influence. While researchers are usually hesitant to assert cause and effect, the apostle Paul strongly states the case:

"And He personally gave some to be apostles, some prophets, some evangelists, some pastors and teachers, for the training of the saints in the work of ministry, to build up the body of Christ, until we all reach unity in the faith and in the knowledge of God's Son, growing into a mature man with a stature measured by Christ's fullness" (Eph. 4:11-13).

According to this text, the body of Christ is built up when church leaders train people for ministry. When pastors and other leaders move from merely doing ministry and train others for ministry, the result is a healthy church.

Significant Goals and Accomplishments – In 2012, LifeWay Church Resources' Leadership department began work on a new initiative called Ministry Grid, which will launch May 2013 (MinistryGrid.com). This tool combines both incredible training content and an intuitive learning management platform. Ministry Grid will help church leaders assign training to their leaders, customize training tracks, upload their own content, and monitor the progress of their people through the training.

Ministry Grid's Learning Management System enables a church to customize training to fit the unique needs and goals of its people. Churches may select built-in tracks or choose from Ministry Grid's 1,000-plus video sessions and/or add their own content to create customized training. With tracking and administrative tools, Ministry Grid allows leaders to assess an individual or group's skill level, assign training content, and view progress – all without adding a program. Ministry Grid is accessible from computers, tablets, and smartphones with a native app that allows offline training so users can train anywhere and at any time, whenever it is most convenient.

Ministry Grid is for the entire church, with pricing based on the church's average weekly attendance. Content is organized into four areas of development – pastoral, church staff, lay leader/volunteer, and personal development – with a wide range of topics and average video length of 15 minutes. Ministry Grid is also perfect for Christian organizations and nonprofit organization that are seeking a platform to develop leaders and workers on matters relevant to their ministry.

Future Plans – Throughout 2013, our team will continue to pursue deep relationships with all types of churches in order to support their specific and unique needs for training in all of their ministries. However, shortly after launch we will also build a special sub-site expanding our offering to church planters and multisite churches beyond training to include products and services that are unique to doing church in shared venues and rented facilities.

Worship and Music Ministry

Significant Goals and Accomplishments – The year 2012 was significant for LifeWay Worship as it continues to expand its reach to communicate biblically based, evangelistic messages through music and to provide foundational resources for leading in worship.

For congregational worship resources, LifeWayWorship.com continues expanding into new ways of supporting the worship life of churches, church plants and missionaries both in the United States and around the world. New features include a library of instrumental and orchestral features (offertories, preludes, etc.), a large collection of keyboard materials, and vocal solo material (tracks and lead sheets). We continue to provide prebuilt "Worship Sets" to speed up the planning process for bivocational and small-church worship ministries, and offer even more new titles from the world of popular Christian music, classic hymn texts and newly written songs by LifeWay Worship songwriters. We have also formed strategic alliances with several other ministries to make their tracks and lead sheets for general worship available for download.

LifeWayWorship.com continues to support the ever-increasing acceptance of the 2008 edition of *The Baptist Hymnal* by providing downloadable companion products. Now an even more cost-effective method is available through the successful prepayment plan that allows churches to quickly and easily obtain worship resources for their ministries without worrying about dealing with a bill later.

The 20 periodicals published include choral, handbell, and keyboard magazines; CDs; and kits. *Let's Worship*, complete with CD-ROM enhancements, continues to be a tremendous resource journal to assist pastors and other worship leaders in planning, guiding, and facilitating corporate worship. Response, Opportunity, and SBC Bulletin lines continue to provide a service to churches of all sizes.

The Children's Music Series is the ongoing family of resources for children's graded choirs, ages 3 through grade 6. The theme for 2012-13, The Greatest Rescue Ever, helps kids see Jesus as Savior and Redeemer by focusing on first responders.

LifeWay Worship's choral club released adult musicals and anthems, SonPower student music, and Dovetail children's music. These included eight musicals (four Christmas, three Easter, and two nonseasonal) and three general collections. These releases include the Let's Sing imprint, geared for the medium-size church choir, now in its third year.

Future plans – LifeWay Worship continues to supply the musical elements of resources from Childhood Ministry Publishing, including *Bible Teaching for Kids*, *TeamKid*, *Worship KidStyle*, and both Vacation Bible School lines. LifeWay Worship also continues to provide musical resources for Spanish VBS and Spanish *TeamKid*. LifeWay Worship also assists Adult Ministry Publishing with Adult VBS and Special Friends VBS.

LifeWay Worship is privileged to continue serving churches alongside key publishing partners, including newly allied Lillenas and Annie Moses Band, in addition to PraiseGathering Music Group, Daywind Music Group, Red Tie Publishing, Christian Copyright Alliance, ClearCall Music, Kingsway Music, and Maranatha! Music. The "Let's Sing" series of adult choir resources continues to grow alongside the LifeWay Worship Choral Club (branded The Red Box). Lillenas and PraiseGathering Music Group maintain separate choral club mailings.

During the past 12 months, songs from the LifeWay Worship catalog have been included on major album releases from such notable artists as Tommy Walker, Nicole C. Mullen, Sheila Walsh, Brian Free and Assurance, Leigh Nash, Chris McClarney, Chris Eaton, Aaron Keyes, David M. Edwards, Regi Stone, and Laura Cooksey. Jason Dyba and Jonathan Nicholas have joined our roster of exclusive songwriters.

Christian Education

Several research findings over the past few years have shown the necessity of churches providing quality Christian education ministry. In both the Transformational Church and Transformational Discipleship research, it was shown that discipleship takes place best in the context of relationships. And of course relationships develop best in the context of groups. In most Southern Baptist churches, the education ministry is actualized through groups. In these groups, the participants connect with one another as they study the Word of God together.

LifeWay is committed to the development of the leaders of the education ministries of the church. Teaching and training articles are regularly published in LifeWay resources. These resources include *Facts and Trends* magazine, e-newsletters, ongoing curriculum leader guides, promotional mailings and more. In addition, LifeWay Ministry Insights continues to conduct research into church practices and effectiveness that inform church leaders.

Through the leadership of Bruce Raley and other LifeWay leaders, BETA conferences continue to be provided for those new to the education ministry leadership. The conferences are held in Nashville several times each year at no registration cost to the participants. The participants learn the basic principles of group ministry, disciple making, staff relations, and more. Through this introductory training, new educators are equipped to take the first steps toward healthy discipleship. More than 700 new education ministry leaders have been trained over the past years, with another 250 expected to be trained in 2013.

Pastoral Ministries

LifeWay Pastoral Ministries networks with state convention leaders to provide conferences and training events.

Significant Goals and Accomplishments – Pastor's Alpha: Leading the Disciple-Making Ministry in Your Church is a unique workshop designed specifically for the senior pastor who has a heart and passion to develop and lead the disciple-making ministry in their church. The training and discussion is specifically tailored for senior pastors. Pastor's Alpha addresses issues and topics that pastors are facing in making disciples. Our goal is to help pastors leave the conference with a plan to disciple their people with wisdom and intentionality. The Alpha conference is a two-day training event held in Nashville five times a year. LifeWay partners with state convention leaders to recruit senior pastors.

LifeWay continues to partner with state conventions to support training for transitional pastors, equipping them to help churches in smooth, troubled, or crisis transitions.

LifeWay's church partners are on the field annually conducting more than 7,000 face-to-face meetings with pastors and other ministerial staff. They discover personal, professional and church ministry needs and provide information about solutions, advice and opportunities. They also network regularly with leaders in other SBC entities, state conventions and associations to address the needs of pastors and staff.

Pastors Today is a free weekly e-newsletter for pastors. It provides practical, useful, encouraging, and easy-to-use help for the pastor as preacher, shepherd, missionary, leader, and individual. Preview this e-newsletter at LifeWay.com by searching "pastors today enewsletter." Pastors Today also keep pastors up-to-date on the newest resources available from LifeWay's Church Resources division and B&H Publishing Group.

Evangelism

More to Life, authored by Dennis Pethers, is being utilized across the United States and the world. State conventions, associations and churches are embracing this resource as well as the strategy behind it to strengthen evangelism training and practices. This resource and process

offer evangelistic training based on a simple four-story approach that encourages and enables believers to more easily engage individuals in spiritual dialog and help them reach "people who are far from God, but close to you."

More to Life not only trains believers, but also offers a discovery tool designed to engage nonbelievers in discovering who Jesus is as revealed in four stories from the Gospel of John. Current resources include:

Bridges: Christians Connecting with Muslims Leader Kit by Fouad Masri is a dynamic, interactive, and practical study that equips believers in Jesus Christ to share their lives and Christian beliefs with their Muslim neighbors. With compassion and understanding, these six sessions lead participants to learn how to bridge the gospel with Muslims, understand the New Testament's credibility, comprehend Jesus' sacrifice, and understand some of the core teachings of Islam and how to better interact with Muslims.

Fouad Masri, author and president of Crescent Project, provides outstanding leadership in the arena of helping Christians better understand and impact the growing Muslim population in North America. *Bridges* is a much needed evangelism tool for today's culture. Visit LifeWay. com and search "bridges" for more information.

Many churches continue to experience great success with FAITH Evangelism. The resources for FAITH Evangelism include:

- FAITH Evangelism 1 is designed to equip believers to grow in their personal faith while at the same time taking the gospel and needed ministry into their communities.
- FAITH Evangelism 2 continues the evangelism journey while focusing on building strong, committed leaders who will pour and multiply their lives into the lives of learners.
- FAITH Evangelism 3 utilizes various discipleship resources that encourage and enablebelievers
 to continue their disciple-making journey of growth and replication. See LifeWay.com/Faith
 for details.

Share Jesus Without Fear, revised edition, presents a simple and relational approach to witnessing that underscores the dependence of God's power for the results. Birthed out of the radical life-transformation of its author, Bill Fay, Share Jesus Without Fear teaches believers how to navigate a witnessing conversation in everyday situations.

Leading a Child to Christ Training Pack continues to be a strong evangelism tool that is well designed to assist parents, teachers, pastors, and older children in sharing their faith. This training pack includes two video segments, "Leading a Child to Christ" and "Leading a Friend to Christ," as well as conference plans for training.

One of the greatest evangelism opportunities for churches is Vacation Bible School. Multiplied tens of thousands of people will come to faith in Christ as a result of VBS. And there are additional untold numbers of families within communities who will be impacted. Vacation Bible School opens a multitude of doors of evangelistic opportunity.

Marriage and Family Ministry

Significant Goals and Accomplishments – LifeWay provides resources, training and events for churches, state conventions, associations, and other ministries wishing to strengthen families and grow churches. This is being accomplished through products and events for families.

LifeWay has assisted churches in family ministry for many years through the publication of quality family magazines and devotionals. Included are:

 HomeLife – Monthly family magazine with articles and fresh ideas for families, marriages and personal development.

- Mature Living Monthly magazine focusing on the spiritual and personal needs of adults, from boomers to seniors.
- *More Living* An energetic and inspiring monthly magazine for adults 46-64 that encourages boomers to fully engage in discipleship and service.
- ParentLife Practical ideas, devotionals for families and Christian living insights written especially for parents (monthly).
- Parenting Teens Encouragement, information and insight to address the unique challenges of guiding a teen through adolescence into adulthood (monthly).
- *Journey* Monthly devotional magazine for women with content that is substantive but not overwhelming for busy schedules.
- Stand Firm Monthly devotional guide for men with role-model interviews and articles that fit into a man's busy schedule.
- *Open Windows* Quarterly devotional guide featuring individual daily readings and selected Scripture passages. (Also available in large print.)
- *LifeWalk* Monthly devotional guide providing a systematic plan for a church to read the entire Bible together in a year.

Churches use these resources to help families in the realization that "life happens between Sundays." While the magazines provide wonderful leisure reading, they also hit hard topics of life, addressing from a biblical perspective.

In October 2012 LifeWay conducted two weekends of Festivals of Marriage (FOM) at Ridgecrest Conference Center. More than 1,500 attended these retreat events. The weekends featured New York Times bestselling author Gary Chapman, Les and Leslie Parrott, Mark Merrill, Steve and Debbie Wilson, Ben Mandrell, Travis Cottrell, and award-winning artist Big Daddy Weave.

Future Plans – LifeWay will continue to provide Festivals of Marriage. For more than two decades, tens of thousands of couples have benefitted from the weekend retreat format of FOM. Six FOMs will be held in 2013. Locations include San Antonio, Texas; Destin, Florida; Branson, Missouri; Gatlinburg, Tennessee; and two events at Ridgecrest, North Carolina. Speakers include Steve and Debbie Wilson, Dale and Jenna Foehand, Bruce and Donna Raley, and more. Plans are made to return to these same locations in 2014. Visit LifeWay.com/FOM for more information on Festivals of Marriage.

Understanding some may not be able to attend a live Festival of Marriage, LifeWay has provided a resource to bring a Festival of Marriage event right into your church, small group, or even a living room through a Festival of Marriage simulcast. Nine opportunities are available in 2013 to experience a weekend of FOM simulcast. Participants will enjoy and learn from some of the country's top Christian marriage and relationship experts, without ever leaving town. The FOM simulcast is available for churches of all sizes and locations.

LifeWay will continue to provide quality group ministry resources to engage participants to grow in their marriage and as parents and grandparents. Some leading group resources include Love Dare and COURAGEOUS Bible study materials (Michael Catt, Alex Kendrick, Stephen Kendrick), The Five Love Languages (Gary Chapman), The Art of Marriage (FamilyLife), The Parent Adventure (Rodney and Selma Wilson), Biblical Marriage in a Broken World (Daniel Akin), The Family God Uses (Tom and Kim Blackaby), and more. New from the Blackabys and other authors is a family of Experiencing God at Home resources, releasing in May.

Assist Churches in Ministries to Men and Women

Women's Ministry

Significant Goals and Accomplishments – LifeWay's Women's Events were once again privileged to minister to women across the United States and around the world through Bible teaching events and women's ministry leadership events. In 2012, the team managed 30 events, including 17 enrichment events, two live simulcasts, and 11 leadership training events. The team hosted 11 Living Proof Live events with Beth Moore in cities large and small across the U.S., including Knoxville, Tennessee; Kansas City, Missouri.; Lewiston, Maine; and Calgary, Alberta, Canada.

LifeWay Women developed the unique multiplatform event titled "Abundance" (based on John 10:10) March 23-24 in Houston. The event not only brought profound Bible teaching from some of LifeWay Women's roster of Bible teachers but also provided attendees with tangible ways to give out of their abundance in Christ. LifeWay Women also hosted in Birmingham, Alabama, the second annual dotMOM event for moms of all ages and stages. They also hit their sixth year of hosting the Going Beyond Events with Priscilla Shirer.

The 2012 Living Proof Live simulcast event broadcast live from Reading, Pennsylvania. This was the first year the Living Proof Live and Priscilla Shirer's Going Beyond Simulcasts were delivered online to small groups and individuals along with churches. The Living Proof Live simulcast event was delivered successfully via online delivery to 2,239 individuals, 1,044 small groups, and 529 churches from 22 different countries, four military bases, and two women's correctional facilities. An estimated 200,000 women attended worldwide, giving this event far-reaching impact.

The 2012 Going Beyond simulcast was broadcast live from Orlando, Florida. It drew more than 133 small groups, 322 individuals, and 73 host churches from all over the world.

Women's ministry leadership training had a strong year with more than 7,000 leaders representing more than 3,000 churches being trained during 2012. A variety of women's ministry leadership training opportunities was offered, including YOU, which is preconference training before Living Proof Live to make the best use of leaders' time as they come for training, stay, and bring women from their church for the enrichment event. Other leadership events include the Women's National Leadership Forum, live leadership webcast shows, and partnerships with state conventions, universities and seminaries to provide the most effective tools for women's leaders.

A highlight was the 17th annual Women's National Leadership Forum focus on the generations of women in the church and how to connect them. The forum featured LifeWay authors Mary Jo Sharp, Lisa Harper, Cindi Wood, and Jen Hatmaker. LifeWay Women also enjoyed a partnership with the SBC ministers' wives by providing registration for their annual luncheon.

LifeWay Women had one final new and unique addition to their digital resources late in 2012 that will carry into 2013. The Digital Events and the Women's Events areas are partnering to produce "The Chat, with Priscilla," a talk-show format Web-delivered show featuring Priscilla Shirer as host. Priscilla approaches topics ranging from dealing with modern-day culture as a Christian as well as fashion, health, and more. The show is monthly and airs on Tuesdays and Thursday evenings.

Future Plans – In 2013 the women's enrichment events area will host 11 events across the country with Beth Moore in cities such as Greensboro, North Carolina, and Phoenix, Arizona. They are also hosting three events with Priscilla Shirer and, to better brand the event with Priscilla as the main speaker, have renamed the event "Priscilla Shirer Live" (from the former

Going Beyond name). LifeWay Women will host two dotMOM events in 2013 – Dallas, Texas, in February, and Chattanooga, Tennessee, in September.

Leadership training continues in 2013 with more than 40 training events scheduled, including a new event called Women's Ministry BETA for women's ministry directors with three years or less experience; YOU Lead; Women's Leadership Forum; video webcasts; 4G week at Ridgecrest; and partnerships with other organizations. LifeWay Women will continue to register attendees for the annual SBC ministers' wives luncheon.

LifeWay continues to discover ways to meet the needs of leaders through various social media strategies with video webcasts that occur once a month and by providing leadership help at our leader blog, LifeWay.com/WomenReachingWomen.

The year 2012 was a big one for LifeWay Women's short-term Bible study releases. *James* by Beth Moore gained momentum across the year as thousands of groups participated in the study. LifeWay Women offered other new Bible studies for women, including *Nehemiah* by Kelly Minter, *Desperate* by Cindi Wood, and *Missing Pieces* by Jennifer Rothschild. LifeWay Women published several Bible teachers for the first time, including Lisa Harper, author of *Malachi*; Mary Jo Sharp, *Why Do You Believe That?*; and Jen Hatmaker, *The 7 Experiment*.

Also, LifeWay Women released the first *LifeWay Women Devotions (Audio CD)* with devotions by LifeWay Women authors and teachers including Beth Moore, Priscilla Shirer, Angela Thomas, Lisa Harper, Kelly Minter, Jennifer Rothschild, Vicki Courtney, Tammie Head, and Angie Smith.

We continue looking for ways to help women grow closer to God through His Word with Bible studies and Scripture-based lessons that offer encouragement in their daily routines.

Future Plans – Women's short-term studies for 2013 include Wonderstruck by Margaret Feinberg, Devotions from the Beth Moore Library Volume 2 (2-disc audio CD), Gideon by Priscilla Shirer, Stronger by Angela Thomas, and Ever After by Vicki Courtney.

Men's Ministry

Significant Goals and Accomplishments – In 2012 LifeWay Men moved into its second official year as a ministry to help churches strengthen families beginning with men. The *COURAGEOUS* movement continued to impact men in 2012 and LifeWay Men is building on the momentum in 2013 by launching the first large-scale multiplatform event titled "The Main Event." This year LifeWay is offering several conferences and events for men and their families.

Offerings for LifeWay Men in 2012 included:

- April 6, 2012: Secret Church simulcast with David Platt with six hours of Bible study rooted in foundational theology and a passion for the persecuted church;
- May 26, 2012: Game Plan for Life simulcast featuring coach Joe Gibbs and Dr. Tony Evans live from Joe Gibbs Racing in Huntersville, North Carolina;
- June 15, 2012: Men of Honor, a Sherwood Pictures production and LifeWay simulcast giving the entire family an opportunity to champion and celebrate the men in their lives on Father's Day weekend;
- August 25, 2012: LifeWay simulcast featuring an All Pro Dad experience for fathers and their kids in partnership with Mark Merrill and coach Tony Dungy;
- LifeWay's Black Church Ministry-sponsored event for men at Ridgecrest called "I Am the Man." This annual event grows each year in the number of churches represented and men attending.

Future Plans – In addition to these events, LifeWay Men is working with some of the most successful leaders in the field of men's ministry. In 2012 LifeWay launched an entire "men's ministry in a box." This comprehensive strategy supports a pastor's vision for his church's men's ministry. As part of this new strategy for men, LifeWay created events and discipleship resources for each of the four stages of a man's spiritual path: Get Men In, Get Men Healthy, Get Men Strong, Get Men Going. In 2012 LifeWay assigned Jason Ellerbrook as Men's Ministry Specialist to focus on helping churches in their mission of making disciples. LifeWay Men exists to provide churches with resources, events, and training that will strengthen families beginning with men.

As part of this effort, LifeWay Men in 2013 is launching, "The Main Event" on July 26-27, 2013, at Belmont University's Curb Center in Nashville, Tennessee. This event features 19 key voices, including "Duck Dynasty" producer Willie Robertson, Bobby and Tommy Bowden, Dr. Tony Evans, and others. The theme of the 2013 event is "Fight for it" and will encourage men to fight for their families, their churches, and their own faith in today's difficult culture. Along with The Main Event, LifeWay men will launch preconference men's ministry training featuring Kenny Luck (author of *Sleeping Giant*) and Rick Caldwell (Men's Fraternity and 33 The Series specialist). The location will be LifeWay Christian Resources in Nashville. LifeWay Men will also be involved in regional and local conferences and church men's ministry events.

Current resources for LifeWay Men include:

- Sleeping Giant, Men's Ministry in a Box by Kenny Luck
- Risk, Fight, Dream, Family, Intimacy, and Temptation resources by Kenny Luck
- Kingdom Man Bible study by Dr. Tony Evans
- Game Plan for Life Bible studies by Joe Gibbs, volumes 1 and 2
- Courageous Living Bible Study (4 weeks) and Honor Begins at Home: The COURAGEOUS Bible Study (8 weeks)

New resources coming in 2013 include:

- 33 The Series, Volumes 3 & 4 (based on the original Men's Fraternity created by Dr. Robert Lewis)
- Soar and Friendship by Kenny Luck
- All Pro Dad by Mark Merrill and Tony Dungy
- Manhood Restored by Eric Mason
- The Real Win by Colt McCoy and Matt Carter

To connect with men, LifeWay Men produces a monthly section in *HomeLife* magazine titled "Men of Honor." This feature includes original stories, articles, interviews, and research for men and their families. In addition, *Stand Firm* monthly devotional for men challenges readers toward a daily, growing walk with Christ.

A LifeWay Men Web channel engages churches, leaders, and men using Facebook (Facebook. com/LifeWayMen), Twitter (Twitter.com/LifeWayMen), and a home page at LifeWay.com/Men. In 2013 LifeWay Men will launch a blog with content that will be specifically geared toward men's ministry leaders in the church.

Assist Churches with Christian Schools and Homeschool Ministries

Ministry Assignment – The Christian Schools ministry assignment is housed in the student ministry component of LifeWay Church Resources. The purpose for this work is to provide consultation, products, and services needed by churches operating Christian schools, independent Christian schools, churches desiring to start Christian schools, as well as by homeschool families. This work involves consultation with many churches that have Christian schools, churches interested in starting schools, and existing Christian schools.

The biblical philosophy of education to guide the training of children and youth is presented in *Kingdom Education: God's Plan For Educating Future Generations, 2nd edition.* This resource provides the driving principles behind the services and resources to Christian schools, churches and families concerning biblical education. The Student Ministry Publishing component continues the revision process of its middle- and high-school *Quest* Bible curriculum.

LifeWay continues to provide consultation to schools and churches related to a wide range of topics about Christian school and homeschool education.

Assist Churches Through Church Architecture Consultation and Services

Ministry Assignment – LifeWay Architecture exists to provide churches, associations, state conventions, and denominational entities with a comprehensive array of architectural services such as master planning, design and development, financing, furnishing, equipping, and creative utilization of property and facilities.

Our skilled team of dedicated designers understands changing church practice and how to create compelling environments that are balanced and flexible. Given the importance of prudent stewardship, our department strives to help churches make the most of their existing facilities as well as construction dollars to bring God's story to life.

LifeWay architects are licensed to provide professional architectural services in 21 states. Staff members hold NCARB registration so they can become licensed in additional states as needed.

Significant Goals and Accomplishments – In the past year, LifeWay Architecture:

- Served 68 churches and other clients. New or renovated buildings were designed for the Executive Board of the Southern Baptist Convention as well as churches in Alabama, Georgia, Indiana, Kentucky, Louisiana, Mississippi, Oklahoma, Oregon, Texas, and Wyoming.
- Continued work with the Franklin Avenue Baptist Church in New Orleans (Dr. Fred Luter, pastor) as they design a new ministry point, including a new facility for 4,000 worshipers.
- Provided full architecture and engineering services for Alberta Baptist Church in Tuscaloosa, Alabama, which was rebuilding after the 2011 tornado destroyed their campus.
- Conducted 43 on-site architectural consultation visits to help churches determine their building needs and provide ministry-centered design solutions.
- Continued promotion of the book *Building Momentum*, published by LifeWay in 2010 to help church leaders plan and build more effective ministry facilities.
- Gave churches free consultation and advice through in-office meetings, conference calls, and the LifeWay Architecture booth at the Southern Baptist Convention.
- Provided training for church leaders through National Church Building Conferences in Texas, the annual SBC meeting in New Orleans, and educational programs of two state Baptist conventions, offering webinars, conferences, and other events.
- Developed numerous master plans for churches of various sizes.
- Created architectural and engineering plans and specifications to help churches more wisely spend millions of ministry construction dollars.

Future Plans – In addition to new and exciting designs for individual churches, other planned projects include:

- The release of a series of new guides designed to prepare and assist churches building for worship, children's space, youth facilities, adult provisions, and recreation space.
- The expansion of the LifeWay Architecture website, with enhancements to become more interactive, offering more helps, and giving more examples of church building projects.
- Additional regional events to inform and assist church leaders in the planning and building process, including one in Cary, North Carolina, and another at the Southern Baptist Convention meeting in Houston.

Assist Churches in Capital Stewardship

LifeWay Stewardship helps churches navigate growth challenges through creative resource development and campaign facilitation. These services typically revolve around vision, strategy, leadership, space, and financial needs of the local church.

Accomplishments – In the past year, LifeWay Stewardship's team of consultants provided personal, on-site consultation to a variety of churches helping them to: grow spiritually; deepen the stewardship of their members; train and equip their leaders; provide multimedia and print services for church publicity and awareness; and raise funds for capital improvements. In total, our team served 16 churches with campaign goals exceeding \$20 million.

Current and Future Goals – LifeWay Stewardship is developing and launching a new line of services and products to address the unique culture and needs of the local church. Services include on-site consulting for capital campaigns, general budget campaigns, generosity campaigns, and one-day workshops covering a variety of stewardship-related topics. Our approach helps churches creatively navigate vision-clarity issues, strategic alignment of ministries and clear measurables beyond the dollars being raised.

LifeWay International

Significant Goals and Accomplishments – The focus of LifeWay International is to help churches around the globe make strong Great Commission disciples. In 2012, LifeWay International continued to consolidate this work in four major regions: Canada and Africa; Asia, Australia and the Caribbean; Latin America and Spain; and Europe and Brazil.

This focus is allowing a greater concentration of efforts in key countries where LifeWay's presence is already growing and holds significant potential to expand.

In May 2012, LifeWay International hosted a two-day training conference in Miami in which 59 international Spanish-speaking volunteer consultants from 13 countries were trained. In July 2012, a two-day training conference in Orlando equipped 30 international English-speaking volunteers from nine nations. Currently, LifeWay's international distribution network allows LifeWay to help churches by providing discipleship and evangelism resources in more than 80 countries around the world.

In 2012, LifeWay International supported key conferences in Australia, Brazil, Canada, the United Kingdom, Singapore, South Africa, and Kenya. In these conferences pastors and church leaders were exposed to leadership and discipleship resources to strengthen their ministries. In Brazil, we continue to grow our partnership with the Brazilian Baptist Convention through the publication of Sunday School resources in Portuguese for their churches through a national publisher.

Future Plans – The emphasis continues to be that of working more closely with churches in key regions and focusing on ongoing Bible study, small groups and an intentional discipleship strategy to carry out the Great Commission. LifeWay International will accomplish this strategy by providing accessible and effective biblical solutions leading to spiritual transformation.

In 2013, two LifeWay International Summits are scheduled in Miami and Saint Louis to train Spanish and English volunteer consultants as well as distributors with new resources.

Emphasis will continue to be given to the development and growth of LifeWay's presence in Canada, Mexico, Singapore, and Australia through events and training seminars for church leaders. Plans are in place to start a LifeWay operation in China subject to approval from the Executive Committee of the Southern Baptist Convention in 2013.

Ministry Report, B&H Publishing Group

Assist Churches through the Publication of Books and Bibles

Ministry Assignment – The ministry to churches through the publication of books and Bibles is assigned to the B&H Publishing Group division to produce, publish and distribute products, including books of Christian content and purpose and Bibles that contribute to the effectiveness of churches and individuals.

Significant Goals and Accomplishments

- **B&H Books:** B&H publishes books that impact individual lives, families, churches, and God's work around the world. The fruit of this was seen in several key accomplishments for 2012. First, we celebrated three of our titles appearing on the New York Times Bestseller list during 2012: *The Love Dare, The Resolution for Men*, and *The Vow*, the latter of which topped the NYT list for several weeks. Second, eight of our titles appeared on the Christian Booksellers Association bestseller list: *The Love Dare, The Resolution for Men, The Resolution for Women, The Vow, Seven, Mended, Praying God's Word*, and *Unconditional*. Perhaps of greatest significance, however, are the testimonies received from readers of lives impacted and walks with the Lord deepened through our resources. Finally, we are also proud of the work that we do to partner throughout LifeWay and across the denomination to produce resources that lift up the Kingdom work of the SBC. This partnership was manifest in 2012 through messages such as *Creature of the Word*, which found expression in a book published by B&H as well as curriculum and an event published by the Church Resources division of LifeWay.
- **B&H Kids**: B&H Kids continues to expand on its introductory titles with new Bible storybooks such as the 365 Children's Bible Storybook and the Read to Me Bible for Kids as well as full text Bibles including the Classic Children's Bible available in both HCSB and NKJV utilizing LifeWay's extensive collection of classic artwork. Spring will bring the release of a new expansion of the Experiencing God brand from the Blackaby's with Experiencing God at Home, a new trade title, Seven Steps to Knowing and Doing the Will of God for teens, and for kids with Sammy Experiences God. Fall of 2013 will be an exciting time with new middle reader fiction, Christmas titles and an Interactive Bible Storybook connected with The Gospel Project for Kids titled The Big Picture Interactive Bible Storybook.
- **B&H Bibles:** The HCSB Study Bible, winner of the 2011 ECPA Gold Medallion for Bible of the Year, continued to make a strong impact in 2012. We also released two new study Bibles in 2012. In June, Holman published the Mission of God Study Bible, a study tool to show believers we are all to be on mission no matter where we are, and that this mandate is supported throughout Scripture. In September, Holman released the KJV Study Bible, the first comprehensively four-color KJV-based study Bible to enter the market. This Bible features the study content from the HCSB Study Bible modified to match the majestic language of the most beloved Bible translation in history. Finally, in June Holman rereleased the popular line of Heroes Bibles with updated packaging and Bible cover designs. These Bibles have made a positive impact on military and service professionals for many years and will continue to do so with these updates.
- Holman Reference/Commentary Books: In 2012 Holman released two novel references books: Resurrection iWitness and Jesus iWitness. These are coffee table-sized books filled with interactive pages allowing readers to open panels and explore fold-out features. Resurrection iWitness walks readers through the evidence for Jesus' resurrection, showing that even facts as accepted by skeptics support the conclusion that Jesus really did rise from the dead. Jesus iWitness surveys the entire life of Christ, showing readers the New Testament testimony is trustworthy and true. In September we released the much-anticipated New American Commentary volume on the book of Revelation, authored by Paige Patterson.

- **B&H** Academic: During the last year B&H Academic had several important achievements. Some of these include:
 - Launch of a blog site and Twitter.
 - The release of their first full color textbooks: *The Essence of the Old Testament* and *The Essence of the New Testament*.
 - The acquisition of a Bible Survey textbook for Liberty University for a course that every online student is required to take. Liberty University now has more than 80,000 students taking online classes.
 - In conjunction with WordSearch, B&H Academic negotiated an agreement with Liberty Seminary to provide a digital library for every new student that they will use as part of their seminary training. This package contains several hundred titles that the students must purchase. Approximately 1,000 new students enroll in Liberty Seminary every year.

B&H Academic also launched a new brand tag line, Because Truth Matters. This will reinforce their place in the broad landscape of Evangelical academic publishing.

- B&H Spanish: In 2012 we launched the Reina Valera Contemporánea Bible version, a Prayers & Promises Bible particularly well received by all the United Bible Societies in Latin America. Other important Spanish Bibles in 2012 included: a Personal Size edition of the popular RVR1960 Scofield Study Bible, the NBLH (Nueva Biblia Latinoamericana de Hoy), a makeover of the Spanish Read-to-Me Bible with illustrations by renowned illustrator Khato, several RVR1960 Bibles with unique and popular covers for women, and extensions of the RVR1960 Colormax line so popular in the market. We added six titles by Joni Eareckson Tada to our collection of 45 pamphlets co-published with Rose Publishing. In Reference, we added the Book of Bible Charts, Maps and Time Lines and the Then and Now Bible Maps Deluxed Edition (also co-published with Rose) both of which became instants hits. The CORAGEOUS family of products was introduced, and both Resolution books were very well received. The Spanish Love Dare spiked to 300,000 units sold. On a different token, and as part of a strategic alliance with Liberty University, we published more than 15 academic titles for their Spanish Certificate in Ministry and their bilingual program.
- **Broadman Church Supplies:** Broadman Church Supplies continued to grow and expand the bulletin, postcard, and bookmark product lines bringing a fresh new look enhancing the reach of these lines. Broadman also reentered the prefilled communion cup market with the successful launch and growth of the Fellowship Cup.
- **B&H Digital: WORDsearch:** In 2013 WORDsearch Bible Software will add more than 10,000 titles to its content library by integrating with LifeWay Reader and MyStudyBible. com. Users may access their content from the cloud, through their desktop software, on their iPad and iPhone apps, and through the LifeWay Reader Android phone and tablet apps.
- **B&H CrossBooks:** In November 2012 CrossBooks published its one thousandth title and continues to grow at a rate of 20 percent year over year, helping more and more people share the gospel through book publishing. We launched new testimonial publishing packages allowing churches and people not inclined to writing to share their story through personal interviews we transcribe and publish. We saw an amazing response to our first writing contest and will be working toward making it an annual event.

Future Plans – In 2013 B&H Publishing Group will continue to develop and produce products that are biblically based and have the highest spiritual quality and integrity.

• **B&H Books:** Upcoming releases include *The Love Dare for Parents* by Stephen and Alex Kendrick; *Two Minute Drill to Manhood* by John Croyle; *Life Change* by Jordan Easley; *Stop Asking Jesus Into Your Heart* by J.D. Greear; *Boring* by Michael Kelley; *Experiencing God at Home: Day by Day* by Tom Blackaby; *Seasons of a Leader's Life* by Jeff Iorg; *God is Able* by

Priscilla Shirer, Whispers of Hope by Beth Moore; I Am a Church Member by Thom Rainer; and Operation Christmas Child by Franklin Graham.

- **B&H Bibles:** For fall 2013 Holman will release the NKJV Study Bible, which will be patterned after the approach taken in the HCSB Study Bible and the KJV Study Bible. In 2012 Holman signed a license to publish the NKJV translation extensively; Holman NKJV Bibles will debut throughout 2013 and 2014. We will also release an updated version of the *Every Day with Jesus Bible*, with devotional material from Selwyn Hughes.
- Holman Reference/Commentary: For fall 2013 Holman will initiate two new commentary series. First, in August and September we will release the first two volumes of the Christ-Centered Exposition series, edited by David Platt, Daniel Akin, and Tony Merida. Then in October we will release the first volume of the Holman Apologetics Commentary on the Bible. Volume 1 will cover the Gospels and the book of Acts.
- B&H Spanish: The RVR1960 Fisher of Men Bible, a project for evangelism, discipleship, and ministry, by Hispanic evangelist Dr. Díaz-Pabón, will debut with an initial printing of 200,000.

There are plans to translate it into English and many other languages.

We are working on the RVR1960 Holman Study Bible to be published in 2014.

- **B&H Digital: WORDsearch:** We are developing a single-brand strategy that will allow us to bring WORDsearch, QuickVerse, BibleExplorer, MyStudyBible.com, and LifeWay's other digital Bible study resources together under one name.
- B&H CrossBooks: We continue to look for ways to make more publishing options available
 and leverage LifeWay's reach to help grow the business. We've published a number of
 academic textbooks and continue to explore deeper partnerships with Christian schools and
 seminaries.

Ministry Report, LifeWay Research and Ministry Development

Assist Churches through Research for Health and Effectiveness

Ministry Assignment – The assignment of LifeWay Research and Ministry Development is to help churches understand and engage a lost world more effectively by conducting and analyzing primary research and communicating research-based advice that will lead to greater levels of church health and effectiveness.

Significant Goals and Accomplishments - During fiscal year 2012, LifeWay Research launched the Transformational Discipleship Assessment (tda.lifeway.com). The TDA is a simple online tool measuring how churches and individuals are doing in eight essential areas of discipleship. Next steps are provided to encourage believers and groups to move from where they are to where God wants them to be. Additional features were added to the Church Planter Candidate Assessment (CPCA) tool that allows church planting organizations to get an initial indication of the readiness of a potential candidate to plant a church. The CPCA can now be completed in Spanish, and candidates can invite six references to complete a 360-degree assessment of them. An experience survey has also been added to the CPCA. LifeWay Research released a variety of research studies in 2012. These included articles on pastors' views of Mormons, the SBC name, American views of homosexual behavior, churches meeting in schools, and what Bible readers want in a translation. LifeWay Research also released the significant research findings from the Transformational Discipleship research. The study formed the foundation for the book by Eric Geiger, Michael Kelley, and Philip Nation through B&H Publishing Group: Transformational Discipleship: How People Really Grow. The ministry development office has worked to enhance communication of research findings and their impact on the ministry of LifeWay Christian Resources as a whole. Ministry development led in several cross-divisional initiatives such as Transformational Church and compiling

essays from elder statesmen and leading voices in the church for The Mission of God Study Bible published by B&H Publishing Group.

Future Plans – Research completed in 2012 will form the foundational materials for a 2013 book by Ed Stetzer and Eric Geiger through B&H Publishing Group: *Transformational Community*. Upgrades will be made to add Spanish to both the Transformational Discipleship Assessment and the Transformational Church Assessment Tool. LifeWay Research will also release findings from a large multidenominational study on African-American church planting. Ministry development will continue to work with various divisions of LifeWay to engage them with research findings and new arenas of ministry.

Ministry Report, LifeWay Conference Centers & Camps

As God works through us, we will help people and churches by providing the best conference environment for finding biblical solutions for life.

Ministry Assignment – The ministry of LifeWay Conference Centers and Camps is to assist churches and individuals through the development, promotion, and operation of conferences and resident camp facilities useful to Southern Baptist Convention entities, state conventions, associations, and churches in establishing, enlarging, and improving their ministries.

Significant Goals and Accomplishments – The ministry of conference centers and camps hosted approximately 80,000 guests at Ridgecrest in North Carolina and Glorieta in New Mexico for 2012, resulting in more than 2,000 recorded spiritual decisions. The summer of 2012 also saw almost 2,000 campers attending Camp Ridgecrest for Boys and Camp Crestridge for Girls, with many of these boys and girls making spiritual decisions while at camp.

Conference Center Events – Special conferences and events being planned and sponsored at Ridgecrest in 2013 are: Equipping Church Librarians for Ministry, Urban Singles Weekend, Senior Adult Southern Gospel SpringFest, Blue Ridge Mountain Christian Writers' Conference, Ridgecrest Fly Fishing Adventure, Motorcycle Rally to Ridgecrest, Downhill at Dawn, Marriage Impact, Single Adult Labor Day Adventure, Youth 2 Christ: an urban youth retreat, and Light Up Your Holiday.

Ministry Report, LifeWay Christian Stores

Assist Churches through the Operation of LifeWay Christian Stores

Ministry Assignment – The assignment to serve people, churches, associations, state conventions, and entities of the Southern Baptist Convention by distributing appropriate products through LifeWay Christian Stores is the responsibility of the LifeWay Christian Stores division.

Significant Goals and Accomplishments – During fiscal year 2012, local churches and individuals were supported through 160 stores in 26 states. This includes new locations for the Conyers, Georgia, and Charlotte, North Carolina, stores, which were relocated to better serve individuals and churches in those markets.

The Internet store, catalog store, and direct marketing area extended the distribution channel and helped churches maximize stewardship of their resources by continuing to connect them to savings opportunities on a broad range of quality products and services, such as background checks and church buses through LifeWay's OneSource program. By LifeWay Christian Stores servicing more than 2.5 million different customer accounts and greater than 8 million customer transactions nationwide and internationally, more life-changing products were provided to more people and churches than ever before.

LifeWay Christian Stores also ministered to church leaders by extending cost-saving privileges to include more products. At the close of fiscal year 2012 more than 234,000 ministers were represented in the LifeWay Christian Stores' minister discount program. Ministers, church staff, and furloughing missionaries use this discount for materials vital to their ministry efforts. Additionally, the LifeWay Rewards customer loyalty program continues to grow.

LifeWay Christian Stores' Internet commerce site, LifeWay.com, offered more than 85,000 products online and expanded its customer base of individuals and churches in more than 130 countries, providing far-reaching access to LifeWay-produced studies and other relevant products that help spiritually transform individuals and cultures.

Ministry remains LifeWay Christian Stores' primary purpose. Besides remaining sensitive to ongoing in-store ministry opportunities, LifeWay stores partnered with thousands of customers in sending and distributing almost 50,000 Bibles to women in crisis pregnancy centers across the country. Stores also aided in prayer list ministries and served as collection sites for contributions to the SBC World Hunger Fund. These contributions were sent to the North American Mission Board and the International Mission Board for 100 percent dispersion through thousands of hunger ministry sites in the United States and overseas.

Future Plans – LifeWay Christian Stores anticipates meeting customer needs by continuing to be a primary provider of products and services which promote spiritual growth and emphasize ministry concerns of the Southern Baptist Convention. Plans are to continue to broaden our reach by continuing to improve the overall performance and functionality of LifeWay's Internet site, and exploring new technologies and process optimization opportunities that may help both improve customers' shopping experiences and also support efforts to be most efficient in stewardship of the resources provided by God.

Matter Referred by the Convention

During the annual meeting of the Southern Baptist Convention in New Orleans, Louisiana, June 19–20, 2012, the Convention referred the following motions to LifeWay Christian Resources for consideration, action, and report.

1. SBC Referral: On Requesting LifeWay to Reconsider Selling the NIV 2011 (Items 16 and 56, Proceedings of the Southern Baptist Convention, June 19–20, 2012, SBC Annual, pp. 59 and 70)

Motion: Tim Overton, Indiana

"That a request be made of LifeWay Christian Resources to reconsider selling the inaccurate gender-neutral NIV by allowing Dr. Paige Patterson, president of Southwestern Baptist Theological Seminary, Dr. Louis Markos, author of a recent article published in the Council on Biblical Manhood and Womanhood's journal, as well as one or two other qualified translation experts who have concerns about the NIV 2011, to make a presentation to LifeWay trustees on the gender-neutral translation issue. (Dr. Patterson and Dr. Markos have agreed to speak if invited by the trustees with the support of the Southern Baptist Convention through this motion.)"

Response: The 2011 Southern Baptist Convention, meeting in Phoenix, Arizona, approved a resolution which included a request that LifeWay Christian Stores not sell the 2011 NIV Bible translation. Although a resolution, unlike a motion, does not require a formal response or any action from an SBC entity, LifeWay's board of trustees created a special study committee to thoroughly investigate the issues surrounding the translation.

The committee gathered and studied vast amounts of scholarly research and other information including enlistment of a number of subject matter experts to speak to and answer questions from the committee. Among those who addressed the committee were Dr. Jimmy Draper, former president of LifeWay Christian Resources; Dr. George Guthrie, Professor of Bible at Union University; Dr. Douglas Moo, chairman of the Committee on Bible Translation, which translated the NIV; Dr. Russell Moore, Dean of the School of Theology at The Southern Baptist Theological Seminary; and Verne Kenney and Chip Brown of Zondervan, the translation's publisher.

The committee also noted widespread support for the 2011 NIV from respected conservative Bible scholars including Dr. Darrell Bock, Dr. Rod Decker, Dr. Timothy George, Dr. Tremper Longman, Dr. William Mounce, and Dr. Daniel Wallace. Dr. John MacArthur has announced that he will release a 2011 NIV edition of his highly respected MacArthur Study Bible.

Committee members especially noted that, contrary to some public statements, the translation does not use gender-neutral wording for the names of God and contains no gender changes with respect to God's name. Biblical scholars also affirmed that the 2011 NIV follows translation methodologies that are embraced by the majority of Bible translators in the world. Even some biblical scholars who do not prefer the translation agreed LifeWay should provide it as a choice to its customers.

After completing the exhaustive study of the issues concerning the 2011 NIV, listening to reports from scholars, and reading testimony from Dr. Albert Mohler and others, the trustee committee dismissed all but the committee members and recommended unanimously that LifeWay's full board of trustees reaffirm the decision that LifeWay Stores carry the translation alongside other versions of the Bible, while endorsing only the HCSB as our translation of choice. The trustee executive committee and full board unanimously approved the recommendation February 14, 2012.

That decision has received widespread support from pastors, seminary presidents, Bible scholars, and others throughout the Southern Baptist Convention, and therefore, LifeWay's board of trustees believes additional action is not warranted.

NORTH AMERICAN MISSION BOARD

4200 North Point Parkway, Alpharetta, Georgia 30022

DOUG DIETERLY, Chairman KEVIN EZELL, President

Introduction

To penetrate lostness in North America, the North American Mission Board (NAMB) believes we must (1) plant more evangelistic Southern Baptist churches, and (2) discover and develop the next generation of missionaries who will lead the way in taking the Gospel to North America.

Evangelistic church plants — At the turn of the century in 1900, Southern Baptists had one church for every 3,800 people in the United States. By 2011, that ratio had slipped to one for every 6,169 people. Southern Baptists have continued to grow, but we have not planted nearly enough churches to maintain pace with population growth over the years. In Canada, there is only one SBC work for every 115,040 people. These numbers are driving our priorities and our Send North America strategy.

We challenge Southern Baptists to commit to starting 15,000 churches over the next 10 years in the United States and Canada. Doing that will help us keep pace with population growth and overcome the loss of more than 900 churches removed from the Southern Baptist Church Directory each year. This means we must start 1,500 churches a year.

Next-generation missionaries — Planting 1,500 new evangelistic churches each year requires great resources, but we are confident Southern Baptists have the money to fund this endeavor. The bigger question is "Where will we find the planters?" We must be praying that God will raise up more workers to go to the harvest fields. To more systematically train and ready more missionaries for the field, NAMB's new "Farm System" will intentionally recruit and train tomorrow's missionaries. It starts with a concerted effort to give thousands of **student missionaries** a more focused, ministry-oriented experience when they serve in North America. God will use this time to develop a heart for long-term, full-time missions service or show them how they can very effectively serve God while working in a secular vocation.

Those already on a track toward long-term mission service can serve as *church planting interns*. This one-year role will give experience and training specifically geared toward serving in a local church and church planting, with an emphasis on regions outside the South where churches are most needed. A *church planter apprentice* role is for those who know they want to serve as a church planter. These positions will be available in NAMB's Send Cities with an emphasis outside of the South region. Apprentices will serve in a church plant and work directly with a church planter. To plant 1,500 churches each year, we will need 1,500 individuals completing this process every year. This means more people need to be involved and the cost will continue to rise. We need Southern Baptists to continue giving faithfully and praying for more workers who will be sent into the harvest.

Church-based evangelism — Our entire Send North America strategy is focused on sharing the Gospel—penetrating lostness—in North America. It is our reason for existence. Every church we help Southern Baptists plant will be focused on reaching new people for Christ and ministering in the community. In addition, our evangelism efforts are all focused on helping local churches share Christ and leading new believers to the local church. Evangelism ministries include LoveLoud, Chaplaincy, GPS (God's Plan for Sharing), Disaster Relief, Collegiate, and Church Revitalization.

Thank you for allowing us to partner with you and your church in reaching North America for Christ. Southern Baptists have been greatly blessed to be used by God, and we believe if we can maintain a strong Gospel presence in North America, He will continue to use us all around the world. We greatly appreciate your prayer, support and leadership.

Ministry Report

I. Ministry Statement: Assisting churches in planting healthy, multiplying, evangelistic Southern Baptist churches in the United States and Canada.

In 2012, partners reported 929 church plants, identified as such by the assigning of an SBC ID number for the church during the reporting year. Church to population ratio in 2012 is one SBC congregation for every 6,194 people. In Canada the ratio is one Canadian National Baptist Convention (CNBC) congregation for every 115,040 people.

NAMB continues to increase awareness and understanding of and participation in our Send North America strategy. More than 2,300 churches have registered for involvement in church planting through NAMB's Mobilize Me. Of that number, roughly 19 percent are ethnic churches. The Send North America Conference held July 30-31, 2012, at First Baptist Church, Woodstock, Georgia, had a total attendance of more than 2,000 people. Participants included NAMB missionaries, church planters, pastors, NAMB staff, and state convention leaders. More than 45 workshops and breakout sessions were offered, as well as insight and motivation from inspirational speakers from various walks of SBC life.

City Plans have been developed for each of the 30 Send Cities. Plans for each city are determined by a local strategy team, a group of people representing the city's local churches, church planters, church planting catalysts, Send City coordinators, regional mobilizers, and NAMB and state convention staff. Send City information and updates can be found at *namb.net/cities*.

II. Ministry Statement: Assisting churches in the ministries of evangelism and making disciples.

As part of GPS, the 2012-2013 emphasis focuses on attractional evangelistic events in communities to reach the lost for Christ. Participating churches are involved in prayer walks to distribute invitations to their events one to two weeks beforehand. Following the events, participating churches are encouraged to follow up with those who attended. Promotional materials were prepared and distributed which helped facilitate such events as Area Crusade, Evangelistic Block Party, Event Highlighting the Arts, Felt-Needs Conference, Friend Day, Local Church Revival, Ministry Servanthood Evangelism Project, and Sporting Event. Event planning templates were also provided for 25 different kinds of events.

In promotion of the annual Southern Baptist Call to Prayer emphasis in January, more than 2.5 million prayer cards were distributed to SBC churches in 2012. Through this emphasis, partnerships were strengthened as NAMB and the International Mission Board worked together to challenge Southern Baptists to pray for the lost, developing video and tools focused on this task.

Through chaplaincy endorsement, NAMB is able to significantly extend Southern Baptist evangelism efforts. At the end of 2012, the number of SBC chaplain endorsements was 4,287. Since chaplains can have more than one endorsement, the total number of individual chaplains was 3,597. The 4,287 number represents chaplains serving in the following settings: 1,434 military; 629 hospital; 621 disaster relief; 607 public safety;

356 correctional; 208 corporate; 404 professional; and 28 pastoral counselors. Quarterly reporting from chaplains were higher in 2012 (4,351 reports) than in 2011 (2,632 reports), and noted that the Gospel was presented 99,861 times, with 22,649 professions of faith recorded, resulting in 4,684 baptisms. In 2012, the Chaplains Commission endorsed 261 new chaplains and updated 378 endorsements.

NAMB's Evangelism Response Center (ERC) relates to 42 state conventions, 10 SBC agencies and 25 non-SBC agencies. A total of 960 new Telephone Encouragers, 138 Internet Encouragers and 44 Regional Facilitators were trained during 2012. There were 41 churches that registered to become Covenant Churches. The ERC has trained a total of 7,366 Telephone Encouragers across the United States and Canada. All certified Telephone Encouragers and Internet Encouragers are required to give 30 hours of service per year. In 2012, ERC received 26,578 calls, for an average of 2,215 per month. In 2012, a total of 1,302 people accepted Jesus Christ as their personal Lord and Savior through ERC and its partnership ministries. In addition to these decisions, there were 676 salvation inquiries. ERC referred more than 1,300 people to Covenant Churches.

Through Crossover events preceding the 2012 Southern Baptist Convention annual meeting, more than 1,500 Southern Baptist volunteers from 59 New Orleans area churches and many others from across the nation shared the Gospel in New Orleans. Their efforts stretched from the Lower Ninth Ward outward to Metairie and Kenner. Counting 38 block parties held June 16, as well as special events and door-to-door community evangelism efforts throughout the week, at least 870 people made decisions for Christ.

III. Ministry Assignment: Assisting churches by appointing, supporting and assuring accountability for missionaries serving in the United States and Canada.

Streamlining the missionary categories and bringing clear focus to development helped create the NAMB missionary Farm System in 2012, with placements including 1,122 Student Missionaries serving in diverse contexts and amongst multiple ethnic groups. This number included 454 semester missionaries (some of whom served multiple terms) and 668 summer missionaries. In addition to this category of service, NAMB placed 60 Church Planting Interns; 29 Church Planter Apprentices; and 50 Church Planters.

To centralize and expedite the placement process for Southern Baptists who are exploring missionary service through NAMB, a new online application system was developed in 2012 and will be launched early 2013.

NAMB is intentional about initiating strategic partnerships to increase the ethnic diversity of those serving through NAMB. There are many missionaries who identify themselves as non-Anglo who serve in one of our missionary categories (e.g., church planter, church planter intern, evangelism missionary, church planting catalyst, and church planting strategist). NAMB works with churches, associations, and state partners to encourage and support the planting of ethnic churches. Approximately 49.9 percent of SBC church plants in 2012 were non-Anglo.

NAMB is working to strengthen the strategic placement of missionaries into under-reached and underserved areas by moving toward having one Church Planting Catalyst (CPC) per million people (outside the south region) and prioritizing the deployment of other missionary categories toward areas of greatest needs. There are more than 175 CPCs serving full-time in regions outside of the South. In 2012, NAMB-support Directors of Missions (DOMs) transitioned to the role of CPCs.

IV. Ministry Assignment: Assisting churches by providing missions education and coordinating volunteer missions opportunities for church members.

Realizing that the most effective method for educating Southern Baptists about missions is to involve them in hands-on, active, intentional experiences that foster a thriving missional lifestyle, NAMB believes that the missions education "classroom" includes the mission field itself. NAMB is committed to working with Woman's Missionary Union (WMU) to promote and provide resources for critical age-level missions education organizations, while also affirming additional avenues for missions education for churches through mobilizing opportunities that allow churches to see, engage, and get excited about missions firsthand.

NAMB completed a smooth transition of transferring the Royal Ambassadors and Challengers missions education organizations to WMU. All assets were transferred, as well as associated trademarks. From the March 2011 announcement that RAs and Challengers would be transferred to WMU through the September 1, 2012, completion, NAMB and WMU worked with special sensitivity to the gender-specific focus of the materials and have ensured the longevity of these organizations. NAMB continues to provide missions education resources for SBC churches through avenues such as Baptist Men and in partnership with LifeWay and the International Mission Board.

NAMB delivered missions education and awareness through its resources, conferences, and missionary and staff speaking opportunities. *On Mission*, NAMB's flagship magazine, has three print and digital formats and is circulated to more than 177,000 people. Promotional materials for the Annie Armstrong Easter Offering, as well as the North American Mission Study for all age groups, were delivered to and made available online for all SBC churches and included print and video pieces. Through the Send North America Conference in July 2012, NAMB provided more than 2,000 people insight, inspiration, and information on its Send North America strategy and how to be involved. Stories related to missions personnel and missions efforts are consistently provided via Baptist Press and both print and video stories are available via the namb.net website. Through NAMB's exhibit at the SBC annual meeting, messengers and guests interacted with missionaries from all over North America and learned ways they can be involved in mission experiences.

The Bridge, NAMB's web-based volunteer mission opportunities system, underwent evaluation in 2012, and a new system will be launched in early 2013. Designed for church planters, churches, associations, state conventions and other partners to post volunteer needs and partnership opportunities, it will allow volunteers to search for opportunities using an interactive map of North America and respond directly to those making the requests.

Southern Baptist Disaster Relief continues to be a key avenue for entry into and further development of mission education, experiences, skills, and passions.

V. Ministry Statement: Assisting churches by providing leadership development.

NAMB provides a variety of training opportunities to equip pastors and other church leaders, as well as church planters and missionaries. More than 45 churches participated in five Churches Planting Churches Training events and 40 more in one Multiplying Church Training. The Send North America Conference provided training and networking opportunities for more than 2,000 attendees.

In addition to training events, *Flourish.me* is a website that engages ministry wives and addresses unique and specific needs of ministry. *Sendnetwork.com* provides a variety of training tools for planters as well as other resources that help them to develop in their effectiveness.

NAMB began work on a program of assisting bivocational planters and pastors in acquiring a customized associate's degree in cooperation with a number of SBC institutions of higher learning.

VI. Assisting churches in relief ministries to victims of disaster and other people in need.

Working in partnership with state conventions, NAMB coordinates response to disasters with trained volunteers and compassionate care. Disaster Relief ministries have reported deploying volunteers to various incidents following fires, floods, hurricanes, ice storms, and wind storms. Last year, 397 professions of faith and 2,254 Gospel presentations were recorded, along with 59,583 volunteer days and 2.3 million meals prepared. Updated numbers and current relief efforts can be found at *namb.net/dr*. As of December 2012, total Disaster Relief equipment/units numbered 1,530. There are more than 80,000 trained Disaster Relief volunteers.

To further support these efforts, NAMB purchased and placed into service three road tractors and trailers, four Western Hauler trucks, two equipment trailers, and one mobile command post. In addition, other tools needed for volunteers and their efforts included tents, cots, portable lighting, chainsaws, pressure washers, wheelbarrows, hand tools, personal protection equipment, and rolls of roof sheeting.

As the need for disaster preparedness grows, NAMB developed a Disaster Ready Church resource to assist local congregations to prepare, connect and respond to disasters, with 95 churches now registered for this initiative.

In 2012, NAMB developed a student initiative to engage college students in Disaster Relief efforts. There were 189 college students reported engaged in relief efforts in the aftermath of Kentucky's winter storm in March 2012. More than 250 college students served in New York in December 2012 as a part of Super Storm Sandy response.

Supportive Operations

Church Finance—The Church Finance Ministry Team supports the mission of NAMB in assisting Southern Baptist churches in reaching North America for Christ by providing financial counseling and providing financing for church buildings and sites. In 2012, the Church Finance Ministry Team completed a total of 256 consultations with Southern Baptist churches; approved 34 loans for \$40.3 million; and closed 30 loans totaling \$33.6 million. At the end of 2012, it serviced 398 loans with balances totaling \$145.2 million. There were six loan commitments outstanding totaling \$2.7 million. Delinquent loans past due 90 days or more amounted to \$4.1 million compared to \$4.6 million at the end of 2011.

Matter Referred by the Convention

During the annual meeting of the Southern Baptist Convention in New Orleans, Louisiana, June 19–20, 2012, the Convention referred the following motion to the North American Mission Board for consideration, action, and report.

1. SBC Referral: On Requesting that NAMB not Reduce Funding for Disaster Relief (Items 82 and 95-96, Proceedings of the Southern Baptist Convention, June 19–20, 2012, SBC Annual, pp. 81 and 83)

Motion: Richard Sandberg, Louisiana

"That the Convention ask NAMB to reconsider their decision to scale back disaster relief funding."

Response: In 2012 the North American Mission Board purchased \$1.5 million in new equipment and supplies for Southern Baptist Disaster Relief (SBDR) efforts and hired a new national executive director. These expenditures were outside of our regular budget for SBDR. NAMB has maintained a consistent budget for Disaster Relief in recent years. The amount of assistance we send to state convention partners fluctuates from year to year depending on need and on the amount of money donated to NAMB for Disaster Relief efforts. All donations NAMB receives for Disaster Relief are directed toward state conventions in need of disaster assistance.

Missions Personnel

As NAMB works with its partners to penetrate lostness in North America, a key element to accomplish that must be that we have the right personnel in the right positions and places. NAMB's missionaries and chaplains are excellent role models of people committed to being obedient to Christ in all things so that more will come to know Him. While strategically deployed, our missionaries are also highly accountable, giving Southern Baptists confidence that they are good stewards of the all resources provided to them in their work.

Missionary Categories

As mentioned in last year's report, NAMB combined some of the more traditional missionary categories in order to more clearly define some of the roles of each. The list below shows the approved categories with which NAMB works through Convention partners to deploy and the method of funding for each.

- 1. Church Planter—Jointly or Self-Funded
- 2. Church Planter Apprentice—Fully, Jointly or Self-Funded
- 3. Church Planting Intern—Fully, Jointly or Self-Funded
- 4. Church Planting Team Member—Self-Funded only
- 5. Convention/Local Collegiate-University Missionary-Jointly or Self-Funded
- 6. Summer/Semester Missionary—Fully, Jointly or Self-Funded
- 7. Faith and Work Missionary—Self-Funded only
- 8. Evangelism Catalyst—Self-Funded only
- 9. Church Planting Catalyst—Fully, Jointly or Self-Funded
- Convention Director of Evangelism (non-South conventions only)—Fully, Jointly or Self-Funded
- 11. Convention Director of Missions or Convention Church Planting Director (non-South conventions only)—Fully, Jointly or Self-Funded
- 12. Convention/Local LoveLoud Missionary (non-South conventions only)—Fully, Jointly or Self-Funded
- 13. Mission Support Specialist—Self-Funded only

Methods of Funding Missionaries

- Some missionaries are *fully funded* through and by NAMB, meaning 100 percent of
 the missionary's approved funding (whatever that may be based on their category)
 is from NAMB. These personnel may be national or regional missionaries, student
 missionaries, apprentices, interns, or even state convention missionaries who are fully
 funded for the state convention by NAMB.
- Some missionaries are *jointly funded* through and by both NAMB and state convention partners. The ratio of funding varies per state convention and is outlined in an agreement between NAMB and the state convention.
 - Many church plants/planters are jointly funded through money set aside as Church Planting Funds (CPF) in the cooperative budget with each convention. The amount of funding each church planting missionary receives is ratio-based. The amount varies depending on the strategy of a convention, age of the plant, the trajectory of the plant, the plant's location, and the amount of other funding sources available to the plant (sponsoring church, association, state convention, etc.).
- Some missionaries are self-funded (also known as Mission Service Corps [MSC]-funded).
 Although these missionaries raise their own funding, they are approved/appointed and are held accountable through and by NAMB.

Both Table A and Table B below show the breakdown of missionary units by funding method described above. Please note:

- These numbers are as of January 1, 2013. Missionary count is fluid. Missionaries can begin or end their service at any point during the year.
- These numbers include appointed/approved missionaries only. The numbers do not include non-appointed/non-approved spouses. Prior to 2012, many missionary reports from NAMB included non-appointed/non-approved spouses.
- These numbers do not include many pastors and other practitioners who perform essential missionary functions on a limited-time contract basis.
- These numbers do not include Chaplains (3.597) or Student Missionaries (1.122).

Table A-Missionaries by Funding Method

Funding Method	Missionary Units
Fully	77
Jointly	1,382
Self (MSC)	1,029

Table B-Missionaries by Region/Convention

The following table shows the breakdown of missionary units by funding method noted above within the NAMB Regions and partner conventions.

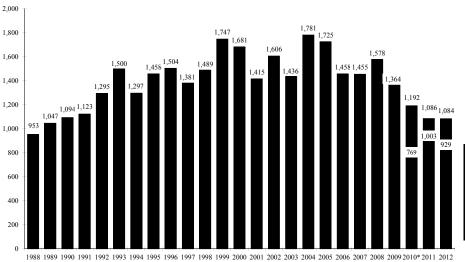
Missionaries by Region/Convention and Funding Method

		Fully	Jointly	Self-Funded (MSC)
National		7		
Canada		11	47	41
Midwest		2		
	Dakotas		10	2
	Illinois		46	6
	Indiana		33	14
	Iowa		17	0

 $\textbf{Table B---Missionaries by Region/Convention and Funding Method} \ (continued)$

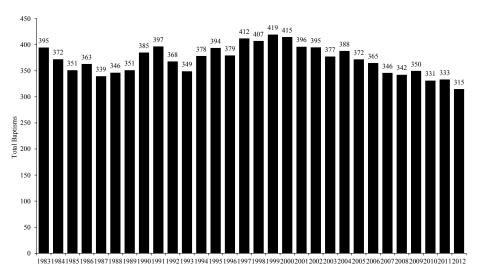
Table B—Missionaries by Region/Conv	ention and rundi	ng Method (Conti	
	Fully	Jointly	Self-Funded (MSC)
Kansas-Nebraska		55	26
Michigan		31	5
Minnesota-Wisconsin		29	12
Missouri		36	9
Ohio		74	20
West Virginia		21	5
Northeast	2		
Maryland-Delaware		25	2
New England	9	63	40
New York	13	35	10
Pennsylvania-South Jersey		45	23
Puerto Rico-Virgin Islands		11	3
South	6		
Alabama		41	34
Arkansas		37	22
Florida		31	25
Georgia		51	67
Kentucky		35	88
Louisiana		51	22
Mississippi		1	17
North Carolina		13	30
Oklahoma		76	46
South Carolina		44	19
Tennessee		5	35
Texas - BGCT		17	95
Texas - SBTC		35	52
Virginia - SBCV		26	2
Virginia - VBMB		8	3
West	8		
Alaska		7	26
Arizona	11	35	44
California		74	32
Colorado		52	74
Hawaii-Pacific		29	7
Montana	8	10	18
Nevada		28	3
New Mexico		16	23
Northwest		50	13
Utah-Idaho		20	9
Wyoming		12	5

Figure 1—New Congregations (Church Plants Plus New Affiliates), SBC, 1988–2012



Source: Reports from State Directors of Missions compiled by the Ministry Controls Group, NAMB, Alpharetta, GA * 2010 was the first year a SBC ID # was required for each reported congregation. In 2012, partners reported 929 new church starts and 155 new affiliations.

Figure 2—Baptisms Reported by SBC Churches, 1983–2012 (In Thousands)



Source: Annual Church Profile, LifeWay Christian Resources, Nashville, TN

Seminary Comparative Data

SEMINARY COMPARATIVE DATA

- 1. Enrollment:
 - a. Total SBC Full-Time Equivalent (FTE) both funded and unfunded (Total credit hours divided by 24):

	2011-2012	2010-2011	2009-2010	3-Yr. Rolling Average
SWBTS	1,617	1,734	1,836	1,729
SBTS	1,987	1,877	1,770	1,878
NOBTS	1,576	1,579	1,536	1,564
SEBTS	1,555	1,482	1,381	1,472
GGBTS	575	621	673	623
MWBTS	604	550	454	536
Total	7,914	7,843	7,650	7,802

b. Actual FTEs approved by the Council of Seminary Presidents for Cooperative Program (CP) Seminary Funding Formula:

	2011-2012	2010-2011	2009-2010	3-Yr. Rolling Average
SWBTS	1,617	1,734	1,836	1,729
SBTS	1.987	1,877	1,770	1,878
NOBTS	1,297	1,219	1,188	1,235
SEBTS	1,555	1,482	1,381	1,472
GGBTS	426	452	445	444
MWBTS	604	550	454	536
Total	7,486	7,314	7,074	7,291

c. CP allocation per SBC student:

			2012–2013
	Total SBC	2012-2013	CP Allocation
	Students	CP Allocation	Per Student
SWBTS	1,617	\$ 9,391,679	\$ 5,808
SBTS	1,987	\$ 8,961,662	\$ 4,510
NOBTS	1,576	\$ 7,792,804	\$ 4,945
SEBTS	1,555	\$ 7,703,467	\$ 4,954
GGBTS	575	\$ 4,020,000	\$ 6,991
MWBTS	604	\$ 4,228,644	\$ 7,001
Total	7,914	\$42,098,256	\$ 34,209

d. Nonduplicating head count (number of students registered and taking one credit hour or more):

	Total Non-SBC	Total SBC	
	Students	Students	Total
SWBTS	250	2,960	3,210
SBTS	605	3,724	4,329
NOBTS	669	3,115	3,784
SEBTS	103	2,857	2,960
GGBTS	322	1,722	2,044
MWBTS	210	1,256	1,466
Total	2,159	15,634	17,793

e. Basic Degrees awarded for the 2011-2012 academic year:

	MDiv		MA & other
	(3-year)	ThM	2-year
SWBTS	153	15	216
SBTS	246	34	102
NOBTS	129	18	50
SEBTS	144	22	70
GGBTS	63	2	43
MWBTS	33	0	38
Total	768	91	519

f. Total Tuition Revenue:

	2012-2013	2011-2012	2010-2011
SWBTS	\$10,507,752	\$10,636,761	\$10,551,067
SBTS	\$16,514,453	\$14,673,698	\$13,487,061
NOBTS	\$ 8,103,739	\$ 7,606,723	\$ 7,021,996
SEBTS	\$ 9,457,660	\$ 8,607,744	\$ 6,474,669
GGBTS	\$ 3,339,000	\$ 2,925,000	\$ 2,759,000
MWBTS	\$ 4,243,000	\$ 3,997,304	\$ 3,410,229
Total	\$52,165,604	\$47,579,440	\$43,704,022

g. Credit Hour Costs: 2012-2013

	Non-	SBC Student	SBC	Student
SWBTS	\$	400	\$	200
SBTS	\$	460	\$	230
NOBTS	\$	444	\$	394
SEBTS	\$	429	\$	214
GGBTS	\$	410	\$	215
MWBTS	\$	250/350*	\$	195

^{* \$250} for non-SBC; \$350 for non-Baptist

h. Annual Cost per Student (for a married student on campus—tuition, fees, books, housing):

	2012-2013	20	12-2013
	Non-SBC		SBC
SWBTS	\$ 13,216	\$	9,216
SBTS	\$ 18,100	\$	14,060
NOBTS	\$ 14,000	\$	12,055
SEBTS	\$ 18,146	\$	12,896
GGBTS	\$ 19,900	\$	15,200
MWBTS	\$ 14,574	\$	12,264

i. Full-Time Faculty Salary Structure Range (Base Salary): Assistant Professor

	2012-2013	20)12-2013	2	2012-2013
	Low]	Median		High
SWBTS	\$ 50,783	\$	57,682	\$	71,660
SBTS	\$ 43,075	\$	51,348	\$	58,105
NOBTS	\$ 44,476	\$	47,730	\$	53,082
SEBTS	\$ 41,309	\$	44,854	\$	46,350
GGBTS	N/A		N/A		N/A
MWBTS	\$ 51,712	\$	52,416	\$	52,500

j. Full-Time Faculty Salary Structure Range (Base Salary): Associate Professor

	2	2012–2013 Low	2	2012–2013 Median	2012–2013 High
SWBTS	\$	56,890	\$	62,978	\$ 71,738
SBTS	\$	51,096	\$	63,243	\$ 71,387
NOBTS	\$	50,408	\$	56,454	\$ 63,966
SEBTS	\$	44,314	\$	50,655	\$ 64,321
GGBTS	\$	48,247	\$	55,000	\$ 59,000
MWBTS	\$	54,600	\$	56,000	\$ 61,903

k. Full-Time Faculty Salary Structure Range (Base Salary): Full Professor

	2	2012–2013 Low	2	012–2013 Median	2012-2013 High
SWBTS	\$	43,707	\$	69,697	\$ 78,917
SBTS	\$	55,175	\$	75,032	\$ 100,549
NOBTS	\$	55,944	\$	63,231	\$ 70,775
SEBTS	\$	43,505	\$	54,813	\$ 67,980
GGBTS	\$	58,000	\$	63,522	\$ 88,214
MWBTS	\$	40,000	\$	59,525	\$ 68,289

1. Percent of total budget that relates to personnel expenses based on each seminary's E&G budget (salaries and benefits):

	2012-2013	2011-2012	2010-2011
SWBTS	70.49%	73.87%	73.32%
SBTS	72.50%	69.60%	66.70%
NOBTS	70.00%	69.50%	68.90%
SEBTS	68.00%	67.00%	67.00%
GGBTS	70.00%	70.00%	71.00%
MWBTS	64.00%	61.00%	64.00%

Part 3

 $m. \ \ Statement of Income for 2011-2012:$

		Seminary	Seminary Statement of Income: 2011-2012	ncome: 2011–2	012		
	SWBTS	SBTS	NOBTS	SEBTS	GGBTS	MWBTS	Total
Operating Income							
Tuition and Fees	\$10,507,752	\$14,673,698	\$ 7,606,723	\$ 8,906,726	\$ 2,878,995	\$ 3,630,760	\$ 48,204,654
Auxiliary Enterprises	8,209,097	5,850,069	2,102,567	4,178,964	2,019,253	750,621	23,110,571
Cooperative Program	9,391,679	9,288,972	7,792,804	7,743,301	3,857,450	3,995,576	42,069,782
Private Gifts	5,820,370	3,488,027	5,760,754	1,549,766	4,650,672	1,805,622	23,075,211
Endowment Income	2,664,253	Included in Ivestments	1,369,115	956,458	315,670	38,090	5,343,586
Investments		2,673,546	3,355,363		132,208	-0-	6,161,117
Return in Beneficial Interest Trust	(066,660)	Included in Investments	n/a	119,425	n/a	(11,001)	8,434
Other Income	883,010	304,599	308,194	450,980	137,031	106,688	2,190,502
Total Income	\$37,376,171	\$36,278,911	\$28,295,520	\$23,905,620	\$13,991,279	\$10,316,356	\$150,163,857
% of CP to Total Income	25.13%	25.6%	27.5%	32.4%	27.6%	38.7%	

Institutions

GOLDEN GATE BAPTIST THEOLOGICAL SEMINARY

201 Seminary Drive, Mill Valley, California 94941

MILTON BROCK, Chairman JEFF IORG, President

Golden Gate Seminary derives its name from a bridge – an iconic, stunning combination of ingenious engineering and artistic design. The bridge motif is a fitting symbol for several aspects of our work – including our mission, operational plan, multicultural identity, and scope of influence. Golden Gate teaches students to help lost people cross over to faith in Jesus, spans the American West with its multicampus system, connects people from many cultures in a multi-ational community, and reaches around the world with graduates on every continent (except the very cold one down south!). We are a bridge-building community of faith.

This past year has been a healthy year of accomplishing our mission of shaping leaders who expand God's kingdom around the world. We have been and plan to remain resolutely focused on our mission – avoiding needless controversy and energy-draining diversions from our core assignment. Southern Baptists expect us to produce pastors, missionaries, church staff leaders, and other kingdom workers. We are glad for the assignment and happy to fulfill it on your behalf

Accomplishing our mission is not without challenges unique to the American West, and particularly to California. When you read about the high cost of housing, exorbitant cost of living, onerous tax burden, political liberalism, and moral debauchery in California – keep in mind the Golden Gate family is profoundly impacted by these realities. Rather than shrink from them, we have embraced the challenge of being a biblically-centered, missionally-driven, globally-focused community in a difficult place.

While you might think these external factors are our most significant challenges, they really are not. Our most significant challenge is grappling with the changing nature of delivering theological education and the changing make-up and expectations of students. Theological education – delivery methods, not content – is changing more rapidly than at any time since the invention of the printing press. Making sure we maintain high educational standards while field-testing and adopting new methodologies is difficult. Our faculty should be commended for rising to the challenge and making these changes in such positive ways.

Several key achievements have marked this past year. Here are some of the highlights.

Establishing fully online programs

When the Association of Theological Schools (ATS) approved fully-online Master of Theology programs in July 2012, we were immediately authorized to offer this degree. We have been steadily building this program over the past several years in anticipation of this action by our accrediting agency. When the new standards were adopted by ATS, it was an easy transition to offering the Master of Theology program fully online. We have also applied for permission to offer the Master of Divinity in this format and will begin this program as soon as accreditation approval is secured.

Creation of a biblical counseling program

If our culture continues its downward moral spiral, churches will more and more be seen as islands of sanity in a sea of human dysfunction. Church-based programs to guide people, support families, and repair broken relationships will become more vital. Communicating the

gospel as the power to change lives and the Bible as the guide for a changed life is the focus of our new Master of Arts in Christian Counseling degree.

Expansion of chaplain training

As a subset of our new counseling program, we have also created a new Master of Divinity with a Concentration in Chaplaincy. Golden Gate has always trained chaplains – particularly military chaplains of whom we are very proud! This new program devotes increased resources to teaching students to work as military, hospital, and corporate chaplains. Our program creates leaders who are intentional with the gospel and equipped to engage crisis situations effectively.

We are grateful for special gifts this past year to create a scholarship fund for chaplain candidates. This extra financial assistance will make it even more possible to train additional chaplains to work in various ministry settings.

New option for Korean speaking students

Golden Gate has a long history of effective ministry in the Korean community. We have several Korean faculty members and other staff members. Koreans and Korean-Americans usually comprise about 25% of our total student body. Yet, even with this healthy impact, we have discovered a way to do more.

We have launched a Korean-English Bilingual (KEB) program. The "bilingual" aspect works this way. The classroom instruction and submissions by students are in Korean. The students must have sufficient English capability to interact with the seminary in all other venues. This less strenuous English proficiency requirement has made seminary training possible for a significant new population of students who want to attend Golden Gate – without compromising any of our academic standards. We still have a large of number of Koreans with higher English proficiency in our regular English language degree programs.

We projected an aggressive start for this new approach, but enrollment exceeded expectations by more than 50%. We are excited about the possibilities of growth in this program in the next few years.

Expansion of the PhD program

Since we launched our PhD program in 2007, we have operated at maximum enrollment. We have usually had more applicants than we could admit, which helped with the quality of our program but also forced us to turn away good candidates. We have now expanded the PhD program to include theology as a major field, bringing more of our faculty into teaching roles and opening the program to additional enrollment.

This expansion has attracted even more applicants, and we anticipate continuing to operate at maximum capacity in the foreseeable future. The strength of our program is demonstrated in the recent employment of our graduates to teach at schools like Union University and Western Seminary. We are also graduating pastor-theologians who will help stabilize the doctrinal integrity of Southern Baptists in the Western United States.

Addition of a new international partner

This past year, we inaugurated a partnership with the Mexican Baptist Theological Seminary in Mexico City. Our partnership focus is three-fold. We are sending professors and PhD students to teach short-term courses for them. We are consulting with them on curriculum design and pedagogical improvement. We are hosting some of their students, attempting to help them earn doctoral degrees so they can return as indigenous professors for their school.

Golden Gate has embraced this partnership enthusiastically. Giving away our expertise to help another seminary has improved our school in many ways. Giving always blesses the donor more than the recipient – whether it's a person or an institution making the gift.

We are also investigating partnerships with two other seminaries and hope to report about them in future years. These strategic alliances are each unique in their contribution to Golden Gate, the kind of assistance we offer them, and the results we will achieve.

Key leaders called to other roles

One way to measure organizational strength is when our key leaders move to even more significant leadership roles in other organizations. Two of our most gifted leaders were called to new roles this past year. Dr. Thomas Jones (formerly Vice-President for Institutional Advancement) is now the President of Williams Baptist College. Dr. David Johnson (formerly the Director of the Arizona Campus) is now the Executive Director of the Arizona Southern Baptist Convention.

We are delighted these men made such a significant contribution to Golden Gate that other ministry partners chose them as senior executive leaders.

Future development of the Northern California Campus

Golden Gate continues to pursue enhancement of the Northern California Campus in Mill Valley, California. Plans include new student housing, new faculty housing, remodeled student housing, and other general campus improvements.

We have been negotiating these plans with Marin County leaders since 2010. The seminary is facing entrenched philosophical, political, and legal opposition. We anticipate this process will take several more years to resolve.

Enrollment report

Golden Gate operates five fully accredited campuses in Mill Valley, California (San Francisco area); Brea, California (Los Angeles area); Phoenix, Arizona; Denver, Colorado; and Vancouver, Washington.

In addition, Golden Gate supports 62 Contextualized Leadership Development centers in partnership with Southern Baptist churches, associations, and state conventions. The centers offer courses in English, Burm-Chin, Korean, Thai-Lao, Cambodian, Karen, Portuguese, Mein, and Chinese.

Golden Gate enrolled 2,044 students in all programs at all locations in 2011–2012 and graduated 249 students.

Full-Time Eq	uivalent Enrollm	ent Report by	Campus for 2011-	-12
_	Total		Total SBC	Total SBC
Campus	Enrollment	Total FTE	Formula FTE	Funded FTE
Northern California	874	362	305	305
Southern California	259	72	61	61
Pacific Northwest	76	27	27	23
Rocky Mountain	95	37	32	16
Arizona	118	40	37	21
CLD Centers	622	139	112	0
Totals* * Online courses are not included	2,044	677	574	426

	Equivalent 2007–2008	Enrollment 2008–2009	by Degree Pr 2009–2010	ogram 2010–2011	2011-2012
Prebaccalaureate		2000 2009	2007 2010	2010 2011	2011 2012
Diploma-CLD	233	249	328	243	203
Diploma-Other	34	37	33	28	36
Basic Degrees					
MDiv	245	223	226	230	243
MA	115	96	91	87	104
Special Status (includes PMT)	14	18	16	19	20
Advanced Degrees					
DMin	85	83	80	77	81
ThM	4	6	9	12	12
PhD	7	19	18	27	30
Total FTE	737	731	801	723	729
Total SBC Funded FTE	393	451	445	452	426
Nonduplicating Enrollment	1,812	1,768	2,160	1,998	2,276*
New Students	613	658	578	728	774
Graduates * Online courses are not included	269	298	279	328	249

Matters Referred by the Convention

During the annual meeting of the Southern Baptist Convention in New Orleans, Louisiana, June 19–20, 2012, the Convention referred the following motions to Golden Gate Baptist Theological Seminary for consideration, action, and report.

1. SBC Referral: On Requesting the Seminaries and the Executive Committee to Concur in a Cooperative Program Reallocation to Benefit the International Mission Board (Items 17 and 56, Proceedings of the Southern Baptist Convention, June 19–20, 2012, SBC Annual, pp. 60 and 70)

Motion: Brad Atkins, South Carolina

"That in view of the historic national GCR adoption in Orlando, Florida, two years ago and in response to the subsequent actions that have been taken by our state conventions and the Southern Baptist Convention Executive Committee, that the presidents and trustees of our Southern Baptist Convention seminaries prayerfully consider the possibility of them blessing the efforts of the International Mission Board by allowing their current portion of the Cooperative Program budget be reallocated from 21.92% to 21.0% and request that the Executive Committee channel this percentage difference to then be given to the International Mission Board in an effort to help our Southern Baptist Convention missionaries reach the unreached people groups around the world, and that after prayerfully researching over the feasibility of this action, report back to the Southern Baptist Convention meeting next year in Houston, Texas."

Response: The six seminaries of the Southern Baptist Convention are totally committed to the Great Commission and to the increased deployment of our students and graduates in the work of the International Mission Board. Each of our seminaries works closely with the IMB in an unprecedented level of partnership. Our shared goal of commissioning and sustaining an increased number of missionaries on the field requires that the seminaries and the IMB work together to ensure that students graduate without the incumbrance of

educational debt, so that they are ready for full deployment. Furthermore, the seminaries have voluntarily agreed to the reduction in CP funds by the elimination of the SBC Capital Needs Budget and the alteration of the formula for the distribution of CP budget overages. This has already shifted millions of dollars from the seminaries to the International Mission Board. Furthermore, we agree with IMB President Tom Elliff in his statement to the SBC Executive Committee that this proposed shift in funds would harm, rather than enhance, the missionary task. Any decrease in Cooperative Program funds to the seminaries would be devastating to our students—the very people we are working so hard to get into the mission fields. Therefore, we emphatically recommend no change in the SBC Cooperative Program allocation formula at this time.

2. SBC Referral: On Requesting a Committee to Report the Views of SBC Founders on Predestination and Election (Items 83 and 97, Proceedings of the Southern Baptist Convention, June 19–20, 2012, SBC Annual, pp. 82 and 83)

Motion: Channing Kilgore, Tennessee

"That the Southern Baptist Convention of New Orleans, Louisiana, 2012, commission an historical research committee to research and publish their findings, even if in summary form, in the annual *Book of Reports* next year at the Southern Baptist Convention in Houston, Texas, 2013, the theological position and view(s) of the Southern Baptist founders in 1845 regarding predestination and election and how they understood these terms."

Response: The six seminaries of the Southern Baptist Convention are entrusted with the task of theological education, including the teaching of Baptist history. Each of our schools, including Golden Gate Baptist Theological Seminary, offers a full range of instruction on church history and the history of the Baptists, including the founders of the Southern Baptist Convention. Furthermore, the six seminaries serve Southern Baptists together through the SBC Historical Library and Archives, located in Nashville, Tennessee. This internationally respected resource serves to preserve and make accessible the entire history of the Southern Baptist Convention, including our founding era. The theological convictions held by our founders on these and other doctrines are thoroughly documented and analyzed in materials available to all Southern Baptists through the SBC Historical Library and Archives. These matters are covered thoroughly in our academic curricula and in our classrooms. Beyond this, the advisory committee established by Dr. Frank Page, President and CEO of the Executive Committee of the Southern Baptist Convention, has been assigned the consideration of these and similar issues. Therefore, we do not recommend the establishment of another historical research committee at this time.

MIDWESTERN BAPTIST THEOLOGICAL SEMINARY

5001 North Oak Trafficway, Kansas City, Missouri 64118

KEVIN SHRUM, Chairman JASON K. ALLEN, President

In Arthur Schlesinger's award-winning biography of Franklin Roosevelt, he famously labeled the economic and political malaise of the 1920s and 30s as "the crisis of the old order." Schlesinger argued that political, cultural, and economic norms were changing so rapidly that, coupled with government inaction, coalesced to form a crisis of the American status quo – a crisis that would upend society and necessitate re-envisioning American economic and social policy. Observers of higher learning, including theological education, likewise acknowledge a crisis exists in many of the seminaries and divinity schools in America. Admittedly, crisis is a tired word. We often hear of America's political crises, economic crises, geo-political crises, and of cultural crises. Yet when subjected to careful review, the state of theological education in North America must be deemed a state of crisis. This current crisis evidences itself in at least two areas. First, most theological institutions in America find themselves to one degree or another mired in a crisis of resources. The escalating costs of higher education prove daunting for even the most well-endowed institutions, and diminishing financial support from churches, denominations, and donors accentuate this challenge. These fiscal realities, and more, have been like a spiraling whirlpool drawing most every theological institution into its vortex. The persistent generosity of Southern Baptists through the Cooperative Program has proven to mitigate this fiscal challenge. However, even Southern Baptist seminaries are not immune.

Yet, the most urgent and consequential crisis in theological education is not one of funding. It is more fundamental and philosophical; the crisis is one of identity. What is a seminary to be? Stemming from and coupled with this crisis of identity is a crisis of mission. What is a seminary to do? A seminary should be a pre-committed entity – looking to Scripture for its purpose and mission. A careful review of the New Testament reveals that the focal point of Christ's redemptive and kingdom work is the local church. Therefore, the singular rationale, biblically-speaking, for a seminary is to undergird the ministry of the local church. To this end, and with this clarity of vision, Midwestern Baptist Theological Seminary unequivocally and unreservedly exists for the church.

Existing For the Church shapes all that Midwestern Seminary is and hopes to be. Every institutional initiative, program, personnel hire, or curricular component is subjected to one overarching question: How will this serve the churches of the Southern Baptist Convention? By New Testament mandate, denominational expectation, and self-imposed determination, Midwestern Seminary is resolute in its commitment to serve the local church. Thankfully, there is no question of identity or mission. Trustees and donors are not being polled to form the identity of Midwestern Seminary. Focus groups are not being assembled to inquire about what our market niche should be. Faculty and students are not being surveyed to find our mission. On the contrary, with appropriate self-confidence, Midwestern Seminary is unquestionably committed to serving the church, and it is unapologetically bending her resources and energies toward this end.

For the Church is a vision to be implemented over every square inch of Midwestern Seminary's campus, and a message to be carried to every corner of this great denomination. As Midwestern Seminary seeks to fulfill its mission to serve the churches of the Southern Baptist Convention, doubtlessly Southern Baptists will be pleased, and God will be honored in our efforts.

In fact, Midwestern Seminary is already seeing the evident signs of God's favor abiding on her as an institution. The spring 2013 semester enables Midwestern Seminary to boast its highest spring enrollment in history. This is a sign that points to forward momentum in Kansas City. Additionally, though the current fiscal and economic realities bring ongoing operational challenges, Midwestern Seminary will be completed with her new chapel and conference center in March 2013. Indeed, with growing enrollment, completed construction and renovated campus facilities, Midwestern Seminary is on the move.

Yet, regardless of the visible signs of blessing and favor, or the seasonality of such signs, this much remains true: Midwestern Seminary is absolutely committed to serving the churches of the Southern Baptist Convention by training pastors, ministers, and evangelists for their service.

ENROLLMENT

Unduplicated Head Count Enrollment	2007-08	2008-09	2009-10	2010-11	2011–12
Prebaccalaureate (Dip-Ministering Wives)	38	28	31	34	16
CLD (taking Associate-level courses)	92	118	139	141	145
Undergraduate (Bachelor's & Associate)	217	213	241	200	262
Basic Degrees (MDiv, MACE, MACM,					
MACO, MA-)	510	508	495	469	639
Advanced Degrees (PhD, DMin, DEdMin)	149	174	209	332	404
Total	1,006	1,041	1,115	1,176	1,466
Credit Hours	2007-08	2008-09	2009-10	2010-11	2011-12
Prebaccalaureate (Dip-Ministering Wives)	74	82	101	52	43
CLD (taking Associate-level courses)	569	552	744	810	1,113
Undergraduate (Bachelor's & Associate)	4,266	4,092	4,711	5,526	5,473
Basic Degrees (MDiv, MACE, MACM,					
MACO, MA-)	6,687	6,547	6,140	7,648	8,157
Advanced Degrees (PhD, DMin, DEdMin)	772	885	1,092	1,909	2,667
Total	12,368	12,158	12,788	15,945	17,453
SBC Annual Formula FTE	2007-08	2008-09	2009-10	2010-11	2011-12
Annual Total	463	437	454	550	604
Three-year rolling average	440	454	451	480	536
New Student Unduplicated					
Head Count Enrollment	2007-08	2008-09	2009-10	2010-11	2011-12
Prebaccalaureate (Dip-Ministering Wives)	28	19	11	18	7
CLD (taking Associate-level courses)	20	35	26	41	27
Undergraduate (Bachelor's & Associate)	79	79	43	62	57
Basic Degrees (MDiv, MACE, MACM,					
MACO, MA-)	154	152	94	188	211
Advanced Degrees (PhD, DMin, DEdMin)	33	31	124	152	118
Total	314	316	298	461	420
Graduates	2007-08	2008-09	2009-10	2010-11	2011-12
Prebaccalaureate (Dip-Ministering Wives)	2	1	3	3	1
Undergraduate (Bachelor's & Associate)	25	22	34	31	41
Basic Degrees (MDiv, MACE, MACM,					
MACO, MA-)	69	55	60	61	71
Advanced Degrees (PhD, DMin, DEdMin)	16	9	23	11	28
Total	112	83	120	106	141

Cooperative Program (CP)						, , , , , , , , , , , , , , , , , , ,				
Allocation and Education and General Expenses	al	2007–08		2008-09		2009–10		2010–11		2011–12
Total CP allocation	\$3	3,487,999	\$.	3,525,787	\$3	3,675,166	\$3	3,884,910	\$3	,995,576
Total educational & general										
(E&G) expenses	\$6	5,262,082	\$	7,038,600	\$	7,857,269	\$9	9,180,922	\$8	,921,179
CP allocation per SBC										
annual formula FTE	\$	7,533	\$	8,068	\$	8,095	\$	8,093	\$	7,454
CP allocation per unduplicate	ed									
head count student	\$	3,467	\$	3,387	\$	3,296	\$	3,303	\$	2,726
CP allocation per total										
credit hours	\$	282	\$	290	\$	287	\$	244	\$	229
CP allocation per total										
E&G expenses		0.557		0.501		0.4677		0.423		0.448
E&G expenses per unduplica	ted									
head count student	\$	6,225	\$	6,761	\$	7,047	\$	7,807	\$	6,085
E&G expenses per total										
credit hours	\$	506	\$	579	\$	614	\$	576	\$	511
Faculty		2007-08		2008-09		2009–10		2010-11		2011–12
Full-time teaching &										
administrative faculty		23		23		25		36		32
Part-tme/adjunctive faculty		48		41		37		52		68
Full-time equivalent										
(FTE) faculty		40		35		44		40		36

Matters Referred by the Convention

During the annual meeting of the Southern Baptist Convention in New Orleans, Louisiana, June 19–20, 2012, the Convention referred the following motions to Midwestern Baptist Theological Seminary for consideration, action, and report.

1. SBC Referral: On Requesting the Seminaries and the Executive Committee to Concur in a Cooperative Program Reallocation to Benefit the International Mission Board (Items 17 and 56, Proceedings of the Southern Baptist Convention, June 19–20, 2012, SBC Annual, pp. 60 and 70)

Motion: Brad Atkins, South Carolina

"That in view of the historic national GCR adoption in Orlando, Florida, two years ago, and in response to the subsequent actions that have been taken by our state conventions and the Southern Baptist Convention Executive Committee, that the presidents and trustees of our Southern Baptist Convention seminaries prayerfully consider the possibility of them blessing the efforts of the International Mission Board by allowing their current portion of the Cooperative Program budget be reallocated from 21.92% to 21.0% and request that the Executive Committee channel this percentage difference to then be given to the International Mission Board in an effort to help our Southern Baptist Convention missionaries reach the unreached people groups around the world, and that after prayerfully researching over the feasibility of this action, report back to the Southern Baptist Convention meeting next year in Houston, Texas."

Response: The six seminaries of the Southern Baptist Convention are totally committed to the Great Commission and to the increased deployment of our students and graduates in the work of the International Mission Board. Each of our seminaries works closely with the IMB in an unprecedented level of partnership. Our shared goal of commissioning and sustaining an increased number of missionaries on the field requires that the seminaries and the IMB work together to ensure that students graduate without the incumbrance of educational debt, so that they are ready for full deployment. Furthermore, the seminaries have voluntarily agreed to the reduction in CP funds by the elimination of the SBC Capital Needs Budget and the alteration of the formula for the distribution of CP budget overages. This has already shifted millions of dollars from the seminaries to the International Mission Board, Furthermore, we agree with IMB President Tom Elliff in his statement to the SBC Executive Committee that this proposed shift in funds would harm, rather than enhance, the missionary task. Any decrease in Cooperative Program funds to the seminaries would be devastating to our students—the very people we are working so hard to get into the mission fields. Therefore, we emphatically recommend no change in the SBC Cooperative Program allocation formula at this time.

2. SBC Referral: On Requesting a Committee to Report the Views of SBC Founders on Predestination and Election (Items 83 and 97, Proceedings of the Southern Baptist Convention, June 19–20, 2012, SBC Annual, pp. 82 and 83)

Motion: Channing Kilgore, Tennessee

"That the Southern Baptist Convention of New Orleans, Louisiana, 2012, commission an historical research committee to research and publish their findings, even if in summary form, in the annual *Book of Reports* next year at the Southern Baptist Convention in Houston, Texas, 2013, the theological position and view(s) of the Southern Baptist founders in 1845 regarding predestination and election and how they understood these terms."

Response: The six seminaries of the Southern Baptist Convention are entrusted with the task of theological education, including the teaching of Baptist history. Each of our schools, including Midwestern Baptist Theological Seminary, offers a full range of instruction on church history and the history of the Baptists, including the founders of the Southern Baptist Convention. Furthermore, the six seminaries serve Southern Baptists together through the SBC Historical Library and Archives, located in Nashville, Tennessee. This internationally-respected resource serves to preserve and make accessible the entire history of the Southern Baptist Convention, including our founding era. The theological convictions held by our founders on these and other doctrines are thoroughly documented and analyzed in materials available to all Southern Baptists through the SBC Historical Library and Archives. These matters are covered thoroughly in our academic curricula and in our classrooms. Beyond this, the advisory committee established by Dr. Frank Page, President and CEO of the Executive Committee of the Southern Baptist Convention, has been assigned the consideration of these and similar issues. Therefore, we do not recommend the establishment of another historical research committee at this time.

NEW ORLEANS BAPTIST THEOLOGICAL SEMINARY

3939 Gentilly Blvd., New Orleans, LA 70126

DAVID E. CRANFORD, Chairman CHARLES S. KELLEY, JR., President

Introduction

2012 was a terrific year at New Orleans Baptist Theological Seminary. We saw a growth in students, a growth in giving, and most importantly, a growth in possibilities. We approached historic highs in most categories, and set new "all time" records in several areas. We reached the critical point necessary to allow us to redefine our possibilities for the future. Our greatest challenge is the stability of the Cooperative Program and its lack of funding for non-traditional seminary students. Our greatest opportunity is the ability to provide some form of theological education for any God-called Southern Baptist on the face of the earth. 2012 was indeed a terrific year, and the early indicators are 2013 will be even stronger.

We Follow the Called

More than thirty years ago we began pushing theological education out from the campus to churches in the states we serve, creating a regional network of extension centers making seminary accessible for those God called in Louisiana, Mississippi, Alabama, Georgia, and Florida who could not move to the New Orleans area. To that network we added a class schedule making it possible for students to be campus visitors or campus residents, a mentoring program for students working on the church field, and online classes available from anywhere in the world. We also added certificates to provide training for specific areas of ministry in addition to the traditional broad-based degrees normally found in a seminary. NOBTS is now a ministry-training cafeteria. We follow the called, enabling them to tailor a seminary education to their callings, their circumstances, and their learning styles. We will make some form of seminary training available to any God-called Southern Baptist anywhere in the world.

The Called Came

In 2012 we reached several new milestones. We had the largest enrollment in the MDiv program in our history. Our December graduation was the largest winter graduation in our history. Our May graduation was the largest spring graduation in our history. We had the largest enrollment in our Professional Doctoral Program that we have ever had. Several individual programs are surging near record levels. Initial enrollment for this fall is larger than the initial enrollment in 2004, which was the year of our highest enrollment ever. We are in fact becoming larger than we have ever been.

Southern Baptists Gave

No one can recall a more exciting year of giving by Southern Baptists to our seminary. A family foundation gave us \$2,000,000 to build a new apartment building with eight two-bedroom apartments. Another family started a new endowed chair in counseling. We received significant gifts for scholarships for African-American students, for bivocational and small church pastors, and for hearing impaired students, among others. The Providence Fund, which goes straight to our operating budget, exceeded its goal for the second year in a row. For the second year in a row, summer gifts, usually minimal, hit a new record. Total gifts received exceeded \$5,000,000 for the year. Our fiscal challenges are very real, but the progress we see is encouraging.

The CP Challenge

Our greatest challenge is adjusting our business model to declining CP income. Two factors are responsible for the decline. As the overall CP income shrunk during the Great Recession, so did our portion of CP. In addition, the shape of our student body is different in the aftermath of Hurricane Katrina. Prior to the storm about 60% of our student body were on-campus students and 40% were off-campus students. Today that percentage is reversed. Because CP distribution is based largely on a school's on-campus enrollment, our portion of CP for theological education is therefore smaller. In the coming year we will have 279 unfunded FTEs solely because those students took their classes in an extension center rather than on our main campus. We are receiving a smaller piece of a smaller pie even though we are approaching enrollment records.

To address this challenge we give careful attention to teaching our students about the importance and success of the CP funding strategy, and we challenge our faculty to promote CP giving at every opportunity in the churches. All SBC ministries will benefit if we grow the size of the CP pie. We work very carefully at efficiency of operation. We are increasing tuition revenue through higher charges and more students. For the first time our tuition revenue will be higher than our CP revenue. We also retooled our development program in some significant ways in order to increase that portion of our revenue stream. In a Convention with so many small to medium size churches and with such a great passion to send missionaries to the world, the battle to keep theological education affordable is a battle worth fighting.

The bottom line at NOBTS is this: whatever challenges there may be, this is the greatest time of opportunity we have ever had. We are redefining possible. Here are some features of the "new normal" we anticipate in the foreseeable future:

4,000 plus students enrolled each year

60,000 plus credit hours taught each year

\$1,000,000 plus in annual giving to the Providence Fund

\$75,000,000 plus in endowment

We have larger goals beyond these, and goals in other areas, but this is an indication of why we believe at NOBTS, the best is yet to come!

Ministry Report

Overview

The mission of New Orleans Baptist Theological Seminary is "to equip leaders to fulfill the Great Commission and the Great Commandments through the local church and its ministries." Our goal is to help churches learn to grow again by training today those who will lead churches tomorrow. We want NOBTS graduates to have the heart and skill to witness effectively, disciple believers, and build healthy churches. And we want to make theological education accessible to every God-called man or woman on the planet.

Good seminaries are built upon strong faculties, and NOBTS has such an excellent faculty. The NOBTS faculty consists of well-trained and well-credentialed scholars who rank nationally in their research and writing, especially through the Seminary's research institutes. The faculty also excels in innovative teaching and the use of cutting edge educational technology. In addition, this faculty has significant ministerial experience – they don't just teach about ministry theoretically, but practically out of their own experience. Various faculty members have served in virtually every church staff position or denominational position, as well as church planting in North America and around the world. The NOBTS faculty takes seriously the task of fulfilling the Great Commission.

The following sections report on the Seminary's achievements in the specific ministry areas assigned to NOBTS by the SBC:

Assisting churches by programs of prebaccalaureate and baccalaureate theological education for ministers.

NOBTS has been offering baccalaureate theological education since its inception in 1918. Since its first graduating classes, NOBTS (then called Baptist Bible Institute) graduated students with certificates, diplomas, and undergraduate degrees. Today, Leavell College offers undergraduate certificates and degrees to over a thousand students around the Southeast through courses on the main campus, extension centers, and the internet. The distinctive focus of Leavell College is to provide ministerial training for non-traditional adult learners, many of whom are lay ministers or bivocational ministers already serving in churches without the benefit of formal theological training. The average age of Leavell College students is over 30 years old.

Leavell College is distinctive from some similar programs in that (a) the target students for Leavell College are older non-traditional students, not typical college-age students; (b) the curriculum of Leavell College is focused on providing ministerial training for nontraditional students; (c) all Leavell College students must give clear evidence of ministerial calling; (d) the calling of younger students is further confirmed with an additional in-person meeting; (e) the entire curriculum provides specific training for church-related ministry (except for a few general education courses required by accreditation agencies).

Total Leavell College enrollment for the 2011-12 academic year was 1,576 students, including 637 certificate students, and 939 diploma, associate, and baccalaureate students. One significant area of training is in the Church Leadership certificate program, which is now being offered at many locations in the Southeast to train lay leaders and bivocational ministers through state conventions, associations, and churches, from small churches to megachurches, including specialized certificates for French Haitians, Hispanics, Koreans, and African Americans.

Some of the unique programs offered through Leavell College include the following:

- Leavell College is now offering an online degree completion option in which students with associate degrees or partial college credits can complete their Bachelor of Arts in Christian Ministry degree through online classes, wherever they live.
- Leavell College now offers five certificates offered completely or primarily online: the Biblical Studies certificate, the Christian Education certificate, the Christian Ministry certificate, the Basic Women's Ministry certificate, and the Advanced Women's Ministry certificate.
- Leavell College now offers about 20 classes online each semester.
- Ethnic language certificate programs are offered in Vietnamese, Spanish, Cambodian, Haitian, and Korean.
- Special undergraduate programs are offered at Angola State Penitentiary and the Louisiana Correctional Institute for Women in Louisiana, Parchman Prison in Mississippi, and Phillips Prison in Georgia. These students have used their training to bring a powerful spiritual influence in their prison setting, resulting in over 100 professions of faith among fellow convicts each year.
- The Seminary in partnership with Advance International, associated with Hunter's Glen Baptist Church in Plano, Texas, is providing certificate level training for ministers in Manado and Jakarta, Indonesia, and similar training via CDs for national leaders in many areas in Southeast Asia. Similar training is being conducted in other areas such as the Caribbean.

 A newly revised major in Music and Worship has been approved in Leavell College, and a Foundation for Missions Service certificate available online that meets the criteria established by the IMB for theological training for missionary spouses.

Assisting churches by programs of master's level theological education forministers.

The graduate degrees at NOBTS are continually re-evaluated in order to provide cutting-edge quality for today's ministry needs. With an eye toward training leaders for church leadership, the Master of Divinity program is designed to prepare students with the seven key competencies essential for effective ministry: Christian theological heritage, Biblical exposition, worship leadership, servant leadership, disciple making, interpersonal relationship skills, and spiritual character formation. Efforts are made to ensure that all NOBTS graduates achieve at least a minimal level of these key competencies.

Master's degree students comprise the largest segment of student enrollment at NOBTS. Total master's degree enrollment for 2011-12 was 1,716 students, including 1,285 Master of Divinity students and 166 Master of Arts in Christian Education students. The master's degree enrollment includes 763 New Orleans campus students and 953 students at 14 extension centers placed strategically throughout the Southeast.

The focus of training for master's degrees at NOBTS is to blend the best of scholarship in the classical disciplines with effective practical training. The classical training is excellent, enriched by the Seminary's research centers and opportunities to hear world class scholars such as at the Greer-Heard Point-Counterpoint Forum. The minister's tool kit, however, must include not just head knowledge, but hands-on training in the skills necessary to be effective ministers. In addition to the high academic quality of Seminary classes, the following opportunities have been created to teach our students practical skills in ministry:

- All NOBTS graduate students take a Personal Evangelism course giving them hands-on
 experience in witnessing. Last year the students in this course alone reported approximately
 4,835 witnessing encounters, leading to 334 professions of faith and 67 baptisms. In
 addition, the NOBTS faculty helped host the New Orleans Crossover experience with
 NAMB, which produced over 1,300 professions of faith.
- In partnership with our local association (NOBA), the Louisiana Baptist Convention, and NAMB, Unlimited Partnerships is providing discipleship leaders in storm-impacted churches under the mentorship of leading Christian educators around the nation. Under the direction of Bill Taylor, this program has already raised funds and placed over 30 discipleship ministers in the New Orleans area.
- Many of our students serve in our MissionLab program, housed in the Price Center for Urban Missions. Last year MissionLab hosted approximately 3,900 persons from churches around the SBC to minister in the New Orleans area with evangelistic ministry.
- In the past year, our Church Planting program has taken 50 students on mission trips
 to cities including Seattle, Washington; Los Angeles, California; Cheyenne, Wyoming;
 Miami, Florida; and Toronto and Vancouver, British Columbia, Canada, in order to expose
 the church planting students to the lostness in North America.
- Fifty-three NOBTS students served in summer missions positions in the United States in summer 2012, including those working at M-fuge and Centrifuge.
- NOBTS faculty members have led numerous mission trips last year to places including Haiti, Greece, Indonesia, China, Peru, Russia, Ukraine, the Caribbean, Cuba, Canada, and the United States.

- Since 2005, 133 NOBTS graduates have been commissioned by the IMB to serve as missionaries around the world, with an additional 5 missionaries commissioned in the last academic year.
- The Seminary revised its Church Ministry track of the Master of Divinity program, allowing students to learn by being mentored in an internship as a pastor, church staff member, or collegiate minister as a constituent part of their training.

The graduate program has also focused on providing a cafeteria-style variety of delivery systems so that students with busy ministerial schedules can find time for quality theological education, including the following:

- Courses are offered not only in normal on-campus semester length classes, but also in extension center classes, Saturday classes, one-week classes, night classes, hybrid classes, and Internet classes.
- Online graduate certificates are currently offered in Biblical Studies, Biblical Languages, Greek Studies, Hebrew Studies, and Missions.
- About 50 graduate Internet courses are offered online every semester.
- The largest area of increase last year in the graduate programs was in hybrid classes, in which student enrollment essentially doubled. Hybrid classes shift much of the burden of learning to students, while reducing classroom seat time.
- NOBTS now offers a distance learning MDiv degree, which enables students located
 anywhere in America to complete much of their degree online, supplemented by their
 choice of the cafeteria of delivery system options listed above. NOBTS wants to make
 theological education as accessible as possible to wherever God-called persons are serving.
- A new all-online MTS (Master of Theological Studies) degree is being offered for those who
 cannot come to a campus for their theological education, including those in pioneer areas.

Assisting churches by programs of professional doctoral education for ministers.

The professional doctoral program (Doctor of Ministry and Doctor of Educational Ministry) is among the strongest academic programs at NOBTS, and one of the largest such programs among the SBC seminaries. Cumulative professional doctorate enrollment at NOBTS in 2011-2012 was 357 students, with a DMin enrollment of 289 and a DEdMin enrollment of 68 students. We have also begun a Korean DMin program with about 25 students enrolled. Our professional doctorate program remains one of the most effective programs at the Seminary.

Assisting churches by programs of research doctoral education for ministers and theological educators.

NOBTS had 127 PhD students last year, along with 8 DMA students, and 43 students pursuing the ThM degree, for a total of 178 students enrolled in research doctoral education. The scholarship opportunities in the PhD program at NOBTS are enriched by the research centers on campus, many of which provide fellowships for doctoral students to assist their faculty mentors in conducting significant research. The SBC Doctoral Teaching Fellowship also allows many NOBTS doctoral students to teach through Leavell College or one of the Seminary's graduate classes on campus, an extension center campus, or online. The PhD program profited from a Wabash Center grant to study how the Seminary could train PhD students to be more effective teachers. New PhD majors in Biblical Interpretation and Great Commission Studies have been launched, and specializations in Biblical Exposition, Pastoral Theology, and Hermeneutics have been added to the Preaching major. Eight PhD majors, including Christian

Education, Counseling, Biblical Interpretation, Evangelism, and Preaching are offered with modified residency requirements, allowing students from far beyond the New Orleans area to come in periodically to complete their doctoral training. The Church Music Division's Doctor of Musical Arts program continues to enjoy strong enrollment.

Statistical Tables

Enrollment					
Basic Degrees	2007-08	2008-09	2009-10	2010-11	2011-12
Graduate Certificate	10	19	29	73	48
MDiv	1,065	1,127	1,202	1,139	1,126
MACE	215	201	209	185	157
MMCM	11	11	14	13	14
DMin	252	198	234	249	289
DEdMin	62	53	56	56	68
ThM	19	19	23	35	43
PhD	102	99	108	122	127
DMA	0	0	4	9	8
MAMFC	22	29	36	30	29
MA	32	41	52	44	65
Diploma				4	3
Certificate				671	637
Associate				198	239
Baccalaureate				644	642
Internet	32	45	*161	*167	214
Nondegree	80	72	132	62	75
Formula allowances for					
off campus programs	177	158	166	171	182
Total FTE Enrollment	1,757	1,914	2,134	3,675	3,784

^{*} This amount is included in the degree programs.

Annual Accumulative Enrollment (nonduplicating head count) 2011–2012: 3,784

Graduates	2007-08	2008-09	2009-10	2010-11	2011-12
Prebaccalaureate	94	213	133	177	307
Baccalaureate	65	109	118	68	51
Graduate	180	211	221	206	205
Doctoral	45	43	39	46	54
Total	384	576	511	497	617

Matters Referred by the Convention

During the annual meeting of the Southern Baptist Convention in New Orleans, Louisiana, June 19–20, 2012, the Convention referred the following motions to New Orleans Baptist Theological Seminary for consideration, action, and report.

1. SBC Referral: On Requesting the Seminaries and the Executive Committee to Concur in a Cooperative Program Reallocation to Benefit the International Mission Board (Items 17 and 56, Proceedings of the Southern Baptist Convention, June 19–20, 2012, SBC Annual, pp. 60 and 70)

Motion: Brad Atkins. South Carolina

"That in view of the historic national GCR adoption in Orlando, Florida, two years ago and in response to the subsequent actions that have been taken by our state conventions and the Southern Baptist Convention Executive Committee, that the presidents and trustees of our Southern Baptist Convention seminaries prayerfully consider the possibility of them blessing the efforts of the International Mission Board by allowing their current portion of the Cooperative Program budget be reallocated from 21.92% to 21.0% and request that the Executive Committee channel this percentage difference to then be given to the International Mission Board in an effort to help our Southern Baptist Convention missionaries reach the unreached people groups around the world, and that after prayerfully researching over the feasibility of this action, report back to the Southern Baptist Convention meeting next year in Houston, Texas."

Response: The six seminaries of the Southern Baptist Convention are totally committed to the Great Commission and to the increased deployment of our students and graduates in the work of the International Mission Board. Each of our seminaries works closely with the IMB in an unprecedented level of partnership. Our shared goal of commissioning and sustaining an increased number of missionaries on the field requires that the seminaries and the IMB work together to ensure that students graduate without the incumbrance of educational debt, so that they are ready for full deployment. Furthermore, the seminaries have voluntarily agreed to the reduction in CP funds by the elimination of the SBC Capital Needs Budget and the alteration of the formula for the distribution of CP budget overages. This has already shifted millions of dollars from the seminaries to the International Mission Board. Furthermore, we agree with IMB President Tom Elliff in his statement to the SBC Executive Committee that this proposed shift in funds would harm, rather than enhance, the missionary task. Any decrease in Cooperative Program funds to the seminaries would be devastating to our students—the very people we are working so hard to get into the mission fields. Therefore, we emphatically recommend no change in the SBC Cooperative Program allocation formula at this time.

2. SBC Referral: On Requesting a Committee to Report the Views of SBC Founders on Predestination and Election (Items 83 and 97, Proceedings of the Southern Baptist Convention, June 19–20, 2012, SBC Annual, pp. 82 and 83)

Motion: Channing Kilgore, Tennessee

"That the Southern Baptist Convention of New Orleans, Louisiana, 2012, commission an historical research committee to research and publish their findings, even if in summary form, in the annual *Book of Reports* next year at the Southern Baptist Convention in Houston, Texas, 2013, the theological position and view(s) of the Southern Baptist founders in 1845 regarding predestination and election and how they understood these terms."

Response: The six seminaries of the Southern Baptist Convention are entrusted with the task of theological education, including the teaching of Baptist history. Each of our schools, including New Orleans Baptist Theological Seminary, offers a full range of instruction on church history and the history of the Baptists, including the founders of the Southern Baptist Convention. Furthermore, the six seminaries serve Southern Baptists together through the SBC Historical Library and Archives, located in Nashville, Tennessee. This internationally respected resource serves to preserve and make accessible the entire history of the Southern Baptist Convention, including our founding era. The theological convictions held by our founders on these and other doctrines are thoroughly documented and analyzed in materials available to all Southern Baptists through the SBC Historical Library and Archives. These matters are covered thoroughly in our academic curricula and in our classrooms. Beyond this, the advisory committee established by Dr. Frank Page, President and CEO of the Executive Committee of the Southern Baptist Convention, has been assigned the consideration of these and similar issues. Therefore, we do not recommend the establishment of another historical research committee at this time.

THE SOUTHEASTERN BAPTIST THEOLOGICAL SEMINARY

P.O. Box 1889, Wake Forest, North Carolina 27588-1889

ED LITTON, Chairman DANIEL L. AKIN, President

Dr. Daniel Akin, "Who is Southeastern?"

"What will our reputation be at Southeastern?" inquired Daniel Akin standing from the pulpit of Binkley Chapel.

Since his inauguration as president of Southeastern in 2004, Akin's vision has been to wed the head, heart and hands of missional believers of the gospel. These believers, whether they are pastors, lawyers, missionaries, educators, church, or church members, are prepared for a lifetime of faithful service to the Lord as they preach, teach, and lead in His Word.

Southeastern is: a people who adore the Lord Jesus Christ.

Southeastern yearns to love the Lord Jesus Christ. What you believe and think about Jesus will permeate the rest of your life, and I pray that we stand without apology on the inerrant and infallible Word of God because Jesus believed Scripture to be God's Holy Word.

Southeastern is: equipping students to serve the Church and fulfill the Great Commission.

The mission statement at Southeastern is to seek to glorify the Lord Jesus Christ by equipping students to serve the Church and fulfill the Great Commission. We try to instill a love for the Church that Jesus first had for it. Thus, Southeastern loves the local church and its brothers and sisters. It's hard to love Jesus and not love his bride.

Southeastern is: doing theology in light of the Great Commission.

I pray that Southeastern is also known for the Great Commission. We believe that theology is best done when its focus is the spreading of the gospel everywhere.

Southeastern is: devoted to gospel-focused expository preaching.

In 1951, Southeastern began its classes with 85 students and three faculty members. Today, Southeastern is nearing a record enrollment of 3,000 students. Most of these students will take an expository preaching class, and with Southeastern being deeply devoted to gospel-focused expository preaching, these students will be taught a preaching method that "best divides the Word book-by-book, chapter-by-chapter, verse-by-verse, phrase-by-phrase, word-by-word, and finds the glorious portrait of Jesus in every book of the Bible.

Southeastern is: committed to healthy, biblical and balanced theology.

Unique to the seminary is its four confessions of faith. The Abstract of Principles, The Baptist Faith and Message 2000, The Chicago Statement of Biblical Inerrancy, and The Danvers Statement on Biblical Manhood and Womanhood. I desire for Southeastern to be a seminary committed to a healthy, biblical and balanced theology; I believe this is witnessed well in our confessions of faith.

Southeastern is: fighting the real enemies of Satan, sin, death, and hell.

I believe Southeastern is a seminary that knows who the real enemy is and knows which hills to die on. The real enemies are hell, sin, the devil, and death, and it is my prayer that we will not find ourselves in the barracks fighting fellow brothers and sisters but in the battlefield fighting these enemies until Jesus comes again. And remember—we don't fight for victory; we fight from victory—a victory proclaimed from an empty tomb.

Ministry Report

Enrollment Figures by Degree Programs Converted to Full-Time Equivalents as per SBC Seminary Funding Formula

		•								
	2002- 03	2003- 04	2004- 05	2005- 06	2006- 07	2007- 08	2008- 09	2009- 10	2010- 11	2011- 2012
Prebaccalaureates:										
AA Div/AA	28	26	27	37	23	15	21	36	35	42
BA	258	433	431	421	374	324	328	364	418	435
Basic Degree:										
MDiv	851	861	810	885	806	825	1,008	1,151	1,198	1,224
MA	190	202	216	206	202	204	307	354	411	508
Non-Degree:	64	89	85	97	119	84	157	293	368	357
Advanced Degrees:										
DMin	26	73	75	91	91	110	110	109	120	141
ThM	25	51	56	54	52	41	38	35	46	46
PhD	53	77	90	106	110	114	113	108	127	134
EdD					20	41	51	56	66	73
Totals:										
FTE Enrollment	1,495	1,812	1,790	1,897	1,797	1,758	1,364	1,381	1,482	1,555
Total Students										
(Nonduplicated										
Head Count)	2,350	2,407	2,453	2,614	2,549	2,491	2,435	2,634	2,789	2,960
New Students	628	844	631	776	791	525	613	722	972	715
Graduates	333	398	393	394	388	345	355	333	344	333

Matters Referred by the Convention

During the annual meeting of the Southern Baptist Convention in New Orleans, Louisiana, June 19–20, 2012, the Convention referred the following motions to The Southeastern Baptist Theological Seminary for consideration, action, and report.

1. SBC Referral: On Requesting the Seminaries and the Executive Committee to Concur in a Cooperative Program Reallocation to Benefit the International Mission Board (Items 17 and 56, Proceedings of the Southern Baptist Convention, June 19–20, 2012, SBC Annual, pp. 60 and 70)

Motion: Brad Atkins, South Carolina

"That in view of the historic national GCR adoption in Orlando, Florida, two years ago and in response to the subsequent actions that have been taken by our state conventions and the Southern Baptist Convention Executive Committee, that the presidents and trustees of our Southern Baptist Convention seminaries prayerfully consider the possibility of them blessing the efforts of the International Mission Board by allowing their current portion of the Cooperative Program budget be reallocated from 21.92% to 21.0% and request that the Executive Committee channel this percentage difference to then be given to the International Mission Board in an effort to help our Southern Baptist Convention missionaries reach the unreached people groups around the world, and that after prayerfully researching over the feasibility of this action, report back to the Southern Baptist Convention meeting next year in Houston, Texas."

Response: The six seminaries of the Southern Baptist Convention are totally committed to the Great Commission and to the increased deployment of our students and graduates in the work of the International Mission Board. Each of our seminaries works closely with the IMB in an unprecedented level of partnership. Our shared goal of commissioning and sustaining an increased number of missionaries on the field requires that the seminaries and the IMB work together to ensure that students graduate without the incumbrance of educational debt, so that they are ready for full deployment. Furthermore, the seminaries have voluntarily agreed to the reduction in CP funds by the elimination of the SBC Capital Needs Budget and the alteration of the formula for the distribution of CP budget overages. This has already shifted millions of dollars from the seminaries to the International Mission Board. Furthermore, we agree with IMB President Tom Elliff in his statement to the SBC Executive Committee that this proposed shift in funds would harm, rather than enhance, the missionary task. Any decrease in Cooperative Program funds to the seminaries would be devastating to our students—the very people we are working so hard to get into the mission fields. Therefore, we emphatically recommend no change in the SBC Cooperative Program allocation formula at this time.

2. SBC Referral: On Requesting a Committee to Report the Views of SBC Founders on Predestination and Election (Items 83 and 97, Proceedings of the Southern Baptist Convention, June 19–20, 2012, SBC Annual, pp. 82 and 83)

Motion: Channing Kilgore, Tennessee

"That the Southern Baptist Convention of New Orleans, Louisiana, 2012 commission an historical research committee to research and publish their findings, even if in summary form, in the annual *Book of Reports* next year at the Southern Baptist Convention in Houston, Texas, 2013, the theological position and view(s) of the Southern Baptist founders in 1845 regarding predestination and election and how they understood these terms."

Response: The six seminaries of the Southern Baptist Convention are entrusted with the task of theological education, including the teaching of Baptist history. Each of our schools, including Southeastern Baptist Theological Seminary, offers a full range of instruction on church history and the history of the Baptists, including the founders of the Southern Baptist Convention. Furthermore, the six seminaries serve Southern Baptists together through the SBC Historical Library and Archives, located in Nashville, Tennessee. This internationally respected resource serves to preserve and make accessible the entire history of the Southern Baptist Convention, including our founding era. The theological convictions held by our founders on these and other doctrines are thoroughly documented and analyzed in materials available to all Southern Baptists through the SBC Historical Library and Archives. These matters are covered thoroughly in our academic curricula and in our classrooms. Beyond this, the advisory committee established by Dr. Frank Page, President and CEO of the Executive Committee of the Southern Baptist Convention, has been assigned the consideration of these and similar issues. Therefore, we do not recommend the establishment of another historical research committee at this time.

THE SOUTHERN BAPTIST THEOLOGICAL SEMINARY

2825 Lexington Road, Louisville, Kentucky 40280

E. TODD FISHER, Chairman R. ALBERT MOHLER, JR., President

The President's Summary Statement

Since 1880, most United States presidents have sat behind a desk made from timbers of the HMS Resolute. That British naval ship journeyed to locate the explorer Sir John Franklin, but became trapped in the ice near the Arctic Circle in 1853. An American whaler found the ship adrift just two years later and returned it to Queen Victoria. When the ship was decommissioned, the Queen ordered that a partner's desk be made from the timbers, and she presented that desk to President Rutherford B. Hayes in 1880.

Since that time, only three U.S. presidents have failed to use the desk, and it is easy to understand why. The desk is commanding, featuring a carved presidential seal and bearing the glory of history. Furthermore, the name of the desk conveys what a president of the United States means to convey—resolution in the face of whatever challenges may come.

Most of us do not work at desks that bear names, but the fact remains that resolution and leadership are inseparable. Great causes and great institutions are built and led with resolution, or they disappear into the annals of irrelevance.

Every generation of Christians faces the challenge of remaining resolute in the truths and truthfulness of the Christian faith, and every generation faces its own set of challenges to that resolution. This generation is no different—we face significant challenges that will test the faithfulness and gospel-commitment of the church.

Just consider the flow and velocity of recent events. This generation of Christians has to insist on a revealed definition of marriage and the reality of a normative morality. No previous generation has had to answer that challenge. This generation of believers has to deal with charges of intolerance, merely for articulating the gospel of Jesus Christ.

A major private university in the South declared recently that all student organizations, including Christian organizations, must sign a pledge to allow any student, regardless of moral or spiritual commitment, to participate in both membership and leadership. That effectively means the end of any Christian organization for students. Previous generations took such organizations for granted. Now the rules have changed.

We have not always been resolute on the right issues and commitments, and some Christians are embarrassed by the very idea that the church must stand against the spirit of the age. Yet, the only alternative to resolution is capitulation. No Christian can escape this responsibility, but those who would teach and lead bear a higher responsibility.

Southern Seminary's task is to equip a generation of ministers and missionaries to stand resolute in the defense of Christian truth and to inspire the same generation with a resolution to take to gospel of Christ to the nations. That is no small task, but this institution bears the responsibility as a badge of honor.

Every one of us will give an answer for how we fulfilled this responsibility—to stand resolute in and for the truth. This is what we have been called by God to do, no matter what we call our desks.

R. Albert Mohler, Jr. President

Enrollment by Degree Program Converted to Full-Time Equivalent As per SBC Seminary Formula

Prebaccalaureate Programs:	2008-2009	2009-2010	2010-2011	2011-2012
Theology	13	13	13	13
Christian Education/Church Ministrie	s 1	1	1	0
Church Music	0	0	0	0
Missions	3	0	1	1
Special (including Prebacc. and SWI)	26	20	39	85
Boyce: Diploma	0	0	0	0
Boyce: Associate of Arts	25	30	22	17
Boyce: Bachelor of Arts	205	211	202	197
Boyce: Bachelor of Science	333	296	285	317
WMI	1	2	0	3
Institute for Christian Leadership	0	(1)	(6)	(1)
Basic Degree Programs:				
MDiv	1,191	1,194	1,279	1,353
MATS (Theology)	25	27	28	24
MATS (Diploma)	1	2	1	1
MATA	2	2	0	0
MATL	1	0	1	0
MACE	67	61	36	33
MAYM	14	17	10	14
MACSA	0	0	0	0
MCM	16	19	17	13
MM	5	2	0	0
MA in Worship	19	17	12	9
MA in Missiology	36	37	39	53
MATS (Missions)	53	45	40	31
MACC	1	0	0	0
MABC	54	63	59	74
Diploma Missions	3	10	19	24
Other MA	NA	14	35	41
Adv. Mstr of Divinity - Mssn	5	3	3	6
Special (Mssns - FMB)	3	1	0	0
Special (MATSIL Candidate)	4	1	2	2
Special (Postbace.)	23	25	25	26

Advanced Degree Programs:											
ThM	28	40	46	68							
DMin	296	299	329	302							
DMiss	7	9	10	7							
DMM	3	1	0	0							
DEdMin	24	24	30	23							
DMA	10	9	8	9							
EdD in Leadership	29	19	10	28							
PhD	221	251	266	270							
Special	9	3	0	0							
Total FTE Enrollment	2,757	2,763	2,862	3,044							
Official FTE	1,836	1,770	1,877	1,987							
(Nonduplicating Head Count)	4,168	4,120	4,061	4,315							
Degree Program Graduates											
Degree Programs:											
Theology	0	3	3	1							
Christian Education	0	0	0	1							
Church Music	0	0	0	0							
Missions	1	0	0	0							
Missions - MATS	1	0	0	0							
Worldview Studies Certificate	0	0	0	6							
Seminary Wives Institute	19	14	19	16							
Boyce: Associate of Arts	7	11	8	3							
Boyce: Bachelor of Arts	35	30	39	30							
Boyce: Bachelor of Science	49	54	38	38							
Basic Degree Programs:											
MDiv	251	234	266	247							
MACE	22	28	21	13							
MAYM	6	3	6	1							
MCM	4	0	11	3							
MM	1	2	0	0							
MA in Worship	4	6	3	3							
MA in Missiology	15	15	17	19							
MATS	21	33	25	23							
MATA	1	2	1	0							
MACC	3	0	0	0							
MABC	31	18	19	23							
MA Other	NA	0	4	19							
Advanced Degree Programs:											
ThM	20	20	13	34							
DMin	27	33	31	26							
DEdMin	1	3	4	4							
DMiss	0	0	2	2							
DMM	1	3	0	0							
DMA	1	1	0	4							
EdD in Leadership	8	7	2	1							
PhD	34	40	37	39							
Total Graduates	542	560	569	556							

Matters Referred by the Convention

During the annual meeting of the Southern Baptist Convention in New Orleans, Louisiana, June 19–20, 2012, the Convention referred the following motions to The Southern Baptist Theological Seminary for consideration, action, and report.

1. SBC Referral: On Requesting the Seminaries and the Executive Committee to Concur in a Cooperative Program Reallocation to Benefit the International Mission Board (Items 17 and 56, Proceedings of the Southern Baptist Convention, June 19–20, 2012, SBC Annual, pp. 60 and 70)

Motion: Brad Atkins, South Carolina

"That in view of the historic national GCR adoption in Orlando, Florida, two years ago and in response to the subsequent actions that have been taken by our state conventions and the Southern Baptist Convention Executive Committee, that the presidents and trustees of our Southern Baptist Convention seminaries prayerfully consider the possibility of them blessing the efforts of the International Mission Board by allowing their current portion of the Cooperative Program budget be reallocated from 21.92% to 21.0% and request that the Executive Committee channel this percentage difference to then be given to the International Mission Board in an effort to help our Southern Baptist Convention missionaries reach the unreached people groups around the world, and that after prayerfully researching over the feasibility of this action, report back to the Southern Baptist Convention meeting next year in Houston, Texas."

Response: The six seminaries of the Southern Baptist Convention are totally committed to the Great Commission and to the increased deployment of our students and graduates in the work of the International Mission Board. Each of our seminaries works closely with the IMB in an unprecedented level of partnership. Our shared goal of commissioning and sustaining an increased number of missionaries on the field requires that the seminaries and the IMB work together to ensure that students graduate without the incumbrance of educational debt, so that they are ready for full deployment. Furthermore, the seminaries have voluntarily agreed to the reduction in CP funds by the elimination of the SBC Capital Needs Budget and the alteration of the formula for the distribution of CP budget overages. This has already shifted millions of dollars from the seminaries to the International Mission Board. Furthermore, we agree with IMB President Tom Elliff in his statement to the SBC Executive Committee that this proposed shift in funds would harm, rather than enhance, the missionary task. Any decrease in Cooperative Program funds to the seminaries would be devastating to our students—the very people we are working so hard to get into the mission fields. Therefore, we emphatically recommend no change in the SBC Cooperative Program allocation formula at this time.

2. SBC Referral: On Requesting a Committee to Report the Views of SBC Founders on Predestination and Election (Items 83 and 97, Proceedings of the Southern Baptist Convention, June 19–20, 2012, SBC Annual, pp. 82 and 83)

Motion: Channing Kilgore, Tennessee

"That the Southern Baptist Convention of New Orleans, Louisiana, 2012, commission an historical research committee to research and publish their findings, even if in summary form, in the annual *Book of Reports* next year at the Southern Baptist Convention in Houston, Texas, 2013, the theological position and view(s) of the Southern Baptist founders in 1845 regarding predestination and election and how they understood these terms."

Response: The six seminaries of the Southern Baptist Convention are entrusted with the task of theological education, including the teaching of Baptist history. Each of our schools, including The Southern Baptist Theological Seminary, offers a full range of instruction on church history and the history of the Baptists, including the founders of the Southern Baptist Convention. Furthermore, the six seminaries serve Southern Baptists together through the SBC Historical Library and Archives, located in Nashville, Tennessee. This internationally respected resource serves to preserve and make accessible the entire history of the Southern Baptist Convention, including our founding era. The theological convictions held by our founders on these and other doctrines are thoroughly documented and analyzed in materials available to all Southern Baptists through the SBC Historical Library and Archives. These matters are covered thoroughly in our academic curricula and in our classrooms. Beyond this, the advisory committee established by Dr. Frank Page, President and CEO of the Executive Committee of the Southern Baptist Convention, has been assigned the consideration of these and similar issues. Therefore, we do not recommend the establishment of another historical research committee at this time.

THE SOUTHWESTERN BAPTIST THEOLOGICAL SEMINARY

2001 West Seminary Drive, Fort Worth, Texas 76115 P.O. Box 22040, Fort Worth, Texas 76122-0040

HANCE DILBECK, Chairman of the Board PAIGE PATTERSON, President Introduction

As I am writing this report from Fort Worth, a number of very courageous students from Southwestern, together with two professors, have entered the Outback of Madagascar and are beyond our communications. They have accepted the challenge of Tom Elliff to go to an unengaged, unreached people group. They are taking the name of Jesus to the Antandroy people of southern Madagascar, a UUPG of more than 850,000, for the very first time. While we are grateful for the challenge, we also understand that seminaries are not funded to do this work. Yet we are confident that God will enable us to see a massive church planting movement among those people. Needless to say, the on-site education of students willing to endure very difficult living conditions in order to take the gospel to these lovely people is the best kind of missionary education they can have.

At the same time, the Dead Sea Scroll exhibition, which had nearly 100,000 visitors, most of whom had never been on a seminary campus, concluded. People came to the campus and viewed nine scroll fragments owned by Southwestern, together with a dozen others that were loaned to us. The Second Temple period of Judaism was featured, and the response has been overwhelmingly positive. The closest to a negative response came from an atheist who claimed that although the exhibit was good, it was not atheistically friendly. In addition to the exhibit itself, nineteen top scholars from all over the world came for a series of lectures relating to archaeology and the Dead Sea Scrolls. The public relations value of this exhibit was phenomenal.

During this school year, Southwestern has done all in its power to point our people to the New Testament roots of our faith. While we are grateful for the Reformers, such as Luther, Calvin, and Zwingli, they were just reformers. Our Anabaptist forefathers, restorationists who believed that to reform something hopelessly broken was not sufficient, rather determined that we need to return to the faith of the New Testament. In addition to teaching classes on Baptist heritage and distinctives, we took a study group to visit strategic Anabaptist sites, including some new ones that have just been opened to the public. Southwestern hopes to continue to call our people back to a genuinely New Testament faith—not just a Reformation faith.

A major part of our effort, led by David Allen, Steven Smith, Matthew McKellar, Thomas White, and Vern Charette, focuses on the teaching of the exposition of God's Word in preaching. In addition to classes requiring students to do text-driven preaching, we annually sponsor two conferences, one in expository preaching and one in advanced expository preaching. Both are widely attended and greatly beneficial.

Online classes continue to make available the theological commitments of the seminary to people all over the Southern Baptist Convention and beyond. Several hundred, perhaps even as many as a thousand, enrolled in the online class on the Apocalypse taught by the president this year. The coming year will see the rapid expansion of such classes on the Internet.

Operating under the superb leadership of Dean Steven Smith, the College at Southwestern continues to exhibit remarkable growth. The college program is making the assumption that people graduating from college should be able to read and write effectively. The program is demanding in its requirements, and the fact that it has grown now to nearly five hundred students is something of an astonishment to us. However, we are grateful that parents in Texas and beyond

now have a place where they can send their students for an education that would actually prepare them for service to Christ in almost any profession, but especially for ministries in the kingdom.

Finally, students participating in Revive this Nation will preach revivals in almost every state in the Union during spring break. Thomas White's guiding hand is apparent in every aspect of this, from careful preparation for preaching and the actual task of preaching for soul-winning and witnessing on the part of the students preparing to go. This happens at no cost to the churches. An endowment has been committed and is beginning to grow. The Lord continues to help us with strategic gifts to undergird this evangelistic effort as we wait for the endowment to be completely funded. The educational value to the student is also an infinite blessing.

As always, Southwestern Seminary wants to express its deepest appreciation to Southern Baptists for the Cooperative Program gifts that enable a program like this to happen. The professors, students, and staff who benefit from the generosity of the hearts of God's people know that they are the recipients of God's richest gifts. May God wonderfully reward Southern Baptists for all that they do for theological education.

Paige Patterson President

Program Report

I. Enrollment by Degree Program in SBC Funded Full-time Equivalents										
	2005-	2006-	2007-	2008-	2009-	2010-	2011-			
	2006	2007	2008	2009	2010	2011	2012			
Undergraduate and										
Certificate Programs										
BA	80	147	227	249	222	223	190			
BS	NA	NA	NA	NA	NA	NA	59			
Certificate	20	27	25	23	29	37	20			
Diploma	43	25	21	7	2	2	1			
Special										
(all degree levels)	41	39	39	38	33	26	27			
Basic Degree Programs										
MAABS	0	0	5	7	6	6	11			
MABC	NA	NA	NA	NA	NA	NA	12			
MAC	9	2	1	0	0	0	0			
MACC	40	30	39	40	33	14	6			
MACE	327	301	286	272	217	218	180			
MACM	16	15	19	19	22	25	26			
MACSE	5	6	7	9	9	10	13			
MAIS	12	14	12	11	16	20	20			
MALM	7	6	0	7	6	5	6			
MAM	64	58	59	50	42	39	32			
MAMBE	17	2	1	1	0	0	0			
MAMFC	156	161	159	140	148	91	37			
MATh	23	25	23	18	15	28	19			
MAW	7	7	6	4	4	1	1			
MDiv	850	808	836	762	720	676	647			
MM	50	48	47	53	58	56	51			

The Southwestern Baptist Theological Seminary				217			
Advanced Degree Programs							
DEdMin	37	20	16	21	14	13	8
DMin	86	76	75	88	50	64	70
PhD/DMA	129	119	139	133	158	154	152
ThM	72	81	49	29	32	26	29
Total SBC FTE Enrollment	2,091	2,017	2,091	1,981	1,836	1,734	1,617
Headcount Enrollment	3,567	3,536	3,581	3,535	3,381	3,246	3,210
II. Graduates							
	2005-	2006-	2007-	2008-	2009-	2010-	2011-
	2006	2007	2008	2009	2010	2011	2012
Undergraduate and							
Certificate Programs							
BA	0	0	10	16	29	26	31
Certificate	17	27	28	16	15	19	25
Diploma	57	34	25	17	10	4	2
Basic Degree Programs							
MAABS	0	0	0	0	0	3	1
MAC	5	3	3	3	0	0	0
MACC	4	3	5	3	0	7	3
MACE	146	144	138	134	118	116	98
MACM	1	2	1	2	2	2	3
MACSE	2	0	2	2	3	2	6
MAIS	4	3	4	2	2	8	3
MALM	3	6	4	4	2	3	1
MAM	32	24	18	15	29	17	12
MAMBE	13	4	4	0	1	0	0
MAMFC	52	51	50	47	57	57	55
MATh	12	8	15	14	16	8	10
MAW	2	3	1	2	2	3	0
MDiv	197	177	146	167	147	135	148
MM	21	22	20	19	11	12	12
Advanced Degree Programs							
DEdMin	10	9	1	4	1	3	4
DMin	14	12	10	14	18	12	12
PhD/DMA	20	11	24	24	12	15	14
ThM	9	25	18	28	18	13	15
Total Graduates	621	568	527	533	493	465	455
III. New Students and Faculty							
	2005-	2006-	2007-	2008-	2009-	2010-	2011–
Foll and Course New Ct. 3 - 4	2006	2007	2008	2009	2010	2011	2012
Fall and Spring New Students		982	1,048	1,041	1,011	983	1,049
Full-Time Faculty	119	116	118	119	113	113	117

Matters Referred by the Convention

During the annual meeting of the Southern Baptist Convention in New Orleans, Louisiana, June 19–20, 2012, the Convention referred the following motions to The Southwestern Baptist Theological Seminary for consideration, action, and report.

1. SBC Referral: On Requesting the Seminaries and the Executive Committee to Concur in a Cooperative Program Reallocation to Benefit the International Mission Board (Items 17 and 56, Proceedings of the Southern Baptist Convention, June 19–20, 2012, SBC Annual, pp. 60 and 70)

Motion: Brad Atkins, South Carolina

"That in view of the historic national GCR adoption in Orlando, Florida, two years ago and in response to the subsequent actions that have been taken by our state conventions and the Southern Baptist Convention Executive Committee, that the presidents and trustees of our Southern Baptist Convention seminaries prayerfully consider the possibility of them blessing the efforts of the International Mission Board by allowing their current portion of the Cooperative Program budget be reallocated from 21.92% to 21.0% and request that the Executive Committee channel this percentage difference to then be given to the International Mission Board in an effort to help our Southern Baptist Convention missionaries reach the unreached people groups around the world, and that after prayerfully researching over the feasibility of this action, report back to the Southern Baptist Convention meeting next year in Houston, Texas."

Response: The six seminaries of the Southern Baptist Convention are totally committed to the Great Commission and to the increased deployment of our students and graduates in the work of the International Mission Board. Each of our seminaries works closely with the IMB in an unprecedented level of partnership. Our shared goal of commissioning and sustaining an increased number of missionaries on the field requires that the seminaries and the IMB work together to ensure that students graduate without the incumbrance of educational debt, so that they are ready for full deployment. Furthermore, the seminaries have voluntarily agreed to the reduction in CP funds by the elimination of the SBC Capital Needs Budget and the alteration of the formula for the distribution of CP budget overages. This has already shifted millions of dollars from the seminaries to the International Mission Board. Furthermore, we agree with IMB President Tom Elliff in his statement to the SBC Executive Committee that this proposed shift in funds would harm, rather than enhance, the missionary task. Any decrease in Cooperative Program funds to the seminaries would be devastating to our students—the very people we are working so hard to get into the mission fields. Therefore, we emphatically recommend no change in the SBC Cooperative Program allocation formula at this time

2. SBC Referral: On Requesting a Committee to Report the Views of SBC Founders on Predestination and Election (Items 83 and 97, Proceedings of the Southern Baptist Convention, June 19–20, 2012, SBC Annual, pp. 82 and 83)

Motion: Channing Kilgore, Tennessee

"That the Southern Baptist Convention of New Orleans, Louisiana, 2012, commission an historical research committee to research and publish their findings, even if in summary form, in the annual *Book of Reports* next year at the Southern Baptist Convention in Houston, Texas, 2013, the theological position and view(s) of the Southern Baptist founders in 1845 regarding predestination and election and how they understood these terms."

Response: The six seminaries of the Southern Baptist Convention are entrusted with the task of theological education, including the teaching of Baptist history. Each of our schools, including The Southwestern Baptist Theological Seminary, offers a full range of instruction on church history and the history of the Baptists, including the founders of the Southern Baptist Convention. Furthermore, the six seminaries serve Southern Baptists together through the SBC Historical Library and Archives, located in Nashville, Tennessee. This internationally respected resource serves to preserve and make accessible the entire history of the Southern Baptist Convention, including our founding era. The theological convictions held by our founders on these and other doctrines are thoroughly documented and analyzed in materials available to all Southern Baptists through the SBC Historical Library and Archives. These matters are covered thoroughly in our academic curricula and in our classrooms. Beyond this, the advisory committee established by Dr. Frank Page, President and CEO of the Executive Committee of the Southern Baptist Convention, has been assigned the consideration of these and similar issues. Therefore, we do not recommend the establishment of another historical research committee at this time.

SEMINARY EXTENSION

A ministry of the Southern Baptist Convention: Incorporated under the Council of Seminary Presidents 901 Commerce Street, Suite 500, Nashville, Tennessee 37203

R. ALBERT MOHLER, JR., President of the Council
RANDAL A. WILLIAMS, Executive Director of Seminary Extension

Introduction

Seminary Extension is a ministry of the Southern Baptist Convention. Through this ministry, the SBC provides an opportunity for theological education and ministry training to individuals who cannot or will not attend a traditional institution of learning. Students may take one course, or they may enroll in a complete program. Many take individual classes for personal spiritual development. Others enroll in Certificate or Diploma programs where they take a prescribed group of theological and ministry training courses that are practical and immediately applicable.

By action of the Southern Baptist Convention, Seminary Extension began its work June 15, 1951, with Lee Gallman as its director. Randal A. Williams became the director of Seminary Extension in 2007. Under his leadership, Seminary Extension continues to serve Southern Baptists by educating people where they live.

Seminary Extension is not a formally accredited institution. Nevertheless, many college and seminary undergraduate programs recognize the value of our courses and readily accept credit for them. Recognition is generally based on the following criteria. First, Seminary Extension courses are of excellent academic quality. Courses are written by individuals approved by the Council of Seminary Deans (the academic deans of our SBC seminaries). Most course writers are professors in our SBC seminaries. Second, Seminary Extension testing methods ensure the integrity of the work done by students. Third, student records are permanent, accessible, and accurate. Although we maintain these standards, Seminary Extension cannot guarantee that another institution will receive transfer credit for its courses. Therefore, it is important to check with other institutions before investing in courses with Seminary Extension for the purpose of transferring credit.

Seminary Extension is licensed by the Tennessee Higher Education Commission, and currently has eight programs registered with the Commission.

Seminary Extension students may take advantage of several methods of study. Many of our students have the opportunity to study together with friends and neighbors in an extension center. These students normally meet in local Baptist association offices or churches in which Seminary Extension certified instructors teach classes. Students may also study independently by correspondence or as a part of one of our online classes.

Program Report

The statistical data below shows the number of course completions and total number of students enrolled for the 2011-2012 academic year.

Course Enrollments	1,987
Total Number of Students	1 098

SOUTHERN BAPTIST HISTORICAL LIBRARY AND ARCHIVES

901 Commerce St., Suite 400, Nashville, TN 37203

BILL SUMNERS, Director and Archivist August 2011–July 2012

Annual Highlights

- Added 506 books and pamphlets, 2,835 periodicals, 19 archival collections, 1,131 photographs, 89 microfilm reels, 198 audiovisual items, 40 electronic resources, and 995 annuals.
- Completed processing the papers of Albert McClellan, the Mason Study Collection, the files of the 1963 Baptist Faith and Message Committee, Gaines Dobbins Papers, Baptist Hall of Fame Memorial Collection, Marjorie Moore Armstrong Collection, SBC Canada Study Committee records, David King – Baptists in the Middle East Collection, and the McCready-Orr Family Papers.
- Updated 135 findings aids to a revised EAD-like format and placed them on website.
- Stabilized preservation microfilming program with Microfilm Services, Inc.
- Hosted 240 on-site researchers and provided research assistance through 2,078 total patron contacts.
- Baptist Press story and front page Tennessean story were published.
- Completed SBHLA display on Baptists and the Civil War and display on evangelist Billy Graham.
- Acquired microfiche copy of Paul Pressler Papers, North American Mission Board records of Geoff Hammond and John Yarborough, and 46 record center boxes of International Mission Board missionary correspondence.
- Attended the Southern Baptist Convention meeting in New Orleans, the ALABI meeting at SEBTS, the Baptist History and Heritage Society meeting, and the International Conference on Baptist Studies.
- Purchased three pieces of equipment to update audiovisual capabilities.
- Acquired new ProScan2000 and monitor to view and scan documents and images from microfilm
- Awarded thirteen Lynn E. May Study Grants, totaling \$6,350.

Research Use

The collection continues to attract scholars and students from a wide range of colleges and universities. The staff made 862 patron contacts, 591 correspondence and e-mail contacts, 625 telephone contacts, and had 240 registered researchers. Researchers used 1,669 annuals, 2,442 archival containers, 62 audiovisual items, 46 informational files, 853 books and pamphlets, 43 electronic resources, 582 microforms, 943 periodicals, and 361 photographs.

Acquisitions

This year witnessed modest additions to the collection. The staff is challenged by the movement away from paper publications to online and digital formats for material, particularly for annuals and newsletters.

The archives received several collections from Baptist Press, including a collection of Joe McKeever's drawings and cartoons and the papers of Herb Hollinger and Will Hall. Also accessioned was the Executive Committee's collection on the Implementation Task Force records related to the Covenant for a New Century. The archives added 2.5 linear feet of the papers of Delane Ryals, a church planter in New York City, and 24 linear feet of material from Baptist historian and writer Albert Wardin. The official files of Geoff Hammond and John

Yarborough were received from the North American Mission Board. The International Mission Board transferred 46 record center boxes of missionary correspondence to the Archives.

A significant collection addition came from an exchange with Southeastern Baptist Theological Seminary Archives. The SBHLA exchanged a sizeable collection of duplicate Primitive Baptist material for the microfiche copy of the Paul Pressler Papers (2,099 microfiche sheets). Judge Pressler's papers document the conservative movement within the Southern Baptist Convention and his leadership role in the Convention. The collection added 995 annuals, 19 archival collections, 198 audiovisuals, 546 books and pamphlets, 40 electronic resources, 141 informational files, 89 microfilm reels, 2,009 microfiche sheets, 2,835 periodicals, and 1,131 photographs.

Microfilm and Preservation Program

The SBHLA continues to assist churches with microfilm preservation of records and historical material. Churches and researchers now have the opportunity to receive copies of microfilmed material in a digital format. The Library and Archives encourages churches to protect their records through preservation microfilming. Baptist state newspapers are also microfilmed each year.

Access to the Collection

The staff of the SBHLA is actively reformatting all of its finding aids to include all appropriate Encoded Archival Description (EAD) fields. The finding aids continue to be in PDF format, and the updating process allows us to correct and amend some of our finding aids which have been added to the website. The SBHLA has also updated its article on microfilming church records with new pricing information and a comparison of preservation by microfilming and digitizing material.

The staff has completed the processing and cataloging of the Albert McClellan Papers; the Baptist Faith and Message Committee Files, 1963; the Mason Study Collection, 1992–1993; the Gaines Dobbins Papers; the Baptist Hall of Fame Memorials Collection; the Ivan E. Voronaev Collection; the Marjorie Moore Armstrong Collection; the SBC Canada Study Committee Files; the David King–Baptists in the Middle East Collection; and the McCready- Orr Family Papers. Finding aids to all of these collections are now on the SBHLA website

The SBHLA staff continues to work with fellow ALABI (Association of Librarians and Archivists at Baptist Institutions) members and Baylor University on future projects such as the SBC annuals digital endeavor. Work is ongoing with the Tennessee Baptist Historical Society on digitizing the *Baptist and Reflector*, from 1835 to 2000, and to make it available through the SBHLA website. Most of the funding has been secured by the Society for the project.

Website and Outreach

The staff continues to update and revise the SBHLA website. The most effective tool for outreach by the SBHLA has been the Lynn E. May Study Grant program. This year the staff reviewed seventeen grant applications and awarded small grants to thirteen applicants, for a total of \$6.350.

The front page of the December 4, 2011, issue of the *Tennessean* featured the SBHLA exhibit entitled "Broken Churches, Broken Nation: Baptists and the Civil War." Baptist Press followed with a story on the exhibit, which has attracted a great deal of interest among visitors to the SBC Building. The archivist recently completed a new display on the life and ministry of evangelist Billy Graham.

Staff and Professional Activities

The staff of the SBHLA consists of four full-time employees and one temporary student assistant. Archivist Taffey Hall attended and presented a paper at the annual meeting of the Society of American Archivists in Chicago, August 2011. The Director and Archivist attended the annual meetings of the Association of Librarians and Archivists at Baptist Institutions, at Southeastern Seminary, and the Baptist History and Heritage meeting at First Baptist Church, Raleigh, in June 2012. Hall currently serves as president of ALABI. The SBHLA maintained a booth at the SBC in New Orleans in June.

Administration and Financial

The Library and Archives finished the year in excellent financial condition, especially when compared to the last two years. This was primarily due to increased income from microfilm sales and Cooperative Program giving. Unexpended funds were used to purchase several pieces of needed equipment, including a microfilm viewer-scanner (e-Image ProScan2000) and a 23-inch monitor. Two desktop and one laptop computers were purchased to replace older models. With assistance from the Executive Committee staff, we added three pieces of needed audiovisual equipment. The current cash balance is a healthy \$106,998, while the balance of unrestricted reserve funds stands at \$626,283. Income for the fiscal year totaled \$521,488, and expenses for the period were \$512,536, resulting in a surplus of \$8,952 for the year.

Final Word

It is my privilege to direct the most extensive, diverse, and accessible collection of Baptist material in the world. I appreciate the support of Southern Baptist churches for the preservation of historical Baptist materials and the availability of this collection to a wide audience. The presence of our online catalog and finding aids, plus the beginnings of a digital library with the Baptist Press releases and the SBC annuals, make our collection extremely research-friendly. Numerous people in the past, and my staff in the present, have made that possible. In spite of limited resources, we continue to provide valuable services to researchers, other Baptist collections, churches, associations, state conventions, and Southern Baptist entities.

Commission

THE ETHICS AND RELIGIOUS LIBERTY COMMISSION

901 Commerce Street, Suite 550, Nashville, Tennessee 37203

RICHARD PILES Chairman RICHARD LAND, President

Introduction

Christian families face many challenges in the twenty-first century. As president of the SBC's moral concerns entity for the past twenty-four years, I have seen society's indifference and hostility to biblical teaching grow at a frightening pace.

While we might be tempted to draw the shades and bolt the doors against this terrifying onslaught of secularism, it is far more beneficial if we stand up and selflessly contend for the advance of God's kingdom.

If God be for us, who can be against us? (Romans 8:31). With the Lord on our side, we are confident His will will ultimately prevail. In His Spirit, we are "more than victorious" (Romans 8:37). On every point where the world presses down, God's people can find a way to respond.

Contemporary society scorns the biblical definition of the relationship between men and women. Yet it is the biblical family model—husbands loving their wives selflessly and sacrificially like Christ loves the church, and wives submitting graciously to their husbands' leadership—in which people are the happiest, healthiest, and most financially secure.

The family is the most fundamental and indispensable building block of civilized society.

Everyone, including Christians, has seen the carnage wrought by the sexual revolution, the promised "free love" that was neither free nor love. A generation and more have been marred by self-indulgent and irresponsible sexual liaisons, with children paying the greatest cost, growing up burdened with the baggage of broken homes. The emotional, social, and monetary cost of "free" love and "no-fault" divorce is in the trillions of dollars and counting; and church-going families are being splintered and broken at rates similar to the culture at large.

The list of societal ills is long. We are well aware of those in our culture who are determined to codify the redefinition of the marriage institution. Pornography, a rancid perversion of God's design for human sexuality, is readily available in our homes and on our mobile devices. And the love of money cripples many a person caught up in gambling enterprises and scandalous business practices.

Abortion is responsible for the killing of at least 1.2 million children every year, with most of the babies being aborted for the convenience or comfort of their mother or father. Abortion clinics rake in millions from preying on confused young women who are often pressured by their parents or boyfriends to make this deadly decision.

Yet out of this tragedy comes hope in the form of the thousands of pro-life counselors, adoption agencies, and others who continue to save lives every day. The ERLC's Psalm 139 Project helps Christ-followers understand the value of ultrasound technology in crisis pregnancy situations and works to place ultrasound machines in evangelistically oriented pregnancy care centers.

As traditional rules and relationships break down in our culture, society runs the risk of collapsing into chaos. But, standing as a lighthouse to all who would see, through His Word, God calls us to a life of assurance and contentment. Christ-honoring families can and must

reject contemporary society's dysfunctional models along with the heartbreak and chaos they leave in their wake, and cling faithfully to God's ways and God's promises.

The Ethics & Religious Liberty Commission recognizes we must not be reticent in sharing this good news with everyone we meet – and it must be inseparable from all we are and all we do. For if we place our hope in anyone or anything but Christ alone, all hope is lost.

Ministry Report

Ministry Statement: Assist churches in applying the moral and ethical teachings of the Bible to the Christian life.

The ERLC understands that our primary market is the local church, and that there is a need for the church to apply the truths of Scripture to all of life. This reality is reflected in all of our resources. We are sensitive to the needs of the local church and appreciative of the serious issues facing families.

• Given budget constraints, the Faith & Family Values magazine is now only published once a year. The 2011 version of the print magazine, which was released in May 2012, featured an article on the religious rights that students maintain at a public school, including the fact that students have the right to publicly pray. The magazine also focused on the poor state of religious freedom internationally, with breakouts detailing the particulars of religious liberty violations in the nations named as the worst offenders by the United States Commission on International Freedom. The magazine included an overview of the ERLC's involvement in U.S. Supreme Court cases addressing religious liberty, with an emphasis on the issue of equal access and religious autonomy and practice. The SBC's World Hunger Fund, which funds human relief work by SBC missionaries, was profiled in the magazine.

The ERLC Weekly news digest is published weekly, disseminated via e-mail, with commentaries by Richard Land; news and analysis from the ERLC's office in Washington, D.C.; and coverage of cultural issues.

- The ERLC digitally publishes the Faith & Family Impact bulletin/handout resource
 addressing a growing number of moral and ethical issues. A separate Impact featuring the
 world hunger issue is published in print fashion and is made available for purchase. The
 remainder of the Impact resources are made available online for download at no charge on
 the ERLC's primary website, erlc.com, at the relevant Issues-at-a-Glance page.
- The ERLC has digitally published several resources in Spanish, including Sanctity of Human Life and World Hunger materials, on its website. The entity is developing a Spanish language version of its <u>psalm139project.org</u> website and other undated resources.
- The Research Institute met twice last year to discuss a range of issues at the fore of the culture wars. The fellows made significant progress in developing a working paper on the subject of Christian-Muslim relations, identifying what Christians and Muslims can and should agree upon, and how Muslims can better integrate into American culture. Additionally, the fellows produced a statement rejoicing over the release of Iranian Pastor Youcef Nadarkhani, imprisoned for nearly three years for his Christian faith, while also expressing outrage in the statement that "Iran has subjected him to such barbaric treatment, ... violat[ing] one of the most basic of human rights—the freedom of conscience." The statement further calls on Iranian authorities to "publicly apologize to Pastor Nadarkhani" for his ill-treatment and calls on every nation to "honor the God-given freedom of thought, conscience, and religion, and release every prisoner whose only offense relates to these."

Further, the Research Institute began discussions on a special emphasis on race and ethnic relations in 2013, strengthening such relations among Southern Baptists and beyond.

- In this year, the staff posted 124 general articles, 162 news articles, and 2 new Issues-at-a-Glance suites to erlc.com. Similarly, they also posted 554 entries to the For Faith & Family radio website (faithandfamily.com). Also, in support of its partnership with NAMB for the 2012 edition of The 40/40 Prayer Vigil, the ERLC managed 4040prayer.com, posted 89 blog entries, and added a Twitter account. This makes a total of 1,080 entries across the four websites. The ERLC also managed the websites for its sonogram initiative (psalm139project.org) and the SBC World Hunger fund (worldhungerfund.com), which also includes a Twitter account. Finally, the ERLC sent constituents 45 Action Alerts regarding various public policy concerns via e-mail.
- In 2012, the ERLC continued to cultivate its relationships with state and local ministries.
 Through its Ministry Liaison, the ERLC worked with Southern Baptist partners to
 encourage cultural engagement by hosting local pastor briefings, consulting on local
 policy issues and, when called upon by state leaders, supporting state legislative efforts
 which further Judeo-Christian principles.

The ERLC also has taken steps to enhance its partnership with Southern Baptist lay members. Plans are now being developed to connect with Southern Baptists on an unprecedented level. With the cooperation of local churches and state conventions, the ERLC is prepared to lead the charge in developing an army of Christians who are "salt" and "light" to the world.

We also had an official presence at 15 state conventions, which allowed area pastors the opportunity to learn more about the work of the ERLC and the resources available to their churches.

• ERLC staff wrote 130 news stories that were published by Baptist Press on a wide range of moral and ethical issues, including articles on the Obama administration's abortion/contraception mandate in health care reform and its infringement of religious freedom, the U.S. Supreme Court's ruling upholding the 2010 health care law, Susan G. Komen for the Cure's decision to defund Planned Parenthood and its decision to reinstate funding, the U.S. Commission on International Religious Freedom's work and its reauthorization under new rules, and Richard Land's retirement as the ERLC's president. Given that Baptist Press is a strong media channel, the ERLC places a major emphasis on developing news articles for release through BP. In addition, BP released 12 commentary pieces written or cowritten by ERLC President Richard Land; four commentary or analysis pieces written by Barrett Duke, the ERLC's vice president for public policy and research, and two analysis pieces written by Doug Carlson, the ERLC's manager for administration and policy communications in the Washington office.

II. Ministry Statement: Assist churches through the communication and advocacy of moral and ethical concerns in the public arena.

The church cannot afford to be silent in the face of the full-scale assault upon Judeo-Christian values that we are witnessing in the culture. The ERLC recognizes that many of the issues are not readily understandable. We seek to help Southern Baptists and others gain greater appreciation of the threats these issues present. The ERLC is committed to both communicating a scriptural response to these issues to the local church and to being both "salt" and "light" in places where the debate rages, such as Washington, D.C.

- In the 2011-2012 media cycle, Richard Land and other ERLC staff did 361 interviews, which resulted in 12,918 news stories. These news stories had an estimated reach of 5,432,747,507 impressions. As more people view their news online, the ERLC has modified its methods to accurately track their activity and follow current industry standards. The commission now incorporates new forms of media, specifically social media, into its evaluations and planning. Because of this, the ERLC has changed its reporting methods as well.
- In addition to personal interaction through meetings and phone calls, the ERLC utilized letters as a channel of communication with national leaders. The ERLC sent more than 75 letters to members of Congress, President Obama, and White House officials expressing its concerns or support on issues of faith, family, and freedom. The ERLC continued to affirm its strong support for policies that protect human life, including pressing lawmakers to institute a government-wide ban on taxpayer-funded abortion, to revoke authorization for abortion funding in health care reform, and to defund Planned Parenthood. The ERLC also pressed for a full repeal of the 2010 health care law, while advocating sensible health care reform. Through letters the ERLC also reaffirmed its support for marriage as the union of one man and one woman, including upholding the Defense of Marriage Act, and sought to protect the constitutional rights of conscience for both chaplains and service members in the wake of repeal of the 1993 law commonly known as "Don't Ask, Don't Tell." Religious freedom, human rights, stem cell research, immigration reform, financial reform, Internet gambling, Internet freedom, domestic and international prison reform, judicial nominations, and care for creation and the impoverished were among a host of other issues the ERLC addressed via letters to decision makers. Because every voice matters, the For Faith & Family broadcasts encouraged listeners to join the effort of writing their representatives and senators and to hand-deliver these messages to local offices.
- The ERLC released 45 unique e-mailed action alerts calling Southern Baptists to exercise
 their civic voice, including by contacting their congressman and senators on issues ranging
 from the sanctity of human life and health care reform to conscience protections and
 religious freedom.
- As planned, the ERLC initiated a major overhaul on its corporate site, erlc.com. As of the writing of this report, that project is approximately at the halfway mark, transitioning from the planning and design phase to coding and implementation. The ERLC expects the visually and graphically revised site to be live sometime between Thanksgiving and Christmas 2012. In this year, the staff posted 124 general articles, 162 news articles, and 2 new Issues-at-a-Glance suites to erlc.com. Similarly, they also posted 554 entries to the For Faith & Family radio website (faithandfamily.com). Also, in support of its partnership with NAMB for the 2012 edition of The 40/40 Prayer Vigil, the ERLC managed 4040prayer. com, posted 89 blog entries and added a Twitter account. This makes a total of 1,080 entries across the four websites. The ERLC also managed the websites for its sonogram initiative (psalm139project.org) and the SBC World Hunger fund (worldhungerfund.com), which also includes a Twitter account. Finally, the ERLC sent constituents 45 Action Alerts regarding various public policy concerns via e-mail.
- The ERLC is always looking for ways to share its biblically based messages more
 effectively and more cost efficiently. The ERLC launched its Twitter account in April
 2009 and has grown to have more than 1,700 followers. The ERLC also has established a
 presence on Facebook with pages for the ERLC, For Faith & Family, Psalm 139 Project,
 and World Hunger Fund. In addition to Facebook, the For Faith & Family ministry has a

Twitter and Pinterest page for followers to track news and organizational development. In addition, the entity has continued to develop videos for local churches or organizations to use in their own gatherings and have made those available online. As various online features become available, the staff will continue to observe and assess their value to the ERLC.

III. Ministry Statement: Assist churches in their moral witness in local communities.

The battle for people's hearts and souls will be won or lost on the local level. The ERLC continually evaluates our communication streams to ensure that they are as efficient and direct as possible. We understand that in dealing with the moral and ethical issues of our day, time is of the essence. The ERLC also recognizes that Southern Baptists are not monolithic, but have varying degrees of interest in activism. We must not only work to mobilize Southern Baptists to act; we need to make clear what is at stake.

- The ERLC digitally publishes the *Faith & Family Impact* bulletin/handout resource addressing a growing number of moral and ethical issues. A separate Impact featuring the world hunger issue is published in print fashion and is made available for purchase. The remainder of the Impact resources are made available online for download at no charge on the ERLC's primary website, erlc.com, at the relevant Issues-at-a-Glance page.
- In an effort to further support the work of those on state convention staffs who are assigned
 the responsibility of addressing moral, ethical, and public policy matters, the ERLC hosts
 an annual State Ethics Leaders conference in which experts on selected social and cultural
 issues speak to the state representatives. On an ongoing basis, ERLC staff interacts and
 supports those on the state level who address moral and ethical issues.
- The ERLC has continued to refine its Issue-at-a-Glance offerings and has sought to promote them through its magazine, e-mail newsletter, and at the Southern Baptist Convention. It is the staff's hope that pastors and church members can find most everything they are looking for, in one place, on a host of moral and ethical issues through the use of these pages. The Commission provides videos, bulletin inserts, Bible references, articles for an overview and research papers for in-depth analysis, in hopes that those who visit the IAAG pages can walk away feeling equipped to address a particular social issue from a biblical perspective.

IV. Ministry Statement: Assist churches and other Southern Baptist entities by promoting religious liberty.

Religious liberty, while cherished and protected in the U.S., is a luxury many of those outside our nation's borders cannot even comprehend. The ERLC is committed to being a bold advocate for all such liberties around the world. Yet even in our nation, the rights of those who hold deep faith are increasingly being challenged. The ERLC will resist any attempts by the government or other entity to curtail Americans' right to worship, assemble, or speak freely.

- ERLC staff regularly published articles in *Baptist Press* focusing on the issue of religious liberty. From restrictions on religious expression abroad in places like China and North Korea to threats of hampering religious liberty here in the United States, the ERLC covered a wide breadth of concerns. In scores of articles, *Baptist Press* highlighted the ERLC's engagement on religious liberty, including Richard Land's and Barrett Duke's participation in panels and press conferences decrying policies in the United States and practices overseas limiting religious freedom.
- Through letters, phones calls, and personal meetings with elected leaders and their staffs, the Ethics & Religious Liberty Commission continued to educate lawmakers and other

decision-makers on a Baptistic view of religious liberty. ERLC President Richard Land's continued service as a commissioner on the U.S. Commission on International Religious Freedom (USCIRF), tasked with investigating and speaking to violations of religious freedom around the world, enabled such a view of religious liberty to reach greater audiences both nationally and internationally. Regrettably, commissioner term limits were included in a reauthorization of USCIRF passed in 2011. As a result, Dr. Land's service as a commissioner was forced to conclude in March 2012.

• The Ethics & Religious Liberty Commission maintained strong relationships with other organizations and individuals committed to the advancement of religious liberty and human rights both here and around the world. These groups include the Arlington Group, the Family Research Council, Concerned Women for America, Eagle Forum, the National Coalition Against Legalized Gambling, the Becket Fund for Religious Liberty, the Hudson Institute, the Institute on Religion and Democracy, the Institute on Religion and Public Policy, the Salvation Army, the Alliance Defending Freedom, Liberty Counsel, and the U.S. Conference of Catholic Bishops, among countless others.

The ERLC used the microphones of press conferences and rallies to draw attention to the ongoing abuses in places like Sudan, North Korea, Iran, and China. A major concern of the ERLC has been the need for a U.S. official to monitor and promote religious freedom in religious hotbeds like Afghanistan, Egypt, Iran, and Pakistan, where religious minorities suffer limited or no religious freedom. For this reason, the ERLC joined forces with other religious liberty groups in making a strong push for passage of the Near East and South Central Asia Religious Freedom Act (H.R. 440/S. 1245), which would create a special envoy position within the State Department to promote religious freedom in these regions.

Additionally, the ERLC aggressively advocated for passage of the International Religious Freedom Act Amendments of 2011 (H.R. 1856), a version of which received congressional approval and the president's signature, updating the landmark 1998 International Religious Freedom Act and enabling the work of the U.S. Commission on International Religious Freedom (USCIRF) to continue. Regrettably, commissioner term limits were included in the final amended version, which resulted in ERLC President Richard Land's rotation off of USCIRF. Working with a broad coalition, one of the ERLC's other foremost human rights concerns remained censorship of the Internet by authoritarian regimes to keep people from communicating freely. The ERLC was heavily engaged in efforts to aggressively disseminate technology to breach Internet firewalls constructed by foreign governments.

Further, the ERLC strongly urged action on prison reform, both domestic and international, including calling for passage of the Foreign Prison Conditions Improvement Act, which would help to pressure many foreign governments to institute some basic humanitarian measures such as access to clean drinking water, sanitation, and adequate sleeping space in their prisons.

• Threats to religious liberty in the United States also demanded the ERLC's attention. One of the greatest concerns to the ERLC was the U.S. Department of Health and Human Services' (HHS) mandate issued in January 2012 requiring nearly all employers to provide insurance coverage for free contraceptives, abortion-inducing drugs, and sterilization. In effect, the contraceptive mandate forces thousands of employers either to violate their moral and religious convictions in order to meet government demands or else pay significant fines. The very narrow exemption applies only to churches—and it is possible the exemption may not even cover all churches, since they must meet a stringent four-part

religious test. From the very outset of HHS' stated announcement that it was moving toward a mandate, the ERLC sounded its objections to the administration, including submitting comments urging the agency to reverse course. While many tried to turn this into a Catholic or contraceptive issue, the ERLC focused on what is really at stake—conscience and its guarantee of protection under the First Amendment. To better educate Southern Baptists and others of the gross violation of freedom via the contraceptive mandate, the ERLC produced and widely disseminated numerous press statements, articles, and other documents, including a fact sheet entitled "The Threat to Religious Freedom: The Obama Administration's Contraceptives Mandate," available at erlc.com. Since the administration was unreceptive to dropping the mandate, the ERLC also looked to possible legislative solutions. Most notably, the ERLC rallied behind the Respect for Rights of Conscience Act (S. 1467/H.R. 1179), which would have essentially stopped the contraceptive mandate from taking effect.

Another threat of particular concern was an ongoing effort to repeal the Defense of Marriage Act, which defines marriage as the union of one man and one woman. The ERLC used all available resources to try to push back against this. Among its efforts, the ERLC vocally opposed congressional attempts to repeal DOMA through the deceptively titled Respect for Marriage Act (H.R. 1116/S. 598).

The ERLC also engaged heavily to turn back religious liberty threats to the military in the wake of the "Don't Ask, Don't Tell" repeal. Through letters, statements, meetings, and other messaging outlets, the ERLC rallied behind the Military Religious Freedom Protection Act (H.R. 3828), which would help to protect the religious freedom of military chaplains and service members who have religious or moral objections to homosexuality.

In an effort to expand the reach of the ERLC's message from its Washington office, Dr. Barrett Duke began recording commentaries on nearly a weekly basis for broadcast on the ERLC's *For Faith & Family* radio program. The three- to five-minute commentaries regularly address cultural and public policy issues and other ways in which Southern Baptists can make their voices heard in the public square.

Conclusion

The staff and trustees of the ERLC look to God's Word alone in advocating and communicating a response to the moral and ethical issues of the day. The need remains for men and women who trust Christ to proclaim His Truth in the public square, in the marketplace, and in their homes. We are grateful for the confidence that Southern Baptists place in the ERLC both to communicate their biblically based concerns to decision-makers in our nation's capital and to help local churches be "salt" and "light" in their communities. We are thankful for the sacrificial gifts through the Cooperative Program and the prayers of Southern Baptists, to whom this ministry belongs.

Matters Referred by the Convention

During the annual meeting of the Southern Baptist Convention in New Orleans, Louisiana, June 19–20, 2012, the Convention referred no motions to The Ethics and Religious Liberty Commission for consideration, action, and report.

Auxiliary Organization

WOMAN'S MISSIONARY UNION®

P.O. Box 830010, Birmingham, Alabama 35283-0010

DEBBY AKERMAN, President WANDA S. LEE, Executive Director-Treasurer

Introduction

Founded in 1888, the purpose of WMU^{\emptyset} , an auxiliary to the Southern Baptist Convention, is to assist Southern Baptist churches in developing and implementing a comprehensive strategy for missions that equips followers of Christ with a keen understanding of the depth of God's love for all people and encourages them to passionately serve others in His name.

WMU® has a two-pronged approach to missions discipleship: church-based learning experiences and personal opportunities to serve in hands-on missions experiences.

The Vision Statement gives impetus to WMU's work: Woman's Missionary Union challenges Christian believers to understand and be radically involved in the mission of God.

Each team at national WMU developed annual plans that reflect and support this Vision Statement. In addition, WMU's curriculum continues to focus on the following six objectives to encourage a biblical understanding of missions and provide a holistic approach to missions awareness and participation:

- · Pray for missions
- · Learn about missions
- · Engage in mission action and witnessing
- Support missions
- Develop spiritually toward a missions lifestyle
- Participate in the work of the church and denomination

REPORT OF MINISTRIES

MISSIONS ORGANIZATIONS AND RESOURCES

The main purpose of WMU® is to educate and involve preschoolers, children, youth, and adults in the cause of Christian missions. WMU's age-level organizations include Mission Friends®, for preschool boys and girls from birth through kindergarten; Girls in Action® (GA®), for girls in grades 1–6; Royal Ambassadors® (RA®), for boys in grades 1–6; Children in ActionSM, for boys and girls in grades 1–6; Acteens®, for girls in grades 7–12; Challengers®, for boys in grades 7–12; Youth on MissionSM, for boys and girls in grades 7–12; and Women on Mission® and Adults on MissionSM. WMU supports these organizations through age-appropriate magazines and other resources. In addition, WMU involves collegiate and young women in missions through myMISSIONSM, an organization supported by Web-based resources.

For the 2012 church year (October 2011–September 2012), WMU published 13 different magazines with a combined average circulation of nearly 242,000 paid copies. Additionally, WMU produced 9 supplemental subscription items, such as resource and picture kits for WMU age-level organizations, with a total average circulation of 17,332. Numerous books were released for various audiences, and selected materials were produced in Cambodian, Chinese, French, Korean, Spanish, and Vietnamese.

WMU also involves other groups in missions through approaches such as Families on MissionTM and Sisters Who Care, an expression of Women on Mission for African American women.

We continually seek to effectively meet needs for missions education and involvement in today's churches. In 2012, highlights in missions education resources included the following:

WMU Welcomes RA and Challengers

This fall, we were pleased to welcome Royal Ambassadors® (RA®) back home. The RA story dates back to 1908 when WMU® began this missions organization for boys. In the 1950s, responsibility for RA transferred to the Brotherhood Commission, and the North American Mission Board (NAMB) assumed responsibility in 1997. Since that time, WMU and NAMB have worked together to provide resources for children's missions education. Today, 104 years later, we have now come full circle with the transition of RA and Challengers® back to WMU.

WMU assumed delivery of RA and Challengers curriculum pieces with the September 2012 issues. Through the transition, we've been pleased to see the passion of men who lead RA and the great feedback they are offering to us as we seek to create the very best resources not only for boys, but for all age levels.

An exciting aspect of RA and Challengers resources coming from WMU is that it allows for a coordinated curriculum to be developed for children and youth in missional discipleship. For example, for the 2012–2013 church year, boys and girls of all ages are learning about some of the major cities of our world under the theme Meet Me in the City. In keeping with the focus of both the North American and International Mission Boards, children are learning about the people of the world who have migrated to major cities and how our missions personnel are finding ways to share the stories of Jesus with them.

Each month, RA, GA®, and Children in ActionSM members hear the same Bible story and learn about the same two missionary families serving in the featured city. And although the RA and GA curriculum pieces—*RA World* and *GA World*—have coordinated lessons, the activities and look and feel of the material are age- and gender-appropriate.

For Challengers, WMU produced an annual plan book called *Challengers Leader* that is similar to the Youth on Mission Plan Book. *Challengers Leader* offers weekly lesson plans that include Bible study, learning activities, spiritual growth, and hands-on missions projects. The units are also age- and gender-appropriate.

WMU Introduces New Trademark and Tagline

National WMU introduced new branding elements, including an updated trademark and tagline.

Since 2006, our trademark incorporated the letters WMU with a larger "M" to place emphasis on "missions." Now missions—the singular focus of WMU—is emphasized in our new tagline, Missions for LifeTM.

Missions for Life sums up the essence of WMU in a number of ways:

- It communicates that WMU promotes a lifestyle that is focused on the mission of God.
- The word "life" is holistic like WMU in that we offer resources for all life stages from
 preschool to adults to help develop confident missions disciples.
- Missions is the pathway for many to hear and learn about Jesus, the Giver of eternal life.

myMISSION—A New Missions Community for Young Women

WMU® now offers a new organization for young adult women called myMISSIONSM which is supported by a completely new, interactive website and a host of downloadable resources.

In 2007, WMU created the website myMISSIONfulfilled.com as an approach to provide missions discipleship resources to the next generation of young women. Now WMU is putting more resources behind myMISSION to fully support it as an official organization.

The website is the main resource for the organization and helps connect young women to each other through Bible studies, community events, and missions projects. This site contains six interactive blogs from women in different stages of life within the young adult age range. It also features articles on topics ranging from prayer and social justice to time, money, and relationships; and offers a get-started kit for churches, communities, or campuses interested in beginning myMISSION groups.

Group leaders can find missional Bible studies and products as well as event plans for their group on the site, too. Each downloadable unit engages young women in Bible study, community building, and a hands-on missions project.

Education-Related Missions Projects Theme of Children's Ministry Day

February 18 marked the fifth annual Children's Ministry DayTM—an annual one-day missions experience for children. The theme for 2012 was Operation Education, and children's groups were encouraged to create and carry out education-related missions projects in their communities.

In 2012, nearly 3,400 children and leaders from more than 170 groups reported ministry projects in their communities. These children and leaders shared God's love with more than 10,000 of their neighbors!

Participation in Children's Ministry Day helps children understand the needs of others and recognize their ability to serve others as Christ did. Since Children's Ministry Day began, more than 163,000 people have taken part or been reached by ministry efforts.

WMU Leads Conferences at NABWU Assembly

WMU® was pleased to lead conferences at the every-five-year event of the North American Baptist Women's Union (NABWU), which was October 3–6, 2012, in Nashville, Tennessee. We provided our poverty and human trafficking simulations as part of the learning experiences. This event provides a unique opportunity to worship, fellowship, and learn from our sisters among the churches of 16 other Baptist denominations across the US and Canada as we celebrated all that God is doing through our missions efforts.

BAPTIST NURSING FELLOWSHIP

In partnership with WMU®, Baptist Nursing FellowshipSM is a Christian organization for health-care professionals with the main purpose of involving its members in health-care ministry opportunities. In 2012, for example, a team of national Baptist Nursing FellowshipSM (BNF®) members served at Orphan's Heart Children's Malnutrition Center in San Juan, Sacatepéquez, Guatemala, September 22–28. The Center, a ministry of Florida Baptist Children's Home, provides temporary care for children who are severely malnourished. Led by Wanda Lee, the team of 21 cared for 72 children by holding, feeding, bathing, and providing medical care as well as providing spiritual nurturing through Bible stories, singing, crafts, games, and other activities.

BNF also offers special training and continuing education units; funds to assist members with expenses of missions trips; a prayer and fellowship network; and an avenue to utilize skills through health-care ministries and disaster relief projects. In 2012, approximately 60 people gathered to discover new ways to use nursing skills in missions during the BNF Annual Meeting in St. Louis, Missouri, April 19–21.

CHRISTIAN WOMEN'S JOB CORPS/CHRISTIAN MEN'S JOB CORPS

CWJC® and CMJCSM seek to equip women and men, in a Christian context, for life and employment. Each participant is engaged in a weekly Bible study and is paired with a mentor for encouragement and accountability; women mentor women and men mentor men. The ministry helps each participant gain self-confidence, purpose, direction, and hope for his or her future.

In 2011* alone, approximately 16,109 mentors and volunteers, along with CWJC/CMJC staff members, ministered to 2,557 women and men at 187 registered and certified CWJC/CMJC sites across the US; 3 in Mexico; and 1 in South Africa.

A national event for leaders in CWJC/CMJC took place at national WMU® in Birmingham, Alabama, January 25–27, 2012. Approximately 220 women and men who are following God's leading to help change lives through this powerful ministry gathered to learn about resources for their sites, effective governing boards, funding, human trafficking, Chronological Bible Storying, coaching skills for mentors, and much more. The format provided for a great time of fellowship and learning from one another.

In addition, CWJC/CMJC National Certification Trainings were conducted this year in Alabama, California, Georgia, Hawaii, North Carolina, Pennsylvania, and Texas.

* 2012 statistics not available until 2013.

INTERNATIONAL INITIATIVES

WMU® offers international missions trips through its International InitiativesSM ministry with the purpose of sharing the gospel through partnership projects which tie evangelism to social justice issues. In 2012, a team of 24 served in London with More Than Gold during the Summer Olympics, and a missions volunteer served in Latvia at the request of Latvian Baptist Women to teach about mentoring at their women's event.

Since 2001, 740 volunteers have served through 77 missions trips offered by WMU's International Initiatives.

MISSIONSFEST/FAMILYFEST

MissionsFESTSM and FamilyFESTSM are prepackaged missions trips where volunteers partner with other Christians in designated cities to support ongoing projects, and use their individual gifts and abilities to reach out and help others in the name of Christ. Types of ministries vary with each trip depending on the needs in the community.

Each MissionsFEST and FamilyFEST is a partnership between national WMU®, state WMUs, and local Baptist associations. MissionsFEST is open to men and women 18 and older; FamilyFESTSM is recommended for anyone first grade and older . . . perfect for families, adult teams, and student teams.

In 2012, 200 volunteers from 15 states served 8,000 hours during MissionsFEST in Memphis, July 7–13. WMU has sponsored 24 MissionsFESTs since 2000 and 23 FamilyFESTs since 2001. Through these opportunities, more than 6,200 volunteers have served nearly 200,900 volunteer hours!

PROJECT HELP

From bullying on the playground to exploitation through media to human trafficking, people are exploited for selfish reasons every day. But we can offer a glimpse of God's love to those who might never have experienced it as we become advocates for change.

Human exploitation is defined as the unethical, selfish use of human beings for the satisfaction of personal desires and/or profitable advantage. It includes issues such as sex trafficking, labor trafficking, pornography, sexting, bullying, cyberbullying, exploiting natural resources for personal gain, and media exploitation of families and children.

WMU® is in the second year of addressing these issues of human exploitation through our Project HELPSM initiative. Through Project HELP, we offer information regarding a critical issue and then tie in national projects to help address it. In 2010, WMU introduced human exploitation as the focus of Project HELP for 2010–2012; it will continue to be the focus through 2014.

PURE WATER, PURE LOVE

Since 1997, Pure Water, Pure LoveSM has supported missionaries with pure, safe drinking water by providing filters and water purification equipment at no cost to them. In 2012, PWPL once again provided more than 1,000 water filters and filter replacement parts for missionaries serving in the United States and around the world.

The ministry expanded in 2005 by also granting funds for drilling wells in villages and communities where missionaries serve without a clean water supply, and by providing assistance with disaster relief. In 2012, Pure Water, Pure Love awarded four grants totaling \$45,600 to well projects in Haiti, India, Latvia, and Idaho. More than \$476,400 has been granted for well projects all over the world since the ministry expanded.

WORLDCRAFTS

WorldCraftsSM was started in 1996 by WMU[®] as a way to develop sustainable, fair-trade businesses among impoverished people around the world. We import and market unique handmade gifts from more than 25 countries on 5 continents, working with artisans and developing their businesses according to Fair Trade Federation guidelines. Each WorldCrafts product represents lives changed by the opportunity to earn an income with dignity and to hear the offer of everlasting life.

New Artisan Groups and Products

This year, WorldCrafts established partnerships with nine new artisan groups: CWJC® of Rusk County (Texas); Ergon Handicrafts, Noorjahan Enterprises, Sewa Ashram, and Vijaya Deepam Trust (India); Home Décor Crafts and Sasa Designs (Kenya); New Life Center (Thailand); and Seeds of the Amazon (Peru). We also offered 57 new products from 28 artisan partners in 15 different countries.

Set1Free Campaign Continues to Impact Human Trafficking

WorldCrafts continued the Set1Free campaign which highlights artisan groups working to free women involved in or at risk of human trafficking and sexual exploitation. There are now 14 WorldCrafts artisan groups involved in the Set1Free campaign, from Asia, Africa, North America, and South America.

WorldCrafts Hosts International Tour to Visit Artisans

Approximately 22 WorldCrafts supporters traveled to Thailand and Cambodia on the first WorldCrafts Fair-Trade Tour where they saw firsthand how this ministry is changing lives. They visited WorldCrafts artisans working with Thai Country Trim, The Well, New Life Center, Kingdom Creations, and Treasures from the Heart.

Support for Consultants and Party Hostesses

WorldCrafts hosted a State Consultants Training Day on September 14 to train and provide resources for state WorldCrafts promoters. Around 40 people attended the event at national WMU in Birmingham, and numerous others watched the training via live stream online. We

also produced a 32-page fall/winter catalog that features all available products as well as new artisan stories. Printable PDF files of the catalog were also available on WorldCrafts.org, along with several new party plan ideas and downloads. Themes included Afternoon Picnic, Great Wall of China Party, Independence Day Party, and Safari Party.

Promoting WorldCrafts

In addition to other promotional efforts, WorldCrafts also interacted with those who attended two major conferences—Catalyst 2012 in Atlanta and the Southern Baptist Convention in New Orleans—by displaying products and information in exhibit halls. Both exhibits, as well as our print pieces and website, reflected our new branding strategy which includes a new tagline for WorldCrafts: Committed. Holistic. Fair Trade.

MISSIONARY HOUSING

It is our privilege to help coordinate housing for Southern Baptist missionaries while they are on stateside assignment. It is just one of many ways we collectively support our missionaries.

- This year, 560 houses in 31 states were made available by churches, associations, and individuals.
- WMU maintains a password-protected database of current available housing; provides
 counsel to those who desire to know more about starting a missionary house ministry; and
 facilitates communication between missionaries and those who have houses available for use.

SUPPORTIVE OPERATIONS

WMU MISSIONS CELEBRATION ANNUAL MEETING

Nearly 600 gathered for the WMU® Missions Celebration and Annual Meeting, June 17–18, in New Orleans, Louisiana. Missionaries shared ways God is working around the world and expressed their gratitude to WMU members for their faithful prayers and financial support. Participants also enjoyed opportunities for worship, personal growth, and fellowship. During this event, Debby Akerman of Myrtle Beach, South Carolina, was elected to a third term as national president; and Rosalie Hunt of Guntersville, Alabama, was elected to a fourth term as national recording secretary.

EXECUTIVE BOARD MEETING

In January of each year, the WMU Executive Board has a meeting for promotion, in which state WMU executive directors and staff members and national WMU staff members join the Board in planning and evaluating the work of WMU. The 2012 January Executive Board Meeting for Promotion was held at Shocco Springs Baptist Conference Center, Talladega, Alabama, January 14–16. The Executive Board met again in New Orleans, Louisiana, June 16–17, prior to the WMU Missions Celebration and Annual Meeting.

NEW HOPE PUBLISHERS

New Hope® Publishers, the general trade publishing division for WMU®, is committed to providing books and other resources that challenge Christian believers to understand and be radically involved in the mission of God. New Hope Publishers is a member of the Evangelical Christian Publishers Association (ECPA) and represents more than 92 authors and 200 active titles. For New Hope, the past year was once again filled with exciting achievements and missional releases. Here are a few highlights:

New Authors at New Hope

New Hope was pleased to add five new authors this year: Taylor Field, Graffiti Church (New York) pastor and missional leader (*Upside-Down Leadership: Rethinking Influence and Success*); well-published author Margaret McSweeney (*Aftermath: Growing in Grace Through Grief*); humor columnist, radio personality, and author Rhonda Rhea (*How Many Lightbulbs*)

Does It Take to Change a Person? Bright Ideas for Delightful Transformation); author and speaker Mary Snyder (God, Grace, and Girlfriends: Adventures in Faith & Friendship); and Gene Wilkes, senior pastor of Legacy Church in Plano, Texas (Character: The Pulse of a Disciple's Heart).

Twenty-Five New Titles in 2012

New Hope was pleased to release 25 new titles this year, including the *Called and Accountable Tenth Anniversary Edition Study* and *Called and Accountable Tenth Anniversary DVD*, featuring vignettes by Henry Blackaby and teaching segments by Norman Blackaby. In addition, New Hope also released the WMU® emphasis book by Wanda S. Lee, *The Story Lives On*, as well as the Spanish version, *Sigue la historia*.

New Hope Expands Digital Resources

New Hope released the first e-books for Kindle readers this year and now has more than 80 titles available for Nook, Kindle, Kobo, and other e-readers. In addition, digital resources for every new book are now available on NewHopeDigital.com. Resources include podcasts, study guides, book club guides, videos, and feature articles that may be used by individuals, small groups, and book clubs.

Missional Fiction Series Addresses Sex Trafficking

New Hope introduced the "Freedom" series by award-winning author, Kathi Macias, a three-book series of novels addressing the issue of sex trafficking. *Deliver Me from Evil*, the first book in the series, was a finalist for the Advanced Writers and Speakers Association (AWSA) Fiction Book of the Year. The other two titles in the series are *Special Delivery* and *The Deliverer*.

New Hope Titles Promote WMU's Fair-Trade Ministry

New Hope partnered with authors Dillon Burroughs (*Hunger No More*) and Kathi Macias (the "Freedom" series) to promote WorldCraftsSM through their books.

International Rights Expand Missional Message

This year, New Hope celebrated the first fiction international rights release of *Red Ink* in Dutch.

WMU FOUNDATION

The WMU Foundation was created in 1995 to support the mission and ministry of WMU® and provides grants, awards, and scholarships to further the work of WMU at every level—church, associational, state, and national—as well as overseas. WMU Foundation is a separate 501(c)(3) nonprofit organization from WMU, and is guided by a 17-member board of trustees.

Scholarships

In 2012, a total of \$71,951 in scholarships was given to 95 deserving students, including 56 missionary kids (MKs). Hope, one of our scholarship recipients, said, "The only reason I am able to attend the college of my dreams is because of generosity of organizations like yours. I cannot adequately express how much my family and I appreciate what you have given me. In the future, I plan to serve as an international campus minister, and, with help from the WMU Foundation, I already see God working to place me exactly where He wants me to be."

HEART Fund Grants

Since 2001, the HEART (Humanitarian Emergency Aid for Rebuilding Tomorrow) Fund has given \$305,800 for disaster relief and rebuilding. Grant recipients from New York, Alabama, Haiti, New Orleans, and many other locations have received money to minister to disaster victims and rebuild in areas that were devastated. This year we made grants to Haiti, Alabama, New Orleans, and more.

Women's Leadership Development Continues Through Second Century Fund

Thirty-six state WMU organizations, six international missions organizations, and national WMU received grants from the Second Century Fund in 2012 totaling \$128,323. Second Century Fund grants are used to train new missions leaders through women's leadership development efforts.

Touch Tomorrow Today Endowment

Each state WMU organization has its own Touch Tomorrow Today Endowment, established to provide yearly grants for states to use at their discretion. Pennsylvania/South Jersey, Minnesota/Wisconsin, New England, and Kansas/Nebraska WMUs reached their initial goal of \$10,000 this year, the minimum amount needed to begin receiving a yearly distribution. State WMUs that previously reached the \$10,000 mark have done great things with their annual distribution, such as sending Acteens® to BlumeSM last year or funding missions and ministry efforts that could not occur otherwise.

New Endowments

Two new endowments were created to care for the children of Southern Baptist missionaries during their kindergarten through high school years, and the Royal Ambassadors® Endowment was established to provide leadership development and other ministry needs for RA®.

MISSION BOARDS

WMU® continues to actively promote giving through the Cooperative Program of the Southern Baptist Convention as well as partnering with both the North American Mission Board (NAMB) and the International Mission Board (IMB) in promoting two special offerings:

The 2011 Lottie Moon Christmas Offering® total was \$146,828,116. The 2012 Annie Armstrong Easter Offering® total was \$57,233,014.

Since initiating the first offering for international missions work in 1888, WMU has helped raise more than \$3.6 billion through the Lottie Moon Christmas Offering through 2011. Since 1907, when official reporting began for the home missions offering, receipts total more than \$1.4 billion for the Annie Armstrong Easter Offering through 2012. All of the funds raised through these two missions offerings go directly to the mission boards to support field personnel as they share the gospel story.

National WMU is not a part of the Cooperative Program allocation budget and receives no funds from the Annie Armstrong Easter Offering or Lottie Moon Christmas Offering. National WMU is supported through the sale of magazines and products, and from investments and charitable contributions.

Financial Statements of Entities Related to the Southern Baptist Convention

The following information has been compiled by the Executive Committee from reports submitted by the respective entities and, while accurate, is not an exact duplication of entity audits. Complete audits of each entity have been received and reviewed by the Executive Committee.

EXECUTIVE COMMITTEE OF THE SOUTHERN BAPTIST CONVENTION

Statement of Financial Position

September 30, 2012

ASSETS: Cash and cash equivalents Investments Land held for sale Prepaid expenses and other assets Investments held for long-term purposes Property and equipment—net	\$ 6,932,249 8,418,746 750,000 1,077,730 2,211,852 3,499,746
Total Assets	<u>\$ 22,890,323</u>
LIABILITIES AND NET ASSETS: Liabilities: Accounts payable Accrued expenses Undistributed funds obligation Post-retirement benefit obligation	\$ 131,372 1,234,690 6,477,093 3,090,821 10,933,976
Net assets: Unrestricted Temporarily restricted	10,015,913 787,473
Permanently restricted	
Total Liabilities and Net Assets	\$ 22,890,323

See notes to financial statements.

Statement of Activities Year Ended September 30, 2012

	-			
	Unrestricted	Temporarily Restricted	Permanently Restricted	Total
SUPPORT, REVENUE, AND RECLASSIFICATION	ONS:			<u> </u>
Cooperative Program and designated gifts	\$ 6,615,469	\$ -	\$ -	\$ 6,615,469
Appropriations from LifeWay				
Christian Resources	250,000	-	-	250,000
Contributions	(46,674)	255,953	-	209,279
Investment income	757,317	232,106	1,423	990,846
Annual meeting revenue	309,171	-	-	309,171
Advertising and subscriptions	96,136	-	-	96,136
Loss on revaluation of land held for sale	(250,000)	-	-	(250,000)
Other income	71,388	-	-	71,388
Net assets released from purpose restriction	344,930	(344,930)		
	8,147,737	143,129	1,423	8,292,289
Distributable funds:				
Distributable funds received		382,423,935	_	382,423,935
Distributable funds disbursed or payable	-	(382,423,935)		(382,423,935)
Distributable funds disbursed of payable	-	(362,423,933)		(362,423,733)
Total Support, Revenue, and Reclassifications	8,147,737	143,129	1,423	8,292,289
EXPENSES:				
Program services				
SBC operations	2,719,654	_	_	2,719,654
Executive Committee:	_,, -, ,			_,, , ,
Convention advancement	694,061	_	_	694,061
Convention policy	715,199	-	_	715,199
Convention news and relations	1,039,327	-	_	1,039,327
Southern Baptist Foundation	200,000	_	_	200,000
·F	5,368,241			5,368,241
Supporting services:				
General and administrative	1,854,066	-	_	1,854,066
Fund-raising	285,987	_	_	285,987
č	2,140,053			2,140,053
Total Expenses	7,508,294			7,508,294
Change in Net Assets	639,443	143,129	1,423	783,995
N-t At- Dii				
Net Assets, Beginning of Year	7.024.202	1 171 105	2.076.974	11 172 252
As Previously Reported Prior Period Adjustment (Note 13)	7,924,293 1,452,177	1,171,185	2,076,874 (925,336)	11,172,352
As Restated		(526,841)		11 172 252
As residied	<u>9,376,470</u>	644,344	1,151,538	11,172,352
Net Assets, End of Year	<u>\$ 10,015,913</u>	<u>\$ 787,473</u>	<u>\$ 1,152,961</u>	<u>\$11,956,347</u>

See notes to financial statements.

Statement of Cash Flows Years Ended September 30, 2012

CASH FLOWS FROM OPERATING ACTIVITIES:

CASH LEG WELLOW OF ERETHING METITIES.		
Change in net assets	\$	783,995
Adjustments to reconcile change in net assets to net cash provided (used) by operating activities:		
Depreciation		326,261
Unrealized loss on land held for sale		250,000
Unrealized gains on investments		(612,191)
Realized gains on investments		(71,722)
Changes in operating assets and liabilities:		
Prepaid expenses and other assets		(106,280)
Accounts payable		(157,244)
Accrued expenses		(16,178)
Undistributed funds obligation		1,305,906
Post-retirement benefit obligation	_	50,202
Net Cash Provided by Operating Activities	_	1,752,749
CASH FLOWS FROM INVESTING ACTIVITIES:		
Purchase of investments	((1,735,559)
Proceeds from the sale of investments		351,615
Purchase of property and equipment	_	(64,723)
Net Cash Used by Investing Activities	_	(1,448,667)
Net Change in Cash and Cash Equivalents		304,082
Cash and Cash Equivalents, Beginning of Year	_	6,628,167
Cash and Cash Equivalents, End of Year	<u>\$</u>	6,932,249

See notes to financial statements.

Notes to Financial Statements September 30, 2012

1. NATURE OF ORGANIZATION:

The Executive Committee of the Southern Baptist Executive Committee (Executive Committee) is the fiduciary, the fiscal, and the executive entity of the Southern Baptist Convention (SBC) in all its affairs that are not specifically committed to another board or entity. The Executive Committee's operations include the administration and distribution of funds received from state conventions, churches, and individuals to the various entities of the SBC in accordance with SBC's Cooperative Program Allocation directives or donor-imposed restrictions. The Executive Committee receives its financial support primarily from Cooperative Program gifts.

The Executive Committee is exempt from federal income taxes under the provisions of the Internal Revenue Code Section 501(c)(3) and has received a determination letter to that effect. The Executive Committee is not a private foundation under section 509(a)(1) of the Code.

2. SUMMARY OF SIGNIFICANT ACCOUNTING POLICIES:

The financial statements have been prepared on the accrual basis. The significant accounting policies followed are described below to enhance the usefulness of the statements to the reader.

ESTIMATES

The preparation of the financial statements in conformity with accounting principles generally accepted in the United States requires management to make estimates and assumptions that affect the reported amounts and disclosures at the date of the financial statements. Actual results could differ from those estimates.

CASH AND CASH EQUIVALENTS

Cash and cash equivalents include cash on hand and deposits in banks. Cash equivalents also include, when applicable, short-term, highly liquid debt securities that are both readily convertible to cash and have an original maturity of three months or less. The Executive Committee maintains cash and cash equivalents in financial institutions which may, at times, exceed federally insured limits. The Executive Committee has not experienced any losses on such accounts.

INVESTMENTS

Investments consist of assets held in money market funds, equitable securities, fixed income securities, and mutual funds as invested by the Southern Baptist Foundation (SBF) and are stated at fair value. If quoted market prices are not available, fair values are based on quoted market prices of comparable instruments. Interest and dividend income and the realized and unrealized gain or loss on investments are reported in the statement of activities as unrestricted investment income unless a donor or law restricts its use temporarily or permanently. Donated investments are recorded at fair value on the date of donation and thereafter carried in accordance with the above provisions.

722,926

PROPERTY AND EQUIPMENT

The Executive Committee adopted a policy of capitalizing all assets with a cost or value over \$1,000 and an estimated useful life over one year. Land, buildings, improvements, and equipment are recorded at cost or fair value on the date of donation. Depreciation is calculated on a straight-line basis over the estimated useful life of the asset. Estimated useful lives are forty years for buildings and building improvements and three to ten years for furniture, fixtures, and equipment.

CLASSES OF NET ASSETS

The financial statements report amounts separately by class of net assets.

Unrestricted amounts are currently available at the discretion of the board for use in operations. Equity in property and equipment represents amounts invested in property and equipment net of accumulated depreciation.

Temporarily restricted amounts are stipulated by donors for specific operating purposes or programs, with time restrictions, or not currently available for use until commitments regarding their use have been fulfilled.

Permanently restricted amounts are stipulated by donors to be retained in perpetuity to generate income for specified purposes or normal operations.

REVENUES, EXPENSES, AND RECLASSIFICATIONS

Revenue is recognized when earned and support when contributions are made, which may be when cash is received, unconditional promises are made, or ownership of other assets is transferred to the Executive Committee.

The Executive Committee reports gifts of cash and other assets as temporarily or permanently restricted support if they are received with donor stipulations that limit the use of the donated amounts. When a stipulated time restriction ends or purpose restriction is satisfied, temporarily restricted net assets are reclassified to unrestricted net assets and reported in the statement of activities as satisfaction of purpose restrictions.

The Executive Committee reports gifts of land, buildings, and equipment as unrestricted support unless explicit donor stipulations specify how the donated assets must be used. Gifts of long-lived assets with explicit restrictions that specify how the assets are to be used and gifts of cash or other assets that must be used to acquire long-lived assets are reported as restricted support. Absent explicit donor stipulations about how long those long-lived assets must be maintained, the Executive Committee reports expirations of donor restrictions when the donated or acquired long-lived assets are placed in service.

DISTRIBUTABLE FUNDS

Distributable funds represent amounts received from state conventions and individual churches that must be distributed immediately to various entities of the SBC in accordance with SBC Cooperative Program allocation directives and donor-imposed designations to these entities.

At September 30, 2012, \$6,477,093 has been included in cash and in undistributed funds obligation in the statement of financial position for distributable funds received from state conventions and individual churches that must be distributed in accordance with SBC Cooperative Program allocation directives. This amount has also been included in the distributable funds received and paid, respectively, in the statement of activities.

UNCERTAIN TAX POSITIONS

The financial statement effects of a tax position taken or expected to be taken are recognized in the financial statements when it is more likely than not, based on the technical merits, that the position will be sustained upon examination. Interest and penalties, if any, are included in the expenses in the statement of activities. As of September 30, 2012, the Executive Committee had no uncertain tax positions that qualify for recognition in the financial statements.

3. **INVESTMENTS**:

Investments consist of:	
SBF Money Market Fund	\$ 12,604
SBF Balanced Fund	2,139,697
SBF Flexible Income Fund	_6,266,445
	<u>\$ 8,418,746</u>
Investment income consists of:	
Interest and dividends	\$ 256,497
Realized gains	72,008
Unrealized gains	394,421

4. INVESTMENTS HELD FOR LONG-TERM PURPOSE:

SBF Money Market Fund	\$ 9,266
SBF Balanced Fund	2,202,586
	\$ 2,211,852

Net assets for investments held for long-term purpose consist of:	
Permanently restricted net assets	\$ 1,152,961
Temporarily restricted-unexpended endowment earnings	787,473
Unrestricted:	
Board-designated endowment funds	282,587
Donor restricted endowment funds-temporary deficit	(11,169)
	<u>\$ 2,211,852</u>
Income on investments held for long-term purpose consists of:	
Interest and dividends	\$ 50,435
Realized loss	(285)
Unrealized gain	217,770
	\$ 267,920

5. ENDOWMENT FUNDS:

The Executive Committee's endowments consist of six individual funds established for a variety of purposes as a result of donor contributions. Net assets associated with endowment funds, including funds designated by the Board of Trustees to function as endowments, are classified and reported based on the existence or absence of donor-imposed restrictions.

The Board of Trustees of the Executive Committee has interpreted the Tennessee Uniform Prudent Management of Institutional Funds Act (TUPMIFA) as requiring the preservation of the fair value of the original gift, as of the gift date of the donor-restricted endowment funds absent explicit donor stipulations to the contrary. As a result of this interpretation, the Executive Committee classifies as permanently restricted net assets (a) the original value of gifts donated to the permanent endowment, (b) the original value of subsequent gifts to the permanent endowment, and (c) accumulations to the permanent endowment made in accordance with the direction of the applicable donor gift instrument at the time the accumulation is added to the fund. The remaining portion of the donor-restricted endowment fund that is not classified in permanently restricted net assets is classified as temporarily restricted net assets until those amounts are appropriated for expenditure by the Executive Committee in a manner consistent with the standard of prudence prescribed by TUPMIFA.

In accordance with TUPMIFA, the Executive Committee considers the following factors in making a determination to appropriate or accumulate donor-restricted endowment funds:

- 1. The duration and preservation of the fund
- 2. The purposes of the Executive Committee and the donor-restricted endowment fund
- 3. General economic conditions
- 4. The possible effect of inflation and deflation
- 5. The expected total return from income and the appreciation of investments
- 6. Other resources of the Executive Committee
- 7. The investment policies of the Executive Committee

Endowment net asset composition by type of fund:

Board-designated funds Donor-restricted endowment funds	<u>Unrestricted</u> \$ 282,587 	Temporarily <u>Restricted</u> \$ -	Permanently Restricted \$	Total \$ 282,587 _1,929,265 \$ 2,211,852
Changes in endowment net assets:				
		Temporarily	Permanently	
	Unrestricted	Restricted	Restricted	<u>Total</u>
Endowment net assets,				
October 1, 2011	\$ 197,572	\$ 644,344	\$ 1,151,538	\$ 1,993,454
Investment return:				
Investment income	6,468	42,544	1,423	50,435
Net gains (realized and unrealized)	27,923	<u>189,562</u>		217,485
Total investment return	34,391	232,106	1,423	267,920
Contributions	-	-	-	-
Amounts appropriated for expenditure	(6,471)	(43,051)		(49,522)
	(6,471)	(43,051)	-	(49,522)
Reimbursement of deficits	45,926	<u>(45,926)</u>		
Endowment net assets,				
September 30, 2012	<u>\$ 271,418</u>	<u>\$ 787,473</u>	<u>\$1,152,961</u>	<u>\$ 2,211,852</u>

Description of amounts classified as permanently restricted net assets (endowment only):

Permanently restricted net assets:

The portion of perpetual endowment funds that is required to be retained permanently either by explicit donor stipulations or by TUPMIFA.

\$ 1,152,961

Return Objectives and Risk Parameters:

The Executive Committee has adopted investment and spending policies for endowment assets that attempt to provide a predictable stream of funding to programs supported by its endowment while seeking to maintain the purchasing power of the endowment assets. Endowment assets include those assets of donor-restricted funds that the Executive Committee must hold in perpetuity or for a donor-specified period(s) as well as board-designated funds. Under this policy, as approved by the Executive Committee, the endowment assets are invested in a manner that is intended to produce an inflation adjusted income stream to grow the corpus above the inflation rate. The Executive Committee expects its endowment funds, over time, to provide an average rate of return of approximately 4% to 6% annually. Actual returns in any given year may vary from this amount.

Funds with Deficiencies:

From time to time, the fair value of assets associated with individual donor-restricted endowment funds may fall below the level that the donor or TUPMIFA requires the Executive Committee to retain as a fund of perpetual duration. Deficiencies of this nature that are reported in unrestricted net assets were \$11,169 as of September 30, 2012. These deficiencies resulted from unfavorable market fluctuations.

Strategies Employed for Achieving Objectives:

To satisfy its long-term rate-of-return objectives, the Executive Committee relies on a total return strategy in which investment returns are achieved through both capital appreciation (realized and unrealized) and current yield (interest and dividends). The Executive Committee targets a diversified asset allocation for its investments to achieve its long-term return objectives within prudent risk constraints.

Spending Policy and How the Investment Objectives Related to Spending Policy:

The Executive Committee has a practice of appropriating for distribution each year a reasonable percentage not to exceed 5% of the income earned on its endowment funds. In establishing this practice, the Executive Committee considered the long-term expected return on its endowment as well as donor-specified instructions. Accordingly, over the long-term, the Executive Committee expects the current spending policy to allow its endowment to grow an average of 3% annually.

6. PROPERTY AND EQUIPMENT-NET:

Property and equipment-net consist of:

Land and land improvements	\$ 205,000
Buildings and building improvements	8,159,477
Furniture and equipment	
	10,577,758
Less accumulated depreciation	_(7,078,012)
	\$ 3,499,746

EMPLOYEE BENEFITS:

DEFERRED COMPENSATION PLAN

The Executive Committee sponsors a deferred compensation plan for certain employees which is administered by GuideStone. Contributions are made by the Executive Committee to maintain plan assets equivalent to plan liabilities. Contributions to the deferred compensation plan for the year ended September 30, 2012, were \$74,732 and have been included in other assets and accrued expenses in statement of financial position.

RETIREMENT PLAN

The Executive Committee participates in a defined contribution annuity plan (Plan) which covers substantially all employees. The Plan is sponsored by GuideStone Financial Resources of the Southern Baptist Convention (GuideStone). The Executive Committee makes contributions equal to 10% of the participant's compensation and also matches participant contributions of 1% for each three years of service not to exceed 5% of the participant's compensation. Employees are eligible to participate on their first day of employment. The Plan expense totaled \$367,267 for the fiscal year ended September 30, 2012.

POST-RETIREMENT BENEFIT OBLIGATION

The Executive Committee sponsors post-retirement healthcare, life insurance, and retirement gift benefits for all active participants provided they remain employed at the Executive Committee until retirement (age fifty-five or above). The post-retirement healthcare benefits provide for a contribution toward both the retiree's and eligible dependent's supplemental Medicare insurance plan. The Executive Committee implemented a Healthcare Reimbursement Arrangement (HRA) for all retirees. The HRA contribution provides a fixed contribution to cover 100% of the retiree's Medicare supplement and 70% of the cost of the eligible dependent's premiums. The Executive Committee does not pay Medicare premiums.

The life insurance benefits provide post-retirement insurance benefits up to a maximum of \$20,000. The retirement gift benefits provide a one-time gift based on the participant's salary level and years of service. The Executive Committee does not fund these plans.

The change in the post-retirement benefit obligation consists of:

Beginning post-retirement benefit obligation	\$ 3,040,619
Current year service costs	78,081
Current year interest costs	160,531
Benefits paid during the current year	(236,266)
Actuarial loss	<u>47,856</u>
Ending post-retirement benefit obligation	<u>\$ 3,090,821</u>

The following table sets forth the post-retirement benefit obligation's combined unfunded status reconciled with the amounts shown in the Executive Committee's statement of financial position:

Accumulated post-retirement benefit obligation:

Retirees	\$ 2,161,788
Fully eligible active post-retirement benefit obligation participants	428,861
Other active post-retirement benefit obligation participants	500,172
	3,090,821
Plan assets at fair value	
Accrued post-retirement benefit obligation	\$ 3,090,821

The net periodic post-retirement benefit costs have been recognized as expenses in the statement of activities:

Increase in estimated obligation-service cost	\$ 78,081
Increase in estimated obligation-interest cost	160,531
Amortization of prior service cost	(538,893)
Amortization of gains and losses	143,854
	<u>\$(156,427)</u>

For measurement purposes, a 1% annual rate of increase in the per capita cost of covered health care benefits was assumed for the year ended September 30, 2012; the rate was assumed to decrease gradually from 7.5% to 5% and remain constant thereafter. The healthcare cost trend rate assumptions have a significant effect on the amounts reported.

Future benefits are expected to be paid as follows:

Years Ending September 30,	<u>Amounts</u>
2013	\$ 277,154
2014	254,968
2015	241,331
2016	252,670
2017	252,377
2018- 2021	<u>2,519,110</u>
	<u>\$3,797,610</u>

8. NI

Net	accets	consist	ot.

Total permanently restricted

IET ASSETS:	
let assets consist of:	
Unrestricted:	
Undesignated	\$ 5,069,204
Equity in property and equipment-net	3,499,746
Endowment fund deficit	(11,169)
Board-designated-endowment funds	282,587
Board-designated funds	1,175,545
Total unrestricted	_10,015,913
Temporarily restricted:	
Cooperative Program funds	258,749
Scholarship funds	528,724
Total temporarily restricted	787,473
Permanently restricted:	
Cooperative Program endowment funds	908,125
Scholarship endowment funds	244,836

1,152,961

9. CONTINGENCIES:

The Executive Committee is engaged in the defense of the SBC in certain litigation where plaintiffs have named local churches, local associations, state conventions, and the SBC in lawsuits. Management believes, based on the advice of legal counsel, that the Executive Committee's and the SBC's financial position and activities will not be materially impacted by such litigation.

10. RELATED PARTIES:

SBF is a member corporation, with the Executive Committee being the sole member. As the sole member, the Executive Committee's President and Chief Executive Officer is also the Chairman of the Board of SBF, and the Executive Committee appoints SBF's Board of Trustees. However, the Executive Committee does not have a direct financial or economic interest in SBF and all SBF net assets would revert to SBC upon dissolution of SBF. Accordingly, the accompanying financial statements do not include the net assets or activities of SBF. The Executive Committee paid \$200,000 to SBF during the year ended September 30, 2012. Additionally, SBF processed distributable funds receipts and distributable funds expenditures as an agent for the Executive Committee during 2012. SBF also manages investments which totaled \$10,630.598 at September 30, 2012, for the Executive Committee.

The SBC office building, which houses the offices of the Executive Committee and offices of various entities of the SBC, is owned by the Executive Committee but is held in trust for the use of the SBC entities that occupy the building, including the Executive Committee. Purchase of the land and construction of the office building were funded through contributions received from the SBC and the various entities. As such, the Executive Committee receives no payment from the entities related to occupancy of the office space. However, each entity is responsible for the maintenance and operating costs associated with the related office space occupied.

SBF, GuideStone, and LifeWay Christian Resources of the Southern Baptist Convention are related parties to the Executive Committee.

11. FAIR VALUE MEASUREMENTS:

The Fair Value Measurements and Disclosure topic of the FASB Accounting Standards Codification establishes a fair value hierarchy that prioritizes the inputs to valuation techniques used to measure fair value. This hierarchy consists of three broad levels: Level 1 inputs consist of unadjusted quoted prices in active markets for identical assets and have the highest priority, Level 2 inputs consist of observable inputs other than quoted prices for identical assets, and Level 3 inputs have the lowest priority. The Executive Committee uses appropriate valuation techniques based on the available inputs to measure the fair value of its investments. When available, the Executive Committee measures fair value using Level 1 inputs because they generally provide the most reliable evidence of fair value. Level 3 inputs are only used when Level 1 or Level 2 inputs are not available.

The following table presents the fair value measurements of assets and liabilities recognized in the accompanying statement of financial position measured at fair value on a recurring basis and the level within the fair value hierarchy at September 30, 2012.

•	Fair Value Measurements at September 30, 2012						
	Leve	<u>:1 1</u>	Level 2	Le	vel 3	_Total_	
Investments:							
SBF Money Market Fund	\$	-	\$ 12,604	\$	-	\$ 12,604	٠
SBF Balanced Fund		-	2,139,697		-	2,139,697	!
SBF Flexible Income Fund			6,266,445	-		6,266,445	į
Total investments	\$		<u>\$ 8,418,746</u>	\$		\$ 8,418,746	2
Investments held for							
long-term purpose:	e		0.200	e		e 0.266	
SBF Money Market Fund	\$	-	\$ 9,266	\$	-	\$ 9,266	
SBF Balanced Fund			2,202,586			2,202,586	!
Total investments held for							
long-term purpose	\$		\$ 2,211,852	\$		\$ 2,211,852	1

Methods and assumptions used in estimating fair values are as follows:

Valuation techniques: The fair value of the funds held at the Southern Baptist Foundation is based upon the value represented by the Southern Baptist Foundation. The SBF Money Market Fund is maintained to facilitate the management of funds for various accounts and provide liquidity for permanent investment and withdrawal requests. The funds are invested in top quality certificates of deposit, commercial paper rated AI/P1, corporate bonds and money market funds. The SBF Balanced Fund is provided to offer diversification for smaller accounts with long term objectives. Assets of this fund include high quality fixed income instruments, common stocks and cash equivalents with an approximate allocation of 50% equities and 50% SBF Flexible Income Fund. The SBF Flexible Income Fund is provided to offer a reasonable income with some potential for growth of principal. The assets of the fund include U.S. Treasury obligations, and high quality corporate bonds, and an enhanced bond strategy program.

Change in valuation techniques: None.

12. SUBSEQUENT EVENTS:

Subsequent events have been evaluated through the report date, which represents the date the financial statements were available to be issued. Subsequent events after that date have not been evaluated.

13. PRIOR PERIOD ADJUSTMENT:

During the year ended September 30, 2012, management identified unrestricted, board designated, and endowment investments previously accounted for as beneficial interests in perpetual trusts held by others with corresponding permanently restricted net assets. This resulted in an understatement of unrestricted net assets by \$280,992, an understatement of temporarily restricted net assets by \$644,344, and an overstatement of permanently restricted net assets by \$925,336, as of September 30, 2011. Accordingly, a prior period adjustment was made to increase unrestricted and temporarily restricted net assets and to decrease permanently restricted net assets as of that date.

In addition, management also identified unrestricted board designated net assets that had been previously accounted for as temporarily restricted net assets. This resulted in an understatement of unrestricted net assets with a corresponding overstatement of temporarily restricted net assets by \$1,171,185 as of September 30, 2011. Accordingly, a prior period adjustment was made to increase unrestricted net assets and to decrease temporarily restricted net assets as of that date.

Cooperative

Schedule of Distributable Funds Received Year Ended September 30, 2012

	Cooperative		
	Program		
	Allocation		
	Budget	<u>Designated</u>	Total
RECEIVED:			
Alabama	\$ 17,719,982	\$ 17,273,513	\$ 34,993,495
Alaska	218,129	232,011	450,140
Arizona	797,813	950,272	1,748,085
Arkansas	8,711,109	7,546,039	16,257,148
California	2,007,709	2,338,288	4,345,997
Colorado	566,391	845,969	1,412,360
Dakota Fellowship	44,360	101,273	145,633
District of Columbia	31,345	18,699	50,044
Florida	12,878,496	8,350,004	21,228,500
Georgia	18,871,247	16,474,411	35,345,658
Hawaii Pacific	369,933	374,581	744,514
Illinois	2,405,804	2,130,832	4,536,636
Indiana	848,306	847,529	1,695,835
Iowa	100,311	167,689	268,000
Kansas-Nebraska	631,663	899,974	1,531,637
Kentucky	9,850,198	7,948,261	17,798,459
Louisiana	7,713,829	6,708,575	14,422,404
Maryland-Delaware	1,811,302	1,499,116	3,310,418
Michigan	307,253	349,955	657,208
Minnesota-Wisconsin	69,122	188,920	258,042
Mississippi	11,465,332	11,849,543	23,314,875
Missouri	5,535,357	6,012,767	11,548,124
Montana	101,894	190,138	292,032
Nevada	202,783	238,647	441,430
New England	89,991	231,880	321,871
New Mexico	935,479	1,343,093	2,278,572
New York	207,516	371,506	579,022
North Carolina	10,392,319	18,523,589	28,915,908
Northwest	677,315	730,191	1,407,506
Ohio	1,767,760	1,392,635	3,160,395
Oklahoma	10,195,035	7,350,053	17,545,088
Pennsylvania - South Jersey	208,128	280,058	488,186
Puerto Rico/U.S. Virgin Islands	5,541	22,683	28,224
South Carolina	11,646,769	11,849,347	23,496,116
Tennessee	14,730,100	15,805,815	30,535,915
Texas:	11,750,100	15,005,015	-
BGCT	11,392,057	15,356,278	26,748,335
SBTC	14,625,470	11,108,009	25,733,479
Utah - Idaho	169,636	184,473	354,109
	107,030	101, 173	33 1,107

Virginia:			-
BGAV	1,730,679	4,051,292	5,781,971
SBCV	4,009,263	3,934,732	7,943,995
West Virginia	454,949	394,157	849,106
Wyoming	142,807	162,566	305,373
	<u>186,640,482</u>	186,629,363	373,269,845
Churches	4,826,616	2,322,005	7,148,621
Individuals	211,897	1,793,572	2,005,469
	5,038,513	4,115,577	9,154,090
	\$191.678.995	\$190,744,940	\$382,423,935

Schedule of Distributable Funds Expended Year Ended September 30, 2012

	Cooperative			
	Program	Percentage		
	Allocation	of Total		
	Budget	Program	Designated	Total
EXPENDED:				
International Mission Board	\$ 96,268,287	50.22%	\$131,642,860	\$227,911,147
North American Mission Board	43,683,643	22.79%	58,038,246	101,721,889
Southwestern Seminary	9,357,129	4.88%	40,238	9,397,367
Southern Seminary	9,227,969	4.81%	62,038	9,290,007
New Orleans Seminary	7,873,451	4.11%	23,861	7,897,312
Southeastern Seminary	7,694,689	4.01%	27,840	7,722,529
Golden Gate Seminary	3,859,273	2.01%	18,008	3,877,281
Midwestern Seminary	4,003,525	2.09%	18,342	4,021,867
Historical Library and Archives	460,030	0.24%	861	460,891
Ethics & Religious Liberty Commission	3,162,703	1.65%	9,125	3,171,828
GuideStone Financial Resources	-	0.00%	18,918	18,918
SBC Operating	6,088,296	3.19%	844,603	6,932,899
	<u>\$191,678,995</u>	<u>100.00%</u>	<u>\$190,744,940</u>	<u>\$382,423,935</u>

Independent Auditor's Report

Board of Trustees
Executive Committee of the Southern Baptist Convention
Nashville. Tennessee

We have audited the accompanying statement of financial position of the Executive Committee of the Southern Baptist Convention (Executive Committee) as of September 30, 2012, and the related statements of activities and cash flows for the year then ended. These financial statements are the responsibility of the Executive Committee's management. Our responsibility is to express an opinion on these financial statements based on our audit.

We conducted our audit in accordance with auditing standards generally accepted in the United States. Those standards require that we plan and perform the audit to obtain reasonable assurance about whether the financial statements are free of material misstatement. An audit includes consideration of internal control over financial reporting as a basis for designing audit procedures that are appropriate in the circumstances, but not for the purpose of expressing an opinion on the effectiveness of the Convention's internal controls over financial reporting. Accordingly, we express no such opinion. An audit also includes examining, on a test basis, evidence supporting the amounts and disclosures in the financial statements, assessing the accounting principles used and significant estimates made by management, as well as evaluating the overall financial statement presentation. We believe that our audit provides a reasonable basis for our opinion.

In our opinion, the financial statements referred to above present fairly, in all material respects, the financial position of the Executive Committee of the Southern Baptist Convention as of September 30, 2012, and the changes in its net assets and its cash flows for the year then ended in conformity with accounting standards generally accepted in the United States.

As discussed in Note 13, the Executive Committee has recognized an adjustment to its beginning net assets to correct the classification of certain net asset balances.

Capin Crouse LLP Atlanta, Georgia December 18, 2012

GUIDESTONE FINANCIAL RESOURCES OF THE SOUTHERN BAPTIST CONVENTION

Statement of Financial Position December 31, 2012 and 2011

(amounts in millions)	<u>2012</u>	
Assets		
Investments in Funds, at fair value	\$ 10,387	\$ 9,321
Affiliated companies	8	8
Cash	12	2
Notes receivable from participants	128	124
Other assets, net	21	20
Total assets	<u>\$ 10,556</u>	\$ 9,475
Liabilities		
Restricted insurance reserves	\$ 66	\$ 66
Other liabilities	48	38
Total liabilities	114	104
Participant accumulations and fund balances	10,442	9,371
Total liabilities and participant accumulations		
and fund balances	<u>\$ 10,556</u>	<u>\$ 9,475</u>
Statements of Revenues, E	xpenses, Gains and Losses	
For the Years Ended Dec	ember 31, 2012 and 2011	
(amounts in millions)	2012	2011

(amounts in millions)	2012	2011
Investment income and gains/(losses), net		
Investment income	290	258
Investment gains/(losses), net	857	(260)
Investment income and gains/(losses), net	1,147	(2)
Operating revenue	99	93
Revenues, gains/(losses), net	1,246	91
Operating expenses	83	74
Revenues, expenses, gains/(losses), net	\$ 1,163	\$ 17

Statements of Changes in Participant Accumulations and Fund Balances For the Years Ended December 31, 2012 and 2011

(amounts in millions)	2012	<u>2011</u>
Participant accumulations and fund balances at beginning of year	\$ 9,371	\$ 9,607
Revenues, expenses, gains and losses, net	1,163	17
Participant transactions		
Participant contributions, gifts, relief and other receipts	537	516
Withdrawals, benefit and relief payment	<u>(629)</u>	(769)
Net decrease from participant transactions	(92)	(253)
Net change in participant accumulations and fund balances	1,071	(236)
Participant accumulations and fund balances at end of year	<u>\$ 10,442</u>	<u>\$ 9,371</u>

The accompanying notes are an integral part of the financial statements.

Notes to Financial Statements

1. Financial Statement Presentation

GuideStone Financial Resources of the Southern Baptist Convention ("GuideStone") is a taxexempt, not-for-profit corporation organized under Section 501C(3) of the Internal Revenue Service Code. GuideStone is the custodian and trustee for various retirement plans (the "Plans") and benefit funds (the "Funds"). The accompanying financial statements present the financial position and results of operations of the assets GuideStone administers on behalf of the Plans and GuideStone operations.

GuideStone is not subject to the provisions of the Employee Retirement Income Security Act of 1974 ("ERISA") and is not a state licensed insurance company. Additionally, GuideStone has not been subjected to the various insurance regulations by the states in which it serves.

Changes in Presentation

Certain amounts in the 2011 financial statements have been reclassified to conform with the 2012 presentation. GuideStone has historically included gains and losses relating to investments in Investment Income/(Losses) on the Statements of Revenues, Expenses, Gains and Losses. These gains and losses were included in Investment Income as management was utilizing a total return concept. Primarily as a result of market appreciation in the current year, management decided to segregate Investment Income from Investment Gains/(Losses) on the Statements of Revenues, Expenses, Gains and Losses. Management believes this change in presentation more appropriately reflects the composition of investment

return. As total investment income is disclosed by fund in Note 4 to the financial statements, the break-down of income by Date Target Funds, Asset Allocation Funds, Select Funds and Non-Registered Funds has been removed from the face of the Statements of Revenues, Expenses, Gains and Losses. Similarly, the fair values have been condensed into one line-item on the Statements of Financial Position and are disclosed by fund in Note 4. These changes in classification had no effect on net assets, participant accumulations, and revenues, expenses, gains and losses.

Plans and Funds Administered by GuideStone

GuideStone administers the holdings of several benefit plans designed to provide retirement or health and welfare protection for plan participants. Retirement benefits can be provided under either a defined benefit plan or defined contribution plan. GuideStone also markets and services personal, IRA, and institutional investment products to eligible investors. See Note 4 for a detail of Investments in Funds and a detail of Investment Income and Losses of Funds.

A. Retirement Plans

Retirement Plans are comprised of the following plans:

1. 403(b)(9) Retirement Plan

The 403(b)(9) Retirement Plan is a defined contribution plan offered to agencies, institutions, boards and commissions of the Southern Baptist Convention and the state Baptist conventions. The plan is a defined contribution plan permitted by Internal Revenue Code Section 403(b) and designated as a "church plan" exclusively for employees of Southern Baptist agencies.

2. Church Retirement Plan

The Church Retirement Plan is a defined contribution plan permitted by Internal Revenue Code Section 403(b) and designated as a "church plan" exclusively for ministers and other employees of Southern Baptist churches. Each state convention makes matching contributions for certain eligible members' benefit. Eligibility for matching contributions varies from state to state.

3. Voluntary Retirement Plan

The Voluntary Retirement Plan is a defined contribution plan designed to receive contributions by Southern Baptist ministers or other church or agency employees who are ineligible to participate in either the 403(b)(9) Retirement Plan or the Church Retirement Plan. All contributions are made by the employee on a voluntary basis. The plan is a "church plan" as defined in Internal Revenue Code Section 403(b).

4. Ministers' and Chaplains' Plan

The Ministers' and Chaplains' Plan is a defined contribution plan designed to receive contributions from Southern Baptist ordained, commissioned or licensed ministers who are either self-employed or are employed by for-profit or certain not-for-profit employers that do not provide a retirement plan. All contributions are made by the minister as employer contributions. The plan is a "church plan" as defined by Internal Revenue Code Section 403(b).

5. Trusteed plans

Trusteed plans include retirement plans permitted under various Internal Revenue Service Code Sections and administered by GuideStone.

6. Other Accumulations

Other Accumulations consists of amounts held for Southern Baptist agencies to fund various employee benefits. These funds may be used by the agencies to fund contributions to the 403(b)(9) Retirement Plan or to pay other employee benefits. Also included are non-Southern Baptist defined contribution plans designated as a "church plan" as defined by Internal Revenue Code Section 403(b).

B. Benefit Funds

Benefit funds include the Fixed Benefit Fund ("FBF") and the Variable Benefit Fund ("VBF"). The FBF is administered by GuideStone and provides retirement benefits based on participation, which includes salary and service, and accumulations from defined contribution plans. Neither the employer nor GuideStone contribute to these funds. As of December 31, 2012 and 2011, the present value of future benefit payments of the FBF exceeded the FBF assets. The FBF is closed to new participation other than accumulations transferred from defined contribution plans when participants choose an annuity. The VBF consists of accumulations transferred from defined contribution plans and invested to provide a variable benefit for participants. See Note 5 for further discussion of the benefit funds.

C. Health and Welfare Plans

GuideStone underwrites and administers various health and welfare plans, which include life, medical, long-term disability and accident insurance, for church and agency members. GuideStone may terminate its administration of these plans at any time; however, it currently has no intention to do so. Stop-loss insurance coverage is not currently maintained with an insurance company related to GuideStone's health plans. Benefits provided by the health and welfare plans are payable by these plans except for certain dental maintenance organizations (DMO), disability, and accident plans administered and underwritten by third party insurers. A portion of reserves has been segregated and reported separately as restricted insurance reserves on the Statements of Financial Position. Restricted insurance reserves are set aside to cover management's estimate of valid claims which had not been reported as of December 31, 2012. Any anticipated deficiencies in plan balance would require increases in future premiums and/or revisions in future benefits. In management's opinion, current plan balance levels are adequate for current plan obligations.

GuideStone offers property and casualty (P&C) coverage to church and ministry organizations. GuideStone acts as an agent and earns commission revenue and endorsement fees from its marketing and sales efforts. P&C revenue of \$1.2 million and \$0.6 million in 2012 and 2011, respectively, is included in operating revenue on the Statement of Revenues, Expenses, Gains and Losses.

D. Retirement Servicing Fund

This fund consists of fixed and other assets, related liabilities, and unrestricted reserves required for GuideStone retirement operations.

E. Operating Reserves Fund

In September 2012, the Operating Reserves Fund was established to hold the majority of unrestricted reserves from each line of business

F. Financial Assistance Fund

This fund consists of gifts and other receipts made by outside parties for distribution according to the discretion of GuideStone or provisions of the gift agreement. The Mission:Dignity program receives gifts from individual donors and churches and then disburses those monies to qualified recipients. This process is overseen by a committee of the GuideStone Financial Resources Board of Trustees (the "Board").

Investments in Funds

Substantially all of each Plan's resources are pooled for investment purposes in registered investment funds as well as non-registered investment funds and investments in separately managed portfolios (collectively, "Non-Registered Funds").

A. Investment in Registered Mutual Funds

The registered investments are held principally in the GuideStone Funds family of registered mutual funds ("the GS Funds"). The assets of the Plans may be invested in three types of mutual funds: Date Target, Asset Allocation, and Select. Date Target funds invest primarily in different mixes of select funds that gradually grow more conservative as the target date approaches. Asset Allocation funds invest primarily in different mixes of select funds to meet certain investment strategies. Select funds include Equity Select funds, Fixed Income Select funds, and the Real Estate Securities Select fund. Equity Select funds invest primarily in publicly traded common and preferred stocks of domestic and international companies of small to large capitalization. Fixed Income Select funds invest primarily in publicly traded corporate, mortgage and government bonds of various durations. The Real Estate Securities Select fund invests primarily in public real estate securities.

B. Investment in Non-Registered Funds

The non-registered funds, which are exempt from registration with the Securities and Exchange Commission ("SEC"), invest in public and non-public securities. The Capital Preservation Fund ("CPF") is a stable value fund that primarily invests in publicly traded fixed income instruments. The Special Situations Fund ("SSF") consists of publicly traded senior and super senior structured credit securities, high yield securities, stock index futures, and bond investments in sovereign and corporate emerging market fixed income securities. The Alpha Fund is invested in publicly traded futures and forwards as well as private equity interests. The Fixed Benefit Reserve Fund holds cash and publicly traded U.S. Treasury and equity futures. The Long-Short Fund consists primarily of private equity interests in longshort equity investments. The High Yield Fund invests in publicly traded high yield fixed income securities. The Multi-Strategy Fund holds non-public partnership vehicles with broadly diversified exposure to the following investment strategies: equity, commodities, credit-driven, event-driven, interest rate-driven, global macro, managed futures and multistrategy investments. The Private Equity Fund includes interests in private equity limited partnerships across multiple investment strategies. The Private Real Estate Fund is comprised of multiple underlying limited partnership vehicles. The Balanced Risk Fund invests in exchange traded futures contracts, swaps, currency forwards, and sovereign bonds. The Managed Futures Fund holds private equity interests in managed futures strategies. The Commodities Fund invests primarily in exchanged traded commodities futures. The Real Estate Fund includes land and GuideStone's corporate headquarters. The resources presiding in the Benefit Funds are invested primarily in the Non-Registered Funds.

2. Summary of Significant Accounting Policies

The following is a summary of significant accounting policies followed by GuideStone in the preparation of its financial statements.

Basis of Presentation

The preparation of financial statements in conformity with accounting principles generally accepted in the United States of America requires management to make estimates and assumptions that affect the reported amount of assets and liabilities and disclosure of contingent assets and liabilities at the date of the financial statements and the reported amounts of revenues, expenses, gains and losses during the reported period. Actual results could differ from those estimates.

Valuation of Investment in Registered Mutual Funds

GuideStone plan investments in registered mutual funds are valued based on the Net Asset Value ("NAV") of each fund which approximates fair value. Although the investment in the GS Funds represents the combined ownership of all the Plans, the earnings from funds are allocated to the respective Plans based on their proportionate ownership interest.

Valuation of Investment in Non-Registered Funds

Private equity, real estate investments, and equity investments in partnerships and limited liability companies are carried at estimated fair value. Fair value is an exit price, representing the amount that would be received to sell an asset or paid to transfer a liability in an orderly transaction between market participants at the measurement date (see Note 3). The high yield securities and bond investments of the CPF, the SSF, the High Yield Fund, and the Commodities Fund are valued at quoted market rates. Certain debt securities in these funds may be valued on the basis of broker quotations or valuations provided by a pricing service which may use a matrix, formula or other objective method that takes into consideration market indices, matrices, yield curves and other specific adjustments.

The Alpha Fund, Long-Short Fund, Multi-Strategy Fund, Private Equity Fund, Private Real Estate Fund, Balanced Risk Fund, Managed Futures Fund, and a portion of the SSF are valued using the net asset value per share (NAV) calculated by the manager of the underlying investments, as a practical expedient to determining an independent fair value. GuideStone's private investments, by their nature, have little or no price transparency.

Plan investments in the CPF, a non-registered allocation fund, are valued at cost plus accrued interest applied at a predetermined rate. Management has determined that in the case of dissolution of the CPF, the shareholder is due the fair market value of the underlying investments. Therefore, the excess of the market value of the CPF's underlying investments over the stated NAV of the CPF is recorded as an additional investment in the CPF at the plan level. In the event that the market value of the underlying assets is below the stated NAV of the CPF of \$10 per share, GuideStone has purchased book value wrap contracts from third parties whereby the third parties would assume the liability for this shortfall, should it occur. Therefore, GuideStone does not record a liability for the difference if the stated NAV exceeds the market value of the underlying investments. There are currently five "wrapper" contracts at major financial institutions. These institutions have credit ratings that range from A+ to AAA. Using a matrix pricing technique, the replacement value of the contracts, or fair value, approximates zero at December 31, 2012. The CPF records the premiums paid to the third parties as an expense during the period in which it is incurred. As of December 31, 2012, the market value of the fund's underlying investments exceeded the stated NAV of the fund, or contract value, of \$565 million by \$42 million.

All of GuideStone's non-registered funds, including the Fixed Benefit Reserve Fund, also invest in the GuideStone Money Market Fund.

Investment Income

Investment income consists of dividend income and interest income. Dividend income is recognized on the ex-dividend date, and interest income is recognized on an accrual basis.

Investment Gains/(Losses), net

GuideStone records security transactions on a trade date basis. Investment gains/(losses) are comprised of realized and unrealized changes in the market value of the investments.

Notes Receivable from Participants

Participants in some plans can borrow from their fund accounts up to a maximum amount of 50 percent of their vested account balance or \$50,000, whichever is less. The loans are collateralized by the pre-loan balance in the participant's account. In accordance with the authoritative guidance on defined contribution pension benefit plans that allow participant loans, these loans are carried at the loan's principal balance plus accrued but unpaid interest and are recorded as notes receivable in the Statements of Financial Position.

Property and Equipment

Property and equipment are stated at cost less accumulated depreciation and are included in other assets. Depreciation is computed using the straight-line method over the estimated useful lives of the assets. Improvements to property and equipment are capitalized and depreciated over their estimated useful lives. Gains and losses upon retirement or disposal of fixed assets are recognized as incurred.

Operating Revenue

GuideStone earns revenue primarily through fees associated with retirement servicing. GuideStone receives shareholder servicing fees directly from the GS Funds and the CPF as well as an administrative fee for the FBF. GuideStone Capital Management ("GCM"), an affiliate of GuideStone and the registered advisor to the GS Funds, receives advisory fees on the GS Funds and the non-registered funds. Through these advisory fees, GuideStone is reimbursed by GCM for the use of its personnel and resources. During 2012 and 2011, shareholder servicing fees and GCM reimbursements totaling \$53.3 million and \$49.1 million are included in operating revenue on the Statements of Revenues, Expenses, Gains and Losses. Additionally, the premiums, claims, and carrier expenses relating to the health and welfare plans are included in operating revenue. In 2012 and 2011, premiums were \$300.3 million and \$287.3 million, claims were \$(231.2) million and \$(220.0) million, and carrier expenses were \$(31.7) million and \$(30.3) million, respectively. The remaining operating revenue is made up of participant loan fees and other income.

Operating Expenses

Operating Expenses include salaries, benefits, consulting, audit, and legal services, and other expenses. Operating expenses are expensed as incurred. GuideStone operating expenses as reported in the Statements of Revenues, Expenses, Gains and Losses are attributable to plans and funds as follows:

(amounts in millions)

	2012	
Operating and Financial Assistance Funds	\$ 53	\$ 47
Health and Welfare Plans	27	24
Retirement and Benefit Plans	3	3
Total Operating Expenses	<u>\$ 83</u>	<u>\$ 74</u>

Income Taxes

GuideStone claims exemption from filings for federal and state income taxes under IRS Code, Section 501(c) 3. Management has determined that there are no uncertain tax positions that would require accrual as of December 31, 2012. GuideStone does not expect a significant change in uncertain tax positions during the twelve months subsequent to December 31, 2012.

As December 31, 2012, GuideStone is not currently undergoing any tax examinations nor has GuideStone agreed to extend the statute of limitations beyond the prescribed expiration date. GuideStone remains subject to examination by U.S. federal and state jurisdictions for prior tax years that remain open (2009 tax year through present) and upon completion of these examinations, tax adjustments may be necessary.

Participant Accumulations and Withdrawals

Participant accumulations consist of participant contributions to retirement plans and accumulated earnings on those contributions. Withdrawals may be made for the purpose of providing retirement benefit payments, distributions to external retirement plans and relief payments. Participant contributions and withdrawals are immediately recorded as they are received or paid, respectively.

Risk and Uncertainties

The Plans provide for various investment options in a variety of funds. All investment securities are exposed to the risk of potential loss due to changes in the market (market risk) or due to the failure of the other party to a transaction to perform (credit risks). Market risk may be caused by factors specific to an individual investment, its issuer or any other factors affecting financial instruments traded in the market. As GuideStone's financial instruments are carried at fair value with fair value changes recognized in the Statement of Revenues, Expenses, Gains and Losses, all changes in the market conditions will directly affect participant accumulations and fund balances. However, market risk is minimized by GuideStone constructing a diversified portfolio of financial instruments traded on various markets.

Debt securities are also subject to credit risk, which is the risk of the issuer's inability to meet principal and interest payments on its obligations, and are subject to price volatility due to factors such as interest rate sensitivity and market perception of the creditworthiness of the issuer. GuideStone minimizes concentrations of credit risk by undertaking transactions with a large number of customers and counterparties on recognized and reputable exchanges. In addition, GuideStone has a credit policy in place and the exposure to credit risk is monitored on an ongoing basis.

3. Fair Value Measurement

The fair value hierarchy under ASC 820 prioritizes the inputs to valuation techniques used to measure fair value. The hierarchy gives the highest priority to level 1 measurement, which includes unadjusted quoted prices, and the lowest priority is given to level 3 measurements, which include measurements involving significant unobservable inputs. The three levels of the fair value hierarchy are as follows:

- Level 1 Quoted unadjusted prices for identical instruments in active markets that are accessible at the measurement date:
- Level 2 Quoted prices for similar instruments in markets that are not considered to be active but are valued based on executed trades; broker quotations that constitute an executable price; and alternative pricing sources supported by observable inputs. Level 2 inputs are either directly or indirectly observable for the asset in connection with market data at the measurement date;
- Level 3 Prices or valuation techniques that require inputs that are both significant to the fair value measurement and unobservable.

Inputs are used in applying the various valuation techniques and broadly refer to the assumptions that market participants use to make valuation decisions, including assumptions about risk. Inputs may include price information, volatility statistics, specific and broad credit data, liquidity statistics, and other factors. An investment's level within the fair value hierarchy is based on the lowest level of any input that is significant to the fair value measurement. However, the determination of what constitutes "observable" requires significant judgment by GuideStone. GuideStone considers observable data to be that market data which is readily available, regularly distributed or updated, reliable and verifiable, not proprietary, provided by multiple, independent sources that are actively involved in the relevant market. The categorization of an investment within the hierarchy is based upon the lowest level of significant input. Valuation levels are not necessarily an indication of the risk associated with investing in those securities.

In determining fair value, GuideStone separates its investments into five categories: publicly traded securities, short term investments, corporate bonds, derivative contracts, and private investments.

- Publicly Traded Securities. GuideStone's publicly traded securities that have no contractual restrictions on sale are
 classified within level 1 of the fair value hierarchy and are reported at their quoted market prices. Substantially all
 of GuideStone's investments have been classified within level 1 as they primarily consist of investments in the GS
 Funds, including the Money Market Fund.
- Short Term Investments. Short term investments consist of cash and cash equivalents and are classified within
 Level 1 of the fair value hierarchy.
- Corporate Bonds. GuideStone's corporate bonds are valued at the mean of the last bid and asked prices available.
 These investments are classified within Level 2 of the fair value hierarchy.
- Derivative Contracts. The Funds record their derivative contracts at market or fair value. Market values are determined by using quoted market prices when available. Otherwise, fair values are based on pricing models that consider the time value of money, volatility, and the current market and contractual prices of the underlying instruments. Pricing model inputs can generally be verified and model selection does not involve significant management judgment. Derivative contracts are generally classified within Level 2 of the fair value hierarchy. The total value of all derivative contracts at December 31, 2012 and 2011 is \$5 million and \$10 million, respectively. Based on materiality, the derivative values are included with corporate bonds for leveling purposes in the fair value hierarchy tables.
- Private Investments. GuideStone holds investments in private equity interests and real estate. Private equity interests include equity investments in partnerships and limited liability companies. As a practical expedient, GuideStone generally values the private equity interests at an amount equal to the net asset value reported by the underlying private equity interest as the primary input to its valuation, so long as the net asset value of the investment (or its equivalent) is calculated in a manner consistent with the measurement principles for an investment company. Generally, the net asset value of each private equity interest is recorded at acquisition cost and then adjusted to reflect GuideStone's share of the income or loss and additional subscriptions or redemptions. The resulting value is represented by the change in net asset value in the private equity interest.

GuideStone, with the assistance of its sub-advisors, considers various sources of information to validate the net asset value of the private investments. The sub-advisors obtain monthly reporting from the underlying investments and analyze the underlying manager's valuation methodologies and related inputs, which include, but are not limited to, proprietary models and due diligence visits to the underlying managers.

Real estate is valued at fair market value as determined by an independent appraisal using market comparables.

Private investments are typically classified within Level 3 of the fair value hierarchy.

The following tables present the investments carried on the Statement of Financial Position by level within the fair value hierarchy as of December 31, 2012 and 2011.

(amounts in millions)	Fair Val	ue Measuremen	ts at December 31,	2012
	Level 1	Level 2 Significant Observable	Level 3 Significant Unobservable	
	Quoted Price	<u>Input</u>	<u>Input</u>	Total
Mutual Funds	\$ 7,931			\$ 7,931
Money Market	304			304
Common Stock	6			6
Short Term Investments	11			11
Corporate Bonds		942	4	946
Private Equity Interests			1,090	1,090
Real Estate			99	99
Total Investment in Funds	<u>\$ 8,252</u>	\$ 942	<u>\$ 1,193</u>	<u>\$10,387</u>

	<u>rair vai</u>	ue Measuremei	its at December 31, 2	2011
	Level 1	Level 2 Significant Observable	Level 3 Significant Unobservable	
	Quoted Price	Input	<u>Input</u>	Total
Mutual Funds	\$ 7,142			\$ 7,142
Money Market	314			314
Common Stock	2			2
Short Term Investments	16			16
Corporate Bonds		825	4	829
Private Equity Interests			922	922
Real Estate			<u>96</u>	<u>96</u>
Total Investment in Funds	<u>\$ 7,474</u>	<u>\$ 825</u>	<u>\$ 1,022</u>	\$ 9,321

Fair Value Measurements at December 31 2011

The following table sets forth a summary of changes in the fair value of GuideStone's level 3 investments. All gains (losses) in the table below are reflected in investment gains/(losses), net in the accompanying Statement of Revenue, Expenses, Gains and Losses.

(amounts in millions)

Fair Value Measurements Using Significant Unobservable Inputs (Level 3)

	as of December	er 31, 2012	
	Private		
Corporate	Equity	Real	
Bonds	Investments	Estate	Total
\$ 4	\$ 922	\$ 96	\$ 1,022
-	16	-	16
-	109	6	115
=	43	(3)	40
<u>\$ 4</u>	<u>\$1,090</u>	<u>\$ 99</u>	<u>\$ 1,193</u>
\$ (1)	\$ 228	\$ (2)	\$ 225
	Bonds \$ 4 - - - \$ 4	Corporate Private Equity Bonds Investments \$ 4 \$ 922 - 16 - 109 - 43 \$ 4 \$1,090	Corporate Bonds Equity Investments Real Estate \$ 4 \$ 922 \$ 96 - 16 - - 109 6 - 43 (3) \$ 4 \$1,090 \$ 99

Fair Value Measurements Using Significant Unobservable Inputs (Level 3) as of December 31, 2011

		as of Decem	701 01, 2011	
		Private		
	Corporate	Equity	Real	
	Bonds	Interests	Estate	Total
Balance at December 31, 2010	-	\$ 766	\$ 93	\$ 859
Transfers in/(out) (#)	3	116	_	119
Gains/(losses)	1	(119)	8	(110)
Net payments, purchases and sales		159	<u>(5</u>)	154
Balance at December 31, 2011	<u>\$ 4</u>	<u>\$ 922</u>	<u>\$ 96</u>	<u>\$1,022</u>
Net change in unrealized gains/(losses)				
at the balance sheet date	\$ 1	\$ (186)	\$ 14	\$ (172)

(#)Observable inputs were no longer available for securities that transferred between levels during the year ended December 31, 2012.

In May 2011, the FASB issued guidance entitled, "Fair Value Measurement - Amendments to Achieve Common Fair Value Measurements and Disclosure Requirements in U.S. GAAP and IFRS." The amendments clarify certain aspects of the fair value measurement and disclosure requirements. The following table summarizes the unfunded commitments, redemption frequency, and redemption period of GuideStone's private investments. The redemption frequency and notice period for the private investments is dependent on the underlying private equity interests.

Unfunded	Redemption	
Commitments	Frequency (If	Redemption
(in millions)	Currently Eligible)	Notice Period
-	quarterly	60 days
	monthly to quarterly	2-90 days
-	daily to annually	5-180 days
-	monthly to annually	1-180 days
36.4	-	-
13.8	-	-
-	monthly	5-15 days
-	bi-monthly to quarterly	5-45 days
	Commitments (in millions) - - - 36.4 13.8	Commitments (in millions)

4. Investment in Funds

The Investment in Funds at December 31, 2012 and 2011 and the Investment Income and Losses of the Funds for the years ended December 31, 2012 and 2011 are summarized in the following pages. The investment schedules include both the registered and the non-registered funds. The financial statements of the registered mutual funds are filed with the SEC and are available upon request. An asterisk (*) is used to identify the funds that commenced operations in 2012.

(amounts in millions)	Combined	Investments in F Combined Retirement and Benefit Funds	Investments in Funds, December 31, 2012 and 2011 stirement Combined Health Sunds and Welfare Plans	mber 31, 2012 and 2011 Combined Health nd Weffare Plans	Combined Operating and Financial Assistance	Operating Assistance	Total	-
Recistered Mutual Funds	2012	2011	2012	2011	2012	2011	2012	2011
Date Target funds:								
MyDestination 2005 Fund	\$ 76	\$ 61	S	· •	· •	·s	\$ 76	\$ 61
MyDestination 2015 Fund MyDestination 2025 Fund	368	268					368	268
MvDestination 2035 Fund	185	128					185	128
MyDestination 2045 Fund	133	68					133	68
MyDestination 2055 Fund (*)	6	1		'	2	1	9	'
Total Date Target funds Asset Allocation funds:	1,109	820			m		1,112	820
Conservative Allocation Fund	304	275		•			304	275
Balanced Allocation Fund	1,162	1,060					1,162	1,060
Growth Allocation Fund	837	768		' ;	• ;	• ;	837	292
Aggressive Allocation Fund	659	604		29	28	36	717	699
Conservative Allocation Fund I	8/2	1/00					8/2	1/00
Growth Allocation Fund I	326	767					320	267
Aggressive Allocation Fund I	130	7.61					130	127
Total Asset Allocation funds	3.721	3.394	'	29	28	36	3.779	3,459
Select funds:								
Equity:								
Defensive Market Strategies Fund	69	45	7		4		80	45
Equity Index Fund	240	211			•		240	211
Growth Equity Fund	378	334			7	7	385	341
Small Cap Equity Fund	877	220			7 1	71	230	222
Value Equity Fund Informational Equity, Eund	2/1	247			~ 6	- 0	8/7	249
Fixed income:	617	0+7	•	•		0	707	720
I ow-Duration Bond Fund	145	118	33	70	1,0	9	199	203
Medium-Duration Bond Fund	205	177	7	62	9	24	211	280
Extended-Duration Bond Fund	235	166			'n	i m	238	202
Inflation Protected Bond Fund	99	58	•				99	58
Global Bond Fund	42	32	17		12	2	71	34
Money Market Fund	206	523	15	2	S	18	526	546
Real Estate Securities Fund	3 776	91	' 6	<u> </u>	2 2	2 2	114	3 249
Non-Registered Funds:	7,770	2,490	7/	103	0/	6/	7,920	7,740
Capital Preservation Fund	209	535					209	535
Special Situations Fund	396	349					396	349
Alpha Fund	267	288					267	288
Fixed Benefit Reserve Fund	158	164					158	164
Long-Short Fund	261	274	' 5				261	274
mign mela runa Multi Strateay Fund	137	147	01		0 %		167	147
Private Fanity Fund	130	+ T			77		130	+ 1-
Private Real Estate Fund	69	29		,		•	69	19
Balanced Risk Fund (*)					87		87	
Managed Futures Fund (*)	29						29	
Commodities Fund (*) Deal Estate Eund	30	- 02					20	30
Non-Proprietary Fund	R &	72					08	72
Self-Directed Accounts	13	6					13	6
Total Non-Registered Funds	2,446	2,302	10	•	120	• !	2,576	2,302
Total investments in funds	\$ 10,046	\$ 9,014	S 82	\$ 192	\$ 259	\$ 115	\$ 10,387	\$ 9,321

	2011	\$	4 (∋€	ල	' E	0	4 =	(18)	(35)		o (5)	8	(47)		_	9 (3	c -	(45)	١,	5 1	23	4,	- '	9	14	41 5	£3	, 22,	(23)	(11)	18	ς .	٠	۱ (۱	(2)	5	\$ (2)
Total	2012	9	33	23	16	- 119	ì	19	112	112	ς, ς,	29	21	457		\$	33	8 6	25 C4	54	' (g (30	en •	4 '	16	296	35	ć '	48	34	41	6	o –	•≘:	⊕"	12	275	\$ 1,147
11 Combined Operating and Financial Assistance	2011	9				" "		1		(2)			'	(2)						(1)		٠, ر	1 '			'	-			•								'	\$ (1)
rd 2011 Combined Operating and Financial Assistanc	2012	· •			,	Ί΄				7			' '	7				_	. –			' (1 '			' '	S	•				-		٠ –				<u>'</u> '	S 14
Investment Income and Gains/(Losses), net, December 31, 2012 and 2011 mbined Retirement and Welfare Plans and Welfare Plans	2011	· s			•	Ί΄				(1)			1	(I)							-	- v	, '			Ή	9											Ί	· &
is/(Losses), net, De Combine and Welf	2012	9			•	Ί΄				4			1	4						,	,	n v	٠,			' '	6	i				•			•			'	\$ 13
nt Income and Gain etirement i Funds	2011	\$ 1	4 (. 4	ල	- 6	6	4 -	(18)	(32)		c (S)	(S)	(44)		_	9 (©°	c '	(44)	,	7 9	23	4,	- '	9	7	41.2	£6	22	(23)	î E	18	۰ ,		۰, ۳	(2)	?	\$ (0) (0)
Investment Income Combined Retirement and Benefit Funds	2012	9 8	33	23	16	- 119	ì	19	112	101	5 5	29	21	446		\$	33	75.	32 41	. 14		o 4	30		4 '	16	282	35		48	3.1	13	ε, ι	o '	Ξ	<u> </u>	12	22	\$ 1,120 \$ 1,120
(amounts in millions)	Registered Mutual Funds:	Date Target funds: MyDestination 2005 Fund	MyDestination 2015 Fund	MyDestination 2025 Fund MyDestination 2035 Fund	MyDestination 2045 Fund	MyDestination 2055 Fund (*) Total Date Target finds	Asset Allocation funds:	Conservative Allocation Fund	Growth Allocation Fund	Aggressive Allocation Fund	Conservative Allocation Fund I	Growth Allocation Fund I		Total Asset Allocation funds	Select tunes. Equity:	Defensive Market Strategies Fund	Equity Index Fund	Growth Equity Fund	Smail Cap Equity Fund Value Fouity Fund	International Equity Fund	Fixed income:	Low-Duration Bond Fund Medium-Duration Rond Fund	Extended-Duration Bond Fund	Bond	Global Bond Fund Money Market Fund	Real Estate Securities Fund	Total Select funds Non-Registered Funds:	Capital Personal Fund	Alpha Fund	Fixed Benefit Reserve Fund	Long-Short Fund High Vield Fund	Multi Strategy Fund	Private Equity Fund	Private Keal Estate Fund Balanced Risk Fund (*)	Managed Futures Fund (*)	Commodities Fund (*) Real Ferate Fund	Neal Estate Fulld Non-Proprietary Fund		Total investment income/(losses)
(an	Reg																										Ž	2											

5. Benefit Funds

The FBF is comprised of assets that provide funding for Plan A, which is a past service defined benefit plan that was closed to new participants as of January 1, 1978; the International Mission Board's past service defined benefit plan that was closed December 31, 1981; and annuity benefit payments from 403(b) defined contribution plans of Southern Baptist churches and Southern Baptist organizations serviced by GuideStone. Under Plan A and the International Mission Board's past service defined benefit plan, benefits are payable upon the retirement based on earnings and years of credited prior service. Purchased annuities are payable based on accumulations transferred into the Plan, the age of the annuity nutriant, the annuity option selected, and the annuity funding rate at the time of the annuity purchase.

Normal Retirement Date

In most cases, the normal retirement date is the first day of the month coinciding with or next month following the attainment of age 65. Additionally, the mortality rate is based on the RP-2000 mortality table which is projected 7 years beyond the valuation year for annuitant mortality and 15 years beyond the valuation year for non-annuitant mortality.

Normal Retirement Benefit

Plan A

The amount of the normal retirement benefit payable monthly for the lifetime of the participant shall be the formula benefit accrued by the participant, as of December 31, 1987, as determined by GuideStone and as increased by GuideStone from time to time. Such increases shall include, without limitation, increases due to good experience credit, comparative calculations or increases by resolution of the Board.

International Mission Board

The amount of the normal retirement benefit payable monthly for the lifetime of the participant shall be the formula benefit accrued by the participant, as of December 31, 1981 (the date the plan closed), and as increased from time to time at the discretion of GuideStone.

Purchased Annuities

The normal retirement benefit is that amount which is determined to be of actuarial equivalent value to the participant's accumulations at the time of purchase, based on the prevailing annuity funding rate, the age of participant and the benefit option selected.

(in thousands)	2012	2011
Actuarial present value of accumulated fund benefits:		
Vested benefits:		
Participants currently receiving payments	\$ 2,038,850	\$ 2,098,751
Deferred vested participants	<u>57,878</u> 2,096,728	<u>65,712</u> 2,164,463
Non-vested benefits:	2,070,720	2,101,103
Deferred participants	3	4
Total actuarial present value of accumulated fund benefits	\$ 2,096,731	\$ 2,164,467
Funded Status of the Fixed Benefit Fund		
(in thousands)	2012	2011
Change in present value of future benefits:		
Present value of future benefits at beginning of year	\$ 2,164,467	\$ 2,227,407
(Gain)/loss due to change in interest assumption	-	-
Interest cost	148,957	153,468
Amounts received for funding annuities	42,387	41,651
Disbursements	(253,166)	(258,157)
(Gain)/loss due to experience	(5,914)	98
Present value of future benefits at end of year	<u>\$ 2,096,731</u> (^)	<u>\$ 2,164,467</u> (^)
(in thousands)	2012	2011
Change in fund assets:		
Fair value of fund assets at beginning of year	\$ 1,863,587	\$ 2,061,473
Actual return on fund assets	245,703	18,620
Amounts received for funding annuities	42,388	41,651
Benefits paid	<u>(253,166</u>)	(258,157)
Fair value of fund assets at end of year	<u>\$ 1,898,512</u>	<u>\$ 1,863,587</u>

(^) The present value of future benefits includes multiple discretionary increases dating back to 1987 of \$341.4 million and \$364.6 million through December 31, 2012 and 2011, respectively. The funded percentage of the FBF excluding these discretionary increases was 108.2% and 103.5% for the years ended 2012 and 2011 as compared to the unadjusted funded percentage of 90.5% and 86.1% for the same time periods.

Significant Assumptions

The discount rate for the present value of future benefits was 7.25% for the years ended December 31, 2012 and 2011.

Discontinuance

GuideStone expects that the FBF will continue without interruption. In the event that the FBF is terminated, no assets will inure to the benefit of the member church or institution prior to satisfaction of all benefit payments to the participants.

6. Other Post-Retirement Benefit Plans

GuideStone provides certain post-retirement health care and life insurance benefits to qualified employees. The accumulated post-retirement benefit obligation at December 31, 2012 and 2011 is \$10.1 million and \$9.2 million, respectively.

GuideStone sponsors supplemental monthly retirement benefits which covers eligible executives. Per plan documentation, benefits are based on years of service and levels of compensation. The liability for these plans at December 31, 2012 and 2011 is \$6.6 million and \$4.1 million, respectively.

GuideStone sponsors a defined contribution pension plan which covers substantially all GuideStone employees. During 2012 and 2011, contributions to the plan amounted to approximately \$4.6 million and \$4.2 million, respectively.

7. Commitments and Contingencies

From time to time, GuideStone is involved in certain claims and legal actions arising during the normal course of business. In management's opinion (based upon advice of legal counsel), the ultimate liability, if any, related to legal matters, will not have a material effect on the financial position or operations of GuideStone.

8. Related Party Transactions

GCM manages the Plans' assets, which are invested in registered mutual funds and the CPF. During 2012 and 2011, GuideStone, per an agreement with GCM, received reimbursements for the use of personnel and other GuideStone resources in the amount of \$23.8 million and \$21.2 million, respectively, which is included in operating revenues. GuideStone had outstanding receivables of \$2.1 million and \$1.7 million at December 31, 2012 and 2011, respectively, from GCM, which are included in the statements of financial position in other assets.

GuideStone has equity and other financial interests in affiliates totaling \$7.6 million as of the end of 2012 and 2011: GuideStone Trust Services, GCM, GuideStone Financial Services, GuideStone Advisors, GuideStone Agency Services and GuideStone Risk Management.

The Real Estate Fund holds GuideStone's corporate headquarters in Dallas, Texas. During 2012 and 2011, the Real Estate Fund charged rent to the Retirement Servicing Fund, Health and Welfare Plans and Financial Assistance Fund for the use of the land and building. Total annual rent charged during 2012 and 2011 approximated \$4.9 million.

9. Subsequent Events

Subsequent events have been evaluated through June 6, 2013, the date that the financial statements were available to be issued. All subsequent events determined to be relevant and material to the financial statements have been appropriately recorded or disclosed.

Report of Independent Auditors

To the Trustees and Members

of GuideStone Financial Resources of the Southern Baptist Convention:

We have audited the accompanying financial statements of GuideStone Financial Resources of the Southern Baptist Convention ("GuideStone"), which comprise the statements of financial position as of December 31, 2012 and 2011, and the related statements of revenues, expenses, gains and losses and changes in participant accumulations and fund balances for the years then ended.

Management's Responsibility for the Financial Statements

Management is responsible for the preparation and fair presentation of the financial statements in accordance with accounting principles generally accepted in the United States of America; this includes the design, implementation, and maintenance of internal control relevant to the preparation and fair presentation of financial statements that are free from material misstatement, whether due to fraud or error.

Auditor's Responsibility

Our responsibility is to express an opinion on the financial statements based on our audits. We conducted our audits in accordance with auditing standards generally accepted in the United States of America. Those standards require that we plan and perform the audit to obtain reasonable assurance about whether the financial statements are freefrom material misstatement.

An audit involves performing procedures to obtain audit evidence about the amounts and disclosures in the financial statements. The procedures selected depend on our judgment, including the assessment of the risks of material misstatement of the financial statements, whether due to fraud or error. In making those risk assessments, we consider internal control relevant to GuideStone's preparation and fair presentation of the financial statements in order to design audit procedures that are appropriate in the circumstances, but not for the purpose of expressing an opinion on the effectiveness of GuideStone's internal control. Accordingly, we express no such opinion. An audit also includes evaluating the appropriateness of accounting policies used and the reasonableness of significant accounting estimates made by management, as well as evaluating the overall presentation of the financial statements. We believe that the audit evidence we have obtained is sufficient and appropriate to provide a basis for our audit opinion.

Opinion

In our opinion, the financial statements referred to above present fairly, in all material respects, the financial position of GuideStone Financial Resources of the Southern Baptist Convention at December 31, 2012 and 2011, and the results of its revenues, expenses, gains and losses and changes in its participant accumulations and fund balances for the years then ended in accordance with accounting principles generally accepted in the United States of America.

GuideStone Risk Management Co. Independent Auditors' Report, Financial Statements and Exhibits As of and for the Years Ended December 31, 2012 and 2011

Balance Sheets December 31, 2012 and 2011

Assets

Assets		
	2012	2011
Cash	\$ 1,215,858	\$ 3,032,820
Restricted certificates of deposit	1,668,220	1,662,928
Deferred acquisition costs	24,425	454,947
Loss escrow account	175,000	150,000
Net premiums due from fronting company	269,861	480,393
Prepaid expenses	7,500	7,500
Total assets	<u>\$ 3,360,864</u>	\$ 5,788,588
Liabilities and Capital and Surpl	lus	
Liabilities:		
Unpaid losses and loss adjustment expenses	\$ 1,455,936	\$ 1,368,229
Unearned premiums	48,272	895,232
Commissions payable	490,447	605,477
Accrued expenses	53,607	45,500
Total liabilities	2,048,262	2,914,438
Capital and surplus:		
Contributed surplus	5,000,000	5,000,000
Accumulated deficit	(3,687,398)	(2,125,850)
Total capital and surplus	1,312,602	2,874,150
Total liabilities and capital and surplus	<u>\$ 3,360,864</u>	\$ 5,788,588

Statements of Operations For the Years Ended December 31, 2012 and 2011

	2012	2011
Revenues:		
Assumed premiums written	\$ 607,184	\$ 2,273,598
Change in unearned premiums	846,960	(305,952)
Earned premiums	1,454,144	1,967,646
Investment income	10,040	13,708
Total revenues	1,464,184	1,981,354
Losses and expenses:		
Losses and loss adjustment expenses	2,174,888	2,289,536
Underwriting expenses	752,130	966,513
General and administrative expenses	<u>98,714</u>	100,140
Total losses and expenses	3,025,732	3,356,189
Net loss	<u>\$ (1,561,548)</u>	<u>\$ (1,374,835)</u>

Statements of Changes in Capital and Surplus For the Years Ended December 31, 2012 and 2011

	Contributed	Accumulated	
	<u>Surplus</u>	Deficit	<u>Total</u>
Balance as of January 1, 2011	\$ 5,000,000	\$ (751,015)	\$ 4,248,985
Net loss	_	(1,374,835)	(1,374,835)
Balance as of December 31, 2011	5,000,000	(2,125,850)	2,874,150
Net loss	_	(1,561,548)	(1,561,548)
Balance as of December 31, 2012	<u>\$ 5,000,000</u>	<u>\$ (3,687,398)</u>	\$1,312,602

The accompanying notes are an integral part of these financial statements.

Statements of Cash Flows

Statements of Cash Flows		
For the Years Ended December 31, 2012 and	2011	
	2012	2011
Cash flows from operating activities:		
Net loss	\$ (1,561,548)	\$ (1,374,835)
Adjustments to reconcile net loss to net cash used in operating activities:		
Changes in current assets and liabilities:		
Deferred acquisition costs	4 30,522	(201,364)
Loss escrow account	(25,000)	-
Net premiums due from fronting company	210,532	(480,393)
Unpaid losses and loss adjustment expenses	87,707	835,313
Unearned premiums	(846,960)	305,952
Commissions payable	(115,030)	443,599
Net losses due to fronting company	-	(93,287)
Accrued expenses	8,107	3,000
Net cash used in operating activities	(1,811,670)	(562,015)
Cash flows from investing activities:		
Purchases of certificates of deposit	(1,668,220)	(1,662,928)
Maturities of certificates of deposit	1,662,928	1,658,221
Net cash used in investing activities	(5,292)	(4,707)
Change in cash	(1,816,962)	(566,722)
Cash, beginning of year	3,032,820	3,599,542

The accompanying notes are an integral part of these financial statements.

3,032.820

GuideStone Risk Management Co. Notes to the Financial Statements As of and for the Years Ended December 31, 2012 and 2011

Note 1 - General

Cash, end of year

Reporting Entity - GuideStone Risk Management Co. (the Company) is a Vermont nonprofit corporation dedicated to reinsuring the subject business written within the program created by or managed by GuideStone Financial Resources (the Parent). The overall structure reinsures ground-up exposures as the selected retention and purchases for specific excess and aggregate stop-loss coverages of organizations eligible to be served by the Parent. The Parent is a nonprofit corporation whose principal purpose is to assist Southern Baptist churches, denominational entities and other evangelical ministry organizations by making available retirement plan services, life and health coverage, risk management (property and casualty insurance) programs, and personal and institutional investments programs. The Parent services 36,000 churches and 300 agencies of various sizes in its retirement and insurance plans. Effective March 31, 2012, the Company did not assume premiums and is currently in run-off position.

Note 2 - Summary of Significant Accounting Policies

Basis of Presentation - The accompanying financial statements have been prepared in conformity with accounting principles generally accepted in the United States of America (GAAP), as promulgated by the Financial Accounting Standards Board (FASB) Accounting Standards Codification (ASC).

Use of Estimates - The preparation of financial statements in conformity with GAAP requires management to make estimates and assumptions that affect the reported amounts of assets and liabilities and disclosure of contingent assets and liabilities at the date of the financial statements and the reported amounts of revenues and expenses during the reported period. Actual results could differ from those estimates.

Cash - Cash is comprised of one checking account with Bank of America. The Federal Deposit Insurance Corporation (FDIC) insures cash balances up to \$250,000 per depositor, per bank. It is the Company's policy to monitor the financial strength of the bank that holds its deposits on an ongoing basis. During the normal course of business, the Company maintains cash balances in excess of the FDIC insurance limit.

Restricted Certificates of Deposit - The Company holds certificates of deposit as collateral for the letter of credit held on behalf of the underlying reinsurer (see Note 4); therefore the certificates of deposit are considered restricted. The certificates of deposit are carried at cost. The certificates of deposit are subject to early withdrawal penalties. The certificate of deposit is insured by the FDIC and is subject to the \$250,000 limit per depositor, per bank.

Loss Escrow Account - The loss escrow account represents cash held by Zurich North America (Zurich), the fronting company that handles claims for the Company, to be used for payment of losses and loss adjustment expenses on behalf of the Company, pursuant to the terms of a claims handling agreement.

Net Premiums Due from Fronting Company - The Company records premiums due from the fronting company less losses due to the fronting company, net on the balance sheets, as of December 31, 2012 and 2011.

The Company uses the allowance method to record bad debts. The Company records an allowance for doubtful accounts against its outstanding premiums receivable, which is based on management's estimation of bad debts in the near term. As of December 31, 2012 and 2011, the Company did not record an allowance for doubtful accounts against its premiums receivable balances, as amounts are considered fully collectible.

Unpaid Losses and Loss Adjustment Expenses - The liability for unpaid losses and loss adjustment expenses includes case basis estimates of reported losses plus supplemental amounts for incurred but not reported losses calculated based upon loss projections utilizing the Company's historical and industry data. In establishing the liability for losses and loss adjustment expenses, the Company utilizes the findings of an independent consulting actuary. Management believes that its aggregate liability for unpaid losses and loss adjustment expenses at year end represents management's best estimate, based upon available data, of the amount necessary to cover the ultimate cost of losses; however, because of the limited population of insured risks and limited historical data, actual loss experience may not conform to the assumptions used in determining the estimated amounts for such liability at the balance sheet date. Accordingly, the ultimate liability could be in excess of, or less than, the amount indicated in the financial statements. As adjustments to these estimates become necessary, such adjustments are reflected in current operations.

Deferred Acquisition Costs - Policy acquisition costs representing commissions and underwriting costs directly related to the successful production of business are deferred and expensed over the term of the related policies. Amortization of deferred policy acquisition costs amounted to \$744,631 and \$959,013 for 2012 and 2011, respectively, and is included within underwriting expenses on the statements of operations.

Federal Income Taxes - The Company has received a determination letter from the Internal Revenue Service dated August 11, 2008 indicating that the Company qualifies under the provisions of Section 501 of the Internal Revenue Code and is exempt from federal income taxes. Accordingly, no tax provision has been recorded by the Company.

The Company accounts for uncertain tax positions in accordance with FASB ASC 740, "Income Taxes," which provides a framework for how companies should recognize, measure, present and disclose uncertain tax positions in their financial statements. The Company may recognize the tax benefit from an uncertain tax position only if it is more likely than not that the tax position will be sustained on examination by the taxing authorities, based on the technical merits of the position. The tax benefits recognized in the financial statements from such position are measured based on the largest benefit that has a greater than 50% likelihood of being realized upon ultimate settlement.

The Company did not record any unrecognized tax benefits as of December 31, 2012 and 2011. Therefore, there was no impact on the annual effective tax rate. The Company does not believe it is reasonably possible that its unrecognized tax benefits would materially change in the next twelve months.

In the event the Company were subject to federal income taxes, the Company's policy would be to recognize interest and penalties related to income taxes as components of the interest and penalties expense categories included within general and administration expenses in the statements of operations. For the years ended December 31, 2012 and 2011, the Company did not record any interest or penalties associated with unrecognized tax benefits.

All tax years from 2008 and forward are open and subject to examination.

Premium Deficiency - The Company recognizes premium deficiencies when there is a probable loss on an insurance contract. Premium deficiencies are recognized if the sum of expected losses and loss adjustment expenses, expected dividends to the policyholders, unamortized deferred acquisition costs and maintenance costs exceed unearned premiums and anticipated investment income. No premium deficiencies have been recognized in 2012 and 2011.

Revenue Recognition - Assumed premiums are earned ratably over the terms of the policies to which they relate. Premiums assumed relating to the unexpired portion of the policies in effect at the balance sheet date are recorded as unearned premiums.

Subsequent Events - Subsequent events have been evaluated through June 12, 2013, which is the date the financial statements were available to be issued. Management believes there are no subsequent events having a material impact on the financial statements.

Note 3 - Insurance Activity

The Company assumed the following specific lines of business through a reinsurance agreement with Zurich: workers' compensation, auto liability, auto physical damage, general liability, abusive acts liability and pastoral counseling liability, and property including crime and inland marine. Effective with program inception on October 1, 2008 and continuing with the program renewal October 1, annually, the per-occurrence retention is \$250,000 loss per claim for each specific line of business. The reinsurance agreement provides clash coverage limiting the Company's maximum retention to \$500,000 for a same event or claim involving more than one of the reinsured lines of business with the exception of property. A property occurrence limit of \$1 million applies to the Company for a catastrophe or similar event involving multiple locations or insured policies. In addition to the specified retention amount, the Company is responsible for any allocated loss adjustment expenses proportionately to its share of the loss incurred on each claim.

Activity in the liability for unpaid losses and loss adjustment expenses is summarized, as follows, for the year ended December 31, 2012 and 2011:

	<u> 2012</u>	<u>2011</u>
Balance, beginning of the year	\$ 1,368,229	\$ 532,916
Incurred related to:		
Current year	1,740,339	2,141,349
Prior years	434,549	148,187
Total incurred	2,174,888	2,289,536
Paid related to:		
Current year	(1,157,643)	(1,273,592)
Prior years	<u>(929,538</u>)	_(180,631)
Total paid	<u>(2,087,181</u>)	(1,454,223)
Balance, end of the year	<u>\$ 1,455,936</u>	\$1,368,229

For the years ended December 31, 2012 and 2011, the provision for loss and loss adjustments expenses increased by \$434,549 and \$148,187, respectively, due to unfavorable loss development relating to the property coverage.

Note 4 - Letter of Credit

The Company holds an irrevocable letter of credit for the benefit of Zurich totaling \$1,650,000, as of December 31, 2012 and 2011, which is collateralized by the Company with restricted certificates of deposit. There have been no draw downs on the letter of credit as of December 31, 2012 and 2011.

Note 5 - Capital and Surplus

In accordance with the laws of the State of Vermont (the State), for the purpose of submitting its financial statements to the State for regulatory purposes. The Company is required to maintain minimum total capitalization of \$250,000.

The Parent contributed \$5,000,000 in cash at incorporation of the Company.

Prior to dividends being declared and paid, the Company must receive written approval from the Vermont Department of Financial Regulation (the Department). No dividends have been declared or paid as of December 31, 2012 and 2011.

The following table reconciles the differences from the Annual Statement as filed with the Department and the audited financial statements, as of and for the year ended December 31, 2012:

	Assets	Liabilities	Capital and _Surplus_	Net Loss
Per Annual Statement	\$ 3,275,043	\$ 2,372,271	\$ 902,772	\$ (1,971,377)
Adjustments for:				
Amortization of deferred				
policy acquisition costs	(60,031)	-	(60,031)	(60,031)
Earning of assumed premiums	_	(118,643)	118,643	118,643
Losses incurred	351,216	-	351,216	351,216
Reclass adjustment for:				
Losses due to fronting company	(205,364)	(205, 364)	-	-
Rounding		(2)	2	1
Per audited financial statements	\$ 3,360,864	\$ 2,048,262	\$ 1,312,602	<u>\$ (1,561,548</u>)

The following table reconciles the differences from the Annual Statement as filed with the Department and the audited financial statements, as of and for the year ended December 31, 2011:

	Assets	Liabilities	Capital and Surplus	Net Loss
Per Annual Statement	\$ 6,025,026	\$ 3,151,567	\$ 2,873,459	\$ (1,375,527)
Adjustments for:				
Amortization of deferred				
policy acquisition costs	(75,673)	(113,195)	16,359	16,359
Earning of assumed premiums	(72,977)	(36,145)	(15,669)	(15,669)
Reclass adjustment for:				
Losses due to fronting company	(87,789)	(87,789)	-	-
Rounding	1		1	2
Per audited financial statements	<u>\$ 5,788,588</u>	<u>\$ 2,914,438</u>	<u>\$ 2,874,150</u>	<u>\$ (1,374,835</u>)

Note 6 - Service Agreements

The Company has no employees. Pursuant to a management agreement, USA Risk Group of Vermont Inc. provides accounting, record retention and other related services to the Company.

Underwriting, including brokerage and policy issuance, and claims administration and risk management are performed by Zurich. Fees incurred relating to policy issuance for the years ended December 31, 2012 and 2011 are included within underwriting expenses on the statements of operations.

Independent Auditors' Report

To the Board of Directors of GuideStone Risk Management Co.:

We have audited the accompanying financial statements of GuideStone Risk Management Co. (the Company), which comprise the balance sheets as of December 31, 2012 and 2011, and the related statements of operations, changes in capital and surplus and cash flows for the years then ended.

Management's Responsibility for the Financial Statements

Management is responsible for the preparation and fair presentation of these financial statements in accordance with accounting principles generally accepted in the United States of America; this includes the design, implementation, and maintenance of internal control relevant to the preparation and fair presentation of financial statements that are free from material misstatement, whether due to fraud or error.

Auditors' Responsibility

Our responsibility is to express an opinion on these financial statements based on our audits. We conducted our audits in accordance with auditing standards generally accepted in the United States of America. Those standards require that we plan and perform the audits to obtain reasonable assurance about whether the financial statements are free of material misstatement

An audit involves performing procedures to obtain audit evidence about the amounts and disclosures in the financial statements. The procedures selected depend on the auditors' judgment, including the assessment of the risks of material misstatement of the financial statements, whether due to fraud or error. In making those risk assessments, the auditor considers internal control relevant to the Company's preparation and fair presentation of the financial statements in order to design audit procedures that are appropriate in the circumstances, but not for the purpose of expressing an opinion on the effectiveness of the Company's internal control. Accordingly, we express no such opinion. An audit also includes evaluating the appropriateness of accounting policies used and the reasonableness of significant accounting estimates made by management, as well as evaluating the overall financial statement presentation.

We believe that the audit evidence we have obtained is sufficient and appropriate to provide a basis for our audit opinion.

Opinion

In our opinion, the financial statements referred to above present fairly, in all material respects, the financial position of GuideStone Risk Management Co. as of December 31, 2012 and 2011, and the results of its operations and its cash flows for the years then ended in conformity with accounting principles generally accepted in the United States of America.

Saslow Lufkin & Buggy, LLP June 12, 2013

GuideStone Trust Services STATEMENT OF FINANCIAL POSITION For the Year Ending December 31, 2012

Assets Cash and cash equivalents Total assets Liabilities and Reserves	2012 \$ 2,232,596 \$ 2,232,596
Unrestricted reserves	\$ 2,232,596
Total Liabilities and Reserves	\$ 2,232,596
STATEMENT OF ACTIVITIES AND CHANGES IN NET ASSETS For the Year Ending December 31, 2012	
	2012
Expenses	
Audit fees	\$ 8,000
Decrease in unrestricted net assets	8,000
Net assets at beginning of year	\$ 2,240,596
Change in unrestricted net assets	(8,000)
Net assets at end of year	<u>\$ 2,232,596</u>
STATEMENT OF CASH FLOWS	
For the Year Ended December 31, 2012	
	2012
Cash flows from operating activities	
Change in unrestricted net assets	\$ (8,000)
Net decrease in cash	(8,000)

The accompanying notes are an integral part of these financial statements.

2,240,596

\$ 2.232.596

NOTES TO FINANCIAL STATEMENTS

1. Nature of Operations

Cash and cash equivalents at beginning of year Cash and cash equivalents at end of year

GuideStone Trust Services, Inc. (formerly GuideStone Financial Services, Inc.) (the "Company") is a tax-exempt, not-for-profit corporation organized under Section 501C(3) of the Internal Revenue Service Code. It is a non-stock company with a sole member, GuideStone Financial Resources of the Southern Baptist Convention ("GuideStone") that elects the directors of the Company.

GuideStone provides participants in its retirement and benefits plans and their spouses with an opportunity for additional retirement savings through the use of Individual Retirement Accounts ("IRAs"). GuideStone Trust Services serves as trustee and custodian of such IRAs. The Company has retained an unaffiliated service provider to act as custodian for the IRA investments.

2. Basis of Accounting

The accounts of GuideStone Trust Services are maintained on the accrual basis of accounting.

Unrestricted reserves are not subject to restrictions. Unrestricted reserves may be designated for specific purposes by action of the Board of Trustees or may otherwise be limited by contractual agreements with outside parties.

GuideStone Trust Services has no temporarily or permanently restricted reserves.

3. Cash and Cash Equivalents

Cash and cash equivalents are highly liquid investments with original maturities of three months or less when purchased.

4. Related Party Transactions

The Company's legal expenses are borne by GuideStone in accordance with an internal management agreement. GuideStone also contributed nominal general and administrative services to the company.

5. Subsequent Events

On April 23, 2013, GuideStone contributed \$1,000,000 to the Company's net assets.

Subsequent events have been evaluated through June 6, 2013, the date that the financial statements were available to be issued. All subsequent events determined to be relevant and material to the financial statements have been appropriately recorded or disclosed.

Report of Independent Auditors

To Management of GuideStone Trust Services:

We have audited the accompanying financial statements of GuideStone Trust Services (the Company), which comprise the statement of financial position as of December 31, 2012, and the related statements of activities and changes in net assets, and cash flows for the years then ended.

Management's Responsibility for the Financial Statements

Management is responsible for the preparation and fair presentation of these financial statements in accordance with accounting principles generally accepted in the United States of America; this includes the design, implementation, and maintenance of internal control relevant to the preparation and fair presentation of financial statements that are free from material misstatement, whether due to fraud or error.

Auditors' Responsibility

Our responsibility is to express an opinion on these financial statements based on our audits. We conducted our audits in accordance with auditing standards generally accepted in the United States of America. Those standards require that we plan and perform the audit to obtain reasonable assurance about whether the financial statements are free from material misstatement.

An audit involves performing procedures to obtain audit evidence about the amounts and disclosures in the financial statements. The procedures selected depend on our judgment, including the assessment of the risks of material misstatement of the financial statements, whether due to fraud or error. In making those risk assessments, we consider internal control relevant to the Company's preparation and fair presentation of the financial statements in order to design audit procedures that are appropriate in the circumstances, but not for the purpose of expressing an opinion on the effectiveness of the Company's internal control. Accordingly, we express no such opinion. An audit also includes evaluating the appropriateness of accounting policies used and the reasonableness of significant accounting estimates made by management, as well as evaluating the overall presentation of the financial statements. We believe that the audit evidence we have obtained is sufficient and appropriate to provide a basis for our audit opinion.

Opinion

In our opinion, the financial statements referred to above present fairly, in all material respects, the financial position of GuideStone Trust Services at December 31, 2012, and the results of its activities and changes in its net assets and its cash flows for the year then ended, in accordance with accounting principles generally accepted in the United States of America.

PricewaterhouseCoopers LLP June 6, 2013

The following link will provide access to GuideStone Funds information from their Annual Report:

http://www.guidestonefunds.org/~/media/Funds/files/pdf/2233 AnnualRpt%20pdf.ashx

GuideStone Financial Services STATEMENT OF FINANCIAL CONDITION September 30, 2012

ASSETS

ASSETS	
Cash	\$ 250,000
Prepaid expenses	14,712
Total assets	\$ 264,712
LIABILITIES AND MEMBER'S EQUITY	
Liabilities	
Accrued liabilities	\$ 14,712
Total liabilities	14,712
Member's equity	250,000
Total liabilities and member's equity	\$ 264,712
STATEMENT OF OPERATIONS	
Revenues	
Fee revenue	\$ 294,782
Total revenue	294,782
Expenses	
Salary and benefits	233,193
Regulatory fees and expenses	24,434
Other operating expense	<u>37,155</u>
Total expenses	294,782
Net income	<u>\$</u>
STATEMENT OF CHANGES IN MEMBER'S EQUI	
Total member's equity as of September 30, 2011	\$ 250,000
Net income	=
Total member's equity as of September 30, 2012	<u>\$ 250,000</u>
STATEMENT OF CASH FLOWS	
Cash flows from operating activities	
Net income	\$ -
Adjustments to reconcile net income to net cash flows from operating activities:	
Change in assets and liabilities:	
Increase in prepaid assets	(6,401)
Decrease in deferred revenue receivable	512
Increase in accrued liabilities	6,401
Decrease in deferred revenue	(512)
Net cash flows from operating activities	-
Net cash flows from investing activities	-
Net cash flows from financing activities	250,000
Cash at beginning of period	250,000 \$ 250,000
Cash at end of period	<u>\$ 250,000</u>

The accompanying notes are an integral part of these financial statements.

NOTES TO FINANCIAL STATEMENTS September 30, 2012

NOTE 1 - Organization and Nature of Operations

GuideStone Financial Services (the "Company") is registered with the Securities and Exchange Commission ("SEC") as a broker-dealer under the Securities Exchange Act of 1934 and is a member of the Financial Industry Regulatory Authority ("FINRA"). The Company is a tax exempt, Texas not-for-profit corporation organized under Section 501(c)(3) of the Internal Revenue Service Code. It is a non-stock company with a sole member, GuideStone Financial Resources of the Southern Baptist Convention ("GuideStone") that elects the directors of the Company.

The Company operates as a fully disclosed, introducing broker-dealer. The Company solely engages in the sale of mutual fund securities, on a subscription-basis only. As a result, the Company is exempt from Rule 15c3-3 of the Securities and Exchange Act of 1934, under paragraph (k)(1) of that Rule.

The investment company securities offered by the Company consist exclusively of shares of the GuideStone Funds family of registered mutual funds ("the Funds"). The Company offers the Funds' shares to eligible investors through retail and institutional accounts.

NOTE 2 - Basis of Accounting

The accounts of the Company are maintained on the accrual basis of accounting.

NOTE 3 - Use of Estimates

The preparation of the financial statements in conformity with accounting principles generally accepted in the United States of America requires management to make estimates and assumptions that affect the reported amounts of assets and liabilities and disclosures of contingent assets and liabilities at the date of the financial statements and the reported amounts of revenues and expenses during the reporting period. Actual results could differ from those estimates.

NOTE 4 - Related Party Transactions

Common Control

The Company and GuideStone are related parties under common control and the existence of that control could create operating results and financial positions different had the Company been autonomous.

Shared Expense Agreement

All operating costs and expenses of the Company are incurred by an affiliate, GuideStone. The Company's expenses, in accordance with an executed Expense Sharing Agreement, are borne by or reimbursed by GuideStone. Also, as part of this Expense Sharing Agreement, GuideStone provides certain offices and personnel.

Fee Revenue

All of the Company's fee revenue is derived from GuideStone in accordance with an Internal Fee Agreement. In accordance with the agreement, the Company provides services to GuideStone through its operation as a broker-dealer. Revenue is recognized when earned.

NOTE 5 - Net Capital Requirements

The Company is a member of FINRA and is subject to the SEC's Uniform Net Capital Rule ("Rule 15c3-1"), which requires the maintenance of minimum net capital. The Company is required to maintain a minimum net capital, as defined, equal to the greater of \$5,000 or a ratio of 15 to 1 of aggregate indebtedness. As of September 30, 2012, the Company had net capital of \$235,288, which exceeded the minimum requirement of \$5,000 by \$230,288. At September 30, 2012, the Company had aggregate indebtedness of \$14,712. The Company's ratio of aggregate indebtedness to net capital was .06 to 1 at September 30, 2012.

NOTE 6 - Possession or Control Requirements

The Company does not have any possession or control of customer funds or securities. There were no material inadequacies in the procedures followed in adhering to the exemptive provisions of (SEC) Rule 15c3-3(k)(1) by promptly transmitting all customer funds to the mutual fund company.

NOTE 7 - Concentration Risk

Cash is comprised solely of cash on deposit in accounts with depository institutions. The Federal Deposit Insurance Corporation ("FDIC") insures accounts up to \$250,000. At September 30, 2012, the cash balances did not exceed the federally insured limit. The Company has not experienced any losses in such accounts and does not believe it is exposed to any significant credit risk. The Company is engaged in subscription-basis only sales of mutual fund securities.

Independent Auditors's Report

Directors and Member of GuideStone Financial Services

We have audited the accompanying statement of financial condition of GuideStone Financial Services as of September 30, 2012, and the related statements of operations, changes in member's equity, and cash flows for the year then ended that you are filing pursuant to Rule 17a-5 under the Securities Exchange Act of 1934. These financial statements are the responsibility of the Company's management. Our responsibility is to express an opinion on these financial statements based on our audit.

We conducted our audit in accordance with auditing standards generally accepted in the United States of America. Those standards require that we plan and perform the audit to obtain reasonable assurance about whether the financial statements are free of material misstatement. An audit includes examining, on a test basis, evidence supporting the amounts and disclosures in the financial statements. An audit also includes assessing the accounting principles used and significant estimates made by management, as well as evaluating the overall financial statement presentation. We believe that our audit provides a reasonable basis for our opinion.

In our opinion, the financial statements referred to above present fairly, in all material respects, the financial position of GuideStone Financial Services as of September 30, 2012, and the results of its operations and its cash flows for the year then ended in conformity with accounting principles generally accepted in the United States of America.

Our audit was conducted for the purpose of forming an opinion on the financial statements as a whole. The supplementary information contained in Schedules I and II (see website) required by Rule 17a-5 under the Securities Exchange Act of 1934 is presented for purposes of additional analysis and is not a required part of the financial statements. Such information is the responsibility of management and was derived from and relates directly to the underlyling accounting and other records used to prepare the financial statements. The information has been subjected to the auditing procedures applied in the audit of the financial statements and certain additional procedures, including comparing and reconciling such information directly to the underlying accounting and other records used to prepare the financial statements or to the financial statements themselves, and other additional procedures in accordance with auditing standards generally accepted in the United States of America. In our opinion the information is fairly stated in all material respects in relation to the financial statements as a whole.

CF & Co., L.L.P. Dallas, Texas November 5, 2012

131,580

139,432 240,821 \$ 470,709

139,432 139,432 \$ 139,432

91,078

\$ 320,966

Total net assets Total liabilities and net assets

Temporarily restricted (note 10) Permanently restricted (note 12)

10,311 10,311 \$ 10,311

\$ 430,644

INTERNATIONAL MISSION BOARD OF THE SOUTHERN BAPTIST CONVENTION	ARD OF TH	IE SOUTHE	RN BAPTIS	T CONVENTI	NO
BALANCE SHEET December 31, 2012	(With Comparativ	(With Comparative Totals as of December 31, 2011)	nber 31, 2011) (L	(Dollars in thousands)	
	Unrestricted	Temporarily Restricted	Permanently Restricted	2012 Total	2011 Total
ASSETS					
Cash	\$ 11,705	\$	· ·	\$ 11,705	\$ 10,651
Investments (notes 2 and 3):					
Unrestricted	83,612			83,612	59,190
Designated by Board (note 4):					
Contingency reserve	40,000			40,000	40,000
Life insurance reserve	43,395			43,395	40,280
Designated by donors:					
Temporarily restricted by donors		10,311		10,311	9,871
Endowments	(5,188)		26,688	21,500	20,544
Total investments	161,819	10,311	26,688	198,818	169,885
Lottie Moon Christmas Offering® receivable	117,000			117,000	113,000
Prepaid expenses and other assets	1,045			1,045	1,041
Property and equipment, net (note 5)	29,397			29,397	31,200
Beneficial interests in perpetual trusts (notes 2, 7 and 12)			112,744	112,744	104,867
Total assets	\$ 320,966	\$ 10,311	\$ 139,432	\$ 470,709	\$ 430,644
LIABILITIES					
Accounts payable and accrued liabilities	\$ 21,043	- \$	· •	\$ 21,043	\$ 21,801
Amounts appropriated to missions	30,190			30,190	32,170
Accrued postretirement and postemployment benefit					
obligations (note 9)	178,655			178,655	178,915
Total liabilities	229,888			229,888	232,886
NET ASSETS					
Unrestricted	91,078			91,078	56,307
Temporarily restricted (note 10)		10,311	•	10,311	9,871

The accompanying notes are an integral part of the financial statements.

STATEMENT OF ACTIVITIES

Year Ended December 31, 2012 (With Co	mparative Totals for the Year Ende	(With Comparative Totals for the Year Ended December 31, 2011)	mber 31, 2011)	(Dollars in thousands)	
		Temporarily	Permanently	2012	2011
	Unrestricted	Restricted	Restricted	Total	Total
Contributions:					
Cooperative Program	\$ 96,645		· •	\$ 96,645	\$ 94,361
Lottie Moon Christmas Offering®	148,708			148,708	146,276
Hunger and relief		6,502		6,502	6,406
Other contributions	15	8,037	2,197	10,249	9,839
Total contributions	245,368	14,539	2,197	262,104	256,882
Other income:					
Investment income, net (notes 3, 10 and 11)	3,611	566		3,877	4,716
Unrealized gains (losses) on investments, net	8,814			8,814	(10,090)
Legacies and changes to endowments	1,072		(25)	1,047	(521)
Change in value of beneficial interests in perpetual trusts (notes 7 and 12)			5,680	5,680	(4,724)
Income from overseas, foundations and other	8,453	366	'	8,819	6,307
Total other income	21,950	632	5,655	28,237	(4,312)
Total contributions and other income	267,318	15,171	7,852	290,341	252,570
Net assets released from restrictions (note 13) Total contributions, other income and net assets released from restrictions	14,731 ons 282,049	(14,731) 440	7,852		252,570
Expenses:					
Overseas programs:					
Missionary support (note 14)	149,406			149,406	206,772
Church planting movement	27,339			27,339	26,830
Human needs ministries	6,173			6,173	11,531
Other field activities	8,636		•	8,636	7,847
Special gifts	7,983	'	'	7,983	7,547
Total overseas programs expenses	199,537	'	'	199,537	260,527
Stateside supporting:					
Administrative	43,228			43,228	42,939
Promotional	4,512	'	'	4,512	4,177
Total stateside supporting expenses	47,740	'	'	47,740	47,116
Total overseas programs and stateside supporting expenses	247,277	- 440		247,277	307,643
	54,772	0 671	1,032	45,004	(53,073)
NET ASSETS AT END OF YEAR NET ASSETS AT END OF YEAR	\$ 91,078	\$ 10,311	\$ 139,432	\$ 240,821	\$ 197,758

The accompanying notes are an integral part of the financial statements.

STATEMENT OF CASH FL	ows	
Years Ended December 31, 2012 and 2011	(Dollars in thousands)	
		2011
CASH FLOWS FROM OPERATING ACTIVITIES		
Cash received from contributions	\$ 255,892	\$ 256,665
Interest and dividends, net of investment expenses	4,523	4,301
Legacies	1,047	(521)
Other receipts	8,819	6,307
Contributions and re-invested income restricted		
for long-term investment	(7,877)	2,526
Overseas expenses	(202,962)	(245,954)
Stateside expenses	<u>(45,100)</u>	_(44,038)
Net cash provided by (used in) operating activities	14,342	(20,714)
CASH FLOWS FROM INVESTING ACTIVITIES		
Proceeds from sales of investments	169,158	167,005
Purchases of investments	(189,923)	(140,639)
Purchases of property and equipment	(400)	(370)
Net cash provided by (used in) investing activities	(21,165)	25,996
CASH FLOWS FROM FINANCING ACTIVITIES		
Contributions and re-invested income restricted for		
long-term investment	7,877	(2,526)
NET INCREASE IN CASH	1,054	2,756
CASH AT BEGINNING OF YEAR	10,651	7,895
CASH AT END OF YEAR	\$ 11,705	\$ 10,651
RECONCILIATION OF CHANGE IN NET ASSETS TO NET CASH		<u> </u>
PROVIDED BY (USED IN) OPERATING ACTIVITIES		
Change in net assets	\$ 43,064	\$ (55,073)
Adjustments to reconcile change in net assets to	- 10,000	+ (,-,-)
net cash provided by (used in) operating activities:		
Depreciation	2,202	2,221
Unrealized and realized losses (gains) on investments, net	(8,168)	9,675
Assets contributed to perpetual trusts	(2,197)	(2,198)
Change in value of beneficial interests in perpetual trusts	(5,680)	4,724
Contributions and re-invested income restricted for	(5,000)	4,724
long-term investment	(7,877)	2,526
Effects of changes in operating assets and liabilities:	(7,877)	2,320
Lottie Moon Christmas Offering® receivable	(4,000)	2,000
Prepaid expenses and other assets	(, ,	42
	(4)	
Accounts payable and accrued liabilities	(758)	1,742 3,938
Amounts appropriated to missions	(1,980)	
Accrued postretirement and postemployment benefit obligations	(260)	9,689
NET CASH PROVIDED BY (USED IN) OPERATING ACTIVITIES		<u>\$ (20,714)</u>
SUPPLEMENTAL DISCLOSURES OF CASH FLOW INFORMATI	ION	

The accompanying notes are an integral part of the financial statements.

NOTES TO FINANCIAL STATEMENTS

December 31, 2012 and 2011 (Dollars in thousands)

NOTE 1 – SUMMARY OF SIGNIFICANT ACCOUNTING POLICIES Organization

Noncash transactions - contribution of services

The International Mission Board of the Southern Baptist Convention (the Board) is a not-for-profit organization, which began operations in 1845 and was incorporated on February 23, 1901 in the Commonwealth of Virginia. Its purpose is to recruit, select, appoint, train, and support God-called, qualified career missionaries to participate strategically in overseas assignments in evangelism, discipleship, and planting reproducing churches. The Board has nearly 4,800 missionaries serving approximately 748 people groups, and its outreach continues to grow with nearly 199,150 churches and approximately 2.6 million members worldwide. The Board also conducts human needs ministries.

The Board is an agency of the Southern Baptist Convention (SBC) and receives most of its financial support from gifts received through the Executive Committee of the SBC, mainly through the Cooperative Program and the annual Lottie Moon Christmas Offering*. The Cooperative Program is Southern Baptists' method of supporting missions and ministry efforts of state conventions, associations and the SBC. The revenues are received ratably over the course of the year based on the annual budget allocation of the SBC. The Lottie Moon Christmas Offering* honors the life and work of Charlotte Digges "Lottie" Moon and is given to the Board to enable missionary personnel to share the good news of Jesus Christ. Other primary revenue sources include investment income and distributions from foundations.

Basis of Accounting

The accompanying financial statements have been prepared in accordance with U.S. generally accepted accounting principles (U.S. GAAP) and are stated in United States dollars.

Basis of Financial Reporting

The accompanying financial statements were prepared from the accounts maintained by the Board. They do not include the accounts of the support centers in international countries through whom the major portion of field appropriations is disbursed and whose accounts are reported upon separately. The intention of management is to utilize foreign field property and equipment and other assets for the benefit of the local ministries. In many cases, title to this property is transferred to the local ministries; accordingly, the accompanying Balance Sheet does not reflect the substantial amount of property and equipment and other assets used in international countries.

Revenues, expenses, gains, and losses are classified based on the existence or absence of donor-imposed restrictions. Accordingly, net assets and changes therein are classified as follows:

Unrestricted Net Assets – Net assets that are not subject to donor-imposed stipulations, representing investment of property and equipment and the portion of expendable resources that are available without limitation for support of Board operations and certain future retirement and insurance benefits for home office and missionary personnel and retirees.

Temporarily Restricted Net Assets – Net assets subject to donor-imposed stipulations that may or will be met either by actions of the Board and/or the passage of time. These net assets represent contributions, and other income which must be spent for the purpose designated by the donors. Expirations of temporary restrictions on net assets (i.e., the donor-stipulated purpose has been fulfilled and/or the stipulated time period has elapsed) are reported as reclassifications between the applicable classes of net assets.

Permanently Restricted Net Assets – The net assets that are subject to donor-imposed stipulations that the principal be invested permanently and the income be used either for a designated purpose or for general operations of the Board. Generally, the donors of these assets permit the Board to use all of, or part of, the income earned on related investments for general or specific purposes. Revenues are reported as increases in unrestricted net assets unless use of the related assets is limited by donor-imposed restrictions. Expenses are reported as decreases in unrestricted net assets. Investment income and gains and losses on investments are reported as increases or decreases in unrestricted net assets unless their use is restricted by explicit donor stipulation, and/or by law.

Contributions of assets other than cash are recorded at their estimated fair value on date of gift. Contributions restricted by the donor are reported as an increase in unrestricted net assets if the restricted expenses are incurred in the reporting period in which the contribution is recognized.

Cash and Cash Equivalents

Cash equivalents include all highly liquid investments with original maturities of three months or less at the time of purchase with the exception of cash and cash equivalents held for reinvestment.

Investments

Investments are carried at fair value based upon quoted market prices or estimates provided by external investment managers or other independent sources, which are reviewed by management. If not available, they are based on management's best estimate of fair value.

Ordinary income and net gains (losses) on investments are reported as follows:

- As increases or decreases in permanently restricted net assets if the terms of the gift (in conjunction with the Board's
 gift policy) or the Board's interpretation of relevant state law require that they be added to the principal of a permanent
 endowment fund.
- As increases or decreases in temporarily restricted net assets if the terms of the gift impose restrictions on the use of the income.
- · As increases or decreases in unrestricted net assets in all other cases.

Fair Value of Financial Instruments

The carrying amounts of cash, prepaid expenses and other assets, accounts payable and accrued liabilities, and amounts appropriated to missions approximate fair value because of the short maturity of these instruments. The fair value of investments is described in notes 1, 2 and 3. The fair value of beneficial interests in perpetual trusts are described in notes 2 and 7. Financial Accounting Standards Board (FASB) Accounting Standards Codification (ASC) 825, Disclosures about Fair Value of Financial Instruments, defines fair value of a financial instrument as the amount at which the instrument could be exchanged in a current transaction between willing parties.

Use of Estimates in Preparing Financial Statements

Management of the Board has made a number of estimates and assumptions relating to the reporting of assets, liabilities, revenues and expenses, and disclosure of contingent assets and liabilities to prepare these financial statements in conformity with accounting principles generally accepted in the United States of America. Actual results could differ from those estimates.

The Board records a receivable for the estimated offering that has been received by churches and conventions as of December 31, which has not been received at the Board by December 31.

Estimates of the Lottie Moon Christmas Offering® receivable are based on the best information available at the time of the estimate. Revisions to the estimated Lottie Moon Christmas Offering® receivable are made in the year in which circumstances requiring the revision become known. The effect of the change in the estimate for the receivable was to increase (decrease) revenue associated with the Lottie Moon Christmas Offering® for the years ended December 31, 2012 and 2011 by \$830 and \$(338), respectively, from that which would have been reported had the revised estimates been used as the basis of revenue recognition in the preceding year.

Property and Equipment

Property and equipment is recorded at cost and adjusted for impairments of value as required by FASB ASC 360-10-50. Depreciation of buildings and equipment is provided over the estimated useful lives of the respective assets on a straight-line basis (generally 15 to 40 years for buildings and 3 to 7 years for equipment). Depreciation expense for the years ended December 31, 2012 and 2011 was \$2,203 and \$2,221, respectively.

Expenditures for repairs and maintenance are charged to expense as incurred. The costs of major renewals and betterments in excess of \$3,000 (dollars) are capitalized. The cost and related accumulated depreciation of property and equipment are removed from the books upon retirement or other disposition; any resulting profit or loss is reflected in the Statement of Activities.

Long-Lived Assets

Long-lived assets, such as property and equipment, are evaluated for impairment when events or changes in circumstances indicate that the carrying amount of the assets may not be recoverable through the estimated undiscounted future cash flows from the use of these assets. When any such impairment exists, the related assets will be reduced to fair value. No impairment losses have been recorded through December 31, 2012.

Self-Insurance

The Board self-insures its employee medical, dental, life and disability benefits provided to missionaries and home office employees. The Board recognizes a liability for incurred but not reported (IBNR) claims of the benefits program based on an analysis of actuarial standard factors applied to historical claims data. The IBNR report is prepared by the Board's independent third-party benefits processing company and reflects estimated claims at December 31, 2012 and 2011 of \$3,484 and \$4,596, respectively. This liability is funded from current operations and is presented on the Balance Sheet under the caption "Accounts payable and accrued liabilities."

Postretirement Benefit Plans

The Board provides health care and other benefits to substantially all retired home office employees and their eligible spouses and all retired missionaries and their eligible family members. Generally, home office employees who have attained age 65 or age 55 and 10 years of service, and missionaries who have attained age 65 or age 62 and 25 years of service are eligible for these benefits. Certain benefit plans are contributory; other benefit plans are noncontributory. The Board measures the costs of its obligations based on its best estimates. The net periodic postretirement benefit costs are recognized as employees render the services necessary to earn the postretirement benefits.

The Board follows FASB ASC 715, *Employers' Accounting for Defined Benefit Pension and Other Postretirement Plans*. FASB ASC 715 requires organizations to recognize the over-funded or under-funded status of a postretirement benefit plan as an asset or liability in the Balance Sheet. The Board utilizes a measurement date of December 31.

Tax-Exempt Status

The Board received a favorable determination letter from the Internal Revenue Service dated April 27, 1977 stating that it is exempt from income taxes as defined by Section 501(c)(3) of the Internal Revenue Code.

Accounting for Uncertainty in Income Taxes

The Board adheres to the guidance for *Accounting for the Uncertainty in Income Taxes*, which establishes thresholds as they relate to accounting for uncertain income tax positions. FASB ASC 740-10 defines the threshold for recognizing the benefits of tax positions in the financial statements as "more-likely-than-not" to be sustained by the relevant taxing authority and require measurement of such tax positions meeting the more-likely-than-not criterion. The adoption of FASB ASC 740-10 did not have a significant impact on the financial statements of the Board as there were no uncertain tax positions.

Reclassifications

Certain accounts in the prior year summarized financial information have been reclassified for comparative purposes to conform to the presentation in the current year financial statements.

Prior Year Summarized Information

The financial statements include certain prior year summarized comparative information in total but not by net asset class. Such information does not include sufficient detail to constitute a presentation in conformity with generally accepted accounting principles. Accordingly, such information should be read in conjunction with the Board's financial statements for the year ended December 31, 2011, from which the summarized information was derived.

NOTE 2 – FAIR VALUE MEASUREMENTS

The Board utilizes guidance contained within the provisions of FASB ASC 820, *Fair Value Measurements and Disclosures*, for fair value measurements of assets and liabilities that are recognized or disclosed at fair value in the financial statements. ASC 820 also establishes a framework for measuring fair value and expands disclosures about fair value measurements.

FASB ASC 820 establishes a three-tier hierarchy to distinguish between: (1) inputs based on market data obtained from sources independent of the reporting entity (observable inputs) and (2) inputs that reflect the reporting entity's own assumptions about the assumptions market participants would use in pricing an asset or liability, which are developed based on the best information available in the circumstances (unobservable inputs).

The inputs are summarized in the three broad levels listed below:

Level 1 - Unadjusted quoted prices in active markets that are accessible at the measurement date for identical and unrestricted investments.

Level 2 – Quoted prices in markets that are not active or based on quoted prices for similar assets or liabilities, or for which all significant inputs are observable, directly or indirectly. For investments measured at NAV, also included in this category are investments that can be redeemed as of measurement date, or within ninety days of the measurement date (inclusive of the underlying funds' redemption notice period). Level 2 investments may also include investments with partial *side pockets* where the Fund could redeem a majority of the investment as of the measurement date or within ninety days of the measurement date.

Level 3 – Valuations based on inputs that are both unobservable and significant, inclusive of the fund's management own assumptions about market participants, would use in determining the fair value of investments. For investments valued at NAV, also included in this category are investments for which the fund does not have the ability to redeem as of the measurement date, or within ninety days of the measurement (inclusive of the fund's underlying redemption notice period), or where the fund does not know when it will have the ability to withdraw the investment in the near term.

The hierarchy established under ASC 820 gives the highest priority to unadjusted quoted prices in active markets for identical assets or liabilities (Level 1) and the lowest priority to unobservable inputs (Level 3). The Board's investments are classified within the fair value hierarchy based on the lowest level that is significant to the fair value measurement. The inputs or methodology used for valuing investments are not necessarily an indication of the risk associated with investing in those investments.

Following is a description of the valuation methodologies used for financial instruments measured at fair value and their classification in the valuation hierarchy.

Cash equivalents include all highly liquid investments with original maturities of three months or less.

Equity securities listed on a national market or exchange are valued at the last sales price, or if there is no sale and the market is still considered active, at the mean of the last bid and asked prices on such exchange. Such securities are classified within Level 1 of the valuation hierarchy.

Debt securities consisting of international bonds, corporate bonds, government bonds, mortgage/asset backed securities and closed funds are generally valued at the most recent price of the equivalent quoted yield for such securities, or those of comparable maturity, quality and type. Such debt securities are generally classified within Level 1 of the valuation hierarchy.

Real estate consists of real estate holdings. Real estate is valued based on independent appraisal and is classified within Level 2 of the valuation hierarchy.

Hedge fund of funds securities consisting of auction rate securities, futures contracts and certain non-agency mortgagebacked securities for which there is no active market are valued using discounted cash flow analysis and various assumptions to take into account expected prepayment and default rates, loss severity factors, liquidation lag estimates based on portfolio characteristics, performance and collateral attributes and other observable market data. This type of debt security is classified within Level 3 of the valuation hierarchy.

Amounts held by GuideStone Financial Resources (GuideStone) are held in trust in reserve accounts to satisfy the Board's future life insurance claims. These funds are classified within Level 1 of the valuation hierarchy.

Beneficial interests in perpetual trusts are permanent, irrevocable trusts held primarily at state Baptist foundations. The valuation techniques are characterized into three levels based on inputs. The availability of valuation techniques and observable inputs can vary from security to security and is affected by a wide variety of factors. To the extent that the valuation is based on models or inputs that are less observable or unobservable in the market, the determination of fair value requires more judgment.

The Board utilizes the beginning of reporting period method for determining transfers between levels. There were no transfers between levels for the year ended December 31, 2012.

The following table provides the fair value measurements of applicable Board assets by level within the fair value hierarchy as of December 31, 2012 and 2011. These assets are measured on a recurring basis.

These assets are presented in the Balance Sheet under the heading Investments and Beneficial interests in perpetual trusts.

		20	12	
	Level 1	Level 2	Level 3	Fair Value
Cash and cash equivalents	\$ 23,320	\$ -	\$ -	\$ 23,320
Equity securities	52,468	-	-	52,468
Corporate bonds	13,317	-	-	13,317
Government bonds	24,894	-	-	24,894
Mortgage/asset backed-securities	8,435	-	-	8,435
Real estate	-	2,620	-	2,620
Hedge fund of funds	-	-	31,262	31,262
Amounts held by GuideStone				
Financial Resources	43,395		-	43,395
	165,829	2,620	31,262	199,711
Less investments held for others	893		-	893
Total investments	164,936	2,620	31,262	198,818
Beneficial interests in perpetual trusts	100,468	1,131	<u>11,145</u>	112,744
Total	<u>\$ 265,404</u>	<u>\$ 3,751</u>	<u>\$ 42,407</u>	<u>\$ 311,562</u>
		20	11	
	Level 1	Level 2	Level 3	Fair Value
Cash and cash equivalents	\$ 22,347	\$ -	\$ -	\$ 22,347
Equity securities	42,599	-	-	42,599
International bonds	159	-	-	159
Corporate bonds	9,746	-	-	9,746
Government bonds	7,867	-	-	7,867
Mortgage/asset backed-securities	10,704	-	-	10,704
Closed funds	1,988	-	-	1,988
Real estate	-	2,620	-	2,620
Hedge fund of funds	-	-	32,420	32,420
Amounts held by GuideStone				
Financial Resources	40,280	=	=	40,280
	135,690	2,620	32,420	170,730
Less investments held for others	845			845
Total investments	134,845	2,620	32,420	169,885
Beneficial interests in perpetual trusts	94,096	1,227	9,544	_104,867
Total	<u>\$ 228,941</u>	<u>\$ 3,847</u>	<u>\$ 41,964</u>	<u>\$ 274,752</u>

The following is a reconciliation of the beginning and ending balances of assets measured at fair value on a recurring basis using significant unobservable (Level 3) inputs during the years ended December 31, 2012 and 2011:

	Hedge Fund	ds of Funds
	2012	2011
Balance, January 1	\$ 32,420	\$ 48,380
Sales	(2,795)	(14,399)
Net realized gains	233	798
Net unrealized gains (losses)	1,404	(2,359)
Balance, December 31	<u>\$ 31,262</u>	<u>\$ 32,420</u>
	Beneficial 1	Interests in

	Denenciai	THICH CSUS III
	Perpetual Trusts	
	2012	2011
Balance, January 1	\$ 9,544	\$ 7,257
Net unrealized gains (losses), net of purchases and sales	1,601	2,287
Balance, December 31	<u>\$ 11,145</u>	<u>\$ 9,544</u>

Realized and unrealized gains and losses, applicable to instruments' value using significant unobservable inputs (Level 3) included in Changes in Net Assets for 2012 and 2011 are reported in the Statement of Activities as follows:

	Hedge Funds of Funds		
	2012	2011	
Net realized gains	\$ 233	\$ 798	
Net unrealized gains (losses)	1,404	(2,359)	
Total	<u>\$ 1,637</u>	<u>\$ (1,561)</u>	

Danafiaial Interests in

Realized and unrealized gains and losses, net of purchases and sales, applicable to instruments' value using significant unobservable inputs (Level 3) included in Changes in Net Assets for 2012 and 2011 are reported in the Statement of Activities as follows:

	Beneficial Interests in		
	Perpetual Trusts		
	2012	2011	
Net unrealized gains (losses), net of purchases and sales	<u>\$ 1,601</u>	\$ 2,287	
Balance, December 31	<u>\$ 1,601</u>	\$ 2,287	

NOTE 3 - INVESTMENTS

Hedge fund of funds and futures include investments in the following: a multi-strategy fixed income fund; a hedge fund manager that focuses on long and short equity investing; a diversified, multi-strategy fund; a multi-manager, multi-strategy hedge fund; a multi-manager that focuses on REITs; and limited partnership managed future funds.

Amounts held by GuideStone are for the Board's self-insured life insurance benefits, and are invested in money markets, stocks, and bonds.

The components of investment income for the years ending December 31 are as follows:

	<u> 2012</u>	2011	
Interest and dividends	\$ 5,089	\$ 4,951	
Realized gains	(647)	415	
Investment expenses	<u>(565</u>)	(650)	
Total	<u>\$ 3,877</u>	<u>\$ 4,716</u>	

The Board holds and invests funds for other mission entities on a temporary basis.

The Board regularly reviews its investments to determine whether a permanent decline in the fair value below the carrying value has occurred. In determining whether a permanent decline has occurred, management considers a number of factors that would be indicative of a permanent decline including (i) a prolonged decrease in the fair value below the carrying value, (ii) severe or continued losses in the investment, and (iii) various other factors such as liquidity, which may be indicative of a decline in value of the investment. The consideration of these factors requires management to make assumptions and estimates about future financial results of the investment. These assumptions and estimates are updated by management on a regular basis. When management has determined that a permanent decline has occurred, the impairment is charged to current operations as a realized loss.

NOTE 4 - AMOUNTS DESIGNATED BY BOARD

Board-designated assets represent unrestricted amounts designated by the Board as reserve funds but available for use by the Board for other purposes. The contingency reserve has been set up at the instruction of the Southern Baptist Convention to provide for deficits that may result from decreased receipts or emergencies. The reserve may not exceed the operating budget requirements for six months. The Board of Trustees has set the balance in the contingency reserve at \$40 million, which is sufficient to cover less than two months of the current operating budget needs.

NOTE 5 - PROPERTY AND EQUIPMENT, NET

Property and equipment, net, at December 31 is summarized as follows:

		2011
Land and improvements	\$ 3,146	\$ 3,146
Buildings	51,645	51,629
Equipment	11,348	_10,964
Total property and equipment	66,139	65,739
Less accumulated depreciation	<u>36,742</u>	_34,539
Total property and equipment, net	<u>\$ 29,397</u>	\$ 31,200

NOTE 6 - CONCENTRATIONS OF CREDIT RISK

The Board maintains a significant amount of its cash in a commercial bank in Richmond, VA. As of December 31, 2012, balances in the Board's non-interest-bearing transaction deposit accounts are fully insured by the FDIC, and the balance in its interest-bearing deposit account is insured by the FDIC up to \$250,000 (dollars) per depositor per bank. As of December 31, 2012 and 2011, the Board had interest-bearing cash balances on deposit in the amount of \$6,280 and \$7,437, respectively.

NOTE 7 – BENEFICIAL INTERESTS IN PERPETUAL TRUSTS

The Board is the beneficiary of certain irrevocable perpetual trusts held and administered by independent trustees. Under the terms of the trusts, the Board has the irrevocable right to receive the income earned on the trust assets in perpetuity. The fair value is recognized as an asset and as a permanently restricted contribution at the date the trust is established. The Board's estimate of fair value is based on the fair value information received from trustees.

The assets and percentages consist of, but are not limited to, as of December 31:

	2012	2011
Cash and cash equivalents	4%	6%
Fixed income	33%	32%
Marketable debt and equity securities	47%	49%
Real estate	5%	3%
Alternative investments	10%	9%
Other investments	1%	1%

These assets are not subject to the control or direction by the Board. Gains and losses, which are not distributed by the trusts, are reflected as change in value of beneficial interests in perpetual trusts in the Statement of Activities and Change in Net Assets.

NOTE 8 - PENSION PLANS

The Board has pension plans covering substantially all employees as follows:

Missionary Pension Plans

Through 1981, the Board maintained a noncontributory defined benefit pension plan for missionary personnel. Effective December 31, 1995, the Annuity Board of the Southern Baptist Convention (Annuity Board, currently known as GuideStone) assumed responsibility for this plan. All plan assets, liabilities, and administrative responsibilities were transferred to the Annuity Board on that date. At the time of transfer to the Annuity Board, plan assets were substantially equal to plan liabilities.

The Missionary Pension plan is a defined contribution plan administered by GuideStone. Under this plan the Board annually contributes 5% of missionary pay plus a 100% match up to 3% of the missionary's individual contributions to the missionary's individual account. Total contributions charged to pension expense for the defined contribution plan were \$6,012 and \$5,837 in 2012 and 2011, respectively.

Home Office Pension Plan

The home office pension plan is a defined contribution plan administered by GuideStone. Under this plan, the Board annually contributes 5% of employee pay plus 100% match up to 3% of the employee's individual contributions to the employee's individual account. Total contributions charged to pension expense for the defined contribution plan amounted to \$1,871 and \$1,820 in 2012 and 2011, respectively.

NOTE 9 – POSTEMPLOYMENT AND POSTRETIREMENT BENEFITS OTHER THAN PENSIONS Postemployment Benefits

The Board provides certain postemployment benefits to former or inactive employees following employment but before retirement. These benefits include tuition assistance for missionary children and certain disability benefits. The Board's postemployment plan is currently not funded.

		2011
Postemployment benefits accrual, December 31	<u>\$ 9,561</u>	<u>\$ 11,891</u>
Assumptions used in determining benefit obligation:		
Discount rate (benefit accrual)	1.90%	2.85%
Measurement dates	December 31	December 31

Postretirement Benefits

The components of the postretirement benefit costs for 2012 and 2011 are provided in the following table:

	<u> 2012</u>	<u>2011</u>
Service costs	\$ 4,570	\$ 2,969
Interest cost on accumulated postretirement benefit obligation	6,620	7,777
Amortization of unrecognized prior service cost	457	785
Loss to the extent recognized	2,839	<u>992</u>
Net periodic postretirement benefit costs	<u>\$ 14,486</u>	<u>\$ 12,523</u>
Benefits paid	<u>\$ 8,399</u>	<u>\$ 9,065</u>

The Board's postretirement benefit plan currently is not funded. The accrued postretirement benefit obligation at December 31 as presented in the actuary's report was:

	<u> 2012</u>	2011
Retirees	\$ 93,362	\$ 95,576
Fully eligible plan participants	14,958	7,343
Other active plan participants	60,774	64,105
Accrued postretirement benefit obligation	<u>\$169,094</u>	<u>\$167,024</u>

The Board's expected future postretirement benefit payments as presented in the actuary's report for the next ten years are expected as follows:

2013	\$ 11,801
2014	10,992
2015	10,991
2016	11,130
2017	10,993
2018-2022	57,359
Total	\$ 113,266

Assumptions used in determining benefit obligation and net periodic costs:

		2011
Discount rate (benefit obligation)	3.40%	4.00%
Rate of compensation increase	4.50%	4.50%
Rate of health care increase	8.50%	8.75%
Rate of health care after 5 years	5.00%	5.00%
Measurement dates	December 31	December 31

The effect of a 1% increase or decrease in healthcare trend rate assumptions would be to increase the accumulated postretirement benefit obligation (APBO) by \$6,224 in the event of an increase and decrease the APBO by \$5,482 in the event of a decrease.

NOTE 10 - TEMPORARILY RESTRICTED NET ASSETS

Temporarily restricted net assets at December 31 consisted of the following:

	<u> 2012</u>	
Hunger and relief	\$ 7,283	\$ 6,955
Special gifts for missionaries and related projects	415	386
Other mission projects	<u>2,613</u>	2,530
Total temporarily restricted net assets	\$ 10,311	<u>\$ 9,871</u>

NOTE 11 – ENDOWMENTS

The Board's endowment consists of 314 individual funds established for a variety of purposes. Endowments include donor-restricted endowment funds. As required by GAAP, net assets associated with endowment funds, including funds designated by the Board of Trustees to function as endowments, are classified and reported based on the existence of donor-imposed restrictions.

Interpretation of Relevant Law

The Board's Trustees have interpreted the Commonwealth of Virginia enacted UPMIFA (VAUPMIFA) as requiring the preservation of the fair value of the original gift as of the gift date of the donor-restricted endowment funds absent explicit donor stipulations to the contrary. As a result of this interpretation, the Board classifies as permanently restricted net assets (a) the original value of gifts donated to the permanent endowment, (b) the original value of subsequent gifts to the permanent endowment, and (c) accumulations to the permanent endowment made in accordance with the direction of the applicable donor gift instrument at the time the accumulation is added to the fund.

The remaining portion of the donor-restricted endowment fund that is not classified in permanently restricted net assets is classified as temporarily restricted net assets until those amounts are appropriated for expenditure or unrestricted net assets principally from unfavorable market conditions by the Board, in a manner consistent with the standard of prudence prescribed by VAUPMIFA.

In accordance with VAUPMIFA, the Board considers the following factors in making a determination to appropriate or accumulate donor-restricted endowment funds:

- (1) The duration and preservation of the fund
- (2) The purposes of the organization and the donor-restricted endowment fund
- (3) General economic conditions
- (4) The possible effect of inflation and deflation
- (5) The expected total return from income and the application of investments
- (6) The investment policies of the organization

Return Objectives and Risk Parameters

The Board has adopted investment and spending policies for endowment assets that attempt to provide a predictable stream of funding to programs supported by its endowments while seeking to maintain the purchasing power of the endowment assets. Endowment assets include those assets of donor-restricted funds that the Board must hold in perpetuity. Under this policy, as approved by the Board of Trustees, the endowment assets are invested in a manner that is intended to produce results that exceed the price and yield results of the S&P 500 index while assuming a moderate level of investment risk. The Board expects its endowment funds, over time, to provide an average rate of return of approximately 8 percent annually. Actual returns in any given year may vary from this amount.

Strategies Employed for Achieving Objectives

To satisfy its long-term rate of return objectives, the Board relies on a total return strategy in which investment returns are achieved through both capital appreciation (realized and unrealized) and current yield (interest and dividends). The Board targets a diversified asset allocation that places a greater emphasis on equity-based and alternative investments to achieve its long-term return objectives within prudent risk constraints.

Spending Policy and How the Investment Objectives Relate to Spending Policy

The Board has a policy of appropriating for distribution each year 5 percent of its year-end endowment fund's balance prior to the addition of investment return. In establishing this policy, the Board considered the long-term expected return on its endowment. Accordingly, over the long term, the Board expects the current spending policy to allow its endowment to grow an average of 3 percent annually. This is consistent with the Board's objective to maintain the purchasing power of the endowment assets held in perpetuity or for a specified term as well as to provide additional real growth through new gifts and investment return.

Changes in endowment net assets for the fiscal years ended December 31, 2012 and 2011:

	Unrestricted	Temporarily Restricted	Permanently Restricted	Total
Endowment net assets, January 1, 2011	\$ (3,879)	\$ -	\$ 26,623	\$ 22,744
Investment income (including realized losses)	(1,173)	-	-	(1,173)
Contributions	-	-	95	95
Appropriation of endowment assets for				
expenditures	(1,117)	_	(5)	(1,122)
Endowment net assets, December 31, 2011	(6,169)	-	26,713	20,544
Investment income (including realized losses)	1,940	-	-	1,940
Contributions	-	-	2	22
Appropriation of endowment assets for				
expenditures	(959)	<u>-</u>	(47)	(1,006)
Endowment net assets, December 31, 2012	\$ (5,188)	\$ -	\$ 26,688	\$ 21,500

NOTE 12 - PERMANENTLY RESTRICTED NET ASSETS

Permanently restricted net assets at December 31 relate to the following:

	<u> 2012</u>	2011
Endowments	\$ 26,688	\$ 26,713
Beneficial interests in perpetual trusts	<u>112,744</u>	104,867
Total permanently restricted net assets	\$ 139,432	\$ 131,580

NOTE 13 – NET ASSETS RELEASED FROM RESTRICTIONS

Net assets were released from donor restrictions by incurring expenses satisfying the restricted purposes and are as follows:

		2011
Overseas programs:		
Human needs ministries	\$ 6,173	\$11,531
Special gifts	7,983	7,548
Church planting movement	560	753
Missionary support	15	89
Total net assets released from restrictions	<u>\$ 14,731</u>	\$ 19,921

NOTE 14 – OVERSEAS REAL ESTATE SALES

Annually, as part of its normal operations, the Board sells buildings and land related to its overseas operations. The original purchase of real estate was expensed when these amounts were granted to the support centers. Real estate that cannot be turned over to local ministries is sold and the proceeds are returned by reducing Missionary Support Expenses in the Statement of Activities. The proceeds returned amounted to \$63,648 and \$20,509 for 2012 and 2011, respectively.

NOTE 15 - SUBSEQUENT EVENTS

Management evaluated subsequent events through March 27, 2013, the date the financial statements were available to be issued. Events or transactions occurring after December 31, 2012, but prior to March 27, 2013 that provided additional evidence about conditions that existed at December 31, 2012, have not been recognized in the financial statements for the year ended December 31, 2012. Events or transactions that provided evidence about conditions that did not exist at December 31, 2012 but arose before the financial statements were available to be issued have not been recognized in the financial statements for the year ended December 31, 2012.

The accompanying notes are an integral part of the financial statements.

Independent Auditors' Report

The Trustees of the International Mission Board of the Southern Baptist Convention Richmond, Virginia

We have audited the accompanying financial statements of the International Mission Board of the Southern Baptist Convention (the Board) which comprise the balance sheet as of December 31, 2012, and the related statements of activities and cash flows for the year then ended, and the related notes to the financial statements. The prior year's summarized comparative information has been derived from the Board's 2011 financial statements and, in our report dated March 28, 2012, we expressed an unqualified opinion on those financial statements.

Management's Responsibility for the Financial Statements

Management is responsible for the preparation and fair presentation of these financial statements in accordance with accounting principles generally accepted in the United States of America; this includes the design, implementation, and maintenance of internal control relevant to the preparation and fair presentation of financial statements that are free from material misstatement, whether due to fraud or error.

Auditor's Responsibility

Our responsibility is to express an opinion on these financial statements based on our audit. We conducted our audit in accordance with auditing standards generally accepted in the United States of America. Those standards require that we plan and perform the audit to obtain reasonable assurance about whether the financial statements are free from material misstatement.

An audit involves performing procedures to obtain audit evidence about the amounts and disclosures in the financial statements. The procedures selected depend on the auditor's judgment, including the assessment of the risks of material misstatement of the financial statements, whether due to fraud or error. In making those risk assessments, the auditor considers internal control relevant to the Board's preparation and fair presentation of the financial statements in order to design audit procedures that are appropriate in the circumstances, but not for the purpose of expressing an opinion on the effectiveness of the Board's internal control. Accordingly, we express no such opinion. An audit also includes evaluating the appropriateness of accounting policies used and the reasonableness of significant accounting estimates made by management, as well as evaluating the overall presentation of the financial statements.

We believe that the audit evidence we have obtained is sufficient and appropriate to provide a basis for our audit opinion.

Opinion

On our opinion, the financial statements referred to above present fairly, in all material respects, the financial position of the International Mission Board of the Southern Baptist Convention as of December 31, 2012, and the changes in its net assets and its cash flows for the year then ended in accordance with accounting principles generally accepted in the United States of America.

CliftonLarsonAllen LLP Glen Allen, Virginia March 27, 2013

REVENUE BY STATES
For the Twelve Months Ending December 31, 2012

			*	****	6 11616	B
	<u>Total</u>	Cooperative Program	Lottie <u>Moon</u>	World <u>Relief</u>	Special Gifts Not Budgeted	
Alabama	\$21,829,017	\$ 8,923,637	\$11,817,143	\$ 518,533	\$ 569,704	<u>1 ur poses</u>
Alaska	249,643	111,319	132,161	2,463	3,700	
Arizona	1,160,976	408,347	676,824	21,011	54,795	
Arkansas	10,451,166	4,364,992	5,629,227	291,929	165,017	
California	3,305,647	1,001,245	1,734,935	69,807	499,660	
Colorado		261,771	648,943	14,402	173,235	
Dakota	1,098,350 98,518	21,695		1,737		
District of Columbia	195,810	14,038	62,594 181,240	1,/3/	12,492 532	
Florida	13,461,937	6,446,149	6,549,811	153,661	312,317	
Georgia					471,729	
Hawaii Pacific	21,984,220 449,209	10,177,028 184,257	10,861,444 231,632	474,020 28,086	5,235	
Illinois	2,662,116	1,235,624	1,279,755	92,015	54,722	
Indiana	, ,	, ,	, ,	,	,	
Iowa	1,067,539	461,949	551,576	37,292	16,722	
	188,055	50,541	115,455	11,083	10,976	
Kansas-Nebraska	1,045,347	315,037	649,563	23,221	57,526	
Kentucky	10,785,460	4,909,081	5,526,759	220,791	128,829	
Louisiana	9,940,784	3,959,364	5,489,326	174,780	317,314	
Maryland-Delaware	2,043,044	917,202	968,486	95,909	61,447	
Michigan	353,873	140,907	183,613	11,888	17,466	
Minnesota-Wisconsin	220,135	33,041	145,437	1,611	40,045	
Mississippi	14,572,283	5,855,233	8,243,167	176,583	297,301	
Missouri	7,488,820	2,821,402	4,160,227	260,108	247,084	
Montana	155,410	50,969	95,756	3,079	5,606	
Nevada	293,241	120,877	155,256	13,893	3,215	
New England	132,829	45,437	53,925	7,583	25,883	
New Mexico	1,411,119	445,329	895,767	62,230	7,793	
New York	373,187	101,721	262,494	2,785	6,187	
North Carolina	19,338,722	5,195,299	12,987,019	365,751	790,653	
Northwest	954,680	346,194	500,242	25,667	82,577	
Ohio	1,971,680	876,448	923,834	24,713	146,685	
Oklahoma	11,068,147	5,107,496	5,412,068	168,600	379,984	
Pennsylvannia-South Jers		102,693	181,758	9,507	45,680	
South Carolina	14,603,486	5,796,535	8,203,494	298,652	304,805	
Tennessee	21,973,733	7,326,379	11,563,351	2,089,860	994,143	
Texas-BGCT	20,133,025	5,516,124	13,100,124	368,150	1,148,628	
Texas-SBTC	15,881,830	7,341,747	8,408,104	91,579	40,400	
Utah-Idaho	214,002	83,895	113,755	5,627	10,725	
Virginia-BGAV	6,351,372	853,179	5,088,255	69,394	340,543	
Virginia-SBCV	4,776,827	1,955,186	2,762,516	51,425	7,700	
West Virginia	506,175	226,438	229,097	31,819	18,821	
Wyoming	170,037	68,153	93,832	7,422	630	
Misc-Received Directly	666,532	77,801	451,408	58,943	78,380	
Overseas	323,207	2,633	224,174	57,370	39,031	
Miscellaneous-Churches	9,576,155	2,390,674	7,162,350	6,931	16,200	
Accruals/Other Receipts	6,236,206	-	4,000,000	<u> </u>		\$ 2,236,206
Total	<u>\$262,103,191</u>	<u>\$ 96,645,066</u>	<u>\$148,707,896</u>	<u>\$ 6,501,907</u>	<u>\$ 8,012,116</u>	<u>\$ 2,236,206</u>
Received through the						
Executive Committee:	\$228,253,366	\$ 96,645,066	\$127,222,335	\$ 3,933,993	\$ 423,205	\$ 28,768
Received directly:	33,849,824		21,485,560	2,567,915	7,588,911	2,207,438
Total	<u>\$262,103,191</u>	<u>\$ 96,645,066</u>	<u>\$148,707,896</u>	<u>\$ 6,501,907</u>	<u>\$ 8,012,116</u>	<u>\$ 2,236,206</u>

NORTH AMERICAN MISSION BOARD

Consolidated statement of financial position

Consolidated statement of financial position	
September 30	2012
Assets:	
Cash and cash equivalents	\$ 37,862,646
Receivables, net	3,096,719
Investments, fair value	143,354,831
Church loans, net	140,068,071
Real estate owned	2,476,898
Mission properties Property and againment, not	514,119 16,240,288
Property and equipment, net Other assets, net	2,014,471
Beneficial interests in trusts held by others	40,246,931
Contributions receivable from remainder interest trusts	305,594
Total assets	\$ 386,180,568
Liabilities:	<u>3 300,100,300</u>
Accounts payable and accrued expenses	\$ 4,887,759
Capital lease obligations	610,923
Accrued postretirement benefits	101,791,446
Total liabilities	107,290,128
Net assets:	
Unrestricted	228,756,935
Temporarily restricted	3,943,754
Permanently restricted	46,189,751
Total net assets	278,890,440
Total liabilities and net assets	\$ 386,180,568
Consolidated statement of activities	
For the Nine Months Ended September 30	2012
Change in unrestricted net assets:	
Revenues, gains, and other support:	
Cooperative Program	\$ 33,594,691
Annie Armstrong Easter Offering™	54,471,057
Gifts and contributions	8,060,344
Interest on church loans	5,692,705
Investment income	13,317,163
Product sales	612,986
Cost of product sales	(725,856)
Other	414,994
	115,438,084
Satisfaction of program restrictions	2,568,373
Total unrestricted revenues, gains, and other support	118,006,457
Expenses:	
Program expenses:	22 452 749
Church planting	32,452,748
Evangelization	11,520,772
Sending missionaries	19,041,250
Mission education and opportunities	3,261,565
Leadership development Relief ministries	2,682,991 3,867,265
Rener ministries	72,826,591
Administrative expenses	13,324,730
Fund raising expenses	1,759,819
Total operating expenses	87,911,140
Change in unrestricted net assets before non-operating post retirement benefit changes	30,095,317
Postretirement benefit change other than periodic postretirement benefit cost	4,931,345
Total change in unrestricted net assets	25,163,972
Change in temporarily restricted net assets:	25,105,772
Contributions	922,491
Investment income	507,095
Change in value of contributions receivable from remainder interest trusts	12,630
Satisfaction of program restrictions	(2,568,373)
Total change in temporarily restricted net assets	(1,126,157)

Change in permanently restricted net assets:	
Contributions	305,059
Change in value of beneficial interests in trusts held by others	2,020,263
Total change in permanently restricted net assets	2,325,322
Change in net assets	26,363,137
Net assets, beginning of period	252,527,303
Net assets, end of period	<u>\$ 278,890,440</u>
Consolidated statement of cash flows	
For the Nine Months Ended September 30	2012
Cash flows from operating activities:	
Change in net assets	\$ 26,363,137
Adjustments to reconcile changes in net assets to net cash provided by operating activities:	1.700.001
Depreciation	1,709,081
Assets received as mission property	(60,000)
Provision for losses on church loans	262,407
Net realized and unrealized appreciation on investments	(11,670,277)
Change in value of beneficial interests in trusts held by others Change in value of contributions receivable from remainder interest trusts	(2,324,218) (12,630)
Assets contributed to trusts held by others and for long-term investment	(305,059)
Assets contributed to trusts held by others and for long-term investment Changes in operating assets and liabilities:	(303,039)
Receivables	(1,519,711)
Other assets	28,977
Accounts payable and accrued expenses	227,296
Accrued postretirement benefits	4,721,615
Net cash provided by operating activities	17,420,618
Cash flows from investing activities:	
Purchases of investments	(23,494,042)
Proceeds from sale of investments	22,566,449
Loans made to churches	(28,297,176)
Payments received on church loans	14,786,272
Purchases of property and equipment	(1,368,958)
Net cash used in investing activities	(15,807,455)
Cash flows from financing activities:	
Payments on capital lease obligation	(23,897)
Proceeds from contributions restricted for long-term investment	305.059
Net cash provided by financing activities	281,162
Change in cash and cash equivalents	1,894,325
Cash and cash equivalents, beginning of period	35,968,321
Cash and cash equivalents, end of period	\$ 37,862,646
Supplemental disclosure of non-cash items:	
Equipment acquired under capital lease obligations	\$ 634,820
Church loan security converted to real estate owned in lieu of foreclosure	\$ 450,000

Notes to Consolidated Financial Statements

1. Description of the Organization

The North American Mission Board of the Southern Baptist Convention, Inc. (NAMB or Board) is incorporated in the state of Georgia as a not-for-profit organization and has been approved by the Internal Revenue Service as a tax-exempt organization under Section 501(c)(3) of the Internal Revenue Code (the code). The Board is classified as a publicly supported organization, which is not a private foundation under Section 509(a)(1) of the code. Contributions received are tax-deductible within limitations prescribed by the code.

The Board is an agency of the Southern Baptist Convention (SBC) and receives most of its financial support from gifts received through the Executive Committee of the SBC, mainly through the Cooperative Program (CP) and the annual Annie Armstrong Easter OfferingTM (AAEO). The CP is Southern Baptists' method of supporting missions and ministry efforts of state conventions, associations, and the SBC. The Board received revenues ratably over the course of the year based on the annual budget allocation of the SBC. For the nine months ended September 30, 2012, the Board received 22.79% of the CP's funds and recorded these funds as unrestricted contribution revenue on the consolidated statement of activities. The AAEO honors the life and work of Annie Walker Armstrong and is given to the Board to enable missionary personnel to share the good news of Jesus Christ. The Board works in partnership with state conventions to distribute monies given through the offering to missionaries and their efforts. The Board records this offering as unrestricted contribution revenue on the consolidated statement of activities. The SBC also funds other programs (e.g., disaster relief and hunger relief). Total support received from the SBC for the nine months ended September 30, 2012 was \$88,035,379.

The Board aids and shares in the support of Southern Baptist churches, media, missions, and missionary efforts in the United States, Canada and their territories by providing direct programs and activities and by sharing in the funding of state convention programs and activities. For the nine months ended September 30, 2012, the Board provided \$29,938,385 in funding to SBC state conventions for these activities.

The consolidated financial statements of the Board include the accounts of its affiliates, subsidiaries and supporting organizations: NAMB Covenant Productions, Inc. (Covenant), Family Net, Inc. (Family Net), and TimeRite Agency, Inc. (TimeRite). All significant intercompany transactions have been eliminated in the accompanying consolidated financial statements.

FamilyNet and Covenant are also exempt from federal income tax under Section 501(c)(3) of the code. TimeRite is a corporation subject to income tax. The Board records income taxes with respect to its for-profit entity as well as any unrelated business income generated at the tax exempt entities using the asset and liability method under which deferred tax assets and liabilities are determined based on the differences between the financial accounting and tax bases of assets and liabilities. Deferred tax assets and liabilities at the end of each period are determined using the currently enacted tax rate expected to apply to taxable income in the period that the deferred tax asset or liability is expected to be realized or to be settled.

Certain information concerning the Board's affiliates, subsidiaries, and supporting organizations is as follows:

Covenant is a nonprofit supporting organization of the Board established to assist the Board in effecting the Board's religious purposes by the placement of communication media. Covenant had no financial activity during the nine months ended September 30, 2012.

FamilyNet is a non-profit corporate affiliate of the Board that discontinued operations in 2007. FamilyNet had no financial activity during the nine months ended September 30, 2012.

TimeRite is a for-profit corporate subsidiary of the Board, which operates in conjunction with FamilyNet. TimeRite had no financial activity during the nine months ended September 30, 2012.

2. Significant Accounting Policies

Basis of Accounting

The consolidated financial statements of the Board are prepared under the accrual method of accounting.

Estimates

The preparation of financial statements in conformity with generally accepted accounting principles requires management to make estimates and assumptions that affect the amounts that are reported in the consolidated financial statements and accompanying disclosures. Although these estimates are based on management's best knowledge of current events and actions that NAMB may undertake in the future, actual results may be different from the estimates. Significant items subject to such estimates and assumptions include but are not limited to, fair value of investments, carrying amount of property and equipment, allowances for receivable balances, discount rates used for beneficial interests, allowances for loans and liability for post retirement medical benefits.

Cash and Cash Equivalents

For purposes of the consolidated statement of cash flows, cash and cash equivalents include all highly liquid investments with original maturities of three months or less with the exception of cash and cash equivalents held for reinvestment. These accounts, at times, may exceed federally insured limits. The credit risk is the amount of deposit in excess of federally insured limits. NAMB mitigates this risk by depositing and investing cash with major financial institutions. NAMB has not experienced any losses in such accounts and believes it is not exposed to any significant credit risk on cash.

Receivables

Accounts receivable are reported net of any anticipated losses due to uncollectible accounts. The Board's policy for determining when an account is past due or delinquent is when it is 90 days past due. Provisions for uncollectible accounts are recorded as additions to the allowance for doubtful accounts when it is determined that the amount will be uncollectible.

The allowance for doubtful accounts is maintained at a level, which in management's judgment, is adequate to absorb potential losses inherent in the receivables portfolio. The amount of the allowance is based on management's evaluation of the collectability of the receivables portfolio, including the nature of the portfolio, trends in historical loss experience, specific impaired notes, and economic conditions.

Investments

Investments are stated at fair value. Fair value is determined from quoted market prices, market prices of similar instruments, or estimates developed using assumptions or models. Investment expenses were \$471,304 for the nine months ended September 30, 2012, respectively, and have been included in investment income.

The Board accounts for its investments in marketable securities with readily determinable fair values at fair value with realized and unrealized gains and losses included in the consolidated statement of activities.

Investment income and realized and unrealized gains (losses) are allocated to net asset classes dependent upon donor specifications if applicable or the Board's interpretation of relevant state law for endowment investments. Investment expenses are reported as a reduction of net realized gains (losses) on investments.

Church Loans

Church loans are stated at their unpaid principal amounts outstanding, reduced by an allowance for loan losses, and are collateralized by church buildings and real estate. Interest income is accrued based on the outstanding principal amount and contractual terms of each individual loan. The majority of loans have terms from 20 to 30 years, but the interest rate adjusts at either a three or five year interval.

The Board's Church Finance Ministry typically charges a loan processing fee for construction loans and recognizes these fees as other income in the year received. These fees are designed to offset the direct costs related to issuing the loans. The Board analyzes fees received in relation to direct expenses for underwriting new loans. As a result, these fees are recognized in the year the loan is written and are not amortized over the expected life of the loan. In addition, the Board charges late fees equal to the greater of \$10 or 5% of the unpaid sum on loan payments received 15 days after the due date. Total fee income for the nine months ended September 30, 2012 was \$40,176.

The Board classifies loans as impaired when it is probable that it will be unable to collect all amounts due according to the contractual terms of the loan agreements. These loans continue to accrue interest. Loans are classified as delinquent when payments are 90 days past due. Payments for delinquent loans are applied first to interest due until all accrued interest has been paid and then to the outstanding principal balance of the loan. The accrual of interest is discontinued when, in management's judgment, it is determined that the collectability of interest is doubtful.

Allowance for Loan Losses

The allowance for loan losses is maintained at a level that, in management's judgment, is adequate to absorb probable loan losses. The amount is based upon historical loan loss experience of similar types of loans, the Board's loan loss experience, the amount of past due and nonperforming loans, specific known risks, the value of collateral securing the loans, and current and anticipated economic and interest rate conditions. Evaluation of these factors involves subjective estimates and judgments that may change. Additions to the allowance are provided through a charge to earnings. Subsequent recoveries, if any, are a reduction to the allowance.

Real Estate Owned

Real estate owned is comprised of properties accepted in satisfaction of the debt of church loans. These properties, which are held for sale, are recorded at the lower of cost (book value of the loans) or fair value less cost to sell.

Mission Properties

Mission properties represent land and buildings purchased by or donated to the Board to be used as churches or related facilities in strategic locations. Purchased mission properties are recorded at cost. Property received as donation is recorded at fair market value on the date of donation. The Board's policy is to convey title of mission properties to the churches or missions as soon as the congregation is able to demonstrate financial viability; accordingly, mission buildings and improvements are recorded at the lower of original cost or fair value less costs to dispose upon transfer.

Property and Equipment

Property and equipment are stated at cost. The Board capitalizes all items costing \$25,000 or more. Depreciation is provided using the straight-line method over the estimated useful lives of the assets ranging from:

	Years
Buildings and building improvements	10-39 years
Equipment, furniture and fixtures, and vehicles	3-10 years
Computer equipment	3 years

Other Assets

Other assets are recorded at cost and primarily consist of prepaids and inventory. The inventory consists primarily of products held for sale and is recorded at the lower of cost or market using the weighted average method.

Beneficial Interests in Trusts Held by Others

The Board is the beneficiary of certain perpetual irrevocable trusts held and administered by independent trustees. Under the terms of the perpetual irrevocable trusts, the Board has the irrevocable right to receive the income earned on the trust assets in perpetuity. The fair value of the perpetual irrevocable trusts is recognized as an asset and as a permanently restricted contribution at the date the trust is established. The Board's estimate of fair value is based on fair value information received from the trustees. These assets are not subject to the control or direction by the Board. Gains and losses, which are not distributed by the trusts, are reflected as change in value of beneficial interests in trusts held by others in the consolidated statements of activities.

Contribution Receivables from Remainder Interest Trusts

The Board has contributions receivable from remainder interest trusts, where the donors have established a trust held and administered by independent trustees. Once the trust terminates, the Board will receive the assets remaining in the trust that have been designated as such. These assets are separately reported in the consolidated statement of financial position. The present value of the estimated future cash receipts is recognized as an asset and contribution revenue at the date such trusts are established. The carrying value of the assets is adjusted annually for changes in fair value, and the changes in the value of these agreements are included in the consolidated statement of activities.

Net Assets

The consolidated financial statements report amounts by classification of net assets:

Unrestricted net assets are those currently available at the discretion of the Board for use in the Board's operations, including those invested in property and equipment and church loans.

Temporarily restricted net assets are those contributed with donor stipulations for specific operating purposes or programs, those with time restrictions, or those not currently available for use until commitments regarding their use have been fulfilled

Permanently restricted net assets include contributions which contain donor-imposed restrictions that stipulate the resources to be maintained permanently, but permit the Board to use or expend part or all of the income derived from the donated assets for either specified or unspecified purposes. These net assets consist of endowment funds and beneficial interests in trusts held by others.

The Board is subject to the Georgia Uniform Prudent Management of Institutional Funds Act (the Act). Under the provisions of this state law, the Board may appropriate expenditures of an underwater endowment fund as is deemed prudent for the uses and purposes for which an endowment fund is established. The Board has applied accounting principles generally accepted in the United States of America when allocating investment gains to the net asset classes for financial statement purposes. The Board has established a spending policy which attempts to balance the long-term objective of maintaining the purchasing power of the endowment. It is the policy of the Trustees of the Board that endowment spending shall be appropriated at a rate of approximately 5% of the market value of the investment portfolio as of January 1 of any given year.

The Board has interpreted the Act as requiring the preservation of the historic value (corpus) of the donor-restricted endowment funds absent explicit donor stipulations to the contrary. As a result of this interpretation, the Board classifies as permanently restricted net assets (1) the original value of gifts donated to the permanent endowment, (2) the original value of subsequent gifts to the permanent endowment, and (3) accumulations to the permanent endowment made in accordance with the direction of the applicable donor gift instrument at the time the accumulation is added to the fund. If the endowment assets earn investment returns beyond the amount necessary to maintain the endowment assets' historic value that excess is available for appropriation and, therefore, classified as temporarily restricted net assets until appropriated by the Board for expenditure. The Board currently records the investment returns on the specific-purpose endowment funds in temporarily restricted net assets and makes those earnings available for expenditure for the donor-restricted purpose. In accordance with the Act, the Board considers the following factors in making a determination to appropriate or accumulate donor-restricted endowment funds:

- (1) The duration and preservation of the fund;
- (2) The purposes of the Board and the donor-restricted endowment fund;
- (3) General economic conditions;
- (4) The possible effect of inflation or deflation;
- (5) The expected total return from income and the appreciation of investments;
- (6) Other resources of the Board; and
- (7) The investment policies of the Board

Support, Revenue, and Expenses

Unrestricted, temporarily, and permanently restricted gifts, grants, and other income are recorded as revenue, gains, and other support when received by the Board or when adequate evidence of their existence becomes available and received and allocated on its behalf by the Executive Committee of the SBC. The Board's policy is to record temporarily restricted revenue and other support as unrestricted if the restriction is satisfied in the year the revenue and other support is received. Gifts-in-kind (including donated equipment and services) are recorded at fair value at the date of the gift.

The Board's program expenses are classified according to its primary ministry activities. These ministry activities are defined as follows:

Church planting: assisting churches in planting healthy, multiplying, evangelistic Southern Baptist churches in the United States and Canada.

Evangelization: assist churches in the ministries of evangelism and making disciples.

Sending missionaries: assisting churches by appointing, supporting and assuring accountability for missionaries serving in the United States and Canada.

Mission education and opportunities: assisting churches by providing mission education and coordinating volunteer missions opportunities for church members.

Leadership development: assisting churches by providing leadership development.

Relief ministries: assisting churches in relief ministries to victims of disaster and other people in need.

547,262

11,123,015 13,317,163

Subsequent Events

The Board has addressed the accounting for and disclosure of events that occurred after the consolidated financial statement date but before the consolidated financial statements are issued or are available to be issued. Management has evaluated all events or transactions that occurred after September 30, 2012 through January 29, 2013, the date the consolidated financial statements are available for issuance, for potential recognition or disclosure in the consolidated financial statements.

3. Receivables, Net

Receivables are summarized as follows:

September 30		2012
Trade receivables	\$	593,227
Due from SBC Executive Committee		1,690,800
Interest receivable	_	815,926
		3,099,953
Less allowance for doubtful accounts	_	(3,234)
	\$	3.096.719

4. Investments, Fair Value

Investments consist of the following instruments:

September 30	2012
Cash and cash equivalents	\$ 4,060,773
Equities - Domestic	74,750,922
Equities - International	43,563,396
Corporate debt securities	9,864,770
Government and municipal bonds	465,218
Alternatives	
Limited partnership	8,070,097
Pooled funds	2,579,655
	<u>\$ 143,354,831</u>
Unrestricted investment income consists of:	
For the Nine Months Ended September 30	2012
Interest and dividend income	\$ 2,118,190
Investment expense	(471,304)

5. Church Loans, Net

Net realized gains on investments

Net unrealized gains on investments

A summary of loans receivable classified by interest rates is as follows:

September 30	2012
5% or less	\$ 24,401,057
Over 5 to 5½%	48,006,529
Over 5½ to 6%	28,934,257
Over 6 to 6½%	41,383,011
Over 6½%	2,314,284
	145,039,138
Less allowance for loan losses	(4,971,067)
Loans, net of allowance	<u>\$ 140,068,071</u>

At September 30, 2012, eight loans with an outstanding principal balance of approximately \$4,867,446 were classified as delinquent. In the event that a church is unable to repay its loan in accordance with the original loan agreement, the Board pursues collection and works out plans including interest only payments, reduced payments, moratorium on payments, deed in lieu of foreclosure, or foreclosure depending on the church's circumstances.

Loans receivable will mature as follows:

For the year ended September 30	Principal Reduction
2013	\$ 7,787,675
2014	8,212,723
2015	8,660,970
2016	9,133,681
2017	9,632,194
Thereafter	101,611,895
	<u>\$ 145,039,138</u>

At September 30, 2012, the Board had 404 loans with balances as follows:

	Number	Principal	Percent of
Loan Balance	of Loans	Outstanding	Loan Portfolio
Less than \$250,000	268	\$ 26,833,298	19%
\$250,000 - \$499,999	56	20,281,454	14%
\$500,000 - \$999,999	44	29,637,674	20%
\$1,000,000 - \$1,999,999	26	34,279,075	24%
\$2,000,000 or more	<u>10</u>	34,007,637	23%
	<u>404</u>	<u>\$ 145,039,138</u>	100%

Although the Board has no geographic restrictions within the United States on where loans are made, aggregate loans of at least five percent of total balances are located in the following states:

	Number	Principal	Percent of
State	of Loans	Outstanding	Loan Portfolio
California	96	\$ 29,596,876	20%
Georgia	26	22,217,860	15%
Florida	27	12,434,618	9%
Alabama	15	8,849,301	6%
Ohio	_29	7,548,408	5%
	<u>193</u>	\$ 80,647,063	_55%

Recorded investment in impaired loans:

	The Total Recorded	Unpaid Principal		Investment with No
	Investment in the	Balance of the	Related Allowance for	Related Allowance for
2012	Impaired Loans	Impaired Loan	Credit Losses	Credit Loses
Church Loans	\$ 3,695,066	\$ 3,431,988	\$ 2,412,566	\$ 1,282,500

Allowance for credit losses and recorded investment in church loans:

	2012
Allowance for credit losses	
Beginning Balance	\$ 4,708,660
Charge-offs	(64,222)
Recoveries	-
Provision	326,629
Ending Balance	\$ 4,971,067
Ending Balance individually evaluated for impairment	\$ 2,412,566
Ending balance collectively evaluated for impairment	\$ 2,558,501
Credit risk profile based on payment activity:	
Church Loans	2012
Performing	\$140,171,692
Non-performing*	4,867,446
Total	\$145,039,138
* Loans 30 days past due or more, last evaluated as of September 30, 2012.	

Age analysis of past due church loans:

2012	30-59 Days Past Due	60-90 Days Past Due	Greater than 90 Days	Total Past due
Church Loans	\$ 276,526	\$ 28,415	\$ 4,526,505	\$ 4,867,446

Impaired loans:

	Recorded	Unpaid Principal		Avg Recorded	Interest Income
2012	Investment*	Balance	Related Allowance	Investment	Received
Church Loans	\$ 3,695,066	\$ 3,431,988	\$ 2,412,566	\$ 1,847,533	\$ 71,313

^{*} recorded investment is unpaid balance plus accrued and unpaid interest

No loans were on nonaccrual status as of September 30, 2012.

During 2012, the Board restructured a delinquent troubled debt with a principal amount of \$3,430,027 reducing the contractual interest rate and monthly payment for a period of two years. In addition, the Board agreed to waive a portion of the borrower's past due interest if the monthly workout payments were received on time. This modification will cause a minimal reduction in the church loan portfolio yield and interest income received as well as result in a possible charge against the loan loss reserves for the waiver of accrued interest.

6. Property and Equipment, Net

Property and equipment are summarized as follows:

September 30	2012
Land, buildings, and building improvements	\$ 25,075,795
Equipment, furniture and fixtures, and vehicles	4,615,973
Computer equipment	8,078,385
	\$ 37,770,153
Less accumulated depreciation	(21,529,865)
	<u>\$ 16,240,288</u>

Depreciation expense for the nine months ended September 30, 2012 was \$1,709,081 and is reflected in administrative expenses in the consolidated statement of activities.

7. Line of Credit

The Board has a revolving line of credit agreement with a bank whereby it can borrow up to \$10,000,000 bearing interest at LIBOR plus 1.25 percent (1.47%) at September 30, 2012. As of September 30, 2012, no amount was outstanding on this line of credit. The line matures November 25, 2013, and interest only is due monthly. The line of credit has a financial covenant to maintain minimum unrestricted cash and investments of \$50,000,000.

Tompororily

Parmanantly

8 Net Assets

Endowment net asset composition by type of fund:

		remporarny	1 ci manentiy	
September 30, 2012	Unrestricted	Restricted	Restricted	Total
Donor-restricted endowment funds	<u>\$</u>	\$ 899,356	\$ 5,942,820	\$ 6,842,176
Total funds	<u>\$</u>	<u>\$ 899,356</u>	<u>\$ 5,942,820</u>	\$ 6,842,176
Changes in endowment net assets:				
		Temporarily	Permanently	
Nine Months Ended September 30, 2012	Unrestricted	Restricted	Restricted	Total
Net assets, beginning of year	\$ -	\$ 346,695	\$ 5,941,716	\$ 6,288,411
Total investment return	-	888,160	-	888,160
New gifts	-	-	1,104	1,104
Appropriation of endowment assets				
for expenditure		(335,499)		(335,499)
	<u>\$</u>	\$ 899,356	<u>\$ 5,942,820</u>	\$ 6,842,176
Unrestricted net assets are available for the	following purposes:			
September 30				2012
Operating reserves			\$ '	72,448,576
Net equity in property and equipment				16,240,288
Church loans			_14	40,068,071
			\$ 22	28,756,935

Temporarily restricted net assets are available for the following purposes:

September 30	2012
Hunger relief	\$ 689,702
Disaster relief	1,090,837
Contributions receivable from remainder interest trusts	305,594
Scholarships and other	1,857,621
	\$ 3,943,754

Net assets were released from donor restrictions during the year by incurring expenses satisfying the following restricted purposes:

For the Nine Months Ended September 30	2012
Hunger relief	\$ 15,937
Disaster relief	284,581
Scholarships and other	2,267,855
	<u>\$ 2,568,373</u>
Permanently restricted net assets are categorized by the following:	

September 30	2012
Beneficial interests in trusts held by others	\$ 40,246,931
Endowments	5,942,820
	\$ 46.189.751

Permanently restricted net assets are invested in perpetuity, the income from which is expendable to support the general purposes of the Board except for \$1,453,666 which are for specific purposes at September 30, 2012.

9. Income Taxes

The Board is recognized as an organization exempt from federal income tax under Section 501(a) of the Internal Revenue Code as an organization described in Section 501(c)(3), except for taxes on income from activities unrelated to its exempt purpose.

The Board evaluates its uncertain tax positions using the provisions of FASB ASC Topic 740 Income Taxes. The Board follows the criterion that an individual tax position has to meet for some or all of the benefits of that position to be recognized in the Board's financial statements.

The Board has applied this criterion to all tax positions for which the statute of limitations remains open. Tax years open to examination by tax authorities under the statute of limitations include fiscal 2009 through 2012. The Board has a policy to record interest and penalties (if any) related to income tax matters in income tax expense. The Board has determined that its tax positions satisfy the more likely than not criterion and that no provision for income taxes is required at September 30, 2012.

10. Commitments and Contingencies

At September 30, 2012, the Board's Church Finance Ministry has committed to loan approximately \$9,768,500 to twelve churches. These commitments expire at various dates through 2012-2013. In addition, the Board has construction loans and holdbacks with four churches with approximately \$766,120 in undistributed funds. Such commitments are made to accommodate the needs of the qualified churches. The credit risk associated with these commitments is essentially the same as that involved in extending loans to churches and is subject to the Board's normal credit policies and terms. Collateral for the loans will consist of church real estate.

The Board has long-term, non-cancelable operating leases for equipment and services and service contracts at September 30, 2012 with future annual commitments over the next three years. These future commitments are as follows:

For the Nine Months Ended September 30	Commitment
2013	\$ 88,074
2014	51,444
2015	25,722

Rent expense for the nine months ended September 30, 2012 was \$945,364 and is primarily reflected in administrative expenses in the consolidated statement of activities.

In order to provide services and meet the needs in responding to disasters, NAMB entered into several capital lease agreements during 2012 for disaster relief equipment that will expire within the next seven years. These capital leases include the option at the end of the initial lease term to purchase the equipment at the then fair market value.

September 30, 2012	Amounts
Leased property under capital leases	\$ 634,820
Less accumulated amortization	(35,612)
	\$ 599 208

Future minimum lease payments under the capital leases and the present value of the net minimum lease payments as of September 30, 2012, are as follows:

For the Nine Months Ended September 30	Amounts
2013	\$ 105,007
2014	105,007
2015	105,007
2016	105,007
2017	105,007
Thereafter	186,800
Total minimum lease payments	711,835
Less: Amounts representing interest and executory costs	(100,912)
Present value of minimum lease payments	\$ 610,923

The Board is also involved in various legal matters. While the ultimate outcome cannot be determined at this time, it is the Board's opinion that the matters should not have a materially adverse effect on its operations.

11. Employee Benefit Plans

Health Benefit Plan

The Board provides medical and dental benefits under a partially self-funded plan and a reinsurance contract with an insurance company for stop-loss coverage. Medical benefits are provided to all eligible participants (including employees and missionaries) and their dependents. The total medical claims incurred during the nine months ended September 30, 2012 was \$7,940,870. Claims incurred but not reported or paid at year end were estimated to be \$1,013,885 as of September 30, 2012.

A ... - ...42-- . 3 A ... -4-

Retirement Plan

Employees of the Board are covered by defined-contribution retirement plans which are administered by GuideStone Financial Resources of the SBC. Contributions made by the Board during the nine months ended September 30, 2012 were 10% of the employees' base compensation and totaled \$1,047,890.

12. Postretirement Benefits Other Than Pensions

The Board provides health care and other benefits to substantially all retired employees, all retired missionaries, and their eligible dependents. Certain benefits are contributory; other benefits are noncontributory according to guidelines based on age and years of service. The Board accrues the costs of such benefits during the periods employees provide service to the Board.

A summary of changes to the accumulated postretirement benefit obligation is as follows:

For the Nine Months Ended September 30	2012
Accumulated benefit obligation, beginning of period	\$ 97,069,831
Service cost	1,425,188
Interest cost	3,009,444
Actuarial gain	(6,405,900)
Change in discount rate assumption	10,781,601
Benefits paid	(4,088,718)
Accumulated benefit obligation, end of period	<u>\$ 101,791,446</u>

The Board's postretirement benefit plan currently is not funded and is the net obligation recognized in the consolidated statement of financial position. The amount is as follows:

September 30	2012
Unfunded status of plan	\$ (101,791,446)

Components of the accumulated postretirement benefit obligation that have not been recognized as periodic benefit cost include the following:

September 30	2012
Unrecognized actuarial loss	\$ 22,192,133
Unrecognized plan amendment	(10,419,786)
	\$ 11,772,347

Postretirement benefit-related changes other than net periodic postretirement benefit cost recognized in the consolidated statement of activities consist of the following:

For the Nine Months Ended September 30		2012
Amounts recognized during the period:		
Actuarial gain	\$	(6,405,900)
Change in discount rate assumption		10,781,601
Amounts reclassified to net periodic benefit cost:		
Amortization of actuarial loss		(598,690)
Amortization of plan amendment		1,154,334
	<u>\$</u>	4,931,345

Estimated amounts that will be amortized in 2012 from unrecognized plan amendment gain and unrecognized actuarial loss and recognized as components of net periodic benefit cost are as follows:

	Amortized Amounts
Plan amendment	\$ (1,539,112)
Actuarial loss	987,438

Discount rate assumptions:

September 30	2012
Discount rate used to determine net periodic postretirement benefit cost	4.25%
Discount rate used to determine accumulated postretirement benefit	3.50%

The Board assumed a 10.0% health care cost trend rate decreasing to 5.0% by the year 2017 and thereafter to determine the accumulated postretirement benefit obligation.

A one percentage point increase in the assumed health care cost trend rates for each future year would increase the accumulated postretirement benefit obligation at September 30, 2012 by \$14,765,331 and the estimated service and interest components of the 2012 postretirement benefit costs by \$1,272,915.

A one percentage point decrease in the assumed healthcare cost trend rates for each future year would decrease the accumulated postretirement benefit obligation at September 30, 2012 by \$11,606,063 and the estimated service and interest components of the 2012 postretirement benefit costs by \$905,671.

Components of net periodic postretirement benefit cost are as follows:

September 30	2012
Service cost	\$ 1,425,188
Interest cost	3,009,444
Amortization of actuarial loss	598,690
Amortization of plan amendment	(1,154,334)
	\$ 3.878.988

The Board expects to receive a retiree drug subsidy provided by the Medicare Reform Act of 2003. The subsidy amounts expected to be received are based on a 10.0% prescription drug trend rate decreasing to 5.0% by the year 2018 and thereafter and the postretirement health care and other benefits expected to be paid over the next 10 years are as follows:

For the year ended September 30	Benefits	Subsidy
2013	\$ 5,333,281	\$ 651,015
2014	5,437,078	704,970
2015	5,594,127	763,635
2016	5,692,503	815,527
2017	5,801,452	863,737
2018 - 2022	29,314,662	4,912,425

The expected benefits are based on the same assumptions used to measure the benefit obligation and include estimated future employee service. The Board expects to contribute an amount equal to benefits to be paid in 2013.

13. Fair Value of Financial Instruments

The Board provides for additional disclosures for the fair value measurement of financial assets and liabilities. The Board has not recognized any new assets or liabilities at fair value but has established a fair value hierarchy that distinguishes between assumptions based on market data (observable inputs) and the Board's assumptions (unobservable inputs). The hierarchy consists of three broad levels as follows:

- Level 1: Quoted market prices in active markets for identical assets or liabilities.
- Level 2: Inputs other than level 1 that are either directly or indirectly observable.
- Level 3: Unobservable inputs developed using the Board's estimates and assumptions, which reflect those that
 market participants would use.

Investments, Fair Value

Investments whose values are based on quoted market prices in active markets, and are therefore classified withinlevel 1, include active listed equity securities, domestic and international, and certain corporate debt securities. The Board invests in corporate debt securities and has placed certain permanently restricted endowment funds at state Baptist foundations in pooled funds that are classified as level 3. The Board does have the ability to redeem the funds with the investee at NAV per share at measurement date. Investments classified within level 3 have significant unobservable inputs, as the underlying detail of securities is not visible. When observable prices are not available for these securities, the Board uses one or more valuation techniques (e.g., the market approach, the income approach or the cost approach) for which sufficient and reliable data is available. Within level 3, the use of the market approach generally consists of using comparable market transactions, while the use of the income approach generally consists of the net present value of estimated future cash flows, adjusted as appropriate for liquidity, credit, market and/or other risk factors. The inputs used by the Board in estimating the value of level 3 investments include the original transaction price, recent transactions in the same or similar instruments, completed or pending third-party transactions in the underlying investment or comparable issuers, subsequent rounds of financing, recapitalizations and other transactions across the capital structure, offerings in the equity or debt capital markets, and changes in financial ratios or cash flows. Level 3 investments may also be adjusted to reflect illiquidity and/or non-transferability, with the amount of such discount estimated by the Board in the absence of market information.

Church Loans, Net

Church loans are reported in the Board's consolidated statement of financial position at cost less an allowance for estimated uncollectible amounts. Fair value for church loans less an allowance for uncollectible amounts is based on interest rates that NAMB currently charges for similar loans and was \$140,518,157 at September 30, 2012.

Beneficial Interests in Trusts Held by Others

Beneficial interests in trusts held by others classified within level 3 have significant unobservable inputs. Level 3 instruments include beneficial interests in trusts held by others which are permanent, irrevocable trusts held primarily at state Baptist foundations. When observable prices are not available for the assets of these trusts, the Board uses one or more valuation techniques (e.g., the market approach, the income approach or the cost approach) for which sufficient and reliable data is available. Within level 3, the use of the market approach generally consists of using comparable market transactions, while the use of the income approach generally consists of the net present value of estimated future interest in the trusts.

Contributions Receivable from Remainder Interest Trusts

Contributions receivable from remainder interest trusts classified within level 3 have significant unobservable inputs. These level 3 instruments are irrevocable remainder interest trusts which are held primarily at state Baptist foundations that distribute remaining assets to the Board upon the termination of the trust. When observable prices are not available for the assets of these trusts, the Board uses one or more valuation techniques (e.g., the market approach, the income approach or the cost approach) for which sufficient and reliable data is available. Within level 3, the use of the market approach generally consists of using comparable market transactions, while the use of the income approach generally consists of the net present value of estimated future interest in the trusts.

	Fair Value Measurements at September 30, 2012 with:				
	Quoted prices in active markets for identical assets (Level 1)	Significant other observable inputs (Level 2)	Significant unobservable inputs (Level 3)		
Assets:					
Investments	\$ 122,166,796	\$ 9,214,845	\$ 7,912,417		
Church loans	-	140,518,157	-		
Beneficial interests in trusts held by others	-	-	40,246,931		
Contributions receivable remainder interest trusts			305,594		
	<u>\$ 122,166,796</u>	<u>\$ 149,733,002</u>	<u>\$ 48,464,942</u>		
The following table summarizes assets measured at fair value on a recurring basis:					

September 30, 2012	Level 1	Level 2	Level 3	Total
Investments:				
Equities - Domestic	\$ 74,750,922	\$ -	\$ -	\$ 74,750,922
Equities - International	43,563,396	-	-	43,563,396
Corporate debt securities	-	9,349,782	514,988	9,864,770
Government securities	465,218	-	-	465,218
Alternative Investments				
Limited partnership	3,252,323	-	4,817,774	8,070,097
Pooled funds	<u>-</u>		2,579,655	2,579,655
	122,031,859	9,349,782	7,912,417	139,294,058
Split interest agreements:				
Beneficial interests in trusts held by others	-	-	40,246,931	40,246,931
Contributions receivable from remainder				
interest trusts	<u>-</u>		305,594	305,594
Total split interest agreements		_	40,552,525	40,552,525
Total assets at fair value	\$122,031,859	\$ 9,349,782	\$ 48,464,942	\$179,846,583

The Board's investments in cash and money market accounts are classified as Investments in the consolidated statement of financial position and are carried at cost. These investments do not qualify as securities as defined in ASC Topic 320, Investments – Debt and Equity Securities, thus the fair value disclosures required by ASC 820, Fair Value Measurements and Disclosures, are not provided above. Such accounts totaled \$4,060,773 as of September 30, 2012.

The following table summarizes assets measured at fair value on a recurring basis using significant unobservable inputs (Level 3) reconciled to the consolidated statement of financial position amounts with disclosures by major security type:

	Balance as o December 31	,	Re	alized gair		Unrealized	Fees and	D' I	Balance as of September 30,
	2011	Purchases		(losses)		gains (losses)	expenses	Disbursements	2012
Corporate debt securities \$	538,453	\$ 62,456	\$	39,554	\$	3,125	\$ -	\$ (128,600)	\$ 514,988
Limited partnership	5,000,000	-		-		(182,226)	-	-	4,817,774
Pooled funds	1,165,912	2,397,433		9,079	_	105,178	(2)	(1,097,945)	2,579,655
Total	6,704,365	2,459,889		48,633		(73,923)	(2)	(1,226,545)	7,912,417
Beneficial interests									
in trusts held by others 3	37,922,713	303,955		-		2,171,396	-	(151,133)	40,246,931
Contributions receivable									
from remainder									
interest trusts	292,964				_	12,630			305,594
<u>\$</u> 2	14,920,042	\$ 2,763,844	\$	48,633	<u>\$</u>	2,110,103	\$ <u>(2</u>)	<u>\$(1,377,678</u>)	\$48,464,942

The carrying amounts of other financial instruments reported in the consolidated statement of financial position for assets and liabilities approximate their fair value because of the short maturity of these instruments.

Additional information about alternative investments:

				Expected			Redemption
		Unfu	ınded	Liquidation	Redemption	Redemption	Restrictions at
	Fair Value	Comm	itments	Term	Terms	Restrictions	September 30, 2012
Limited partnership	\$ 4,817,774	\$	-	N/A	N/A	None	None
Pooled funds	2,579,655		-	N/A	N/A	None	None

Report of Independent Certified Public Accountants on Supplementary Information

To the Board of Trustees of The North American Mission Board of the Southern Baptist Convention, Inc.:

Our audit was conducted for the purpose of forming an opinion on the consolidated financial statements taken as a whole of **The North American Mission Board of the Southern Baptist Convention, Inc. and Subsidiaries** as of and for the nine months ended September 30, 2012, which are presented in the preceding section of this report. The supplementary information as of and for the nine months ended September 30, 2012, is presented for purposes of additional analysis and is not a required part of the consolidated financial statements. Such information has not been subjected to the auditing procedures applied in the audit of the consolidated financial statements and, accordingly, we express no opinion on it.

Grant Thornton LLP Atlanta, Georgia January 29, 2013

> Revenue Analysis by State For the Nine Months Ended September 30, 2012 (Unaudited)

			• ′	Hunger	Disaster Relief	Other
State	CP	AAEO	Undesignated	Designated	Designated	Designated
Alabama	\$ 3,096,591	\$ 5,668,992	\$ 146,899	\$ 54,315	\$ 7,859	\$ 112,017
Alaska	36,926	88,036	-	159	9,500	10,925
Arizona	140,087	351,840	3,628	3,564	2,018	163,125
Arkansas	1,507,696	1,939,608	57,108	25,681	115	173,224
California	348,393	665,414	19,949	10,244	17,220	286,810
Colorado	91,767	240,052	595	-	1,789	112,030
Dakota	7,435	40,167	800	588	100	1,030
District of Columbia	5,810	4,249	230	1,177	200	1,310
Florida	2,228,519	2,376,687	143,026	23,429	15,297	191,300
Georgia	3,656,614	4,993,796	340,338	73,995	17,192	641,861
Hawaii	63,117	122,308	· -	4,329	1,175	790
Illinois	424,135	783,944	11,627	15,269	3,400	28,945
Indiana	151,825	285,186	4,370	7,375	2,503	149,218
Iowa	17,435	48,185	· -	1,369	-	6,247
Kansas/Nebraska	108,596	295,656	5,077	2,020	388	29,398
Kentucky	1,739,298	2,338,794	126,184	39,945	7,035	142,632
Louisiana	1,357,537	2,095,288	41,393	28,323	3,050	198,013
Maryland/Delaware	314,543	444,639	6,875	12,622	4,440	82,710
Michigan	52,338	132,301	250	2,236	3,875	31,495
Minnesota/Wisconsin	12,351	63,337	33,898	1,008	1,075	31,545
Mississippi	1,989,227	3,479,382	125,313	24,133	10,317	175,180
Missouri	960,412	2,037,349	139,116	35,363	6,971	84,601
Montana	17,497	90,613	, <u>-</u>	968	431	7,028
Nevada	34,889	74,927	10,045	1,515	193	27,988
New England	15,664	78,686	_	2,296	50	83,440
New Mexico	157,227	396,081	37,174	7,387	6,058	83,868
New York	34,954	114,945	2,435	367	787	11,042
North Carolina	1,808,511	5,632,216	117,093	46,990	2,733	372,035
Northwest	118,650	243,970	4,778	4,826	5,357	30,146
Ohio	306,798	425,277	17,414	1,058	2,609	63,793
Oklahoma	1,769,343	1,770,169	130,761	23,744	9,009	297,495
Pennsylvania/S Jersey	35,328	104,015	4,513	1,429	6,656	134,160
South Carolina	2,018,426	3,407,759	76,259	61,391	3,905	128,864
Tennessee	2,565,174	4,150,471	379,363	128,280	8,238	236,713
Texas-BGCT	1,920,152	2,885,330	344,090	3,960	11,900	334,988
Texas-SBTC	2,531,235	3,975,045	379,106	19,451	11,950	335,028
Utah/Idaho	29,686	75,714	50	982	425	23,949
Virginia-BGAV	300,508	1,248,572	76,253	7,799	1,584	36,888
Virginia-SBCV	671,053	1,004,637	72,879	14,429	1,584	36,888
West Virginia	77,762	143,886	, -	4,764	400	9,947
Wyoming	23,613	59,816	89	1,274	670	20,200
Canada	-	83,947	7,035	, · <u>-</u>	-	5,460
Caribbean	822	8,170	60	1,494	_	600
Miscellaneous	846,747	1,601	230,216	98	260	60,760
Total Revenue	\$ 33,594,691	\$ 54,471,057	\$ 3,096,289	\$ 701,646	\$ 190,318	\$ 4,995,686
Received through						
Executive Committee	\$ 33,594,691	\$ 52,654,524	\$ 1,074,838	\$ 662,951	\$ 12,258	\$ 36,117
Received Directly	, ,	1,816,533	2,021,451	38,695	178,060	4,959,569
Total Revenue	\$ 33,594,691	\$ 54,471,057	\$ 3,096,289	\$ 701,646	\$ 190,318	\$ 4,995,686
		, , , , , , , , , , , , , , , , , , , ,			,	, ,

Report of Independent Certified Public Accountants

To the Board of Trustees of The North American Mission Board of the Southern Baptist Convention, Inc.:

We have audited the accompanying consolidated statement of financial position of **The North American Mission Board of the Southern Baptist Convention, Inc.** and subsidiaries (the Board) as of September 30, 2012, and the related consolidated statement of activities and cash flows for the nine months then ended. These consolidated financial statements are the responsibility of the Board's management. Our responsibility is to express an opinion on these consolidated financial statements based on our audit.

We conducted our audit in accordance with accounting standards generally accepted in the United States of America as established by the American Institute of Certified Public Accountants. Those standards require that we plan and perform the audit to obtain reasonable assurance about whether the consolidated financial statements are free of material misstatement. An audit includes consideration of internal control over financial reporting as a basis for designing audit procedures that are appropriate in the circumstances but not for the purpose of expressing an opinion on the effectiveness of the organization's internal control over financial reporting. Accordingly, we express no such opinion. An audit includes examining, on a test basis, evidence supporting the amounts and disclosures in the consolidated financial statements. An audit also includes assessing the accounting principles used and significant estimates made by management, as well as evaluating the overall consolidated financial statement presentation. We believe that our audit provides a reasonable basis for our opinion.

In our opinion, the consolidated financial statements referred to above present fairly, in all material respects, the consolidated financial position of The North American Mission Board of the Southern Baptist Convention, Inc. and subsidiaries as of September 30, 2012, and the consolidated results of their operations and their cash flows for the nine months then ended in conformity with accounting principles generally accepted in the United States of America.

Grant Thornton LLP Atlanta, Georgia January 29, 2013

LIFEWAY CHRISTIAN RESOURCES

Statements of Financial Position

Statements of Financial Position			
		ember 30	
	2012	2011	
Assets			
Current assets:			
Cash and cash equivalents	\$ 1,067,000	\$ 1,251,000	
Cash – temporarily restricted	173,000	740,000	
Accounts receivable, less allowance for doubtful accounts	25 (5(000	20.072.000	
of \$466,000 and \$830,000, respectively	37,676,000	39,873,000	
Inventories	88,283,000	92,536,000	
Prepaid expenses and other current assets Total current assets	10,952,000 138,151,000	11,332,000 145,732,000	
Total cultent assets	130,131,000	143,732,000	
Reserve funds, at fair value:			
Marketable securities:			
Marketable equity securities	50,134,000	46,028,000	
Other marketable securities	14,675,000	15,668,000	
Cash and other liquid investments	<u>6,491,000</u>	1,669,000	
Total reserve funds	71,300,000	63,365,000	
Fixed assets, at cost, net of accumulated depreciation and amortization	167,805,000	175,142,000	
Other noncurrent assets:			
Goodwill	7,450,000	5,679,000	
Other assets	11,473,000	9,440,000	
Total other noncurrent assets	18,923,000	15,119,000	
Total other honeurent assets	\$ 396,179,000	\$ 399,358,000	
	<u>5 570,177,000</u>	<u>\$\pi\$77,550,000</u>	
Liabilities and net assets			
Current liabilities:	0. 20.007.000	e 21.712.000	
Accounts payable	\$ 29,986,000	\$ 31,712,000	
Accrued liabilities Deferred income	18,029,000	20,017,000	
	5,963,000	5,672,000	
Current portion of liabilities for pension and post-retirement benefits other than pension	913,000	553,000	
Current portion of capital lease obligations	191,000	181,000	
Line of credit	171,000	3,685,000	
Total current liabilities	55,082,000	61,820,000	
Capital lease obligations	50,000	241,000	
Liabilities for pension and post-retirement benefits other than pension	242,647,000	203,516,000	
Other long-term liabilities	4,553,000	4,441,000	
Total liabilities	302,332,000	270,018,000	
Net assets:			
Unrestricted	93,674,000	128,600,000	
Temporarily restricted	173,000	740,000	
Total net assets	93,847,000	_129,340,000	
	<u>\$ 396,179,000</u>	<u>\$ 399,358,000</u>	
See accompanying notes.			
Statements of Activities			
	Year Ended	l September 30	
	2012	2011	
Changes in unrestricted net assets:			
Sales	\$ 488,878,000	\$ 468,755,000	
Operating expenses:			
Variable	179,506,000	171,041,000	
Fixed direct production	24,502,000	22,465,000	
Fixed direct operating	303,140,000	280,972,000	
Cooperative work with state boards	2,712,000	2,761,000	
Southern Baptist Convention support	1,106,000	304,000	
	<u>510,966,000</u>	477,543,000	

<u> </u>		
Decrease in unrestricted net assets from operations	(22,088,000)	(8,788,000)
Change in pension prior service cost and net gain or loss	(25,755,000)	(58,975,000)
Other increases (decreases) in unrestricted net assets, net	12,917,000	(378,000)
Decrease in unrestricted net assets	(34,926,000)	(68,141,000)
Changes in temporarily restricted net assets:		
Net assets released from restriction	(568,000)	(162,000)
Net income of the mission program	1,000	10,000
Net income of the capital campaign program		323,000
(Decrease) increase in temporarily restricted net assets	(567,000)	171,000
Decrease in net assets	(35,493,000)	(67,970,000)
Net assets, beginning of year	129,340,000	197,310,000
Net assets, end of year	\$ 93,847,000	\$ 129,340,000
Can annual annual and an		

See accompanying notes.

Statements of Cash Flows

Statements of Cash Flows		
	Year Ended 2012	September 30 2011
Operating activities	2012	2011
Decrease in net assets	\$ (35,493,000)	\$ (67,970,000)
Adjustments to reconcile decrease in net assets to	\$ (55,475,000)	\$ (07,570,000)
net cash provided by operating activities:		
Depreciation and amortization	21,819,000	19,542,000
Net realized (gains), (dividends) and (interest income) from reserve funds	(4,507,000)	(7,213,000)
Net unrealized (gain) loss on reserve funds	(8,476,000)	6,376,000
Net losses on sales and disposals of fixed assets	24,000	27,000
Impairment loss	3,789,000	27,000
Changes in operating assets and liabilities, net of acquisitions:	3,789,000	_
	5.7.000	(171 000)
Cash – temporarily restricted	567,000	(171,000)
Accounts receivable, net	2,303,000	(3,312,000)
Inventories	4,270,000	(4,164,000)
Prepaid expenses and other current assets	563,000	(1,569,000)
Other assets	650,000	4,696,000
Accounts payable	(1,726,000)	2,276,000
Accrued liabilities	(1,988,000)	(5,520,000)
Deferred income	(36,000)	(2,597,000)
Liabilities for pension and post-retirement benefits other than pension	39,491,000	64,981,000
Other long-term liabilities	112,000	590,000
Net cash provided by operating activities	21,362,000	5,972,000
Investing activities		
Additions of fixed assets, net	(14,054,000)	(14,611,000)
Assets acquired in business combinations	(8,676,000)	(9,000,000)
Proceeds from sales of fixed assets, net	2,000	5,000
(Uses for) securities lending, net	=-	(13,428,000)
Sales of investments using securities lending collateral	_	13,241,000
Proceeds from sales of reserve funds, net of expenses	26,849,000	26,816,000
Dividend and interest income from reserve funds	1,345,000	1,799,000
Purchases of reserve funds	(23,146,000)	(20,428,000)
Net cash used in investing activities	(17,680,000)	(15,606,000)
Financing activities		
Borrowings under line of credit	\$ 23,079,000	\$ 49,583,000
Payments under line of credit	(26,764,000)	(45,898,000)
Payments on capital lease obligations	(181,000)	(43,898,000)
Net cash (used in) provided by financing activities	(3,866,000)	3,512,000
Net cash (used in) provided by infancing activities	(3,800,000)	3,312,000
Net decrease in cash and cash equivalents	(184,000)	(6,122,000)
Cash and cash equivalents, beginning of year	1,251,000	7,373,000
Cash and cash equivalents, end of year	<u>\$ 1,067,000</u>	<u>\$ 1,251,000</u>
Supplemental disclosure of cash flow information		
Cash paid during the year for interest	\$ 33,000	\$ 41,000
See accompanying notes.		

See accompanying notes.

Notes to Financial Statements, September 30, 2012

1. Summary of Significant Accounting Policies

Organization

LifeWay Christian Resources of the Southern Baptist Convention (LifeWay) is a publisher, distributor and retailer of Christian books, literature and music and is also a provider of church supplies and other Christian products. LifeWay's corporate office headquarters are in Nashville, Tennessee. Products are sold throughout the United States through 160 stores as well as directly to churches, third-party stores and distributors. Revenues are used to support achievement of LifeWay's mission statement.

Accounts Receivable

A large portion of the business activity of LifeWay is with churches and individuals affiliated with the Southern Baptist Convention.

Allowance for Doubtful Accounts

LifeWay does not require collateral or other security in connection with its trade accounts receivable, and thus evaluates the collectability of accounts receivable based on a combination of factors. In circumstances in which management is aware of a specific customer's inability to meet its financial obligations to LifeWay, a specific allowance is established for the amount considered to be uncollectible. For all other amounts LifeWay recognizes the allowance for bad debts based on historical account write-off experience. If circumstances change, the estimates of the recoverability of amounts due LifeWay could change by a material amount.

Business Combinations

On July 1, 2011, LifeWay acquired certain assets of a digital publishing entity. LifeWay acquired the entity in order to strengthen its position in this sector of the Christian publishing industry. The purchase price was funded through a permanent use of LifeWay's reserve fund assets.

Under the acquisition method of accounting, the purchase price of the acquisition was allocated to the identifiable assets acquired and liabilities assumed based upon their estimated fair values as of July 1, 2011. LifeWay completed the purchase price allocation based upon its estimates of the fair value of assets acquired based upon appraisal information and liabilities assumed at the acquisition date.

On March 1, 2012, LifeWay acquired certain assets of a church consulting entity in order to strengthen its position in this sector of the Christian services industry. On August 15, 2012, LifeWay acquired certain assets and liabilities of a student events entity in order to strengthen its position in this sector of the Christian events industry. The purchase price of both of these transactions was funded through the permanent use of LifeWay's reserve fund assets.

Under the acquisition method of accounting, the purchase prices of the acquisitions were allocated to the identifiable assets acquired and liabilities assumed based upon their estimated fair values as of the dates of closing. LifeWay completed the purchase price allocations based upon its estimates of the fair value of assets acquired based upon appraisal information and liabilities assumed at the acquisition date.

Inventories

Inventories are valued at the lower of cost or market. Cost has historically been determined using direct costing on an average costing method.

Vendor Rebates

LifeWay records vendor rebates when realized. The rebates are recorded as a reduction to inventory purchases, at cost, which has the effect of reducing cost of goods sold when such products are sold.

LifeWay records cooperative advertising dollars received from vendors as a reduction of operating expenses as these dollars represent a reimbursement of costs incurred by LifeWay to sell the vendors' products.

Contributions Receivable

Commitments to provide contributions of funds to LifeWay are recorded as revenue at the time the cash is received. Wording utilized in connection with obtaining support for contributions is such that commitments to give will be considered an intention to give, and thus recorded as revenue on a cash basis.

Marketable Securities

Investments in marketable securities are reported at fair value in the Statements of Financial Position, with related gains and losses included in the Statements of Activities. Included in marketable equity securities of LifeWay are international and domestic corporate stocks and collective trust funds. Other marketable securities consist of mutual funds and hedge funds.

The cost of marketable equity securities and other marketable securities is determined using the specific identification and average cost methods. Market values are based on prices obtained in active markets. LifeWay's investments do not have a significant concentration of credit risk within any industry or specific institution.

Financial Statements: LifeWay Christian Resources

Fixed Assets

Fixed assets are recorded at cost and are depreciated and amortized by the straight-line method over the following useful lives:

Land improvements	5 years
Buildings and improvements	5 to 50 years
Furniture, fixtures and equipment	3 to 10 years
Roadways, sidewalks, utility systems, etc.	5 to 50 years
Automobiles and trucks	3 to 6 years
Leasehold improvements	5 to 10 years
Capitalized computer software development costs	3 to 8 years

The costs of assets and the related accumulated depreciation or amortization are removed from the accounts when such assets have been disposed.

Fixed assets include capitalized computer software development costs, which are comprised of both internal and external costs directly related to the development of the computer software.

Interest costs incurred in the construction or acquisition of fixed assets are capitalized. Interest costs capitalized were approximately \$22,000 and \$41,000 in fiscal years 2012 and 2011, respectively.

Expenditures for maintenance and repairs are charged to expense when incurred. Expenditures for renewals and betterments are capitalized.

Intangible Assets, including Goodwill

Intangible assets with definite lives are amortized on a straight-line basis over their estimated useful lives. Intangible assets with indefinite lives are subjected to an annual impairment assessment. Goodwill represents the excess of cost over the fair value of net assets acquired.

In April 2009, the Financial Accounting Standards Board (FASB) issued guidance which changed the manner in which not-for-profit entities account for goodwill obtained through business combinations. Upon adoption of this guidance, a not-for-profit entity's goodwill must cease to be amortized; instead, it becomes subject to an impairment test at least annually.

Previously recognized goodwill is to be subject to a transitional impairment evaluation as of the beginning of the year of adoption. The impairment evaluation involves comparing the carrying value of the goodwill reporting units to their fair value. If the carrying value of a reporting unit exceeds its fair value, the second step of the goodwill impairment test (calculating the implied fair value of goodwill and comparing that amount to the carrying value of goodwill) is to be performed by the end of the year of adoption.

This guidance became effective for LifeWay on October 1, 2010. As a result of the adoption, LifeWay ceased amortizing its goodwill balances and performed a transitional impairment test as of October 1, 2010. As a result of the transitional impairment test, LifeWay did not incur an impairment charge.

In September 2011, the FASB issued guidance which allows companies to waive the annual comparison of the fair value of a reporting unit to its carrying value in assessing the recoverability of goodwill if, based on qualitative factors, it is not more likely than not that the fair value of a reporting unit is less than its carrying value. LifeWay adopted this guidance for the year ended September 30, 2011. In July 2012, the FASB issued guidance which allows companies to waive the annual comparison of the fair value of indefinite-lived intangible assets to its carrying value if, based on qualitative factors, it is not more likely than not that the fair value of the indefinite-lived intangible assets is less than its carrying value. LifeWay adopted this guidance for the year ended September 30, 2012. Adoption of this guidance did not have a material impact on LifeWay's Statements of Financial Position, Activities, and Cash Flows.

As a result of actual operating results falling below expectations in the digital publishing reporting unit that was acquired in the 2011 fiscal year, an impairment test was performed as of September 30, 2012, that compared the fair value to the carrying value. The fair value was determined primarily using a discounted cash flow method of valuation. As a result of the impairment test, the carrying value of goodwill was reduced by \$2,595,000, the carrying value of indefinite-lived intangible assets was reduced by \$351,000, and the carrying value of definite-lived intangible assets was reduced by \$843,000. These charges are included in the Fixed Direct Operating Expenses in the accompanying Statement of Activities.

During the years ended September 30, 2012 and 2011, respectively, LifeWay recognized \$273,000 and \$33,000 of amortization expense related primarily to non-compete agreements, below market value license agreements and digital content, which is included in the Fixed Direct Operating Expenses in the accompanying Statements of Activities.

The change in the carrying amount of goodwill during the 2012 fiscal year is shown below:

 Balance, September 30, 2011
 \$ 5,679,000

 Additions from 2012 fiscal year asset purchases
 4,366,000

 Impairment loss
 (2,595,000)

 Balance, September 30, 2012
 \$ 7,450,000

The carrying amount of goodwill includes accumulated impairment losses of \$2,595,000 and \$0 at September 30, 2012 and 2011, respectively.

Product Development Costs Capitalization

Over several years, LifeWay capitalized approximately \$6.0 million of costs in connection with the development of the Holman Christian Standard Bible translation and recorded such amounts in other assets in the accompanying Statements of Financial Position. This Bible translation was initially published in April 2004, at which time LifeWay began amortizing such costs over an estimated useful life of seven years. This was fully amortized in fiscal year 2011.

Over several years, LifeWay capitalized approximately \$4.4 million of costs in connection with the development of the Worship Project and recorded such amounts in other assets in the accompanying Statements of Financial Position. The Worship Project was substantially complete in June 2008, at which time LifeWay began amortizing such costs over an estimated useful life of seven years. Accumulated amortization of such costs was approximately \$2.7 million and \$2.1 million as of September 30, 2012 and 2011, respectively.

Impairment of Long-Lived Assets

LifeWay reviews its long-lived assets for impairment when events or circumstances indicate that the assets might be impaired and the undiscounted cash flows estimated to be generated by those assets are less than the carrying amount of these assets

As a result of projected negative operating cash flows in future years, an impairment analysis was conducted for the Glorieta Conference Center in Glorieta, New Mexico as of September 30, 2011. The analysis concluded that there was no impairment at September 30, 2011. In its September 2011 meeting, LifeWay trustees approved a new strategy for Glorieta which would include Glorieta becoming a summer-only facility for student groups, effective November 1, 2011. Additionally, trustees approved pursuing viable options for the disposition of the property including, but not limited to, sales to or alliances with Southern Baptist Convention entities, state conventions and other ministries. Consideration was given to potential changes in the impairment analysis as of September 30, 2012, and it was determined that there was no impairment at September 30, 2012.

Deferred Income

Amounts received for gift cards, publication subscriptions, conference center reservations or other program activities are recorded as deferred income and recognized as income when earned.

LifeWay has determined that sufficient historical gift card activity exists to estimate the amount of gift card breakage, or unredeemed gift cards. Breakage of \$378,000 and \$442,000 were recorded in fiscal years 2012 and 2011, respectively.

Income Taxes

LifeWay is recognized as an organization exempt from Federal income tax under Section 501(a) of the Internal Revenue Code (the Code) as an organization described in Section 501(c)(3) whereby only unrelated business income, as defined by Section 512(a)(1) of the Code, is subject to Federal income tax. Accordingly, no provision for income taxes has been made in the accompanying financial statements.

LifeWay has a small amount of unrelated business income for which it files a Form 990-T with the Internal Revenue Service on an annual basis.

LifeWay evaluates potential uncertain tax positions in accordance with generally accepted accounting principles for income taxes. LifeWay currently has not identified any uncertain tax positions requiring accrual in its financial statements.

Revenue Recognition

Revenue from publishing sales is recognized upon shipment to the customer and revenue from retail sales is recognized at the point of sale. Provision is made for the estimated effect of sales returns where return privileges exist. Returns of products from customers are accepted in accordance with standard industry practice. Revenue for seminars, conferences and other event-based activities is recognized as the activities take place.

LifeWay is required to collect certain taxes from customers on behalf of government agencies and remit these back to the applicable governmental entity on a periodic basis. These taxes are collected from customers at the time of purchase, but are not included in revenue. LifeWay records a liability upon collection from the customer and relieves the liability when payments are remitted to the applicable government agency.

Advertising Costs

LifeWay expenses all advertising costs as incurred. Advertising expense for the years ended September 30, 2012 and 2011, was \$19,209,000 and \$19,751,000, respectively.

Shipping and Handling

Shipping and handling fees billed to customers in the amounts of \$13,289,000 and \$13,037,000 have been included in Sales in the accompanying Statements of Activities for fiscal 2012 and 2011, respectively. The related shipping and handling fees and costs incurred during fiscal 2012 and 2011, in the amounts of \$22,523,000 and \$20,224,000, respectively, are included in Fixed Direct Operating Expenses in the accompanying Statements of Activities.

Fair Value Measurements

Accounting Standards Codification (ASC) 820 defines fair value, establishes a framework for measuring fair value and expands disclosures about fair value measurements. That framework provides a fair value hierarchy that prioritizes the inputs to valuation techniques used to measure fair value. The hierarchy gives the highest priority to unadjusted quoted

prices in active markets for identical assets and liabilities (Level 1) and the lowest priority to unobservable inputs (Level 3). The three levels of the fair value hierarchy under ASC 820 are described below:

Level 1 – Inputs to the valuation methodology are unadjusted quoted prices for identical assets and liabilities in active markets that LifeWay has the ability to access.

Level 2 – Inputs to the valuation methodology include the following:

- · Quoted prices for similar assets and liabilities in active markets
- · Quoted prices for identical or similar assets or liabilities in inactive markets
- · Inputs other than quoted prices that are observable for the asset or liability
- Inputs that are derived principally from or corroborated by observable market data by correlation or other means.

If the asset or liability has a specified (contractual) term, the Level 2 input must be observable for substantially the full term of the asset or liability.

Level 3 – Inputs to the valuation methodology are unobservable and significant to the fair value measurement.

The asset's or liability's fair value measurement level within the fair value hierarchy is based on the lowest level of any input that is significant to the fair value measurement. Our assessment of the significance of a particular input to the fair value measurement in its entirety requires judgment and consideration of factors specific to the asset or liability.

Following is a description of the valuation methodologies used for assets measured at fair value. There have been no changes in the methodologies used at September 30, 2012 and 2011.

Money market funds: These investments are public investment vehicles valued using \$1 for the Net Asset Value (NAV). The NAV is a quoted price in an active market and classified within Level 1 of the valuation hierarchy.

Common stock: These investments are valued at the closing price reported on the active market on which the individual securities are traded and are classified within Level 1 of the valuation hierarchy.

Mutual Funds: These investments are public investment vehicles valued using the NAV provided by the administrator of the fund. The NAV is based on the value of the underlying assets owned by the fund, minus its liabilities, and then divided by the number of shares outstanding. The NAV is a quoted price in an active market and classified within Level 1 of the valuation hierarchy.

Commingled funds and collective trust funds: These investments pool the funds of multiple investors in order to participate in a wider range of investments than normally feasible for most investors and to share the costs and benefits of doing so. LifeWay's investments in commingled funds and collective trust funds do not have any unfunded capital commitments. Further, LifeWay has the ability to redeem shares at the measurement date as long as appropriate notice is given (which can range from 1-30 days). These investments are valued using the NAV provided by the administrators of the funds. The NAV is based on the value of the underlying assets owned by the fund, minus its liabilities, and then divided by the number of shares outstanding. The NAV is classified within Level 2 of the valuation hierarchy because the NAV's unit price is quoted on a private market that is not active.

Hedge funds: These investments undertake a wider range of investment and trading activities in order to hedge some of the risks inherent in the investment market using a variety of methods including short selling and derivatives. LifeWay's investments in hedge funds do not have any unfunded capital commitments. Further, LifeWay has the ability to redeem shares at the measurement date as long as appropriate advance notice is given (which is generally 30 days). These investments are valued using a NAV as determined by the administrator of each fund based on the underlying investments owned by the fund, minus its liabilities and divided by the number of shares outstanding. The NAV is classified within Level 2 of the valuation hierarchy because the NAV's unit price is quoted on a private market that is not active.

The methods described above may produce a fair value calculation that may not be indicative of net realizable value or reflective of future fair values. Furthermore, while LifeWay believes its valuation methods are appropriate and consistent with other market participants, the use of different methodologies or assumptions to determine the fair value of certain financial instruments could result in a different fair value measurement at the reporting date.

Refer to Note 3 for fair value measurement disclosures for LifeWay's reserve funds. Refer to Notes 6 and 7 for fair value measurement disclosures for the plan assets associated with LifeWay's retirement and post-retirement benefit plans.

Management estimates that the carrying amounts of cash and cash equivalents, accounts receivable, accounts payable and accrued liabilities approximate fair value based on their short-term nature.

Cash and Cash Equivalents

LifeWay considers all highly liquid debt instruments, excluding instruments held in reserve funds, with an original maturity when purchased of three months or less to be cash equivalents. Cash received from contributors, which has been designated by the contributor for a specific purpose is included in the accompanying Statements of Financial position as temporarily restricted.

Accounting overdrafts of cash balances in situations when a right of offset does not exist are presented as current liabilities and are included in Accounts payable in the Statements of Financial Position. Overdrafts included in Accounts Payable at September 30, 2012 and 2011 were \$2.4 million and \$4.1 million, respectively.

Classification of Net Assets

The assets, liabilities, net assets and activities of LifeWay are reported in three categories, as follows:

Unrestricted - Expendable amounts utilized primarily for operations, which are not subject to donor imposed restrictions.

Temporarily Restricted – Contributions held which are subject to donor or other external restrictions that can be satisfied either by the passage of time or by donor specified actions. Temporarily restricted net assets at September 30, 2012 and 2011, are composed of funds contributed for specific LifeWay sponsored programs and activities.

Permanently Restricted – Assets for which a donor imposed restriction stipulates that the resource be maintained permanently, but permits LifeWay to use or expend part or all of the income derived from the donated assets. At September 30, 2012 and 2011, LifeWay maintained no permanently restricted net assets.

Use of Estimates

The preparation of financial statements in conformity with accounting principles generally accepted in the U.S. requires management to make estimates and assumptions that affect the reported amounts of assets and liabilities and disclosure of contingent assets and liabilities at the date of the financial statements and the reported amounts of revenues and expenses during the reporting period. Actual results could differ from those estimates.

Reclassifications

Certain prior year amounts have been reclassified to conform to the current period presentation.

Effects of New Accounting Principles

In January 2010, the FASB issued guidance that clarified certain existing fair value disclosure requirements and required a number of additional disclosures. This guidance clarified that disclosures should be presented separately for each "class" of assets and liabilities measured at fair value and provided guidance on how to determine the appropriate classes of assets and liabilities to be presented. This guidance also clarified the requirement for entities to disclose information about both the valuation techniques and inputs used in estimating Level 2 and Level 3 fair value measurements. In addition, this guidance introduced new requirements to disclose the amounts (on a gross basis) and reasons for any significant transfers between Levels 1, 2 and 3 of the fair value hierarchy and present information regarding the purchases, sales, issuances and settlements of Level 3 assets and liabilities on a gross basis. LifeWay adopted this guidance on October 1, 2010. Adoption of this guidance did not have a material impact on LifeWay's Statements of Financial Position, Activities, and Cash Flows.

2 Inventories

Inventories at September 30, 2012 and 2011, consist of the following:

	2012	2011
Publishing	\$27,741,000	\$25,967,000
Christian stores division merchandise	60,410,000	66,398,000
Conference center merchandise and supplies	132,000	171,000
	\$88,283,000	\$92,536,000

2012

2011

3. Reserve Funds

LifeWay's reserve funds consist of investments internally restricted by LifeWay's Trustees and may not be utilized by management without Trustees' approval. The maximum amount of short-term borrowings for operations, as provided by the Trustees, from LifeWay's reserve funds or outside sources is calculated as ten percent of the net assets of LifeWay, excluding any pension liability, for the preceding fiscal year.

Investment securities held in reserve funds at September 30, 2012 and 2011, are summarized as follows:

		2012	20	11
	Market Value	Cost	Market Value	Cost
Cash in savings accounts and				
other liquid investments	\$ 6,491,000	\$ 6,491,000	\$ 1,669,000	\$ 1,669,000
Marketable equity securities	50,134,000	36,594,000	46,028,000	40,145,000
Other marketable securities	14,675,000	13,386,000	15,668,000	15,198,000
	<u>\$ 71,300,000</u>	<u>\$ 56,471,000</u>	\$ 63,365,000	\$ 57,012,000

The total return on reserve fund investments is retained and reinvested within the reserve funds and is included in Other increases (decreases) in unrestricted net assets, net, in the accompanying Statements of Activities (see Note 9). The following schedule summarizes the total return on investments.

	2012	2011
Unrealized gain (loss), net	\$ 8,476,000	\$ (6,376,000)
Realized gain, net	3,162,000	5,414,000
Dividend and interest income	1,345,000	1,799,000
Total return on investments	<u>\$ 12,983,000</u>	<u>\$ 837,000</u>

Investment-related expenses, which are included within Realized gains, net above, were \$473,000 and \$488,000, respectively, for the years ended September 30, 2012 and 2011.

A detail of LifeWay's reserve funds at September 30, 2012 and 2011, as internally restricted by LifeWay's Trustees, is as follows:

	2012	2011
Contingency	\$ 55,971,000	\$ 56,512,000
Casualty insurance	500,000	500,000
Unrealized investment gains	14,829,000	6,353,000
	\$ 71,300,000	\$ 63,365,000

The following table summarizes LifeWay's reserve funds measured at fair value on a recurring basis as of September 30, 2012, aggregated by the level in the fair value hierarchy within which those measurements fall:

	Assets at Fair Value			
	Level 1	Level 2	Level 3	Total
Marketable equity securities				
Common stock				
Domestic	\$ 37,080,000	s –	\$ -	\$ 37,080,000
Foreign	2,067,000			2,067,000
Total common stock	39,147,000	_	_	39,147,000
Mutual funds:				
Loomis Sayles Bond I	567,000	_	_	567,000
PIMCO All Asset I	1,057,000	_	_	1,057,000
PIMCO Low Duration I	1,053,000	_	_	1,053,000
PIMCO Total Return I	11,408,000	_	_	11,408,000
Gateway Y	100,000	_	_	100,000
MainStay Marketfield	246,000	_	_	246,000
Wasatch Long/Short	244,000	_	_	244,000
Northern Trust Global Investments				
Institutional Government Fund	6,491,000			6,491,000
Total mutual funds	21,166,000			21,166,000
Collective trust fund - Invesco				
International Equity Fund	_	10,987,000		10,987,000
Total investments at fair value	\$ 60,313,000	\$ 10,987,000	<u>s </u>	\$ 71,300,000

The following table summarizes the LifeWay's reserve funds measured at fair value on a recurring basis as of September 30, 2011, aggregated by the level in the fair value hierarchy within which those measurements fall:

	Assets at Fair Value			
	Level 1	Level 2	Level 3	Total
Marketable equity securities				
Common stock:				
Domestic	\$ 33,881,000	\$ -	\$ -	\$ 33,881,000
Foreign	2,190,000			2,190,000
Total common stock	_36,071,000			_36,071,000
Mutual funds:				
Loomis Sayles Bond I	526,000	=	_	526,000
PIMCO Low Duration I	1,015,000	-	-	1,015,000
PIMCO Total Return I	13,143,000	=	-	13,143,000
Hussman Strategic Alternatives	984,000	=	-	984,000
Northern Trust Global Investments				
Institutional Government Fund	1,669,000			1,669,000
Total mutual funds	7,337,000	=	=	_17,337,000
Collective trust fund - Invesco				
International Equity Fund		9,957,000		9,957,000
Total investments at fair value	<u>\$ 53,408,000</u>	<u>\$ 9,957,000</u>	<u>\$</u>	<u>\$ 63,365,000</u>

4. Fixed Assets

A summary of fixed assets at September 30, 2012 and 2011 is as follows:

	2012	2011
Land and land improvements	\$ 12,038,000	\$ 11,902,000
Buildings and improvements	172,561,000	173,074,000
Furniture, fixtures and equipment	75,902,000	70,762,000
Roadways, sidewalks, utility systems, etc.	2,567,000	2,237,000
Automobiles and trucks	1,532,000	1,480,000
Leasehold improvements	42,747,000	40,500,000
Capitalized computer software development costs	45,626,000	45,984,000
Construction in progress	<u>2,453,000</u>	1,716,000
	355,426,000	347,655,000
Less accumulated depreciation and amortization	<u>(187,621,000</u>)	(172,513,000)
	<u>\$167,805,000</u>	<u>\$175,142,000</u>

Depreciation and amortization expense on fixed assets for fiscal 2012 and 2011 was \$21,546,000 and \$19,457,000, respectively.

Unamortized computer software costs at September 30, 2012 and 2011, respectively, were \$16,920,000 and \$17,588,000. During the years ended September 30, 2012 and 2011, respectively, \$5,214,000 and \$4,211,000 of amortization expense related to capitalized computer software costs was included in Fixed Direct Operating Expenses in the accompanying Statements of Activities.

5. Other Assets

A summary of other assets at September 30, 2012 and 2011 is as follows:

	2012	2011
Customer relationships, net	\$ 2,636,000	\$ -
Digital content, net	2,025,000	2,486,000
Worship project, net	1,675,000	2,302,000
Trade names and trademarks	2,597,000	1,700,000
SERP trust fund	1,844,000	1,798,000
Other, net	696,000	1,154,000
	\$ 11,473,000	\$ 9,440,000

6. Pension Plan

LifeWay has a defined benefit pension plan covering substantially all of its employees. Normal retirement age is 65 for employees who have attained age 40 as of September 30, 1993. For all others, normal retirement age is social security retirement age. Earlier retirement for employees having at least 10 years of credited service is permitted at reduced benefits. Benefits are based on years of service and average salary, as defined, prior to retirement. The Projected Unit Credit Actuarial Cost Method is used to determine net periodic pension cost and to estimate pension benefit obligations.

During 2010, LifeWay amended the plan to close the plan to new participants effective September 1, 2010.

Plan assets are stated at fair value and consist primarily of corporate equity and debt securities, U.S. government bonds and other collective investments. GuideStone Financial Resources of the Southern Baptist Convention (GuideStone), a related party, prepares the actuarial reports for LifeWay.

A reconciliation of the unfunded status of the plan at September 30, 2012 and 2011 (measurement date of September 30, 2012 and 2011, respectively), along with other significant plan information, is as follows:

	2012	2011
Projected benefit obligation	\$ 512,543,000	\$ 447,126,000
Fair value of plan assets	296,382,000	265,709,000
Unfunded status	<u>\$ (216,161,000)</u>	<u>\$(181,417,000</u>)
Accumulated benefit obligation	\$ 475,534,000	\$ 416,444,000
Pension liability recognized in the Statements of Financial		
Position (all non-current)	<u>\$ 216,161,000</u>	<u>\$ 181,417,000</u>
Employer contribution	\$ 9,000,000	\$ 8,688,000
Benefits paid	<u>\$ 22,277,000</u>	\$ 21,562,000
The actuarial assumptions used to determine benefit obligations for the plan were	as follows:	

	2012	2011
Discount rate	3.62%	4.45%
Salary scale:		
Base pay	3.25%	3.25%
Variable pay	9.50% of base	9.50% of base
Weighted average remaining service –		
active participants	8.5 years	8.7 years

The following amounts at year-end have not yet been recognized in the net periodic cost, and are recognized as a reduction to unrestricted net assets:

Financial Statements: LifeWay Christian Resources

	2012	2011
Actuarial losses	\$ 286,934,000	\$ 265,012,000
Prior service credit	(634,000)	(1,186,000)
Total	\$ 286,300,000	\$ 263,826,000

Net periodic pension expense is included as a component of Fixed Direct Operating Expenses in the accompanying Statements of Activities. During fiscal 2012 and 2011, net periodic pension expense was as follows:

	_	2012		2011
Service cost	\$	8,363,000	\$	8,278,000
Interest cost		19,777,000		19,781,000
Expected return on plan assets		(25,629,000)		(26,289,000)
Loss to the extent recognized		19,311,000		13,722,000
Amortization of unrecognized prior service credit	_	(551,000)	_	(551,000)
	\$	21,271,000	\$	14.941.000

The actuarial assumptions used to calculate net periodic pension expense for the plan were as follows:

	2012	2011
Discount rate	4.45%	4.91%
Salary scale:		
Total salary	_	4.00%
Base salary	3.25%	-
Variable pay	9.5% of base	_
Expected return on assets	8.35%	8.37%
Weighted average remaining service – active participants	8.7 years	9.5 years

Changes in the plan's obligations and assets caused the following changes in unrestricted net assets during the year:

Amortization of prior service credit	\$ 551,000
Amortization of loss	19,311,000
Net actuarial loss during the year	(41,234,000)

The prior service cost and unrecognized loss included in unrestricted net assets and expected to be recognized in net periodic pension cost during 2013 are \$551,000 and \$26,138,000, respectively.

The allocation of each major category of plan assets as of September 30, 2012 and 2011, along with the target percentages and approved ranges, is as follows:

Asset Class	2012	2011	Target	Approved Ranges
Domestic equity	39.8%	41.8%	40%	30–50%
International equity	13.4	12.6	15	5-25
Fixed income	35.4	35.7	30	20-40
Alternatives	4.5	6.3	10	0-20
Cash	6.9	3.6	5	0-10
	<u>100.0%</u>	<u>100.0%</u>	<u>100%</u>	

The plan assets are managed under the direction of a Trustee investment committee. This committee has established an investment policy which is used as a guide in the implementation of investment strategies, risk management, performance expectations, and operational guidelines. The operational guidelines of the investment policy address specifically such items as quality standards, maturity standards, diversification standards, liquidity standards, proxy voting, prohibited categories, special permitted categories, portfolio turnover, manager reporting and notifications. Any deviation from these guidelines must be approved by the investment committee as an exception.

The overall expected long-term rate-of-return-on-assets assumption is determined through an analysis of actual historical returns, future market expectations, asset allocation, and current manager mandates. A reasonableness check against other plans and recent literature is also made to determine if any further adjustment should be considered.

In order to determine an appropriate discount rate to use for the pension liability, LifeWay's actuaries projected the expected liability cash flows for each year in the future based on the current plan population, and applied the spot rates from the Citigroup Pension Discount Curve to determine the single equivalent discount rate.

LifeWay has discretion as to annual funding and has budgeted a contribution to the defined benefit pension plan for the 2013 fiscal year of \$9,000,000.

The estimated future benefits payable for the next five years and for the following five years in aggregate are as follows:

2013	\$ 22,724,000
2014	23,598,000
2015	24,404,000
2016	25,147,000
2017	25,918,000
2018-2022	140.434.000

The following table summarizes the plan assets measured at fair value on a recurring basis as of September 30, 2012, aggregated by the level in the fair value hierarchy within which those measurements fall:

	Assets at Fair Value							
		Level 1		Level 2		Level 3		Total
Cash	\$	28,000	\$	_	\$	_	\$	28,000
Money Market Fund		_		_		_		_
Common stock: Domestic Foreign	_	103,398,000 22,614,000	_	_ 	_	_ 		03,398,000 22,614,000
Total common stock	-	<u>126,012,000</u>	_		_		_1	<u>26,012,000</u>
Mutual funds: Standard & Poor's Midcap Index Fund S&P 500 SPDR TR (SPY) Vanguard Real Estate Investment Trust Fund		- -		- -		- -		- -
Sit Closed-End Bond Fund		10,440,000				_		10,440,000
PIMCO Low Duration Institutional Bond Fund	1	7,039,000		_		_		7,039,000
PIMCO Total Return Institutional Bond Fund		9,649,000		_		_		9,649,000
PIMCO Unconstrained Institutional Bond Fund	d	3,743,000		_		_		3,743,000
Metropolitan West Total Return Bond I Fund	-	9,801,000		_		_		9,801,000
GMO Global Bond III Fund		16,460,000		_		_		16,460,000
Sit US Govt Secs Fund		1,053,000				<u>_</u>		1,053,000
Total mutual funds		58,185,000						58,185,000
Commingled Fund – Western Asset US Core Plus, LLC	_	_	-	28,883,000		_		28,883,000
Collective trust funds: Wellington International Research Equity Collective Investment Fund Northern Trust Global Investments Collective Government Short-Term		-	1	22,720,000		-		22,720,000
Investment Fund Brandywine Global Opportunistic		_	;	32,099,000		-		32,099,000
Fixed Income Fund		_		16,503,000		_		16,503,000
Total collective trust funds	-			71.322.000	_			71,322,000
Hedge funds: Jetstream Global Offshore Fund, Ltd. Rinehart International Equity Fund, LP Composite Alternatives Fund Total hedge funds Total	_	- - - - 184,225,000		6,799,000 5,153,000 11,952,000 12,157,000		- - - -	_	6,799,000 5,153,000 11,952,000 96,382,000
10111	Ψ	10-1922-29000	<u> </u>	12,137,000	9		<u> </u>	<u> </u>

The following table summarizes the plan assets measured at fair value on a recurring basis as of September 30, 2011, aggregated by the level in the fair value hierarchy within which those measurements fall:

	Assets at Fair Value							
		Level 1		Level 2		Level 3		Total
Cash	\$	32,000	\$	_	\$	_	\$	32,000
Money Market Fund		2,503,000		_		-		2,503,000
Common stock:								
Domestic	9	94,447,000		_		_		94,447,000
Foreign	1	9,796,000	_		_		_	19,796,000
Total common stock	_11	4,243,000	_		_		_1	14,243,000
Mutual funds:								
Standard & Poor's Midcap Index Fund		1,599,000		-		-		1,599,000
Vanguard Real Estate Investment Trust Fund		455,000		_		_		455,000
PIMCO Low Duration Institutional Bond Fund	l	7,588,000		_		_		7,588,000
PIMCO Total Return Institutional Bond Fund	1	4,618,000		-		_		14,618,000
PIMCO Unconstrained Institutional Bond Fund	1	3,435,000		_		_		3,435,000
Metropolitan West Total Return Bond I Fund	1	1,835,000		_		_		11,835,000
GMO Global Bond III Fund	1	5,223,000		_		_		15,223,000
Sit US Govt Secs Fund		1,026,000					_	1,026,000
Total mutual funds	5	55,779,000			_		_	55,779,000

Commingled Fund – Western Asset US Core Plus, LLC	\$	_	\$ 26,545,000	\$ -	\$ 26,545,000
Collective trust funds:					
Wellington International Research					
Equity Collective Investment Fund		-	19,681,000	_	19,681,000
Northern Trust Global Investments					
Collective Government Short-Term					
Investment Fund		_	15,551,000	_	15,551,000
Brandywine Global Opportunistic			44.600.000		44.000.000
Fixed Income Fund	-		14,688,000	 	14,688,000
Total collective trust funds			49,920,000	 	<u>49,920,000</u>
Hedge funds:					
Jetstream Global Offshore Fund, Ltd.		_	11,377,000	_	11,377,000
Rinehart International Equity Fund, LP			5,310,000	 	5,310,000
Total hedge funds			16,687,000	 	16,687,000
Total	<u>\$ 172,55</u>	<u> 7,000</u>	<u>\$ 93,152,000</u>	\$ 	<u>\$ 265,709,000</u>

7. Postretirement and Other Benefits

LifeWay provides certain health care and life insurance benefits for retired employees. The Defined Post-Retirement Medical Plan, Life Insurance Benefits Plan and Medicare Supplemental Benefits Plan specify the plan provisions, benefits and eligibility. Substantially all of LifeWay's employees may become eligible for those benefits if they reach normal retirement age while working for LifeWay. LifeWay established a separate legal trust in the form of a Voluntary Employee Beneficiary Association (VEBA) to administer the assets and liabilities related to these post-retirement benefits. Any income earned on the assets of the trust is retained in the trust to reduce LifeWay contributions.

GuideStone, a related party, prepares the actuarial reports for LifeWay.

During fiscal 2010, significant changes were made to these plans which effectively fixed the benefits provided to those older than 65 years old. The changes were communicated to plan participants and became effective on January 1, 2011.

A reconciliation of the combined unfunded status of the plans as of September 30, 2012 and 2011 (measurement date of September 30, 2012 and 2011, respectively), along with other significant plan information, is as follows:

	2012	2011
Benefit obligation	\$ 61,211,000	\$ 53,425,000
Fair value of plan assets	38,701,000	34,506,000
Unfunded status	<u>\$(22,510,000)</u>	<u>\$(18,919,000</u>)
Postretirement benefit liability recognized in the Statements of Financial Position (all non-current)	<u>\$ 22,510,000</u>	\$ 18,919,000
Employer contribution	<u>s – </u>	<u>s – </u>
Gross benefits paid	\$ 2,283,000	\$ 2,131,000
Subsidy receipts		(308,000)
Net benefits paid	<u>\$ 2,283,000</u>	\$ 1,823,000

The actuarial assumptions used to determine benefit obligations for the plan were as follows:

	2012	2011
Discount rate	3.49%	4.35%
Salary scale:		
Base salary	3.25%	3.25%
Variable pay	9.50% of base	9.50% of base

For measurement purposes, an 8.0% annual rate of increase in the per capita cost of covered health care benefits was assumed at September 30, 2012; the rate was assumed to decrease gradually to 5.0% for 2019 and remain at that level thereafter. The health care cost trend rate assumption has a significant effect on the amounts reported. To illustrate, increasing the assumed health care cost trend rates by 1 percentage point would increase the accumulated postretirement benefit obligation as of September 30, 2012, by \$1,683,000 and the aggregate of the service and interest cost components of net periodic postretirement benefits cost for the year beginning October 1, 2011, by \$161,000. Decreasing the assumed health care cost trend rates by 1 percentage point would decrease the accumulated postretirement benefit obligation as of September 30, 2012, by \$1,470,000 and the aggregate of the service and interest cost components of net periodic postretirement benefits cost for the year beginning October 1, 2011, by \$139,000.

The following amounts have not yet been recognized in the net periodic cost, and are recognized as a reduction to unrestricted net assets:

	2012	2011
Actuarial losses	\$ 37,152,000	\$ 35,854,000
Prior service credit	<u>(6,422,000)</u>	_(7,492,000)
Total	<u>\$ 30,730,000</u>	\$ 28,362,000

Net periodic postretirement benefits cost is included as a component of Fixed Direct Operating Expenses in the accompanying Statements of Activities. During fiscal 2012 and 2011, net periodic postretirement benefits cost was as follows:

	2012	2011
Service cost	\$ 1,186,000	\$ 1,117,000
Interest cost	2,298,000	2,255,000
Expected return on plan assets	(3,261,000)	(3,407,000)
Amortization of unrecognized prior service cost	(1,070,000)	(1,070,000)
Gain or loss to the extent recognized	2,071,000	1,564,000
	\$ 1,224,000	\$ 459,000

Changes in the plan's obligations and assets caused the following changes in unrestricted net assets during the year:

Amortization of loss	\$ (2,071,000)
Net actuarial loss during the year	3,369,000
Amortization of prior service credit	1,070,000

The prior service cost and unrecognized loss included in unrestricted net assets and expected to be recognized in net periodic postretirement benefit cost during 2013 are (\$1,070,000) and \$2,372,000 respectively.

The allocation of each major category of plan assets as of September 30, 2012 and 2011, along with the target percentages and allowable ranges, is as follows:

Asset Class	2012	2011	Target	Approved Ranges
Domestic equity	51.6%	49.3%	45%	35–55%
International equity	11.6	11.8	15	5-25
Fixed income	29.4	29.6	25	15-35
Alternatives	3.9	3.3	10	0-20
Cash	3.5	6.0	5	0-10
	100.0%	100.0%	100%	

The plan assets are managed under the direction of a Trustee investment committee. The investment policies and strategies and the basis for determining the long-term rate of return on assets and the discount rate are the same as those used for the pension plan.

There are no estimated employer contributions to the plans for the 2013 fiscal year.

The estimated future benefits payable for the next five years and for the following five years in aggregate are as follows:

2013	\$ 3,705,000
2014	3,315,000
2015	3,336,000
2016	3,464,000
2017	3,513,000
2018-2022	18,484,000

The following table summarizes the plan assets measured at fair value on a recurring basis as of September 30, 2012, aggregated by the level in the fair value hierarchy within which those measurements fall:

	Assets at Fair Value			
	Level 1	Level 2	Level 3	Total
Common Stock				
Domestic	\$ 18,642,000	\$ -	\$ -	\$ 18,642,000
Foreign	826,000			826,000
Total common stock	19,468,000			19,468,000
Mutual funds: PIMCO Total Return Institutional Bond Fund Northern Trust Global Investments	11,370,000	-	-	11,370,000
Institutional Government Fund	1,847,000	_	_	1,847,000
Total mutual funds	13,217,000			13,217,000
Collective Trust Funds Invesco International Equity Fund	_	4,489,000	-	4,489,000
Hedge Fund – Rinehart International Equity Fund, LP Total	<u> </u>	1,527,000 \$ 6,016,000	<u> </u>	1,527,000 \$ 38,701,000

2011

The following table summarizes the plan assets measured at fair value on a recurring basis as of September 30, 2011, aggregated by the level in the fair value hierarchy within which those measurements fall:

		Assets at	Fair Value	
	Level 1	Level 2	Level 3	Total
Common Stock				
Domestic	\$ 15,450,000	\$ -	\$ -	\$ 15,450,000
Foreign	1,254,000	_		1,254,000
Total Common Stock	16,704,000			16,704,000
Mutual Funds				
PIMCO Total Return Institutional Bond Fund Northern Trust Global Investments	10,197,000	-	-	10,197,000
Institutional Government Fund	2,393,000			2,393,000
Total Mutual Funds	12,590,000			12,590,000
Collective Trust Funds		4,069,000		4.060.000
Invesco International Equity Fund	_	4,069,000	_	4,069,000
Hedge Fund - Rinehart International				
Equity Fund, LP	=	1,143,000		1,143,000
Total	\$ 29,294,000	\$ 5,212,000	<u>s – </u>	<u>\$ 34,506,000</u>

In addition to the post retirement benefits discussed above, LifeWay also provides supplemental retirement benefits to certain current and former executives of LifeWay, whose benefits were limited under LifeWay's pension plan. Effective January 1, 2009, LifeWay amended its original Supplemental Executive Retirement Plan (SERP) to eliminate all current and future active participants from the plan. Simultaneously, LifeWay established a replacement supplemental plan, the 457(f) Make-Whole Retirement Plan (MWRP), to provide benefits to the current and future group of LifeWay executives whose benefits are limited under LifeWay's pension plan and who were eliminated from the SERP plan.

A reconciliation of the combined unfunded status of the SERP and MWRP as of September 30, 2012 and 2011 (measurement dates of September 30, 2012 and 2011, respectively), along with other significant plan information, is as follows:

	2012	2011
Projected benefit obligation of SERP	\$ 2,200,000	\$ 2,095,000
Projected benefit obligation of MWRP	2,689,000	1,638,000
Unfunded status	<u>\$ (4,889,000)</u>	<u>\$ (3,733,000)</u>
Accumulated benefit obligation	\$ 4,266,000	\$ 3,427,000
Pension liability recognized in the Statements		
of Financial Position (current)	<u>\$ 914,000</u>	\$ 553,000
Pension liability recognized in the Statements		
of Financial Position (non-current)	<u>\$ 3,975,000</u>	\$3,180,000
Employer contribution	<u>s – </u>	\$
Benefits paid	\$ 557,000	\$ 1,240,000

The actuarial assumptions used to determine benefit obligations for the plan were as follows:

	2012	2011
SERP discount rate	2.98%	3.97%
MWRP discount rate	1.68%	2.97%
Salary scale:		
Base salary	3.25%	3.25%
Variable Pay	% of base	9.50% of base
	for each	
	participant	

The following amounts have not yet been recognized in the net periodic cost, and are recognized as a reduction to unrestricted net assets:

	2012	2011
Actuarial losses	\$ 1,726,000	\$ 368,000
Prior service cost	1,589,000	1,840,000
Total	<u>\$ 3,315,000</u>	\$ 2,208,000

During fiscal 2012 and 2011, net periodic postretirement costs were as follows:

	2012	2011
Service cost	\$ 173,000	\$ 160,000
Interest cost	137,000	154,000
Amortization of unrecognized prior service cost	250,000	250,000
Actuarial loss to the extent recognized	<u>45,000</u>	(15,000)
	<u>\$ 605,000</u>	<u>\$ 549,000</u>

Changes in the plan's obligations and assets caused the following changes in unrestricted net assets during the year:

Amortization of prior service cost
Amortization of loss
45,000
Net actuarial loss during the year
1,403,000

The prior service cost and unrecognized loss included in unrestricted net assets and expected to be recognized in net periodic pension cost during 2013 are \$250,000 and \$111,000 respectively.

During fiscal year 2005, LifeWay established a Rabbi Trust and transferred assets to the Rabbi Trust that LifeWay has designated to fund payments to participants in the SERP. The Rabbi Trust held assets totaling \$1,844,000 and \$1,799,000 as of September 30, 2012 and 2011, respectively. These assets are included in other assets in the Statements of Financial Position.

The following table summarizes the plan assets measured at fair value on a recurring basis as of September 30, 2012, aggregated by the level in the fair value hierarchy within which those measurements fall:

		Assets at	t Fair Value	
	Level 1	Level 2	Level 3	Total
Mutual funds – equities:				
Domestic	\$ 661,000	s –	\$ -	\$ 661,000
Foreign	333,000			333,000
Total mutual funds – equities	994,000			994,000
Mutual funds – bonds:				
Domestic	566,000	_	_	566,000
Foreign	62,000			62,000
Total mutual funds – bonds	628,000			628,000
Mutual funds – other:				
Money market	60,000	_	_	60,000
Alternatives	162,000			162,000
Total mutual funds - other	222,000			222,000
Total	<u>\$ 1,844,000</u>	<u>s – </u>	<u>s – </u>	<u>\$ 1,844,000</u>

The following table summarizes the plan assets measured at fair value on a recurring basis as of September 30, 2011, aggregated by the level in the fair value hierarchy within which those measurements fall:

		Assets at	Fair Value	
	Level 1	Level 2	Level 3	Total
Mutual Funds – Equities				
Domestic	\$ 555,000	\$ -	\$ -	\$ 555,000
Foreign	345,000			345,000
Total Mutual Funds – Equities	900,000		=	900,000
Mutual Funds – Bonds				
Domestic	517,000	_	_	517,000
Foreign	53,000			53,000
Total Mutual Funds – Bonds	570,000			570,000
Mutual Funds - Other				
Money Market	159,000	-	=.	159,000
Alternatives	170,000	=		170,000
Total Mutual Funds - Other	329,000			329,000
Total	\$ 1,799,000	<u>\$</u>	<u>\$</u>	\$ 1,799,000

The estimated future benefits payable for the next five years and for the following five years in aggregate are as follows:

2013	\$ 913,000
2014	381,000
2015	505,000
2016	826,000
2017	711,000
2018-2022	2,664,000

LifeWay has a voluntary contribution 401(k) savings plan for all eligible employees, as defined under the plan. Participating employees can contribute up to 100% of their annual earnings subject to certain limitations as defined in the plan and by law, with LifeWay matching a portion of employee contributions not in excess of 6% of the employees' annual earnings. For 2012 and 2011, LifeWay's expense related to the plan was \$2,639,000 and \$2,372,000, respectively.

8. Loans Payable

LifeWay maintains an unsecured revolving line of credit agreement with Bank of America, N.A. On April 19, 2010, the line of credit was extended to April 15, 2011 with the borrowing capacity varying throughout the year based on a schedule provided in the agreement. The interest rate was amended to be (BBA) LIBOR Adjusted Periodically Rate plus 0.85 percentage points. Under the amended revolving line of credit agreement, the borrowing capacity may be increased by up to \$5,000,000 when certain conditions are met. The amended agreement includes an Unused Fee for the difference between the Facility Commitment and the amount of credit actually used. Subsequently, the line of credit was extended to July 1, 2011 with no changes made to the borrowing capacity. An amended and restated loan agreement was signed on July 1, 2011 and effective until June 30, 2012. The borrowing capacity varies throughout the year based on a schedule provided in the agreement (\$5,000,000 at September 30, 2011, with a letters of credit sublimit of \$4,000,000). The interest rate is (BBA) LIBOR Daily Floating Rate plus 0.85 percentage points. Under the amended revolving line of credit agreement, the borrowing capacity may be increased by \$5,000,000 when certain conditions were met. The amended agreement includes an Unused Fee for the difference between the Facility Commitment and the amount of credit actually used. On June 11, 2012, the line of credit was extended to June 30, 2013 with no changes to the interest rate. The borrowing capacity varies throughout the year based on a schedule provided in the agreement (\$15,000,000 at September 30, 2012, with a letters of credit sublimit of \$5,000,000). At September 30, 2012, no amounts were outstanding under this line of credit. At September 30, 2011, \$3,685,000 was outstanding under this line of credit. In addition, there were \$1,653,000 and \$1,304,000 of letters of credit outstanding at September 30, 2012 and 2011, respectively.

Under the revolving line of credit the average amount of outstanding borrowings during fiscal years 2012 and 2011 was \$717,905 and \$509,000, respectively, and the maximum borrowings at any point during the years were \$9,115,000 and \$5,508,000 which occurred on October 18, 2011 and December 3, 2010, respectively. Only one draw was made on the revolving line of credit between December 12, 2011 and September 30, 2012.

9. Other Increases (Decreases) in Unrestricted Net Assets

Other increases (decreases) in unrestricted net assets for the fiscal years ended September 30, 2012 and 2011, are comprised of the following:

		2011
Total return on investments (Note 3)	\$ 12,947,000	\$ 1,024,000
Interest income, interest expense and bank fees, net	(453,000)	(472,000)
Other, net	423,000	(930,000)
	\$ 12,917,000	\$ (378,000)

10. Rental Expense and Lease Commitments

LifeWay leases certain computer equipment that is accounted for as capital leases. The gross amount of equipment recorded under capital leases at September 30, 2012 and 2011, was \$877,000 and \$877,000, respectively. Accumulated amortization of such assets totaled \$759,000 and \$665,000 at September 30, 2012 and 2011, respectively. Amortization of the assets under capital leases, which is included in depreciation expense, was \$94,000 and \$145,000 for the years ended September 30, 2012 and 2011, respectively.

LifeWay rents certain store buildings and computer equipment under operating lease arrangements. The following schedule presents the composition of total rental expense, including contingent rentals, for the fiscal years ended September 30, 2012 and 2011.

	2012	2011
Minimum rentals – stores	\$ 19,870,000	\$ 19,738,000
Contingent rentals and other, net	5,266,000	5,632,000
	<u>\$ 25,136,000</u>	\$ 25,370,000

Following is a summary of future minimum payments under capital leases and under operating leases that have initial or remaining noncancelable lease terms in excess of one year at September 30, 2012.

	Capital <u>Leases</u>	Operating <u>Leases</u>
Fiscal year:		
2013	\$ 201,000	\$ 19,224,000
2014	50,000	16,999,000
2015	=	15,065,000
2016	=	11,211,000
2017	=	7,670,000
Thereafter		13,411,000
Total minimum lease payments	251,000	\$ 83,580,000
Less amount representing interest	10,000	
Present value of net minimum lease payments	241,000	
Less current portion	191,000	
Long-term capital lease obligation	\$ 50,000	

11. Commitments and Contingencies

LifeWay is subject to various claims and lawsuits arising in the normal course of business. LifeWay maintains various insurance coverages in order to minimize financial risk associated with certain claims. In the opinion of management after consultation with legal counsel, additional uninsured losses, if any, resulting from the ultimate resolution of these other matters will not be material to LifeWay's financial position, results of activities, or cash flows.

At September 30, 2012, LifeWay had contractual commitments outstanding for capital expenditures of \$3,203,000. Such commitments primarily relate to various Church Resources projects, LifeWay.com, eBooks and apps projects, and Nashville building improvements.

12. Insurance

LifeWay maintains insurance coverage against losses of property (Special Causes of Loss Form) providing coverage for personal property (furniture, fixtures, equipment, and inventory), real property (buildings and retail tenant improvements) and business interruption. The property policy has a \$150,000,000 limit with a \$250,000 per occurrence deductible on all LifeWay property claims. Ocean Marine Cargo coverage is carried on LifeWay's ocean container shipments with limits of \$500,000 per vessel. A Crime policy is carried in the amount of \$5,000,000. Policies for Commercial General and Automobile Liability insurance are carried in the amount of \$1,000,000 each. As of August 1, 2012, Sexual Misconduct liability and Medical Professional liability are included in the General Liability policy. Prior to August 1, 2012, Sexual Misconduct liability and Medical Professional liability were covered under separate policies. International exposures are covered by an International General Liability Policy (\$1,000,000), an Automobile Liability Policy (\$1,000,000), and a Worker's Compensation Policy (state of hire benefits). Excess Liability insurance is carried in the amount of \$25,000,000. The General Liability, Auto Liability, Employers Liability, and International policies are underlying coverage's of the Excess Liability policy. A Publishers Liability policy is carried in the amount of \$1,000,000 which covers all publications published by LifeWay. Fiduciary responsibility insurance is carried on all fiduciaries of the Retirement Trust Fund, Post-Retirement Benefits Trust, SERP, and Employee Savings Plan in the amount of \$7,000,000.

Directors and Officers liability coverage is maintained in the amount of \$5,000,000 on LifeWay Christian Resources trustees, officers, and LifeWay Christian Resources as an entity. Professional Architects Liability insurance is carried in the amount of \$2,000,000. Pollution Liability insurance is carried in the amount of \$3,000,000. Cyber Liability insurance is carried in the amount of \$3,000,000 to protect private information maintained by LifeWay. Event Cancellation insurance is carried to protect large events from revenue loss in the amount of \$1,000,000 per event. Statutory Worker's Compensation benefits are provided through self-insurance in Tennessee and a large deductible policy (\$350,000 per accident) in all other states. Worker's Compensation Excess insurance is carried for catastrophe protection.

13. Subsequent Events

LifeWay evaluated subsequent events subsequent to September 30, 2012 through January 22, 2013, which represents the date the financial statements were available to be issued.

Report of Independent Auditors

LifeWay Christian Resources of the Southern Baptist Convention

We have audited the accompanying statements of financial position of LifeWay Christian Resources of the Southern Baptist Convention as of September 30, 2012 and 2011, and the related statements of activities and cash flows for the years then ended. These financial statements are the responsibility of LifeWay's management. Our responsibility is to express an opinion on these financial statements based on our audits.

We conducted our audits in accordance with auditing standards generally accepted in the United States. Those standards require that we plan and perform the audit to obtain reasonable assurance about whether the financial statements are free of material misstatement. We were not engaged to perform an audit of LifeWay's internal control over financial reporting. Our audits included consideration of internal control over financial reporting as a basis for designing audit procedures that are appropriate in the circumstances, but not for the purpose of expressing an opinion on the effectiveness of LifeWay's internal control over financial reporting. Accordingly, we express no such opinion. An audit also includes examining, on a test basis, evidence supporting the amounts and disclosures in the financial statements, assessing the accounting principles used and significant estimates made by management, and evaluating the overall financial statement presentation. We believe that our audits provide a reasonable basis for our opinion.

In our opinion, the financial statements referred to above present fairly, in all material respects, the financial position of LifeWay Christian Resources of the Southern Baptist Convention at September 30, 2012 and 2011, and the changes in its net assets and its cash flows for the years then ended in conformity with U.S. generally accepted accounting principles.

Ernst & Young LLP January 22, 2013

GOLDEN GATE BAPTIST THEOLOGICAL SEMINARY

Statements of Financial Position

	Jul	y 31,
	2012	2011
ASSETS:	Ø 2104 625	A 1 104 220
Cash and cash equivalents	\$ 2,104,625	\$ 1,194,320
Accounts receivable Assets held in trust	19,345 623,256	38,765
Notes receivable	1,399,666	1,138,301
Prepaid expenses	359,353	1,452,176 398,693
Investments	17,980,658	14,602,062
Land, buildings, and equipment - net	9,989,235	10,271,279
Beneficial interest in perpetual trusts	4,385,543	5,374,992
Total Assets	<u>\$ 36,861,681</u>	<u>\$ 34,470,588</u>
LIABILITIES AND NET ASSETS: Liabilities:		
Accounts payable	\$ 240,614	\$ 343,296
Accrued liabilities	280,538	249,066
Deferred income	198,295	206,196
Asset retirement obligation	17,694	17,107
Trust liabilities	337,512	626,584
Post retirement benefit obligation	5,758,838	4,842,575
	6,833,491	6,284,824
Net assets: Unrestricted:		
Undesignated	(4,740,495)	(4,610,492)
Ondesignated Ouasi-endowment	4,328,205	4,742,219
Invested in land, buildings, and equipment	9.989.235	10.271.279
invested in land, buildings, and equipment	9,576,945	10,403,006
Temporarily restricted	3,224,079	3,322,082
Permanently restricted	<u>17,227,166</u>	<u>14,460,676</u>
	_30,028,190	28,185,764
Total Liabilities and Net Assets	<u>\$ 36,861,681</u>	<u>\$ 34,470,588</u>

See notes to financial statements

Statements of Activities

Years Ended July 31,

		2012	2			2011	11	
		Temporarily	Permanently			Temporarily	Permanently	
DEVENITE STIBBODT AND BESTENDING	Unrestricted	Restricted	Restricted	<u>Total</u>	Unrestricted	Restricted	Restricted	Total
Tuition and fees - net	\$ 2 878 995	∀	€	\$ 2 878 995	\$ 2806412	£		\$ 2 806 412
Gifts and bequests	345 307	1 272 844	2 032 521			1 11/1 703	753 341	2 134 685
Onto and ocquests	000,000	1,7/2,044	177777	4,0,000,4	200,001	1,111,1	1+0,007	2,134,063
Southern Baptist Cooperative Program	3,857,450	•		3,857,450	3,601,797			3,601,797
Interest and dividends	132,208	315,670	•	447,878	52,642	323,958	•	376,600
Auxiliary enterprises	2,019,253	•	•	2,019,253	1,864,496	•	•	1,864,496
Other revenue and income	137,031	•	•	137,031	106,450	•	•	106,450
Net assets released from restrictions:								
Satisfaction of program restrictions	1,680,701	(1,680,701)		'	1,548,447	(1,548,447)	'	'
	11,050,945	7,813	2,932,521	13,991,279	10,246,795	(109,696)	753,341	10,890,440
OPERATING EXPENSES:								
Instructional	4,368,105	•	•	4,368,105	4,064,102	•	•	4,064,102
Academic support	1,145,958	•	•	1,145,958	1,135,227	•	•	1,135,227
Institutional support	2,138,281	•	•	2,138,281	2,140,916	٠	•	2,140,916
Student services	741,665	•	•	741,665	726,248		•	726,248
Auxiliary enternrises	1 845 341	•	•	1 845 341	1 763 879	•	•	1 763 879
	10,239,350			10,239,350	9,830,372	'		9,830,372
		t				000	0	
Operating Pront	666,118	7,813	7,932,321	3,751,929	410,473	(109,696)	/55,541	1,060,068
NON-OPERATING: Realized and unrealized gains (losses) on								
marketable securities	39,305	(73,272)	•	(33,967)	348,140	1,096,048	•	1,444,188
Change in post retirement benefit obligation	(916,263)	•	•	(916,263)	(382,816)	•	•	(382,816)
Loss on write-off of receivables	6,874	•	•	6,874	(35,108)		•	(35,108)
Gain (Loss) on value of beneficial interest	•	•	(145,744)	(145,744)		•	274,728	274,728
Gain (Loss) on value of split-interest agreements	•	(32,544)	(20,287)	(52,831)		20,985	123,208	144,193
Depreciation and accretion	(767,572)		1	(767,572)	(753,304)		1	(753,304)
Total Non-operating	(1,637,656)	(105,816)	(166,031)	(1,909,503)	(823,088)	1,117,033	397,936	691,881
Change in Net Assets	(826,061)	(98,003)	2,766,490	1,842,426	(406,665)	1,007,337	1,151,277	1,751,949
Net Assets, Beginning of Year	10,403,006	3,322,082	14,460,676	28,185,764	10,809,671	2,314,745	13,309,399	26,433,815
Net Assets, End of Year	\$ 9,576,945	\$ 3,224,079	\$ 17,227,166	\$ 30,028,190	\$ 10,403,006	\$ 3,322,082	\$ 14,460,676	\$ 28,185,764
		i						

See notes to financial statements.

Statements of Cash Flows		
	For the Years 1	Ended July 31,
	2012	2011
CASH FLOWS FROM OPERATING ACTIVITIES:		
Change in net assets	\$ 1,842,426	\$ 1,751,949
Adjustments to reconcile change in net assets to net cash		
provided by operating activities:		
Depreciation	766,969	752,522
Realized and unrealized gains (losses) on investments	33,967	(1,444,188)
Accretion of asset retirement obligation	603	782
Change in beneficial interest in perpetual trusts	989,463	(952,894)
Actuarial adjustment of trust liabilities	(1,155)	(104,418)
Investment income from trusts	64,605	140,284
Trust payments	85,322	102,686
Trust maturities	(202,595)	-
Proceeds from sale of trust assets	365,118	-
Changes in operating assets and liabilities:		
Accounts receivable	19,420	19,773
Prepaid expenses	39,340	27,357
Accounts payable	(102,682)	68,461
Accrued liabilities	31,472	17,996
Deferred income	(7,901)	(30,186)
Post retirement benefit obligation	916,263	382,816
Net Cash Provided by Operating Activities	4,840,635	732,940
CASH FLOWS FROM INVESTING ACTIVITIES:		
Capital expenditures	(484,941)	(965,021)
Proceeds from sale of fixed assets	-	8,239
Collections on notes receivable	52,510	157,601
Purchases of investments	(4,785,273)	(2,375,183)
Proceeds from sale of investments	1,372,696	2,332,017
Net Cash Used in Investing Activities	_(3,845,008)	(842,347)
CASH FLOWS FROM FINANCING ACTIVITIES:		
Trust payments	(85,322)	(102,686)
Net Cash Used in Financing Activities	(85,322)	(102,686)
Change in Cash and Cash Equivalents	910,305	(212,093)
Cash and Cash Equivalents, Beginning of Year	_1,194,320	_1,406,413
Cash and Cash Equivalents, End of Year	\$ 2,104,625	\$ 1,194,320

See notes to financial statements

Notes to Financial Statements July 31, 2012 and 2011

1. NATURE OF ORGANIZATION:

The Golden Gate Baptist Theological Seminary (the Seminary), a nonprofit California corporation, provides graduate level religious education in the western United States of America. The Seminary's main campus is located in Mill Valley, California. The Seminary also has the following campuses: the Southern California Campus in Brea, California; the Northwest Campus in Vancouver, Washington; the Arizona Campus in Phoenix, Arizona; and the Rocky Mountain Campus in Centennial, Colorado.

The Seminary is governed by a Board of Trustees elected by the Southern Baptist Convention (the Convention).

The Seminary is exempt from federal income taxes under Section 501(c)(3) of the Internal Revenue Code (the Code). It is also exempt from state income taxes. Contributions by the public are deductible for income tax purposes. The Seminary has been classified as a publicly supported organization, which is not a private foundation under Section 509(a) of the Code.

Two additional corporations were started. They were Golden Gate Housing and Development Corporation and Golden Gate Baptist Theological Seminary Foundation. Neither of these corporations had any activity in the years ended July 31, 2012 and 2011.

2. SUMMARY OF SIGNIFICANT ACCOUNTING POLICIES:

The financial statements of the Seminary have been prepared on the accrual basis of accounting in accordance with accounting principles generally accepted in the United States of America. A summary of significant accounting policies followed are described below to enhance the usefulness of the financial statements to the reader.

CASH AND CASH EQUIVALENTS

The Seminary considers all highly liquid debt instruments purchased with a maturity of three months or less to be cash equivalents, except for money market amounts, which are reported as marketable securities.

INVESTMENTS

Investments are stated at fair value. Investment income, consisting of interest and dividends and realized and unrealized gains (losses), is allocated to temporarily restricted or permanently restricted net assets if stipulated by the donor. Income from pooled investments is allocated on the basis of carrying values, adjusted for additions and withdrawals.

ACCOUNTS RECEIVABLE

The Seminary grants credit for tuition to certain of its seminarians, with typical payment terms being due monthly within the semesters. Resulting accounts receivable are stated at the principal amount outstanding, net of an allowance for doubtful accounts. An allowance for doubtful accounts is established when losses are estimated to have occurred, through a charge to expense. Receivables are charged against the allowance for doubtful accounts when management believes that collectability is unlikely. The allowance was \$35,946 and \$36,851 for the years ended July 31, 2012 and 2011, respectively.

LAND, BUILDINGS, AND EQUIPMENT

Expenditures for land, buildings, and equipment in excess of \$500 are recorded at cost. Depreciation is provided in amounts sufficient to relate the cost of depreciable assets to activities over their estimated service lives, ranging from 3 to 50 years, using the straight line method.

TRUST LIABILITIES

Trust liabilities are revalued annually using the federal mortality and discount factors used at inception. As trustee, the Seminary administers trusts that provide for the payment of lifetime distributions to the grantor or other designated beneficiaries. Included in the trust liability is the actuarially determined present value of future payments to beneficiaries.

BENEFICIAL INTEREST IN PERPETUAL TRUSTS

Beneficial interest in perpetual trusts reflect amounts held by third party trustees in which the Seminary has been named a beneficiary. These amounts are the expected future benefit to be received as a result of the trust agreements as well as amounts that are held in perpetuity by the third party trustees.

NET ASSETS

The financial statements report amounts by class of net assets:

Unrestricted net assets are currently available at the discretion of the board for use in the Seminary's operations and those resources invested in land, buildings, and equipment.

Temporarily restricted net assets are contributed with donor stipulations for specific operating purposes or for capital projects.

Permanently restricted net assets have been restricted for investment in perpetuity. The income from these assets is available for either general operations or specific programs as specified by the donor.

All contributions are considered available for unrestricted use, unless specifically restricted by the donor or subject to legal restrictions.

Contributions are recorded as temporarily restricted if they are received with donor stipulations that limit their use through purpose and/or time restrictions. When donor restrictions expire, that is when the purpose restriction is fulfilled or the time restriction expires, the net assets are reclassified from temporarily restricted to unrestricted net assets and reported in the statements of activities as net assets released from restrictions.

For contributions restricted by donors for the acquisition of property or other long-lived assets, the restriction is considered to be met when the property or other long-lived asset is placed in service.

SUPPORT, REVENUE, AND EXPENSES

Contributions are recorded when cash or unconditional promises-to-give have been received, or ownership of donated assets is transferred to the Seminary. The Seminary receives non-cash gifts that are recorded as support at the estimated fair market value on the date of the gift. Goods given to the Seminary that do not have an objective basis for valuation are not recorded.

Revenue is recorded when earned. Expenses are recorded when incurred in accordance with the accrual basis of accounting.

TUITION AND FEE REVENUE

Tuition and fee revenue is recognized at the standard catalog rate when the amount has been earned.

OPERATING AND NON-OPERATING

Revenues, expenses, gains, and losses are allocated between operating and non-operating based on the underlying influence, control, and discretion of management. Accordingly, operating revenue includes tuition, interest and dividends, Southern Baptist Convention allocations, and auxiliary enterprises, but does not include realized and unrealized gains (losses) on marketable securities. Operating expenses include salaries and wages, facility costs, supplies, and professional services but does not include bad debts, loss on value of beneficial interest in perpetual trusts, change in post retirement benefit obligation, and depreciation.

FUNCTIONAL ALLOCATION OF EXPENSES

The Seminary's program consists of a single activity, which is to provide education to seminarians. Accordingly, certain costs have been allocated using activity based costing such as allocating facility costs on the basis of square feet. Costs on a functional basis are reported in note 16. As of July 31, 2012 and 2011, fundraising costs were \$421,571 and \$377,760, respectively.

USE OF ESTIMATES

The preparation of financial statements in conformity with accounting principles generally accepted in the United States of America requires management to make estimates and assumptions that affect certain reported amounts and disclosures. Accordingly, actual results could differ from those estimates.

ADVERTISING

Advertising is used to promote the Seminary programs and encourage enrollment. Advertising costs are expensed as incurred and were \$38,766 and \$33,273 for the years ended July 31, 2012 and 2011, respectively.

3. CONCENTRATIONS OF CREDIT:

The Seminary maintains its cash accounts with banks located in the Greater Bay Area. Cash balances are insured by the FDIC up to \$250,000 per bank. At July 31, 2012 and 2011, the Seminary had cash balances that exceeded the balance insured by the FDIC. The Seminary has not experienced any losses in these accounts.

4. INVESTMENTS:

Investments consist of:

		July 31, 2012	
		-	Unrealized
	Cost	Fair Value	Appreciation
Short-term funds (money market)	\$ 702,271	\$ 702,271	\$ -
Equity funds	7,529,075	11,451,729	3,922,654
Church bond funds	285,132	274,525	(10,607)
Bond funds	4,698,856	5,147,615	448,759
Alternative	190,016	192,950	2,934
Real estate	119,195	211,568	92,373
	<u>\$ 13,524,545</u>	<u>\$ 17,980,658</u>	<u>\$ 4,456,113</u>
		July 31, 2011	
			Unrealized
	<u>Cost</u>	Fair Value	Appreciation
Short-term funds (money market)	\$ 570,308	\$ 570,310	\$ 2
Equity funds	5,164,805	9,232,343	4,067,538
Church bond funds	398,968	386,058	(12,910)
Bond funds	3,866,828	4,216,526	349,698
Real estate	122,295	196,825	74,530
	<u>\$ 10,123,204</u>	<u>\$ 14,602,062</u>	<u>\$ 4,478,858</u>

Included in the equity funds and bond funds held by Common Fund (CF) are limited amounts of non-readily marketable investments including limited partnerships. Because these investments are part of the entire portfolio, there are no specific amounts identified. However, it is estimated that approximately 2.52% of those funds are valued by means other than active market values. Investments with no readily determinable market value are reported at fair value using estimated market value when no ready market exists. Estimated market value is based on reasonable valuation methodologies including items such as appraisals and recent offering prices.

FAIR VALUE MEASUREMENTS

The Seminary adopted the Topic of the FASB Accounting Standards Codification for Fair Value Measurement. This topic defines fair value, establishes a framework for measuring fair value under United States Generally Accepted Accounting Principals (GAAP) and enhances disclosures about fair value measurements. Fair value is defined under this topic as the exchange price that would be received for an asset or paid to transfer a liability (an exit price) in the principal or most advantageous market between market participants on the measurement date. The impact of adopting the fair value topic was limited to additional disclosure only.

The fair values of investments are based on the framework established in the topic which establishes a three-level hierarchy for determining fair value. The valuations for each of these levels are determined as follows:

- Level 1 Quoted prices for identical instruments traded in active markets.
- Level 2 Quoted prices for similar instruments in active markets, quoted prices for identical or similar instruments in inactive markets or model-based valuations where significant assumptions are observable.
- Level 3 Model-based techniques using significant assumptions that are not observable. These unobservable assumptions reflect estimates of assumptions that market participants would use.

The table below presents the level within the fair value hierarchy at which investments are measured at July 31, 2012:

1		•		
Short-term funds	Total \$ 730,377	Quoted Prices in Active Markets for Identical Assets Level 1 \$ 730,377	Significant Other Observable Inputs Level 2	Significant Unobservable Inputs Level 3
(money market accounts)	\$ /30,3//	\$ /30,3//	5 -	3 -
Equity funds:				
Growth fund (CBF)	539,096	539,096		
Equity funds (Dixon)	339,090	339,090	-	-
Small cap	971,821	971,821		
Mid cap	242,024	242,024	-	-
Large cap	2,539,439	2,539,439	-	-
International equity	2,388,485	2,388,485	-	-
GuideStone	2,300,403	2,300,403	-	-
Small cap equity	167,807	167,807		
Northwest Baptist Foundation	107,007	107,007	-	-
Pooled funds	9,005		9,005	
Multi-strategy fund	9,003	-	9,003	-
(Common Fund)	5,054,219	384,121	4,479,554	190,544
Church bond funds	274,525	364,121	274,525	190,344
Bond funds:	274,323	-	274,323	-
Intermediate term funds				
(Common Fund)	293,785	10,664	280,976	2,145
Bond funds (Dixon)	293,763	10,004	280,970	2,143
Corporate bonds	655,953	655,953		
Government bonds	192,919	192,919	-	-
Global bonds	1,127,766	1,127,766	-	-
Bond funds (GuideStone)	46,710	46,710	-	-
Multi-strategy fund	40,710	40,710	-	-
(Common Fund)	2,965,466	2,372	2,931,364	31,730
Alternative Investments (CBF)	192,950	2,372	2,931,304	192,950
Real estate fund	211,567	190,178	21.389	192,930
Near estate fullu	\$ 18,603,914	\$ 10,189,732	\$ 7,996,813	\$ 417,369
	<u>\$ 10,003,914</u>	<u>\$ 10,169,732</u>	<u>\$ 1,770,813</u>	<u>s</u> 417,309

The table below presents the level within the fair value hierarchy at which investments are measured at July 31, 2011:

Short-term funds	\$ <u>Total</u> 579,293	Quoted Prices in Active Markets for entical Assets Level 1 579,293	Ot Obse Inp	her rvable buts vel 2	Unob Ir	nificant oservable oputs evel 3
(money market accounts)						
Equity funds:						
Growth fund (CBF)	628,011	628,011		-		-
Equity funds (Dixon)						
Small cap	509,057	509,057		-		-
Mid cap	3,190,544	3,190,544		-		-
Large cap	5,464	5,464		-		-
GuideStone						
Conservative allocation fund	71,250	-	7	1,250		-
Growth & income fund	32,117	-	3	2,117		-
Small cap equity	7,659	-		7,659		-
Capital Opportunity	67,301	-	6	7,301		-
Northwest Baptist Foundation						
Pooled funds	11,106	-	1	1,106		-
Bond funds	8,132	-		8,132		-
Multi-strategy fund						
(Common Fund)	5,563,057	402,765	4,74	4,175	4	416,117
Church bond funds	386,058	-	38	6,058		-
Bond funds:						
Intermediate term funds						
(Common Fund)	285,424	29,770	25	4,598		1,056

Bond funds (Dixon)				
Corporate bonds	340,510	340,510	-	-
Government bonds	194,160	194,160	-	-
Global bonds	676,097	676,097	-	-
Multi-strategy fund				
(Common Fund)	2,988,298	15,838	2,938,692	33,768
Real estate fund	196,825	170,785	26,040	
	\$ 15,740,363	\$ 6,742,294	\$ 8,547,128	\$ 450,941

The following is a reconciliation of investments in securities for which significant unobservable inputs (level 3) were used in determining value as of July 31, 2012:

Balance as of July 31, 2011	\$ 450,941
Total gains or losses (realized and unrealized)	
included in net investment income	13,965
Purchases, sales, issuances, and settlements (net)	 (47,537)
Balance as of July 31, 2012	\$ 417,369

The following is a reconciliation of investments in securities for which significant unobservable inputs (level 3) were used in determining value as of July 31, 2011:

Balance as of July 31, 2010	\$ 331,682
Total gains or losses (realized and unrealized)	
included in net investment income	36,979
Purchases, sales, issuances, and settlements (net)	 82,280
Balance as of July 31, 2011	\$ 450.941

5. ASSETS HELD IN TRUST:

Assets held in trust consist of:

	July	31,
	2012	2011
Money markets	\$ 28,106	\$ 8,983
Equity funds	460,166	861,355
Bond funds	134,984	267,983
	\$ 623,256	\$ 1,138,301

Assets held in trust have been included in the fair value hierarchy table at note 4.

Notes issued under the Home Purchase Assistance Program (HPA) help faculty and certain staff purchase or refinance a home in the area. With the assistance of the Southern Baptist Convention, Golden Gate Baptist Theological Seminary has established a cost-of-living endowment for this purpose. Eligible employees are fulltime trustee-elected faculty, and specific level III professionals and higher who have completed three years of service. The president approves eligible employees for participation in the HPA.

The HPA program is a combination loan and equity share agreement, with the borrower retaining full title to the property. During the first five years, the note carries a fixed interest rate and principal can be repaid. At the end of five years, the borrower may pay off the note. The note converts to a shared equity agreement after five years, at which time the Seminary shares in either the gain or loss from the disposition of the property based on the percentage the original note was to the purchase price. Interest at the rate of 2% is payable annually. The notes are secured by trust deeds and payable upon maturity, ranging from December 2022 to November 2041. The Seminary may exercise the option to accelerate the maturity date as a result of the following events: 1) termination of employment or, 2) the death of the borrower. At the time of sale or disposition of the home, additional interest computed on the increase in the value of the property, not to exceed 10% per annum is due. There were no notes in default as of July 31, 2012.

Equity participation notes receivable are carried at face value net of any anticipated losses due to uncollectible amounts or settlement of notes. Allowances for impaired notes receivable are determined based on collateral values or the present value of estimated cash flows. As of July 31, 2012 and 2011, there was no allowance for doubtful accounts due to the high collectability experienced by the Seminary.

Notes receivable as of July 31, 2012, and 2011, were \$1,399,666 and \$1,452,176, respectively.

7. PREPAID EXPENSES:

The Seminary has a twenty-year agreement with the Northwest Baptist Convention to occupy space in the Northern Baptist Center in Vancouver, Washington. This space is the site of the Pacific Northwest Regional Campus. At inception of the agreement, the Seminary made a single payment of \$500,000. If the agreement is dissolved within 5, 10, or 15 years, the Seminary is entitled to a refund of \$375,000, \$250,000, or \$125,000, respectively. The agreement expires in 2017. Prepaid rent was approximately \$123,000 and \$148,000 at July 31, 2012 and 2011, respectively. Rent expense under this agreement was \$25,000 each year. Also included in prepaid expenses are insurance amounts, computer maintenance costs, and other deposits.

8. LAND, BUILDINGS, AND EQUIPMENT:

Land, buildings, and equipment consist of:

	July 31,		
	2012	2011	
Buildings and improvements	\$ 17,840,799	\$ 17,763,102	
Furniture, fixtures, and equipment	4,492,351	4,511,079	
Library books and films	1,277,297	1,145,531	
	23,610,447	23,419,712	
Less accumulated depreciation	(16,097,622)	(15,408,426)	
	7,512,825	8,011,286	
Land			
	1,347,510	1,347,510	
Construction in progress	1,128,900	912,483	
	<u>\$ 9,989,235</u>	<u>\$ 10,271,279</u>	

9. LINE OF CREDIT:

The Seminary has a line of credit with a bank in the amount of \$800,000. The interest rate is variable and was 3.25% on July 31, 2012. The line was renewed during the year ended July 31, 2012, and expires in May 2013. At July 31, 2012, there was no amount outstanding on the line.

10. PENSION PLAN:

All full-time employees are eligible to participate in a defined contribution retirement plan (the Plan), under Code Section 403(b). The Plan is administered by GuideStone and operates as a multiemployer plan. The Plan is noncontributory for employees, and employer contributions are 10% of each participant's annual earnings after three years of continuous service with either the Seminary or another entity operating under the oversight of the Southern Baptist Convention. Pension expense for the years ended July 31, 2012 and 2011, was \$325,107 and \$294,602, respectively.

11. POST RETIREMENT BENEFIT OBLIGATION:

Substantially all Seminary employees are eligible for certain post retirement health and supplemental benefits at normal retirement age if working for the Seminary at such date. It is required that employees have served at least seven years prior to retirement at age 65 or beyond. There are no plan assets because the Seminary has not funded a trust in conjunction with such benefits, and pays such post retirement benefit costs on a pay-as-you-go basis. At July 31, 2012 and 2011, the Seminary had recorded a benefit obligation of \$5,758,838 and \$4,842,575, respectively, in the statements of financial position. Included in these amounts is an additional minimum liability for certain pension benefits amounting to \$583,893 and \$515,314, as of July 31, 2012 and 2011, respectively. The following major assumptions were used to determine the benefit obligation at July 31, 2012:

Discount Rate	3.40%
Rate of compensation increase	2.75%
Expected long-term health care cost increase	8.50%
Ultimate rate (time to ultimate rate of 6 years)	5.00%
Dental care trend rate	5.00%

During the years ended July 31, 2012 and 2011, the Seminary had a net periodic postretirement benefit cost of \$406,723 and \$440,200, and contributions made to pay benefits were \$236,395 and \$222,796, respectively.

The following are expected contributions to pay anticipated benefits, which reflect expected future services, over the next 10 years:

2012-2013	209,399
2013-2014	229,370
2014-2015	229,016
2015-2016	247,194
2016-2017	268,432
Years 2016-2022	1,556,252
	\$ 2,739,663

12. QUASI-ENDOWMENT:

The Seminary has a quasi-endowment fund that is designated to help Seminary employees and faculty purchase homes. The money is used to fund the home purchase assistance program and the faculty home loan program (see note 6 for outstanding loan amounts).

13. TUITION

Tuition is reflected net of student scholarships and tuition discounts for Seminary employees and their dependents. Student scholarships were \$303,914 and \$262,067, and tuition discounts were \$125,651 and \$131,107, respectively, for the years ended July 31, 2012 and 2011.

14. TEMPORARILY RESTRICTED NET ASSETS:

Temporarily restricted net assets were held for:

	July 31,	
	2012	2011
Student aid and services	\$ 1,118,056	\$ 1,126,089
Charitable trusts - time restricted	249,238	281,782
Institutional support	717,082	881,062
Instruction	942,094	840,119
Regional campuses	138,421	143,184
Renovations	5,734	4,888
Other	53,454	44,958
	<u>\$ 3,224,079</u>	\$ 3,322,082
Net assets released from purpose restrictions were:		
	July 31,	

	2012	2011
Regional campuses	\$ 660,184	\$568,057
Instruction	572,695	468,882
Institutional support	217,215	203,868
Student aid and services	218,807	210,800
Renovations	761	65,786
Other	11,039	31,054
	<u>\$ 1,680,701</u>	<u>\$1,548,447</u>

15. PERMANENTLY RESTRICTED NET ASSETS:

Permanently restricted net assets were held to support:

		July 31, 2012	
		Beneficial	
	Endowments	Interest	<u>Total</u>
Instruction	\$ 6,520,653	\$ 2,359,066	\$ 8,879,719
Institutional support	4,091,738	512,283	4,604,021
Student aid and services	2,764,667	978,759	3,743,426
	<u>\$ 13,377,058</u>	\$ 3,850,108	<u>\$ 17,227,166</u>
		July 31, 2011	
		Beneficial	
	Endowments	<u>Interest</u>	<u>Total</u>
Instruction	\$ 3,600,908	\$ 2,447,105	\$ 6,048,013
Institutional support	4,084,044	541,400	4,625,444
Student aid and services	2,759,585	1,027,634	3,787,219
	\$ 10.444.537	\$ 4.016.139	\$ 14.460.676

16. FUNCTIONAL CLASSIFICATION:

The expenses of the Seminary are classified on a functional basis among its program services and supporting activities are:

		Year Ended July 31, 2012			
		Allocated Plant Operations		Non Allocated	Plant Operations
			Expenses with		Expenses
			Accreation and		with Capital
		Expenses	Depreciation	<u>Expenses</u>	Expenditures
Instructional expenses	\$	4,368,105	\$ 4,475,796	\$ 4,215,159	\$ 4,237,935
Academic support		1,145,958	1,244,821	1,005,548	1,010,166
Student services		741,665	779,506	687,921	687,921
Institutional support		2,138,281	2,241,750	1,991,331	2,377,057
Plant operations	_			1,090,137	1,090,137
Education and general		8,394,009	8,741,873	8,990,096	9,403,216
Auxiliary enterprises	_	1,845,341	2,265,049	1,249,254	1,321,075
Total Operating Expenses	<u>\$</u>	10,239,350	<u>\$ 11,006,922</u>	\$ 10,239,350	<u>\$ 10,724,291</u>

		Year Ended July 31, 2011		
	Allocated P	Allocated Plant Operations		Plant Operations
		Expenses with		Expenses
		Accreation and		with Capital
	<u>Expenses</u>	Depreciation	<u>Expenses</u>	Expenditures
Instructional expenses	\$ 4,064,102	\$ 4,169,790	\$ 3,920,527	\$ 3,935,179
Academic support	1,135,227	1,232,252	1,003,419	1,137,955
Student services	726,248	763,386	675,797	675,797
Institutional support	2,140,916	2,242,462	2,002,969	2,721,571
Plant operations	<u> </u>	<u>-</u>	1,023,348	1,023,348
Education and general	8,066,493	8,407,890	8,626,060	9,493,850
Auxiliary enterprises	1,763,879	2,175,786	1,204,312	1,301,543
Total Operating Expenses	\$ 9,830,372	\$ 10,583,676	\$ 9,830,372	\$ 10,795,393

17. RELATED PARTY TRANSACTIONS:

The Seminary has no related party transactions with organizations outside of the denomination. Transactions related to the denomination include certain benefit administration by GuideStone, seminary bookstore operations by LifeWay, and SBC Cooperative Program amounts shown in the statements of activities.

A member of management serves on the board of California Baptist Foundation (CBF). CBF has historically and continues to hold funds for the Seminary related to beneficial interests in trusts and other investments.

18. OPERATING LEASES

The Seminary leases office equipment under several operating lease agreements with monthly payments totaling approximately \$2,728. The leases mature February 2013 through March 2017. Lease expense for the years ended July 31, 2012 and 2011, was \$38,847 and \$36,852, respectively.

Future minimum lease payments are:

Year Ended July 31,		
2013	\$	30,420
2014		23,789
2015		22,162
2016		7,095
2017		1,478
	<u>\$</u>	84,944

The Seminary has a signed lease with another organization for rental of a portion of a building owned by the Seminary. The lease matures in June 2015. Rental income for the years ending July 31, 2013 and 2014, is expected to be \$126,000 and \$132,000, respectively.

19. ENDOWMENT FUNDS:

The Seminary's endowment consists of approximately 80 individual funds established for a variety of purposes. Its endowment includes both donor-restricted endowment funds and funds designated by the board to function as endowments. As required by GAAP, net assets associated with endowment funds, including funds designated by the board to function as endowments, are classified and reported based on the existence or absence of donor-imposed restrictions.

The board of trustees of the Seminary has interpreted the Uniform Prudent Management of Institutional Funds Act (UPMIFA) as requiring the preservation of the fair value of the original gift as of the gift date of the donor-restricted endowment funds absent explicit donor stipulations to the contrary. As a result of this interpretation, the Seminary classifies as permanently restricted net assets (a) the original value of gifts donated to the permanent endowment, (b) the original value of subsequent gifts to the permanent endowment, and (c) accumulations to the permanent endowment made in accordance with the direction of the applicable donor gift instrument at the time the accumulation is added to the fund. The remaining portion of the donor-restricted endowment fund that is not classified in permanently restricted net assets is classified as temporarily restricted net assets until those amounts are appropriated for expenditures by the organization in a manner consistent with the standard of prudence prescribed by UPMIFA. In accordance with UPMIFA, the Seminary considers the following factors in making a determination to appropriate or accumulate donor-restricted endowment funds:

- 1. The duration and preservation of the endowment fund
- 2. The purposes of the institution and the endowment fund
- 3. General economic conditions
- 4. The possible effect of inflation or deflation
- 5. The expected total return from income and the appreciation of investments
- 6. Other resources of the institution

7. The investment policy of the institution

Changes in endowment net assets for the year ended July 31, 2012:

	Unrestricted	Temporarily Restricted	Permanently Restricted	Total
Endowment net assets, August 1, 2011	\$ (9,029) \$ 1,992,588	\$ 10,444,537	\$ 12,428,096
Investment return:				
Interest and dividend income		- 176,606	-	176,606
Net realized and unrealized gains	(71,203) 495		(70,708)
Total investment gains	(71,203) 177,101	-	105,898
Contributions			2,932,521	2,932,521
Expended endowment assets		(259,141)		(259,141)
Endowment net assets, July 31, 2012	\$ (80,232	§ 1,910,548	<u>\$ 13,377,058</u>	<u>\$ 15,207,374</u>

Changes in endowment net assets for the year ended July 31, 2011:

	Unrestricted	Temporarily Restricted	Permanently Restricted	Total
Endowment net assets, August 1, 2010	\$ (176,673)	\$ 1,233,873	\$ 9,691,196	\$ 10,748,396
Investment return:				
Interest and dividend income	-	157,999	-	157,999
Net realized and unrealized gains	167,644	917,144		1,084,788
Total investment gains	167,644	1,075,143	-	1,242,787
Contributions	-	-	753,341	753,341
Expended endowment assets		(316,428)		(316,428)
Endowment net assets, July 31, 2011	<u>\$ (9,029)</u>	<u>\$ 1,992,588</u>	<u>\$ 10,444,537</u>	<u>\$ 12,428,096</u>

FUNDS WITH DEFICIENCES

From time to time, the fair value of assets associated with individual donor-restricted endowment funds may fall below the level that the donor or UPMIFA requires the Seminary to retain as a fund of perpetual duration. In accordance with GAAP, the deficiencies reported in the unrestricted net assets as of July 31, 2012 and 2011, were \$80,232 and \$9,029, respectively.

RETURN OBJECTIVES AND RISK PARAMETERS

The Seminary has adopted investment and spending policies for endowment assets that attempt to provide a predictable stream of funding to programs supported by its endowment while maintaining the original fair market value of the original gift. Endowment assets included those assets of donor-restricted funds that the organization must hold in perpetuity or for a donor-specified period as well as board-designated funds. Under this policy, as approved by the board, the endowment assets are invested in a manner that is intended to produce results that exceed the price and yield results of a blended S&P 500 index and Barclays Capital Aggregate Bond Index while assuming a moderate level of investment risk. The Seminary expects its endowment funds, over time, to provide an average rate of return of approximately 8% annually. Actual returns in any given year may vary from this amount.

STRATEGIES EMPLOYED FOR ACHIEVING OBJECTIVES

To satisfy its long-term rate-of-return objectives, the Seminary relies on a total return strategy in which investment returns are achieved through both capital appreciation (realized and unrealized) and current yield (interest and dividends). The Seminary targets a diversified asset allocation that places a balanced emphasis on equity-based investments (50%-70%) and bond-based investments (30%-50%) to achieve its long-term return objectives within prudent risk constraints.

SPENDING POLICIES AND HOW THE INVESTMENT OBJECTIVES RELATE TO SPENDING POLICY

The Seminary has a policy of appropriating for distribution each year no more than 5.0% of its endowment fund's average fair value over the prior 12 quarters through the end of the current fiscal year. In establishing this policy, the Seminary considered the long-term expected return on its endowment. Accordingly, over the long term, the Seminary expects the current spending policy to allow its endowment to grow at an average of 3.0 percent annually. This is consistent with the Seminary's expectation to maintain the purchasing power of the endowment assets held in perpetuity or for a specified term as well as to provide additional real growth through new gifts and investment return.

20. SUBSEQUENT EVENTS:

Subsequent events have been evaluated through the report date, which represents the date the financial statements were available to be issued. Subsequent events after that date have not been evaluated.

INDEPENDENT AUDITORS' REPORT

Board of Trustees Golden Gate Baptist Theological Seminary Mill Valley, California

We have audited the accompanying statements of financial position of Golden Gate Baptist Theological Seminary (the Seminary) as of July 31, 2012 and 2011, and the related statements of activities and cash flows for the years then ended. These financial statements are the responsibility of the Seminary's management. Our responsibility is to express an opinion on these financial statements based on our audits.

We conducted our audits in accordance with auditing standards generally accepted in the United States of America. Those standards require that we plan and perform the audit to obtain reasonable assurance about whether the financial statements are free of material misstatement. An audit includes examining, on a test basis, evidence supporting the amounts and disclosures in the financial statements. An audit also includes assessing the accounting principles used and significant estimates made by management, as well as evaluating the overall financial statement presentation. We believe that our audits provide a reasonable basis for our opinion.

In our opinion, the financial statements referred to above present fairly, in all material respects, the financial position of Golden Gate Baptist Theological Seminary as of July 31, 2012 and 2011, and the changes in its net assets and its cash flows for the years then ended, in conformity with accounting principles generally accepted in the United States of America.

Capin Crouse LLP Brea, California October 25, 2012

Golden Gate Baptist Theological Seminary Distribution by States of Cooperative Program Receipts

	Year End	ed July 31,			
	<u>2012</u>	<u>2011</u>	Missouri	111,128	102,658
Churches	\$97,444	\$94,989	Montana	2,085	1,869
Miscellaneous/Individuals	4,112	7,929	Nevada	4,381	4,998
Alabama	356,218	339,055	New England	1,732	2,122
Alaska	4,400	4,250	New Mexico	18,770	20,297
Arizona	16,019	14,960	New York	4,182	4,142
Arkansas	173,941	161,852	North Carolina	206,950	196,501
California	42,677	35,970	Northwest	13,503	12,427
Colorado	11,761	10,940	Ohio	33,980	32,361
Dakota	895	777	Oklahoma	204,379	195,778
District of Columbia	665	734	Pennsylvania-South Jersey	4,064	3,822
Florida	256,449	238,435	South Carolina	231,138	223,981
Georgia	389,443	319,693	Tennessee	293,854	279,492
Hawaii/Pacific	7,309	7,173	Texas-BGCT	228,630	225,567
Illinois	47,722	45,740	Texas-SBTC	289,737	263,053
Indiana	18,519	17,451	Utah-Idaho	3,420	3,336
Iowa	1,934	1,887	Virginia-BGAV	34,596	36,492
Kansas-Nebraska	12,346	11,288	Virginia-SBCV	80,999	82,290
Kentucky	190,109	160,724	West Virginia	9,133	9,148
Louisiana	157,936	152,162	Wyoming	2,887	3,172
Maryland-Delaware	35,856	33,721	Puerto Rico/US Virgin Island	s <u>99</u>	124
Michigan	6,324	9,213	Total Cooperative Program	3,841,479	3,587,535
Minnesota-Wisconsin	1,265	1,098	Total Designations	15,971	14,262
Mississippi	228,488	213,864	Total Distribution	<u>\$3,857,450</u>	\$3,601,797

MIDWESTERN BAPTIST THEOLOGICAL SEMINARY, INC. STATEMENTS OF FINANCIAL POSITION

STATEMENTS OF FINANCIAL POSITION July 31, 2012 and 2011

ouly 51, 2012 and 20	V11	
Assets		
	<u>2012</u>	<u>2011</u>
Cash and cash equivalents	\$ 1,445,112	\$ 201,098
Student accounts receivable, net of allowance;		
2012 - \$154,909, 2011 - \$37,500	393,888	500,391
Contributions receivable, net	115,916	184,706
Prepaid expenses	35,771	785
Investments	4,592,972	4,713,438
Note receivable	221,859	224,957
Note receivable	221,839	224,937
Property and equipment		
Land and land improvements	1,188,685	1,188,685
Buildings and site improvements	16,176,416	16,166,690
Furniture, equipment, library books and other	6,348,673	6,177,796
Construction in progress	7,703,885	7,064,483
Construction in progress	31,417,659	30,597,654
	31,417,039	30,397,034
Less accumulated depreciation	13,785,793	13,098,785
	17,631,866	17,498,869
Donafficial interest in manuatural transfer	241 802	252 904
Beneficial interest in perpetual trusts	341,893	352,894
Total assets	<u>\$ 24,779,277</u>	<u>\$ 23,677,138</u>
Liabilities and Net Assets		
	<u>2012</u>	<u>2011</u>
Liabilities		
Accounts payable	\$ 235,599	\$ 361,190
Accrued expenses	521,447	782,334
Student deposits	23,450	25,200
Deferred revenue	512,729	477,132
Annuity payable	38,630	39,324
Long-term debt	560,304	467,517
Total liabilities		
Total natimites	1,892,159	2,152,697
Net Assets		
Unrestricted	14,295,085	13,883,851
Temporarily restricted	5,455,489	4,497,429
Permanently restricted	3,136,544	3,143,161
1 crimanonary resulteted		
Total net assets	22,887,118	21,524,441

STATEMENT OF ACTIVITIES Year Ended July 31, 2012

\$ 24,779,277

\$ 23,677,138

Total liabilities and net assets

Unrestricted	Temporarily <u>Restricted</u>	Permanently <u>Restricted</u>	<u>Total</u>
\$ 4,002,639	\$ —	\$ —	\$ 4,002,639
(371,879)			(371,879)
3,630,760	_	_	3,630,760
4,504,630	1,296,568	_	5,801,198
750,621	_	_	750,621
44,662	50,771	_	95,433
(60,449)	(21,278)	24,384	(57,343)
		(11,001)	(11,001)
106,688	_		106,688
355,501	(335,501)	(20,000)	
9,332,413	990,560	(6,617)	_10,316,356
	\$ 4,002,639	\begin{array}{c c c c c c c c c c c c c c c c c c c	Unrestricted Restricted Restricted \$ 4,002,639 \$

Expenditures				
Educational and general				
Instruction	2,467,484			2,467,484
Academic support	1,467,128			1,467,128
Student services	655,341			655,341
Institutional support	3,988,704	32,500		4,021,204
Auxiliary enterprises	342,522			342,522
` Total expenditures	8,921,179	32,500		8,953,679
Change in Net Assets	411,234	958,060	(6,617)	1,362,677
Net Assets, Beginning of Year	13,883,851	4,497,429	3,143,161	21,524,441
Net Assets, End of Year	<u>\$ 14,295,085</u>	<u>\$ 5,455,489</u>	\$ 3,136,544	<u>\$ 22,887,118</u>

See Notes to Financial Statements

STATEMENT OF ACTIVITIES Year Ended July 31, 2011

	Unrestricted	Temporarily Restricted	Permanently Restricted	Total
Revenues and Other Support				
Student tuition and fees	\$ 3,409,479	\$ —	\$ —	\$ 3,409,479
Less institutional financial aid	(359,309)			(359,309)
Net student tuition and fees	3,050,170	_	_	3,050,170
Private gifts, grants and bequests	3,884,054	1,248,044	177,616	5,309,714
Auxiliary enterprises	826,146	_	_	826,146
Investment income	240,375	134,511	_	374,886
Realized and unrealized gains (losses)	(137,407)	242,732	_	105,325
Change in beneficial interest in perpetual trusts	_	_	37,071	37,071
Other income	120,411	_	_	120,411
Reclassification of net assets by donor	(400,000)	_	400,000	_
Net assets released from restrictions	491,542	<u>(491,542</u>)		
Total revenues and other support	8,075,291	1,133,745	614,687	9,823,723
Expenditures				
Educational and general				
Instruction	2,572,682			2,572,682
Academic support	1,419,776			1,419,776
Student services	659,866			659,866
Institutional support	4,357,459			4,357,459
Auxiliary enterprises	415,486			415,486
Total expenditures	9,425,269			9,425,269
Change in Net Assets	(1,349,978)	1,133,745	614,687	398,454
Net Assets, Beginning of Year	15,233,829	3,363,684	2,528,474	21,125,987
Net Assets, End of Year	<u>\$ 13,883,851</u>	<u>\$ 4,497,429</u>	<u>\$ 3,143,161</u>	<u>\$ 21,524,441</u>

See Notes to Financial Statements

STATEMENTS OF CASH FLOWS Year Ended July 31, 2012 and 2011

	2012	2011
Operating Activities	<u>—</u>	
Change in net assets	\$ 1,362,677	398,454
Items not requiring (providing) operating activities cash flows		
Depreciation	687,008	747,174
Loss on disposal of property and equipment	6,900	374
Contributions received restricted for long-lived assets	(1,182,602)	(833,991)
Contributions and investment income received restricted		
for long-term investment	_	(177,616)
Net unrealized and realized (gains) losses on investments	57,343	(374,886)
Non-cash investment received	_	(62,000)
Change in beneficial interest in perpetual trusts	11,001	(37,071)
Contributed services capitalized	(15,000)	(200,000)
Change in value of annuity obligations	11,806	10,148

I manetal Statements. What western Baptist	Theological Schillary	J _
Changes in		
Student accounts receivable	106,503	(129,470)
Contributions receivable	32,500	24,990
Prepaid expenses	(34,986)	2,964
Accounts payable	624,722	220,059
Accrued expenses	(260,887)	333,734
Student deposits	(1,750)	3,400
Deferred revenue	35,597	52,058
Net cash provided by (used in) operating activities	_1,440,832	(21,679)
Investing Activities		
Purchase of investments	(71,341)	(258,160)
Proceeds from disposition of investments	134,464	2,186,447
Purchase of property and equipment	(1,562,218)	(3,328,124)
Proceeds from disposals of property and equipment	_	3,276
Payments received on notes receivable	3,098	2,919
Net cash used in investing activities	(1,495,997)	(1,393,642)
Financing Activities		
Proceeds from contributions restricted for long-lived assets	1,218,892	833,991
Proceeds from contributions and investment income restricted		
for long-term investment	_	177,616
Principal payments on notes payable	(32,947)	(7,516)
Proceeds on issuance of notes payable	249,346	_
Payments on capital leases	(123,612)	(100,607)
Payments on annuity obligations	(12,500)	(12,500)
Net cash provided by financing activities	1,299,179	890,984
Increase (Decrease) in Cash and Cash Equivalents	1,244,014	(524,337)
Cash and Cash Equivalents, Beginning of Year	201,098	725,435
Cash and Cash Equivalents, End of Year	<u>\$ 1,445,112</u>	<u>\$ 201,098</u>
Supplemental Cash Flows Information		
Cash paid for interest	\$ 17,236	\$ 18,107
Equipment financed through capital leases	· _	175,628
Property and equipment additions financed through accounts payable	107,937	858,250

See Notes to Financial Statements

NOTES TO FINANCIAL STATEMENTS July 31, 2012 and 2011

Note 1: Nature of Operations and Summary of Significant Accounting Policies

Nature of Operations

Midwestern Baptist Theological Seminary, Inc. (the "Seminary") is an agency of the Southern Baptist Convention (SBC) and is governed by a Board of Trustees elected by the SBC. The Seminary, with its primary campus located in Kansas City, Missouri, is accredited by the North Central Association of Colleges and Schools and the Association of Theological Schools in the United States of America and Canada. The Seminary offers Masters courses at extension site located in Ames, Iowa. Revenues are received from tuition, residential housing, gifts, endowments and other auxiliary services.

Use of Estimates

The preparation of financial statements in conformity with accounting principles generally accepted in the United States of America requires management to make estimates and assumptions that affect the reported amounts of assets and liabilities and disclosure of contingent assets and liabilities at the date of the financial statements and the reported amounts of revenues, expenses, gains, losses and other changes in net assets during the reporting period. Actual results could differ from those estimates.

Cash and Cash Equivalents

The Seminary considers all liquid investments with original maturities of three months or less to be cash equivalents. At July 31, 2012, cash equivalents consisted primarily of an overnight money market repurchase agreement.

Effective July 21, 2010, the FDIC's insurance limits were permanently increased to \$250,000. At July 31, 2012, the Seminary's cash accounts exceeded federally insured limits by approximately \$714,000.

Pursuant to legislation enacted in 2010, the FDIC will fully insure all noninterest-bearing transaction accounts beginning December 31, 2010 through December 31, 2012, at all FDIC-insured institutions.

Student Accounts Receivable

Student accounts receivable are stated at the amounts billed to students less applied scholarships and federal aid. The Seminary provides an allowance for doubtful accounts, which is based upon a review of outstanding receivables, historical collection information and existing economic conditions. Charges that are past due and have had no response to the due diligence process are assigned to third-party collection agencies. Delinquent receivables are written off based on individual credit evaluation and specific circumstances of the student.

Investments and Investment Return

Investments in pooled funds are valued at the per unit value of the overall fund which estimates fair value. Investment earnings including dividends, interest, and realized and unrealized gains and losses are allocated monthly on a prorated basis representative of the Seminary's overall percentage of ownership in the applicable pooled funds. Other investments are valued at the lower of cost (or fair value at time of donation, if acquired by contribution) or fair value.

Investment return that is initially restricted by donor stipulation and for which the restriction will be satisfied in the same year is included in unrestricted net assets. Other investment return is reflected in the statements of activities as unrestricted, temporarily restricted or permanently restricted based upon the existence and nature of any donor or legally imposed restrictions.

The Seminary maintains pooled investment accounts for its endowments. Investment income and realized and unrealized gains and losses from securities in the pooled investment accounts are allocated to the individual endowments based on the relationship of the fair value of the interest of each endowment to the total fair value of the pooled investments accounts, as adjusted for additions to or deductions from those accounts.

Property and Equipment

Property and equipment are stated at cost or, if donated, at fair value at the date of donation, less accumulated depreciation. Depreciation is charged to expense using the straight-line method over the estimated useful life of each asset, which ranges from 5 to 40 years. Assets under capital lease obligations and leasehold improvements are depreciated over the lease term unless the lease has a bargain purchase option which allows for depreciation to be recognized over the respective estimated useful life of the asset.

Collection items, such as library and resource materials and institutional artifacts, acquired through either purchase or donation, are reflected as long-lived assets. These items are recorded at cost if purchased and at appraised or fair market value in the case of significant gifts.

Long-lived Asset Impairment

The Seminary evaluates the recoverability of the carrying value of long-lived assets whenever events or circumstances indicate the carrying amount may not be recoverable. If a long-lived asset is tested for recoverability and the undiscounted estimated future cash flows expected to result from the use and eventual disposition of the asset is less than the carrying amount of the asset, the asset cost is adjusted to fair value and an impairment loss is recognized as the amount by which the carrying amount of a long-lived asset exceeds its fair value. No asset impairment was recognized during the years ended July 31, 2012 and 2011.

Beneficial Interest in Perpetual Trusts

The Seminary is the beneficiary under several perpetual trusts administered by third parties. Under the terms of the trusts, the Seminary has the irrevocable right to receive income earned on the trusts' assets in perpetuity, but never receives the assets held in trusts. Fair value is estimated based on the Seminary's beneficial interests in the trust assets which represent the present value of expected future cash flows. Changes in the fair value of the trusts are recorded in the statements of activities as permanently restricted.

Deferred Revenue

As the Seminary recognizes tuition revenue and related expenses over the term that students are enrolled, certain revenues have been deferred as of July 31.

Annuity Payable

The Seminary has entered into an irrevocable agreement with a donor whereby, in exchange for the gifts from the donor, the Seminary is obligated to provide annuities to the donor during their lifetime. Any remainder at the time of the donor's death reverts to the Seminary. A liability is recognized for the estimated present value of the annuity obligation and the assets are recorded at their gross market value. The discount rate and actuarial assumptions used in calculating the annuity obligation are those provided in Internal Revenue Service guidelines and actuarial tables.

Temporarily and Permanently Restricted Net Assets

Temporarily restricted net assets are those whose uses by the Seminary have been limited by donors to a specific time period or purpose. Permanently restricted net assets have been restricted by donors to be maintained by the Seminary in perpetuity.

Contributions

Gifts of cash and other assets received without donor stipulations are reported as unrestricted revenue and net assets. Gifts received with a donor stipulation that limits their use are reported as temporarily or permanently restricted revenue and net assets. When a donor stipulated time restriction ends or purpose restriction is accomplished, temporarily restricted net assets are reclassified to unrestricted net assets and reported in the statement of activities as net assets released from restrictions. Gifts having donor stipulations that are satisfied in the period the gift is received are reported as unrestricted revenue and net assets.

Gifts of land, buildings, equipment and other long-lived assets are reported as unrestricted revenue and net assets unless explicit donor stipulations specify how such assets must be used, in which case the gifts are reported as temporarily or permanently restricted revenue and net assets. Absent explicit donor stipulations for the time long-lived assets must be held, expirations of restrictions resulting in reclassification of temporarily restricted net assets as unrestricted net assets are reported when the long-lived assets are placed in service.

Unconditional gifts expected to be collected within one year are reported at their net realizable value. Unconditional gifts expected to be collected in future years are reported at the present value of estimated future cash flows. The resulting discount is amortized using the level-yield method and is reported as contribution revenue.

Conditional gifts depend on the occurrence of a specified future and uncertain event to bind the potential donor and are recognized as assets and revenue when the conditions are substantially met and the gift becomes unconditional.

Contributions of services are recognized as revenue at their estimated fair value only when the services received create or enhance nonfinancial assets or require specialized skills possessed by the individuals providing the service and the service would typically need to be purchased if not donated.

Income Taxes

The Seminary is exempt from income taxes under Section 501 of the Internal Revenue Code and a similar provision of state law. The Seminary is included in a group exemption as an affiliate with the Southern Baptist Convention and therefore does not file a Federal Form 990. However, the Seminary is subject to federal income tax and required to file a Federal Form 990-T on any unrelated business taxable income.

The Seminary's management believes there are no significant uncertain tax positions taken by the Seminary as of July 31, 2012 and, accordingly, no liabilities have been recorded.

Functional Allocation of Expenses

The costs of supporting the various programs and other activities have been summarized on a functional basis in the statement of activities. Certain costs have been allocated among the functional categories based on time expended, usage and other methods.

Transfers Between Fair Value Hierarchy Levels

Transfers in and out of Level 1 (quoted market prices), Level 2 (other significant observable inputs) and Level 3 (significant unobservable inputs) are recognized on the period beginning date.

Reclassifications

Certain reclassifications have been made to the 2011 financial statements to conform to the 2012 financial statement presentation. These reclassifications had no effect on the change in net assets.

Subsequent Events

Subsequent events have been evaluated through the date of the Independent Accountants' Report, which is the date the financial statements were issued.

Note 2: Contributions Receivable

Contributions receivable at July 31, 2012 and 2011 consisted of the following:

	<u>2012</u>	<u>2011</u>
Due within one year	\$ 30,000	\$ 40,834
Due in one to five years	<u>95,000</u>	<u>151,666</u>
	125,000	192,500
Less unamortized discount at 2.8%	9,084	7,794
	<u>\$ 115,916</u>	<u>\$ 184,706</u>

Note 3: Investments

Investments at July 31, 2012 and 2011 consisted of the following:

	<u>2012</u>	<u>2011</u>
Investments at Fair Value		
Investments with Southern Baptist Foundation (SBF)		
Balanced Fund	\$ 1,403,542	\$ 1,061,905
Growth Fund	321,946	387,001
Income Fund	363,065	613,192
Short-Term Money Market Fund	486,075	478,136
Cash Fund	_	421
Investments with Baptist Foundation of Oklahoma		
General Investment Pool Fund	1,803,611	1,889,946
Spending Policy Pool Fund	39,039	41,050
Cash Fund	<u>175,694</u>	179,787
	4,592,972	4,651,438
Investments at Cost		
Other		62,000
Total investments	<u>\$ 4,592,972</u>	\$ 4,713,438

Southern Baptist Foundation Investment Funds

The Seminary invests in the Southern Baptist Foundation's SBF Balanced Fund, SBF Growth Fund, SBF Income Fund, and SBF Short Term Fund Money Market. These Funds are valued at the net asset value of the funds, as determined by management of the funds. The Funds have been pooled with funds received from other Baptist institutions, and invest primarily in money market funds, domestic common stocks, domestic corporate bonds, U.S. government bonds, and municipal bonds.

Baptist Foundation of Oklahoma Investment Funds

The Seminary invests in the Baptist Foundation of Oklahoma's Cash Fund, General Investment Pool Fund, and Spending Policy Pool Fund. These Funds are valued at the net asset value of the funds, as determined by management of the funds. The Funds have been pooled with funds received from other Baptist institutions.

These Funds have investments in certain securities, limited partnerships and other investment funds, for which market quotations may not be readily available. Such investments have been valued in accordance with the Baptist Foundation of Oklahoma's valuation policies. Those estimated values may differ significantly from the values that would have been used had a ready market for the investments existed, and the differences could be material. Additionally, certain investments in limited partnerships, investment funds and other debt instruments may be restricted as to resale or may require advance notice for redemption or withdrawal.

The Funds' investments in partnerships are subject to various risk factors arising from the investment activities of the underlying vehicles including market, credit and currency risk. Certain investment partnerships owned by the Funds transact in short sales and various domestic and international derivative investments, including forward foreign currency contracts, futures, written and purchased options and swaps, exposing the investment partnership to market risk in excess of the amounts recorded in their financial statements. In addition, credit risk arises from certain options, forwards and swaps from potential counterparty nonperformance. The Funds' risk of loss in any of its investment partnerships is limited to the value of the investment, including any unfunded commitments. The Seminary's risk of loss is limited to the value of its investment.

The Funds also invest in collateralized loans to Southern Baptist churches. These loans are carried at the fair value of the future payments due from the churches, minus allowances for any doubtful payments receivable. Liquidity of the funds invested in these loans will be restricted to the extent of outstanding balances of these loans.

The Funds also invest in securities of foreign companies which involve special risks including revaluation of currency and future adverse political and economic developments. Moreover, securities of many foreign companies and their markets may be less liquid, and their prices more volatile than those of comparable U.S. companies. In the case of a foreign market event that may materially impact the closing prices of foreign exchange-traded securities, the Baptist Foundation of Oklahoma, in consultation with the Custodian and the applicable Sub-adviser(s), will determine fair value for the affected securities.

The Funds also invest in mortgage-backed securities including collateralized mortgage obligations. Yields on mortgage-backed securities are affected by interest and prepayment rates which, in turn, are influenced by a variety of economic, geographical, social and other factors. Maturities on mortgage-backed securities represent stated maturity dates. Actual maturity dates may differ based on prepayment rates.

The Spending Policy Pool Fund owns certain investment partnerships which have limited liquidity and only permit redemptions at specified intervals. Such liquidity parameters may impact the Fund's ability to react quickly to changing market conditions and to meet its own liquidity needs. However, the Seminary may withdraw its investment in the Funds, as needed.

Note 4: Note Receivable

, ,	<u>2012</u>	<u>2011</u>
Note receivable dated December 15, 2009; payable in 96 monthly		
installments of \$1,376, beginning January 15, 2010. The final installment		
of the remaining principal and interest is due December 15, 2017. Effective		
interest rate is 6% per annum. The note is secured by a first mortgage on		
real property. Fifty percent of the proceeds on the note will be remitted		

Expected future maturities of the note receivable are as follows:

Note receivable at July 31, 2012 and 2011 consisted of the following:

to the original donor of the building sold as described in Note 5.

Year Ending July 31,	
2013	\$ 3,290
2014	3,493
2015	3,708
2016	3,937
2017	4,180
Thereafter	203,251
	\$ 221.859

Note 5: Long-term Debt

Long-term debt at July 31, 2012 and 2011 consisted of the following:

	<u>2012</u>	<u>2011</u>
Capital Lease Obligations (A)	\$ 216,901	\$ 340,513
Note payable (B)	8,056	14,519
Note payable (C)	110,936	112,485
Note payable (D)	224,411	
	<u>\$ 560,304</u>	<u>\$ 467,517</u>

- (A) Capital lease obligations include leases covering information technology equipment expiring from 2013 through 2016.
- (B) Commercial loan secured by vehicle; monthly payments of \$599, including 6.25% interest; expiring October 2013.
- (C) Note payable to donor of building to remit 50% of proceeds from sale of building. These proceeds will be remitted to the donor concurrent with the note receivable as discussed in Note 4.
- (D) Note payable to Department of Education; monthly payments of \$6,330, including 1% interest, through July 1, 2015.

Minimum annual principal payments on notes payable and payments on capital lease obligations at July 31, 2012 were:

	Notes Payable	Capital Lease Obligations
2013	\$ 88,787	\$ 125,802
2014	77,787	59,016
2015	71,140	30,276
2016	1,969	10,365
2017	2,090	_
Thereafter	101,630	
	<u>\$ 343,403</u>	225,459
Less amount representing interest		8,558
Present value of future minimum lease payments		\$ 216.901

Property and equipment included the following equipment under capital leases at July 31, 2012 and 2011:

	<u>2012</u>	<u>2011</u>
Equipment	\$ 489,590	\$ 489,590
Less accumulated depreciation	(149,383)	(78,290)
	<u>\$ 340,207</u>	\$ 411,300

Note 6: Temporarily Restricted Net Assets

Temporarily restricted net assets at July 31, 2012 and 2011 were available for the following purposes:

	<u>2012</u>	<u>2011</u>
Scholarships and student loans	\$ 993,331	\$ 1,013,928
Buildings and equipment	3,516,307	2,467,738
Ministry and general	871,329	946,391
Lectureships	74,522	69,372
Total temporarily restricted net assets	<u>\$ 5,455,489</u>	<u>\$ 4,497,429</u>

Net assets were released from donor restrictions by incurring expenses satisfying the restricted purposes or by occurrence of other events specified by donors. These amounts released during the year ended July 31, 2012 and 2011 are as follows:

	<u>2012</u>	<u>2011</u>
Scholarships and student loans	\$ 122,740	\$ 96,066
Buildings and equipment	108,415	51,261
Ministry and general	102,787	330,571
Lectureships	1,559	13,644
Total restrictions released	\$ 335,501	\$ 491,542

Note 7: Permanently Restricted Net Assets

Permanently restricted net assets at July 31, 2012 and 2011 consisted of the following:

	<u>2012</u>	<u>2011</u>
Investment in perpetuity, the income from which is expendable to support		
Endowment net assets		
Scholarships and student loans	\$ 1,237,697	\$ 1,237,697
Ministry and general	1,448,256	1,443,873
Lectureships	108,698	108,697
Beneficial interest in perpetual trusts		
Scholarships and student loans	194,900	209,414
Ministry and general	146,993	143,480
· ·	\$ 3,136,544	\$ 3,143,161

During the year ending July 31, 2012, the Seminary received a donor request to release assets from a permanently restricted fund to unrestricted funds. In response to this request, the Seminary transferred \$20,000 of permanently restricted funds to unrestricted in the 2012 financial statements.

During the year ending July 31, 2011, the Seminary received a donor request to provide matching funds to an existing endowment fund. In response to this request, the Seminary transferred \$400,000 of Board-designated unrestricted funds to permanently restricted in the 2011 financial statements.

Note 8: Endowment

Interpretation of State Law

The Seminary's endowment consists of approximately 211 donor-restricted and board-designated endowment funds established for a variety of purposes. As required by accounting principles generally accepted in the United States of America (GAAP), net assets associated with endowment funds are classified and reported based on the existence or absence of donor-imposed restrictions.

The Seminary's governing body has interpreted the Uniform Prudent Management of Institutional Funds Act (UPMIFA) as adopted by the State of Missouri as requiring preservation of the fair value of the original gift as of the gift date of the donor-restricted endowment funds absent explicit donor stipulations to the contrary. As a result of this interpretation, the Seminary classifies as permanently restricted net assets (a) the original value of gifts donated to the permanent endowment, (b) the original value of subsequent gifts to the permanent endowment and (c) accumulations to the permanent endowment made in accordance with the direction of the applicable donor gift instrument at the time the accumulation is added to the fund. The remaining portion of donor-restricted endowment funds is classified as temporarily restricted net assets until those amounts are appropriated for expenditure by the Seminary in a manner consistent with the standard of prudence prescribed by UPMIFA. In accordance with UPMIFA, the Seminary considers the following factors in making a determination to appropriate or accumulate donor-restricted endowment funds:

- 1. Duration and preservation of the fund
- 2. Purposes of the Seminary and the fund
- 3. General economic conditions
- 4. Possible effect of inflation and deflation
- 5. Expected total return from investment income and appreciation or depreciation of investments
- 6. Other resources of the Seminary
- 7. Investment policies of the Seminary

The composition of the net assets by type of endowment at July 31, 2012 and 2011 is as follows:

		20	12	
		Temporarily	Permanently	
	Unrestricted	Restricted	Restricted	<u>Total</u>
Donor-restricted endowment funds	\$ (58,415)	\$ 1,939,182	\$ 2,794,651	\$ 4,675,418
Board-designated endowment funds	1,345,478			1,345,478
Total endowment funds	<u>\$1,287,063</u>	\$ 1,939,182	<u>\$ 2,794,651</u>	<u>\$ 6,020,896</u>
		20	11	
		Temporarily	Permanently	
	<u>Unrestricted</u>			<u>Total</u>
Donor-restricted endowment funds	Unrestricted \$ (34,568)	Temporarily	Permanently	Total \$ 4,587,834
Donor-restricted endowment funds Board-designated endowment funds		Temporarily Restricted	Permanently <u>Restricted</u>	

Changes in endowment net assets subject to the Seminary's investment and spending policies for the years ended July 31, 2012 and 2011 were:

		Temporarily	Permanently	
	Unrestricted	Restricted	Restricted	<u>Total</u>
Endowment net assets, July 31, 2011	\$ 1,301,340	\$ 1,832,135	\$ 2,790,267	\$ 5,923,742
Investment return:				
Investment income	10,271	50,771	_	61,042
Net appreciation (depreciation)	(1,304)	5,541	24,384	28,621
Total investment return	8,967	56,312	24,384	89,663
Contributions		80,266		80,266
Appropriation of endowment				
assets for expenditure	(23,244)	(29,531)	(20,000)	(72,775)
Endowment net assets, July 31, 2012	\$ 1,287,063	\$ 1,939,182	\$ 2,794,651	\$ 6,020,896
		20		
		20	11	
	·	т п	D 41	
		Temporarily	Permanently	
	Unrestricted	Temporarily <u>Restricted</u>	Restricted	Total
Endowment net assets, July 31, 2010	<u>Unrestricted</u> § 1,613,295		•	<u>Total</u> \$ 5,467,893
Endowment net assets, July 31, 2010 Investment return:		Restricted	Restricted	
		Restricted	Restricted	
Investment return:	\$ 1,613,295	Restricted \$ 1,641,947	Restricted	\$ 5,467,893
Investment return: Investment income	\$ 1,613,295 39,561	Restricted \$ 1,641,947 65,764	Restricted	\$ 5,467,893 105,325
Investment return: Investment income Net appreciation	\$ 1,613,295 39,561 48,484	Restricted \$ 1,641,947 65,764 319,633	Restricted	\$ 5,467,893 105,325 368,117
Investment return: Investment income Net appreciation Total investment return	\$ 1,613,295 39,561 48,484 88,045	Restricted \$ 1,641,947 65,764 319,633	Restricted \$ 2,212,651	\$ 5,467,893 105,325 368,117 473,442
Investment return: Investment income Net appreciation Total investment return Contributions	\$ 1,613,295 39,561 48,484 88,045	Restricted \$ 1,641,947 65,764 319,633	Restricted \$ 2,212,651	\$ 5,467,893 105,325 368,117 473,442
Investment return: Investment income Net appreciation Total investment return Contributions Appropriation of endowment	\$ 1,613,295 39,561 48,484 88,045 11,917	Restricted \$ 1,641,947 65,764 319,633 385,397	Restricted \$ 2,212,651	\$ 5,467,893 105,325 368,117 473,442 189,533

From time to time, the fair value of assets associated with individual donor-restricted endowment funds may fall below the level the Seminary is required to retain as a fund of perpetual duration pursuant to donor stipulation or UPMIFA. In accordance with GAAP, deficiencies of this nature are reported in unrestricted net assets and aggregated \$58,415 and \$34,568 at July 31, 2012 and 2011, respectively. These deficiencies resulted from unfavorable market fluctuations that occurred shortly after investment of new permanently restricted contributions and continued appropriation for certain purposes that was deemed prudent by the governing body.

The Seminary has adopted investment and spending policies for endowment assets that attempt to provide a predictable stream of funding to programs and other items supported by its endowment while seeking to maintain the purchasing power of the endowment. Endowment assets include those assets of donor-restricted endowment funds the Seminary must hold in perpetuity or for donor-specified periods. Under the Seminary's policies, endowment assets are invested in a manner that is intended to produce results that provide a high stable rate of return with reasonable high current income and long term growth while assuming a moderate level of investment risk. Returns in any given year may vary based on market conditions.

To satisfy its long-term rate of return objectives, the Seminary relies on a total return strategy in which investment returns are achieved through both current yield (investment income such as dividends and interest) and capital appreciation (both realized and unrealized). The Seminary targets a diversified asset allocation that includes equity and debt securities, and is intended to result in a consistent inflation-protected rate of return that has sufficient liquidity to make annual distributions.

The Seminary has a policy (the spending policy) based on the donor agreement which specifies a payout of interest and dividends. For board-designated endowments, the Seminary has a spending policy of appropriating for distribution each year the annual earnings of its board-designated endowments.

Note 9: Post-Retirement Obligations

The Seminary provides certain health care and life insurance benefits to former employees or their spouses. Under this program, the expected cost of retiree health and life insurance benefits is charged to expense during the years that the employee renders service to the Seminary. The accumulated post-retirement benefit obligation was \$277,000 and \$272,000 at July 31, 2012 and 2011, respectively, and is included in accrued expenses in the statements of financial position. The Seminary does not intend to pre-fund this obligation. The unfunded accumulated post-retirement benefit obligation was estimated over the remaining expected lives of the individuals and was discounted using a rate of 4%.

Note 10: Disclosures About Fair Value of Financial Instruments

ASC Topic 820, Fair Value Measurements, defines fair value as the price that would be received to sell an asset or paid to transfer a liability in an orderly transaction between market participants at the measurement date. Topic 820 also specifies a fair value hierarchy which requires an entity to maximize the use of observable inputs and minimize the use of unobservable inputs when measuring fair value. The standard describes three levels of inputs that may be used to measure fair value:

- Level 1 Quoted prices in active markets for identical assets or liabilities
- Level 2 Observable inputs other than Level 1 prices, such as quoted prices for similar assets or liabilities; quoted prices in markets that are not active; or other inputs that are observable or can be corroborated by observable market data for substantially the full term of the assets or liabilities
- Level 3 Unobservable inputs that are supported by little or no market activity and that are significant to the fair value of the assets or liabilities

Following is a description of the valuation methodologies used for instruments measured at fair value on a recurring basis and recognized in the accompanying statements of financial position, as well as the general classification of such assets pursuant to the valuation hierarchy.

Investments

As discussed in Note 3, investments in pooled funds are valued at the net asset value of the funds, as determined by management of the funds. In situations where the funds' net asset value is based on the fair value of underlying securities determined through quoted market prices or other observable inputs, such as pricing models, quoted prices of similar securities or discounted cashflows, the investments are classified within Level 2 of the valuation hierarchy. Level 2 investments include the SBF Balanced Fund, SBF Growth Fund, SBF Income Fund, SBF Short-Term Money Market Fund, and the BFOK Cash Fund. When the underlying securities within the funds are valued utilizing significant unobservable inputs, the investments are categorized as Level 3 of the hierarchy. Level 3 investments consist of the BFOK General Investment Pool Fund and BFOK Spending Policy Pool Fund.

Beneficial Interest in Perpetual Trusts

Fair value is estimated based on the Seminary's beneficial interests in the trust assets which represents the present value of the future distributions expected to be received over the term of the agreement. Beneficial interests are classified within Level 2 of the hierarchy if the fair values of the underlying investments are determined through quoted market prices or other observable inputs. When the underlying investments within the trusts are valued utilizing significant unobservable inputs, the investments are categorized as Level 3 of the hierarchy.

The following table presents the fair value measurements of assets recognized in the accompanying statements of financial position measured at fair value on a recurring basis and the level within the fair value hierarchy in which the fair value measurements fall at July 31, 2012 and 2011:

			2012	
			Value Measureme	ent Using
	Fair Value	Quoted Prices in Active Markets for Identical Assets (Level 1)	Significant Other Observable Inputs (Level 2)	Significant Unobservable Inputs (Level 3)
Investments with Southern				
Baptist Foundation Balanced Fund Growth Fund	\$ 1,403,542	\$ —	\$ 1,403,542	\$ —
Income Fund	321,946 363,065	_	321,946 363,065	_
Short-Term Money Market Fund	486,075	_	486,075	_
Investments with Baptist Foundation of Oklahoma	480,073	_	480,073	_
General Investment Pool Fund	1,803,611	_	_	1,803,611
Spending Policy Pool Fund	39,039	_	_	39,039
Cash Fund	175,694		175,694	
	4,592,972	_	2,750,322	1,842,650
Beneficial interest in perpetual trusts	341,893			341,893
	<u>\$ 4,934,865</u>	<u>\$</u>	<u>\$ 2,750,322</u>	<u>\$ 2,184,543</u>
			2011	
		Fair	2011 Value Measureme	ent Using
		Quoted Prices	Value Measureme	ent Using
		Quoted Prices in Active	Value Measureme Significant	-
		Quoted Prices in Active Markets for	Value Measureme Significant Other	Significant
		Quoted Prices in Active Markets for Identical	Value Measureme Significant Other Observable	Significant Unobservable
	Fein Volue	Quoted Prices in Active Markets for Identical Assets	Value Measureme Significant Other Observable Inputs	Significant Unobservable Inputs
Foundation (SRF)	Fair Value	Quoted Prices in Active Markets for Identical	Value Measureme Significant Other Observable	Significant Unobservable
Foundation (SBF)	Fair Value	Quoted Prices in Active Markets for Identical Assets	Value Measureme Significant Other Observable Inputs	Significant Unobservable Inputs
Foundation (SBF) Foundation Balanced Fund		Quoted Prices in Active Markets for Identical Assets (Level 1)	Value Measureme Significant Other Observable Inputs (Level 2)	Significant Unobservable Inputs (Level 3)
Foundation	\$ 1,061,905	Quoted Prices in Active Markets for Identical Assets	Significant Other Observable Inputs (Level 2)	Significant Unobservable Inputs
Foundation Balanced Fund		Quoted Prices in Active Markets for Identical Assets (Level 1)	Value Measureme Significant Other Observable Inputs (Level 2)	Significant Unobservable Inputs (Level 3)
Foundation Balanced Fund Growth Fund	\$ 1,061,905 387,001	Quoted Prices in Active Markets for Identical Assets (Level 1)	Significant Other Observable Inputs (Level 2)	Significant Unobservable Inputs (Level 3)
Foundation Balanced Fund Growth Fund Income Fund	\$ 1,061,905 387,001 613,192	Quoted Prices in Active Markets for Identical Assets (Level 1)	Value Measuremer Significant Other Observable Inputs (Level 2) \$ 387,001	Significant Unobservable Inputs (Level 3)
Foundation Balanced Fund Growth Fund Income Fund Short-Term Money Market Fund	\$ 1,061,905 387,001 613,192 478,136	Quoted Prices in Active Markets for Identical Assets (Level 1)	Value Measuremer Significant Other Observable Inputs (Level 2) \$ 387,001	Significant Unobservable Inputs (Level 3)
Foundation Balanced Fund Growth Fund Income Fund Short-Term Money Market Fund Cash Fund Investments with Baptist Foundation of Oklahoma General Investment Pool Fund	\$ 1,061,905 387,001 613,192 478,136 421 1,889,946	Quoted Prices in Active Markets for Identical Assets (Level 1)	Value Measuremer Significant Other Observable Inputs (Level 2) \$ 387,001	Significant Unobservable Inputs (Level 3)
Foundation Balanced Fund Growth Fund Income Fund Short-Term Money Market Fund Cash Fund Investments with Baptist Foundation of Oklahoma General Investment Pool Fund Spending Policy Pool Fund	\$ 1,061,905 387,001 613,192 478,136 421 1,889,946 41,050	Quoted Prices in Active Markets for Identical Assets (Level 1)	Significant Other Observable Inputs (Level 2) \$ 387,001 478,136	Significant Unobservable Inputs (Level 3) \$ 1,061,905
Foundation Balanced Fund Growth Fund Income Fund Short-Term Money Market Fund Cash Fund Investments with Baptist Foundation of Oklahoma General Investment Pool Fund	\$ 1,061,905 387,001 613,192 478,136 421 1,889,946 41,050 	Quoted Prices in Active Markets for Identical Assets (Level 1) \$	Significant Other Observable Inputs (Level 2)	Significant Unobservable Inputs (Level 3) \$ 1,061,905
Foundation Balanced Fund Growth Fund Income Fund Short-Term Money Market Fund Cash Fund Investments with Baptist Foundation of Oklahoma General Investment Pool Fund Spending Policy Pool Fund Cash Fund	\$ 1,061,905 387,001 613,192 478,136 421 1,889,946 41,050 179,787 4,651,438	Quoted Prices in Active Markets for Identical Assets (Level 1)	Significant Other Observable Inputs (Level 2)	Significant Unobservable Inputs (Level 3) \$ 1,061,905
Foundation Balanced Fund Growth Fund Income Fund Short-Term Money Market Fund Cash Fund Investments with Baptist Foundation of Oklahoma General Investment Pool Fund Spending Policy Pool Fund	\$ 1,061,905 387,001 613,192 478,136 421 1,889,946 41,050 	Quoted Prices in Active Markets for Identical Assets (Level 1) \$	Significant Other Observable Inputs (Level 2)	Significant Unobservable Inputs (Level 3) \$ 1,061,905

The following is a reconciliation of the beginning and ending balances of recurring fair value measurements recognized in the accompanying statements of financial position using significant unobservable (Level 3) inputs:

	Beneficial Interest in		
_	Investments	Perpetual Trusts	Total
Balance, July 31, 2010	\$ 6,004,033	\$ 203,180	\$ 6,207,213
Total realized and unrealized losses included			
in change in net assets	(239,549)	_	(239,549)
Change in beneficial interest in perpetual trusts	_	38,635	38,635
Purchases, sales and settlements	(2,010,831)	_	(2,010,831)
Transfers in and/or out of Level 3	(147,560)		(147,560)
Balance, July 31, 2011	3,606,093	241,815	3,847,908
Total realized and unrealized losses included			
in change in net assets	(57,843)	_	(57,843)
Change in beneficial interest in perpetual trusts	_	(11,001)	(11,001)
Purchases	17,605	_	17,605
Sales	(48,108)	_	(48,108)
Transfers in and/or out of Level 3	(1,675,097)	111,079	(1,564,018)
Balance, July 31, 2012	<u>\$ 1,842,650</u>	<u>\$ 341,893</u>	\$ 2,184,543

Note 11: Pension Plan

The Seminary participates in the retirement program of the Annuity Board of the Southern Baptist Convention. All administrative officers, directors, supervisory personnel and regular faculty are eligible for the plan, which is a defined contribution plan. Seminary contributions range from 6% to 10% of eligible compensation. The total pension expense for the years ended July 31, 2012 and 2011 were \$112,390 and \$184,222, respectively.

Effective October 16, 2011, the Plan was amended to cease employer matching contributions to the plan. Effective March 15, 2012, the Plan was amended to re-instate employer matching contributions to the plan.

Note 12: Cooperative Program Apportionment

During the years ending July 31, 2012 and 2011, approximately 39% of the Seminary's total revenues were received from the Cooperative Program of the Southern Baptist Convention. The revenues are recorded ratably over the year based on the annual budget allocation of the Convention. The total funds by region for the years ending July 31, 2012 and 2011 as reported by the Convention are as follows:

	2012	2011	l	2012	2011
Alabama	\$ 370,507	\$ 357,912	New England	1,801	2,240
Alaska	4,576	4,486	New Mexico	19,523	21,425
Arizona	16,662	15,792	New York	4,349	4,373
Arkansas	180,918	170,854	North Carolina	215,252	207,431
California	44,389	37,971	Northwest	14,045	13,118
Colorado	12,233	11,548	Ohio	35,343	34,160
Dakota	929	820	Oklahoma	212,578	206,666
District of Columbia	693	775	Pennsylvania - South Jersey	4,227	4,035
Florida	266,736	251,697	Puerto Rico/		
Georgia	405,065	337,474	U.S. Virgin Islands	103	132
Hawaii Pacific	7,603	7,572	South Carolina	240,410	236,438
Illinois	49,637	48,284	Tennessee	305,642	295,037
Indiana	19,262	18,422	Texas - BGCT	237,801	238,113
Iowa	2,011	1,992	Texas - SBTC	301,359	277,683
Kansas - Nebraska	12,841	11,916	Utah-Idaho	3,557	3,522
Kentucky	197,736	169,663	Virginia - BGAV	35,983	38,522
Louisiana	164,271	160,625	Virginia - SBCV	84,248	86,866
Maryland - Delaware	37,294	35,597	West Virginia	9,500	9,656
Michigan	6,577	9,725	Wyoming	3,003	3,349
Minnesota - Wisconsin	1,316	1,159	Churches	101,353	100,273
Mississippi	237,654	225,759	Misc./Individuals	4,277	8,370
Missouri	115,586	108,368	Total revenues received		
Montana	2,169	1,972	from the Convention	\$3,995,576	\$3,787,068
Nevada	4,557	5,276			

Note 13: Fundraising

During 2012 and 2011, the Seminary incurred fundraising costs of approximately \$240,000 and \$322,000, respectively.

Note 14: Chapel Project

The Seminary is constructing a new chapel. Management currently estimates the total project at completion to cost between \$7.7 and \$8.5 million. As of July 31, 2012 and 2011, the Seminary had recorded approximately \$7,700,000 and \$7,000,000, respectively, in construction in progress related to this chapel.

Note 15: Significant Estimates and Concentrations

Accounting principles generally accepted in the United States of America require disclosure of certain significant estimates and current vulnerabilities due to certain concentrations. Those matters include the following:

Investments

Estimates related to the valuation of investments are described in Notes 1, 3 and 10.

Beneficial Interests in Perpetual Trusts

Estimates related to the valuation of beneficial interests in perpetual trusts are described in Notes 1 and 10.

Post-Retirement Benefits

Estimates related to the accrual for post-retirement benefits are described in Note 9.

Operating Revenues

Significant revenue concentration relating to support received from the Southern Baptist Convention is discussed in Note 12.

Current Economic Conditions

The current protracted economic decline continues to present not-for profits with difficult circumstances and challenges, which in some cases have resulted in large declines in the fair value of investments and other assets, declines in contributions, constraints on liquidity and difficulty obtaining financing. The financial statements have been prepared using values and information currently available to the Seminary.

Current economic conditions have made it difficult for many donors to continue to contribute to not-for profits. A significant decline in contribution revenue could have an adverse impact on the Seminary's future operating results.

In addition, given the volatility of current economic conditions, the values of assets and liabilities recorded in the financial statements could change rapidly, resulting in material future adjustments in investment values and allowances for receivables that could negatively impact the Seminary's ability to maintain sufficient liquidity.

Independent Accountants' Report

Board of Trustees Midwestern Baptist Theological Seminary, Inc. Kansas City, Missouri

We have audited the accompanying statements of financial position of Midwestern Baptist Theological Seminary, Inc. as of July 31, 2012 and 2011, and the related statements of activities and cash flows for the years then ended. These financial statements are the responsibility of the Seminary's management. Our responsibility is to express an opinion on these financial statements based on our audits.

We conducted our audits in accordance with auditing standards generally accepted in the United States of America. Those standards require that we plan and perform the audit to obtain reasonable assurance about whether the financial statements are free of material misstatement. An audit includes examining, on a test basis, evidence supporting the amounts and disclosures in the financial statements. An audit also includes assessing the accounting principles used and significant estimates made by management, as well as evaluating the overall financial statement presentation. We believe that our audits provide a reasonable basis for our opinion.

In our opinion, the financial statements referred to above present fairly, in all material respects, the financial position of Midwestern Baptist Theological Seminary, Inc. as of July 31, 2012 and 2011, and the changes in its net assets and its cash flows for the years then ended in conformity with accounting principles generally accepted in the United States of America.

BKD, LLP Kansas City, Missouri October 15, 2012

NEW ORLEANS BAPTIST THEOLOGICAL SEMINARY

CONSOLIDATED STATEMENTS OF FINANCIAL POSITION JULY 31, 2012 AND 2011

	<u>2012</u>	<u>2011</u>
Assets:		
Cash and cash equivalents	\$ 1,075,661	\$ 496,421
Accounts receivable, less allowance for doubtful		
accounts of \$60,000 in 2012 and 2011	2,277,987	1,931,114
Accounts receivable - related organizations	760,809	290,528
Prepaid expenses and other assets	1,044,579	1,011,466
Investments	72,306,712	69,178,331
Property and equipment, net	17,146,037	15,809,891
Funds held in trust by others	2,234,654	2,265,676
Total assets	<u>\$96,846,439</u>	\$90,983,427
Liabilities:		
Accounts payable and accrued expenses	\$ 919,814	\$ 929,936
Accounts payable - related organizations	805,748	375,216
Deposits and deferred revenue	2,224,040	1,594,719
Total liabilities	3,949,602	2,899,871
Net assets:		
Unrestricted	44,507,087	41,597,958
Temporarily restricted	11,633,394	10,947,178
Permanently restricted	36,756,356	35,538,420
Total net assets	92,896,837	88,083,556
Total liabilities and net assets	<u>\$96,846,439</u>	\$90,983,427

The accompanying notes are an integral part of these financial statements.

CONSOLIDATED STATEMENT OF ACTIVITIES FOR THE YEAR ENDED JULY 31, 2012

101111111111111111111111111111111111111	ī	Inrestricted	-	Temporarily Restricted]	Permanently Restricted	Total
Revenues, gains and other support:	_						
Student tuition and fees	\$	7,606,723	\$	-	\$	-	\$ 7,606,723
Gifts:							
Southern Baptist Convention - Cooperative Program	l	7,792,804		-		-	7,792,804
Other		3,182,644		1,365,186		1,212,924	5,760,754
Endowment income		383,768		955,827		29,520	1,369,115
Investment and other income		1,074,338		1,530,460		6,514	2,611,312
Net appreciation (depreciation) in fair value							
of investments		734,758		40,315		-	775,073
Change in value of funds held in trust by others		-		-		(52,022)	(52,022)
Gifts to funds held in trust by others		-		-		21,000	21,000
Auxillary enterprises:							
Student housing		2,065,989		-		-	2,065,989
Other		36,578		-		-	36,578
Other		308,161	_	33	_		308,194
Total revenues, gains and other support	2	23,185,763	_	3,891,821		1,217,936	28,295,520
Net assets released from restrictions		3,205,605	_	(3,205,605)	_		
Expenses:							
Programs:							
Division of Biblical Studies		833,959		-		-	833,959
Division of Theological and Historical Studies		737,807		-		-	737,807
Division of Pastoral Ministries		1,069,568		-		-	1,069,568
Division of Christian Education Ministries		711,598		-		-	711,598
Division of Church and Music Ministries		445,815		-		-	445,815
Center of Evangelism and Church Growth		158,349		-		-	158,349
Leavell College		805,054		-		-	805,054
Non-Divisional Academic		4,123,734		-		-	4,123,734
Library		865,372		-		-	865,372
Support services:							
Academic Dean's Office		404,179		-		-	404,179
Registry Office		268,904		-		-	268,904
Administrative and general		2,836,500		-		-	2,836,500
Maintenance		3,637,780		-		-	3,637,780

Financial Statements: N	lew Orleans Baptist	Theological	Seminary	341
Student aid	2,036,931	-	-	2,036,931
Auxiliary enterprises:				
Student housing	2,579,640	-	-	2,579,640
Other	1,238,223	-	-	1,238,223
Capital projects	84,878	-	-	84,878
Depreciation	643,948			643,948
Total expenses	23,482,239			23,482,239
Changes in net assets	2,909,129	686,216	1,217,936	4,813,281
Net assets at beginning of year	41,597,958	10,947,178	35,538,420	88,083,556
Net assets at end of year	<u>\$44,507,087</u>	\$11,633,394	\$36,756,356	\$92,896,837

The accompanying notes are an integral part of these financial statements.

CONSOLIDATED STATEMENT OF ACTIVITIES FOR THE YEAR ENDED JULY 31, 2011

FOR THE YEAR	ENDED JULY	31, 2011		
	Unrestricted	Temporarily Restricted	Permanentl Restricted	
Revenues, gains and other support:		<u> </u>		· <u></u>
Student tuition and fees	\$ 7,021,996	\$ -	\$ -	\$ 7,021,996
Gifts:				
Southern Baptist Convention - Cooperative Program	8,185,818	_	_	8,185,818
Other	1,412,625	1,268,642	626,436	3,307,703
Endowment income	369,223	896,478	24,751	1,290,452
Investment and other income	1,019,217	1,596,381	88,524	2,704,122
Net appreciation (depreciation) in fair value				
of investments	891,018	18,764	-	909,782
Change in value of funds held in trust by others	· -	-	221,637	221,637
Gifts to funds held in trust by others	-	_	17,500	17,500
Auxillary enterprises:				,
Student housing	1,966,720	-	-	1,966,720
Other	185,096	-	-	185,096
Other	298,277	25,027		323,304
Total revenues, gains and other support	21,349,990	3,805,292	978,848	26,134,130
Net assets released from restrictions	2,722,380	(2,722,380)		
Expenses:				
Programs:				
Division of Biblical Studies	935,805	-	-	935,805
Division of Theological and Historical Studies	787,634	-	-	787,634
Division of Pastoral Ministries	996,086	-	-	996,086
Division of Christian Education Ministries	697,338	-	-	697,338
Division of Church and Music Ministries	495,457	-	-	495,457
Center of Evangelism and Church Growth	150,105	-	-	150,105
Leavell College	844,638	-	-	844,638
Non-Divisional Academic	3,716,312	-	-	3,716,312
Library	918,800	-	-	918,800
Support services:				
Academic Dean's Office	362,641	-	-	362,641
Registry Office	273,330	-	-	273,330
Administrative and general	2,888,211	-	-	2,888,211
Maintenance	3,682,899	-	-	3,682,899
Student aid	1,755,855	-	-	1,755,855
Auxiliary enterprises:				
Student housing	2,560,529	-	-	2,560,529
Other	1,298,775	-	-	1,298,775
Capital projects	767,805	-	-	767,805
Depreciation	642,288	_		642,288
Total expenses	23,774,508			23,774,508
Changes in net assets	297,862	1,082,912	978,848	2,359,622
Net assets at beginning of year	41,300,096	9,864,266	34,559,572	85,723,934
Net assets at end of year	<u>\$41,597,958</u>	<u>\$10,947,178</u>	<u>\$35,538,420</u>	<u>\$88,083,556</u>

The accompanying notes are an integral part of these financial statements.

CONSOLIDATED STATEMENTS OF CASH FLOWS								
FOR THE YEARS ENDED JULY 31, 2012 AND 2011								
	<u>2012</u>	<u>2011</u>						
Cash flows from operating activities:								
Change in net assets	\$ 4,813,281	\$ 2,359,622						
Adjustments to reconcile change in net assets to								
net cash provided by operating activities:								
Depreciation	643,948	642,288						
Net appreciation in fair value of investments	(775,073)	(909,782)						
Change in value of funds held in trust by others	52,022	(221,637)						
Gifts to funds held in trust by others	(21,000)	(17,500)						
Increase in cash value of life insurance	(12,461)	(94,009)						
Decrease (increase) in operating assets:								
Accounts receivable	(346,873)	93,043						
Prepaid expenses and other assets	(33,113)	38,161						
Accounts receivable - related organizations	(470,281)	180,914						
Increase (decrease) in operating liabilities:								
Accounts payable and accrued expenses	(10,122)	111,844						
Accounts payable - related organizations	430,532	375,216						
Deposits and deferred revenue	629,321	(38,466)						
Contributions restricted for long-term investment	_(1,212,924)	(626,436)						
Net cash provided by operating activities	3,687,257	1,893,258						
Cash flows from investing activities:								
Purchase of investments	(16,763,633)	(24,538,469)						
Sale of investments	13,722,065	19,358,739						
Payments on investment notes receivable	700,721	3,153,324						
Purchase of property and equipment	(1,980,094)	<u>(526,159</u>)						
Net cash used by investing activities	(4,320,941)	(2,552,565)						
Cash flows from financing activities:								
Proceeds from contributions restricted for:								
Investment in endowment	1,212,924	626,436						
Increase (decrease) in cash and cash equivalents	579,240	(32,871)						
Cash and cash equivalents - beginning of year	496,421	529,292						
Cash and cash equivalents - end of year	<u>\$ 1,075,661</u>	<u>\$ 496,421</u>						

NOTES TO CONSOLIDATED FINANCIAL STATEMENTS

Note 1 - NATURE OF ACTIVITIES AND SUMMARY OF SIGNIFICANT ACCOUNTING POLICIES Nature of Activities

The consolidated financial statements include the accounts of the New Orleans Baptist Theological Seminary (Seminary) and the New Orleans Baptist Seminary Foundation (Foundation). The Seminary is an agency of the Southern Baptist Convention (SBC) and is governed by a Board of Trustees elected by the SBC. The Foundation is a nonprofit corporation organized under the laws of the State of Louisiana to provide financial support to the Seminary.

Because these entities (hereafter collectively termed the "Seminary") are under common control and management and share the same facilities and other resources, the accompanying financial statements include these entities on a consolidated basis. All significant intercompany balances and transactions have been eliminated.

The Seminary is funded primarily by the SBC Cooperative Program, student tuition and fees, and gifts from others.

Basis of Accounting

The financial statements of the Seminary have been prepared on the accrual basis of accounting and accordingly reflect all significant receivables, payables, and other liabilities.

Basis of Presentation

The financial statement presentation is presented as required by the Not-For-Profit Entities Classification of Net Assets Topic of the FASB Accounting Standards Codification. Under those provisions, net assets and revenues, gains, and losses are classified based on the existence or absence of donor-imposed restrictions as follows:

- · Unrestricted net assets Net assets that are not subject to donor-imposed stipulations.
- Temporarily restricted net assets Net assets subject to donor-imposed stipulations that can be fulfilled by actions
 of the Seminary pursuant to those stipulations or that expire by the passage of time.
- Permanently restricted net assets Net assets subject to donor-imposed stipulations that they be maintained permanently by the Seminary. Generally, the donors of such assets permit the Seminary to use all or part of the income earned on the assets.

Use of Estimates

The preparation of financial statements in conformity with accounting principles generally accepted in the United States of America includes the use of estimates that affect the financial statements. Accordingly, actual results could differ from those estimates.

Cash and Cash Equivalents

For purposes of the statement of cash flows, cash equivalents include time deposits, sweep accounts, and all highly liquid debt instruments with original maturities of three months or less, except that such investments purchased with endowment assets or deposits with trustees are classified as long-term investments.

At times, the Seminary maintains deposits with high quality financial institutions in amounts that are in excess of federal insurance limits.

Accounts Receivable

Accounts receivable include student accounts receivable and other receivables. Student accounts receivable represent amounts due for tuition, fees, and room and board from currently enrolled and former students. The Seminary extends unsecured credit to students in connection with their studies. Accounts receivable are stated at the amount management expects to collect from outstanding balances. Management provides for probable uncollectible amounts through a provision for bad debt expense and an adjustment to a valuation allowance based on its assessment of the current status of individual accounts. Balances that are still outstanding after management has used reasonable collection efforts are written off through a charge to the valuation allowance and a credit to accounts receivable.

The Seminary's policy is to allow students to register in advance during the summer preceding fall classes. Uncollected billings for student tuition and fees at July 31, 2012 and 2011 for the fall semester are included in accounts receivable. In addition, billings for tuition and fees at July 31, 2012 and 2011, in advance of the commencement of the fall semester, are recorded as deferred revenue. Tuition and fees are recognized as revenues in the period in which the related educational instruction occurs.

Investments

Investments in marketable and debt securities are stated at fair value. Real estate investments are stated at cost or fair value at the date of gift. Notes receivable are valued at their outstanding principal balance. Life insurance policies are stated at their stated cash values. Restricted gains and investment income whose restrictions are met in the period the gains or income are recognized are reported as unrestricted revenue and gains.

Property and Equipment

Property and equipment are stated primarily at cost or, if donated, at the approximate fair market value at the date of donation, less accumulated depreciation. Depreciation is computed on the straight-line method over the estimated useful lives of the assets (which range from 5 to 67 years). Expenditures for new construction, major renewals and replacements, and equipment are capitalized.

Contributions of long-lived assets or contributions restricted for acquisition of long-lived assets are reported as increases in temporarily restricted net assets. Restrictions are considered met, and an appropriate amount reclassified to unrestricted net assets, over the useful life of the long-lived assets as calculated by the Seminary's depreciation policy.

Contributions

The Seminary accounts for contributions in accordance with the related topics in the FASB Accounting Standards Codification. Contributions, including unconditional promises to give, are recognized as revenues in the period received. Conditional promises to give are not recognized until they become unconditional; that is, when the conditions on which they depend are substantially met. Contributions of assets other than cash are recorded at their estimated fair value. Contributions to be received after one year are discounted at an appropriate discount rate commensurate with the risks involved. Amortization of discounts is recorded as additional contribution revenue in accordance with donor-imposed restrictions, if any, on the contributions.

Restricted contributions whose restrictions are met in the period the contributions are received are reported as unrestricted contributions.

At July 31, 2012 and 2011, no conditional promises to give or contributions to be received after one year existed.

Income Taxes

The Seminary is a nonprofit organization that is exempt from federal income tax under Internal Revenue Code Section 501(c)(3).

Reclassifications

Certain prior year information has been reclassified to conform to current year presentation.

Date of Management Evaluation

Management has evaluated subsequent events through October 31, 2012, the date on which the financial statements were available to be issued.

Note 2 - CONCENTRATION OF CREDIT

The Seminary maintains its cash accounts generally with financial institutions located in the Greater New Orleans area. Cash balances are insured by the FDIC up to \$250,000. At July 31, 2012 and 2011, the Seminary had cash balances that exceeded the balance insured by the FDIC by \$1,005,948 and \$369,787, respectively. The seminary also maintains cash balances with investment management companies that are not insured.

Note 3 - ACCOUNTS RECEIVABLE

Accounts receivable at July 31, 2012 and 2011 are comprised of the following:

	<u>2012</u>	<u>2011</u>
Student accounts	\$2,174,326	\$1,849,776
Other accounts	103,661	81,338
Total	<u>\$2,277,987</u>	\$1,931,114

Note 4 - INVESTMENTS

Investments are stated at fair value at July 31, 2012 and 2011 and are summarized as follows:

At July 31, 2012:		Fair	Unrealized Appreciation
	Cost	<u>Value</u>	(Depreciation)
Investments administered by Baptist Foundations (Pooled):			
Southern Baptist Foundation	\$ 15,593,345	\$ 16,255,656	\$ 662,311
Baptist Foundation of Texas	787,220	915,817	128,597
Louisiana Baptist Foundation	628,170	670,220	42,050
Baptist Foundation of Alabama	326,556	342,855	16,299
Other private money managers:			
Summit Wealth Management, Inc.:			
Domestic equity securities	1,347,155	1,390,711	43,556
Government bonds	726,502	743,993	17,491
Corporate bonds	5,736,859	6,005,906	269,047
Short-term cash investments	571,679	580,268	8,589
Greenwich Investment Management, Inc.:			
Domestic equity securities	5,922,269	6,209,682	287,413
Government bonds	3,493,178	3,660,132	166,954
Corporate bonds	815,105	815,706	601
Short-term cash investments	895,453	895,453	-
Notes receivable	31,914,965	31,914,965	-
Real estate	1,186,841	1,186,841	-
Cash value of insurance policies	569,261	569,261	-
Other	149,246	149,246	_
Total	<u>\$ 70,663,804</u>	\$ 72,306,712	<u>\$ 1,642,908</u>

The following schedule summarizes investment return and its classification in the statement of activities:

<u>Unrestricted</u> \$ 1,458,106 734,758 \$ 2,192,864	Temporarily Restricted \$ 2,486,287	Permanently <u>Restricted</u> \$ 36,034 <u>\$ 36,034</u>	Total \$3,980,427
			Unrealized
			Appreciation
	Cost	<u>Value</u>	(Depreciation)
ations (Pooled):			
	. , ,	. , ,	\$ 227,539
	,	,	123,273
			19,152
	325,352	338,233	12,881
	, ,	, ,	(21,372)
		,	(678)
	, ,	, ,	235,210
	1,932,102	1,935,982	3,880
	4,504,822	4,637,951	133,129
	4,039,741	4,173,938	134,197
	740,015	740,638	623
	817,308	817,308	-
	32,615,686	32,615,686	-
	1,186,841	1,186,841	-
	556,800	556,800	-
	151,255	151,255	_
	\$ 68,310,497	\$ 69,178,331	<u>\$ 867,834</u>
	\$ 1,458,106 734,758	Unrestricted \$ 1,458,106	Unrestricted \$ 1,458,106 \$ 2,486,287 \$ 36,034 \$ 40,315 \$ 52,192.864 \$ 2,526,602 \$ 36,034 \$ 36,034 \$ 40,315 \$ 52,192.864 \$ 2,526,602 \$ 36,034 \$ 40,315 \$ 52,192.864 \$ 2,526,602 \$ 36,034 \$ 40,315 \$ 52,526,602 \$ 36,034 \$ 56

The following schedule summarizes investment return and its classification in the statement of activities:

		Temporarily	Permanently	
	Unrestricted	Restricted	Restricted	<u>Total</u>
Investment income and net realized gains	\$ 1,388,440	\$ 2,492,859	\$ 113,275	\$3,994,574
Net unrealized gains (losses)	891,018	18,764	<u>-</u>	909,782
Total investment return	\$ 2,279,458	\$ 2,511,623	\$ 113,275	\$4,904,356

All investment income is available for current operations, except that portion attributable to donor-restricted investments which is required to be reinvested.

Notes receivable included in investments are summarized as follows:

	2012	2011
Notes receivable from related parties	\$ 28,114,965	\$ 28,815,686
Note receivable from sale of North Georgia property, monthly interest		
at rates from 5.25% to 6.58%, all principal due February, 28, 2030,		
secured by North Georgia Campus real estate	3,800,000	3,800,000
Total	\$ 31,914,965	\$ 32,615,686

Note 5 - FAIR VALUE MEASUREMENT

The fair value measurement topic of the FASB Accounting Standards Codification defines fair value, establishes a framework for measuring fair value under generally accepted accounting principles and enhances disclosures about fair value measurements. Fair value is defined under these standards as the exchange price that would be received for an asset or paid to transfer a liability (an exit price) in the principal or most advantageous market for the asset or liability in an orderly transaction between market participants on the measurement date.

These standards establish a hierarchy of valuation inputs based on the extent to which the inputs are observable in the marketplace. Observable inputs reflect market data obtained from sources independent of the Seminary and unobservable inputs reflect the Seminary's own assumptions about how market participants would value an asset or liability based on the best information available. Valuation techniques used to measure fair value under these standards must maximize the use of observable inputs and minimize the use of unobservable inputs. The standard describes a fair value hierarchy based on three levels of inputs, of which the first two are considered observable and the last unobservable, that may be used to measure fair value.

The following describes the hierarchy of inputs used to measure fair value and the primary valuation methodologies used by the Seminary for financial instruments measured at fair value on a recurring basis. The three levels of inputs are as follows:

- Level 1 Quoted prices in active markets for identical assets or liabilities.
- Level 2 Inputs other than Level 1 that are observable, either directly or indirectly, such as quoted prices for similar assets or liabilities; quoted prices in markets that are not active; or other inputs that are observable or can be corroborated by observable market data for substantially the same term of the assets or liabilities.
- Level 3 Unobservable inputs that are supported by little or no market activity and that are significant to the fair
 value of the assets or liabilities.

A financial instrument's categorization within the valuation hierarchy is based upon the lowest level of input that is significant to the fair value measurement.

The following tables present the financial instruments carried at fair value as of July 31, 2012 and 2011, by the codification valuation hierarchy defined above and those investments carried at cost:

1	[]	١,,	2	1	20	۱ 1	2
J	·u	LV		1.	21	"	. 4

	Quoted Prices In Active Markets	Significant Other Observable Inputs	Unobservable Inputs	Total Fair
Assets:	<u>(Level 1)</u>	_(Level 2)	(Level 3)	Value
Investments administered by				
Baptist Foundations (Pooled):				
Southern Baptist Foundation	\$ 16,255,656	\$ -	\$ -	\$ 16,255,656
Baptist Foundation of Texas	915,817	-	-	915,817
Louisiana Baptist Foundation	670,220	-	-	670,220
Baptist Foundation of Alabama	342,855	-	-	342,855
Other private money managers:				
Summit Wealth Management, Inc.:				
Domestic equity securities	1,390,711	-	-	1,390,711
Government bonds	743,993	-	-	743,993
Corporate bonds	6,005,906	-	-	6,005,906
Short-term cash investments	580,268	-	-	580,268

Greenwich Investment Management, Inc.:

6 200 602

Domestic equity securities	6,209,682	-	-	6,209,682
Government bonds	3,660,132	-	-	3,660,132
Corporate bonds	815,706	-	-	815,706
Short-term cash investments	895,453	-	-	895,453
Notes receivable	-	-	31,914,965	31,914,965
Real estate	-	-	1,186,841	1,186,841
Cash value of insurance policies	-	-	569,261	569,261
Other	134,917		14,329	149,246
Total	\$ 38,621,316	<u>\$</u>	<u>\$ 33,685,396</u>	<u>\$ 72,306,712</u>
July 31, 2011				
	Quoted Prices	Significant Othe	r Significant	
	In Active	Observable	Unobservable	Total
	Markets	Inputs	Inputs	Fair
Assets:	(Level 1)	(Level 2)	(Level 3)	Value
Investments administered by				
Baptist Foundations (Pooled):				
Southern Baptist Foundation	\$ 14,107,166	\$ -	\$ -	\$ 14,107,166
Baptist Foundation of Texas	892,288	-	-	892,288
Louisiana Baptist Foundation	646,711	-	-	646,711
Baptist Foundation of Alabama	338,233	-	-	338,233
Other private money managers:				
Summit Wealth Management, Inc.:				
Domestic equity securities	1,236,240	-	-	1,236,240
Government bonds	301,394	-	-	301,394
Corporate bonds	4,839,900	-	-	4,839,900
Short-term cash investments	1,935,982	-	-	1,935,982
Greenwich Investment Management, Inc.:				
Domestic equity securities	4,637,951	-	-	4,637,951
Government bonds	4,173,938	-	-	4,173,938
Corporate bonds	740,638	-	-	740,638
Short-term cash investments	817,308	-	-	817,308
Notes receivable	-	-	32,615,686	32,615,686
Real estate	-	-	1,186,841	1,186,841
Cash value of insurance policies	-	-	556,800	556,800
Other	136,926	_	14,329	151,255
Total	\$ 34,804,675	<u>\$</u>	\$ 34,373,656	<u>\$ 69,178,331</u>

Investments included in Level 3 primarily consist of the Seminary's ownership in alternative investments (principally real estate, notes receivable and cash value of life insurance, and other similar funds).

The methods used to provide values for the above may produce a fair value calculation that may not be indicative of net realizable value or reflective of future fair values. Furthermore, while the Seminary believes its valuation methods are appropriate and consistent with other market participants, the use of different methodologies or assumptions to determine the fair value of certain financial instruments could result in a different estimate of fair value at the reporting date.

Note 6 - PROPERTY AND EQUIPMENT

Property and equipment consists of the following at July 31, 2012 and 2011:

	<u>2012</u>	<u>2011</u>
Land and improvements	\$ 2,845,870	\$ 2,814,085
Leasehold improvements	934,085	934,085
Buildings, furniture and equipment	31,252,542	29,334,733
Library books and microfilm	2,014,620	2,014,620
Total property and equipment	37,047,117	35,097,523
Accumulated depreciation	19,901,080	19,287,632
Net property and equipment	<u>\$ 17,146,037</u>	\$ 15,809,891

Depreciation for the years ended July 31, 2012 and 2011 totaled \$643,948 and \$642,288, respectively.

Note 7 - FUNDS HELD IN TRUST BY OTHERS

Various Baptist foundations administer perpetual trusts for the benefit of the Seminary. These trusts are neither in the possession nor under the control of the Seminary, but are held and administered by the foundations with the Seminary deriving only income from such funds. Such investments are recorded in the consolidated statements of financial position at the fair market value of the principal amounts as of July 31, 2012 and 2011, respectively. The principal amounts are not subject to withdrawal by the Seminary. The total amounts distributed by the trusts to the Seminary for the years ended July 31, 2012 and 2011 were \$100,978 and \$107,129, respectively.

Note 8 - DEPOSITS AND DEFERRED REVENUE

Deposits and deferred revenues at July 31, 2012 and 2011 are comprised of the following:

	<u>2012</u>	2011
Deferred tuition and fees	\$ 2,029,446	\$ 1,573,659
Deferred Cooperative Program receipts	173,194	-
Apartment/dorm deposits	21,400	21,060
Total	<u>\$ 2,224,040</u>	<u>\$ 1,594,719</u>

Note 9 - NET ASSETS

Net assets at July 31, 2012 and 2011 consist of the following:

July 31, 2012

		Temporarily	Permanently	2012
Classification	Unrestricted	Restricted	Restricted	<u>Total</u>
Endowment	\$12,866,575	\$ 9,261,415	\$36,756,356	\$58,884,346
Investment in physical plant	27,189,737	-	-	27,189,737
Operating	4,450,775	-	-	4,450,775
Student aid	-	1,579,263	-	1,579,263
Student loan		792,716	<u>-</u>	792,716
Total	<u>\$44,507,087</u>	<u>\$11,633,394</u>	<u>\$36,756,356</u>	\$92,896,837
July 31, 2011				
		Temporarily	Permanently	2011
Classification	Unrestricted	Restricted	Restricted	<u>Total</u>
Endowment	\$12,024,497	\$ 8,595,715	\$35,538,420	\$56,158,632
Investment in physical plant	25,408,400	-	-	25,408,400
Operating	4,165,061	-	-	4,165,061
Student aid	-	1,588,688	-	1,588,688
Student loan		762,775		762,775
Total	\$41,597,958	\$10,947,178	\$35,538,420	\$88,083,556

Endowment consists of resources that have been restricted by the donor, trust, split interest agreements, or designated by the Board for investment to provide future resources to support the Seminary's activities. Temporarily restricted endowment includes unappropriated gains. Unrestricted operating includes funds that have been internally designated for use by various departments and programs throughout the Seminary.

Net assets associated with endowment funds, including funds designated by the Board to function as endowments, are classified and reported based on the existence or absence of donor imposed restrictions.

The Board of the Seminary has interpreted the "Uniform Prudent Management of Institutional Funds Act" (UPMIFA) as requiring the preservation of the original gift as of the gift date of the donor-restricted endowment funds absent explicit donor stipulations to the contrary. As a result of this interpretation, the Seminary classifies as permanently restricted net assets, (a) the original value of gifts donated to the permanent endowment, (b) the original value of the subsequent gifts to the permanent endowment, and (c) accumulations to the permanent endowment made in accordance with the direction of the applicable donor gift instrument at the time the accumulation is added to the fund. The remaining portion of the donor-restricted endowment fund that is not classified in permanently restricted net assets is classified as temporarily restricted net assets until those amounts are appropriated for expenditure in a manner consistent with the standard of prudence prescribed by UPMIFA.

Changes in endowment net assets for the years ended July 31, 2012 and 2011 consist of the following:

July 31, 2012

		Temporarily	Permanently	2012
	Unrestricted	Restricted	Restricted	<u>Total</u>
Endowment net assets,				
beginning of year	\$12,024,497	\$ 8,595,715	\$35,538,420	\$56,158,632
Investment return:				
Endowment fund income	29,593	402,093	29,520	461,206
Other endowment income	412,214	1,490,279	6,514	1,909,007
Realized and unrealized				
gains and losses	547,079	-	-	547,079
Change in value of funds held				
in trust by others	-	-	(52,022)	(52,022)
Gifts to funds held in trust by others	-	-	21,000	21,000
Gifts	38,612	25,600	1,212,924	1,277,136
Transfers to other temporarily				
restricted net assets	-	9,407	-	9,407

Transfers to other unrestricted funds Appropriation of endowment	69,761	-	-	69,761
assets for expenditures	(255,181)	(1,261,679)	_	(1,516,860)
Endowment fund assets, end of year	\$12,866,575	\$ 9,261,415	\$36,756,356	\$58,884,346
Endowment rand assets, end or year	<u>\$12,000,575</u>	<u>\$\psi\$ 7,201,113</u>	<u>\$50,750,550</u>	<u>\$50,001,510</u>
July 31, 2011				
		Temporarily	Permanently	2011
	Unrestricted	Restricted	Restricted	<u>Total</u>
Endowment net assets,				
beginning of year	\$11,019,113	\$ 7,843,420	\$34,559,572	\$53,422,105
Investment return:				
Endowment fund income	27,506	375,546	24,751	427,803
Other endowment income	426,621	1,564,243	88,524	2,079,388
Realized and unrealized				
gains and losses	761,253	5,485	-	766,738
Change in value of funds held				
in trust by others	-	-	221,637	221,637
Gifts to funds held in trust by others	-	-	17,500	17,500
Gifts	88,815	25,696	626,436	740,947
Transfers to other temporarily				
restricted net assets	-	(16,628)	-	(16,628)
Transfers to other unrestricted funds	(54,068)	-	-	(54,068)
Appropriation of endowment				
assets for expenditures	(244,743)	(1,202,047)	<u>-</u>	_(1,446,790)
Endowment fund assets, end of year	\$12,024,497	\$ 8,595,715	\$35,538,420	\$56,158,632

Note 10 - RETIREMENT PROGRAM

The Seminary participates in the retirement program of Guidestone Financial Resources under which the Seminary contributes an amount equal to a percentage of each employee's annual salary. The Seminary's policy is to fund all pension costs in the period earned by the employee. Total pension expenditures for the years ended July 31, 2012 and 2011 were \$604,919 and \$564,200, respectively.

Note 11 - GIFTS

The Seminary receives a large portion of its operating revenues from gifts, of which a substantial portion is received from the Cooperative Program of the Southern Baptist Convention. Cooperative Program gifts are recorded ratably over the year based on the annual budget allocation of the Convention. Gifts are summarized as follows:

		Southern Cooperative	Baptist Convention	
	Total	Program	Designated	Other
New Orleans Baptist Theological Seminary				
Alabama	\$ 954,230	\$ 738,681	\$ 256	\$ 215,293
Alaska	9,223	9,123	-	100
Arizona	34,369	33,219	-	1,150
Arkansas	381,320	360,697	-	20,623
California	101,574	88,499	-	13,075
Churches – miscellaneous	207,248	202,069	5,179	-
Colorado	1,028,019	24,389	-	1,003,630
Connecticut	9,500	-	-	9,500
Dakota Fellowship	1,853	1,853	-	-
District of Columbia	1,381	1,381	-	-
Florida	701,744	531,793	-	169,951
Georgia	1,021,202	807,580	5,374	208,248
Hawaii	15,182	15,157	-	25
Idaho	90	-	-	90
Illinois	101,911	98,961	-	2,950
Indiana	38,413	38,403	-	10
International	3,400	-	-	3,400
Iowa	5,070	4,010	-	1,060
Kansas and Nebraska	25,657	25,602	-	55
Kentucky	411,071	394,226	-	16,845
Louisiana	2,673,504	327,508	375	2,345,621
Maryland and Delaware	78,093	74,353	-	3,740
Massachusetts	50	-	-	50
Michigan	25,823	13,113	-	12,710
Minnesota – Wisconsin	2,653	2,623	-	30

Financial Statements: New Orleans Baptist Theological Seminary

Financial Statements	. New Officials D	oapust rneon	igicai Seminai y	347
Miscellaneous Individuals	13,708	8,526	-	5,182
Mississippi	1,158,542	473,812	-	684,730
Missouri	232,660	230,445	20	2,195
Montana	4,430	4,325	105	_
Nevada	11,335	9,085	-	2,250
New England	3,591	3,591	-	_
New Jersey	15,350	-	-	15,350
New Mexico	44,348	38,923	-	5,425
New York	9,272	8,672	-	600
North Carolina	477,609	429,148	528	47,933
Northwest	28,001	28,001	-	_
Ohio	72,386	70,464	-	1,922
Oklahoma	448,306	423,817	-	24,489
Oregon	560	-	-	560
Pennsylvania and S. Jersey	8,561	8,426	-	135
Puerto Rico/Virgin Islands	206	206	-	-
South Carolina	515,777	479,306	-	36,471
Tennessee	695,510	609,360	6,187	79,963
Texas – BGCT	1,003,618	474,105	4,961	524,552
Texas - SBTC	600,821	600,821	-	-
Utah and Idaho	7,265	7,092	-	173
Virginia – BGAV	71,740	71,740	-	-
Virginia – SBCV	225,893	167,967	-	57,926
Washington	2,005	-	-	2,005
West Virginia	19,209	18,939	-	270
Wyoming	5,987	5,987		
Total	13,509,270	7,965,998	22,985	5,520,287
Add deferred, beginning of year		_	-	
Total	13,509,270	7,965,998	22,985	5,520,287
Less deferred, end of year	173,194	173,194		=
Total	<u>\$ 13,336,076</u>	<u>\$ 7,792,804</u>	<u>\$ 22,985</u>	<u>\$ 5,520,287</u>
New Orleans Baptist				
Seminary Foundation				
Total	<u>\$ 217,482</u>	<u>\$</u>	<u>\$</u>	<u>\$ 217,482</u>
Consolidated Total	<u>\$ 13,553,558</u>	<u>\$ 7,792,804</u>	<u>\$ 22,985</u>	\$5,737,769
Gifts are summarized in the statement	of activities as follows:			

Southern Baptist Convention – Cooperative Program	\$ 7,792,804
Other	5,760,754
Total	\$13,553,558

Note 12 - RELATED-PARTY TRANSACTIONS

The Seminary's relationship with Providence Housing Corporation and Providence Educational Foundation is considered to be a related-party relationship. Both the Corporation and the Foundation have an economic interest in the Seminary in that the activities of the Corporation and the Foundation are solely for the benefit of the Seminary. However, the Seminary, by definition, does not have a controlling financial interest in the two organizations in that each of the organizations is a self-sustaining entity with a self-perpetuating Board of Trustees. Consequently, neither the Corporation nor the Foundation has been consolidated with the Seminary. The terms of the activities are equivalent to those that prevail in arm's-length transactions. The following summarizes financial information related to the Seminary, the Corporation, and the Foundation.

Accounts Receivable/Payable

The Seminary has various accounts receivable/payable with Providence Housing Corporation and Providence Educational Foundation, which are related parties. Both the Corporation and the Foundation are operated for the benefit of the Seminary. As of July 31, 2012 and 2011, the following accounts receivable/payable existed:

	<u>2012</u>	<u>2011</u>
Accounts receivable:		
Providence Housing Corporation	\$ -	\$ 174,136
Providence Education Foundation	760,809	116,392
Total	<u>\$ 760,809</u>	\$ 290,528
Accounts payable:		
Providence Housing Corporation	\$ 670	\$ 113,498
Providence Education Foundation	805,078	261,718
Total	<u>\$ 805,748</u>	<u>\$ 375,216</u>

Notes Receivable

Notes receivable from related parties as of July 31, 2012 and 2011 consist of the following:

	<u>2012</u>	<u>2011</u>
Providence Housing Corporation New Orleans Baptist Theological Seminary 10% note with monthly installments of \$5,026, due July 2012, unsecured	\$ -	\$ 57,149
New Orleans Baptist Theological Seminary 3.5% term note, due on demand, unsecured	382,000	382,000
New Orleans Baptist Theological Seminary 9% note with monthly installments of \$2,841, due December 2015, unsecured	99,923	123,805
New Orleans Baptist Seminary Foundation 7% note with monthly installments of \$26,987, due June 2034, unsecured	3,618,611	3,684,995
New Orleans Baptist Theological Seminary 7% note with monthly installments of \$10,649, due January 2034, unsecured	1,417,872	1,445,081
New Orleans Baptist Seminary Foundation 7% note with monthly installments of \$22,769, due August 2028, unsecured	2,632,996	2,718,636
New Orleans Baptist Theological Seminary 7% note with monthly installments of \$18,714, due July 2018, unsecured	1,097,463	1,239,520
New Orleans Baptist Theological Seminary 7% note with monthly installments of \$25,399, due February 2035, unsecured	3,452,269	3,512,390
New Orleans Baptist Seminary Foundation 7% note with monthly installments of \$33,265, due April 2036, unsecured	4,622,082	4,694,926
New Orleans Baptist Theological Seminary 7% note with monthly installments of \$33,265, due July 2035, unsecured	4,557,371	4,634,578
New Orleans Baptist Theological Seminary 6% note with monthly installments of \$2,548, due August 1, 2040, unsecured	<u>414,715</u> <u>22,295,302</u>	420,228 22,913,308
Providence Educational Foundation New Orleans Baptist Theological Seminary 7% note, interest due monthly, principal due on or before December 2019, unsecured	1,200,000	1,200,000
New Orleans Baptist Seminary Foundation 7% note, with monthly installments of \$15,641, due January 2034, unsecured	2,082,498	2,122,463
New Orleans Baptist Theological Seminary 7% note with monthly installments of \$15,639, due November 2034	2,122,450	2,159,687
New Orleans Baptist Theological Seminary 6% note with monthly installments of \$2,548, due August 1, 2040, unsecured	414,715	420,228
Total notes receivable	5,819,663 \$ 28,114,965	5,902,378 \$ 28,815,686

The above notes receivable from related parties are included in investments on the Seminary's consolidated statement of financial position.

Lease Agreements

Providence Housing Corporation

The Seminary leases all of the property of the Corporation, which consists of apartment and residential rental units and land. Under the terms of the lease, which is a year-to-year lease, the Seminary paid annual rentals of \$2,491,440 and \$2,484,090 for 2012 and 2011, respectively.

Providence Educational Foundation

The Seminary leases facilities from the Foundation to house the Nelson L. Price Center for Urban Ministries and the Florida Apartments. Rent paid in 2012 and 2011 by the Seminary to the Foundation for these facilities totaled \$433,200 and \$528.850, respectively.

Contracted Services

Providence Educational Foundation

The Foundation contracts with the Seminary to provide services for radio station and rental operations. These services include personnel costs, rent and other costs. The amount reimbursed to the Seminary for 2012 and 2011 totaled \$539,398 and \$609,996, respectively.

Financial Statements: New Orleans Baptist Theological Seminary

Summary of Financial Information

A summary of financial information at July 31, 2012 and 2011 for Providence Housing Corporation and Providence Educational Foundation is as follows:

	2	2012		11
	Providence	Providence	Providence	Providence
	Housing	Educational	Housing	Educational
	Corporation	Foundation	Corporation	Foundation
Total assets	\$ 30,010,141	<u>\$ 12,357,977</u>	\$ 30,733,499	<u>\$ 11,663,128</u>
Total liabilities	<u>\$ 22,350,614</u>	\$ 6,580,471	<u>\$ 23,155,990</u>	<u>\$ 6,018,770</u>
Net assets	<u>\$ 7,659,527</u>	<u>\$ 5,777,506</u>	<u>\$ 7,577,509</u>	<u>\$ 5,644,358</u>
Revenue	<u>\$ 2,545,390</u>	<u>\$ 1,431,006</u>	<u>\$ 2,529,167</u>	<u>\$ 1,549,562</u>
Expenses	<u>\$ 2,463,372</u>	<u>\$ 1,297,858</u>	<u>\$ 2,452,985</u>	<u>\$1,299,7150</u>

Note 13 - RISKS AND UNCERTAINTIES

The Seminary invests in various investment securities. Investment securities are exposed to various risks such as interest rate, market, and credit risks. Due to the level of risk associated with certain investment securities, it is at least reasonably possible that changes in the values of investment securities will occur in the near term and those changes could materially affect investment account balances included in the Seminary's financial statements.

INDEPENDENT AUDITOR'S REPORT

Board of Trustees

New Orleans Baptist Theological Seminary

We have audited the accompanying consolidated statements of financial position of New Orleans Baptist Theological Seminary as of July 31, 2012 and 2011, and the related consolidated statements of activities and cash flows for the years then ended. These consolidated financial statements are the responsibility of the Seminary's management. Our responsibility is to express an opinion on these consolidated financial statements based on our audits.

We conducted our audits in accordance with auditing standards generally accepted in the United States of America. Those standards require that we plan and perform the audits to obtain reasonable assurance about whether the consolidated financial statements are free of material misstatement. An audit includes examining, on a test basis, evidence supporting the amounts and disclosures in the consolidated financial statements. An audit also includes assessing the accounting principles used and significant estimates made by management, as well as evaluating the overall consolidated financial statement presentation. We believe that our audits provide a reasonable basis for our opinion.

In our opinion, the consolidated financial statements referred to above present fairly, in all material respects, the financial position of New Orleans Baptist Theological Seminary as of July 31, 2012 and 2011, and the changes in its net assets and its cash flows for the years then ended in conformity with accounting principles generally accepted in the United States of America.

Our audits were conducted for the purpose of forming an opinion on the consolidated financial statements referred to in the first paragraph taken as a whole. The accompanying information on pages 25 to 30 is presented for purposes of additional analysis and is not a required part of the above consolidated financial statements. Such information is the responsibility of management and was derived from and relates directly to the underlying accounting and other records used to prepare the consolidated financial statements. The information has been subjected to the auditing procedures applied in the audits of the consolidated financial statements referred to above and certain additional procedures, including comparing and reconciling such information directly to the underlying accounting and other records used to prepare the consolidated financial statements or to the consolidated financial statements themselves, and other additional procedures in accordance with auditing standards generally accepted in the United States of America. In our opinion, the information is fairly stated in all material respects in relation to the consolidated financial statements taken as a whole.

MWH Group, P.C. Wichita Falls, Texas October 31, 2012

SOUTHEASTERN BAPTIST THEOLOGICAL SEMINARY, INC. Consolidated Statements of Financial Position

July 31, 2012 and 2011

Assets	<u>2012</u>	<u>2011</u>
Cash	\$ 8,901,982	\$ 6,767,862
Accounts and notes receivable, less allowance for doubtful	4 0,00-,00-	4 0,101,002
accounts 2012 \$141,296; 2011 \$132,104	434,964	327,283
Prepaid expenses and other assets	314,288	436,177
Investments (Notes 2, 5, and 14)	22,379,353	22,909,940
Assets held for sale (Note 5)	20,000	520,000
Unamortized debt issuance costs	211,494	231,139
Property and equipment, net (Note 3)	38,905,063	39,729,052
Beneficial interests in split-interest agreements (Notes 4 and 5)	2,710,902	2,686,033
Total assets	<u>\$ 73,878,046</u>	\$ 73,607,486
Liabilities and Net Assets		
Accounts payable and other accrued expenses	\$ 811,444	\$ 734,296
Student deposits	746,795	763,045
Deferred revenue	711,887	558,444
Postretirement benefit liability (Note 7)	9,511,254	7,304,562
Bonds payable (Note 9)	6,775,000	7,170,000
Capital lease obligation (Note 15)	340,517	
Total liabilities	18,896,897	16,530,347
Commitments and Contingencies (Notes 6, 7, 8, 9, 15, and 16)		
Net assets (Note 14)		
Unrestricted (Note 10)	29,115,704	30,782,763
Temporarily restricted (Note 11)	9,512,321	10,372,020
Permanently restricted (Note 12)	16,353,124	_15,922,356
Total net assets	54,981,149	57,077,139
Total liabilities and net assets	<u>\$ 73,878,046</u>	\$ 73,607,486

See Notes to Consolidated Financial Statements.

Consolidated Statements of Activities Years Ended July 31, 2012 and 2011

Tear's Ended	only 51, 2012 and	4 2011		
	2012			
	Unrestricted	Temporarily Restricted	Permanentl Restricted	y <u>Total</u>
Revenues, gains, and other support:				
Gross tuition and fees	\$ 10,044,177	\$ -	\$ -	\$ 10,044,177
Less institutional grants	1,137,451			1,137,451
	8,906,726	-	-	8,906,726
Sales and services of auxiliary enterprises	4,178,964	-	-	4,178,964
SBC Cooperative Program	7,743,301	-	-	7,743,301
Private gifts and bequests	803,167	415,851	330,748	1,549,766
Investment return designated for				
current operations (Note 2)	238,252	718,206	-	956,458
Distributions received from beneficial interests in				
split-interest agreements (Note 5)	_	119,425	-	119,425
Other income	441,936	9,044	_	450,980
Total revenues, gains and other support	22,312,346	1,262,526	330,748	23,905,620
Net assets released from program restrictions (Note 13)	1,233,429	(1,233,429)	_	
Expenses:				
Educational and general:				
Instruction	9,332,450	-	-	9,332,450
Administrative and general	6,444,398	-	-	6,444,398
Operation and maintenance of plant	2,561,353	<u>-</u>		2,561,353
Total educational and general	18,338,201	-	-	18,338,201
Auxiliary enterprises	4,753,639			4,753,639
Total expenses	23,091,840	<u>-</u>	=	23,091,840
Change in net assets from operations	453,935	29,097	330,748	813,780
Other changes:				
Loss on asset held for sale (Note 5)	(8,317)	(114,804)	(28,701)	(151,822)
Reclassification of depreciation previously recorded				
on asset held for sale	-	-	-	-

Investment return in excess of (less than) amounts designated for current				
operations (Note 2) Gifts of beneficial interests in split-interest	(223,605)	(685,379)	-	(908,984)
agreements (Note 5) Change in value of beneficial interests in split-interest	3,451	-	172,419	175,870
agreements (Note 5) Reclassifications due to change in donor restrictions	-	(107,303)	(43,698)	(151,001)
Reclassification of underwater endowments (Note 14) Changes in postretirement benefit liability other than	(18,690)	18,690	-	-
net periodic postretirement benefit costs (Note 7) Change in net assets	<u>(1,873,833)</u> (1,667,059)	(859,699)	430,768	<u>(1,873,833)</u> (2,095,990)
Net assets:	(1,007,039)	(839,099)	430,700	(2,093,990)
Beginning	30,782,763	10,372,020	15,922,356	57,077,139
Ending	\$ 29,115,704	\$ 9,512,321	\$ 16,353,124	\$ 54,981,149
See Notes to Consolidated Financial Statements.				
Sections to Consolidated I mane at Sattements.		20	\11	
		Temporarily	Permanently	7
	Unrestricted	Restricted	Restricted	Total
Revenues, gains, and other support:				
Gross tuition and fees	\$ 8,613,300	\$ -	\$ -	\$ 8,613,300
Less institutional grants	1,317,540			1,317,540
-	7,295,760	-	-	7,295,760
Sales and services of auxiliary enterprises	4,013,822	-	-	4,013,822
SBC Cooperative Program	7,605,561	-	32,874	7,638,435
Private gifts and bequests	710,573	596,851	351,211	1,658,634
Investment return designated for				
current operations (Note 2)	280,602	690,452	-	971,054
Distributions received from beneficial interests in				
split-interest agreements (Note 5)	-	164,402	-	164,402
Other income	401,868	17,724		419,592
Total revenues, gains and other support	20,308,186	1,469,429	384,085	22,161,700
Net assets released from program restrictions (Note 13)	1,356,065	(1,356,065)		
Expenses:				
Educational and general:				
Instruction	8,856,874	-	-	8,856,874
Administrative and general	5,981,837	-	-	5,981,837
Operation and maintenance of plant	2,826,658			2,826,658
Total educational and general	17,665,369	-	-	17,665,369
Auxiliary enterprises	4,716,365			4,716,365
Total expenses	22,381,734			22,381,734
Change in net assets from operations Other changes:	(717,483)	113,364	384,085	(220,034)
Loss on asset held for sale (Note 5)	-	(66,587)	(43,823)	(110,410)
Reclassification of depreciation previously recorded				
on asset held for sale	40,707	(40,707)	-	-
Investment return in excess of (less than) amounts designated for current operations (Note 2)	512,153	1,010,912	-	1,523,065
Gifts of beneficial interests in split-interest agreements (Note 5	5,923	_	-	5,923
Change in value of beneficial interests in split-interest	,	220 125	(51.750)	177.266
agreements (Note 5)	224.041	229,125	(51,759)	177,366
Reclassifications due to change in donor restrictions	334,941	(235,667)	(99,274)	-
Reclassification of underwater endowments (Note 14)	233,797	(233,797)	-	-
Changes in postretirement benefit liability other than	(202.072)			(202.0(2)
net periodic postretirement benefit costs (Note 7)	(383,863)	776.642	100 220	(383,863)
Change in net assets Net assets:	26,175	776,643	189,229	992,047
Beginning	30,756,588	9,595,377	15,733,127	56,085,092
Ending	\$30,782,763	<u>9,393,377</u> \$10,372,020	\$15,922,356	\$57,077,139
· ·	<u>00,704,703</u>	<u>\$10,5/2,020</u>	<u>\$13,744,330</u>	<u> </u>
See Notes to Consolidated Financial Statements.				

Consolidated Statements of Cash Flows Years Ended July 31, 2012 and 2011

Cash Flows From Operating Activities Change in net assets	2012 \$ (2,095,990)	2011 \$ 992,047
Adjustments to reconcile change in net assets to net cash	\$ (2,0/3,//0)	\$ 772,017
provided by operating activities:		
Depreciation and amortization expense	1,967,632	1,969,785
Loss on assets held for sale	151,822	110,410
Change in value of beneficial interests in split-interest agreements	151,001	(177,366)
Gifts of beneficial interests in split-interest agreements	(175,870)	-
Bad debt expense	15,749	37,738
Realized and unrealized (gains) losses on investments	377,017	(2,155,636)
Loss on sale or disposal of property and equipment	104	397
(Increase) decrease in:		
Accounts and notes receivable	(123,430)	(9,515)
Prepaid expenses and other assets	121,889	(40,622)
Increase (decrease) in:	== 440	40 == 4
Accounts payable and other accrued expenses	77,148	48,726
Student deposits	(16,250)	(27,926)
Postretirement benefit liability	2,206,692	621,357
Deferred revenue	153,443	20,595
Contributions restricted for long-term purposes	(330,748)	(382,783)
Contributions restricted for property and equipment	<u>(109,061)</u>	<u>(210,820)</u>
Net cash provided by operating activities	2,371,148	<u>796,387</u>
Cash Flows From Investing Activities		
Proceeds from sale of investments	14,422,059	7,476,920
Purchase of investments	(14,268,489)	(7,477,195)
Proceeds from sale of asset held for sale	348,178	-
Purchases of property and equipment	<u>(759,519</u>)	(673,186)
Net cash used in investing activities	<u>(257,771)</u>	<u>(673,461</u>)
Cash Flows From Financing Activities		
Proceeds from contributions restricted for:		
Long-term purposes	\$ 330,748	\$ 382,783
Property and equipment	109,061	210,820
Other financing activities:	,	,
Payments on bonds payable	(395,000)	(380,000)
Payments on capital lease obligation	(24,066)	(23,156)
Net cash provided by financing activities	20,743	190,447
Net increase in cash	<u> </u>	
Net increase in cash	2,134,120	313,373
Casn: Beginning	6,767,862	6,454,489
Ending	<u>\$ 8,901,982</u>	<u>\$6,767,862</u>
Supplemental Disclosures of Cash Flow Information		
Cash payments for interest	<u>\$ 21,650</u>	<u>\$ 19,697</u>
Supplemental Disclosures of Noncash Investing and Financing Activities		
Capital lease obligations incurred for use of equipment	\$ 364,583	s -
capital rease songations meaned for use of equipment	<u> </u>	Ψ -

See Notes to Consolidated Financial Statements.

Notes to Consolidated Financial Statements

Note 1. Nature of Organization and Significant Accounting Policies

Nature of organization: Southeastern Baptist Theological Seminary, Inc. (the "Seminary") prepares men and women by means of academic studies and practical preparation for leadership roles in Baptist churches and in other Christian ministries. The Seminary is an institution of higher learning established and supported through the Cooperative Program by the Southern Baptist Convention. It is governed by the Board of Trustees who are elected by the Southern Baptist Convention. Outlined below are the accounting and reporting policies considered significant by the Seminary.

A summary of the Seminary's significant accounting policies follows:

Principles of consolidation: The consolidated financial statements include the accounts of Southeastern Baptist Theological Seminary, Inc. and its wholly owned subsidiary, Southeastern Baptist Theological Seminary Foundation, Inc. (the Foundation).

Basis of presentation: In preparing its financial statements, the Seminary's net assets and revenues, expenses, gains, and losses are classified based on the existence or absence of donor-imposed restrictions. Accordingly, net assets of the Seminary and changes therein are classified and reported as follows:

Unrestricted net assets - Net assets that are not subject to donor-imposed stipulations.

Temporarily restricted net assets - Net assets subject to donor-imposed stipulations that may or will be met either by actions of the Seminary and/or by the passage of time.

Permanently restricted net assets - Net assets subject to donor-imposed stipulations that they be maintained permanently by the Seminary. Generally, the donors of these assets permit the Seminary to use all or part of the earnings on the related investments for general or specific purposes.

Use of estimates: The preparation of financial statements requires management to make estimates and assumptions that affect the reported amounts of assets and liabilities and disclosure of contingent assets and liabilities at the date of the financial statements and the reported amounts of revenues, gains and other support and expenses during the reporting period. Actual results could differ from those estimates.

Cash: The Seminary maintains deposits with certain financial institutions in amounts that are at times in excess of federal insurance limits. Cash includes temporarily restricted amounts of \$5,200,593 and \$4,707,443 at July 31, 2012 and 2011, respectively. Cash designated or restricted for long-term purposes is included with investments.

Accounts and notes receivable: Student accounts receivable are carried at the original invoice amounts less an estimate made for doubtful receivables based on a review of all outstanding amounts on a periodic basis. Notes receivable are carried at the original note amount plus any accrued interest less an estimate made for doubtful receivables based on a review of all outstanding amounts on a periodic basis. Management determines these allowances for doubtful accounts by identifying troubled accounts and using historical experience applied to an aging of accounts. Student accounts receivable and notes receivable are written off when deemed uncollectible. Recoveries of student accounts receivable and notes receivable previously written off are recorded when received.

A student accounts receivable is considered past due if any portion of the receivable balance is outstanding for more than 120 days. Interest is not charged on student accounts receivable. A note receivable is considered past due if the note balance and unpaid interest is outstanding past the note maturity date. After the note receivable becomes past due, it is on nonaccrual status and accrual of interest is suspended.

Investments: Investments in debt and equity securities are reported at fair value based upon measurements described in Note 5 determined at the financial statement date. Donated investments are initially recorded at fair value at the date of gift. Unless specifically directed by the donor, endowment contributions received by the Seminary are pooled and investments are then purchased with the funds available.

Assets held for sale: Assets held for sale include a building and land, which were donated and have been recognized at estimated fair value as contribution revenue in the year of donation. Assets held for sale are reported at the lower of net carrying value or estimated fair value less cost to sell. The building was sold during the year ended July 31, 2012, as described in Note 5.

Debt issuance costs: Costs incurred in issuing the Series 2005 Educational Facilities Revenue Bonds issued by the Colorado Educational and Cultural Facilities Authority and loaned to the Seminary are deferred and amortized to income over the term of the bonds by the interest method.

Long-lived assets: Cash or other assets whose purpose is to acquire long-lived assets are recorded as unrestricted if the Seminary has internally designated such assets or restricted if such assets represent gifts received with donorimposed restrictions. Once acquired and placed into service, all long-lived assets, primarily property and equipment, are considered unrestricted net assets.

Property and equipment: Property and equipment is stated at cost less accumulated depreciation. Depreciation is computed using the straight-line method over the following estimated useful lives:

 Land improvements
 Years

 Buildings
 40 (plus actual life prior to 1993)

 Equipment
 5 - 10

Assets under capital lease are amortized using the straight-line method over the shorter of the asset's estimated useful life or lease term with amortization expense being incurred with depreciation expense.

Property and equipment is tested for impairment whenever events or changes in circumstances indicate that its carrying amount may not be recoverable. The Seminary evaluates, on an ongoing basis, the carrying value of property and equipment based on estimated future undiscounted cash flows. In the event such cash flows are not expected to be sufficient to recover the carrying value of the assets, the assets are written down to their estimated fair value.

Postretirement benefits: The Seminary provides certain postretirement benefits, including health care benefits, for all retired employees that meet certain eligibility requirements. The Seminary follows the provisions of Financial Accounting Standards Board (FASB) Accounting Standards Codification (ASC) 715 to account for the costs of those benefits. Under that Statement, the Seminary recognizes the overfunded or underfunded status of defined benefit postretirement plans as an asset or liability in the statement of financial position.

Tuition and fees: Tuition and fees revenue is reported in the fiscal year in which educational programs are primarily conducted. Scholarships and fellowships awarded to students for tuition, fees, and room and board are based upon need and merit.

Deferred student tuition: Deferred student tuition represents the tuition and fees revenue billed and received for the upcoming school year.

Functional allocation of expenses: Expenses are primarily reported in the statement of activities in categories recommended by the National Association of College and University Business Officers. The Seminary's primary program service is instruction. Expenses reported as administrative and general, operation and plant maintenance, and auxiliary enterprises are incurred in support of the primary program service. Certain costs have been allocated, based on management's judgment, to program and supporting activities.

Fund-raising expenses: Fund-raising expenses totaled approximately \$463,000 and \$403,000 for the years ended July 31, 2012 and 2011, respectively.

Contributions and beneficial interests: Contributions and beneficial interests received, including those from the SBC Cooperative Program, are recognized as revenues at their fair values when they become unconditional. Contributions with donor-imposed restrictions are recorded as temporarily restricted net assets until the restrictions are met or as permanently restricted net assets. At the time that temporary restrictions are met, they are reported as net assets released from restrictions. Contributions received with donor-imposed restrictions are reported as unrestricted when the donor-imposed restrictions are satisfied in the same reporting period as the receipt of the contribution. Conditional promises to give are not included as support until such time as the conditions are substantially met.

Income taxes: The Seminary is exempt from federal and state income taxes. The federal exemption is under Section 501(a) of the Internal Revenue Code as an organization described in Section 501(c) (3).

Management evaluated the Seminary's tax positions and concluded that the Seminary had taken no uncertain tax positions that require adjustment to the consolidated financial statements to comply with the provisions of the Income Taxes Topic of the FASB ASC. With few exceptions, the Seminary is no longer subject to income tax examinations by the U.S. federal, state or local tax authorities for years before 2009.

Subsequent events: The Seminary has evaluated its subsequent events (events occurring after July 31, 2012) through October 16, 2012, which represents the date the financial statements were available to be issued.

Accounting pronouncements issued and adopted: In January 2010, the FASB released Accounting Standards Updated (ASU) 2010-06, Fair Value Measurements and Disclosures (Topic 820) – Improving Disclosures about Fair Value Measurements, which requires new disclosures regarding the reconciliation of Level 3 fair value measurements. Under the new guidance this reconciliation of activity is required to be presented on a gross basis, as opposed to one net number. The guidance of ASU 2010-06 was adopted by the Seminary in 2012. The adoption of this guidance did not have a significant effect on the Seminary's consolidated financial statements.

Accounting pronouncements issued but not yet adopted: In May 2011 the FASB issued ASU 2011-04, Fair Value Measurement (Topic 820) – Amendments to Achieve Common Fair Value Measurement and Disclosure Requirements in U.S. GAAP and IFRSs, which aligns disclosures related to fair value between U.S. GAAP and International Financial Reporting Standards. The ASU includes changes to the wording used to describe many of the requirements in U.S. GAAP for measuring fair value and changes to the disclosure of information about fair value measurements. More psecifically, the changes clarify the intent of the FASB regarding the application of existing fair value measurements and disclosures as well as changing some particular principles or requirements for measuring fair value or for disclosing information about fair value measurements. This ASU is effective for the Seminary's year ending July 31, 2013. The Seminary does not expect the adoption of this guidance to have a material effect on its consolidated financial statements.

Reclassifications: Certain amounts on the financial statements for 2011 have been reclassified, with no effect on net assets or the change in net assets, to be consistent with the classifications adopted for 2012.

2011

Note 2. Investments
Investments at July 31, 2012 and 2011 consist of the following:

	2012	
	Net	
	Unrealized	Fair
Cost	Gains	Value
\$ 858,717	\$ -	\$ 858,717
1,406,886	-	1,406,886
4,643,426	488,005	5,131,431
3,351,977	151,413	3,503,390
5,063,716	900,663	5,964,379
1,967,854	233,849	2,201,703
3,144,531	168,316	3,312,847
<u>\$20,437,107</u>	<u>\$1,942,246</u>	<u>\$22,379,353</u>
	\$ 858,717 1,406,886 4,643,426 3,351,977 5,063,716 1,967,854 3,144,531	Cost Net Unrealized Gains \$ 858,717 \$ - 1,406,886 - 4,643,426 488,005 3,351,977 151,413 5,063,716 900,663 1,967,854 233,849 3,144,531 168,316

		2011	
		Net	
		Unrealized	Fair
	Cost	Gains	Value
Short-term cash investments	\$ 690,715	\$ -	\$ 690,715
Privately held common stock	1,406,886	-	1,406,886
Equities	5,445,080	1,059,996	6,505,076
Fixed income securities	2,577,141	118,237	2,695,378
Mutual funds	4,241,489	1,471,505	5,712,994
Exchange-traded funds	1,719,322	361,474	2,080,796
Mortgage-backed securities	3,686,660	131,435	3,818,095
	\$19,767,293	\$3,142,647	\$22,909,940

The Seminary invests in various investment securities. Investment securities are exposed to various risks, such as interest rate, market, and credit risks. Due to the level of risk associated with investment securities, any significant changes in risks in the near term could materially impact the Seminary's investment balance reported in the consolidated statement of financial position.

The following schedule summarizes the investment return and its classification in the statements of activities for the years ended July 31, 2012 and 2011:

		20	12	
	Unrestricted Net Assets	Temporarily Restricted Net Assets	Permanently Restricted Net Assets	Total
Dividends and interest, net of expenses	\$ 107,614	\$ 316,877	S -	\$ 424,491
Net unrealized depreciation	(302,138)	(898,263)	_	(1,200,401)
Net realized gains	209,171	614,213		823,384
Total return on investments	14,647	32,827	-	47,474
Investment return designated for current operations	238,252	718,206		956,458
Investment return less than amounts				
designated for current operations	<u>\$(223,605)</u>	<u>\$ (685,379)</u>	<u>s -</u>	<u>\$ (908,984)</u>
		20	11	
		Temporarily	Permanently	
	Unrestricted	Restricted	Restricted	
	Net Assets	Net Assets	Net Assets	Total
Dividends and interest, net of expenses	\$ 89,627	\$ 248,856	\$ -	\$ 338,483
Net unrealized appreciation	568,834	1,100,690	-	1,669,524
Net realized gains	134,294	351,818		486,112
Total return on investments	792,755	1,701,364	-	2,494,119
Investment return designated for current operations	280,602	690,452		971,054
Investment return in excess of amounts				
designated for current operations	<u>\$ 512,153</u>	<u>\$1,010,912</u>	<u>s -</u>	<u>\$1,523,065</u>

Investment expenses for the years ended July 31, 2012 and 2011, were \$159,014 and \$155,627, respectively.

Note 3. Property and Equipment

Property and equipment at July 31, 2012 and 2011, consisted of the following:

reporty and equipment at sary 51, 2012 and 2011, consisted of the following.		
	2012	2011
Land	\$ 559,506	\$ 559,506
Land improvements	2,141,416	2,117,244
Buildings	49,753,251	49,632,562
Equipment	8,555,472	7,871,079
Construction in progress	334,429	98,979
	61,344,074	60,279,370
Less accumulated depreciation	22,439,011	20,550,318
	\$38,905,063	<u>\$39,729,052</u>

In connection with ongoing renovation projects and website redesign, the Seminary has outstanding contractual commitments totaling approximately \$75,000 at July 31, 2012.

Note 4. Beneficial Interests in Split-Interest Agreements

The North Carolina Baptist Foundation is administering certain deferred trust assets held for the benefit of the Seminary. These trust assets are restricted to provide that all trust income accrues to the donor for life, after which all earnings have been designated to benefit the Seminary. Such assets are not recorded on the Seminary's books because either the trust is revocable or the donor maintains the right to change beneficiaries. The North Carolina Baptist Foundation and several others also administer certain perpetual trusts for the benefit of the Seminary and distribute the earnings from such trusts annually to the Seminary. The assets in these perpetual trusts are recorded by the Seminary as Beneficial Interests in Split-Interest Agreements.

Note 5. Fair Value Measurements

ASC 820 established a fair value hierarchy for valuation inputs that gives the highest priority to quoted prices in active markets for identical assets or liabilities and the lowest priority to unobservable inputs. Fair value measurements are determined based on the assumptions that market participants would use in pricing an asset or liability.

The fair value hierarchy is as follows:

Level 1 Inputs: Unadjusted quoted prices in active markets for identical assets or liabilities that the reporting entity has the ability to access at the measurement date.

Level 2 Inputs: Inputs other than quoted prices in Level 1 that are observable for the asset or liability, either directly or indirectly. These might include quoted prices for similar assets or liabilities in active markets, quoted prices for identical or similar assets or liabilities in markets that are not active, inputs other than quoted prices that are observable for the asset or liability (such as interest rates, discount values, volatilities, prepayment spreads, credit risks, etc.), or inputs that are derived principally from or corroborated by market data correlation or other means.

Level 3 Inputs: Unobservable inputs for determining the fair values of assets or liabilities that would reflect an
entity's own determination about the assumptions that market participants would use in pricing the
assets or liabilities.

In determining fair value, the Seminary uses various valuation approaches within the ASC 820 fair value measurement framework. The following is a description of the valuation methodologies used for instruments measured at fair value and their classification within the hierarchy:

Investments:

Short-term cash investments: Cash equivalents and money market funds traded in active markets are classified within Level 1 of the valuation hierarchy. Cash equivalents and money market funds traded in inactive markets are classified within Level 2 of the valuation hierarchy.

Equities and mutual funds: Equity securities and mutual funds listed on national markets or exchanges are valued at the last sales price, or if there is no sale and the market is considered active, at the mean of the last bid and asked prices on such exchange. Such securities are classified within Level 1 of the valuation hierarchy. The Seminary also holds shares of stock in a privately held company which are valued by comparing EBITDA multiples and actual transactions of the stock. These shares are classified within Level 3 of the valuation hierarchy.

Fixed income securities: Investments in fixed income securities include domestic and foreign corporate bonds and government and agency obligation bonds that are either exchange-traded and/or valued at last sales price. If there is no sale and the market is considered active, the securities are valued at the mean of the last bid and asked prices on such exchange. These fixed income securities are classified within Level 2 of the valuation hierarchy.

Exchange-traded funds: Investments in exchange-traded funds are investment funds that hold assets, such as stocks, commodities, and bonds, that are traded on stock exchanges. These funds are valued at the same price as the underlying assets. Such securities are classified within Level 1 of the valuation hierarchy.

Mortgage-backed securities: Investments include mortgage-backed securities and other collateralized mortgage obligations that are either exchange-traded and/or valued at last sales price. If there is no sale and the market is considered active, the securities are valued at the mean of the last bid and asked prices on such exchange. These mortgage-backed securities are classified within Level 2 of the valuation hierarchy.

Beneficial interests in split-interest agreements: The Seminary has been named as a beneficiary in split-interest agreements in which the Seminary is not the trustee. The fair value was determined primarily based on the fair value of the assets held in trusts as provided by the trustees. Under the guidelines set forth in the FASB ASC 820 fair value hierarchy, the trust assets are classified as Level 3 inputs.

Assets held for sale: The fair value of assets held for sale is categorized as Level 3 in the fair value hierarchy as the Seminary does not have access to quoted market prices. The fair value was determined using data including, but not limited to, comparable sales of similar assets.

The following tables summarize financial assets and financial liabilities measured at fair value on a recurring basis by classification within the fair value hierarchy as of July 31, 2012 and 2011:

			2012	
	Quoted Prices in Active Markets for Identical Assets (Level 1)	Significant Other Observable Inputs (Level 2)	Significant Unobservable Input (Level 3)	<u>Total</u>
Assets				
Investments:	0	0 050 515		0.050.515
Short-term cash investments Privately held common stock	\$ -	\$ 858,717	1 406 996	\$ 858,717
Equities:	-	-	1,406,886	1,406,886
US Large Cap	2,637,465	_	_	2,637,465
US Mid Cap	1,378,656	_	_	1,378,656
US Small Cap	921,470	_	_	921,470
Developed Markets	193,840		<u>-</u>	193,840
Total equities	5,131,431	-	-	5,131,431
Fixed income securities:				
US Government and agencies	=	78,787	=	78,787
Corporate	-	3,424,603	-	3,424,603
Total fixed income securities	-	3,503,390	-	3,503,390
Mutual funds Exchange-traded funds	5,964,379 2,201,703	-	-	5,964,379
Mortgage-backed securities	2,201,703	3,312,847	-	2,201,703 3,312,847
Wortgage-backed securities	13,297,513	7,674,954	1,406,886	22,379,353
Beneficial interest in split-interest	10,277,010	7,071,231	1,100,000	22,017,033
agreements		<u>-</u> _	2,710,902	2,710,902
Total financial assets	\$ 13,297,513	\$ 7,674,954	\$ 4,117,788	\$ 25,090,255
			2011	
	Ouoted Prices	Significant	2011	
	in Active	Other	Significant	
	Markets for	Observable	Unobservable	
	Identical Assets	Inputs	Input	
	(Level 1)	(Level 2)	(Level 3)	<u>Total</u>
Assets				
Investments:	Φ.	e (00.715	•	\$ 690.715
Short-term cash investments Privately held common stock	\$ -	\$ 690,715	\$ - 1,406,886	\$ 690,715 1,406,886
Equities:	-	-	1,400,880	1,400,880
US Large Cap	2,932,268	_	_	2,932,268
US Mid Cap	2,444,082	_	_	2,444,082
US Small Cap	714,821	-	-	714,821
Developed Markets	413,905			413,905
Total equities	6,505,076	-	-	6,505,076
Fixed income securities:				
US Government and agencies	-	252,754	-	252,754
Corporate		2,442,624		2,442,624
Total fixed income securities		2,695,378	-	2,695,378
Mutual funds	5,712,994	-	-	5,712,994
Exchange-traded funds	2,080,796	2 010 005	-	2,080,796
Mortgage-backed securities	14,298,866	3,818,095 7,204,188	1,406,886	3,818,095 22,909,940
Beneficial interest in split-interest	14,270,000	7,204,100	1,400,000	22,303,340
agreements	_	_	2,686,033	2,686,033
Total financial assets	\$ 14,298,866	\$ 7,204,188	\$ 4,092,919	\$ 25,595,973

The following table reconciles the beginning and ending balances of financial assets measured at fair value on a recurring basis using significant unobservable (Level 3) inputs during the years ended July 31, 2012 and 2011:

	Privately Held	Beneficial Interests
	Common Stock	in Perpetual Trusts
Beginning balance, August 1, 2010	\$ 1,406,886	\$ 2,508,757
Distributions from split-interest agreements	-	(164,402)
Change in value before distributions	-	<u>341,678</u>
Ending Balance, July 31, 2011	1,406,886	2,686,033
Contributions	-	175,870
Distributions from split-interest agreements	-	(119,425)
Change in value before distributions	_	(31,576)
Ending balance, July 31, 2012	<u>\$ 1,406,886</u>	<u>\$ 2,710,902</u>

Certain assets are measured at fair value on a nonrecurring basis in accordance with ASC 820 (for example, when there is evidence of impairment). The following tables summarize financial assets measured at fair value on a nonrecurring basis by classification within the fair value hierarchy as of July 31, 2012 and 2011:

Assats hold for sale

	Assets field for sale							
		Total	Lev	el 1	Lev	el 2]	Level 3
Fair value at July 31, 2012	\$	20,000	\$	-	\$	-	\$	20,000
Fair value at July 31, 2011		520,000		-		-		520,000

During the year ended July 31, 2012, the Seminary sold certain assets held for sale for \$348,178 recognizing a loss on the sale of these assets of \$151,822.

For the year ended July 31, 2011, assets held for sale were written down to their fair values resulting in a loss of \$110,410.

Note 6. Retirement Plan

Permanent employees of the Seminary who normally work at least half time are participants in a retirement annuity plan sponsored by Guidestone Financial Resources of the Southern Baptist Convention. The Seminary contributes 10% of each eligible participant's compensation to the plan and will match an employee's contribution up to 5%. Retirement fund investments are self-directed by the plan participants and the Seminary has no further funding obligation once the contribution has been made. The Seminary's contribution to the plan for 2012 and 2011 was \$794,869 and \$777,901, respectively.

Note 7. Postretirement Benefits

The Seminary sponsors a postretirement benefit plan for all employees that meet the eligibility requirements. The plan provides health care and life insurance benefits and is noncontributory and unfunded.

Net periodic postretirement benefit costs recognized as expenses included the following components for the years ended July 31, 2012 and 2011:

	2012	2011
Service cost-benefits attributable to service during the year	\$ 266,790	\$ 190,025
Interest on accumulated postretirement benefit obligation	372,837	348,064
Amortization of unrecognized transition obligation	129,060	129,060
Amortization of net experience losses	1,253	
	\$ 769,940	\$ 667,149

The accumulated postretirement benefit obligation recognized on the accompanying consolidated statements of financial position includes the following components and activity as of and for the year ended July 31, 2012 and 2011:

	2012	2011
Benefit obligation at beginning of year	\$7,304,562	\$6,683,205
Service cost-benefits attributable to service during the year	266,790	190,025
Interest on accumulated postretirement benefit obligation	372,837	348,064
Benefits paid by the Seminary	(306,768)	(300,595)
Actuarial (gain) loss	(46,201)	194,919
Effect of change in discount rate assumption	1,777,014	140,365
Effect of change in mortality, withdrawal, and trend assumptions	143,020	48,579
Benefit obligation at end of year	\$9,511,254	\$7,304,562

Accumulated postretirement benefit obligation included the following components that have not yet been recognized as components of net periodic postretirement benefit costs at July 31, 2012 and 2011, but which have been reflected as a reduction to unrestricted net assets, apart from expenses, on the accompanying consolidated statements of activities for the years ended July 31, 2012 and 2011:

	2012	2011
Net transition obligation	\$ 371,620	\$ 500,680
Net experience losses	<u>2,618,074</u>	<u>745,494</u>
	\$2,989,694	\$1,246,174

The following amounts included in accumulated postretirement benefit obligation at July 31, 2012 and 2011 that have not yet been recognized as components of net periodic postretirement benefit costs but are expected to be recognized as components of periodic postretirement benefit costs in 2013:

Amortization of unrecognized transition obligation Net experience losses \$ 129,060 138,912

For measurement purposes, an 8.50% annual rate of increase in per capita health care costs of covered benefits was assumed for 2012 with such annual rate of increase gradually declining to 5.0% by 2019. An 8.75% annual rate of increase in per capita health care costs of covered benefits was assumed for 2011 with such annual rate of increase gradually declining to 5.0% by 2016. If assumed health care cost trend rates were increased by 1 percentage point in each year, the accumulated postretirement benefit obligation at July 31, 2012 and 2011, would be increased by approximately \$73,000 (0.77%) and \$132,000 (1.80%), respectively, and the aggregate of the service and interest cost components of net periodic postretirement benefit costs for the years ended July 31, 2012 and 2011, would be increased by approximately \$7,000 (1.13%) and \$12,000 (2.24%), respectively.

If assumed health care cost trend rates were decreased by 1 percentage point in each year, the accumulated postretirement benefit obligation at July 31, 2012 and 2011, would be decreased by approximately \$57,000 (0.60%) and \$118,000 (1.62%), respectively, and the aggregate of the service and interest cost components of net periodic postretirement benefit costs for the years ended July 31, 2012 and 2011, would be decreased by approximately \$5,500 (0.86%) and \$10,500 (1.96%), respectively.

The weighted average discount rate used in estimating the benefit obligation and net periodic benefit cost at July 31, 2012 and 2011, was 3.55% and 5.05%, respectively.

The benefits expected to be paid by the Seminary in each of the next five fiscal years and in the aggregate for the five fiscal years thereafter are as follows:

Year Ending	
July 31,	Amount
2013	\$ 392,243
2014	392,585
2015	396,851
2016	431,018
2017	447,011
2018-2022	2.558.168

Note 8. Line of Credit

At July 31, 2012 and 2011, the Seminary has an unsecured line of credit with a bank with available borrowings up to \$1,500,000. Borrowings under the line of credit were at LIBOR plus 1.85%, not to decrease below a minimum rate of 3%, and require monthly interest payments. There were no outstanding borrowings under the line of credit agreement at July 31, 2012 and 2011. The outstanding balance and all accrued but unpaid interest will be due on February 12, 2014. The loan agreement associated with the line of credit contains various covenants, including the requirement to maintain minimum tangible net worth of \$40,000,000, total unrestricted net assets of \$25,000,000, and minimum liquidity of \$3,000,000.

Note 9. Bonds Pavable

During 2005, the Colorado Educational and Cultural Facilities Authority (the Authority), pursuant to a trust agreement dated March 1, 2005, with The Bank of New York Trust Company, N.A. (the Trustee), issued revenue bonds in the amount of \$8,955,000. The Authority loaned the proceeds of the bonds through ASCI Capital Corporation (ASCI) to the Seminary pursuant to a loan agreement between ASCI and the Seminary in which the Seminary is obligated to make payments to the Trustee in amounts sufficient to pay the principal and interest on the bonds. The bonds have variable rates with an average interest rate of 0.16% at July 31, 2012 (reset weekly) and mature on March 1, 2025, subject to various optional and potential mandatory redemptions prior to that date. A portion of the bond proceeds were used to repay previously existing debt of the Seminary with the balance of the remaining proceeds being used for the cost of the acquisition, construction and equipping a student housing facility and a facilities management building. The amounts outstanding at July 31, 2012 and 2011, were \$6,775,000 and \$7,170,000, respectively. Total interest expense for the years ended July 31, 2012 and 2011, was \$11,175 and \$18,175, respectively.

These bonds are secured by an irrevocable, direct-pay letter of credit issued by Branch Banking and Trust Company (BB&T), which has an initial term expiring on March 10, 2013, pursuant to a loan and letter of credit reimbursement agreement. Any drawings on the letter of credit by the Trustee will be considered loans from BB&T to the Seminary so long as there is no event of default under the reimbursement agreement. As long as the bonds remain outstanding, the Seminary must comply with a negative pledge agreement that it will not sell, assign, pledge, encumber or otherwise transfer any right, title or interest which it may have in and to any real property without prior written consent from BB&T.

The agreement contains various restrictive covenants, one of which requires the Seminary to maintain a long-term debt service coverage ratio of at least 1.20 to 1.00. The agreement also requires audited financial statements to be furnished to the bank within 120 days after the end of each fiscal year. The Seminary has given a deed of trust to real property and assigned rents and leases of the property as collateral for BB&T's letter of credit.

The holders of any weekly rate bonds may elect to tender, at their option, subject to certain conditions, any such bond for purchase at a price equal to the principal amount plus accrued and unpaid interest. In the event of optional tenders of such bonds, the Remarketing Agent will use its best efforts to remarket such bonds in accordance with its agreement with the Seminary.

Principal maturities anticipated by the Seminary, assuming any tendered bonds are remarketed and the letter of credit is renewed over the original term of the bonds, are as follows:

Year Ending	
July 31,	Amount
2013	\$ 410,000
2014	425,000
2015	445,000
2016	460,000
2017	480,000
Thereafter	4,555,000
	<u>\$6,775,000</u>

Note 10. Unrestricted Net Assets

Unrestricted net assets include board-designated amounts for endowment purposes at July 31, 2012 and 2011 of \$5,562,622 and \$5,766,024, respectively. These amounts are affected by investment return and appropriations subsequent to designation.

Note 11. Temporarily Restricted Net Assets

Temporarily restricted net assets as of July 31, 2012 and 2011, are available for the following purposes:

	2012	2011
Purposes restrictions:		
Scholarships	\$ 4,066,242	\$ 4,400,001
Project renovations	2,433,197	2,462,259
Faculty	1,191,451	1,670,808
Institutional support	805,328	817,322
Lectures and awards	243,236	268,119
Remainder trusts	220,088	163,716
Library	203,699	218,173
Other	349,080	371,622
	\$ 9.512.321	\$10.372.020

Note 12. Permanently Restricted Net Assets

Permanently restricted net assets at July 31, 2012 and 2011, are restricted to:

	2012	2011
Investment in perpetuity, the income from which is expendable to support:		
Faculty	\$ 6,428,243	\$ 6,044,547
Scholarships	6,368,053	6,325,960
Institutional support	2,729,471	2,747,874
Lectures and awards	361,976	361,606
Library	278,583	275,575
Plant maintenance	186,798	166,794
	\$16 353 124	\$15,922,356

Note 13. Net Assets Released From Donor Restrictions

Net assets during the years ended July 31, 2012 and 2011, were released from donor restrictions by incurring expenses satisfying the restricted purposes or by occurrence of other events specified by the donors.

	2012	2011
Purpose restrictions accomplished:		
Faculty	\$ 510,774	\$ 153,286
Scholarships	476,077	835,979
Project renovations	73,457	109,053
Lectures and awards	28,189	11,262
Library	16,819	14,366
Other	128,113	232,119
	\$ 1,233,429	\$ 1,356,065

Note 14. Endowment Funds

The Seminary's endowment funds consist of over 300 individual funds established for a variety of purposes. The endowment includes both donor-restricted endowment funds and funds designated by the Board of Trustees to function as endowments. As required by generally accepted accounting principles, net assets associated with endowment funds, including funds designated by the Board of Trustees to function as endowments, are classified and reported based on the existence or absence of donor imposed restrictions.

The Seminary's Board of Trustees has interpreted the North Carolina enacted version of the Uniform Prudent Management of Institutional Funds Act (UPMIFA) (NCUPMIFA) as requiring the preservation of the fair value of the original gift as of the gift date of the donor-restricted endowment funds absent explicit donor stipulations to the contrary. As a result of this interpretation, the Seminary classifies as permanently restricted net assets (a) the original value of gifts donated to the permanent endowment, (b) the original value of subsequent gifts to the permanent endowment, and (c) accumulations to the permanent endowment made in accordance with the direction of the applicable donor gift instrument at the time the accumulation is added to the fund. The remaining portion of the donor-restricted endowment fund that is not classified in permanently restricted net assets is classified as temporarily restricted net assets until those amounts are appropriated for expenditure by the Seminary in a manner consistent with the standard of prudence prescribed by NCUPMIFA. In accordance with NCUPMIFA, the Seminary considers the following factors in making a determination to appropriate or accumulate donor-restricted endowment funds:

- · The duration and preservation of the endowment fund
- · The purposes of the Seminary and the endowment fund
- · General economic conditions
- · The possible effect of inflation or deflation
- · The expected total return from income and appreciation of investments
- · Other resources of the Seminary
- The investment policy of the Seminary

The Seminary's Board of Trustees has a standing Audit and Investment Committee comprised of six trustees. The Committee is charged with the oversight of the Seminary's investments and operates under a Board approved Investment Policy Statement. The Statement defines the parameters within which investments may be made. The overall investment objective as defined in the document is "to preserve, over time, the principal value of the assets as measured in real, inflation adjusted terms." The absolute goal is an annual real rate of return of 8 percent. Asset allocation ranges, benchmark indices, risk tolerances, and rebalancing procedures are specified within the Investment Policy Statement.

The Board's current endowment spending policy is to distribute an amount equal to 5 percent of a rolling three-year average of the endowment investments. This spending policy is consistent with the average long-term return expectation, intended to provide support of donors' intent and additional growth of the endowment funds.

The Seminary's Board of Trustees authorizes endowment expenditures at the time it approves the annual fiscal year's operating budget based upon the endowment earnings available at that time, consistent with the Seminary's endowment spending policy. The actual expenditure of these appropriations occurs at various times during the fiscal year for which they are appropriated. From time to time, the fair value of assets associated with the donor-restricted endowment funds may fall below the level that the donor or NCUPMIFA requires the Seminary to retain as a fund of perpetual duration. At July 31, 2012 and 2011, the aggregate amount that the fair values of these endowments was below the donor or NCUPMIFA required levels was \$104.598 and \$85.908, respectively, and are reported within unrestricted net assets.

These deficiencies are generally due to unfavorable market fluctuations that occurred within the Seminary's investment portfolio. During the years ended July 31, 2012 and 2011, appropriations of \$5,814 and \$13,440, respectively, were made on funds with deficiencies.

The following table summarizes changes in endowment net assets for the years ended July 31, 2012 and 2011:

		Temporarily	Permanently	
	Unrestricted	Restricted	Restricted	Total
Endowment net assets, August 1, 2010	\$4,703,199	\$2,363,482	\$13,402,048	\$20,468,729
Contributions	-	-	351,211	351,211
Interest, other investment income, net of expenses, and realized and unrealized gains (losses),				
and other gains (losses)	854,095	1,701,364	(42,521)	2,512,938
Appropriations of endowment assets for expenditure	(280,602)	(690,452)	-	(971,054)
Designation of quasi-endowment assets	169,627	-	-	169,627
Reclassification due to change in donor restrictions	-	99,274	(99,274)	-
Net asset reclassification of underwater endowments	233,797	(233,797)		
Endowment net assets, July 31, 2011	\$5,680,116	\$3,239,871	\$13,611,464	\$22,531,451
Contributions	-	-	330,748	330,748
Interest, other investment income, net of expenses, and realized and unrealized gains (losses), and other				
gains (losses)	34,850	32,828	(28,701)	38,977
Appropriations of endowment assets for expenditure	(238,252)	(718,206)	-	(956,458)
Net asset reclassification of underwater endowments	(18,690)	18,690		
Endowment net assets, July 31, 2012	<u>\$5,458,024</u>	\$2,573,183	\$13,913,511	<u>\$21,944,718</u>

The following tables summarize the composition of endowment net assets by fund type on July 31, 2012 and 2011:

	2012			
		Temporarily	Permanently	,
	Unrestricted	Restricted	Restricted	Total
Donor-restricted endowment funds:				
Faculty	\$ -	\$ 715,670	\$ 6,237,701	\$ 6,953,371
Scholarships	(91,388)	1,457,736	5,041,490	6,407,838
Institutional support	(41)	207,226	1,806,963	2,014,148
Lectures and awards	(3,698)	114,257	361,976	472,535
Library	(9,314)	73,649	278,583	342,918
Plant maintenance	<u>(157)</u>	4,645	186,798	<u>191,286</u>
	(104,598)	2,573,183	13,913,511	16,382,096
Board-designated endowment funds	5,562,622			5,562,622
Total endowment net assets	<u>\$ 5,458,024</u>	<u>\$ 2,573,183</u>	<u>\$ 13,913,511</u>	<u>\$ 21,944,718</u>
		20	11	
		20 Temporarily	11 Permanently	
	Unrestricted			Total
Donor-restricted endowment funds:	Unrestricted	Temporarily	Permanently	Total
Donor-restricted endowment funds: Faculty	Unrestricted \$ -	Temporarily	Permanently	Total \$ 7,049,286
		Temporarily Restricted	Permanently Restricted	
Faculty	\$ -	Temporarily Restricted \$ 1,004,739	Permanently Restricted \$ 6,044,547	\$ 7,049,286
Faculty Scholarships	\$ -	Temporarily Restricted \$ 1,004,739 1,708,871	Permanently Restricted \$ 6,044,547 4,981,070	\$ 7,049,286 6,615,478
Faculty Scholarships Institutional support	\$ - (74,463)	Temporarily Restricted \$ 1,004,739 1,708,871 293,040	Permanently Restricted \$ 6,044,547 4,981,070 1,781,872	\$ 7,049,286 6,615,478 2,074,912
Faculty Scholarships Institutional support Lectures and awards	\$ - (74,463) - (2,665)	Temporarily Restricted \$ 1,004,739 1,708,871 293,040 133,722	Permanently Restricted \$ 6,044,547 4,981,070 1,781,872 361,606	\$ 7,049,286 6,615,478 2,074,912 492,663
Faculty Scholarships Institutional support Lectures and awards Library	\$ - (74,463) - (2,665)	Temporarily Restricted \$ 1,004,739 1,708,871 293,040 133,722 88,305	Permanently Restricted \$ 6,044,547 4,981,070 1,781,872 361,606 275,575	\$ 7,049,286 6,615,478 2,074,912 492,663 355,100
Faculty Scholarships Institutional support Lectures and awards Library	\$ - (74,463) - (2,665) (8,780)	Temporarily Restricted \$ 1,004,739 1,708,871 293,040 133,722 88,305 11,194	Permanently Restricted \$ 6,044,547 4,981,070 1,781,872 361,606 275,575 166,794	\$ 7,049,286 6,615,478 2,074,912 492,663 355,100 177,988

Note 15. Lease Commitments

The Seminary has various operating leases primarily for office equipment and student housing that expire between 2013 and 2015. Total rental expense under cancelable and noncancelable operating leases was \$1,882,795 and \$1,882,573 for 2012 and 2011, respectively.

As of July 31, 2012, the Seminary had entered into capital lease obligations to finance the purchase of equipment with a cost of \$364,583 and accumulated amortization of \$37,209.

At July 31, 2012, the future minimum lease payments under non-cancelable operating leases and capital leases were as follows:

Year Ending July 31,	Operating	Capital
2013	\$1,870,422	\$ 84,000
2014	1,409,667	84,000
2015	208,368	84,000
2016	-	84,000
2017	_	70,000
	\$3,488,457	406,000
Less amount representing interest (rate of 7.39%)		65,483
Present value of minimum lease payments		\$ 340,517

Note 16. Contingencies

In accordance with the Asset Retirement and Environmental Obligations Topic of the FASB ASC (ASC 410-20), the Seminary has identified several facilities that have conditional asset retirement obligations related to asbestos abatement. The Seminary has not recorded a liability for these conditional asset retirement obligations due to the Seminary being unable to reasonably estimate the fair value of the liability. Fair value of such a liability could not be reasonably estimated as the Seminary has not specified plans that would require abatement of the asbestos and, therefore, settlement dates for these conditional asset retirement obligations are not known nor can they be reasonably estimated.

INDEPENDENT AUDITORS' REPORT

To the Board of Trustees Southeastern Baptist Theological Seminary, Inc. Wake Forest. North Carolina

We have audited the accompanying consolidated statements of financial position of Southeastern Baptist Theological Seminary, Inc. and subsidiary (the Seminary) as of July 31, 2012 and 2011, and the related consolidated statements of activities and cash flows for the years then ended. These financial statements are the responsibility of the Seminary's management. Our responsibility is to express an opinion on these financial statements based on our audits.

We conducted our audits in accordance with auditing standards generally accepted in the United States of America and the standards applicable to financial audits contained in Government Auditing Standards, issued by the Comptroller General of the United States. Those standards require that we plan and perform the audit to obtain reasonable assurance about whether the consolidated financial statements are free of material misstatement. An audit includes consideration of internal control over financial reporting as a basis for designing audit procedures that are appropriate in the circumstances, but not for the purpose of expressing an opinion on the effectiveness of the Seminary's internal control over financial reporting. Accordingly, we express no such opinion. An audit also includes examining, on a test basis, evidence supporting the amounts and disclosures in the consolidated financial statements, assessing the accounting principles used and significant estimates made by management, as well as evaluating the overall financial statement presentation. We believe that our audits provide a reasonable basis for our opinions.

In our opinion, the consolidated financial statements referred to above present fairly, in all material respects, the financial position of Southeastern Baptist Theological Seminary, Inc. and subsidiary as of July 31, 2012 and 2011, and the changes in their net assets and their cash flows for the years then ended in conformity with accounting principles generally accepted in the United States of America.

In accordance with Government Auditing Standards, we have also issued our report dated October 15, 2012 on our consideration of the Seminary's internal control over financial reporting and our tests of their compliance with certain provisions of laws, regulations, contracts and grant agreements, and other matters. The purpose of that report is to describe the scope of our testing of internal control over financial reporting and compliance and the results of that testing, and not to provide an opinion on the internal control over financial reporting or on compliance. That report is an integral part of an audit performed in accordance with Government Auditing Standards and should be considered in assessing the results of our audits.

McGladrey LLP Raleigh, North Carolina October 16, 2012

REPORT OF EXECUTIVE COMMITTEE OF THE SOUTHERN BAPTIST CONVENTION DISTRIBUTION BY STATE OF COOPERATIVE PROGRAM RECEIPTS Years ended July 31, 2012 and 2011

			. ,		
	2012	<u>2011</u>		2012	<u>2011</u>
Churches/miscellaneous	\$195,739	\$200,706	Montana	4,189	3,948
Miscellaneous individuals	8,259	16,753	Nevada	8,801	10,561
Alabama	715,544	716,401	New England	3,478	4,483
Alaska	8,838	8,979	New Mexico	37,704	42,885
Arizona	32,178	31,610	New York	8,400	8,752
Arkansas	349,399	341,983	North Carolina	415,707	415,196
California	85,727	76,004	Northwest	27,124	26,257
Colorado	23,625	23,115	Ohio	68,257	68,376
Dakotas	1,795	1,641	Oklahoma	410,542	413,666
District of Columbia	1,338	1,551	Pennsylvania-South Jersey	8,163	8,077
Florida	515,136	503,799	South Carolina	464,293	473,258
Georgia	780,988	675,492	Tennessee	590,274	590,550
Hawaii Pacific	14,683	15,155	Texas, BGCT	459,255	476,609
Illinois	95,861	96,645	Texas, SBTC	582,002	555,814
Indiana	37,200	36,874	Utah-Idaho	6,870	7,049
Iowa	3,884	3,987	Virginia, BGAV	69,493	77,106
Kansas-Nebraska	24,800	23,852	Virginia, SBCV	162,705	173,873
Kentucky	381,878	339,600	West Virginia	18,346	19,328
Louisiana	317,250	321,509	Wyoming	5,800	6,702
Maryland-Delaware	72,024	71,251	Puerto Rico/		
Michigan	12,702	19,466	U.S. Virgin Islands	199	262
Minnesota-Wisconsin	2,541	2,320	Other	28,112	58,598
Mississippi	458,971	451,882	Total		
Missouri	223,227	216,911	Cooperative Program	<u>\$7,743,301</u>	<u>\$7,638,836</u>

THE SOUTHERN BAPTIST THEOLOGICAL SEMINARY

CONSOLIDATED STATEMENTS OF FINANCIAL POSITION
July 31, 2012 and 2011

July 31, 2012 and 2011		
	<u>2012</u>	<u>2011</u>
ASSETS		
Cash and cash equivalents	\$ 3,852,773	\$ 1,611,961
Accounts and notes receivable, less allowance for doubtful accounts		
of \$34,016 and \$33,000 in 2012 and 2011, respectively	833,347	736,001
Student loans receivable, less allowance for doubtful accounts		
of \$19,000 and \$20,000 in 2012 and 2011, respectively	99,529	113,424
Contributions receivable	1,000,000	1,944,411
Inventory, prepaid expenses and other	521,420	565,331
Note receivable from related party	75,000	75,000
	6,382,069	5,046,128
Cash restricted for debt retirement	-	2,288
Land, buildings and equipment, net of accumulated depreciation	58,154,690	59,635,808
Long-term investments	71,639,565	71,580,141
Funds held in trust by others	15,619,123	16,382,770
Real estate held for sale and other	520,557	601,833
Total assets	<u>\$ 152,316,004</u>	<u>\$ 153,248,968</u>
LIABILITIES AND NET ASSETS		
Liabilities		
Accounts payable and accrued expenses	\$ 2,599,754	\$ 2,050,291
Accrued postretirement benefit cost	3,703,068	2,768,764
Annuity obligations	1,703,890	1,825,990
Deferred revenue, deposits and other liabilities	1,222,173	1,176,597
Notes payable	7,755,116	4,552,706
Bonds payable	-	3,819,000
Total liabilities	16,984,001	16,193,348
N		· · · · · · · · · · · · · · · · · · ·
Net asset	52 521 050	52 100 005
Unrestricted	52,721,058	53,199,007
Temporarily restricted	33,881,478	35,839,046
Permanently restricted	48,729,467	48,017,567
Total net assets	135,332,003	137,055,620
Total liabilities and net assets	<u>\$ 152,316,004</u>	\$ 153,248,968

See accompanying notes to consolidated financial statements.

CONSOLIDATED STATEMENT OF ACTIVITIES Year ended July 31, 2012

(With comparative totals for 2011)

	2012				-
		Temporarily	Permanently	7	2011
<u>I</u>	<u>Jnrestricted</u>	Restricted	Restricted	<u>Total</u>	<u>Total</u>
Operating revenues					
Tuition and fees \$	15,511,428	\$ -	\$ -	\$ 15,511,428	\$ 14,198,772
Less: Scholarships and discounts	837,730			837,730	711,711
Net tuition and fees	14,673,698			14,673,698	13,487,061
Gifts and bequests					
Southern Baptist Convention					
Cooperative Program	9,288,972	-	-	9,288,972	9,298,863
Other	1,717,922	554,882	1,215,223	3,488,027	4,432,849
Investment return distributed for operations	743,675	1,923,961	5,910	2,673,546	3,125,246
Other	294,929	9,670	-	304,599	327,609
Auxiliary enterprises					
Student housing	2,896,569	-	-	2,896,569	2,578,756
Other	2,953,500	-	-	2,953,500	2,580,589
Net assets released from restrictions	2,648,973	(2,648,973)			
Total revenues	35,218,238	(160,460)	1,221,133	36,278,911	35,830,973

Operating expenses					
Educational and general					
Instruction	11,846,766	-	-	11,846,766	11,402,638
Library	1,659,598	-	-	1,659,598	1,651,570
Administrative and general	9,407,834	-	-	9,407,834	8,955,317
Operation and maintenance of facilities	4,255,140	-	-	4,255,140	3,952,292
Auxiliary enterprises					
Student housing	3,438,494	-	-	3,438,494	3,094,379
Other	4,259,874	-	-	4,259,874	3,647,540
Other expenses					
Interest expense	426,262			426,262	503,359
Total expenses	35,293,968		_	35,293,968	33,207,095
Increase (decrease) in net assets					
from operating activities	(75,730)	(160,460)	_1,221,133	984,943	2,623,878
Nonoperating					
Investment return undistributed	(446,587)	(2,033,470)	(624,829)	(3,104,886)	6,284,666
Change in value of split-interest agreemer	nts -	6,504	115,596	122,100	52,267
Unrestricted estate gifts board-designated		-,-	-,	,	,
as funds functioning as endowment	767,117	_	_	767,117	29,954
Gifts restricted by donors for	,0,,11,			,0,,11,	27,70.
capital purposes		406.039		406,039	301,531
Change in postretirement benefits	_	400,037	_	400,037	301,331
obligation other than net periodic cost	(793,063)			(793,063)	67,988
Change in value of interest rate	(793,003)	-	-	(793,003)	07,700
swap contract	(100,177)			(100,177)	165,480
	. , ,	-	-	. , ,	,
Loss on disposition of equipment Other	(1,390)	-	-	(1,390) (4,300)	(7,700)
Net assets released from restrictions	(4,300)	(176 191)	-	(4,300)	(3,000)
	176,181	(176,181)			
Increase (decrease) in net assets	(100.010)	// = 0= /00	(=00 =00)	(* =00 = co)	
from nonoperating activities	(402,219)		(509,233)	(2,708,560)	6,891,186
Increase (decrease) in net assets	(477,949)	(1,957,568)	711,900	(1,723,617)	9,515,064
Net assets at beginning of year	53,199,007	35,839,046	48,017,567	137,055,620	127,540,556
Net assets at end of year	<u>\$52,721,058</u>	<u>\$33,881,478</u>	<u>\$48,729,467</u>	<u>\$135,332,003</u>	<u>\$137,055,620</u>

See accompanying notes to financial statements.

CONSOLIDATED STATEMENT OF ACTIVITIES Year ended July 31, 2011

		Temporarily	Permanently	7
	Unrestricted	Restricted	Restricted	<u>Total</u>
Operating revenues				
Tuition and fees	\$14,198,772	\$ -	\$ -	\$ 14,198,772
Less: Scholarships and discounts	711,711			711,711
Net tuition and fees	13,487,061	-	-	13,487,061
Gifts and bequests				
Southern Baptist Convention				
Cooperative Program	9,298,863	-	-	9,298,863
Other	1,529,611	193,639	2,709,599	4,432,849
Investment return distributed for operation	ns 864,181	2,242,879	18,186	3,125,246
Other	307,854	19,755	-	327,609
Auxiliary enterprises				
Student housing	2,578,756	-	-	2,578,756
Other	2,580,589	-	-	2,580,589
Net assets released from restrictions	2,626,571	(2,626,571)		
Total revenues	33,273,486	(170,298)	2,727,785	35,830,973
Operating expenses				
Educational and general				
Instruction	11,402,638	-	-	11,402,638
Library	1,651,570	-	-	1,651,570
Administrative and general	8,955,317	-	-	8,955,317
Operation and maintenance of facilities	3,952,292	-	-	3,952,292
Auxiliary enterprises				
Student housing	3,094,379	-	-	3,094,379
Other	3,647,540	-	-	3,647,540
Other expenses				
Interest expense	503,359			503,359
Total expenses	33,207,095			_33,207,095

Increase (decrease) in net assets				
from operating activities	66,391	_(170,298)	2,727,785	2,623,878
Nonoperating				
Investment return undistributed	1,141,965	3,917,699	1,225,002	6,284,666
Change in value of split-interest				
agreements	-	18,923	33,344	52,267
Unrestricted estate gifts board-designated				
as funds functioning as endowment	29,954	-	-	29,954
Gifts restricted by donors				
for capital purposes	-	301,531	-	301,531
Change in postretirement benefits				
obligation other than net periodic cost	67,988	-	-	67,988
Change in value of interest rate				
swap contract	165,480	-	-	165,480
Loss on disposition of equipment	(7,700)	-	-	(7,700)
Other	(3,000)	-	-	(3,000)
Net assets released from restrictions	714,105	_(714,105)		
Increase in net assets from				
nonoperating activities	2,108,792	3,524,048	1,258,346	6,891,186
Increase in net assets	2,175,183	3,353,750	3,986,131	9,515,064
Net assets at beginning of year	51,023,824	32,485,296	44,031,436	127,540,556
Net assets at end of year	<u>\$53,199,007</u>	<u>\$35,839,046</u>	<u>\$48,017,567</u>	<u>\$137,055,620</u>

See accompanying notes to financial statements.

CONSOLIDATED STATEMENTS OF CASH FLOWS Years ended July 31, 2012 and 2011

Years ended July 31, 2012 and 2011		
	<u>2012</u>	<u>2011</u>
Cash flows from operating activities		
Change in net assets	\$ (1,723,617)	\$ 9,515,064
Adjustments to reconcile change in net assets to net cash		
from operating activities		
Net realized and unrealized losses (gains) on permanent investments	1,524,396	(6,428,184)
Net realized and unrealized losses (gains) on funds held in trust by others	540,052	(1,052,816)
Net realized and unrealized gains on annuity and life income funds	136,648	(80,838)
Pension-related changes other than net periodic pension cost	793,063	(67,988)
Loss on disposition of equipment	1,390	7,700
Depreciation	2,766,906	2,697,108
Amortization of debt issuance costs	81,276	8,829
Contributions restricted for long-term investment	(1,686,731)	(339,922)
Interest and dividends restricted for permanent investment	(40,212)	(42,192)
Increase (decrease) in cash resulting from changes in assets and liabilities		
Accounts and notes receivable	(98,346)	8,336
Inventory, prepaid expenses and other	43,911	(145,752)
Contributions receivable	944,411	(1,944,411)
Accounts payable and accrued expenses	379,365	160,897
Accrued postretirement benefit cost	141,241	117,892
Annuity obligations	(122,100)	(52,267)
Deferred revenue, deposits and other liabilities	45,576	(81,639)
Net cash from operating activities	3,727,229	2,279,817
Cash flows from investing activities		
Proceeds from sale of equipment	100	11,335
Purchases of land, buildings and equipment	(1,069,351)	(3,087,465)
Proceeds from sales of investments	12,613,965	8,756,204
Purchases of investments	(14,110,838)	(8,921,479)
Decrease (increase) in student loans receivable	14,895	(500)
Net cash from investing activities	(2,551,229)	(3,241,905)
Cash flows from financing activities		
Proceeds from gifts restricted for long-term investment in		
Endowment	1,232,863	23,963
Investment in land, buildings and equipment	406,039	301,531
	1,638,902	325,494

Other financing activities		
Proceeds from notes payable	3,819,000	-
Principal repayments on bonds and notes payable	(4,435,590)	(584,348)
Decrease in cash restricted for debt retirement	2,288	-
Interest and dividends restricted for reinvestment	40,212	42,192
Net cash from financing activities	1,064,812	(216,662)
Net increase (decrease) in cash and cash equivalents	2,240,812	(1,178,750)
Cash and cash equivalents at beginning of year	1,611,961	2,790,711
Cash and cash equivalents at end of year	<u>\$ 3,852,773</u>	<u>\$ 1,611,961</u>

See accompanying notes to financial statements.

NOTES TO FINANCIAL STATEMENTS July 31, 2012 and 2011

NOTE 1 - ORGANIZATION AND MISSION

The Southern Baptist Theological Seminary (the "Seminary"), a Kentucky not-for-profit organization, conducts comprehensive programs of theological education. Following is the Seminary's mission statement:

"Under the lordship of Jesus Christ, the mission of The Southern Baptist Theological Seminary is to be totally committed to the Bible as the Word of God, to the Great Commission as our mandate, and to be a servant of the churches of the Southern Baptist Convention by training, educating, and preparing ministers of the gospel for more faithful service."

The programs of the Seminary focus on the development of ministerial competencies at the baccalaureate, basic professional post-baccalaureate, advanced professional and advanced research levels. The Seminary provides services to persons, churches and denominational entities through its programs of continuing education for ministry.

The Seminary is an agency of the Southern Baptist Convention (the "Convention"). In addition to providing substantial financial support to the Seminary, the Convention elects the Board of Trustees of the Seminary.

Basis of Consolidation: The Seminary is also affiliated with the Southern Seminary Foundation (the "Foundation"), a Kentucky not-for-profit corporation. The Foundation was formed, among other purposes, as a fundraising organization and administrator of certain funds to be used for the benefit of the Seminary. The Foundation is affiliated with the Seminary through common management. The Foundation does not reimburse the Seminary for use of facilities and other resources or common employees. The accounts of the Foundation have been included in the Seminary's consolidated financial statements.

In addition, the Seminary has a wholly-owned subsidiary corporation, Village Manor, Inc., which was the general partner of Village Manor Partners, Ltd. This general partner interest was sold in 2005 (see Note 16). The accounts of Village Manor, Inc. are included in the consolidated financial statements of the Seminary. All intercompany transactions with Village Manor, Inc. are eliminated in the consolidation of the financial statements.

The Seminary has another wholly-owned subsidiary, Seminary Properties, LLC ("Seminary Properties") that was established to provide student and multi-family housing. In pursuing this objective, Seminary Properties entered into a limited liability company as a 90% owner with LHD Grinstead South, LLC, a 10% owner, to form Grinstead Housing South, LLC ("Grinstead Housing"). Seminary Properties and Grinstead Housing are included in the consolidated financial statements of the Seminary and all intercompany transactions are eliminated in the consolidation of the financial statements. The 10% noncontrolling interest in Grinstead Housing is considered immaterial for presentation.

NOTE 2 – SUMMARY OF SIGNIFICANT ACCOUNTING POLICIES

Basis of Presentation: The consolidated financial statements of the Seminary have been prepared on the accrual basis of accounting.

Resources are classified for accounting purposes into separate categories of net assets based on the existence or absence of donor-imposed restrictions. In the accompanying consolidated financial statements, net assets have been grouped into the following three categories:

Unrestricted Net Assets – Net assets that are not subject to donor-imposed stipulations. Unrestricted net assets may be designated for specific purposes by action of the Board of Trustees.

Temporarily Restricted Net Assets – Net assets whose use by the Seminary is subject to donor-imposed stipulations that can be fulfilled by actions of the Seminary pursuant to those stipulations or that expire with the passage of time.

Permanently Restricted Net Assets – Net assets subject to donor-imposed stipulations that neither expire with the passage of time nor can be fulfilled or otherwise removed by the Seminary.

The Seminary follows the policy of reporting restricted contributions and restricted endowment income in the consolidated statements of activities as increases in restricted net assets in the period received. Expenses are reported as decreases in unrestricted net assets. Expirations of donor-imposed stipulations that simultaneously increase one category of net assets and decrease another are reported as reclassifications between the applicable classes of net assets.

<u>Income Taxes</u>: The Internal Revenue Service has determined that the Seminary is exempt from income taxes under Section 501(c)(3) of the Internal Revenue Code. However, the Seminary is subject to federal income tax on any unrelated business taxable income.

Accounting principles generally accepted in the United States of America prescribe recognition thresholds and measurement attributes for the financial statement recognition and measurement of a tax position taken or expected to be taken in a tax return. Tax benefits or liabilities will be recognized only if the tax position would "more-likely-than-not" be sustained in a tax examination, with a tax examination being presumed to occur. The amount recognized will be the largest amount of tax benefit or liability that is greater than 50% likely of being realized on examination. For tax positions not meeting the more-likely-than-not test, no tax benefit or liability will be recorded. Management has concluded that they are unaware of any tax benefits or liabilities to be recognized at July 31, 2012 and 2011 and does not expect this to change in the next 12 months.

The Seminary would recognize interest and penalties related to uncertain tax positions in interest and income tax expense, respectively. The Seminary has no amounts accrued for interest or penalties as of July 31, 2012 and 2011. The Seminary is no longer subject to examination by taxing authorities for the years before July 31, 2009.

Seminary Properties is a single member limited liability company, wholly owned by the Seminary. Seminary Properties is a disregarded entity treated as part of the Seminary for federal income tax purposes although it is treated under state law as a separate legal entity.

Grinstead Housing is a for-profit organization which is treated as a partnership for income tax purposes. The income that is passed through to Seminary Properties is related business income and is not taxable to the Seminary.

Statement of Cash Flows: The Seminary considers all highly liquid investments with an original maturity of three months or less to be cash equivalents. Periodically throughout the year the Seminary's cash balance exceeds the amount insured by the Federal Deposit Insurance Corporation. Cash and cash equivalents representing assets of endowment and similar funds and annuity and life income funds are included in long-term investments.

Gifts-in-kind of \$401,333 and \$595,026 were received in 2012 and 2011, respectively.

The Seminary received total gifts of split-interest agreements of \$6,272 and \$729,238 in 2012 and 2011, respectively.

Cash paid for interest was \$437,252 and \$514,687 for the years ended July 31, 2012 and 2011, respectively, including interest capitalized of \$13,298 in 2011.

Accounts, Notes and Student Loans Receivable: Accounts receivable primarily consists of student charges, employee advances and amounts due from vendors. Student loans receivable consists of long-term loans that bear interest at various rates and are repayable over various terms. Payment of student charges is due upon registration unless the student has been set up on a specific payment plan. Past due accounts for current students are charged interest at a rate of 18% per annum. There is no interest charged for past due rent or on accounts of former students. An allowance for doubtful accounts setablished for the estimated portion that will ultimately be uncollectible. When collection is considered unlikely, accounts are charged off to the allowance. Any subsequent recoveries are added to the allowance. The allowances are based on prior experience and management's analysis of specific receivables.

Contributions Receivable: Unconditional promises to give are recognized at fair value as receivables and revenue in the appropriate net asset category in the year in which the pledge is communicated by the donor. Contributions to be received within one year are recorded at their fair value, net of allowances. Contributions to be received in more than one year have been recorded at the net present value of the expected future cash flows, net of allowances. The net present value of unconditional promises made in 2011 was calculated using a discount rate of 6.07% (the average borrowing rate of the Seminary). Contributions receivable are reviewed annually to determine if an allowance for uncollectible contributions receivable is needed. Based upon management's judgment, considering such factors as prior collection history, type of contribution and nature of fund-raising activity, no allowance for uncollectible contributions receivable is considered necessary in 2012 or 2011.

<u>Investments</u>: Investments in marketable securities are stated at fair value (based upon quoted market prices), and real estate investments from gifts are stated at fair value (based upon appraisals). Investments in alternative investments are recorded at cost. Net unrealized and realized gains or losses are reflected in the consolidated statements of activities as a component of investment return.

The investment in key man life insurance policies is stated at cash surrender values provided by the insurance companies.

Investment income is reported net of investment expenses as a component of investment return. These expenses totaled \$245,784 and \$127,109 in 2012 and 2011, respectively.

As noted in Note 6, the Seminary adopted The Uniform Prudent Management of Institutional Funds Act ("UPMIFA") in fiscal year 2010. Under UPMIFA, net appreciation on endowment fund investments, whose income is otherwise unrestricted as to use, is reported as temporarily restricted net assets until appropriated for expenditure by the Seminary, unless the donor has permanently restricted such net appreciation. In cases where the donor has placed temporary restrictions on the use of the income from endowed gifts, related net appreciation is subject to those restrictions and is reported as a part of temporarily restricted net assets until the restriction has been met. Prior to adoption, the Seminary followed the Uniform Management of Institutional Funds Act ("UMIFA"). The Seminary interpreted UMIFA as requiring the preservation of the fair value of the original gift as of the gift date of the donor-restricted endowment funds absent explicit donor stipulations to the contrary. The portion of the donor-restricted endowment fund that was not classified in permanently restricted net assets was classified as unrestricted net assets.

<u>Funds Held in Trust by Others</u>: Certain income producing funds are held in trust by others. These funds represent resources neither in the possession nor under the control of the Seminary, but held and administered by outside trustees, with the Seminary deriving only income from such funds. These funds include various types of split-interest agreements including perpetual trusts, charitable gift annuities, charitable lead trusts, charitable remainder trusts, and pooled life income funds. The Seminary's percentage interest in the assets of each trust fund is recorded at fair value in the consolidated statements of financial position.

Inventories: Inventories are stated at average cost.

Land, Buildings and Equipment: Land, buildings and equipment are recorded at cost or, if donated, at fair value at the date of donation. Expenditures for land, buildings or equipment with a unit cost of \$2,000 or more and having a useful life greater than one year are capitalized. The Seminary capitalizes interest in connection with the construction of buildings. Actual costs related to the building qualify for interest capitalization. Interest capitalization ceases when the construction is complete and the building is available for use. The Seminary lifts the restrictions on contributions of cash or other assets received for the acquisition of long-lived assets when the long-lived assets are acquired. Depreciation is computed using the straight-line method over the following estimated useful lives:

Buildings and building improvements

Land improvements

Equipment, furniture and library books

25-100 years
20 years
3-15 years

Amortization of assets recorded under capital leases is included in depreciation expense. Upon disposition, buildings and equipment are removed from the records and any gain or loss is recognized.

Impairment of Long-Lived Assets: On an ongoing basis, the Seminary reviews long-lived assets for impairment whenever events or circumstances indicate that the carrying amounts may be overstated. The Seminary recognizes impairment losses if the undiscounted cash flows expected to be generated by the asset are less than the carrying value of the related asset. The impairment loss adjusts the assets to fair value. As of July 31, 2012 and 2011, management believes that no impairments existed.

Revenue and Deferred Revenue: Revenue from tuition and fees is recognized during the semester in which the student attends class. Deferred revenue includes amounts received from students for tuition and fees and housing rent prior to the end of the fiscal year but related to the subsequent reporting period. Deferred revenue of \$789,600 and \$886,416 for the years ended July 31, 2012 and 2011, respectively, is included with deferred revenue, deposits and other liabilities in the statement of financial position.

<u>Derivative Instruments</u>: All derivative instruments are recognized in the consolidated statements of financial position at their fair value. Interest received from, interest paid pursuant to, and changes in the fair value of interest rate swaps are recognized in the consolidated statements of activities.

<u>Fair Value of Financial Instruments</u>: The fair values of financial instruments other than investments and interest rate swap agreements, which include cash and cash equivalents, accounts receivable, accounts payable and deposits, notes payable and bonds payable, are based on a variety of factors. In some cases, fair values represent quoted market prices for identical or comparable instruments. In other cases, fair values have been estimated based on assumptions about the amount and timing of estimated future cash flows and assumed discount rates reflecting varying degrees of risk. Accordingly, the fair values may not represent actual values that could have been realized at year-end or that will be realized in the future. All other financial instruments' carrying values approximate fair values as of July 31, 2012 and 2011.

<u>Use of Estimates</u>: The preparation of financial statements in conformity with accounting principles generally accepted in the United States of America requires management to make estimates and assumptions that affect the reported amounts of assets and liabilities and disclosure of contingent assets and liabilities at the date of the financial statements and the reported amounts of revenues and expenses during the reporting period. Actual results could differ from those estimates. The more significant estimates included in the financial statements are the fair value of investment securities, the estimated lives of depreciable fixed assets, and post-retirement benefit obligations.

<u>Subsequent Events</u>: Management has performed an analysis of the activities and transactions subsequent to July 31, 2012 to determine the need for any adjustments to and/or disclosures within the audited financial statements for the year ended July 31, 2012. See Notes 5 and 9 for additional subsequent events disclosures. Management has performed their analysis through October 8, 2012, the date these financial statements were issued.

NOTE 3 – CONTRIBUTIONS RECEIVABLE

Included in contributions receivable are the following unconditional promises to give as of July 31:

	<u>2012</u>	<u>2011</u>
In one year or less	\$ 1,000,000	\$ 1,000,000
Between one year and five years		_1,000,000
Unconditional promises to give before unamortized discount	1,000,000	2,000,000
Less: unamortized discount		55,589
Contributions receivable, net	<u>\$ 1,000,000</u>	<u>\$ 1,944,411</u>

NOTE 4 – FAIR VALUE MEASUREMENTS

Accounting principles generally accepted in the United States of America ("U.S. GAAP") define fair value as the price that would be received for an asset or paid to transfer a liability (an exit price) in the Seminary's principal or most advantageous market for the asset or liability in an orderly transaction between market participants on the measurement date and establishes a fair value hierarchy which requires an entity to maximize the use of observable inputs and minimize the use of unobservable inputs when measuring fair value. The three levels of inputs that may be used to measure fair value are described below:

Level 1: Quoted prices for identical assets or liabilities in active markets that the entity has the ability to access as of the measurement date

Level 2: Significant other observable inputs other than Level 1 prices such as quoted prices for similar assets or liabilities; quoted prices in markets that are not active; or other inputs that are observable or can be corroborated by observable market data

Level 3: Significant unobservable inputs that reflect a reporting entity's own assumptions about the assumptions that market participants would use in pricing an asset or liability.

The carrying amounts for cash and cash equivalents included in investments and as reported in the consolidated statements of financial position approximate their fair value.

The fair values of marketable equity, fixed income, commodity and mutual fund securities are determined by obtaining quoted prices on nationally recognized securities exchanges (Level 1 inputs - market).

Asset-backed securities are issued by financial institutions and are valued using matrix pricing, which is a mathematical technique widely used in the industry to value debt securities without relying exclusively on quoted prices for the specific securities but rather by relying on the securities' relationship to other benchmark quoted securities (Level 2 inputs - market).

The fair value of the beneficial interests in the perpetual trust assets (or any type of beneficial interest) is based on a valuation model that calculates the present value of estimated distributed income. The valuation model incorporates the fair value of investment holdings which are readily marketable securities valued at quoted prices and incorporates assumptions that market participants would use in estimating future distributed income. The Seminary does not have the ability to redeem the investment within 90 days (Level 3 inputs - market). The Seminary is able to compare the valuation model inputs and results to widely available published industry data for reasonableness.

As of July 31, 2011, the Seminary's alternative investments substantially consist of an absolute return fund of funds (the "fund") for which there is no active market (Level 3 – market and income). The fund's objective is to provide attractive risk-adjusted returns with low volatility and low correlation to traditional assets through investing in multiple strategies across funds or accounts under the management of third- party alternative asset managers. The initial fair value of the fund of funds investment is initially based on valuations determined by the investment manager using audited net asset values ("NAVs") as of their most recent statements, adjusted for cash receipts, cash disbursements, and other anticipated income or loss through July 31. The NAV of the fund of funds is determined on the accrual basis of accounting in conformity with U.S. GAAP. In certain instances, secondary investments require reporting other than U.S. GAAP such as International Financial Reporting Standards or Tax Basis accounting, in which case the investment managers adjust values to more accurately comply with U.S. GAAP. The manager utilizes standard valuation procedures and policies to assess the fair value of the underlying investment holdings to derive NAV. For holdings in private securities listed on national security exchanges, the values represent the public traded values, and holdings in private securities are generally valued using the mark- to-market method, which attempts to apply a fair value standard by referring to meaningful third-party transactions, comparable to public market valuations, appraisals and/or the income approach.

The Seminary's management has determined that NAV is a reasonable and prudent estimate of valuations reported by the investment manager of the absolute return fund of funds. However, alternative investments are not readily marketable and their estimated value is subject to uncertainty. Therefore, there may be a material difference between their estimated value and the value that would have been used had a readily determinable fair value for such investments existed.

The Seminary's only derivative contract is an interest rate swap contract. Interest rate swaps do not have observable market quotes. For this financial instrument the Seminary's swap counterparty (a financial institution) provides an annual valuation using the difference between the fixed rate paid by the Seminary and the counterparty's LIBOR interest rate forecast discounted at the swap yield curve. The model is based on observable inputs for forward interest rates and discount rates. As such, this derivative instrument is classified within Level 2 – market of the fair value hierarchy.

The Seminary's investments measured at fair value on a recurring basis are summarized below:

	Fair Value Measurements at July 31, 2012 Using:							
	Quot	ted Prices in	Significar	ıt				
	Acti	ive Markets	Other		Signi	ficant		
	for	r Identical	Observab	le	Unobs	ervable		
		Assets	Inputs		Ing	outs		
	(Level 1)	(Level 2)	1	(Lev	rel 3)		<u>Total</u>
Assets	,					ĺ		
Long-term investments								
Cash and cash equivalents	\$	418,998	\$	-	\$	-	\$	418,998
Public securities								
Equities	2	3,720,360		-		-	2	3,720,360
Fixed income	1	2,740,412		-		-	1:	2,740,412
Commodities		3,253,913		-		-		3,253,913
Asset-backed securities			11,779,0	<u> 504</u>			_1	1,779,604
	4	0,133,683	11,779,	504		-	5	1,913,287
Key man life insurance								4,222,462
Total long-term investments							5	6,135,749
Funds held in trust by others					15,6	19,123	_1	5,619,123
	\$ 4	0,133,683	\$ 11,779,0	<u> 504</u>	\$ 15,61	19,123	\$ 7	1,754,872
Liabilities	·			_				
Interest rate swap agreement	\$	<u>-</u>	\$ (129,0	<u>(080</u>	\$		\$	(129,080)

The Seminary's investments measured at fair value on a recurring basis are summarized below:

	Fair Value Measurements at July 31, 2011 Using:			
	Overted Drives in		2011 Using:	
	Quoted Prices in Active Markets	Significant Other	Significant	
	for Identical	Observable	Unobservable	
	Assets	Inputs	Inputs	
	(Level 1)	(Level 2)	(Level 3)	Total
Assets	(Ecver 1)	(Ecver 2)	(Ecver 3)	10ta1
Long-term investments				
Cash and cash equivalents	\$ 2,331,053	\$ -	\$ -	\$ 2,331,053
Public securities				
Equities	35,858,563	_	-	35,858,563
Fixed income	19,735,958	-	-	19,735,958
Commodities	2,516,310	-	-	2,516,310
Mutual fund - multi-asset	32,461	-	-	32,461
Asset-backed securities	-	213,893	-	213,893
Alternative investments				
Hedge funds	_	-	6,592,405	6,592,405
	60,474,345	213,893	6,592,405	67,280,643
Key man life insurance				4,149,498
Total long-term investments				71,430,141
Funds held in trust by others			16,382,770	16,382,770
	\$ 60,474,345	<u>\$ 213,893</u>	<u>\$ 22,975,175</u>	<u>\$ 87,812,911</u>
Liabilities				
Interest rate swap agreement	<u>\$</u>	\$ 28,903	<u>\$</u>	<u>\$ 28,903</u>

The table below presents a reconciliation and statement of activities classification of gains and losses for all assets measured at fair value on a recurring basis using significant unobservable inputs for the year ended July 31, 2012:

Fair	Va	lue l	Meas	urem	ents	Us	ing
Sign	ific	ant	Unol	oserva	able	Inp	uts

Fair Value Measurements Using

			(Level 3)	•	
		Realized and			
	Balance	Unrealized			
	At Beginning	Gains			Balance at
	of Year	(Losses), Net	<u>Purchases</u>	Settlements	End of Year
Hedge funds	\$ 6,592,405	\$ (269,008)	\$ -	\$ (6,323,397)	\$ -
Funds held in trust by others	16,382,770	(680,788)	18,052	(100,911)	15,619,123
	\$ 22,975,175	<u>\$ (949,796)</u>	\$ 18,052	<u>\$ (6,424,308)</u>	\$ 15,619,123

The amount of total gains or losses for the year ended July 31, 2012 included in changes in net assets attributable to the change in unrealized gains or losses relating to assets still held at July 31, 2012 were as follows:

Hedge funds	\$	-
Funds held in trust by others		722,697)
	\$ (722 697)

The table below presents a reconciliation and statement of activities classification of gains and losses for all assets measured at fair value on a recurring basis using significant unobservable inputs for the year ended July 31, 2011:

		I dii valde iviedst	nements comp	
		Significant Unob	servable Inputs	
		(Leve	el 3)	
		Realized and		
	Balance	Unrealized		
	At Beginning	Gains	Purchases &	Balance at
	of Year	(Losses), Net	Settlements, Net	End of Year
Hedge funds	\$ 6,204,194	\$ 388,211	\$ -	\$ 6,592,405
Funds held in trust by others	14,597,831	1,125,685	659,254	16,382,770
	\$ 20,802,025	\$ 1,513,896	<u>\$ 659,254</u>	\$ 22,975,175

The amount of total gains or losses for the year ended July 31, 2011 included in changes in net assets attributable to the change in unrealized gains or losses relating to assets still held at July 31, 2011 were as follows:

Hedge funds	\$ 388,211
Funds held in trust by others	_1,182,860
	\$ 1 571 071

NOTE 5 – LONG-TERM INVESTMENTS

A summary of investments by asset type at July 31, 2012 and 2011 is as follows:

	2012	2011
	Fair Value	Fair Value
Investment pool		
Cash and cash equivalents	\$ 407,329	\$ 2,306,633
Public securities		
Equities	23,615,806	35,548,872
Fixed income	12,700,765	19,731,878
Commodities	3,253,913	2,516,310
Asset-backed securities	11,600,976	-
Alternative assets		
Hedge funds	-	6,592,405
Key man life insurance policies	4,222,462	4,149,498
Total investment pool	_55,801,251	70,845,596
Other investments		
Cash and cash equivalents	11,669	24,420
Public securities		
Equities	104,554	309,691
Fixed income	39,647	4,080
Mutual fund – multi-asset	-	32,461
Asset backed securities	<u>178,628</u>	213,893
Total other investments	334,498	584,545
Total investments at fair value	<u>\$ 56,135,749</u>	\$ 71,430,141

	2012 <u>Cost</u>	2011 <u>Cost</u>
Investment pool		
Alternative assets		
Hedge funds	\$ 5,344,542	\$ -
Commercial real estate fund	4,000,000	-
Private equities	5,750,000	<u>-</u>
Total investment pool	15,094,542	<u>-</u>
Other investments		
Alternative assets		
Hedge funds	159,274	-
Commercial real estate fund	100,000	-
Preferred note	150,000	150,000
Total other investments	409,274	150,000
Total investments at cost	\$ 15,503,816	\$ 150,000
Investments at fair value	\$ 56,135,749	\$ 71,430,141
Investments at cost	15,503,816	150,000
Total long-term investments	\$ 71,639,565	\$ 71,580,141

The Seminary's investments in alternative investments are carried at cost. The Seminary has reviewed these cost-method investments for impairment and believes that no impairment existed at July 31, 2012. The fair value of the cost-method investments are not estimated as there were no identified events or changes in circumstances that would have a significant adverse effect on the fair value of these investments and it is not practicable to estimate the fair value of the investments.

The Seminary has established an investment pool and allocates units of ownership interest based on the fair value per unit at the end of the month preceding the month in which a transaction occurs. The following table summarizes the relationship between carrying values of investment assets in the investment pool and the carrying value per unit at July 31, 2012 and 2011:

	2012		20	11
		Carrying		Carrying
	Carrying	Value	Carrying	Value
	<u>Value</u>	Per Unit	<u>Value</u>	Per Unit
Balance at end of year	\$70,895,793	\$ 6.17	\$ 70,845,596	\$ 6.43
Balance at beginning of year	70,845,596	6.43	_64,948,768	_5.98
Increase	<u>\$ 50,197</u>	<u>\$(0.26)</u>	\$ 5,896,828	<u>\$ 0.45</u>

At July 31, 2012, the Seminary had outstanding commitments to fund investments totaling \$3,100,000 in a private equity partnership interest in a foreign agricultural operation, \$3,000,000 of which was for the investment pool and \$100,000 of which was for other investments. Those investments were funded in August 2012.

NOTE 6 - DONOR-RESTRICTED ENDOWMENT FUNDS

The Uniform Prudent Management of Institutional Funds Act ("UPMIFA") was adopted by the Commonwealth of Kentucky in March 2010 and effective in July 2010. Due to this change in law, the Seminary reclassified \$6,329,778 of net assets from unrestricted to temporarily restricted. The Seminary interprets UPMIFA as requiring the preservation of the fair value of the original gift as of the gift date of the donor-restricted endowment thanks absent explicit donor stipulations to the contrary. As a result of this interpretation, the Seminary classifies as permanently restricted net assets (a) the original value of gifts donated to the permanent endowment, (b) the original value of subsequent gifts to the permanent endowment and (c) accumulations to the permanent endowment made in accordance with the direction of the applicable donor gift instrument at the time the accumulation is added to the fund. The remaining portion of the donor-restricted endowment fund that is not classified in permanently restricted net assets is classified as temporarily restricted net assets until those amounts are appropriated for expenditure by the Seminary in a manner consistent with the standard of prudence prescribed by UPMIFA. In accordance with UPMIFA, the Seminary considers the following factors in making a determination to appropriate or accumulate donor-restricted endowment funds:

- (1) The duration and preservation of the fund
- (2) The purposes of the donor-restricted endowment fund
- (3) General economic conditions
- (4) The possible effect of inflation and deflation
- (5) The expected total return from income and the appreciation of investments
- (6) Other resources of the Seminary
- (7) The investment policies of the Seminary.

The Financial Board of the Board of Trustees of the Seminary is charged with the responsibility of managing the endowment assets in the Seminary's investment pool. The Financial Board believes its role is one of setting and reviewing investment policy and retaining, monitoring, and evaluating advisors and investment managers, and to invest these funds in accordance with the ethical and moral witness principles of the Seminary. The Financial Board reviews the investment policy at least annually.

The primary objective of the investment pool is to earn a total return, net of all fees incurred, sufficient to provide sustainable distributions to support the Seminary's mission and protect, and where prudent increase, the purchasing power of the assets in the investment pool. The Trustees adhere to modern portfolio theory, which has, as its basis, risk reduction through diversification. Diversification is obtained through the use of multiple asset classes as well as multiple investments within these asset classes. Asset classes that may be used include (but are not limited to) domestic and international stocks and bonds, alternative investments (hedge funds, private equity, venture capital, and absolute return funds) and real property (real estate, commodities, and natural resources). The investment strategy is implemented through the selection of external advisors and managers with expertise and successful histories in the management of specific asset classes.

It is expected that this objective will be achieved with the minimum possible risk to the investment pool. The funds are to be invested to maximize return within appropriate risk tolerances, with the expectation that over a long time horizon there is a reasonable expectation that the funds will be able to achieve both distribution and purchasing power goals. For the purposes of asset allocation, risk is primarily defined as the variability of returns measured by the statistical standard deviation. The expected standard deviation of returns is not expected to exceed 200% of the expected return.

The spending rule within the Seminary's investment policy further provides for an annual payout of up to 5% of the trailing 12-quarter moving average of the market value of the investment pool. The specific percentage to be paid out is determined annually in conjunction with budget authorization. In 2012 and 2011, distributions made from the investment pool to support the Seminary's mission amounted to 4.17% and 4.5% based on the 12-quarter rolling average fair value of the investment pool for the periods ended July 31, 2012 and 2011, respectively.

Endowment net assets, a component of the Seminary's investment pool, at fair value by type of fund as of July 31, 2012 and 2011 were as follows:

ind 2011 were as follows.				
			2012	
		Temporarily	Permanently	
	Unrestricted	Restricted	Restricted	Total
Endowment net assets:				
Donor-restricted endowment funds	\$ (654,021)	\$ 28,803,732	\$ 32,821,673	\$ 60,971,384
Board-designated funds	6,570,010	-	-	6,570,010
Contributions toward endowment	· · · · -	_	1.000.000	1.000.000
Total endowment net assets	5,915,989	28,803,732	33,821,673	68,541,394
Funds held in trust by others	· · · · -		12,582,393	12,582,393
Permanently restricted loan funds	_	_	2,190,901	2,190,901
Donated works of art	_	_	134,500	134,500
Total endowment net assets, permanently				
restricted funds held in trust by others,				
restricted loan funds and art collection	\$ 5,915,989	\$ 28,803,732	\$ 48,729,467	\$ 83,449,188
restricted fouri funds and art concertor	ψ <i>5</i> , <i>715</i> , <i>70</i>	<u>Ψ 20,003,732</u>	<u>Ψ 10,729,107</u>	Ψ 05,115,100
			2011	
		Temporarily	2011 Permanently	
	Unrestricted			
Endowment net assets:	Unrestricted	Temporarily	Permanently	
Endowment net assets: Donor-restricted endowment funds	<u>Unrestricted</u> \$ (418,095)	Temporarily	Permanently	
		Temporarily Restricted	Permanently Restricted	<u>Total</u>
Donor-restricted endowment funds	\$ (418,095)	Temporarily Restricted	Permanently Restricted	Total \$ 61,301,668
Donor-restricted endowment funds Board-designated funds	\$ (418,095) 6,051,730	Temporarily Restricted \$ 31,119,891	Permanently Restricted \$ 30,599,872	Total \$ 61,301,668 6,051,730 1,944,411
Donor-restricted endowment funds Board-designated funds Contributions toward endowment Total endowment net assets	\$ (418,095)	Temporarily Restricted	Permanently Restricted \$ 30,599,872	Total \$ 61,301,668 6,051,730
Donor-restricted endowment funds Board-designated funds Contributions toward endowment	\$ (418,095) 6,051,730	Temporarily Restricted \$ 31,119,891	Permanently Restricted \$ 30,599,872	Total \$ 61,301,668 6,051,730 1,944,411 69,297,809 13,239,953
Donor-restricted endowment funds Board-designated funds Contributions toward endowment Total endowment net assets Funds held in trust by others	\$ (418,095) 6,051,730	Temporarily Restricted \$ 31,119,891	Permanently Restricted \$ 30,599,872	Total \$ 61,301,668 6,051,730 1,944,411 69,297,809 13,239,953 2,098,831
Donor-restricted endowment funds Board-designated funds Contributions toward endowment Total endowment net assets Funds held in trust by others Permanently restricted loan funds Donated works of art	\$ (418,095) 6,051,730	Temporarily Restricted \$ 31,119,891	Permanently Restricted \$ 30,599,872	Total \$ 61,301,668 6,051,730 1,944,411 69,297,809 13,239,953
Donor-restricted endowment funds Board-designated funds Contributions toward endowment Total endowment net assets Funds held in trust by others Permanently restricted loan funds Donated works of art Total endowment net assets, permanently	\$ (418,095) 6,051,730	Temporarily Restricted \$ 31,119,891	Permanently Restricted \$ 30,599,872	Total \$ 61,301,668 6,051,730 1,944,411 69,297,809 13,239,953 2,098,831
Donor-restricted endowment funds Board-designated funds Contributions toward endowment Total endowment net assets Funds held in trust by others Permanently restricted loan funds Donated works of art	\$ (418,095) 6,051,730	Temporarily Restricted \$ 31,119,891	Permanently Restricted \$ 30,599,872	Total \$ 61,301,668 6,051,730 1,944,411 69,297,809 13,239,953 2,098,831

Changes in endowment net assets by type of fund for the years ended July 31, 2012 and 2011 were as follows:

	2012			
	Unrestricted	Temporarily Restricted	Permanently Restricted	<u>Total</u>
Endowment net assets at beginning of year	\$ 5,633,635	\$ 31,119,891	\$ 32,544,283	\$ 69,297,809
Additions	767,117	-	1,322,076	2,089,193
Interest and dividends	285,157	824,725	15,745	1,125,627
Realized/unrealized gains and losses	120,948	(1,494,217)	(55,673)	(1,428,942)
Withdrawals	-	-	(4,758)	(4,758)
Transfers	(235,925)	235,925	-	-
Appropriation of endowment assets				
for expenditure	(654,943)	(1,882,592)		(2,537,535)
Endowment net assets at end of year	\$ 5,915,989	\$ 28,803,732	\$ 33,821,673	<u>\$ 68,541,394</u>

	2011			
	Unrestricted	Temporarily Restricted	Permanently Restricted	<u>Total</u>
Endowment net assets at beginning of year	\$ 4,114,077	\$ 27,265,805	\$ 30,423,745	\$ 61,803,627
Additions	678,229	-	2,046,544	2,724,773
Interest and dividends	318,520	920,193	18,356	1,257,069
Realized/unrealized gains and losses	750,035	5,298,595	55,638	6,104,268
Transfers	440,741	(440,741)	-	-
Appropriation of endowment assets				
for expenditure	(667,967)	(1,923,961)		(2,591,928)
Endowment net assets at end of year	\$ 5,633,635	<u>\$ 31,119,891</u>	<u>\$ 32,544,283</u>	\$ 69,297,809

When losses on the investments of a donor-restricted endowment fund exceed the net appreciation classified in temporarily restricted net assets, the excess loss reduces unrestricted net assets. Gains that restore the fair value of the assets of the endowment fund to the fund's required level (historic dollar value) are classified as increases to unrestricted net assets (the same class of net assets that was previously reduced for the excess loss). After the fair value of the assets of the endowment fund equals the required level, gains are again available for expenditure, and those gains that are restricted by the donor are classified as increases in temporarily restricted net assets. During the year ended July 31,2011, such excess losses decreased to \$418,095. Therefore, unrestricted net assets were increased by \$440,741 at July 31, 2011. During the year ended July 31, 2012, such excess losses increased to \$654,021. Therefore, unrestricted net assets were decreased by \$235,925 at July 31, 2012. The next \$654,021 in gains related to these endowment funds will be used to restore unrestricted net assets.

NOTE 7 – FUNDS HELD IN TRUST BY OTHERS

At July 31, 2012 and 2011, the funds held in trust by others were comprised of the following:

	<u>2012</u>	<u>2011</u>
Amounts subject to withdrawal by the Seminary	\$ 1,979,217	\$ 2,114,331
Amounts not subject to withdrawal by the Seminary	_13,639,906	_14,268,439
Total funds held in trust by others	<u>\$ 15,619,123</u>	<u>\$ 16,382,770</u>

NOTE 8 - LAND, BUILDINGS AND EQUIPMENT

Land, buildings and equipment consisted of the following at July 31, 2012 and 2011:

)

Outstanding commitments for the construction of facilities at July 31, 2012 and 2011 totaled approximately \$129,000 and \$103,000, respectively.

The Seminary has identified several of its buildings that have a conditional asset retirement obligation related to asbestos abatement. The Seminary did not record a liability for these obligations since the Seminary is unable to reasonably estimate the fair value of these liabilities. Fair value of the liabilities could not be reasonably estimated since the Seminary has not specified plans that would require abatement of the asbestos; therefore, settlement dates for the obligations are not known nor can they be reasonably estimated.

NOTE 9 - NOTES PAYABLE

Notes payable at July 31, 2012 and 2011 consisted of the following:

Bank term loan dated August 25, 2011, with Grinstead Housing as borrower, and the Seminary as guarantor. The entire proceeds of \$3,819,000 were used to redeem in full the Grinstead Housing Taxable Variable Rate Revenue Bonds Series 2001 (see Note 10). The terms of the loan require monthly principal and interest payments based on a 20-year amortization. The variable interest rate on the loan is based on one-month LIBOR plus 2.00% and is 2.25% at July 31, 2012. The loan matures in August 2016 and is collateralized by the Seminary's campus real estate.

<u>2012</u> <u>2011</u>

By an agreement dated January 25, 2005, the Seminary assumed from Village Manor Partners, Ltd., a bank term loan with an outstanding principal balance of \$4,513,596. This agreement was made in connection with the sale by Village Manor, Inc. of its general partner interest in Village Manor, Ltd. (see Note 16). The agreement also provided for a principal reduction of \$4,513,596 on January 25, 2005 on the Seminary's term loan dated October 20, 2003 (see below). The terms of the assumed loan required monthly payments of \$39,798 through January 2008, including interest at 5.93% on the outstanding principal balance. Beginning February 2008, monthly principal payments of \$21,102 plus interest at 6.06% on the outstanding principal balance will be required through December 2012. The loan matures on January 1, 2013 and is collateralized by the Seminary's campus real estate.

By an agreement dated December 21, 2009, the Seminary purchased 60 burial spaces from Cave Hill Cemetery Company. The Seminary makes such burial spaces available to tenured members of the faculty with at least 20 years of service, officers of the Executive Cabinet with at least 20 years of service, and others as may be approved on rare occasions. The Seminary does not pay for monuments or special care arrangements. The agreement requires a total of 36 monthly payments of \$13,000, through December 2012, including imputed interest at an effective rate of 5%.

Bank term loan dated June 30, 2004, in the original amount of \$1,700,000, the proceeds of which were used for renovations to three Seminary buildings and to construct three new parking lots. By an amendment effective May 1, 2007, the terms of this loan were modified to require monthly principal repayments of \$5,667 plus interest at 6.09% on the outstanding principal balance through December 2012. The loan matures on January 1, 2013 and is collateralized by the Seminary's campus real estate. Its provisions also require the Seminary to maintain unrestricted marketable securities in an amount equal to or greater than the greater of either (i) \$1,500,000, or (ii) two years of scheduled payments of principal and interest on all of the Seminary's borrowed funds.

Bank term loan dated October 20, 2003, in the original amount of \$5,000,000. The proceeds of this loan of the Seminary were used to repay a \$1,500,000 term loan of Seminary Properties dated November 19, 2002 and a \$3,500,000 line of credit of the Seminary dated July 31, 2000. Its original provisions required monthly principal repayments of \$16,667 plus accrued interest on the outstanding principal balance. By an amendment effective May 1, 2007, the terms of this loan were modified to require monthly principal repayments of \$1,970 plus interest at 6.09% on the outstanding principal balance through December 2012. The loan matures on January 1, 2013 and is collateralized by the Seminary's campus real estate.

 Total notes payable
 114,259
 137,899

 *** 7,755,116
 *** 4,552,706

(A) Also on August 25, 2011, Grinstead Housing entered into an interest rate swap agreement effective that day with an initial notional amount of \$3,819,000. Throughout its 5-year term, the scheduled notional amount of the swap agreement is equal to the scheduled outstanding principal balance of the bank term loan described immediately above. The swap agreement provides that Grinstead Housing will receive a variable interest amount based upon one-month LIBOR plus 2.00% and will pay a fixed interest rate of 3.49%.

In 2012, the excess of the amounts paid over the amounts received under the swap agreement amounted to \$42,034 which is included in interest expense. The fair value of the swap agreement was \$(129,080) at July 31, 2012, which amount is included in deferred revenue, deposits, and other liabilities in the consolidated statements of financial position.

2,724,720 2,977,944

64,191 212,891

1.155.968 1.223.972

The following is a summary of scheduled principal repayments on the above notes payable:

Year ending July 31,	
2013	\$ 4,197,903
2014	143,686
2015	148,781
2016	154,057
2017	_3,110,689
Total principal repayments	\$ 7,755,116

The Seminary's note agreements contain both financial and non-financial covenants. At July 31, 2012, the Seminary was in compliance with all of the covenants contained in the agreements.

On August 27, 2012, the Seminary committed to borrow \$20,000,000 from a bank, the proceeds of which will be used to finance the cost of phase 1 of its campus master plan adopted in April 2012. The terms of the committed loan provide for a draw period of up to 24 months with required monthly payments of interest only, followed by an amortization period of 20 years with required monthly payments of principal and interest and a maturity date 12 years from the closing date. The variable interest rate on the loan is based on one-month LIBOR plus 1.90%. The terms of the committed loan also include both financial and non-financial covenants. The Seminary also plans to enter into a two-year forward interest rate say agreement with a maturity date of 22 years from the closing date of this new bank loan. Throughout its 22-year term, the scheduled notional amount of the swap agreement will be approximately equal to the scheduled outstanding principal balance of this new bank loan. The swap agreement would provide that the Seminary receive a variable interest amount based upon one-month LIBOR plus 1.90% and pay a fixed interest rate yet to be determined.

Also on August 27, 2012, the Seminary committed to borrow \$3,750,000 from a bank, the proceeds of which will be used to refinance the term loans dated January 25, 2005 and June 30, 2004 (see above). The terms of the committed loan provide for monthly principal and interest payments beginning February 1, 2013, with an amortization period of 20 years and a maturity date of 10 years from the closing date. The variable interest rate on the loan is based on one-month LIBOR plus 1.90%. The terms of the committed loan also include both financial and non-financial covenants. The Seminary also plans to enter into an interest rate swap agreement with a maturity date of 10 years from the closing date of this new bank loan. Throughout its 10-year term, the scheduled notional amount of the swap agreement will be equal to the scheduled outstanding principal balance of this new bank loan. The swap agreement would provide that the Seminary receive a variable interest amount based upon one-month LIBOR plus a margin of 1.90% and pay a fixed interest rate yet to be determined.

NOTE 10 - BONDS PAYABLE

On December 19, 2001, Grinstead Housing Taxable Variable Rate Revenue Bonds Series 2001 (the "Series 2001 Bonds") were issued in the amount of \$4,600,000 for construction of Grinstead South Apartments for lease to students of the Seminary. The Series 2001 Bonds (1) were registered bonds maturing on October 1, 2031; (2) bore interest at a taxable variable "weekly rate" as determined by the remarketing agent, payable monthly (0.19% at July 31, 2011); (3) were subject to redemption prior to maturity in whole on any date or in part on any interest payment date at redemption prices equal to 100% of the principal amount redeemed plus accrued interest to the redemption date; and (4) contained restrictive covenants which include maintenance of financial ratios. In addition, the Series 2001 bonds were guaranteed by the Seminary. Among other stipulations, this guaranty agreement required the Seminary to maintain unrestricted cash, cash equivalents and marketable securities of \$3,000,000 or more.

On May 27, 2005, Grinstead Housing entered into an interest rate swap agreement that became effective on October 1, 2006. The swap agreement had a notional amount of \$3,819,000 at July 31, 2011, and was due to expire on October 1, 2011. It provided that Grinstead Housing would receive a variable interest amount based upon one-month LIBOR and would pay a fixed interest amount based upon an interest rate of 4.78% on an initial notional amount of \$4,229,000. On August 25, 2011, all outstanding Series 2001 Bonds were redeemed from the proceeds of the bank term loan dated August 25, 2011 (see Note 9). On that same date, Grinstead Housing also terminated the swap agreement which was due to expire on October 1, 2011, and replaced it with a new swap agreement (see Note 9).

In 2012 and 2011, the excess of the amounts paid over the amounts received under the swap agreement amounted to \$897 and \$173,527, respectively, which are included in interest expense. The fair value of the swap agreement was \$(28,903) at July 31, 2011, which amount is included in deferred revenue, deposits, and other liabilities in the consolidated statement of financial position.

NOTE 11 – TEMPORARILY AND PERMANENTLY RESTRICTED NET ASSETS

Temporarily restricted net assets are available for the following purposes at July 31, 2012 and 2011:

	<u>2012</u>	<u>2011</u>
Educational and general	\$ 18,308,750	\$ 19,401,961
Student financial aid	14,684,931	15,736,591
Student loans	282,509	303,802
Operation and maintenance of facilities	30,656	32,966
Acquisition of property and equipment	289,577	44,732
Other	<u>285,055</u>	318,994
Total	<u>\$ 33,881,478</u>	\$ 35,839,046

Permanently restricted net assets are restricted to investment in perpetuity, the income from which is expendable to support the following purposes at July 31, 2012 and 2011:

	<u>2012</u>	<u>2011</u>
Educational and general	\$ 29,062,554	\$ 27,926,427
Student financial aid	15,396,682	15,779,174
Student loans	3,468,787	3,424,105
Operation and maintenance of facilities	171,356	172,166
Other	630,088	715,695
Total	<u>\$ 48,729,467</u>	\$ 48,017,567

NOTE 12 – NET ASSETS RELEASED FROM RESTRICTIONS

Net assets were released from donor restrictions when expenses were incurred that satisfied the restricted purposes or by occurrence of other events as specified by the donors. The purposes of the restricted income released during 2012 and 2011 are as follows:

	<u>2012</u>	<u>2011</u>
Satisfaction of program restrictions for:		
Instruction	\$ 1,487,780	\$ 1,574,996
Library	148,832	156,186
Administrative and general	125,246	117,614
Student financial aid	837,730	711,711
Operation and maintenance of facilities	41,394	39,207
Acquisition of property and equipment	176,181	714,105
Satisfaction of time restrictions	7,991	26,857
Total net assets released from restrictions	<u>\$ 2,825,154</u>	<u>\$ 3,340,676</u>

NOTE 13 - PENSION PLAN

The Seminary has a contributory defined contribution pension plan for substantially all of its full-time employees. The Seminary contributes 10% of each participant's salary and, following attainment of specified years of full-time employment will contribute up to an additional 5% if matched by the participant. Pension plan contributions were approximately \$1,083,000 and \$1,097,000 for 2012 and 2011, respectively.

NOTE 14 – POSTRETIREMENT BENEFITS

Prior to 2000, the Seminary had sponsored a postretirement health care and term life insurance benefits plan for all full-time employees who retired after attaining age 65 prior to July 31, 1995. For employees who retired subsequent to July 31, 1995, the Seminary did not provide health care or life insurance benefits. During 2000, the Seminary initiated sponsorship of postretirement health care and term life insurance benefits to all full-time employees who retired after attaining their Social Security Normal Retirement Age and completing at least 15 years of service at the Seminary.

Effective January 1, 2006, the Seminary amended its plan to provide retired participants with Medicare supplement coverage (similar to that previously offered, except that the revised supplement policy did not incorporate a prescription drug benefit) and a separate Medicare Part D prescription drug benefit.

During 2007, the Seminary revised its plan to provide postretirement health care and term life insurance benefits to all full-time employees after age 65 who retire after age 59 years, 6 months, and have completed at least 10 years of service at the Seminary.

The postretirement benefits provided by the Seminary for covered retirees range between 25% and 100% of the participants' health care and term life premiums. The Seminary reserves the right to change or terminate the benefits at any time.

Following is a summary of the components of the postretirement health care and term life insurance benefits plan and a reconciliation to the amounts recognized in accrued postretirement benefit cost in the accompanying consolidated statements of financial position for 2012 and 2011:

<u>2012</u>	<u>2011</u>
\$ 2,768,764	\$ 2,718,860
135,653	127,325
145,953	142,765
835,926	(25,126)
(120,327)	(128,596)
(62,901)	(66,464)
\$ 3,703,068	<u>\$ 2,768,764</u>
<u>\$ (3,703,068)</u>	<u>\$ (2,768,764)</u>
3.65%	5.15%
	\$ 2,768,764 135,653 145,953 835,926 (120,327) (62,901) \$ 3,703,068 \$ (3,703,068)

Amounts not yet recognized as components of net periodic benefit costs are as follows at July 31, 2012:

Financial Statements: The Southern Baptist Theological Seminary

Unrecognized prior service costs 471.482 Unrecognized net actuarial gain (258,659)

The amounts not yet recognized that will be recognized during the year ending July 31, 2012, are as follows:

Unrecognized prior service costs 42,862 Unrecognized net actuarial gain

The assumed health care cost trend rate used in measuring the accumulated postretirement benefit obligation was 8.50% in 2012 and 2011, declining gradually thereafter to an ultimate rate of 5.00% in the year 2017.

The effect of a one-percentage point increase and decrease in the assumed health care cost trend rate are as follows at July 31, 2012 and 2011:

	20	12	2011
	Impact (-1%)	Impact (+1%)	<u>Impact (-1%) Impact (+1%)</u>
Aggregate of the service and interest cost components of net periodic postretirement healthcare benefit cost Accumulated postretirement benefit	\$ (44,287)	\$ 49,147	\$ (38,090) \$ 49,369
obligation for health care benefits	\$ (432,876)	\$ 547,162	\$ (293,075) \$ 316,162
Commonants of not naviadia honofit aget.			<u>2012</u> <u>2011</u>
Components of net periodic benefit cost: Service cost			\$ 135.653 \$ 127.325
Interest cost			145,953 142,765
Net amortization cost			42,863 42,862
Actuarial gain recognized			<u>(62,901)</u> <u>(66,464)</u>
Total net periodic benefit cost			<u>\$ 261,568</u> <u>\$ 246,488</u>

The Seminary estimates that its contribution to its postretirement benefit plan will be \$136,050 in 2012. The following estimated future benefits are expected to be paid:

<u>Year</u>	<u>Amount</u>
2013	\$ 136,050
2014	138,411
2015	138,473
2016	143,567
2017	145,687
2018 - 2022	816,072

NOTE 15 - RENT EXPENSE

The Seminary has various operating leases, primarily for vehicles and office equipment, which expire between 2012 and 2015. Total rent expense under cancelable and non-cancelable operating leases was approximately \$123,000 and \$77,000 for 2012 and 2011, respectively.

At July 31, 2012, the future minimum lease payments under non-cancelable operating leases are as follows:

2013	\$175,006
2014	168,421
2015	124,294
2016	90,921
2017	32,634
Total future minimum lease payments	\$591,276

NOTE 16 - CONTINGENCIES

The Seminary is a party to various litigation and other claims in the ordinary course of business. Seminary officials are of the opinion, based upon the advice of legal counsel, that the ultimate resolution of these matters will not have a material effect on the financial statements of the Seminary.

Village Manor, Inc. was the 1% general partner in Village Manor Partners, Ltd. ("VMPL"). VMPL was established to renovate buildings it purchased from the Seminary in 1991 and operate them as rental property. In conjunction with the 2005 sale by Village Manor, Inc. of its general partner interest, the Seminary indemnified the bank that provided new financing to VMPL against costs that may be incurred by the bank directly or indirectly resulting from the Seminary's noncompliance or alleged noncompliance with any environmental laws related to the land and buildings at the apartment complex. Based on current information, management does not believe a material obligation exists under this indemnification agreement.

REPORT OF INDEPENDENT AUDITORS

Board of Trustees The Southern Baptist Theological Seminary Louisville, Kentucky

We have audited the accompanying consolidated statements of financial position of The Southern Baptist Theological Seminary (the "Seminary") as of July 31, 2012 and 2011, and the related consolidated statements of activities and cash flows for the years then ended. These financial statements are the responsibility of the Seminary's management. Our responsibility is to express an opinion on these financial statements based on our audits.

We conducted our audits in accordance with auditing standards generally accepted in the United States of America. Those standards require that we plan and perform our audit to obtain reasonable assurance about whether the financial statements are free of material misstatement. An audit includes examining, on a test basis, evidence supporting the amounts and disclosures in the financial statements. An audit also includes assessing the accounting principles used and significant estimates made by management, as well as evaluating the overall financial statement presentation. We believe that our audits provide a reasonable basis for our opinion.

In our opinion, the consolidated financial statements referred to above present fairly, in all material respects, the financial position of the Seminary as of July 31, 2012 and 2011, and the changes in its net assets and its cash flows for the years then ended in conformity with accounting principles generally accepted in the United States of America.

Our audit was conducted for the purpose of forming an opinion on the consolidated financial statements as a whole. The consolidating schedules are presented for purposes of additional analysis of the consolidated financial statements rather than to present the financial position and results of operations of the individual companies. The consolidating schedules and the Report of Executive Committee of the Southern Baptist Convention — Distribution by State of Cooperative Program Receipts, which are the responsibility of management, are presented for purposes of additional analysis and are not a required part of the financial statements. Such information, except for that portion marked "unaudited", was derived from and relates directly to the underlying accounting and other records used to prepare the financial statements. That information has been subjected to the auditing procedures applied in the audit of the consolidated financial statements and certain other procedures, including comparing and reconciling such information directly to the underlying accounting and other records used to prepare the financial statements or to the financial statements themselves, and other additional procedures in accordance with auditing standards generally accepted in the United States of America. In our opinion, that information is fairly stated in all material respects in relation to the financial statements as a whole. The information marked "unaudited" has not been subjected to the auditing procedures applied in the audit of the consolidated financial statements and, accordingly, we do not express an opinion or provide any assurance on it.

Crowe Horwath LLP Louisville, Kentucky October 8, 2012

REPORT OF EXECUTIVE COMMITTEE OF THE SOUTHERN BAPTIST CONVENTION DISTRIBUTION BY STATE OF COOPERATIVE PROGRAM RECEIPTS Year ended July 31, 2012 (Unaudited)

Churches	\$ 235,628	Montana	5,043
Miscellaneous/individuals	9,942	Nevada	10,594
Alabama	861,360	New England	4,187
Alaska	10,638	New Mexico	45,387
Arizona	38,736	New York	10,112
Arkansas	420,601	North Carolina	500,420
California	103,197	Northwest	32,651
Colorado	28,440	Ohio	82,166
Dakota	2,161	Oklahoma	494,203
District of Columbia	1,610	Pennsylvania-South Jersey	9,826
Florida	620,112	Puerto Rico	240
Georgia	941,701	South Carolina	558,908
Hawaii Pacific	17,675	Tennessee	710,561
Illinois	115,396	Texas-BGCT	552,843
Indiana	44,781	Texas-SBTC	700,604
Iowa	4,676	Utah-Idaho	8,270
Kansas-Nebraska	29,854	Virginia-BGAV	83,655
Kentucky	459,698	Virginia-SBCV	195,861
Louisiana	381,900	West Virginia	22,085
Maryland-Delaware	86,701	Wyoming	6,982
Michigan	15,291	Total Cooperative Program	9,288,972
Minnesota-Wisconsin	3,059	Total designations	70,832
Mississippi	552,501	Total distributions	\$9,359,804
Missouri	268,716		

SOUTHWESTERN BAPTIST THEOLOGICAL SEMINARY

Consolidated Statement of Financial Position

July 31, 2012 and 2011					
	July .			2012	2011
+ COPPE	**	Temporarily	Permanently	2012	2011
ASSETS	Unrestricted	Restricted	Restricted	<u>Total</u>	<u>Total</u>
Cash and cash equivalents	\$ 3,133,247	\$ 1,610,793	\$ -	\$ 4,744,040	\$ 17,252,562
Accounts receivable, net	325,857	33,960	87,027	446,844	900,954
Unconditional promises to give, net	-	384,219	188,609	572,828	3,816,608
Other assets	3,097,241	-	-	3,097,241	570,022
Investments					
Endowment funds	13,646,275	-	87,621,893	101,268,168	104,139,853
Other	5,377,684	3,911,629	-	9,289,313	7,036,692
Split-interest funds	-	-	12,443,169	12,443,169	13,361,563
•	19,023,959	3,911,629	100,065,062	123,000,650	124,538,108
Due from (to) other funds	(14,539,929)	7,928,217	6,611,712	-	,,
Property, plant and equipment, net	102,740,501	,,,20,21,	0,011,712	102,740,501	87,468,505
Total assets	\$113,780,876	\$13,868,818	\$106,952,410	\$234,602,104	\$234,546,759
		<u>\$15,808,818</u>	\$100,732,410	3234,002,104	<u>\$234,340,737</u>
LIABILITIES AND NET ASSI	ETS				
Accounts payable	\$ 2,650,755	\$ -	\$ -	\$ 2,650,755	\$ 3,357,156
Accrued salaries and benefits	541,993	-	-	541,993	365,965
Deposits and agency funds	153,190	-	_	153,190	164,446
Deferred income	503,780	_	_	503,780	355,876
Notes payable	6,236,701	_	_	6,236,701	-
Liability under annuity contracts	0,230,701	_	9,545,716	9,545,716	9,445,726
Accrued postretirement	-	-	9,545,710	9,545,710	9,443,720
	040 640			040.640	011 444
benefit obligation	940,640	-	-	940,640	811,444
Accrued postemployment					400 =06
benefit obligation	342,016			342,016	400,706
Total liabilities	11,369,075		9,545,716	20,914,791	14,901,319
Net Assets					
Unrestricted	102,411,801			102,411,801	100,874,762
Temporarily restricted		13,868,818		13,868,818	20,390,804
Permanently restricted			97,406,694	97,406,694	98,379,874
Total net assets	102,411,801	13,868,818	97,406,694	213,687,313	219,645,440
Total liabilities and net assets	\$113,780,876	\$13,868,818	\$106,952,410	\$234,602,104	\$234,546,759
			nts of Activities		
	For the Yo		31, 2012 and 201		
		Temporarily	Permanently	2012	2011
	Unrestricted	Restricted	Restricted	<u>Total</u>	<u>Total</u>
Revenues and other additions					
Tuition and fees	\$ 10,507,752	\$ -	\$ -	\$ 10,507,752	\$ 10,636,761
Scholarships and fellowships	(3,663,820)	-	-	(3,663,820)	(3,349,920)
Gifts					
Cooperative Program	9,391,679	_	_	9,391,679	9,272,738
Student aid	-	2,456,862	_	2,456,862	2,123,710
Endowment	-	-,,	1,452,332	1,452,332	2,308,796
Other	714,322	1,196,854	1,102,332	1,911,176	4,145,430
Change in value of investments	1,360,001	3,629,774	(2,325,522)	2,664,253	7,573,568
Change in value of split interest fur		3,029,774			
		-	(99,990)	(99,990)	5,498,193
Auxiliary enterprises	8,209,097	-	-	8,209,097	5,967,804
Other	883,010		-	883,010	1,762,034
Net assets released from restriction				_	
		(13,805,476)			
	41,207,517	(6,521,986)	(973,180)	33,712,351	45,939,114
Expenses and other deductions	41,207,517		(973,180)		
Expenses and other deductions Instructional	41,207,517 16,374,619		(973,180)	33,712,351 16,374,619	45,939,114 16,488,997
•	41,207,517		(973,180)		
Instructional	41,207,517 16,374,619		-	16,374,619	16,488,997
Instructional Institutional support	41,207,517 16,374,619 8,724,147 1,087,864		-	16,374,619 8,724,147 1,087,864	16,488,997 8,932,259 1,120,033
Instructional Institutional support Student services Plant operations	41,207,517 16,374,619 8,724,147 1,087,864 4,484,490		- - -	16,374,619 8,724,147 1,087,864 4,484,490	16,488,997 8,932,259 1,120,033 5,342,218
Instructional Institutional support Student services Plant operations Auxiliary enterprises	41,207,517 16,374,619 8,724,147 1,087,864 4,484,490 8,999,358	(6,521,986) - - - -	- - - -	16,374,619 8,724,147 1,087,864 4,484,490 8,999,358	16,488,997 8,932,259 1,120,033 5,342,218 5,977,929
Instructional Institutional support Student services Plant operations Auxiliary enterprises Total operating expenses	41,207,517 16,374,619 8,724,147 1,087,864 4,484,490 8,999,358 39,670,478		- - - - -	16,374,619 8,724,147 1,087,864 4,484,490 8,999,358 39,670,478	16,488,997 8,932,259 1,120,033 5,342,218 5,977,929 37,861,436
Instructional Institutional support Student services Plant operations Auxiliary enterprises Total operating expenses Change in net assets	41,207,517 16,374,619 8,724,147 1,087,864 4,484,490 8,999,358 39,670,478 1,537,039	(6,521,986) - - - - - (6,521,986)	(973,180)	16,374,619 8,724,147 1,087,864 4,484,490 8,999,358 39,670,478 (5,958,127)	16,488,997 8,932,259 1,120,033 5,342,218 5,977,929 37,861,436 8,077,678
Instructional Institutional support Student services Plant operations Auxiliary enterprises Total operating expenses	41,207,517 16,374,619 8,724,147 1,087,864 4,484,490 8,999,358 39,670,478		- - - - -	16,374,619 8,724,147 1,087,864 4,484,490 8,999,358 39,670,478	16,488,997 8,932,259 1,120,033 5,342,218 5,977,929 37,861,436

The accompanying notes are an integral part of these financial statements

Consolidated Statements of Cash Flows				
For the Years Ended July 31, 2012 and 201	1			
	2012	2011		
Cash Flows from Operating Activities				
Change in Net Assets	\$ (5,958,127)	\$ 8,077,678		
Adjustments to reconcile change in net assets to net cash provided (utilized)				
by operating activities				
Depreciation	2,806,512	2,450,088		
Contributions restricted for endowment and acquisition				
of long-term assets	(2,348,888)	(3,270,584)		
Non-cash contributions	(1,164,497)	-		
Change in value of swap liability	936,607	-		
Net realized and unrealized losses (gains) on investments	4,531,401	(4,257,102)		
Investment income	(988,240)	(3,316,466)		
Loss (gain) on retirement of assets	(554,250)	471,717		
Change in value of split-interest funds	99,990	(5,498,193)		
Decrease (increase) in operating assets:	,	(-,,,		
Receivables	454,110	76,062		
Unconditional promises to give	3,243,780	5,237,068		
Other assets	(2,285,935)	25,290		
Increase (decrease) in operating liabilities:	(=,==+,,++,)	,		
Accounts payable	(706,401)	1,770,220		
Other accrued liabilities	164,772	189,150		
Deferred income	147,904	(371,286)		
Annuity liability		412,917		
Accrued postretirement benefit obligation	129,196	,,,,,		
Accrued postemployment benefit obligation	(58,690)	45,729		
Net cash provided (utilized) by operating activities	(1,550,756)	2,042,288		
Cash Flows from Investing Activities				
Proceeds from sales and maturities of investments	22,431,465	58,546,876		
Purchase of investments	(23,272,671)	(43,956,547)		
Investment in loan closing costs	(241,284)	-		
Proceeds from sales of assets	-	7,271		
Investment in construction in progress	(16,035,569)	(20,450,481)		
Purchase of property, plant and equipment	_(1,488,689)	(5,346,208)		
Net cash utilized by investing activities	(18,606,748)	(11,199,089)		
Carlo Elama france Elama da a disidira				
Cash Flows from Financing Activities Proceeds from bond issue	5 200 004			
	5,300,094	2 270 594		
Contributions restricted for endowments and acquisition of long-term assets	2,348,888	3,270,584		
Net cash provided by financing activities	7,648,982	3,270,584		
Net decrease in cash and cash equivalents	(12,508,522)	(5,886,217)		
Cash and cash equivalents at beginning of year	17,252,562	23,138,779		
Cash and cash equivalents at end of year	<u>\$ 4,744,040</u>	<u>\$17,252,562</u>		

The accompanying notes are an integral part of these financial statements.

Notes to Consolidated Financial Statements July 31, 2012 and 2011

1 - Nature of Organization

Southwestern Baptist Theological Seminary (the "Seminary") is incorporated under the laws of the State of Texas as a not-for-profit religious organization. The Seminary's primary activities are to assist the churches of the Southern Baptist Convention ("SBC") by the biblical education of God-called men and women for their respective ministries, which fulfill the Great Commission and glorify God. The Seminary's primary location is in Fort Worth, Texas.

The Seminary is supported by the SBC and is an integrated auxiliary of that Convention. The Seminary is economically dependent on the SBC and others for financial support.

2 - Summary of Significant Accounting Policies

A summary of the Seminary's significant accounting policies consistently applied in the preparation of the accompanying consolidated financial statements follows:

<u>Principles of Consolidation</u> - The Seminary consolidates the accounts of The Southwestern Baptist Seminary Development Foundation ("Development") and Southwestern Seminary Foundation ("Foundation"), Texas non-profit corporations. Development was formed to aid the Seminary in realizing its religious educational responsibility by acquiring and providing proper facilities and student housing to meet the needs of the Seminary. Foundation was formed in 2005 and became active in 2008. Foundation is organized and operated for the benefit of and to further the purposes of the Seminary and to hold and manage the Seminary's investment portfolio. The Foundation's fiscal year end is June 30, 2012 and is consolidated as of that date. Development and Foundation are exempt from federal income tax under Section 501(c)(3) of the Internal Revenue Code. In the event of dissolution of either Development or Foundation, all respective assets they have shall inure to the

Financial Statements: Southwestern Baptist Theological Seminary

Basis of Accounting - The consolidated financial statements of the Seminary have been prepared on the accrual basis of accounting. Accordingly, revenues are recognized when earned and expenses are recorded when incurred.

Seminary. All significant intercompany accounts and transactions have been eliminated.

Revenues and Support - Revenues and support for the Seminary are primarily derived from tuition, fees and contributions from the donors and supporters of the Seminary. Contributions received are recorded as unrestricted, temporarily restricted, or permanently restricted support depending on the existence and/or nature of donor restrictions.

Recognition of Donor Restrictions - The Seminary reports gifts of cash and other assets as temporarily restricted support if they are received with donor stipulations limiting the use of the donated assets if the restrictions are not met in the period of receipt. A donor restriction expires when a stipulated time restriction ends or a purpose restriction is accomplished. At that time temporarily restricted net assets are reclassified to unrestricted net assets. If a stipulated time restriction ends or a purpose restriction is accomplished during the year the donation is received, the donation is recognized as unrestricted revenue.

The Seminary reports gifts of cash and other assets as permanently restricted support if they are received with donor stipulations that resources be maintained permanently but permits the Seminary to use part or all of the income derived from the donated asset for general or restricted purposes.

Revenue Recognition - Contributions are recognized as revenues in the period when unconditional promises to give are received. Conditional promises to give are not recognized until they become unconditional, that is when the conditions on which they depend are substantially met. Contributions to be received after one year are discounted at an appropriate discount rate commensurate with the risks involved. Amortization of discount is recorded as additional contribution revenue in accordance with donor-imposed restrictions, if any, on the contributions. An allowance for uncollectible receivables is provided based upon management's judgment including such factors as prior collection history, type of contribution and nature of fund raising activity.

Investment returns on endowment and similar funds are reported as follows:

- as changes in permanently restricted net assets if the terms of the gift require that they be added to the principal of a
 permanent endowment fund;
- as changes in temporarily restricted net assets if the terms of the gift impose a time or purpose restriction on the use of the income:
- · as changes in unrestricted net assets in all other cases.

<u>Donated Assets</u> - Donated property is recorded at fair market value on the date of receipt in the appropriate investment, equipment or expense account. In the absence of donor restrictions, donated assets are reported as unrestricted revenue.

<u>Donated Services</u> - Occasionally, the Seminary receives support in the form of donated services. Those services are recognized as unrestricted revenues if the services received (a) create or enhance non-financial assets or (b) require specialized skills, are provided by individuals possessing those skills, and would typically need to be purchased if not provided by contribution. Contributed services that do not meet these criteria are not recognized as revenue. No such amounts were recorded in the financial statements for the years ended July 30, 2012 and 2011.

Estimates - The preparation of financial statements in conformity with United States generally accepted accounting principles requires management to make estimates and assumptions that affect certain reported amounts of assets and liabilities, disclosure of contingent assets and liabilities at the date of the financial statements and the reported amounts of revenue and expenses during the reporting period. Accordingly, actual results could differ from those estimates.

<u>Programs</u> - Southwestern Seminary's core values are exemplified in its efforts to be Christ-centered, grounded in Scripture, globally minded, supportive of the local church, encouraging of Godly character, pursuit of lifelong relationships, and dedicated to professional excellence and lifelong learning. The Seminary pursues its mission through the execution of these major programs:

Instructional - providing a biblically-based education for both undergraduate and postgraduate degrees in theology, evangelism and missions, church and family ministries, and church music

Institutional support - providing support for the general operations

Student services - providing placement and employment services to students

Plant operations - providing for the maintenance and care of facilities, grounds, and equipment

Auxiliary enterprises - providing housing, dining, recreational and other services to students and staff

<u>Cash and Cash Equivalents</u> - For purposes of financial reporting, the Seminary considers all short-term investments, with an original maturity of three months or less, to be cash equivalents.

Accounts Receivable - The Seminary's accounts receivable are due primarily from students. Credit is extended to students and collateral is not required. Accounts receivable are due at the beginning of each term. Amounts are reported net of an allowance for doubtful accounts. Accounts outstanding beyond the beginning of the term are considered past due. The Seminary determines its allowance by considering a number of factors, including the length of time student receivables are past due and the Seminary's previous loss history. The Seminary writes off accounts receivable when they are deemed uncollectible, and payments subsequently received on such receivables are credited to the allowance for doubtful accounts. Students whose accounts are not current are not allowed to enroll in future classes. Allowance for doubtful accounts for the years ended July 31, 2012 and 2011 was \$125,000 and \$398,679, respectively.

<u>Investments</u> - Investments in debt, equity securities and mineral rights are stated at fair value. The net realized and unrealized gains and losses of investments are reflected in the Statement of Activities. Investments received by gift or bequest are recorded at fair value at the date of effective receipt. If fair value is not determinable at date of effective receipt, assets received by gift or bequest are recorded at a nominal value until such time as the fair value is determinable. Purchased investments or debt securities which are not marketable with readily determinable fair values are carried at cost unless there has been an impairment of value considered to be other than temporary.

The Seminary is the beneficiary of certain perpetual trusts held and administered by third parties. Distributions from the trusts are recorded as endowment income and the carrying value of the investments is the current market value of underlying assets.

<u>Split-Interest Agreements</u> - The Seminary is the beneficiary of split-interest agreements which are irrevocable charitable remainder trusts held by others and charitable gift annuities. At the dates these trusts are established, assets and contribution revenues are recognized for the present value of the estimated future benefits to be received when the trust assets are distributed. The receivables are adjusted during the term of the trusts for changes in the value of assets, accretions of the discount and other changes in the estimates of future benefits which are reflected in the Statement of Activities as a change in value of split-interest agreements. Liabilities under split-interest agreements are calculated based upon current actuarial assumptions used by trustees of the agreements.

Other assets - Other assets include current assets that will be expensed within one year. For the year ended July 31, 2012, other assets include \$2,466,822 of costs prepaid for the Dead Sea Scroll Exhibit to be expensed during the exhibit period from August 2012 through January 2013.

<u>Property, Plant and Equipment</u> - Property, plant and equipment are recorded at acquisition cost. Donated assets are recorded at fair market value at the time of receipt. The Seminary capitalizes assets with a cost greater than \$3,000. Betterments and renewals are capitalized. Maintenance and repairs are charged to operations when incurred. Depreciation is computed using the straight-line method over the following estimated useful lives:

Buildings 30 - 40 years
Equipment 3 - 10 years
Improvements other than buildings 10 years

Impairment of Long-Lived Assets - Management evaluates its long-lived assets for financial impairment whenever events or changes in circumstances indicate the carrying value of an asset may not be recoverable. An impairment loss is recognized when the estimated undiscounted future cash flows from the assets are less than the carrying value of the assets. Assets to be disposed of are reported at the lower of their carrying amount or fair value, less cost to sell. Management is of the opinion that the carrying amount of its long-lived assets does not exceed their estimated recoverable amount.

Advertising - The Seminary uses advertising to promote its major programs to the general public. The costs of advertising are expensed as incurred. Advertising expense was \$464,470 and \$317,519 for the years ended July 31, 2012 and 2011, respectively.

<u>Unconditional Promises to Give</u> - The Seminary records unconditional promises to give when a promise to give is communicated in writing with specific amounts and due dates for those donors with an established history of giving. Unconditional promises are evaluated annually as to collectibility and reserves for doubtful promises are provided for estimated uncollectible accounts. Unconditional promises are written off when determined to be uncollectible.

<u>Functional Allocation of Expenses</u> - The costs of providing the various programs and other activities have been summarized on a functional basis in the Statement of Activities. Accordingly, certain expenses have been allocated among the programs and supporting services benefited.

<u>Compensated Absences</u> - Employees of the Seminary are entitled to paid vacation leave depending upon the length of service and other factors. Compensated absences for vacation leave have not been accrued since they cannot be reasonably estimated. The Seminary's policy is to recognize these costs when actually paid.

Interest Rate Swap Agreement - The Seminary uses a derivative to manage risks related to interest rate movements. The Seminary's interest-rate swap contracts are reported at fair value. The change in the swap contract's fair value is reported as a gain or loss in the Statement of Activities. The Seminary's risk management strategy is to stabilize cash flow requirements by maintaining a swap contract which effectively converts variable-rate debt to a fixed rate.

3 - Unconditional Promises to Give

Scheduled maturities of unconditional promises to give are as follows:

	<u>2012</u>	<u>2011</u>
Less than one year	\$ 300,000	\$ 3,284,081
One to five years	300,000	600,000
	600,000	3,884,081
Less: unamortized discount at 4.0%	(27,127)	(67,473)
Net unconditional promises to give	<u>\$ 572,828</u>	\$ 3,816,608

Financial Statements: Southwestern Baptist Theological Seminary

The Seminary evaluates the collectability of promises to give and no allowance for doubtful accounts was considered necessary at July 31, 2012 or 2011.

4 - Fund-Raising Activities

Fund-raising expense for the years ended July 31, 2012 and 2011 was \$1,270,702.94 and \$1,290,473, respectively. These expenses are included in institutional support in the accompanying consolidated Statement of Activities.

One significant source of Seminary revenue is the Cooperative Program of the SBC. Churches participating in the Cooperative Program contribute to the SBC, which passes funds (according to an allocation formula) to the Seminary and other entities. The Seminary received \$9,391,679 and \$9,272,738 from the SBC for the years ended July 31, 2012 and 2011, respectively.

6 - Investments

The Seminary carries marketable securities at fair market value and realized and unrealized gains and losses are recorded in the Statement of Activities. Investments consist of the following:

	<u>2012</u>	<u>2011</u>
Mutual funds	\$ 79,128,230	\$ 75,660,066
Common stocks	25,177,698	27,344,645
Closed-end funds	207,649	227,824
Investments in partnerships	16,739,266	21,054,810
Cash and cash equivalents	1,747,807	250,763
	\$ 123,000,650	\$ 124.538.108

The "investments in partnerships" category is comprised of interests in certain limited partnerships and limited liability corporations and is carried at fair value as provided by the investment managers. The amounts realized upon disposition of these investments may differ from the value reflected in the financial statements and the differences could be material. Certain partnership agreements are restricted as to resale and may require advance noticed for redemption or withdrawal.

The Seminary's investments in partnerships is subject to various risk factors arising from the investment activities of the underlying instruments of the partnerships, including market, credit, and currency risk. The Seminary's risk of loss as of July 31, 2012 and 2011, in any of its investment partnerships is limited to the value of the investment at July 31, 2012 or 2011.

The following schedule details investment return for the years ended July 31:

	<u>2012</u>	<u>2011</u>
Dividend and interest income	\$ 988,420	\$ 3,316,466
Net realized gains on investments	2,320,383	3,252,809
Net unrealized gains (losses) on investments	(644,550)	1,004,293
- '	\$ 2,664,253	\$ 7,573,568

Investment fees are netted against dividend and investment return.

7 - Property and Equipment

Property and equipment at July 31, 2012 and 2011 consist of the following:

<u>2012</u>	<u>2011</u>
\$ 2,772,891	\$ 2,635,079
114,922,235	102,159,310
14,898,125	13,457,787
6,077,448	5,467,985
13,572,601	13,302,289
152,243,300	137,022,450
(49,502,799)	<u>(49,553,945</u>)
<u>\$ 102,740,501</u>	<u>\$ 87,468,505</u>
	\$ 2,772,891 114,922,235 14,898,125 6,077,448

Buildings include construction in progress for the new chapel and student housing facilities, totaling \$7,821,177 and \$25,255,530 at July 31, 2012 and 2011, respectively. The Seminary capitalizes interest incurred during construction and during 2012 approximated \$17,000. Additional commitments remaining under construction contracts total approximately \$15,000,000.

8 - Employee Benefits

Defined Contribution Retirement Plan

The Seminary provides its officers, permanent faculty and career employees with a defined contribution retirement plan which is administered by GuideStone Financial Resources of the Southern Baptist Convention under Internal Revenue Code Section 403(b) and Treasury regulations related thereto. Beginning in January 2009, the Seminary temporarily suspended contributions to the retirement plan until January 2011 at which time contributions were restored to 5% of base salary. In January 2012, the contribution was increased to 7% of base salary, along with a 1% match of employee contribution. The Seminary's contribution for the years ended July 31, 2012 and 2011 was \$878,272 and \$374,549, respectively.

Postretirement and Postemployment Benefits

The Seminary provides postemployment benefits to retired employees. The following table sets forth the future obligations at July 31:

	<u>2012</u>	<u>2011</u>
Accumulated benefit costs	<u>\$ 342,016</u>	<u>\$ 400,706</u>
Employer contributions (benefits paid)	<u>\$ 41,407</u>	<u>\$ 47,729</u>
Net periodic benefit cost (income)	<u>\$ (17,283)</u>	\$ 88,348
Discount rate assumed	2 60%	4.009/

The Seminary provides postretirement life insurance benefits to retired employees. The following table sets forth the future obligations at July 31:

	<u>2012</u>	2011
Accumulated benefit costs	<u>\$ 940,640</u>	<u>\$ 811,444</u>
Employer contributions (benefits paid)	<u>\$ 57,410</u>	<u>s -</u>
Net periodic benefit cost	<u>\$ 88,348</u>	<u>s -</u>
Discount rate assumed	3.05%	4 50%

The Seminary cancelled its postretirement health coverage in 2010. The postretirement plan included a life insurance component which was not cancelled; however, the life liability was written off along with the health liability. The financial statements include a correction of a prior period error to restate the financial statements of 2010 and reflect the liability for postretirement benefits of \$811,444 at July 31, 2011.

9 - Net Assets

Unrestricted net assets at July 31, 2012 and 2011 consist of the following:

	2012	<u>2011</u>
For current operations	\$ (6,696,902)	\$ 4,550,659
Notes payable	(5,995,417)	-
Endowment	13,646,275	17,865,994
Invested in property, plant and equipment	102,740,501	79,670,259
Unfunded postretirement benefits	(940,640)	(811,444)
Unfunded postemployment benefits	(342,016)	(400,706)
Total	<u>\$ 102,411,801</u>	<u>\$ 100,874,762</u>
Temporarily restricted net assets consist of the following:		
Capital projects	\$ 1,375,006	\$ 5,247,840
Scholarships	6,404,776	6,013,601
Other	6,089,036	9,129,363
Total	<u>\$ 13,868,818</u>	\$ 20,390,804
Permanently restricted net assets consist of the following:		
Loan funds	\$ 1,911,396	\$ 1,961,140
Annuity and life income funds	2,852,166	3,380,087
Endowment funds	92,643,132	93,038,647
Total	<u>\$ 97,406,694</u>	\$ 98,379,874

10 - Endowment Investments

The Seminary considers the following factors in making a determination to appropriate or accumulate donor-restricted endowment funds: the duration and preservation of the fund, the purposes of the Seminary and the donor-restricted endowment fund, general economic conditions, other resources of the Seminary, and the investment policies of the Seminary.

	<u>2012</u>	<u>2011</u>
Endowment funds	\$ 123,000,650	\$ 117,501,416
Less: Annuity liability	<u>(9,545,716)</u>	(9,445,726)
Endowment assets (net)	<u>\$ 113,454,934</u>	<u>\$ 108,055,690</u>

7.573.568

5,498,193

2,308,796

13,071,761

(14,528,591)

\$108,055,690

Endowment net assets as of July 31, 2012 are	composed of the follo	owing:		
• • •	1	Temporarily	Permanently	
	Unrestricted	Restricted	Restricted	<u>Total</u>
Donor-restricted endowment funds	\$ -	\$ -	\$ 97,406,694	\$ 97,406,694
Board-designated endowment funds	16,048,240			16,048,240
Net Assets	<u>\$ 16,048,240</u>	<u>\$</u>	<u>\$ 97,406,694</u>	<u>\$113,454,934</u>
The change in endowment net assets for the y	ear ended July 31, 20	012 is as follows:		
		Temporarily	Permanently	
	<u>Unrestricted</u>	Restricted	Restricted	<u>Total</u>
Net assets, beginning of period	\$ 9,675,816	\$ -	\$ 98,379,874	\$108,055,690
Investment income (loss)	1,360,001	3,629,774	(2,325,522)	2,664,253
Change in value of third-party trusts			(99,990)	(99,990)
Total investment income	1,360,001	3,629,774	(2,425,512)	2,564,263
Transfers	3,629,774	(3,629,774)	-	-
Contributions	1,382,659		1,452,332	2,834,981
Net assets, end of period	<u>\$ 16,048,240</u>	<u>\$</u>	<u>\$ 97,406,694</u>	<u>\$113,454,934</u>
Endowment net assets as of July 31, 2011 are	composed of the foll	lowing:		
		Temporarily	Permanently	
	Unrestricted	Restricted	Restricted	<u>Total</u>
Donor-restricted endowment funds	\$ -	\$ -	\$ 98,379,874	\$ 98,379,874
Board-designated endowment funds	9,675,816			9,675,816
Net Assets	<u>\$ 9,675,816</u>	<u>\$</u>	<u>\$ 98,379,874</u>	<u>\$108,055,690</u>
The change in endowment net assets for the y	ear ended July 31, 20	011 is as follows:		
		Temporarily	Permanently	
	Unrestricted	Restricted	Restricted	<u>Total</u>
Net assets, beginning of period	\$ 16,679,483	\$ -	\$ 90,524,241	<u>\$107,203,724</u>

<u>Funds Held in Trust by Others</u> - A substantial portion of the Seminary's endowment assets is held by Baptist agencies throughout the United States. These agencies do not report donor restrictions on the amount to retain as a fund of perpetual duration. Consequently, the Seminary records changes in the market value of investments held in trust for the benefit of the Seminary as though the donor specifies the undistributed funds be considered included in the fund for perpetual duration.

5.726.108

5,726,108

(12,729,775)

\$ 9,675,816

Investment income

Contributions

Distributions

Total investment income

Net assets, end of period

Change in value of third-party trusts

1,798,816

1,798,816

(1,798,816)

48.644

5,498,193

5,546,837

2,308,796

\$ 98.379.874

<u>Funds with Deficiencies</u> - From time to time, the fair value of assets associated with individual donor-restricted endowment funds may fall below the level that the donor or UPMIFA requires the Seminary to retain as a fund of perpetual duration. In accordance with GAAP, deficiencies of this nature are reported in unrestricted net assets. There were no funds with deficiencies for the years ended July 31, 2012 and 2011. These deficiencies resulted from unfavorable market fluctuations that occurred shortly after the investment of new permanently restricted contributions and continued appropriation for certain programs that was deemed prudent by the Seminary.

Return Objectives and Risk Parameters - The Seminary has adopted investment and spending policies for endowment assets that attempt to provide a predictable stream of funding to programs supported by its endowment while seeking to maintain the purchasing power of the endowment assets. Endowment assets include those assets of donor-restricted funds that the organization must hold in perpetuity or for a donor-specified period(s) as well as board-designated funds. Under this policy, as approved by the Board of Trustees, the endowment assets are invested in a manner that is intended to produce results that exceed the price and yield results of the S&P 500, or other recognized market indexes, while assuming moderate level of investment risk. The Seminary expects its endowment funds, over time, to provide an average rate of return of approximately 8% annually. Actual returns in any given year may vary from this amount.

Strategies Employed for Achieving Objectives - To satisfy its long-term rate-of-return objectives, the Seminary relies on a total return strategy in which investment returns are achieved through both capital appreciation (realized and unrealized) and current yield (interest and dividends). The Seminary targets a diversified asset allocation that places a greater emphasis on equity-based investments to achieve its long-term return objectives within prudent risk constraints.

Spending Policy and How the Investment Objectives Relate to the Spending Policy - The Seminary has a policy of appropriating for distribution each year a percentage (generally between 4% and 6%) of its endowment fund's average fair value based on a 16 quarter moving average of portfolio values, with a budgeting lead of seven months. (That is, the moving average will be determined seven months before the fiscal year in which the funds are to be spent.) In establishing this policy, the Seminary considers the long-term expected return on its endowment. This is consistent with the Seminary's objective to maintain the purchasing power of the endowment assets held in perpetuity or for a specified term as well as to

provide additional real growth through new gifts and investment return. The Board of Trustees has the right to recommend against expenditure of earnings or gains in any given year due to factors such as financial market conditions or poor investment performance.

11 - Fair Value Measurements

Fair value hierarchy is used to disclose the inputs to fair value measurement. This hierarchy prioritizes the inputs into three broad levels as follows. Level 1 inputs are quoted prices (unadjusted) in active markets for identical assets or liabilities. Level 2 inputs are quoted prices for similar assets and liabilities in active markets or inputs that are observable for the asset or liability, either directly or indirectly through market corroboration, for substantially the full term of the financian instrument. Level 3 inputs are unobservable inputs based on the Seminary's assumptions used to measure assets and liabilities at fair value. A financial asset or liability's classification within the hierarchy is determined based on the lowest level input that is significant to the fair value measurement.

Financial instruments by category level at July 31, 2012 are as follows:

	Fair Value	Level 1	Level 2	Level 3		
Investments						
Endowment funds	\$ 101,268,168	\$ 84,528,902	\$ 3,307,531	\$ 13,431,735		
Other	9,289,313	9,289,313	-	-		
Annuities, net	2,897,453	2,897,453	<u> </u>			
Financial instruments	<u>\$ 113,454,934</u>	\$ 96,715,668	<u>\$ 3,307,531</u>	<u>\$ 13,431,735</u>		
Financial instruments by category level at July 31, 2011 are as follows:						
	Fair Value	Level 1	Level 2	Level 3		

	Fair Value	Level 1	Level 2	Level 3
Investments				
Endowment funds	\$ 104,139,853	\$ 83,085,043	\$ 3,323,936	\$ 17,730,874
Other	7,036,692	7,036,692	-	-
Annuities, net	3,915,837	3,915,837	_	-
Financial instruments	<u>\$ 115,092,382</u>	<u>\$ 94,037,572</u>	\$ 3,323,936	\$ 17,730,874

Fair value for money market funds, equities, mutual funds, and closed-end funds are determined by reference to quoted market prices and other relevant information generated by market transactions. The fair values for investment in partnerships have been estimated using the net asset value per share of the investments as provided by the fund managers.

The change in value of level 3 inputs, which are measured at fair value on a reoccurring basis using significant unobservable inputs, are as follows:

Balance at July 31, 2010	\$	17,535,586
Redemptions		(996,757)
Change in estimated fair value	_	1,192,045
Balance at July 31, 2011	\$	17,730,874
Redemptions		(3,847,457)
Change in estimated fair value	_	(451,682)
Balance at July 31, 2012	\$	13,431,735

12 - Notes Payable

In fiscal year 2012, the Seminary entered into a financing arrangement ("Loan") with a bank, for the purpose of paying for construction of 252 new student housing units. The Loan is structured with \$16,000,000 of tax-exempt bonds and a \$7,000,000 taxable loan with the bank. The tax-exempt portion of the Loan is amortized over 20 years, with the final payment due December 15, 2021. Interest calculation is based upon 65% of the 90-day LIBOR rate plus 156 basis points. The 90-day LIBOR rate is 0.35% at July 31, 2012. During the first two years of the Loan, quarterly payments are for interest only, with both principle reduction and interest payments thereafter. The taxable portion of the loan is due December 30, 2016, with interest calculated as 90-day LIBOR rate plus 200 basis points. The Loan is secured with deeds of trust on land and buildings in Fort Worth, Texas.

As of July 31, 2012, the Seminary has borrowed \$5,300,094 against the Loan.

Scheduled principle payments for loans outstanding at July 31, 2012 for the following five years ended July 31 and thereafter are as follows:

2013	\$ -
2014	303,855
2015	416,026
2016	429,080
2017	440,220
Thereafter	3.710,913
Total	\$ 5.300.094

The Seminary entered into an interest rate swap ("Swap") as a hedge against exposure to variances in interest rates applied to the Loan. The differential interest required to be paid or that will be received under this agreement is accrued consistent with the terms of the agreement and is recognized in the Statement of Activities and included in the Notes Payable. The notional principal amount of the swap agreement is \$16,000,000. The interest rate for the bonds is the floating weekly interest rate with an average coupon rate projected to be 65% of LIBOR plus 1.56% (currently 1.79%). The agreement effectively fixes the Seminary's interest rate exposure at 3.00% for a period of ten years ending December 2021.

Financial Statements: Southwestern Baptist Theological Seminary

Generally accepted accounting principles require derivative instruments, such as interest rate swap agreements, to be recognized at fair value as either assets or liabilities in the Statement of Financial Position. Accordingly, \$936,607, which is representative of the value of the swap agreement at July 31, 2012, is included in the Notes Payable on the Statement of Financial Position. Value has been measured based on estimate of the amount needed to settle the agreement as calculated by the counterparty to the swap agreement. Such calculations were based on changes in market conditions and/or assumptions underlying the valuation models.

13 - Concentrations

Financial instruments, which potentially subject the Seminary to concentrations of credit risk, are cash and cash equivalents and investments. The Seminary places its cash with high-credit quality financial institutions and periodically maintains deposits in amounts which exceed FDIC insurance coverage. Management believes the risk of incurring material losses related to this credit risk is remote. The Foundation currently invests primarily in common stock, mutual funds and partnerships. Management believes diversity within the portfolio avoids significant concentration of credit risk with respect to these investments.

14 - Lease Commitments

The Seminary has non-cancelable operating leases for copier services expiring October 2014. Lease expenses were \$253,341 and \$259,380 for the years ended July 31, 2012 and 2011, respectively. The Seminary's future minimum lease payments under the lease agreements are as follows for the years ended July 31:

2013	\$ 256,199
2014	251,892
2015	235,854
2016	228,540
2017	96,941
Future minimum lease payments	\$1,069,426

15 - Accounting for Uncertain Tax Positions

The Seminary is a nonprofit organization that is exempt from federal income taxes under Section 501(c)(3) of the Internal Revenue Code as other than a private foundation, except on net income derived from unrelated business activities. The Seminary is subject to unrelated business income tax on certain rental activities. The Seminary paid no taxes for unrelated business income tax in 2012 or 2011 as expenses exceeded revenues. The Seminary believes that it has appropriate support for any tax positions taken, and as such, does not have any uncertain tax positions that are material to the financial statements. The tax years ending in 2009, 2010 and 2011 are open to both federal and state examination.

16 - Split Interest Agreements

The Seminary has entered into several split interest agreements with donors whereby in exchange for the gift from the donor the Seminary is obligated to provide an annuity to the donor or other designated beneficiaries for a specific number of years. Liability under annuity contracts is recognized on the Statement of Financial Position for the estimated present value of expected future payments to income beneficiaries, and an annuity investment is recorded at fair market value for the asset. The discount rates used in calculating the annuity obligation are those provided in Internal Revenue Service guidelines.

17 - Subsequent Events

The Seminary has evaluated subsequent events through October 5, 2012, which is the date the financial statements were available to be issued.

18 - Reclassifications

The Seminary has reclassified certain amounts in the 2011 summarized financial statements in order to conform to the classifications presented for 2012.

INDEPENDENT AUDITORS' REPORT

To the Board of Trustees,

Southwestern Baptist Theological Seminary:

We have audited the accompanying consolidated statements of financial position of Southwestern Baptist Theological Seminary (the "Seminary") (a Texas not-for-profit corporation) as of July 31, 2012 and the related consolidated statements of activities and cash flows for the year then ended. These financial statements are the responsibility of the Seminary's management. Our responsibility is to express an opinion on these financial statements based on our audit. The prior year's summarized comparative information has been derived from the Seminary's 2011 financial statements and, in our report dated October 13, 2011, we expressed an unqualified opinion on those financial statements.

We conducted our audit in accordance with auditing standards generally accepted in the United States of America. Those standards require that we plan and perform the audit to obtain reasonable assurance about whether the consolidated financial statements are free of material misstatement. An audit includes examining, on a test basis, evidence supporting the amounts and disclosures in the financial statements. An audit also includes assessing the accounting principles used and significant estimates made by management, as well as evaluating the overall financial statement presentation. We believe our audit provides a reasonable basis for our opinion.

In our opinion, the consolidated financial statements referred to above present fairly, in all material respects, the financial position of Southwestern Baptist Theological Seminary as of July 31, 2012 and the changes in its net assets and its cash flows for the year then ended in conformity with accounting principles generally accepted in the United States of America.

Ratliff & Associates, P.C. October 5, 2012

DISTRIBUTION BY STATES OF COOPERATIVE PROGRAM RECEIPTS

August 1, 2011 - July 31, 2012									
Alabama	\$	870,883.67	Maryland/De	laware \$	87,660.22	Tennesse	ee	\$	718,417.42
Alaska	\$	10,756.25	Michigan	\$	15,459.91	Texas - E	3GCT	\$	558,955.77
Arizona	\$	39,164.08	Minnesota-W	isconsin \$	3,092.48	Texas - S	SBTC	\$	708,350.66
Arkansas	\$	425,251.26	Mississippi	\$	558,610.37	Utah-Ida	.ho	\$	8,361.35
California	\$	104,337.79	Missouri	\$	271,687.42	Virginia -	- BGAV	\$	84,579.81
Colorado	\$	28,754.19	Montana	\$	5,098.56	Virginia -	- SBCV	\$	198,027.23
Dakota	\$	2,184.69	Nevada	\$	10,711.22	West Virg	ginia	\$	22,328.82
D.C.	\$	1,628.06	New England	\$	4,233.40	Wyoming	g	\$	7,058.87
Florida	\$	626,968.27	New Mexico	\$	45,889.29	SUBTO	TAL	\$9	,143,394.31
Georgia	\$	952,113.33	New York	\$	10,223.52	Churches	S	\$	238,232.93
Hawaii Pacific	\$	17,870.13	North Carolin	na \$	505,953.19	Indiv. &	Estates	\$	10,051.98
Illinois	\$	116,672.19	Northwest	\$	33,012.02	SUBTO	TAL	\$	248,284.91
Indiana	\$	45,275.96	Ohio	\$	83,075.01	Total (Cooperative	,	
Iowa	\$	4,727.73	Oklahoma	\$	499,667.53	Prog	gram	\$9	,391,679.22
Kansas-Nebraska	\$	30,183.84	PennS. Jerse	ey \$	9,934.56	Total l	Designations	. _	39,351.40
Kentucky	\$	464,781.10	Puerto Rico	\$	242.35	Total 1	Distribution	<u>\$9</u>	,431,030.62
Lousiana	\$	386,123.08	South Carolin	na \$	565,087.71	I			

COUNCIL OF SEMINARY PRESIDENTS HISTORICAL LIBRARY AND ARCHIVES DIVISION

Statements of Financial Position July 31, 2012 and 2011

ASSETS

TISSE IS		
	2012	2011
Cash and cash equivalents	\$ 107,098	\$ 96,829
Accounts receivable	3,030	874
Funds on deposit with Southern Baptist Foundation (notes 2 and 7)	668,421	642,915
Prepaid expenses	3,976	3,989
Library and historical archives at cost	791,082	771,649
Property and equipment (net of accumulated	•	
depreciation of \$536,039 for 2012 and \$527,811 for 2011)	34,724	27,708
Total assets	\$ 1,608,331	\$ 1,543,964
LIABILITIES AND NET ASSETS		
Liabilities:		
Accounts payable	\$ 3,505	\$ 2,226
Accrued expenses	11,934	8,494
Accrued post-retirement benefits (note 5)	500,182	480,226
Total liabilities	515,621	490,946
Net assets:		
Unrestricted:		
Undesignated	424,288	410,103
Designated for:		
Operating reserve	626,283	602,430
Total unrestricted net assets	1,050,571	1,012,533
Temporarily restricted (note 6)	22,799	21,145
Permanently restricted (note 6)	19,340	19,340
Total net assets	1,092,710	1,053,018
Total liabilities and net assets	<u>\$1,608,331</u>	\$ 1,543,964

The accompanying notes are an integral part of these financial statements.

Statements of Activities Years Ended July 31, 2012 and 2011

Tears I	2114cu ouiy 21, 201		012	
	Unrestricted	Temporarily Permanently		Total
Revenues and other support:				
Southern Baptist Convention				
Executive Committee:				
Cooperative Program	\$ 462,046	\$ -	\$ -	\$ 462,046
Designated gifts	885			885
Total funds from Southern Baptist				
Convention (note 7)	462,931		<u>-</u>	462,931
Microfilm and other sales	41,891	_	-	41,891
Investment income	17,461	913	-	18,374
Net unrealized gains on investments	23,853	741	-	24,594
Net assets released from restrictions				
Total revenues and other support	546,136	1,654		547,790
Expenses (note 8):				
Program support expenses	244,757	-	-	244,757
General operating expenses	263,341	-		263,341
Total expenses	508,098			508,098
CHANGE IN NET ASSETS	38,038	1,654	-	39,692
NET ASSETS, BEGINNING OF YEAR	_1,012,533	21,145	19,340	_1,053,018
NET ASSETS, END OF YEAR	<u>\$1,050,571</u>	\$ 22,799	<u>\$ 19,340</u>	<u>\$ 1,092,710</u>

	2011			
	Unrestricted	Temporarily Restricted	Permanently Restricted	Total
Revenues and other support:				
Southern Baptist Convention				
Executive Committee:				
Cooperative Program	\$ 456,291	\$ -	\$ -	\$ 456,291
Designated gifts	772	_		772
Total funds from Southern Baptist				
Convention (note 7)	457,063			457,063
Microfilm and other sales	17,746	-	-	17,746
Investment income	15,920	960	-	16,880
Net realized and unrealized gains on investments	10,246	2,789	-	13,035
Net assets released from restrictions	6,000	(6,000)	_	=
Total revenues and other support	506,975	(2,251)		504,724
Expenses (note 8):				
Program support expenses	260,697	-	-	260,697
General operating expenses	286,295	<u> </u>		286,295
Total expenses	546,992		<u>-</u>	546,992
CHANGE IN NET ASSETS	(40,017)	(2,251)	-	(42,268)
NET ASSETS, BEGINNING OF YEAR	1,052,550	23,396	19,340	1,095,286
NET ASSETS, END OF YEAR	\$ 1,012,533	<u>\$ 21,145</u>	\$ 19,340	\$ 1,053,018

The accompanying notes are an integral part of these financial statements.

Statements of Cash Flows Years Ended July 31, 2012 and 2011

2012	2011
\$ 39,692	\$ (42,268)
8,229	9,056
(913)	(2,682)
(24,593)	(15,312)
-	2,277
(2,156)	(666)
13	4,654
1,278	(108)
3,440	(2,258)
<u>19,956</u>	16,321
44,946	(30,986)
(34,677)	(13,602)
-	339,460
-	(458,460)
(34,677)	(132,602)
10,269	(163,588)
96,829	260,417
<u>\$ 107,098</u>	<u>\$ 96,829</u>
	8,229 (913) (24,593) - (2,156) 13 1,278 3,440 —19,956 —44,946 (34,677) ———————————————————————————————————

The accompanying notes are an integral part of these financial statements.

Notes to Financial Statements Years Ended July 31, 2012 and 2011

NOTE 1 - ORGANIZATION AND SUMMARY OF SIGNIFICANT ACCOUNTING POLICIES Nature of Activities

The Historical Library and Archives Division (the "Division") of the Council of Seminary Presidents was chartered in 1951 to serve as a world center for the study and research of Baptist history. The Division collects, preserves and makes available for use resources related to Baptist life, and in particular, Southern Baptist life and history. The Division serves as the depository for the archives of the Southern Baptist Convention. The Division is primarily funded through the gifts of churches through the Cooperative Program of the Southern Baptist Convention.

Basis of Accounting

The financial statements of the Division have been prepared on the accrual basis of accounting in conformity with accounting principles generally accepted in the United States of America.

Basis of Presentation

The Division reports information regarding its financial position and activities according to three classes of net assets: unrestricted, temporarily restricted and permanently restricted net assets based on the existence or absence of donor-imposed restrictions.

Cash and Cash Equivalents

For purposes of the statements of cash flows, the Division considers its cash and cash equivalents to include cash on hand, cash in checking and savings accounts, certificates of deposit and money market accounts which are readily available for current operations. Cash and cash equivalents may exceed Federal Deposit Insurance Corporation (FDIC) limits; however, the Division does not believe it is exposed to any significant credit risk on cash and cash equivalents.

Funds on Deposit with Southern Baptist Foundation

Funds on deposit are stated at fair market value of the underlying investments.

Property and Equipment

Property and equipment are recorded at cost. Depreciation is provided on a straight-line method at rates which amortize the cost of such assets over their estimated useful lives. Maintenance and repairs are expensed as incurred.

Compensated Absences

Employees of the Division earn and accrue annual vacation. The cumulative amount of unused annual vacation is presented as a liability in the statements of financial position.

Library and Historical Archives

Books, pamphlets, microfilm and other historical materials purchased by the Library and Archives Division are recorded at cost. Items which are acquired by gift have been valued on a basis of the average value of comparable items. As these assets are of enduring value, no depreciation has been provided. Replacements of defective materials are expensed as incurred.

Revenues and Accounts Receivable

The Division recognizes revenue from sales when the amounts are earned and revenues from the Cooperative Program as they are received. Accounts receivable primarily represent amounts due from churches for revenue earned through sales. All amounts are due immediately and are classified as current. The Division considers the amounts to be fully collectible; accordingly, there is no allowance for uncollectible balances.

Contributions

All contributions are considered to be available for unrestricted use unless specifically restricted by the donor. Amounts received that are designated for future periods or restricted by the donor for specific purposes are reported as temporarily restricted support that increases those asset classes. However, if a restriction is fulfilled in the same time period the contribution is received, the Division reports the support as unrestricted.

Functional Expenses

The costs of providing the various programs and other activities have been summarized on a functional basis in the statements of activities. Accordingly, certain costs have been allocated among the programs and supporting services benefited.

Income Taxes

The Division is exempt from federal income tax under section 501 (c) (3) of the Internal Revenue Code; accordingly, no provision for income taxes has been made in the financial statements.

Use of Estimates

The preparation of financial statements in conformity with accounting principles generally accepted in the United States of America requires management to make estimates and assumptions that affect the reported amounts of assets and liabilities and disclosures of contingent assets and liabilities at the date of the financial statements and the reported amounts of revenues and expenses during the reporting period. Actual results could differ from those estimates.

Events Occurring After Reporting Date

The Division has evaluated events and transactions that occurred after July 31, 2012 through the date of this issued financial statements. During this period, there were no material recognizable subsequent events that required recognition in our disclosures to the July 31, 2012 financial statements.

NOTE 2 - FUNDS ON DEPOSIT WITH SOUTHERN BAPTIST FOUNDATION

The Division has designated one fund as a reserve against future contingencies: the Operating Reserve Fund.

The Lynn E. May, Jr. Study Grant Endowment Fund was established by the Historical Commission in 1989. The earnings from the fund will be used to provide study grants for research in Baptist history.

The Southern Baptist Historical Library and Archives Endowment Fund was established by contributions to provide income for the purpose of operating the Historical Library and Archives.

The market value of the funds on deposit with the Southern Baptist Foundation at July 31, 2012 and 2011, was as follows:

		2012	
	Market	Cost	
Operating Reserve Fund	\$ 626,283	\$ 549,282	
Lynn E. May, Jr. Study Grant Endowment Fund	22,288	15,210	
Southern Baptist Historical Library			
and Archives Endowment Fund	19,850	15,129	
Total	\$ 668,421	\$ 579,621	
		2011	
	Market	_Cost_	
Operating Reserve Fund	\$ 602,430	\$ 549,282	
Lynn E. May, Jr. Study Grant Endowment Fund	21,334	14,689	
Southern Baptist Historical Library			
and Archives Endowment Fund	19,151	14,737	
Total	<u>\$ 642,915</u>	<u>\$ 578,708</u>	
Total investment return is summarized below:			
		2012	2011
Investment income		\$ 18,145	\$ 16,880
Net unrealized gains		24,594	15,312
Realized losses			(2,277)
		\$ 42,739	\$ 29,915

NOTE 3 - FAIR VALUE MEASUREMENTS

Financial Accounting Standards (FASB) ASC 820, establishes a three-level valuation hierarchy for disclosure of fair value measurements defined as Level 1 – inputs for quoted market prices for identical assets or liabilities in active markets; Level 2 – inputs include quoted market prices for similar assets and liabilities in active markets and inputs that are observable either directly or indirectly and; Level 3 – inputs that are unobservable and significant to the fair value measurements.

Fair value of assets and liabilities measured on a recurring basis at July 31, 2012 are as follows:

		In Active		
		Markets for	Significant	
		Identical	Other	Significant
		Assets/	Observable	Unobservable
		Liabilities	Inputs	Inputs
	Fair Value	(Level 1)	(Level 2)	(Level 3)
July 31, 2012:				
Available for sale securities	\$ 668,421	\$ -	\$ 668,421	<u>\$ -</u>

NOTE 4 - EMPLOYEE BENEFITS

The Division participates in the defined contribution annuity retirement program administered by GuideStone Financial Resources of the Southern Baptist Convention, which covers all full-time employees. The Division's contribution amounted to \$29,282 and \$32,595, respectively for the years ended July 31, 2012 and 2011.

NOTE 5 - POST-RETIREMENT OTHER THAN PENSIONS

The Division provides certain post-retirement health care and life insurance benefits for retired employees and accrues benefits as they are earned. The following table presents the Plan's funded status reconciled with amounts recognized in the Division's statements of financial position at July 31, 2012 and 2011:

	2012	2011
Accumulated post-retirement benefit obligation:		
For retirees	\$ 446,743	\$ 438,930
For active fully-eligible participants	308,968	303,565
For other active participants	3,502	3,440
	759,213	745,935
Less:		
Unrecognized net loss	(242,483)	(245,582)
Unrecognized prior service cost	(16,548)	(20,127)
Accrued post-retirement benefits	<u>\$ 500,182</u>	\$ 480,226

Net periodic post-retirement benefit costs for years ended July 31, 2012 and 2011, include the following components:

	2012	2011
Service cost	\$ 492	\$ 469
Amortization of unrecognized prior service cost	5,072	4,830
Loss to the extent recognized	11,227	10,692
Interest cost	30,126	28,691
Net periodic post-retirement benefit cost	<u>\$ 46,917</u>	<u>\$ 44,682</u>

For measurement purposes, a 5% annual rate of increase in health care cost was assumed.

NOTE 6 - NET ASSETS

Temporarily restricted net assets	were available at July 31.	2012 and 2011 f	or the following nurnoses:

Financial Statements: Council of Sem. Pres.-Historical Library & Archives

	2012	2011
Library endowment funds	\$ 12,882	\$ 12,183
Lynn E. May, Jr. study grant endowment funds	<u>9,917</u>	8,962
	<u>\$ 22,799</u>	<u>\$ 21,145</u>
Permanently restricted net assets were available at July 31, 2012 and 2	2011, for the following purposes:	
	2012	2011
Library endowment funds	\$ 6,968	\$ 6,968
Lynn E. May, Jr. study grant endowment funds	12,372	12,372
	\$ 19 340	\$ 19.340

NOTE 7 - RELATED PARTY TRANSACTIONS

The Division received \$462,931 and \$457,063 during the years ended July 31, 2012 and 2011, respectively, from the Southern Baptist Convention Executive Committee.

The Division invests all excess operating funds and restricted funds with the Southern Baptist Foundation, an affiliated organization.

The Southern Baptist Convention is a party related to the Division due to the Convention's ability to significantly influence the management or operating policies of the Division by the restrictions on their contributions. The Executive Committee of the Southern Baptist Convention holds title to the Southern Baptist Convention building as trustee for the beneficial use by the Division. The Division pays for shared utilities on a square footage pro-rata basis. The approximate fair value of the benefit received from foregone rent amounted to \$211,173 for the years ended July 31, 2012 and 2011.

NOTE 8 - EXPENSES

The tables below represent expenses by both their functional and natural classifications:

		2012	
	Program	General	
	Support	Operating	Total
	Expenses	Expenses	Expenses
Salaries	\$ 121,960	\$ 112,578	\$ 234,538
Employee insurance	30,830	28,458	59,288
Provision for post-retirement benefits	24,860	22,947	47,807
Office space and utilities	-	32,340	32,340
Employee retirement	15,227	14,055	29,282
Library internet and website	21,167	-	21,167
Microfilm	6,763	6,242	13,005
Social Security	5,787	5,342	11,129
Depreciation	4,279	3,950	8,229
Other operating expenses	<u>-</u>	7,985	7,985
Maintenance and repairs	-	7,439	7,439
Study grant	6,535	-	6,535
Travel	-	6,516	6,516
General insurance	-	6,376	6,376
Library and archives	5,651	-	5,651
Supplies, postage and writing	-	3,763	3,763
Professional services	-	3,600	3,600
Telephone	-	1,750	1,750
Publicity and promotion	1,698	-	1,698
	<u>\$ 244,757</u>	<u>\$ 263,341</u>	\$ 508,098
		2011	
	D	C 1	

	Program Support Expenses	General Operating Expenses	Total Expenses
Salaries	\$ 137,218	\$ 126,662	\$ 263,880
Employee insurance	37,637	34,743	72,380
Provision for post-retirement benefits	23,235	21,447	44,682
Office space and utilities	-	34,517	34,517
Employee retirement	16,950	15,645	32,595
Microfilm	9,639	8,897	18,536
Social Security	7,159	6,609	13,768
Library Internet and website	12,920	-	12,920
Depreciation	4,709	4,347	9,056
Study grant	8,001	-	8,001

Professional services	-	6,560	6,560
General insurance	-	6,524	6,524
Other operating expenses	-	5,603	5,603
Supplies, postage and writing	-	5,285	5,285
Travel	-	3,894	3,894
Maintenance and repairs	-	3,648	3,648
Library and archives	2,895	-	2,895
Telephone	-	1,751	1,751
Employee Development	176	163	339
Publicity and promotion	158		158
	<u>\$ 260,697</u>	<u>\$ 286,295</u>	<u>\$ 546,992</u>

INDEPENDENT AUDITORS' REPORT

To the Council of Seminary Presidents – Historical Library and Archives Division

We have audited the accompanying statements of financial position of Council of Seminary Presidents – Historical Library and Archives Division as of July 31, 2012 and 2011, and the related statements of activities and cash flows for the years then ended. These financial statements are the responsibility of the Council of Seminary Presidents – Historical Library and Archives Division's management. Our responsibility is to express an opinion on these financial statements based on our audits.

We conducted our audits in accordance with auditing standards generally accepted in the United States of America. Those standards require that we plan and perform the audits to obtain reasonable assurance about whether the financial statements are free of material misstatement. An audit includes examining, on a test basis, evidence supporting the amounts and disclosures in the financial statements. An audit also includes assessing the accounting principles used and significant estimates made by management, as well as evaluating the overall financial statement presentation. We believe that our audits provide a reasonable basis for our opinion.

In our opinion, the financial statements referred to above present fairly, in all material respects, the financial position of the Council of Seminary Presidents – Historical Library and Archives Division as of July 31, 2012 and 2011, and the changes in its net assets and its cash flows for the years then ended in conformity with accounting principles generally accepted in the United States of America.

Edmondson, Betzler & Montgomery, PLLC August 23, 2012

COOPERATIVE PROGRAM FUNDS RECEIVED August 1, 2011 - July 31, 2012

Alabama \$	42,845.18	New Mexico	\$ 2,257.63
Alaska \$	529.18	New York	\$ 502.97
Arizona \$	1,926.77	North Carolina	\$ 24,891.56
Arkansas \$	20,921.24	Northwest	\$ 1,624.10
California \$	5,133.14	Ohio	\$ 4,087.07
Colorado \$	1,414.63	Oklahoma	\$ 24,582.33
Dakota \$	107.48	Pennsylvania-S. Jersey	\$ 488.75
D.C. \$	80.10	Puerto Rico	\$ 11.92
Florida \$	30,845.19	South Carolina	\$ 27,800.83
Georgia \$	46,841.48	Tennessee	\$ 35,344.24
Hawaii Pacific \$	879.16	Texas - BGCT	\$ 27,499.15
Illinois \$	5,739.96	Texas - SBTC	\$ 34,848.99
Indiana \$	2,227.46	Utah-Idaho	\$ 411.36
Iowa \$	232.59	Virginia - BGAV	\$ 4,161.10
Kansas-Nebraska \$	1,484.97	Virginia - SBCV	\$ 9,742.42
Kentucky \$	22,866.01	West Virginia	\$ 1,098.52
Louisiana \$	18,996.24	Wyoming	<u>\$ 347.28</u>
Maryland/Delaware \$	4,312.65	SUBTOTAL	\$ 449,830.92
Michigan \$	760.59	Churches	\$ 11,720.43
Minnesota-Wisconsin \$	152.14	Indiv. & Estates	\$ 494.53
Mississippi \$	27,482.16	SUBTOTAL	\$ 12,214.96
Missouri \$	13,366.31	Total Cooperative Program	462,045.88
Montana \$	250.84	Total Designations	870.93
Nevada \$	526.96	Total Distribution	<u>\$ 462,916.81</u>
New England \$	208.27		

SOUTHERN BAPTIST FOUNDATION

Statement of Financial Position September 30, 2012

ASSETS Cash and cash equivalents Investments Prepaid expenses and other assets Contributed property held for sale Assets held in trust and for others Assets held in trust and for others-charitable gift annuities Property and equipment-net Total Assets	\$ 12,942 9,036,616 26,113 689,000 170,558,646 5,756,579 17,857 \$186,088,753		
LIABILITIES AND NET ASSETS: Liabilities: Accounts payable Post-retirement benefit obligation Annuity obligation Funds held for others Funds held for others—charitable gift annuities Total liabilities	\$ 67,154 730,168 2,569,263 170,558,646 3,187,316 177,112,547		
Unrestricted net assets: Undesignated Board designated: Capital maintenance reserve Insurance reserve Operating reserve Property and equipment Total net assets Total Liabilities and Net Assets	6,412,722 314,064 59,889 2,171,675 17,856 8,976,206 \$186,088,753		
See notes to financial statements			
Statement of Activities			
Years ended September 30, 2012			
CHANGES IN UNRESTRICTED NET ASSETS: SUPPORT AND REVENUE:			
Appropriations from the Southern Baptist Convention Executive Committee Investment income:	\$ 200,000		
Interest income Realized gains Unrealized gains Administrative fee income Total Support and Revenue	263,672 25,475 783,534 960,053 2,232,734		
EXPENSES: Program services Supporting activities:	930,075		
General and administrative	442,078		
Total Expenses Change in Unrestricted Net Assets Unrestricted Net Assets, Beginning of Year	442,078 1,372,153 860,581 8,115,625		
Unrestricted Net Assets, End of Year	<u>\$ 8,976,206</u>		

See notes to financial statements

Statement of Cash Flows Years ended September 30, 2012

CASH FLOWS FROM OPERATING ACTIVITIES:

CASH FLOWS FROM OF ERATING ACTIVITIES.	
Change in net assets	\$ 860,581
Adjustments to reconcile change in net assets	
to net cash provided (used) by operating activities:	
Depreciation	10,294
Net realized gains on investments	(25,475)
Net unrealized gains on investments	(783,534)
Changes in operating assets and liabilities:	
Other assets	(5,365)
Accounts payable	63,641
Post-retirement benefit obligation	<u>178,203</u>
Net Cash Provided by Operating Activities	298,345
CASH FLOWS FROM INVESTING ACTIVITIES:	
Purchases of investments	(1,567,409)
Proceeds from sale of investments	1,287,460
Purchases of property and equipment	(18,451)
Net Cash Used by Investing Activities	(298,400)
Net Change in Cash and Cash Equivalents	(55)
Cash and Cash Equivalents, Beginning of Year	12,997
Cash and Cash Equivalents, End of Year	<u>\$ 12,942</u>

See notes to financial statements

Notes to Financial Statements September 30, 2012

1. NATURE OF ORGANIZATION:

The Southern Baptist Foundation (Foundation) was established by the Southern Baptist Convention (Convention) in 1947 in Nashville, Tennessee, to support the Convention in its objectives of proclaiming the gospel of Jesus Christ by serving as its trust agency. The Foundation provides a wide range of investment services to Convention entities and institutions. The Foundation also provides fiduciary services to individuals who wish to benefit Southern Baptist causes. The Foundation receives its financial support primarily from fees charged for the administration and investment of assets. In addition, the Executive Committee of the Convention provides funding for the services of the Foundation through the Cooperative Program. Gifts from individuals and trusts represent unrestricted gifts and support afforded the Foundation.

The Foundation qualifies for tax-exempt status under section 501(c)(3) of the Internal Revenue Code (Code), whereby only unrelated business income, as defined by section 512(a)(1) of the Code is subject to federal income tax. The Foundation is not a private foundation under section 509(a) of the Code.

2. SUMMARY OF SIGNIFICANT ACCOUNTING POLICIES:

The financial statements have been prepared on the accrual basis of accounting. The significant accounting policies followed are described below to enhance the usefulness of the financial statements to the reader.

ESTIMATES

The preparation of financial statements in conformity with accounting principles generally accepted in the United States requires management to make estimates and assumptions that affect the reported amounts of assets and liabilities and disclosures of contingent assets and liabilities at the date of the financial statements and the reported amounts of revenues and expenses during the reporting period. Actual results could differ from those estimates.

CASH AND CASH EQUIVALENTS

Cash and cash equivalents consist of cash in various bank accounts. For financial reporting purposes, highly liquid investments with an original maturity of three months or less are reported as cash equivalents. These accounts may, at times, exceed federally insured limits. The Foundation has not experienced any losses in such accounts.

INVESTMENTS

Investments in equity securities with readily determinable fair values and all debt securities are reported at fair value based upon quoted market prices. Realized and unrealized gains and losses are reported in the statements of activities as a component of investment income. Donated investments are recorded at fair value on the date of donation and thereafter carried in accordance with the above provisions.

ASSETS HELD IN TRUST AND FOR OTHERS

Funds held for others consist of trust, annuity, endowment, donor-restricted, and revocable agency funds held with the Foundation for management purposes. Investments in equity securities with readily determinable fair values and all debt securities are reported at fair value. Other investments and assets, such as notes receivable, are reported at the lower of cost or fair value. Trust investments are those held under trust agreements administered by the Foundation and reported at fair value.

PROPERTY AND EQUIPMENT

Items capitalized as property and equipment are recorded at cost or, if donated, at fair market value on the date of the gift. Purchases and donations of equipment in excess of \$500 are capitalized if the expected useful life exceeds one year. Depreciation is computed on the straight-line method over the estimated useful lives of the related assets ranging from three to ten years.

ANNUITY OBLIGATIONS

The Foundation has issued charitable gift annuity agreements. Under these agreements, a donor contributes assets to the Foundation to benefit a separate organization in exchange for the right to receive a fixed dollar annual return during the donor's lifetime. The liability for future payments is determined on an actuarial basis and is revalued annually using a discount rate established at the inception of the agreement and appropriate actuarial assumptions. Assets held in these annuities are included in funds held for others.

The Foundation administers various charitable remainder trusts. The charitable remainder trust provides for distributions to the grantor or other designated beneficiaries over the trust's term. At the end of the trust term, any remaining assets are held by the Foundation for the benefit of and use by the donor-designated institution. The total is classified as assets held in trust and is reported at fair value on the statement of financial position.

FUNDS HELD FOR OTHERS

Funds held for others consist of endowments, charitable remainder trusts, charitable gift annuities, and revocable agency funds held with the Foundation for management purposes.

CLASSES OF NET ASSETS

The financial statements report amounts by class of net assets:

Unrestricted net assets are currently available for ministry purposes under the direction of the board, designated by the board for specific use, or resources invested in property and equipment.

All contributions are considered for unrestricted use unless specifically restricted by the donor or subject to legal restrictions.

PUBLIC SUPPORT, REVENUE, RECLASSIFICATIONS, AND EXPENSES

Revenue is recognized when earned. Support is recognized when contributions are made, which may be when cash is received, unconditional promises are made, or ownership of other assets is transferred to the Foundation.

The Foundation reports gifts of cash and other assets as restricted support if they are received with donor stipulations that limit the use of the donated amounts.

The Foundation reports gifts of property and equipment as unrestricted support unless explicit donor stipulations specify how the donated assets must be used. Absent explicit donor stipulations about how long those long-lived assets must be maintained, the Foundation reports expirations of donor restrictions when the donated or acquired long-lived assets are placed in service.

The Foundation awards scholarship grants to doctoral students intending to serve in Southern Baptist Convention entities and churches upon graduation. Grants are fulfilled as these recipients complete their service. During the year ended September 30, 2012, the Foundation awarded \$44,000 in such grants, which is included in expenses on the statement of activities. The Foundation had \$191,712 of grants awaiting fulfillment of service at September 30, 2012.

UNCERTAIN TAX POSITIONS

The financial statement effects of a tax position taken or expected to be taken are recognized in the financial statements when it is more likely than not, based on the technical merits, that the position will be sustained upon examination. Interest and penalties, if any, are included in expenses in the statement of activities. As of September 30, 2012, the Foundation had no uncertain tax positions that qualify for recognition or disclosure in the financial statements.

3. INVESTMENTS:

Investments consist of:

Cash and Cash Equivalents	\$	681,264
Equity Securities		4,144,846
US Government Securities		2,799,679
Fixed Income Securities	<u></u>	1,410,827
	\$	9,036,616

4. ASSETS HELD IN TRUSTS AND FOR OTHERS:

Assets held in trust and for others consist of:

Cash and cash equivalents	\$ 24,268,125
Mutual funds	212,056
Equity securities	51,082,434
U.S. Government securities	25,024,787
Fixed income securities	73,363,346
Alternative investments	1,953,398

Other investments:	
Mortgages receivable	330,078
Note receivable	80,000
Other	1,001
	<u>\$ 176,315,225</u>
PROPERTY AND EQUIPMENT-NET:	
Property and equipment–net consists of:	
Furniture and fixtures	\$ 156,784
Leasehold improvements	6,359
Software	6,335
	169,478
Less accumulated depreciation	(151,621)
	<u>\$ 17,857</u>
	Mortgages receivable Note receivable Other PROPERTY AND EQUIPMENT-NET: Property and equipment-net consists of: Furniture and fixtures Leasehold improvements Software

6. POST-RETIREMENT BENEFIT OBLIGATION:

The Foundation provides certain post-employment gifts, dental care, health care, and life insurance benefits for retired employees. Employees become eligible for partial early retirement benefits upon reaching age 55. The post-retirement coverage was amended in January 2007, such that any employee with less than one year experience with the Foundation, as of the date amendment, shall not be eligible for participation.

During 2011, the Foundation implemented a Healthcare Reimbursement Arrangement (HRA) related to its post-employment healthcare benefits for retirees. The HRA provides for a fixed contribution to cover 100% of the retiree's Medicare supplement and 70% of the cost of an eligible dependent's premiums.

In calculating the post-retirement benefit obligation, a discount rate of 4.35% has been utilized for the year ended September 30, 2012.

The change in the post-retirement benefit obligation consists of:

Beginning post-retirement benefit obligation	\$	551,965
Current year service costs		22,108
Current year interest costs		29,465
Benefits paid during the current year		(32,931)
Actuarial loss		159,561
Ending post-retirement benefit obligation	<u>\$</u>	730,168

The plan is unfunded at September 30, 2012.

The current year net periodic post-retirement benefit cost has been recognized as an expense in the statement of activities.

Increase in estimated obligation–service cost	\$ 22,108
Increase in estimated obligation–interest cost	29,465
Loss to the extent recognized	31,173
Amortization of prior service cost	 (107,782)
	\$ (25,036)

For measurement purposes, a 1% annual rate of increase in the per capita cost of covered health care benefits was assumed for the year ended September 30, 2012; the rate was assumed to decrease gradually from 9% to 5% and remain constant thereafter. A 5% annual rate of increase in the per capita cost of covered dental care benefits was assumed for the year ended September 30, 2012; the rate is assumed to remain constant.

The expected benefits to be paid for subsequent years are as follows:

Years Ending September 30,	Amounts
2013	\$ 44,628
2014	54,606
2015	45,825
2016	45,308
2017	44,159
2018-2021	261,519
	\$ 496,045

The Foundation provides a retirement annuity program to its permanent employees through GuideStone Financial Resources (GuideStone). The plan provides an employer contribution in an amount equal to 10% of each participant's compensation, as defined in the plan, and an additional employer matching contribution of up to 5% of the employee's compensation based on years of service with the Foundation. The Foundation contributed \$65,255 to GuideStone during the year ended September 30, 2012.

7. RELATED PARTY TRANSACTIONS:

The Foundation processed certain receipts of \$382,499,910 and disbursements of \$381,281,019 as agent for a related Southern Baptist entity during 2012. The Foundation also manages certain investments which totaled \$10,630,598 at September 30, 2012, for the same related Southern Baptist entity.

8. FAIR VALUE OF FINANCIAL INSTRUMENTS AND FAIR VALUE MEASUREMENTS:

The following disclosure of estimated fair value of financial instruments is made in accordance with the *Financial Instruments* topic of the FASB ASC. The estimated fair value amounts have been determined by the Foundation using available market information and appropriate valuation methodologies.

The estimated fair values of the Foundation's financial instruments are as follows:

	<u>Amount</u>	Value	
Assets:			
Cash and cash equivalents	\$ 12,942	\$ 12,942	
Investments	9,036,616	9,036,616	
Assets held in trust and for others	176,315,225	176,315,225	
Liabilities:			
Accounts payable	\$ 67,154	\$ 67,154	
Annuity obligation	2,569,263	2,569,263	
Funds held for others	173,745,962	173,745,962	

The Fair Value Measurements and Disclosure topic of the FASB Accounting Standards Codification establishes a fair value hierarchy that prioritizes the inputs to valuation techniques used to measure fair value. This hierarchy consists of three broad levels: Level 1 inputs consist of unadjusted quoted prices in active markets for identical assets and have the highest priority, Level 2 inputs consist of observable inputs other than quoted prices for identical assets, and Level 3 inputs have the lowest priority. The Foundation uses appropriate valuation techniques based on the available inputs to measure the fair value of its investments. When available, the Foundation measures fair value using Level 1 inputs because they generally provide the most reliable evidence of fair value. Level 3 inputs are only used when Level 1 or Level 2 inputs are not available.

The following table presents the fair value measurements of assets and liabilities recognized in the accompanying statements of financial position measured at fair value on a recurring basis and the level within the fair value hierarchy in which the fair value measurements fall at September 30, 2012:

			Fair Value	Measure	ments		
	Level 1		Level 2	Lev	el 3		Total
Investments:							
Equity securities:							
Basic Materials	\$ 238,395	\$	-	\$	-	\$	238,395
Consumer Discretionary	776,350		-		-		776,350
Consumer Staples	311,782		-		-		311,782
Energy	279,927		-		-		279,927
Financials	447,713		-		-		447,713
Health Care	519,386		-		-		519,386
Industrials	403,183		-		-		403,183
Information Technology	878,586		-		-		878,586
Transportation	51,213		-		-		51,213
Telecommunications	187,858		-		-		187,858
Utilities	46,722		-		-		46,722
Other	 3,731	_				_	3,731
Total equity securities	 4,144,846	_					4,144,846
U.S. Government securities	 2,799,679						2,799,679
Fixed income securities							
Corporate bonds (S&P 500 ratings):							
AAA rating	30,170		-		-		30,170
AA+ rating	109,619		-		-		109,619
AA rating	43,766		-		-		43,766
AA- rating	92,123		-		-		92,123
A+ rating	160,482		-		-		160,482
A rating	252,395		-		-		252,395
A- rating	310,184		-		-		310,184
BBB+ rating	114,711		-		-		114,711
BBB rating	7,667		-		-		7,667
Other	 72,232						72,232
Total corporate bonds	1,193,349		-		-		1,193,349

Mortgage-backed securities	217,478			217,478
Total fixed income securities	1,410,827			1,410,827
Total investments	\$ 8,355,352	<u>\$</u>	\$ -	\$ 8,355,352
Assets held in trust and for others:				
Mutual funds				
Large value fund	\$ 212,056	<u>\$</u>	\$ -	\$ 212,056
Equity securities:				
Basic Materials	2,938,054	-	-	2,938,054
Consumer Discretionary	9,567,997	-	-	9,567,997
Consumer Staples	3,842,509	-	-	3,842,509
Energy	3,449,909	-	-	3,449,909
Financials	5,517,756	-	-	5,517,756
Health Care	6,401,088	-	-	6,401,088
Industrials	4,968,959	-	-	4,968,959
Information Technology	10,827,983	-	-	10,827,983
Transportation	631,162	-	-	631,162
Telecommunications	2,315,218	-	-	2,315,218
Utilities	575,814	-	-	575,814
Other	45,985			45,985
Total equity securities	51,082,434		-	51,082,434
U.S. Government securities	25,024,787			25,024,787
Fixed income securities:				
Corporate bonds (S&P 500 ratings):				
AAA rating	1,568,837	-	-	1,568,837
AA+ rating	5,700,222	-	-	5,700,222
AA rating	2,275,824	-	-	2,275,824
AA- rating	4,790,442	-	-	4,790,442
A+ rating	8,345,097	-	-	8,345,097
A rating	13,124,604	-	-	13,124,604
A- rating	16,129,623	-	-	16,129,623
BBB+ rating	5,965,007	-	-	5,965,007
BBB rating	398,701	-	-	398,701
Other	3,756,059	-	-	3,756,059
Total corporate bonds	62,054,416		-	62,054,416
Mortgage-backed securities	11,308,930	-	-	11,308,930
Total fixed income securities	73,363,346		-	73,363,346
Other investments:				
Global Equity Index Options	_	_	1,267,711	1,267,711
Long/Short Commodities	-	-	685,687	685,687
Total other investments			1,953,398	1,953,398
Total assets held in trust and for others	\$149,682,623	\$ -	\$ 1,953,398	\$151,636,021

The following tables provide further details of the Level 3 fair value measurements:

	Global Equity Index Options	Long/Short Commodity	Total
Balance, September 30, 2011	\$ 895,178	\$ 1,229,619	\$ 2,124,797
Total gains or losses (realized and unrealized)			
included in changes in net assets	(175,989)	(85,220)	(261,209)
Purchases, sales, issuances, and settlements:			
Purchases	1,618,817	564,735	2,183,552
Sales	_(1,070,295)	_(1,023,447)	(2,093,742)
Balance, September 30, 2012	<u>\$ 1,267,711</u>	<u>\$ 685,687</u>	<u>\$ 1,953,398</u>
Total gains or losses for the year included in change			
in net assets attributable to the change in unrealized			
gains or losses relating to investments still held at the			
reporting date	<u>\$ 48,703</u>	<u>\$ 22,226</u>	\$ 70,930

The following methods and assumptions were used to estimate the fair value of each class of financial instruments for which it is practicable to estimate that value:

Cash and cash equivalents and accounts payable—The carrying amounts approximate fair value due to the short-term maturity of these instruments.

Mutual funds, equity securities, and U.S. government securities—The fair value of these financial instruments is based upon quoted market prices or dealer quotes in an active market.

Fixed income securities—The fair value of these financial instruments is based upon yields currently available on comparable securities of issuers with similar credit ratings.

Other investments—Fair values of other investments are based on the net asset value of the underlying investments in the fund as reported by the investment custodian. These investments are part of an existing portfolio of assets that the Foundation was asked to manage.

Annuity obligation—The fair value is based on the present value of future cash flows to annuitants using published mortality rate tables adopted by the IRS at an assumed rate of return of 5%.

Funds held for others—The fair value is based upon the fair value of the underlying assets included in assets held in trust and for others.

Changes in valuation techniques: None.

9. SUBSEQUENT EVENTS:

Subsequent events have been evaluated through the report date, which represents the date the financial statements were available to be issued. Subsequent events after that date have not been evaluated.

INDEPENDENT AUDITORS' REPORT

Board of Trustees Southern Baptist Foundation Nashville. Tennessee

We have audited the accompanying statement of financial position of the Southern Baptist Foundation (Foundation), as of September 30, 2012, and the related statements of activities and cash flows for the year then ended. These financial statements are the responsibility of the Foundation's management. Our responsibility is to express an opinion on these financial statements based on our audit.

We conducted our audit in accordance with auditing standards generally accepted in the United States. Those standards require that we plan and perform the audit to obtain reasonable assurance about whether the financial statements are free of material misstatement. An audit includes consideration of internal control over financial reporting as a basis for designing audit procedures that are appropriate in the circumstances but not for the purpose of expressing an opinion on the effectiveness of the Foundation's internal control over financial reporting. Accordingly, we express no such opinion. An audit includes examining, on a test basis, evidence supporting the amounts and disclosures in the financial statements. An audit also includes assessing the accounting principles used and significant estimates made by management, as well as evaluating the overall financial statement presentation. We believe that our audit provides a reasonable basis for our opinion.

In our opinion, the financial statements referred to above present fairly, in all material respects, the financial position of the Southern Baptist Foundation as of September 30, 2012, and the results of its activities and cash flows for the year then ended in conformity with accounting principles generally accepted in the United States.

CapinCrouseLLP Atlanta, Georgia December 3, 2012

ETHICS AND RELIGIOUS LIBERTY COMMISSION

Statements of Financial Position September 30, 2012 and 2011

Assets

	2012	<u>2011</u>
Cash and cash equivalents	\$ 1,415,911	\$ 1,807,171
Investments	904,787	348,868
Accounts receivable	2,024	2,086
Postretirement benefit asset on deposit in trust with		
GuideStone Financial Resources of the Southern Baptist Convention	75,987	75,142
Inventory	9,417	8,430
Prepaid expenses and other assets	21,236	23,793
Property and equipment, net	337,246	385,308
	\$ 2,766,608	<u>\$ 2,650,798</u>
Liabilities and Net Assets		
Accounts payable and accrued liabilities	\$ 93,428	\$ 77,051
Postretirement benefit liability	1,998,562	1,877,865
Total liabilities	2,091,990	1,954,916
Net assets:		
Unrestricted:		
Designated postretirement benefits	75,987	75,142
Undesignated	584,707	516,116
Total unrestricted	660,694	591,258
Temporarily restricted	13,924	104,624
Total net assets	<u>674,618</u>	695,882
	\$ 2,766,608	<u>\$ 2,650,798</u>

Statements of Activities Years ended September 30, 2012 and 2011

		2012			2011	
		Temporaril	-		Temporarily	
	<u>Unrestricted</u>	Restricted	Total	<u>Unrestricted</u>	Restricted	_Total_
Support and revenue:						
Southern Baptist Convention:						
Cooperative Program	\$ 3,162,703	\$ -	\$ 3,162,703	\$ 3,165,997	\$ -	\$ 3,165,997
Designated	9,125	-	9,125	7,244	-	7,244
Products, royalties and commission	ns 8,389	-	8,389	20,986	-	20,986
Gifts, designated receipts and other	26,268	17,123	43,391	25,756	14,403	40,159
Interest and investment income	58,126	-	58,126	7,552	212	7,764
Net assets released from restriction	s 107,823	(107,823)		97,727	(97,727)	
Total support and revenue	3,372,434	<u>(90,700</u>)	3,281,734	3,325,262	(83,112)	3,242,150
Expenses:						
Staff and commission	2,227,554	-	2,227,554	2,184,706	-	2,184,706
Program and promotion	907,075	-	907,075	822,012	-	822,012
General	168,369		168,369	(119,780)		(119,780)
Total expenses	3,302,998		3,302,998	2,886,938		2,886,938
Increase (decrease) in net assets	69,436	(90,700)	(21,264)	438,324	(83,112)	355,212
Net assets at beginning of year	591,258	104,624	695,882	152,934	187,736	340,670
Net assets at end of year	\$ 660,694	<u>\$ 13,924</u>	<u>\$ 674,618</u>	\$ 591,258	<u>\$ 104,624</u>	<u>\$ 695,882</u>

See accompanying notes to financial statements.

Statements of Activities Years ended September 30, 2012 and 2011

Financial Statements: Ethics and Religious Liberty Commission

	2012	2011
Cash flows from operating activities:		
Increase (decrease) in net assets	\$ (21,264)	\$ 355,212
Adjustments to reconcile increase (decrease) in net assets to net cash		
and cash equivalents provided by operating activities:		
Depreciation	48,657	49,539
Loss on disposal of property and equipment	18,807	-
Net gain on investments	(25,888)	-
(Increase) decrease in operating assets:		
Accounts receivable	62	4,518
Postretirement benefit asset on deposit in trust with		
GuideStone Financial Resources of the Southern Baptist Convention	(845)	(3,848)
Inventory	(987)	(3,152)
Prepaid expenses and other	2,557	(960)
Increase (decrease) in operating liabilities:		
Accounts payable and accrued expenses	16,377	(8,756)
Postretirement benefit liability, net	120,697	(166,168)
Total adjustments	<u>179,437</u>	(128,827)
Net cash provided by operating activities	158,173	226,385
Cash flows from investing activities:		
Purchases of investments	(530,031)	(348,868)
Purchases of property and equipment	(19,402)	(3,105)
Net cash used by investing activities	(549,433)	(351,973)
Decrease in cash and cash equivalents	(391,260)	(125,588)
Cash and cash equivalents at beginning of year	<u>1,807,171</u>	1,932,759
Cash and cash equivalents at end of year	<u>\$ 1,415,911</u>	<u>\$ 1,807,171</u>

See accompanying notes to financial statements.

Notes to the Financial Statements September 30, 2012 and 2011

(1) Nature of activities

The Ethics and Religious Liberty Commission (the "Commission") operates under the auspices of the Southern Baptist Convention. The Commission aims to assist Southern Baptists in applying Christian principles in their lives and to coordinate the impact of Southern Baptists concerning private and public moral concerns.

(2) Summary of significant accounting policies

(a) Financial statement presentation

The financial statements of the Ethics and Religious Liberty Commission have been prepared on the accrual basis.

(b) Use of estimates

The preparation of financial statements in conformity with generally accepted accounting principles requires management to make estimates and assumptions that affect the reported amounts of assets and liabilities and disclosure of contingent assets and liabilities at the date of the financial statements and the reported amounts of revenues and expenses during the reporting period. Actual results could differ from those estimates.

(c) Financial reporting

Generally accepted accounting principles require that resources be classified for accounting and reporting purposes into three net asset categories according to externally (donor) imposed restrictions. A description of the three net asset categories follows:

<u>Unrestricted net assets</u> - Includes unrestricted resources and represents expendable funds available for support of operations.

Board designated net assets are unrestricted but have been designated for specific purposes by the Board.

<u>Temporarily restricted net assets</u> - Represents donations restricted by the donor for a specified use or period of time.

<u>Permanently restricted net assets</u> - Net assets subject to donor-imposed stipulations require that the assets be maintained permanently by the Commission. Generally, the donors of these assets permit the Commission to use all or part of the income earned on related investments for general or specific purposes.

The amount, if any, for each of these classes of net assets is displayed in the statements of financial position and the amount of change in each class of net assets is displayed in the statements of activities. The Commission had no permanently restricted net assets as of September 30, 2012 and 2011.

(d) Cash and cash equivalents

Cash and cash equivalents consist primarily of cash on deposit and short-term marketable securities that are readily convertible into cash and purchased with original maturities of three months or less.

(e) Investments

Investments in marketable securities are valued at their fair values (as more fully discussed in Note 5) in the statements of financial position. Investment income shown in the statements of activities includes interest and realized and unrealized gains and losses. Investment income that is restricted by the donor is reported as increases in unrestricted net assets if the restrictions are met or expire in the year in which the investment income is recognized.

(f) Inventory

Inventory of merchandise held for sale is valued at the lower of cost or market, with cost determined under the first-in, first-out method.

(g) Property and equipment

Property and equipment are reported at cost, or if contributed, at fair value at date of receipt. It is the Commission's policy to capitalize expenditures for these items in excess of \$1,500. Depreciation is provided using the straight-line method, based on estimated service lives of 5 to 10 years for furniture, fixtures and automobiles and 20 to 40 years for buildings and improvements. Expenditures for maintenance and repairs are charged to operations as incurred. Annual depreciation is charged to unrestricted expense.

(h) Realization of Long-lived assets

Management evaluates the recoverability of the investment in long-lived assets on an ongoing basis and recognizes any impairment in the year of determination. It is reasonably possible that relevant conditions could change in the near term and necessitate a change in management's estimate of the recoverability of these assets.

(i) Contributions

The majority of the Commission's support is received from allocations from the Southern Baptist Convention ("SBC") Cooperative Program. Funds are received on a weekly basis and are recognized as revenue when received from the Executive Committee of the SBC who allocates funds received from the state conventions and individual churches as part of the Cooperative Program.

The Commission reports gifts of cash and other assets as restricted support if they are received with donor stipulations that limit the use of the donated assets. When a donor restriction expires, that is, when a stipulated time restriction ends or purpose restriction is accomplished, temporarily restricted net assets are reclassified to unrestricted net assets and reported in the statement of activities as net assets released from restrictions. The Commission has elected to report contributions received with donor-imposed restrictions as an increase to unrestricted net assets if the restrictions are met in the same fiscal year that the contributions are received.

The Commission reports gifts of long-lived assets as unrestricted support unless explicit donor stipulations specify how the donated assets must be used. Gifts of long-lived assets with explicit restrictions that specify how the assets are to be used and gifts of cash or other assets that must be used to acquire long-lived assets are reported as restricted support. Absent explicit donor stipulations about how long those long-lived assets must be maintained, the Commission reports expirations of donor restrictions when the donated or acquired long-lived assets are placed in service.

(j) Income taxes

The Commission is exempt from federal, state and local income taxes under Internal Revenue Code section 501(c)(3) and accordingly, no provision for income or excise tax has been recorded in the accompanying financial statements. The Commission is not classified as a private foundation.

A tax position is recognized as a benefit only if it is "more likely than not" that the tax position would be sustained in a tax examination, with a tax examination being presumed to occur. The amount recognized is the largest amount of tax benefit that is greater than 50% likely of being realized on examination. For tax positions not meeting the "more likely than not" test, no tax benefit is recorded. The Commission has no uncertain tax positions that qualify for recognition or other disclosure in the financial statements.

(k) Reclassifications

Certain reclassifications have been made to the 2011 financial statements in order for them to conform to the 2012 presentation. These reclassifications have no effect on net assets or changes in net assets as previously reported.

(I) Events occurring after reporting date

The Commission has evaluated events and transactions that occurred between September 30, 2012 and November 19, 2012, which is the date that the financial statements were available to be issued, for possible recognition or disclosure in the financial statements.

(3) Concentration of risks

The Commission receives a substantial amount of its support from the Southern Baptist Convention. A significant reduction in the level of this support, if this were to occur, may have an affect on the Commission's programs and activities.

The Commission maintains its cash and cash equivalents and investments in financial institutions and the Southern Baptist Foundation at balances which, at times, may be uninsured or may exceed federally insured limits. The Commission has not experienced any losses in such accounts. Credit risk also extends to uncollateralized receivables.

(4) Funds held with the Southern Baptist Foundation

The Commission maintains money market and investment accounts with the Southern Baptist Foundation. A summary of funds held by the Southern Baptist Foundation ("SBF") as of September 30, 2012 and 2011 are as follows:

		2011	
	Market	Cost	_Yield_
Operating Savings Fund	\$ 840,800	\$ 830,144	1.83%
Contingency Reserve Fund	304,412	298,144	2.63%
Center for Cultural Engagement Fund	83,770	82,045	2.63%
Racial Reconciliation History Research Fund	81,259	81,259	0.56%
Cash Reserve Account	605,857	605,857	0.56%
	\$1,916,098	\$1,897,449	
		2011	
	Market	Cost	Yield
Operating Savings Fund	\$ 820,480	\$ 820,480	0.60%
Contingency Reserve Fund	282,813	288,673	4.08%
Homosexual Task Force Fund	97,171	97,171	0.60%
Center for Cultural Engagement Fund	66,055	66,034	4.08%
Racial Reconciliation History Research Fund	160,130	160,130	0.60%
Cash Reserve Account	402,799	402,799	0.60%
	\$1,829,448	\$1,835,287	

Funds held in money market accounts are considered highly-liquid, short-term investments; accordingly, they are included in cash and cash equivalents in the accompanying statements of financial position.

(5) Fair value measurements and investments

Financial Accounting Standards Board Accounting Standards Codification ("ASC") 820, Fair Value Measurements and Disclosures, provides the framework for measuring fair value. The framework provides a fair value hierarchy that prioritizes the inputs to valuation techniques used to measure fair value. The hierarchy gives the highest priority to unadjusted quoted prices in active markets for identical assets or liabilities (level 1 measurements) and the lowest priority to unobservable inputs (level 3 measurements). The three levels of the fair value hierarchy are described below:

Level 1 - Inputs to the valuation methodology are unadjusted quoted prices for identical assets or liabilities in active markets that the Commission has the ability to access.

Level 2 - Inputs to the valuation methodology include:

- Quoted prices for similar assets or liabilities in active markets;
- Quoted prices for identical or similar assets or liabilities in inactive markets;
- Inputs other than quoted prices that are observable for the asset or liability;
- Inputs that are derived principally from or corroborated by observable market data by correlation or other means.

If the asset or liability has a specified (contractual) term, the Level 2 input must be observable for substantially the full term of the asset or liability.

Level 3 - Inputs to the valuation methodology are unobservable and significant to the fair value measurement.

The asset's or liability's fair value measurement level within the fair value hierarchy is based on the lowest level of any input that is significant to the fair value measurement. Valuation techniques used need to maximize the use of observable inputs and minimize the use of unobservable inputs.

The following is a description of the valuation methodologies used for asset and liability measurement at fair value. There have been no changes in the methodologies used at September 30, 2012 and 2011.

- Mutual funds: Valued at the net asset value of shares held by the Commission at year end based on a quoted price in an active market.
- (ii) Pooled funds held by SBF: valued at the net asset value of shares held by the Commission as determined monthly by the SBF based on the quoted market prices of the underlying investments. The shares have no redemption restrictions. Such pooled funds consist primarily of flexible income mutual funds.

The methods described above may produce a fair value calculation that may not be indicative of net realizable value or reflective of future fair values. Furthermore, while the Commission's management believes its valuation methods are appropriate and consistent with other market participants, the use of different methodologies or assumptions to determine fair value of certain financial instruments could result in a different fair value measurement at the reporting date.

The following tables set forth, by level within the fair value hierarchy, the Commission's financial instruments at fair value as of September 30, 2012 and 2011:

Fair Value Measurements as of
September 30, 2012 using the following inputs

	Level 1	Level 2	Level 3	Total	
Investments:					
Mutual funds	\$ 75,987	\$ -	\$ -	\$ 75,987	
Pooled funds held by SBF		904,787		904,787	
Total investments	<u>\$ 75,987</u>	<u>\$ 904,787</u>	<u>s -</u>	\$ 980,774	

Fair Value Measurements as of September 30, 2011 using the following inputs

Level 1	Level 2	Level 3	<u>Total</u>
\$ 75,142	\$ -	\$ -	\$ 75,142
-	348,868		348,868
<u>\$ 75,142</u>	<u>\$ 348,868</u>	<u>\$ -</u>	<u>\$ 424,010</u>
	Level 1 \$ 75,142	Level 1 Level 2 \$ 75,142 \$ 348,868	\$ 75,142 \$ - \$ - - 348,868 -

The following schedule summarizes the interest and investment income included in the statements of activities and changes in net assets for 2012 and 2011:

	2012	_	2011
Interest and dividend income	\$ 32,23	\$8	7,764
Net gain on investments	25,88	<u></u>	
-	\$ 58,12	<u>\$</u>	7,764

(6) Office Facilities

The Commission occupies office facilities on the 5th floor of the Southern Baptist Convention Building at 901 Commerce Street in Nashville. Title is held by the Executive Committee of the Southern Baptist Convention as "trustee for the beneficial use of the Ethics and Religious Liberty Commission" and for the other entities occupying the premises.

The Commission owns a building for its Washington, D.C. office (Note 7).

(7) Property and equipment

A summary of property and equipment as of September 30, 2012 and 2011 is as follows:

	2012	2011
Buildings and improvements	\$ 884,692	\$ 884,692
Furniture and fixtures	707,079	687,677
Automobiles	<u>28,778</u>	65,178
	1,620,549	1,637,547
Less accumulated depreciation	_(1,283,303)	_(1,252,239)
	\$ 337,246	\$ 385,308

(8) Retirement plan

The Commission participates in the retirement program of GuideStone Financial Resources of the Southern Baptist Convention. The plan is a 403(b)(9) defined contribution plan, not subject to the Employee Retirement Income Security Act of 1974 ("ERISA"), providing a contribution matching program to its employees. Contributions to the plan for the years ended September 30, 2012 and 2011, were \$155,911 and \$151,050, respectively.

Under a separate program, the Commission also provides certain healthcare, life insurance, retirement gift and Christmas bonus benefits for all retired employees that meet certain eligibility requirements. The actuarial assumptions listed below relate to the liability associated with the program.

The status of the benefit obligations of the program at September 30, 2012 and 2011 are as follows:

	2012	2011
Changes in benefit obligation:		
Benefit obligation at beginning of year	\$ 1,877,865	\$ 2,044,033
Net periodic post retirement benefit cost	184,021	(110,713)
Actual benefit disbursements to retirees	(63,324)	(55,455)
Benefit obligation at end of year	<u>\$ 1,998,562</u>	<u>\$ 1,877,865</u>

Changes in plan assets:		
Fair value of plan assets at beginning of year	\$ -	\$ -
Actual contributions from the Commission	63,324	55,455
Actual benefit disbursements to retirees	(63,324)	(55,455)
Fair value of plan assets at end of year	<u>s -</u>	<u>s -</u>
Funded Status:		
Benefit obligation	<u>\$ 1,998,562</u>	<u>\$ 1,877,865</u>
Unfunded postretirement benefit obligation		
recognized in statements of financial position	<u>\$ 1,998,562</u>	<u>\$ 1,877,865</u>

Financial Statements: Ethics and Religious Liberty Commission

The net periodic postretirement benefit cost recognized during each of the years ended September 30, 2012 and 2011 was \$184,021 and \$(110,713), respectively, and represents the actuarial present value of projected future benefits attributable to employee service rendered during the year.

The net periodic postretirement benefit costs recognized were determined using the weighted average of assumed annual increases, for both 2012 and 2011, as follows:

	2012	2011
Healthcare costs	8.50%	9.00%
Future compensation levels	4.00%	4.00%
Discount rate	5.00%	5.00%

For measurement purposes, an annual rate of increase in the per capita cost of benefits (health care cost trend) of 8.50% at September 30, 2012 was assumed to decrease 0.50% per year until reaching an ultimate level of 4.00%. Future benefits under this program are expected to be approximately \$55,000 each year during the next five years.

At September 30, 2012 and 2011, Commission assets with a fair value totaling \$75,987 and \$75,142 have been designated to fund the obligation. For fiscal 2012 and 2011, actual benefit disbursements were funded from operations of the Commission.

(9) Net assets

Temporarily restricted net assets as of September 30, 2012 and 2011 are committed for the following purposes:

	2012	2011
Psalm 139	\$ 157	\$ 4,066
Homosexual Task Force	13,767	100,558
	<u>\$ 13,924</u>	<u>\$ 104,624</u>

Net assets are released from donor restrictions by incurring cost and expenses satisfying the restricted purpose or occurrence of other events specified by donors. A summary of purpose restrictions accomplished for the years ended September 30, 2012 and 2011 is as follows:

	2012	 2011
Psalm 139	\$ 21,032	\$ 24,365
Homosexual Task Force	86,791	 73,362
	<u>\$ 107,823</u>	\$ 97,727

(10) Related party transactions

Substantial assistance is received from the Southern Baptist Convention. The Commission is an independent organization, but acts under the auspices of the Convention. Total Cooperative Program contributions from the Convention were \$3,162,703 and \$3,165,997 in 2012 and 2011, respectively.

INDEPENDENT AUDITORS' REPORT

The Executive Committee

The Ethics and Religious Liberty Commission of the Southern Baptist Convention

We have audited the accompanying statements of financial position of The Ethics and Religious Liberty Commission of the Southern Baptist Convention (the "Commission") as of September 30, 2012 and 2011, and the related statements of activities and cash flows for the years then ended. These financial statements are the responsibility of the Commission's management. Our responsibility is to express an opinion on these financial statements based on our audits.

We conducted our audits in accordance with auditing standards generally accepted in the United States of America. Those standards require that we plan and perform the audit to obtain reasonable assurance about whether the financial statements are free of material misstatement. An audit includes consideration of internal control over financial reporting as a basis for designing audit procedures that are appropriate in the circumstances, but not for the purpose of expressing an opinion on the effectiveness of the Commission's internal control over financial reporting. Accordingly, we express no such opinion. An audit also includes examining, on a test basis, evidence supporting the amounts and disclosures in the financial statements, assessing the accounting principles used and significant estimates made by management, as well as evaluating the overall financial statement presentation. We believe that our audits provide a reasonable basis for our opinion.

In our opinion, the financial statements referred to above present fairly, in all material respects, the financial position of The Ethics and Religious Liberty Commission of the Southern Baptist Convention as of September 30, 2012 and 2011, and the changes in its net assets and its cash flows for the years then ended in conformity with accounting principles generally accepted in the United States of America.

Lattimore Black Morgan & Cain, P.C. Brentwood, Tennessee November 19, 2012

DISTRIBUTION BY STATES OF COOPERATIVE PROGRAM RECEIPTS Year ended September 30, 2012

Alabama	\$ 292,380	New York	3,424
Alaska	3,599	North Carolina	171,473
Arizona	13,164	Northwest	11,176
Arkansas	143,733	Ohio	29,168
California	33,127	Oklahoma	168,218
Colorado	9,345	Pennsylvania-South Jersey	3,434
Dakota	732	Puerto Rico/U.S. Virgin Islands	91
District of Columbia	517	South Carolina	192,172
Florida	212,495	Tennessee	243,047
Georgia	311,376	Texas-BGCT	187,969
Hawaii Pacific	6,104	Texas-SBTC	241,320
Illinois	39,696	Utah-Idaho	2,799
Indiana	13,997	Virginia-BGAV	33,323
Iowa	1,655	Virginia-SBCB	66,153
Kansas-Nebraska	10,422	West Virginia	7,507
Kentucky	162,528	Wyoming	2,356
Louisiana	127,278	G 14 4 1	2.004.222
Maryland-Delaware	29,886	Subtotal	3,084,333
Michigan	5,070	Churches	80,049
Minnesota-Wisconsin	1,141	Individuals & Estates	14,737
Mississippi	189,178		
Missouri	91,333	Subtotal	94,786
Montana	1,681	Total Cooperative Program Allocation	3,179,119
Nevada	3,346	Tour Cooperative Frogram Frocusion	
New England	1,485	Total Designations	9,125
New Mexico	15,435	Total Distributions	\$3,188,244

The Distribution by States of Cooperative Program Receipts report above is provided by the Southern Baptist Convention Executive Committee and is therefore not a part of the Ethics & Religious Liberty Commission's audit.

WOMAN'S MISSIONARY UNION AUXILIARY TO SOUTHERN BAPTIST CONVENTION

Statement of Financial Position, September 30, 2012

Assets	<u>Unrestricted</u>	Temporarily <u>Restricted</u>	Permanently Restricted	Total
Current assets				
Cash and cash equivalents - unrestricted	\$ 307,332	\$ -	\$ -	\$ 307,332
Investments	128,802	-	-	128,802
Accounts receivable, net	443,786	-	-	443,786
Inventory, net	516,177	8,972	-	525,149
Other current assets	290,380			290,380
	1,686,477	8,972	-	1,695,449
Property and equipment, net	2,326,230	-	-	2,326,230
Other assets				
Cash and cash equivalents - restricted	-	727,945	-	727,945
Investments held for long-term purposes	<u>7,267,500</u>	1,159,868	959,561	9,386,929
	7,267,500	1,887,813	959,561	10,114,874
	<u>\$ 11,280,207</u>	\$1,896,785	<u>\$ 959,561</u>	<u>\$ 14,136,553</u>
Liabilities and Net Assets				
Current liabilities				
Accounts payable and accrued expenses	\$ 674,040	\$ -	\$ -	\$ 674,040
Deferred revenue	3,479,180		<u>-</u>	3,479,180
	4,153,220	-	-	4,153,220
Net assets				
Unrestricted	7,126,987	-	-	7,126,987
Temporarily restricted	-	1,896,785	-	1,896,785
Permanently restricted			959,561	959,561
	7,126,987	1,896,785	959,561	9,983,333
	<u>\$ 11,280,207</u>	<u>\$ 1,896,785</u>	<u>\$ 959,561</u>	<u>\$ 14,136,553</u>

Statement of Financial Position, September 30, 2011

Assets Current assets	<u>Unrestricted</u>	Temporarily Restricted	Permanently Restricted	Total
Cash and cash equivalents - unrestricted	\$ 62,123	s -	\$ -	\$ 62,123
Investments	116,240	.	J -	116,240
	393,855	-	-	393,855
Accounts receivable, net	374,019	6,111	-	380,130
Inventory, net	,	0,111	-	
Other current assets	327,957	<u> </u>		327,957
	1,274,194	6,111	-	1,280,305
Property and equipment, net Other assets	2,465,027	-	-	2,465,027
Cash and cash equivalents - restricted	-	618,287	-	618,287
Investments held for long-term purposes	6,415,774	928,808	959,561	8,304,143
	6,415,774	1,547,095	959,561	8,922,430
	\$ 10,154,995	\$ 1,553,206	\$ 959,561	\$ 12,667,762
Liabilities and Net Assets				
Current liabilities				
Accounts payable and accrued expenses	\$ 596,599	\$ 2,783	\$ -	\$ 599,382
Deferred revenue	3,130,801			3,130,801
	3,727,400	2,783	-	3,730,183
Net assets		,		, ,
Unrestricted	6,427,595	_	-	6,427,595
Temporarily restricted	· · · · · -	1,550,423	_	1,550,423
Permanently restricted	-	-	959,561	959,561
,	6,427,595	1,550,423	959,561	8,937,579
	\$ 10,154,995	\$ 1,553,206	\$ 959,561	\$ 12,667,762

See notes to financial statements.

Statement of Activities Year ended September 30, 2012

	Unrestricted	Temporarily Restricted	Permanently Restricted	Total
Support and revenue	CHICSTIFETCA	Trestricted	<u> 1105tr10teu</u>	10441
Periodical subscriptions	\$ 5,076,190	\$ -	\$ -	\$ 5,076,190
Sales of products and literature	2,010,736	-	-	2,010,736
Contributions	572,578	302,822	-	875,400
Conferences	70,642	-	-	70,642
Investment income	1,032,048	251,760	-	1,283,808
Other income	135,282	-	-	135,282
Net assets released from restriction	208,220	(208,220)		
	9,105,696	346,362	-	9,452,058
Functional expenses				
Program services				
Cost of production	2,350,656	-	-	2,350,656
Payroll and related expenses	2,980,233	-	-	2,980,233
Contributions, grants, and scholarships	277,116	-	-	277,116
Other program service costs	1,027,779	-	-	1,027,779
Supporting activities				
Payroll and related expenses	1,343,331	-	-	1,343,331
Other supporting activities costs	427,189			427,189
	8,406,304			8,406,304
Change in net assets	699,392	346,362	-	1,045,754
Net assets - beginning of year	6,427,595	1,550,423	959,561	8,937,579
Net assets - end of year	<u>\$ 7,126,987</u>	<u>\$ 1,896,785</u>	<u>\$ 959,561</u>	<u>\$ 9,983,333</u>

Statement of Activities Year ended September 30, 2011

	<u>Unrestricted</u>	Temporarily <u>Restricted</u>	Permanently Restricted	<u>Total</u>
Support and revenue				
Periodical subscriptions	\$ 5,155,051	\$ -	\$ -	\$ 5,155,051
Sales of products and literature	1,927,295	-	-	1,927,295
Contributions	675,386	338,885	-	1,014,271
Conferences	744,874	-	-	744,874
Investment loss	(281,238)	(36,585)	-	(317,823)
Other income	122,231	-	-	122,231
Net assets released from restriction	277,672	(277,672)		
	8,621,271	24,628	-	8,645,899
Functional Expenses				
Program services				
Cost of production	2,669,090	-	-	2,669,090
Payroll and related expenses	2,961,439	-	-	2,961,439
Contributions, grants, and scholarships	306,259	-	-	306,259
Other program service costs	1,655,617	-	-	1,655,617
Supporting activities				
Payroll and related expenses	1,294,114	-	-	1,294,114
Other supporting activities costs	387,644			387,644
0	9,274,163	-	-	9,274,163
Change in net assets	(652,892)	24,628	-	(628,264)
Net assets - beginning of year	7,080,487	1,525,795	959,561	9,565,843
Net assets - end of year	<u>\$ 6,427,595</u>	\$ 1,550,423	\$ 959,561	\$ 8,937,579
See notes to financial statements.				

Statements of Cash Flows Years ended September 30, 2012 and 2011

	2012	2011
Operating activities		
Change in net assets	\$ 1,045,754	\$ (628,264)
Adjustments to reconcile change in net assets to		
net cash provided by operating activities		
Depreciation	187,220	168,212
Bad debt expense	9,959	27,297
Net unrealized and realized (gain) loss on investments	(1,178,901)	389,571
Changes in operating assets and liabilities		
Accounts receivable	(59,890)	154,827
Inventory	(145,019)	118,417
Other current assets	37,577	(5,756)
Accounts payable and accrued expenses	74,658	57,017
Deferred revenue	348,379	(265,649)
Net cash provided by operating activities	319,737	15,672
Investing activities		
Proceeds from sale of investments	191,551	225,500
Purchases of investments	(107,998)	(76,633)
Purchases of property and equipment	(48,423)	(21,796)
Increase in restricted cash	<u>(109,658)</u>	(139,698)
Net cash used in investing activities	<u>(74,528</u>)	(12,627)
Net increase in cash and cash equivalents	245,209	3,045
Cash and cash equivalents - beginning of year	62,123	59,078
Cash and cash equivalents - end of year	<u>\$ 307,332</u>	<u>\$ 62,123</u>
0 6		

See notes to financial statements.

Notes to Financial Statements September 30, 2012 and 2011

NOTE 1 - SUMMARY OF SIGNIFICANT ACCOUNTING POLICIES

Nature of Organization

The Woman's Missionary Union, Auxiliary to Southern Baptist Convention (WMU) is a national not-for-profit religious society established to provide religious education and facilitate global missions. WMU sells magazines, books and other religious products throughout the United States of America.

Basis of Presentation

The financial statements of the WMU have been prepared in accordance with accounting principles generally accepted in the United States of America. In preparing the financial statements, management evaluated subsequent events through December 14, 2012, the date the financial statements were available to be issued.

Use of Estimates

The preparation of financial statements in conformity with accounting principles generally accepted in the United States of America requires management to make estimates and assumptions that affect the reported amounts of assets and liabilities and disclosure of contingent assets and liabilities at the date of the financial statements and the reported amounts of revenue and expenses during the reporting period. Actual results could differ from those estimates.

Basis of Financial Statement Presentation

The WMU reports information regarding its financial position and activities according to three classes of net assets: unrestricted net assets, temporarily restricted net assets, and permanently restricted net assets.

Unrestricted Net Assets are those currently available at the direction of the board for use in the WMU's operations and those resources invested in property and equipment.

Temporarily Restricted Net Assets are those which are stipulated by donors for specific operating purposes and those that are time restricted.

Permanently Restricted Net Assets are those contributed with donor restrictions requiring they be held in perpetuity.

When a donor restriction expires, that is, when a stipulated time restriction ends or purpose restriction is accomplished, restricted net assets are reclassified to unrestricted net assets and are reported in the statements of activities as net assets released from restriction.

Cash and Cash Equivalents

The WMU considers all instruments with an original maturity of three months or less to be cash and cash equivalents. Cash equivalents consist of money market securities stated at fair value which approximates cost. Cash and cash equivalents are maintained at financial institutions and, at times, balances may exceed federally insured limits. These amounts represent actual account balances held by financial institutions at the end of the period, and unlike the balance reported in the financial statements, the account balances do not reflect timing delays inherent in reconciling items such as outstanding checks and deposits in transit. All of the WMU's non-interest bearing cash balances were fully insured at September 30, 2012 due to a temporary federal program in effect from December 31, 2010 through December 31, 2012. Under the program, there is no limit to the amount of insurance for eligible accounts. Beginning in 2013, insurance coverage will revert to \$250,000 per depositor at each financial institution, and the WMU's non-interest bearing cash balances may again exceed federally insured limits.

Investments

Investments in equity and debt securities with readily determinable fair values are recorded at fair market value, with realized and unrealized gains and losses included in the accompanying statements of activities. Investments without readily determinable fair values are recorded at cost, or if impaired, at estimated realizable value. The WMU's investments as of September 30, 2012 and 2011 consisted primarily of funds invested in fixed income and equity securities. Expenses relating to investment income, including custodial fees and investment advisory fees, totaled \$96,187 and \$98,817 during the years ended September 30, 2012 and 2011, respectively, and have been netted against investment income in the accompanying statements of activities.

The Finance Committee of the WMU has interpreted the State Prudent Management of Institutional Funds Act (SPMIFA) as requiring the preservation of the fair value of the original gift as of the gift date of the donor restricted endowment funds absent donor stipulations to the contrary. As a result of this interpretation, the WMU classifies as permanently restricted net assets (a) The original value of gifts donated to the endowment funds, and (b) The value of subsequent contributions to the endowment funds and accumulations to the permanent endowment funds made in accordance with the direction of the applicable donor gift instrument at the time the accumulation is added to the fund. The remaining portion of the donor restricted endowment funds that is not classified in permanently restricted net assets is classified as temporarily restricted net assets until those amounts are appropriated for expenditure by the WMU in a manner consistent with the standard of prudence prescribed by SPMIFA.

In accordance with SPMIFA, the WMU considers the following factors in making a determination to appropriate or accumulate donor-restricted endowment funds: (1) The duration and preservation of the fund, (2) The purposes of the WMU and the donor-restricted endowment funds, (3) General economic conditions, (4) The possible effect of inflation and deflation, (5) The expected total return from income and the appreciation of investments, (6) Other resources of the WMU, and (7) The investment policies of the WMU. The Finance Committee is charged with the fiduciary responsibility of preserving and augmenting the value of the endowments, included in investments, thereby sustaining the ability to generate financial support to further the mission of the WMU. The Committee's investment objective is to maximize investment returns consistent with liquidity needs of the WMU while protecting principal from value decline due to investment losses or inflation. The investments are held inside mutual funds, and the goal is to maintain an asset mix of approximately 50% equity securities and 50% fixed-income securities within those mutual funds, while recognizing that these are allocation targets which may vary in the short-term because of market conditions and other factors. The spending of earnings on endowed funds is to be monitored by the Finance Committee of the WMU to ensure that spending does not exceed actual returns in excess of principal amounts invested and to make any adjustments to spending as deemed necessary. Spending decisions are approved by the Endowment Committee and are based on 5% of the trailing four-quarter average investment values calculated as of September 30 of each year.

Accounts Receivable

The WMU reports accounts receivables at net realizable value. Management determines the allowance for doubtful accounts based on historical losses and current economic conditions. On a continuing basis, management analyzes delinquent receivables and, once these receivables are determined to be uncollectible, they are written off through a charge against an existing allowance account or against current earnings. Based on management's review of current accounts receivable, no allowance for doubtful accounts was considered necessary at September 30, 2012 or 2011.

The WMU sells books and periodicals to customers, primarily churches, who may charge their purchases using a credit card from LifeWay Christian Resources of the Southern Baptist Convention. Payment of the receivables related to such credit card sales are guaranteed by LifeWay Christian Resources and totaled \$289,417 and \$128,417 at September 30, 2012 and 2011, respectively. The WMU also sells to various bookstores and allows the bookstores to return items for a period of time. Management estimates an allowance for returns based on an estimate of potential returns. The allowance totaled \$124,000 and \$126,000 at September 30, 2012 and 2011, respectively.

Inventory

Inventory consists of literature, books, and supplies and is stated at the lower of cost, as determined by the average cost method, or market as of September 30, 2012. Inventory was stated at the lower of cost, as determined by the first-in, first-out (FIFO) method, or market as of September 30, 2011. Management estimates potential obsolescence in inventory held at year end based on knowledge of products, the industry and current market conditions. The allowance for obsolete inventory totaled \$362,000 and \$388,000 at September 30, 2012 and 2011, respectively.

Property and Equipment

Property and equipment are carried at cost less accumulated depreciation and include expenditures that substantially increase the useful lives of existing property and equipment. Maintenance, repairs and minor renovations are charged to expense as incurred. When property and equipment are retired or otherwise disposed of, the related costs and accumulated depreciation are removed from the respective accounts and any gain or loss on the disposition is included in the change in net assets. The WMU provides for depreciation of property and equipment using the straight-line method designed to amortize costs over the following estimated useful lives: buildings and improvements, 5 to 40 years; furniture and fixtures, 5 to 10 years; and office equipment, 3 to 10 years.

Deferred Revenue

The WMU records deferred revenue on subscription income when received. Revenue is recognized ratably over the duration of the subscription period.

Income Taxes

The WMU is organized as a not-for-profit corporation under the Alabama Nonprofit Corporation Act. Additionally, the Organization has been granted tax-exempt status by the Internal Revenue Service for income tax purposes. The Organization is subject to unrelated business income tax (UBIT) only if it engages in activities subject to the UBIT regulations.

Tax positions are initially recognized in the financial statements when it is more likely than not the position will be sustained upon examination by the tax authorities. The Organization had no uncertain tax positions that qualify for either recognition or disclosure in the financial statements as of September 30, 2012 and 2011 based on an assessment of many factors including experience and interpretations of tax laws applied to the facts of each matter for all open tax years (after 2007).

Donated Materials and Services

No amounts have been reflected in the financial statements for donated materials and services as these do not create or enhance nonfinancial assets or require specialized skills.

Collections of Works of Art and Historical Treasures

The WMU holds cultural artifacts and clothing that were contributed to the WMU. The collections are held for public education rather than financial gain and thus are not recognized as assets in the accompanying statements of financial position. The collections total more than 500 items and have an insured value of \$500,000.

Although the financial statements do not disclose the cumulative cost of maintaining these collections, each of the items in the collections are catalogued, preserved, and cared for, and activities verifying their existence and assessing their condition are performed continuously.

Shipping Costs

Shipping costs are generally charged to customers and included in sales and cost of production in the accompanying statements of activities.

Fair Value

The established framework for measuring fair value provides a hierarchy that prioritizes the inputs to valuation techniques used to measure fair value. Fair value is the price the WMU would expect to receive to sell an asset or pay to transfer a liability in an orderly transaction with a market participant at the measurement date. The hierarchy gives the highest priority to unadjusted quoted prices in active markets for identical assets or liabilities (Level 1 measurements) and the lowest priority to unobservable inputs (Level 3 measurements). The three levels of the fair value hierarchy are described as follows:

Level 1 - Inputs to the valuation methodology are unadjusted quoted prices for identical assets or liabilities in active markets that the WMU has the ability to access.

Level 2 - Inputs to the valuation methodology include:

- · Ouoted prices for similar assets or liabilities in active markets.
- · Quoted prices for identical or similar assets or liabilities in inactive markets.
- · Inputs other than quoted prices that are observable for the asset or liability.
- · Inputs which are derived principally from or corroborated by observable market data by correlation or other means.

If the asset or liability has a specified (contractual) term, the Level 2 input must be observable for substantially the full term of the asset or liability.

Level 3 - Inputs to the valuation methodology are unobservable and significant to the fair value measurement.

The fair value measurement level within the fair value hierarchy is based on the lowest level of any input that is significant to the fair value measurement. Valuation techniques used maximize the use of observable inputs and minimize the use of unobservable inputs.

NOTE 2 - INVESTMENTS

Investments consisted of the following at September 30, 2012 and 2011:

	<u>Fair Value</u>	Cost	Unrealized Appreciation (Depreciation)
<u>September 30, 2012</u>			
Money market funds	\$ 128,802	\$ 128,802	\$ -
Common stocks	1,959,287	2,007,977	(48,690)
Mutual funds	7,427,642	6,805,650	621,992
	<u>\$ 9,515,731</u>	\$ 8,942,429	<u>\$ 573,302</u>
September 30, 2011			
Money market funds	\$ 116,240	\$ 116,240	\$ -
Common stocks	1,686,601	2,011,386	(324,785)
Mutual funds	6,617,542	6,724,965	(107,423)
	<u>\$ 8,420,383</u>	<u>\$ 8,852,591</u>	<u>\$ (432,208)</u>

Investment income consisted of the following for the year ended September 30:

	2012	2011
Interest and dividends, net	\$ 104,907	\$ 71,748
Realized gain on sale of investments, net	253,722	95,075
Unrealized gain (loss) on investments, net	925,179	(484,646)
	\$ 1,283,808	\$ (317,823)

The following provides a description of restrictions placed on the net assets represented in the WMU's endowment funds, included in investments at September 30:

	<u>Type</u>	2012	2011
Permanently restricted	Ā	\$ 959,561	\$ 959,561
Temporarily restricted	C	132,550	18,264
		\$ 1.092.111	\$ 977.825

Type A restrictions are the portion of the donor-restricted endowment funds that is deemed to be permanently restricted by donor stipulation. Type C restrictions are the remaining portion of the WMU's endowment funds for which the donor-imposed purpose restrictions have been met but the amounts have yet to be expended. The WMU did not have board-designated endowment funds at September 30, 2012 or 2011

Changes in endowment net assets consisted of the following during the years ended September 30, 2012 and 2011:

changes in chack ment not assets consisted of the following during in	years ended septemoer so	, 2012 una 2011.
	Temporarily	Permanently
	Restricted	Restricted
Endowment net assets - September 30, 2010	\$ 65,558	\$ 959,561
Interest and dividends, net	8,540	-
Realized and unrealized losses, net	(37,183)	-
Appropriation of endowment assets for expenditure	(18,651)	<u>-</u>
Endowment net assets - September 30, 2011	18,264	959,561
Interest and dividends, net	11,922	_
Realized and unrealized gains, net	118,064	-
Appropriation of endowment assets for expenditure	(15,700)	-
Endowment net assets - September 30, 2012	\$ 132,550	\$ 959,561
NOTE 3 - PROPERTY AND EQUIPMENT		
Property and equipment consisted of the following at September 30:		
	2012	2011
Land	\$ 503,741	\$ 503,741
Buildings and improvements	7,033,365	7,033,365
Furniture and fixtures	1,655,626	1,655,626
Office equipment	2,032,181	1,983,758

NOTE 4 - NOTE PAYABLE

Less accumulated depreciation

The WMU has a line of credit agreement with a bank, which provides for borrowings at the bank's prime rate, with a floor of 4.00% (4.00% at September 30, 2012 and 2011). The line of credit allows for borrowings up to \$750,000 and expires in March 2013. The line of credit is secured by WMU investments and had no outstanding balance at September 30, 2012 or 2011.

11,224,913

8,898,683

\$ 2,326,230

11,176,490

8,711,463

\$ 2,465,027

NOTE 5 - TEMPORARILY AND PERMANENTLY RESTRICTED NET ASSETS

Temporarily and permanently restricted net assets were available for the following purposes at September 30:

	2012	2011
Temporarily restricted		
Purpose restrictions		
Missions	<u>\$ 1,896,785</u>	<u>\$ 1,550,423</u>
Permanently restricted		
Endowments - missions education	<u>\$ 959,561</u>	<u>\$ 959,561</u>

NOTE 6 - FAIR VALUES

The following is a description of the valuation methodologies used for assets measured at fair value. There have been no changes in the methodologies used during the years ended September 30, 2012 and 2011.

- · Money Market: Valued at amortized cost which approximates fair value.
- · Common Stocks and Mutual Funds: Valued at the net asset value of shares held at year end.

The preceding methods described may produce a fair value calculation that may not be indicative of net realizable value or reflective of future fair values. Furthermore, although management believes its valuation methods are appropriate and consistent with other market participants, the use of different methodologies or assumptions to determine the fair value of certain financial instruments could result in a different fair value measurement at the reporting date.

The following table sets forth, by level within the fair value hierarchy, the WMU's investments as reported on the statement of financial position at fair value, as of September 30, 2012 and 2011. As required, assets are classified based on the lowest level of input that is significant to the fair value measurement.

Cartanilla 20 2012	<u>Fair Value</u>	Quoted Prices in Active Markets for Identical Assets (Level 1)	Significant Other Observable Inputs (Level 2)	Significant Unobservable Inputs (Level 3)
September 30, 2012 Cash equivalents - money markets	\$ 21,203	\$ 21,203	\$ -	\$ -
Money market funds Common stocks Mutual funds	128,802 1,959,287 <u>7,427,642</u> <u>\$ 9,536,934</u>	$ \begin{array}{r} 128,802 \\ 1,959,287 \\ \hline \phantom{00000000000000000000000000000000$	7,427,642 \$7,427,642	<u>-</u> <u>-</u> <u>\$</u> -
September 30, 2011 Cash equivalents - money markets	\$ 21,178	\$ 21,178	\$ -	\$ -
Money market funds Common stocks Mutual funds	116,240 1,686,601 _6,617,542 \$ 8,441,561	116,240 1,686,601 	6,617,542 \$ 6,617,542	- - - \$ -

NOTE 7 - RELATED PARTY TRANSACTIONS

The WMU formed the Woman's Missionary Union Foundation (the Foundation), an affiliate nonprofit organization, for the purpose of motivating and facilitating the making of gifts, donations, and benefactions for the advancement, promotion, and maintenance of the WMU and the various causes fostered, approved, endorsed, promoted, or officially sanctioned by the WMU, including, but not limited to, missions education, and for any other purpose within the scope of the Foundation. The Foundation also manages investments for several other organizations and may make grants to other organizations at its discretion

The WMU received grants from the Foundation totaling \$473,466 and \$404,500 during the years ended September 30, 2012 and 2011, respectively.

The WMU charges the Foundation \$1,500 per month for the use of shared facilities and personnel.

The WMU maintains funds with the Foundation which are invested in mutual funds. For its asset management services, the Foundation receives a fee of one percent of total assets under management. The WMU had investments under the Foundation's management totaling \$7,427,642 and \$6,617,542 at September 30, 2012 and 2011, respectively.

The WMU had a net payable to the Foundation totaling \$9,896 and \$10,358 as of September 30, 2012 and 2011, respectively.

NOTE 8 - RETIREMENT PLAN

The WMU participates in the Southern Baptist Protection Program Convention Annuity Plan (the Plan), which is a defined contribution 403(b) retirement plan under the Internal Revenue Code. Eligible employees may contribute a portion of their salaries on a tax deferred basis up to prescribed limits. Employee contributions are not required; however, voluntary contributions are allowed. The WMU matches between one percent and five percent of the voluntary contributions depending on years of service by the employee. WMU contributions to the plan totaled \$128,293 and \$121,281 during the years ended September 30, 2012 and 2011, respectively.

NOTE 9 - SUPPLEMENTAL DISCLOSURE OF CASH FLOW INFORMATION

Cash paid for interest totaled \$8,906 and \$8,703 during the years ended September 30, 2012 and 2011, respectively.

NOTE 10 - FUNCTIONAL EXPENSES

The expenses of the WMU, by function, are as follows for the years ended September 30:

	2012		2011			
	Program Services	Supportin Activities	_	Program Services	Supporting Activities	Total
Cost of production						
Periodicals	\$1,465,082	\$ -	\$1,465,082	\$1,718,432	\$ -	\$1,718,432
Products and literature	885,574		885,574	950,658		950,658
	2,350,656	-	2,350,656	2,669,090	-	2,669,090
Payroll and related expense						
Salaries	2,407,573	1,085,207	3,492,780	2,401,445	1,049,403	3,450,848
Retirement and other benefits	311,735	140,513	452,248	296,873	129,730	426,603
Employee health benefits	260,925	117,611	378,536	263,121	114,981	378,102
	2,980,233	1,343,331	4,323,564	2,961,439	1,294,114	4,255,553
Contributions, grants, and scholarship	s 277,116	-	277,116	306,259	-	306,259
Other costs						
Promotion and public relations	183,129	82,545	265,674	194,274	84,895	279,169
Depreciation	129,051	58,169	187,220	117,059	51,153	168,212
Building operations and maintenan	ce 316,658	142,732	459,390	277,048	121,066	398,114
Office expense	195,046	87,917	282,963	190,196	83,113	273,309
Meetings	63,765	28,742	92,507	63,232	27,632	90,864
Travel	37,055	16,703	53,758	33,627	14,694	48,321
Conferences	54,929	-	54,929	742,791	-	742,791
Projects	25,115	-	25,115	25,741	-	25,741
Furniture, fixtures, and equipment	23,031	10,381	33,412	11,649	5,091	16,740
	1,027,779	427,189	1,454,968	1,655,617	387,644	2,043,261
	<u>\$6,635,784</u>	<u>\$1,770,520</u>	<u>\$8,406,304</u>	<u>\$7,592,405</u>	<u>\$1,681,758</u>	\$9,274,163

INDEPENDENT AUDITORS' REPORT

To the Finance Committee

Woman's Missionary Union, Auxiliary to Southern Baptist Convention Birmingham, Alabama

We have audited the accompanying statements of financial position of the Woman's Missionary Union, Auxiliary to Southern Baptist Convention as of September 30, 2012 and 2011, and the related statements of activities and cash flows for the years then ended. These financial statements are the responsibility of the Organization's management. Our responsibility is to express an opinion on these financial statements based on our audits.

We conducted our audits in accordance with auditing standards generally accepted in the United States of America. Those standards require that we plan and perform the audit to obtain reasonable assurance about whether the financial statements are free of material misstatement. An audit includes examining, on a test basis, evidence supporting the amounts and disclosures in the financial statements. An audit also includes assessing the accounting principles used and significant estimates made by management, as well as evaluating the overall financial statement presentation. We believe that our audits provide a reasonable basis for our opinion.

In our opinion, the financial statements referred to above present fairly, in all material respects, the financial position of the Woman's Missionary Union, Auxiliary to Southern Baptist Convention as of September 30, 2012 and 2011, and the changes in its net assets and its cash flows for the years then ended in conformity with accounting principles generally accepted in the United States of America.

Barfield, Murphy, Shank & Smith, P.C. Birmingham, Alabama December 14, 2012

Officers, Directors, Trustees, and Committees

CONVENTION OFFICERS

Elected June 11-12, 2013

т.		
Pres		
1 6	N U	ш.

Fred Luter, Jr	2515 Franklin Ave., New Orleans, LA 70117
	First Vice President
Bart Barber	
	Second Vice President
Jared Moore	10680 Kentucky Hwy., Hustonville, KY 40437
	Recording Secretary
John L. Yeats	
	Registration Secretary
Jim Wells	
	Treasurer

Frank S. Page.......901 Commerce St., Nashville, TN 37203

FACILITATING MINISTRIES

EXECUTIVE COMMITTEE

901 Commerce Street

Nashville, Tennessee 37203

Frank S. Page, President and Chief Executive Officer Ernest L. Easley, Chairman

Ex-Officio Members

Convention President: Fred Luter, Jr., 2515 Franklin Ave., New Orleans, LA 70117

Recording Secretary: John L. Yeats, 400 East High St., Jefferson City, MO 65101

WMU President: *Debby Akerman, 704 Two Rivers Ct., Myrtle Beach, SC 29579

State Members Term Expiring 2014

Alabama: *D. Wayne Myrick, 700 Montgomery Hwy., Ste. 156, Vestavia 35216

R. Ron Madison, 228 Mt. Zion Rd., Huntsville 35806

Alaska: Bruce V. Rowell, P. O. Box 2689, Palmer 99645

Arkansas: Andy Wilson, 5209 Bryant Pl., Springdale 72764

David R. Mitchell, 362 Crestwood, Monticello 71655

<u>California</u>: Milton F. Steck, 580 Wellington Way, Vacaville 95688

<u>Florida</u>: Stephen N. Rummage, 2102 Bell Shoals Rd., Brandon 33511

<u>Georgia</u>: Ernest L. Easley, 774 Roswell St., Marietta 30060

*Barry P. Ladd, Sr., 3938 Cato Rd., Gainesville 30507-8527

Kentucky: Robert D. (Dan) Summerlin, 245 Peppers Mill Dr., Paducah 42001

<u>Louisiana</u>: Tommy G. Middleton, 6421 Cross Gate Dr., Baton Rouge 70817

<u>Mississippi</u>: David E. Hamilton, 1766 Hwy. 342, Pontotoc 38863

North Carolina: *Terry H. Montgomery, 3435 Providence Plantation Ln., Charlotte 28270

South Carolina: *Robert W. (Bob) Neely, 100 Kirkwood Pl., Spartanburg 29306

<u>Tennessee</u>: Jamie L. Work, 565 Grand Dr., NE, Cleveland 37312

<u>Texas</u>: Chris S. Osborne, 1991 FM 158, College Station 77845

*Becky S. Illingworth, 316 E. Church St., Royse City 75189

<u>Utah-Idaho</u>: Gary O. McKean, 2456 N. Cheryle Way, Layton, UT 84040

<u>Virginia</u>: Rodney F. Autry, 8903 Hazel Dr., Manassas 20110

Term Expiring 2015

Alabama: Steven W. Loggins, 3396 Mt. Olive Rd., Mountain Olive 35117

Arizona: *Tim W. Brasher, 11858 E. Gold Dust Ave., Scottsdale 85259

Arkansas: *Jay F. Shell, 2400 North Heights Ave., Batesville 72501

<u>California</u>: *Pat Pavlian 7582 Canyon Oak Dr., Highland 92346

Roger L. Spradlin, 4800 Fruitvale Ave., Bakersfield 93303

Florida: *James A. Ray, 1735 Ashton Abbey Rd., Clearwater 33755

Georgia: *William V. (Bill) Prince, 3685 Hwy. 138, Covington 30014

<u>Hawaii</u>: Christopher D. (Chris) Metcalf, 3223 Elua St., Lihue 96766

Kentucky: Bill D. Whittaker, 105 Terrace Manor, Glasgow 42141

<u>Louisiana</u>: Eddie DeHondt, 7625 Millicent Way, Shreveport 71105

Missouri: *Lovina K. Rush, 7580 SE King Rd., Holt 64048

New Mexico: *David W. King, 1251 State Rd. 344, Stanley 87056

North Carolina: Ryan A. Pack, 312 5th Ave. W., Hendersonville 28739

Oklahoma: M. Kent Choate, 708 W. 37th St., Sand Springs 74063

L. Douglas (Doug) Passmore, 3302 SE Lee Blvd., Lawton 73501

<u>Pa-So Jersey</u>: *Procopio U. DeLeon, 6 Grant Dr., Laurel Springs 08021

South Carolina: J. Paul Fleming, 211 Narrow Way, Travelers Rest 29690

<u>Tennessee</u>: *David C. Perdue, P. O. Box 17723, Memphis 38187-0723

<u>Texas</u>: David Dykes, 1607 Troup Hwy., Tyler 75701

*Carol A. Yarber, 12460 FM 59, Athens 75751

Term Expiring 2016

- Alabama: *James W. (Jim) Averett, 3565 Shandwick Pl., Birmingham 35242
- <u>District of Columbia</u>: Bradford M. (Brad) Wheeler, 514 Capitol St., NE, Washington 20003
- Florida: Tom Biles, 4523 Pinehollow Dr., Tampa 33624
 - *Ted I. Haney, 735 Driftwood Dr., Lynn Haven 32444
- Georgia Kenneth W. (Ken) Alford, 1001 Williamsburg, Dr., Valdosta 31602
- Kentucky: John E. Smith, P. O. Box 175, Munfordville 42765
- <u>Louisiana</u>: *Edward J. (Eddie) Dease III, 73153 Military Rd., Covington 70435
- Maryland-Delaware: David A. Hall, 3920 Deer Park Ct., Havre de Grace, MD 21078
- Michigan: Robert O. (Rob) Freshour, 3032 Old Orchard Dr., Brighton 48114
- Mississippi: *Bobby L. Kirk, 32 Bobby Kirk Rd., Doddsville 38736
- Missouri: John H. Moore, 150 South Dr., Branson 65616
- Nevada: John Mark Simmons, 615 College Dr., Henderson 89002
- North Carolina: Stanley J. Welch, Sr., P. O. Box 16433, Asheville 28816
- Northwest: Ralph (Dale) Jenkins, 12322 W. Sunset Hwy., Airway Heights, WA 99001
- Ohio: *Charles R. Chambers, 2230 Maryann Pl., Toledo 43614
- Oklahoma: Shane B. Hall, 1417 NE Independence Ave., Lawton 73507
- South Carolina: Robert A. (Alan) Quigley, 112 Centepede Ct., Greenwood 29649
- <u>Tennessee</u>: *Phil Harper, 724 SE Broad St., Murfreesboro 37130
- <u>Virginia</u>: *G. Harris Warner, Jr., 605 Algoma Rd., Callaway 24067
- Wyoming: Bedford F. (Buddy) Hanson, 185 Indian Paintbrush St., Casper 82604

Term Expiring 2017

- Alabama: *Benjamin F. Kelley, Jr., 681 Towne Lake Dr., Montgomery 36117
- Colorado: Michael W. (Mike) Routt, 8465 Cow Palace Rd., Peyton 80831
- <u>Florida</u>: Tim D. Maynard, 501 SR 13, Jacksonville 32259
- Georgia: Wayne Robertson, 1125 North Lakeshore Dr., Valdosta 31605
- Illinois: Charles W. Boling, 1704 Julianne Dr., Marion 62959
 - *Wilma J. Booth, 556 N. Melrose Ave., Elgin 60123
- Indiana: *Frank Kovaleski, 828 Dresser Dr., Anderson 46011
- <u>Kansas-Nebraska</u>: Timothy A. (Tim) Ohls, 2117 N. Rutgers, Wichita 67212
- <u>Kentucky</u>: *Arnaldo (Tino) Soto-Cuevas, P. O. Box 1604, London 40743
- Mississippi: *William E. (Eddie) Kinchen, 2 Crane Park, Jackson 39216
- Missouri: Jeff L. Paul, P. O. Box 195, Archie 64725
- New England: Mark H. Ballard, 104 Kocher Dr., Ste. 2, Bennington, VT 05201
- New York: Dale R. Suel, 100 Willow Ridge Dr., Amherst 14228
- North Carolina: Bryan (Scott) Davis, 210 Pitts School Rd., NW, Concord 28027
 - *Jeffrey B. (Jeff) Watson, 50 Cemetery St., Winston-Salem 27101
- Oklahoma: *Michael L. (Mike) Scifres, Rt. 2, Box 2070-14, Checotah 74426
- Tennessee: Tony L. Crisp, P. O. Box 1521, Athens 37371
 - Danny S. Sinquefield, 3755 N. Germantown Rd., Bartlett 38133
- <u>Texas</u>: Michael L. (Mike) Lawson, 1511 Crescent Dr., Sherman 75092
- <u>Virginia</u>: Phillip Herring, 312 Kempsville Rd., Norfolk 23320
- West Virginia: *Robert E. (Rob) Stennett, 1031 Marina Dr., Hurricane 25526

^{*} Indicates non-church/denomination-related vocation

GUIDESTONE FINANCIAL RESOURCES

2401 Cedar Springs Road Dallas, Texas 75201-1498 O. S. Hawkins, President J. Timothy (Tim) Wilkes, Chairman

Ex-Officio Member

Convention President: Fred Luter, Jr., 2515 Franklin Ave., New Orleans, LA 70117

State Members Term Expiring 2014

Alabama: *J. Timothy (Tim) Wilkes, 1809 Timberly Rd., E, Mobile 36609-2622

Arkansas: *William H. (Buddy) Sutton, 7 Crestmont Dr., Little Rock 72227-2232

Georgia: James N. (Jim) N. Law, 1946 Tripp Rd., Woodstock 30188-2337

Maryland-Delaware: Randall T. Blackmon, 108 Teal Ln., Cambridge, MD 21613-3613

Missouri: Peter G. (Pete) Livingston, 1021 Martin Way, Jefferson City 65109-3336

Nevada: Michael L. Rochelle, 5444 Painted Gorge Dr., Las Vegas 89149-4673

New York: *Roger D. Phillips, 10 Orangewood Dr., Liverpool 13090-2458

Oklahoma: *Thomas G. (Tom) G. Evans, P. O. Box 3407, Enid 73702-3407

South Carolina: *M. O'Neal Miller, Jr.334 24th Ave., S., Myrtle Beach 29577-4710

<u>Tennessee</u>: *David B. McMillan, P. O. Box 7540, Kingsport 37664-7540

Term Expiring 2015

Alabama: Rick L. Lance, P. O. Box 11870, Montgomery 36111-0870

Arizona: Danny H. (Dan) Coker, Sr., 4751 W. Topeka Dr., Glendale 85308-4880

Florida: Kenneth C. (Ken) Whitten, P. O. Box 44, Lutz 33548-0044

Indiana: *Thomas A. (Tom) Seel, 2013 Beckin Dr., Floyds Knobs 47119-8815

<u>Kansas-Nebraska</u>: *Terry A. Kilgore, 1900 Calhoun, Liberal, KS 67901-2121

Kentucky: Robert S. (Rob) Gibson, 1218 Nightingale Ln., Goshen 40026-9519

Louisiana: *John D. Cameron, 739 Forty Oaks Farm Rd., West Monroe 71291-9467

Mississippi: *Joseph D. (Jody) Fail, P. O. Box 925, Bay Springs 39422-0925

Oklahoma: *David W. Morley, 2424 Kelly Rd., Enid 73703-1505

South Carolina: Michael S. Hamlet, 8740 Asheville Hwy., Spartanburg 29316-4608

<u>Texas</u>: *E. Scott Turner, 6097 Westchester Ln., Frisco 75034-5784

<u>Virginia</u>: *Kenneth C. (Ken) Price, 14436 Overlook Ridge Ln., Beaverdam 23015-1787

Term Expiring 2016

<u>California</u>: Rob L. Zinn, 28355 Baseline St., Highland 92346-5008

Colorado: Robert L. (Bob) Bender, 10915 Black Forest Rd, Colorado Springs 80908-3935

<u>District of Columbia</u>: *J. Sebastian Traeger, 206 6th St., SE, Washington 20003-1286

Illinois: Donald L. Sharp, 8201 S. East End Ave., Chicago 60617-1739

Louisiana: *J. Dudley May, 819 Woodstone Dr., Baton Rouge 70808-5167

Mississippi: Barry C. Corbett, P. O. Box 776, Kosciusko 39090-0776

North Carolina: *John R. Morris, P. O. Box 188, Blowing Rock 28605-0188

Northwest: *Steven D. (Steve) Bryant, 888 W. Evergreen Ave., Redmond, OR 97756-2210

Tennessee: *Robert L. (Bob) Sorrell, 7831 Woodlark Cv., Cordova 38016-5088

<u>Texas:</u> *M. Douglas (Doug)Adkins, 1601 Elm St., Ste. 3000, Dallas 75201-4761

<u>Virginia</u>: F. Donald (Don) Davidson, 2932 King St., Alexandria 22302-3512

Term Expiring 2017

Arkansas: J. Wesley (Wes) George, 3364 W. Pleasant Grove Rd., 72758-8266

<u>Florida</u>: C. Darren Gaddis, 5095 SE 39th Loop, Ocala 34480-0636

Georgia: G. Bryant Wright, Jr., 955 Johnson Ferry Rd, Marietta 30068-4230

<u>Kentucky</u>: J. Wesley Noss, 120 Locust Grove Ln., Versailles 40383-8807

Michigan: *James W. (Jim) Hixson, 14476 Center Rd., Bath 48808-8736

Missouri: Gerald R. Davidson, 2919 W. Springview Dr., Imperial 63052-1445

New Mexico: *Kirk R. Hudson, 6120 Caminito Ct., NE, Albuquerque 87111-1136

North Carolina: *Jack M. Stancil, 1405 Rock Dam Ct., Raleigh 27615-5467

Ohio: *Ronald E. (Ron) Brown, 7414 Palmyra Rd., SW, Warren 44481-9245

Pa-So Jersey: William R. (Bill) Dunning, 123 Carriage Dr., Pittsburg, PA 15237-2010

West Virginia: *Shadd G. Kennedy, 5305 Koontz Dr., Cross Lanes 25313-1015

^{*} Indicates non-church/denomination-related vocation

WORLD MISSION MINISTRIES

INTERNATIONAL MISSION BOARD

P.O. Box 6767

Richmond, Virginia 23230 Thomas D. (Tom) Elliff, President

Thomas D. (Tom) Elliff, President David F. Uth, Chairman

Ex-Officio Member

Convention President: Fred Luter, Jr., 2515 Franklin Ave., New Orleans, LA 70117

State Members Term Expiring 2014

Alabama: Raymond (Ray) Jones, 1231 Fortner St., Dothan 36301

Arkansas: Matthew S. (Matt) Pearson, 200 W. Main, El Dorado 71730

<u>California</u>: Alan J. Thompson, 3204 Jemez Dr., San Diego 92117

Florida: *Waylon B. Moore, 906 W. Candlewood Ave., Tampa 33603

Georgia: *June M. Coleman, 3441 Pheasant Ct., Decatur 30034

Gene M. Williams, P. O. Box 2310, Covington 30015

<u>Kentucky</u>: Paul Strahan, P. O. Box 904, Owensboro 42303

Mississippi: *A. Keith Heartsill, 8273 Eagle Pointe Dr., Meridian 39305

Nevada: *Kathleen R. (Kathy) Kelley, 3221 S. Heritage Way, Las Vegas 89121

New England: Jesse R. Smith, 20 Sherman St., Rochester, NH 03839

New Mexico: Ronald (Maurice) Hollingsworth, 106 S. Miranda St., Las Cruces 88005

North Carolina: Robert H. Jackson, 705 Ostwalt Amity Rd., Troutman 28166

Ohio: Willis C. (Will) Pollard, 5897 Northcliff Blvd., Dublin 43016

Oklahoma: Andrew D. Finch, 414 Silver Fox Ct., Blanchard 73010

South Carolina: *Henry L. Holland, 2630 Goldeneye Rdg., Sumter 29150

Tennessee: *Brenda M. Jicka, 1003 Richards Tr., Orlinda 37141

<u>Texas</u>: Nathan Lino, 18000 West Lake Houston Pkwy., Humble 77346

Nathan Lorick, 4405 Thorp Ln., Fort Worth 76244

Jimmy D. Pritchard, P. O. Box 97, Forney 75126 *John B. Ross 3452 Sam Page Rd., Longview 75605

Robert M. (Mike) Simmons, 1721 Ashemore Ct., Midlothian 76065

Term Expiring 2015

Alabama: F. Max Croft, 3398 Lakeshore Dr., Scottsboro 35769

Jay L. Wolf, 3049 Highfield Dr., Montgomery 36111

Alaska: *William C. (Bill) Milewski, 36395 Pingo St., Soldotna 99669

Arkansas: *Don McDonald, 4810 Bowers Loop, Hackett 72937

Stuart Bell, 3605 SW Riverwood Pl., Bentonville 72712

<u>California</u>: Kristen K. White, 9770 Winterberry Dr., Riverside 92503

R. Blake Withers, 28355 East Baseline, Highland 92345

<u>District of Columbia</u>: Andrew F. (Andy) Johnson, 525 A Street, NE, Washington, DC 20002

Florida: *Debora D. (Debbie) Brunson, 7623 Hollyridge Rd., Jacksonville 32256

Georgia: *Martha H. Wilson, P. O. Box 626, Millen 30442

*Jana T. Brown, 415 Lakeshore Cove, Fort Oglethorpe 30742

Kentucky: Hershael W. York, 212 Shelby St., Frankfurt 40601

Louisiana: James D. Rivers, 276 Old Hwy. 171, Lake Charles 70611

Maryland-Delaware: Tim L. Simpson, 24113 Log House Rd, Gaithersburg, MD 20882

Mississippi: Marvin (Rick) Dunbar, Jr., 104 Country Cove Ln., Madison 39110

Missouri: Robert G. (Gary) Barkley, 1509 Reed Ct., Excelsior Springs 64024

North Carolina: *Michael (Mike) Penry, 100 Marigold Pl., Garner 27529

Ruffin Snow, P. O. Box 40, Conover 28613

South Carolina: Claude Anthony (Tony) Smith, 123 Country Garden Ln., Anderson 29626

Tennessee: H. Dean Haun, 504 W. Main St., Morristown 37814

<u>Texas</u>: *Marshall D. Johnson, P. O. Box 497409, Garland 75049

James T. (Jay) Gross, 1855 Longmire Rd., Conroe 77304

<u>Virginia</u>: *Charlene D. Hahn, 309 Bridgeview Cir., Chesapeake 23322

Term Expiring 2016

- Alabama: *Kenneth J. Burnham, 44 Virginia Ave., South, Oxford 36203
 - Richard L. Richie, 4117 Highway 31 South, Decatur 35603
- Arizona: *Lucinda W. (Cindy) Snead, 323 W. Echo Ln., Phoenix 85021
- <u>Florida</u>: Richard A. Powell, 3750 Colonial Blvd., Fort Myers 33966
 - *H. Marvin Pittman, 665 S. Wilson Ave., Bartow 33830
- Georgia: Roger L. Henderson, 3203 Washington Rd., Augusta 30907
- Indiana: *Mary H. Fullhart, 2800 W. Memorial Dr., Lot 184, Muncie 47302
- <u>Kentucky</u>: *Susan M. Bryant, 1797 Pleasureville Rd., Pleasureville 40057
- Louisiana: *Jay S. Collins, 1018 Spanish Moss Cir., Bossier 71111
- Mississippi: *Vickie H. Mascagni, 2 White Oak Pl., Clinton 39056
- Missouri: John M. Edie, 755 North Fallbrooke Terr., Springfield 65802
- New York: *Rodney A. Freeman, 43 Darren Dr., Basking Ridge, NJ 07920
- North Carolina: *Roberta N. (Bobbi) Ashford, 704 E. Morris Cir., Dunn 28334
- Oklahoma: *Cheryl L. Wright, 4 Mohican Dr., Shawnee 74801
- South Carolina: Tracy Mackall, 4717 Cross Anchor Rd., Enoree 29335
- <u>Tennessee</u>: Roger P. Freeman, 2207 Foxfire Rd., Clarksville 37043
- <u>Texas</u>: *Jaye B. Martin, 13222 Pebblebrook Dr., Houston 77079
 - Byron V. McWilliams, 3928 Hadden Dr., Odessa 79765
 - John M. Meador, 1000 W. Airport Fwy., Euless 76039
- <u>Virginia</u>: Ronald K. Wade, 7246 Otey Dr., Lanexa 23089
- West Virginia: Seth N. Polk, 102 Knollwood Dr., Cross Lanes 25313

Term Expiring 2017

- Colorado: Rick L. Lewis, 8239 W. Phillips Ave., Littleton 80128
- Florida: David F. Uth, 3000 South John Young Pkwy., Orlando 32805
- Georgia: J. Allen Hill, 1208 Wheatley Dr., Lilburn 30047
- <u>Hawaii</u>: Blane A. DeLoach, 2361 Amoomoo St., Pearl City 96782
- Illinois: *Sheila K. Satterthwaite, 87 Sugar Mill Rd., Troy 62294
- <u>Kansas-Nebraska</u>: Sandra E. (Sandie) Anderson, 908 Allison Ave., Manhattan, KS 66502
- Kentucky: Charlie W. Davis, 3400 Summerfield Dr., Louisville 40220
- <u>Louisiana</u>: Dawson L. Bailey, 722 Philadelphia Rd., Deville 71328
- Michigan: *Karen A. Villalpando, 12453 Burtley Dr., Sterling Heights 48313
- Missouri: Matt Taylor, 424 E. Fremont Rd., Lebanon 65536
- North Carolina: Jeffrey A. (Jeff) Long, 2270 Lowell Bethesda Rd., Gastonia 28056
- Northwest: *Audrey L. Smith, P. O. Box 811, Ione, WA 99139
- Oklahoma: Doyle R. Pryor, 724 Countrywood Way, Sapulpa 74066
- Pa-So Jersey: *Nancy J. Patrick, 134 Stirrup Ln., Harrisburg, PA 17112
- <u>Tennessee</u>: Scott C. Harris, 1460 Crimson Clover Ct., Brentwood 37027
 - David B. Miller, 126 Mariva St., Waynesboro 38485
- <u>Texas</u>: John B. Mann, 5207 E. Highway 199, Springtown 76082
 - *Geronimo M. Disla, P. O. Box 210702, Bedford 76095
- <u>Utah-Idaho</u>: *Connie E. Ward, 5115 S. Locust Grove Rd., Meridian, ID 83642
- <u>Virginia</u>: Ken R. McLemore, 406 Terry Ct., Hampton 23666

^{*} Indicates non-church/denomination-related vocation

NORTH AMERICAN MISSION BOARD

4200 North Point Parkway Alpharetta, Georgia 30022-4176 Kevin Ezell, President Douglas K. Dieterly, Chairman

Ex-Officio Member

Convention President: Fred Luter, Jr., 2515 Franklin Ave., New Orleans, LA 70117

State Members Term Expiring 2014

<u>Alabama</u>: Rickey E. (Ric) Camp, 7789 Gadsden Hwy., Trussville 35173

Charles M. (Danny) Wood, 2017 Columbiana Rd., Birmingham 35216

Alaska: Corey L. McGee, P. O. Box 7496, Nikiski 99635

Arkansas: Tad D. Thompson, 760 South Lincoln St., Siloam Springs 72761

<u>Florida</u>: Stephen E. (Spike) Hogan, 4420 Hodges Blvd., Jacksonville 32224

Louisiana: Lane R. Moore, 5875 W. 70th St., Shreveport 71129

Maryland-Delaware: Ryan Preston Palmer, 30 E. North Ave., Baltimore, MD 21202

<u>Mississippi</u>: *Rebecca L. Williams, 157 Beaufort Cir., Madison 39110

Keith D. Warden, 125 Twisted Oak Dr., Picayune 39466

New England: *Charlotte R. Gurney, 426 New Boston Rd., Candia, NH 03034

North Carolina: *Cynthia E. (Cindy) Bush, 647 North Main St., Wake Forest 27587

Northwest: Wesley R. Eader, Sr., P. O. Box 92, Kalama, WA 98625

<u>Texas</u>: William S. (Scott) Moody, 109 Inwood, Silsbee 77656

David Self, 7401 Katy Fwy., Houston 77024 Raymond L. Edge, 1201 Water St., P. O. Box 633, Bastrop 78602

*David R. Kehrer, 805 Thistle Mound Cv., Round Rock 78665

Term Expiring 2015

Alabama: Larry E. Gipson, 300 3rd Ave. East, Oneonta 35121

Arkansas: Ronald L. (Ronnie) Toon, 1510 Chadwick Dr., Batesville 72501

Florida: *Richard T. (Rick) Wyatt, 925 Daphne Dr., Brandon 33510

Indiana: *Douglas K. (Doug) Dieterly, 66788 Millet Rd., Lakeville 46536

<u>Kansas-Nebraska</u>: Steven D. (Steve) Holdaway, 13904 S. 36th St., Bellevue, NE 68123 Kentucky: M. Jason Pettus, 1805 Westen St., Bowling Green 42104

*David A. Parks, 300 Branwood Ln., Nicholasville 40356

Missouri: *John P. Wenberg, 6 Brookington Ct., Bridgeton 63044

New Mexico: *Carroll E. Vaughn, 1 CR 5150, Bloomfield 87413

North Carolina: James S. (Bud) Parrish, 616 West Willowbrook Dr., Burlington 27215

Ohio: Steven G. (Steve) Mayes, 1080 Cleveland Ave., Amherst 44001

Oklahoma: *Patrick L. (Pat) Adams, 1664 Saratoga Way, Edmond 73003

West Virginia: Gregory A. (Greg) Varndell, 215 Fairlawn Dr., Parkersburg 26101

Term Expiring 2016

<u>California</u>: William M. (Bill) Logan, 1201 N. China Lake Blvd., Ridgecrest 93555

<u>District of Columbia</u>: *Elaine F. O. Hall, 2353 Iverson St., Temple Hills, MD 20748

Georgia: *Michael B. Edwards, 302 Silverleaf Ln., Dallas 30157

Jimmy L. (Jay) Watkins, 4391 Rockyford Rd., Valdosta 31601

*Ferrel K. Wiley, 7004 Daniel Ct., Upatoi, 31829

Illinois: Robert E. (Bob) Dickerson, 401 W. Union St., Marion 62959

Louisiana: *Sandra M. (Sissy) Franks, 200 Morris Sasser Rd., Deville 71328

Michigan: David Washington, Jr., 8775 Ronda Dr., Canton 48187

Nevada: Barry K. Anderson, 270 N. Valle Verde Dr., Henderson 89074

North Carolina: *Bruce L. Franklin, 349 Oak St., Henderson 27536

<u>Tennessee</u>: Chuck Herring, 830 N. Byhalia Rd., Collierville 38017

Larry D. Robertson, 2001 Madison St., Clarksville 37043

<u>Virginia</u>: Joey T. Anthony, 2555 Midway Rd., Phenix 23959

*Gary M. Jenkins, Sr., 2820 Red Lane Rd., Powhatan 23139

Term Expiring 2017

Arizona: William L. (Billy) VanCamp, Jr., P. O. Box 430. Oueen Creek 85142

Colorado: William G. (Bill) Ingram, 13231 East Mississippi Ave., Aurora 80012

<u>Florida</u>: Daniel W. (Danny) deArmas, 3000 S. John Young Pkwy., Orlando 32805

<u>Hawaii</u>: Shane H. Sowers, 1217 Nehoa St., Honolulu 96822

Missouri: Brent L. Campbell, 100 Twin Rivers Ln., Wright City 63390

New York: Natalie White, 385 Sycamore St., Buffalo 14204

Oklahoma: William (Blake) Gideon, 1300 SE 33rd St., Edmond 73013

Pa-So Jersey: *Paula M. Cordray, 109 Idleworth Dr., Coraopolis, PA 15108

South Carolina: *Betty Jo (BJ) Bateman, 215 Lord Byron Ln., Travelers Rest 29690

Cleatus J. Blackmon, Jr., 103 Pearl Brook Ln., Taylors 29687

<u>Tennessee</u>: David D. Green, 220 Newcastle Dr., Greeneville 37745

<u>Texas</u>: Heath C. Peloquin, P. O. Box 1988, Grapevine 76099

*Mark J. Dyer, 7411 Primrose Dr., Irving 75063 <u>Utah-Idaho</u>: Danny L. (Dan) Walker, 12401 South 450 East, Bldg. G-2, Draper, UT 84020

^{*} Indicates non-church/denomination-related vocation

CHURCH ENRICHMENT MINISTRIES

LIFEWAY CHRISTIAN RESOURCES

One LifeWay Plaza Nashville, Tennessee 37234 Thom Rainer, President Adam Greenway, Chairman

Ex-Officio Member

Convention President: Fred Luter, Jr., 2515 Franklin Ave., New Orleans, LA 70117

State Members Term Expiring 2014

Alabama: N. Bruce Moseley, 605 Bel Air Blvd., Ste. 27, Mobile 36606

Arkansas: Mark Dance, 701 Polk St., Conway 72032

<u>Florida</u>: Jerry T. Webb, 234 15 St., Holly Hill 32117

Louisiana: *Barbara A. Nylin, 7326 Bonanza Pl., Greenwell Springs 70739

Mississippi: Gary A. Richardson, P. O. Box 1700, Oxford 38655

New Mexico: *Neta F. Gill, P. O. Box 167, Alto 88312

Ohio: Greg F. Jackson, 1077 Camden College Cnr., Camden 45311

Oklahoma: *Rick A. Geist, 2902 Eloise Cir., Seminole 74868

<u>Pa-So Jersey</u>: Fanny L. Grote, 2524 Rolo Ct., Mechanicsburg 17055

South Carolina: *George E. Goudelock, 108 Deerwood Dr., Hartsville 29550

<u>Tennessee</u>: *Dale Clayton, 5734 Pine Barren Dr., Morristown 37814

<u>Texas</u>: Kennith D. Carter, 3801 S. Loop 289, Lubbock 79423

*Michael A. Deahl, 8080 N. Central Expressway, Ste. 1380, Dallas 75206 David L. Lino, 21078 Williams Creek Dr., Porter 77365

R. Lynn Snider, 25823 Drybrook, Spring 77389 <u>Utah-Idaho</u>: Travis Best, 911 Linfield Pl., Caldwell, ID 83605

Term Expiring 2015

<u>Arizona</u>: *Lorie Honeycutt, 21410 E. County 9th St., Wellton 85356

Arkansas: *Wayne G. Story, 2771 N. Old Wire Rd., Fayetteville 72703

<u>Illinois</u>: *Judy Taylor, 217 W. Poplar St., Harrisburg 62946

Indiana: Steven M. McNeil, 900 N. High School Rd., Indianapolis 46214 <u>Kansas-Nebraska</u>: *Carol L. Smith, 4200 Sandpiper Ln., Great Bend, KS 67530

<u>Kentucky</u>: Adam W. Greenway, SBTS Box 1959, 2825 Lexington Rd., Louisville 40280

<u>Louisiana</u>: Harry Forester, 9265 Dashwood Dr., Shreveport 71118

Michigan: *Sharon B. Williams, 1401 Brougham Ct., South Lyon 48178

Nevada: Mike B. Farris, P. O. Box 1711, Tonopah 89049

North Carolina: Simeon (Lee) Childs, 330 Natalie Dr., Raleigh 27603

<u>Texas:</u> Michael J. (Mike) Stevens, 7100 Brodie Ln., Austin 78745

West Virginia: Jennie L. Harbour, 209 East Dr., Princeton 24740

Term Expiring 2016

<u>Alabama</u>: Charles C. (Craig) Carlisle, 800 West Grand Ave., Rainbow City 35906

<u>California</u>: Kent Dacus, 8432 Magnolia Ave., Riverside 92504

<u>District of Columbia</u>: *John C. Hardin, 4814 22nd Rd., North, Arlington, VA 22207

Georgia: Terry L. Braswell, Sr., 4285 Old Douglasville Rd., Lithia Springs 30122

<u>Hawaii</u>: Michael J. Inouye, 120 Aahi Pl., Kaunakakai 96748

Maryland-Delaware: Robert M. (Bob) Simpson, 10255 Old Columbia Rd., Columbia, MD 21046

Missouri: *Jay D. Swope, 620 N. Ritter Ave., Nixa 65714

New England: Kathleen A. (Kathy) Todd, 19 Bodwell St., Brunswick, ME 04011

New York: Kenneth A. Bledsoe, 495 Line Rd., Aberdeen, NJ 07747

North Carolina: *Jesse W. Messer, 12 Country Mountain Rd., Asheville 28803

Northwest: Mildred A. (Millie) Burkett, 1006 NE 123rd Ave., Vancouver, WA 98683

<u>Tennessee</u>: *Jeanne Davis, P. O. Box 3128, Brentwood 37024

<u>Texas</u>: Johnny F. Dickerson, P. O. Box 2255, Mansfield 76063

<u>Virginia</u>: Michael J. (Mike) Osborne, 1720 Jefferson Davis Hwy., Colonial Heights 23834

Term Expiring 2017

- <u>Alabama</u>: *Trudy Beth Guffin, 4104 Paxton Pl., Birmingham 35242
- Alaska: Peter J. MacMaster, P. O. Box 452, Healy 99743
- Colorado: *Charles E. Green, 2630 Beech Ct., Grand Junction 81506
- Florida: Robert D. (Bob) Greene, 2011 Saddlebrook Dr., Pensacola 32526 James A. Wells, P. O. Box 129, Eustis 32727
- Georgia: Paul R. Baxter, P. O. Box 1127,
- LaGrange 30240
 - *Wayne C. Morgan, 1137 Woodlawn Rd., Mansfield 30055
- Kentucky: Timothy D. Turner, 4300 Nicholasville Rd., Lexington 40515

- Mississippi: *D. Weldon Aultman, 45 Sunset Dr., Indianola 38751
- Missouri: Darron L. Edwards, Sr., 5600 East 112th Terr., Kansas City 64134
- North Carolina: David H. Horner, 6339 Glenwood Ave., Raleigh 27612
- Oklahoma: *Christopher (Blake) Lindley, 917 Oakbrook Dr., Norman 73072
- South Carolina: Jerry C. White, 5670 Chesnee Hwy., Chesnee 29323
- <u>Tennessee</u>: *Joseph A. (Alan) Hayes, P. O. Box 336, Mount Juliet 37121
- <u>Virginia</u>: *Robert A. Pryor, Sr., 801 Alger Ct., Virginia Beach 23454
- * Indicates non-church/denomination-related vocation

INSTITUTIONS

THE SOUTHERN BAPTIST THEOLOGICAL SEMINARY

2825 Lexington Road Louisville, Kentucky 40280 R. Albert Mohler, Jr., President E. Todd Fisher, Chairman

State Members Term Expiring 2014

Florida: James B. (Jim) Henry, 8933 Charleston Park, Orlando 32819

Georgia: Paul E. Garrison, 316 Sherwood St., Toccoa 30577

Louisiana: David E. Hankins, P. O. Box 311, Alexandria 71309

Maryland-Delaware: John W. Manry, 1448 North Bend Rd., Jarrettsville 21084

<u>Missouri</u>: David C. Sheppard, 529 Timberidge Dr., St. Peters 63376

South Carolina: James W. (Skip) Owens, 1461 Arrowind Ter., Charleston 29414

Tennessee: *Chad P. Wilson, 103 Greencastle Dr., Jackson 38305

<u>Virginia</u>: Billy F. Ross, 15100 Lee Hwy., Centreville 20120

Term Expiring 2015

<u>District of Columbia</u>: Matt Schmucker, 525 A St., N.E., Washington 20002

Kentucky: William H. (Bill) Haynes, 120 Losey St., Somerset 42503

Louisiana: *Julie C. Emerson, 203 Kilbourne Cir., Carencro 70520

Mississippi: John A. Temple, 574 Natures Way, Meridian 39305

North Carolina: T. Scott Eanes, 184 Dellinger Dr., Statesville 28625

Ohio: Danny L. Lambert, 873 Thirlwall Ct., Westerville 43081

Term Expiring 2016

<u>Alabama</u>: Edwin J. Hayes, 729 Saundra Lane NE, Cullman 35055

<u>California</u>: John A. Montgomery, 7058 Pleasant View Ln., Highland 92346

Georgia: Philip W. West, 4169 Quail Run Cir., Valdosta 31602

Illinois: *Nina J. Wilson, 1304 Radcliffe Ct., Rockford 61108

Mississippi: *Philip Gunn, 101 Pinehaven Cv., Clinton 39056

North Carolina: Steve D. Gouge, P. O. Box 627, Wilkesboro 28697

Oklahoma: E. Todd Fisher, 1451 East 45th St., Shawnee 74804 South Carolina: L. Perrin Powell, Jr., 509 Onslow Ct., Boiling Springs 29316

<u>Texas</u>: *Paul B. Taylor, 2507 Alvin St., Orange

<u>Virginia</u>: Brian D. Autry, 5901 Fox Club Ln., Midlothian 23112

Term Expiring 2017

<u>Arizona</u>: *Archie Stephens, 15596 West Flower Ct., Goodyear 85395

Arkansas: Schanon D. Caudle, 1516 N. 11th, Van Buren 72956

Nick Floyd, 3484 W. Wedington Dr., Fayetteville 72704

California: Alfred M. (Merril) Smoak, Jr., P. O. Box 2168, Livermore 94551-2168

<u>Florida</u>: Randall B. (Randy) Kuhn, 835 S. Berthe Ave., Panama City 32404

<u>Kentucky</u>: Elizabeth H. (Ellie) Coursey, 2731 US 60 East, Henderson 42420

Oklahoma *Scott Pruitt, 7712 South 3rd Pl., Broken Arrow 74011

<u>Tennessee</u>: *J. Michael (Mike) King, 2431 Columbine Tr., Chattanooga 37421

<u>Texas</u>: Joseph M. (Mike) Mericle, 10500 Jollyville Rd., Austin 78759

Term Expiring 2018

Alabama: John C. Thweatt, 2309 2nd Ave. N, Pell City 35125

<u>Indiana</u>: James L. Walls, 8909 Stonemour Way, Charleston 47111

Missouri: Phillip A. (Phil) Bray, 302 N. Rutherford St., Macon 63552

Local Members Term Expiring 2014

*James L. Blount, Jr., 3805 Buglewood Pl., Louisville, KY 40245

Term Expiring 2015

*Frank F. Broadus Jr., 7516 Merlyn Cir., Louisville, KY 40214

*Rose W. Harris, 43 Briarwood Cir., Elizabethtown, KY 42701

Part 5

Term Expiring 2016

*J. Barry McRoberts, 5600 Tobacco Rd., LaGrange, KY 40031
*Marla R. Sanders, 15600 Bridle Gate Dr., Louisville, KY 40299

Shelbyville, KY 40065

Term Expiring 2017

*Stanley L. Craig, 9320 Nonton Commons Blvd., Prospect, KY 40059 *Patricia A. Skelton, 975 Locust Grove Rd.,

At-Large Member Term Expiring 2017

Pusey A. Losch, 227 Mill Rd., Richfield, PA 17086

* Indicates non-church/denomination-related vocation

SOUTHWESTERN BAPTIST THEOLOGICAL SEMINARY

P.O. Box 22000

Fort Worth, Texas 76122 Paige Patterson, President Steven M. James, Chairman

State Members Term Expiring 2014

<u>California</u>: Guy G. Grimes, 17088 Buttonwood St., Fountain Valley 92708

<u>District of Columbia</u>: *Jonathan D. Leeman, 6215 Kilmer St., Cheverly, MD 20785

<u>Kansas-Nebraska</u>: Timothy S. Johnson, 6702 Hawkins Bend, Lincoln, NE 68516

Maryland-Delaware: *II Hwan Kim, 6520 Radiant Gleam Way, Clarksville, MD 21029

Pa-So Jersey: George R. Tynes, 4666-68 N. 15th St., Philadelphia, PA 19140

South Carolina: James D. (Jim) Spencer, III, 100 Clay St., Easley 29642

Term Expiring 2015

Alabama: *Timothy M. (Mark) Hindman, 2404 Wyncove Way, Prattville 36067

Illinois: *Denise B. Ewing, 6014 93rd St., Pleasant Prairie, WI 53158

Michigan: Herschel D. Smith, 285 Taylor Rd., Gwinn 49841

Missouri: *Beverly J. (Joy) Stephenson, 1710 Featherwood Dr., St. Louis 63146

New York: *Mary Vasconcellos, 5 Syngle Way, Morganville 07751

<u>Tennessee</u>: Miles F. (Mike) Boyd, Jr., 701 Merchant Dr., Knoxville 37912

Term Expiring 2016

Arkansas: Danny L. Johnson, 6147 Remington Dr., Bryant 72022

<u>Kentucky</u>: Lyman (Hutch) Hutcheson, 1325 Piedmont Rd., Paducah 42001

Nevada: Charles E. (Eddie) Miller, 4210 Farm District Rd., Fernley 89408

New Mexico: Robert E. (Bob) Myers, 7309 Malaga NE, Albuquerque 87109

<u>Virginia</u>: H. Doyle Chauncey, 3401 Katy Brooke Ct., Glen Allen 23060

West Virginia: Johnny H. Kelly, 180 Wishbone Cir., Hedgesville 25427

Term Expiring 2017

Georgia: Jeff W. Crook, 3428 Atlanta Hwy., Flowery Branch 30542

Indiana: *Kerry N. Jones, 2904 W. Twickingham Dr., Muncie 47304

<u>Louisiana</u>: Steven M. James, 6109 W. Azalea, Lake Charles 70605

North Carolina: Travis C. Tobin, 5821 Ronwick Ln., Raleigh 27603

Ohio: Cornelious C. (Connie) Hancock, 240 Kesling Dr., Springboro 45066 Texas: Lashley T. (Lash) Banks, 411 South

Murphy Rd., Murphy 75094

Term Expiring 2018

Arizona: Mark S. Mucklow, 12455 N. 67th Dr., Peoria 85381

Colorado: Calvin R. Wittman, P. O. Box 2171, Arvada 80001

<u>Florida</u>: Herb M. Reavis, Jr., 8531 North Main St., Jacksonville 32218

Mississippi: *David F. Maron, 213 Kingsbridge Rd., Madison 39110

Northwest: Ronny L. Cooksey, 2631 NE McDonald Ln., McMinnville, OR 97128

Oklahoma: Michael W. (Mike) Mings, P. O. Box 82, Valliant 74764

At-Large Members Term Expiring 2014

*Geoffrey M. Kolander, 400 East Anderson Ln., Austin, TX 78752

Christopher B. (Bart) Barber, P. O. Box 681, Farmersville, TX 75442

Term Expiring 2015

John Mark Caton, 1015 SH 121, Allen, TX 75013 *Charles R. (Randy) Martin, 3 Spring Creek Pl., Longview, TX 75604

Term Expiring 2016

Kevin M. Ueckert, 1425 S. 7th, Abilene, TX 79602Tony Mathews, 5840 North Garland Avenue, Garland, TX 75044

Term Expiring 2017

*Gary W. Loveless, 5304 Bayou Glen Rd., Houston, TX 77056

*Don Whorton, 6903 Preston Glen Dr., Dallas, TX 75230

Term Expiring 2018

*John S. Brunson, 7555 Katy Freeway #70, Houston, TX 77024

*Jamie R. Green, 22003 Lapis Creek Ln., Katy, TX 77450

^{*} Indicates non-church/denomination-related vocation

NEW ORLEANS BAPTIST THEOLOGICAL SEMINARY

3939 Gentilly Boulevard New Orleans, Louisiana 70126 Charles S. Kelley, President Thomas F. (Tom) Harrison, Chairman

State Members Term Expiring 2014

Arizona: *William R. Bagwell, 6229 Everett Dr., Scottsdale 85254

California: Danny K. (Dan) Wilson, 8432 Magnolia Ave., Riverside 92504

<u>Georgia</u>: Frank Cox, 2205 Parliament Dr., Lawrenceville 30043

Illinois: *Thomas L. Clore, 1004 Benton St., Eldorado 62930

Pa-So Jersey: *Melanie H. Hart, 748 Valley View Rd., Eighty Four, PA 15330

Tennessee: David E. Leavell, 78 Blackhawk Dr., Munford 38058

Term Expiring 2015

Kansas-Nebraska: Thomas H. Douglas, 4049 N. 107th Terr., Kansas City, KS 66109

Michigan: Margaret R. Marcus, 7383 W. Carpenter Rd., Flushing 48433

Oklahoma: Paul T. Jones, 1141 W. Britton Rd., Oklahoma City 73114

South Carolina: Dennis J. (D .J.) Horton, 3351 Old Spartanburg Hwy., Moore 29369

<u>Texas</u>: Marvin L. Rose, 9742 Bayou Woods Dr., Baytown 77521

<u>Virginia</u>: Dennis J. Mizack, 7708 Autumn Park Dr., Roanoke 24018

Term Expiring 2016

Kentucky: *Ralph C. Prince, One Barrington Cir., Paducah 42003

Maryland-Delaware: *Kenneth W. White, 2875 Hackney Ln., Waldorf, MD 20602

Missouri: Donald L. (Don) Currence, 1202 E. Melanie Ln., Ozark 65721

New York: Jeffrey L. Black, 533 South St., Pittsfield 01201

North Carolina: Steven A. Jirgal, 4602 Concord Hwy., Monroe 28110

West Virginia: Caudle J. (C.J.) Adkins, 3401 Hughes St., Huntington 25704

Term Expiring 2017

Arkansas: Gary L. Hollingsworth, 501 N. Shackelford Rd., Little Rock 72211

<u>District of Columbia</u>: *Daniel Shieh, 113 5th St., NE, Apt. 1, Washington 20002

<u>Florida</u>: George H. Kemp, 4609 Playschool Dr., Jacksonville 32210 Mississippi: R. Bryant Barnes, Jr., 900 High School Ave., Columbia 39429

New Mexico: *Douglas H. McKinnon, 4901 Skyline Ridge Ct., NE, Albuquerque 87111

Ohio: George B. Bannister, Sr., 356 Laird Ave., SE, Warren 44483

Term Expiring 2018

Alabama: *Donald E. (Don) Setser, 1631 Silver Creek Dr., Saraland 36571

<u>Colorado</u>: Mitchell A. Hamilton, 16553 E. Dorado Ave., Aurora 80015

<u>Indiana</u>: *John C. Greenvank, 1900 Schenk Rd., Evansville 47720

<u>Louisiana</u>: *Jackie A. Myers, 2676 Hwy. 8, Sicily Island 71368

Nevada: Rob Boyd, 270 N. Valle Verde Dr., Henderson 89074

Northwest: *Steven A. Meek, 2218 E. 46th Ave., Spokane, WA 99223

Local Members Term Expiring 2014

Jack G. Bell, 1139 Martin Street, Hornbeck, LA 71439

Term Expiring 2015

*Michael L. Sullivan, 3402 Cave Springs Dr., Kingwood, TX 77339

Term Expiring 2016

Dean Stewart, 221 Morrow Rd., Purvis, MS 39475 Leland Crawford, 1010 Ridgewood Cir., Minden, LA 71055

Jerry W. Price, 7103 Desiard St., Monroe, LA 71203

Term Expiring 2017

Michael E. (Mike) Shaw, 113 Cedar Cove Ln., Pelham, AL 35124

Term Expiring 2018

*Gary W. Fordham, P. O. Box 307, Hattiesburg, MS 39403

David E. Cranford, P. O. Box 206, Ponchatoula, LA 70454

*Marsha H. Dyess, 813 Grand Lakes Dr., Baton Rouge, LA 70810

Thomas F. (Tom) Harrison, 4110 Youree Dr., Shreveport, LA 71105

^{*} Indicates non-church/denomination-related vocation

SOUTHEASTERN BAPTIST THEOLOGICAL SEMINARY P.O. Box 1889

Wake Forest, North Carolina 27588-1889 Daniel L. Akin, President Ed Litton, Chairman

State Members Term Expiring 2014

<u>Alabama</u>: Harry Edward (Ed) Litton, Jr., 1251 Industrial Pkwy., Saraland 36571

Indiana: Douglas L. Jividen, 11383 9A Rd., Plymouth 46563

Michigan: George B. A. Fountain, 2895 Sharon Dr., Monroe 48162

Pa-So Jersey: Erik G. Estep, 11 Winding Wood Ct., Blythwood, 29016

Term Expiring 2015

Illinois: *Becky L. Gardner, 15 Country Ln., East Peoria 61611

Oklahoma: Jeremy Freeman, 3421 Brierwood, Newcastle 73065

Maryland-Delaware: *Brian A. Akers, 3878 Colwyn Dr., Jarrettsville, MD 21084

Virginia: J. Michael Palmer, 5933 Byron Cir., Roanoke 24019

Term Expiring 2016

Kansas-Nebraska: Jerry A. Smith, 14789 SW Anemone Rd., Rose Hill, KS 67133

Mississippi: *J. Stacy Davidson, 905 Luckney Rd., Brandon 39047

Missouri: Jason Allen, 18820 E. 24th St. S., Independence 64057

Nevada: Jeremy E. Dollar, 8600 W. Charleston Blvd. #1001, Las Vegas 89117

Term Expiring 2017

Arkansas: R. E. Clark, 122 Skinner St., Centerton 72719

Colorado: David E. Brown, 6819 Otis Ct., Arvada 80003

New Mexico: Alan W. McAlister, 633 Anthony Dr., Clovis 88101

Ohio: *Thomas S. Mach, 1819 Harris Ln., Xenia 45385

Term Expiring 2018

California: Israel Kim, 36 Salton, Irvine 92602 Georgia: *Joe Forrester, 4320 Clack Road, Auburn 30011

Kentucky: Todd A. Linn, 307 Center St., Henderson 42420

North Carolina: *Albert E. (Earle) Finley, 6001 Tenter Banks Sq., Raleigh 27609

Local Members Term Expiring 2014

Charles M. Jacumin, 5216 Birchleaf Dr., Raleigh, NC 27606

*Donald L. Warren, 2992 Elder Ct., Gastonia, NC 28054

Term Expiring 2015

Chester H. (Sonny) Holmes, Jr., 8062 Shadow Oak Dr., North Charleston, SC 29406

Richard E. (Dick) Baker, 616 Edwin Dr., Virginia Beach, VA 23462

Term Expiring 2016

*Christopher J. Griggs, P. O. Box 383, Denver, NC 28037

*Henry G. Williamson, Jr., 164 Orchard Park Dr., Advance, NC 27006

Term Expiring 2017

*Charles H. Cranford, 4514 Cotton Creek Dr., Charlotte, NC 28226

*James R. Marston, Jr., 309 Greenwell Ct., Lynchburg, VA 24502

Term Expiring 2018

*Melinda W. Delahoyde, 4601 Wee Burn Trl., Raleigh, NC 27612

Daniel G. Godfrey, 1430 Highway 11 W, Chesnee, SC 29323

^{*} Indicates non-church/denomination-related vocation

MIDWESTERN BAPTIST THEOLOGICAL SEMINARY

5001 North Oak Trafficway Kansas City, Missouri 64118 Jason K. Allen, President Kevin L. Shrum, Chairman

State Members Term Expiring 2014

Arizona: Steve E. Suttill, 2616 E. Virginia, Phoenix 85008

Arkansas: Jim B. Shaw, 13607 Highway 463, Trumann 72472

Maryland-Delaware: *Judy L. Crain, 3725 Seymour Dr., Trappe, MD 21673

Northwest: *John J. Eckle, 22213 238th Pl., SE, Maple Valley, WA 98038

Ohio: *Danny T. Stowe, 18 South Main St., Mechanicsburg 43044

Term Expiring 2015

Colorado: Larry D. Dramann, 1327 Lambert Cir., Lafayette 80026

<u>Mississippi</u>: Daniel R. Heeringa, 201 W. Madison St., Houston 38851

North Carolina: William D. Bowyer, 8520 Cottontail Ct., Wake Forest 27587

PA-So Jersey: *Stanley K. Mauldin, 196 Bernard Dr., King of Prussia, PA 19406

West Virginia: Justin M. Shamblin, 415 Kanawha Terr., St. Albans 35177

Term Expiring 2016

<u>Florida</u>: Dennis J. Brown, 622 Bayshore Dr., Niceville 32578

<u>Illinois</u>: Charles W. Campbell, 104 Maple Ln., Rochester 62563

Missouri: *Richard L. Baker, 1605 North Phillips Rd., Nixa 65714

<u>Tennessee</u>: Kevin L. Shrum, 816 Nesbitt Ln., Madison 37115

<u>Virginia</u>: Donald L. (Don) Paxton, 26386 Lee Hwy., Abingdon 24211

Term Expiring 2017

Alabama: *Ben O. Character, 914 Locke Dr., Oxford 36203

Indiana: James L. (Jim) Downey, 1016 Wildwood Ct., Seymour 47274

Louisiana: Randall H. Tompkins, 79 Janell Dr., Alexandria 71303

Oklahoma: *Larry W. Sheppard, 3808 South Butternut Ave., Broken Arrow 74011

<u>Texas</u>: *K. Wayne Lee, 1330 N. White Chapel Blvd., Southlake 76092

Term Expiring 2018

Georgia: *Dan T. McDonald, 1206 Weeping Willow, Woodstock 30188

Kentucky: Larry T. Lewis, 230 Brentwood Dr., Paducah 42003

Michigan: Wayne H. Parker, 2055 Merriman Rd., Garden City 48135

New Mexico: Gordon R. Sidwell, 607 N. Union Ave., Roswell 88201

South Carolina: Frankie J. Melton, Jr., P. O. Box 424, Heath Springs 29058

Local Members Term Expiring 2014

*G. Richard (Rich) Hastings, 2612 Ashurst Ln., Lee's Summit, MO 64081

Roger H. Marshall, 803 Shenandoah, Effingham, IL 62401

Term Expiring 2015

Dwight A. Blankenship, 1626 Hobnail Ct., St. Louis, MO 63146

D. Douglas Richey, 2213 Chanticleer, Excelsior Springs, MO 64024

Term Expiring 2016

*Margaret N. Godwin-Opara, 1530 N. Gatewood Ct., Wichita, KS 67206

Duncan P.K. Locke, 117 Finley St., Jacksonville, IL 62650

Term Expiring 2017

William H. (Josea) Bilyeu, 2210 W. Republic Rd., Springfield, MO 65619

Bryan C. Pain, 901 W. Ash Ave., Duncan, OK 73533

Term Expiring 2018

*Sanford W. Peterson, 14012 Windsor St., Leawood, KS 66224

Kenneth J. Parker, 303 S. Grove St., Kearney, MO 64060

^{*} Indicates non-church/denomination-related vocation

GOLDEN GATE BAPTIST THEOLOGICAL SEMINARY

201 Seminary Drive Mill Valley, California 94941-3197 Jeff P. Iorg, President Steve Sheldon, Chairman

State Members Term Expiring 2014

Alabama: Larry W. Felkins, 2012 4th Ave. N, Clanton 35045

<u>Florida</u>: *Paul H. Dixon, 251 N. Main St., Cedarville, OH 45314

Kentucky: Corey L. Abney, 642 Mt. Zion Rd., Florence 41042

North Carolina: R. Shawn Dobbs, 4057 Lakeland Ave., Winston-Salem 27101

West Virginia: Robert K. (Ken) Owens, 730 Triangle Rd., Bluefield 24605

Term Expiring 2015

Georgia: *Jay McSwain, Jr., 3935 Pinehurst Way, Duluth 30096

<u>Louisiana</u>: *Clay Crenshaw, 25 Duck Haven Pointe, Bossier City 71111

Maryland-Delaware: Victor L. Simpson, 4301 Sixes Rd., Prince Frederick, MD 20678

New York: Freddy T. Wyatt, Jr., 601 E. 20th St., Apt. 14G, New York 10010

<u>Virginia</u>: Ralph C. Duke, 9935 Corsica St., Vienna 22181

Term Expiring 2016

<u>District of Columbia</u>: *Ronald J. Sweetman, 3734 8th St., North Beach, MD 20714

Indiana: Gregory P. (Greg) Byman, 18110 Faylor Dr., Huntertown 46748

Missouri: *C. Keith Goeking, 4103 Miller Rd., St. Joseph 64505

New Mexico: Joseph L. Bunce, P. O. Box 94485, Albuquerque 87199

Tennessee: *Cathy D. Moore, P. O. Box 206, Bradford 38316

Term Expiring 2017

Arkansas: Ronnie H. Deal, P. O. Box 635, Greenwood 72936

<u>Illinois</u>: D. Chet Cantrell, 8428 Steelecrest Ln., Troy 62294

Michigan: Roberto R. Santos, 24026 Calvin, Dearborn 48124

Oklahoma: M. Dale Griffin, 5 E. Franklin Cir., Shawnee 74804

Pa-So Jersey: Steven R. Sheldon, 449 Black Barren Rd., Peach Bottom, PA 17563

South Carolina: *Stuart L. Smith, 1115 Andrews Farm Rd., Spartanburg 29302

Term Expiring 2018

Arizona: Joseph C. Chan, 7400 N. Cobblestone Rd., Tucson 85718-1341

Colorado: Janet Y. Springer, 16608 E. 106th Dr., Commerce City 80022

Kansas-Nebraska: Cody D. Busby, 1604 Prairie Run Cir., Mulvane, KS 67110

Mississippi: Michael C. Routon, 711 Old Richton Rd., Petal 39465

Nevada: *Gayle A. Fee, 3406 Ridge Meadow St., Las Vegas 89135

Ohio: Dennis Humphreys, 766 Kelly Dr., Wilmington 45177

At-Large Members Term Expiring 2014

*Cathy Bates, 604 Via Vista Dr., Redlands, CA 92373

*T. James (Jim) Williams, 7080 N. Whitney #103, Fresno, CA 93720

Term Expiring 2015

K. Milton Higgins, 945 W. Alamos, Fresno, CA 93705

Benny Wong, 942 Yale St., Los Angeles, CA 91344

Term Expiring 2016

Mike McGuffee, 1685 W. Locust, Fresno, CA 93711

Terry M. Turner, 1325 S. Rivercrest Dr., Mesquite, TX 75181

Seung Hwan Choi, 1506 Pinewood Dr., San Jose, CA 95129

Term Expiring 2017

*J. David Tate, 596 Via de Bella, Fairfield, CA 94534

Jeff Evans, 5406 Novara Ave., Fontana, CA 92336

Term Expiring 2018

*William C. (Bill) Moffitt, 7524 Kohler Rd., Pasco, WA 99301

Rickey P. Scott, 2552 Jasmine St., Eugene, OR 97404

*Timothy J. (Tim) Rost, 414 E. Texas St., Grapevine, TX 76051

* Indicates non-church/denomination-related vocation

CHRISTIAN ETHICS AND RELIGIOUS LIBERTY MINISTRIES

ETHICS AND RELIGIOUS LIBERTY COMMISSION

901 Commerce Street Nashville, Tennessee 37203 Russell D. Moore, President Richard D. Piles, Chairman

State Members Term Expiring 2014

<u>District of Columbia</u>: *Kenneth S. Barbic, 311 S. Carolina Ave., SE, #1, Washington 20003

<u>Illinois</u>: Curtis R. Starner, 12353 E. 3153 N. Rd., Blackstone 61313

<u>Kansas-Nebraska</u>: *Lynne A. Fruechting, 209 South Pine, Newton, KS 67114

Kentucky: Lynn O. Traylor, P. O. Box 54, Buckner 40010

<u>Mississippi</u>: *Dan W. Curran, 110 Curran Dr., Louisville 39339

New York: Robert Dean, 7340 Meadville Rd., Basom 14013

<u>Virginia</u>: Bernard J. Snowden, 12217 Castlewall Ct., Bowie, MD 20720

Term Expiring 2015

Indiana: J. D. Traylor, 151 West Main St., Hanover 47423

<u>Missouri</u>: *Tammie Andrews, 1112 N. Woodridge Ln., Liberty 64068

North Carolina: *Tami L. Fitzgerald, 109 Carpathian Way, Raleigh 27615

Ohio: Stephen W. Long, 7424 Yawberg Rd., Whitehouse 43571

Oklahoma: *Patrick G. Kinnison, 6167 S. New Haven Ave., Tulsa 74136

Pa-So Jersey: *Michael R. Stike, 133 Cedar Hill Rd., Peach Bottom, PA 17563 Tennessee: Ronnie J. Wilburn, Sr., P. O. Box 773,

Jackson 38301

<u>Texas</u>: Barry K. Creamer, 4010 Gaston Ave.,
Dallas 75246

Term Expiring 2016

Arizona: *Roberta L. (Bobbi) Gilchrist, 133 W. Camino de Mesa, Huachuca City 85616

Louisiana: *Ryan E. Gatti, 1661 Benton Rd., Bossier City 71111

Maryland-Delaware: Brian M. Corrick, 2990 Baptist Church Rd., Nanjemoy, MD 20662

Michigan: Ronald J. Libey, 64 E. Stephenson Ave., Apt. 3, Gwinn 49841

New Mexico: *Walter D. Bradley, 917 Norris St., Clovis 88101

Northwest: Franklin R. Johnson, 511 E. Chason Ave., Ellensburg, WA 98926

West Virginia: *Christopher L. Slaughter, 4129 Cypress Cir., Culloden 25510

Term Expiring 2017

Alabama: William R. (Bill) Morgan, 326 Washington St., Prattville 36067

Arkansas: Richard D. Piles, 348 W. Washington St., Camden 71701

<u>California</u>: Dennis M. Schmierer, 266 W. Indianapolis Ave., Fresno 93705

Colorado: Lewis Adkison, 2208 Essex Ln., Colorado Springs 80909

Florida: Ron D. Harvey, 138 NE 1st St., Pompano Beach 33060

Georgia: Timothy D. Jones, 2801 West Britt David Rd., Columbus 31909

Nevada: James L. Reamer, 919 Clay Ridge Rd., North Las Vegas 89031

South Carolina: Lee Bright, 215 Claiborne Ct., Spartanburg 29301

At-Large Members Term Expiring 2014

W. Rod Compton, P. O. Box 1042, Tijeras, NM 87059

Term Expiring 2015

H. Ray Newman, Sr., 625 Wellington Dr., Winder, GA 30680

Term Expiring 2016

*Kenda L. Bartlett, 1015 Fifteenth St., NW, Ste. 1100, Washington, DC 20005

Term Expiring 2017

*Reed E. Johnston, III, 1307 Crofton Ave., Waynesboro, VA 22980

^{*} Indicates non-church/denomination-related vocation

STANDING COMMITTEE

COMMITTEE ON ORDER OF BUSINESS

Ex Officio Member

Convention President: Fred Luter, Jr., 2515 Franklin Ave., New Orleans, LA 70117

Term Expiring 2014

Marvin Gregory Parker, 1225 S. 20th Ave., Maywood, IL 60153

David Smith, 3811 Harmon Ave., Austin, TX 78751

Term Expiring 2015

Stephen N. Horn, P. O. Box 3888, Lafayette, LA 70502

*Lester O. Hoffmann, 1537 Quail Hollow Dr., Cambridge, OH 43725

Term Expiring 2016

- Ron L. Crow, 21351 Jester Ln., Webb City, MO 64870
- *Cathy A. McAdoo, 134 West Maple St., Elko, NV 89801
- * Indicates non-church/denomination-related vocation

COMMITTEE ON NOMINATIONS (to report 2014) Jerry A. Johnson, Chairman

- Alabama: Barbara M. Moore, 719 Wilderness Rd., Pelham 35124
 - David Chambers, 328 Wesley Ave., North, Cullman 35058
- Alaska: Thomas A. (Tom) Hoffman, 1230 W. Ridgeview Dr., Wasilla 99654
 - Judy L. Rice, 4430 Woronzof Dr., Anchorage 99517
- Arizona: Julie N. Evans, 7190 E. Chelsie Kaye Ln., Tucson 85730
 - Cecil Pratt, P. O. Box 697, Wellton 85356
- Arkansas: Michael G. Seabaugh, 1001 Lawton Circle, Magnolia 71753
 - Richard Proctor, 150 CR 357, Wynne 72396
- California: Ruben D. Galarza, 13537 Sutter Ct., Fontana 92336
 - Herbert Brown, 8351 Noeline Ave., San Diego 92114
- <u>Colorado</u>: Ross Jagers, 6335 Basalt Ct., Colorado Springs 80922
 - James W. Parr, Jr., 603 Golden Leaf Way, Black Hawk 80422
- <u>District of Columbia</u>: Salvatore (Tory) Galeano, Jr., 14509 Brock Hall Dr., Upper Marlboro, MD 20772
 - James Kneale, 9475 Vess Ct., Waldorf, MD 20603
- Florida: Randolph L. (Randy) Knepper, P. O. Box 8630, Fleming Island 32006
 - Richard E. (Ricky) Powell, 11428 McCormick Rd., Jacksonville 32225
- Georgia: Fred L. McCoy, 135 Water Dr., Warner Robins 31088
 - Dianne Fountain, 773 Baskins Cir., Winder 30680
- <u>Hawaii</u>: Richard G. (Rick) Lazor, 1310 Heulu St., Apt. 1001, Honolulu 96822
- Kenneth Sakai, 568 Kea St., Kahului 96732
- <u>Illinois</u>: Sharon K. Carty, 344 Loomis Ln., Carlinville 62626
 - Wes Feltner, 650 Wyckles Rd., Decatur 62522
- Indiana: Debbie Davidson, 1502 Celesta Way, Sellersburg 47172
 - Wayne Gullion, 7404 Kingsway Dr., Fort Wayne 46819
- <u>Kansas-Nebraska</u>: Timothy N. (Tim) Boyd, 7582 Legler St., Shawnee, KS 66217
 - Susan Pedersen, 15411 E. 45th St. N, Wichita, KS 67228

- Kentucky: Edwin M. (Ed) Amundson II, 137A Deck Dr., Somerset 42503
 - David Chrisman, 9004 Independence School Rd., Louisville 40228
- Louisiana: Carolyn Sue French, 9135 Jefferson Hwy., Baton Rouge 70809
 - Ray Swift, P. O. Box 3888, Lafayette 70502
- Maryland-Delaware: Andre C. Williams, 1 Kettering Dr., Upper Marlboro, MD 20774 Jose Anderson, 9922 Tuscarora Rd.,
 - Randallstown, MD 21133
- Michigan: Marc Bewley, 29176 Philadelphia Dr., Chesterfield 48051
 - Sharon F. Greer, 8190 Townline Rd., Kingsley 49649
- Mississippi: Jim E. Edwards, 901 Clayton Ave., Tupelo 38804 Randy Turner, 14 Twin Oaks, Laure 39440
- Missouri: Ted D. Middleton, 404 South Elm St., Lewistown 63452
 - Jennifer Farr, 285 Shady Ln., Steelville 65565
- Nevada: Lisa J. McCabe, 5A 2nd South St., Yerington 89447
 - Rodney Melhuish, 3565 Scottsbluff St., Las Vegas 89129
- New England: Jay S. Smith, Box 851, Ogunquit, ME 03907
 - Neal Davidson, P. O. Box 125, Sterling, MA 01564
- New Mexico: Kevin G. Parker, 700 Navajo Ave., Aztec 87410
 - Paul S. Tankersley, 306 N. Main St., Clovis 88101
- New York: Robert L. (Bob)Cope III, 163 East Center St., Midland Park, NJ 07432
 - James D. (Jim) Hundley, P. O. Box 227, Port Crane 13833
- North Carolina: Kenneth W. (Kenny) Goetze, 4037 Jaback Dr., Zebulon 27597
 - Sandy M. Marks, 1604 Freemont Dr., Alexis 28006
- Northwest: Harry F. (Rusty) Allen, 405 NW Eleven Mile Ave., Gresham, OR 97030 Scott E. Brewer, P. O. Box 3035, Redmond, WA
- Ohio: Larry D. Randolph, 1420 Township Rd. 185, Bellefontaine 43311
 - Matthew Stauffer, 329 N. Eleventh St., Miamisburg 45342

98073

Oklahoma: Shirley A. Pogue, P. O. Box 1547, Ada 74821

Artie Hudson, 620 East 15th, Pawhuska 74056 Pennsylvania-South Jersey: Stephen S. (Steve)

King, 1607 Pleasant Dr., Cherry Hill, NJ 08003 Edward G. (Ed) Roman, 701 Walnut Bottom Rd., Carlisle, PA 17013

South Carolina: Hayley B. Atkins, 107 Calvert Ct.,

Easley 29642 Brad Goodale, 321 Philippi Church Rd., Union 29379

<u>Tennessee</u>: Richard D. (David) Worley, 626 Shafter Rd., Greenfield 38230

Dena L. Lee, 1149 Bayard Ave., Murfreesboro 37130

<u>Texas</u>: Jerry A. Johnson, 4010 Gaston Ave., Dallas 75246

Sarah E. Pitts, P. O. Box 70, Minden 75680

<u>Utah-Idaho</u>: Lionel D. (Dan) Robinson, 149 S. Silverwood Way, Eagle, ID 83616
Judy Barking, 785 West Porter Ln., West Bountiful, UT 84087

<u>Virginia</u>: Terry R. Tinsley, 8440 Tackhouse Loop, Gainesville 20155

Reggie Hester, 240 Overholt Dr., Virginia Beach 23462

West Virginia: Christopher Gomes, 73 Buglers Way, Apt. 6, Martinsburg 25419 Andrew DeHart, 114 Westminster Dr., Culloden 25510

Wyoming: Mark R. Hensley, 405 Faith Dr., Green River 82935 Larry Wilke, P. O. Box 1225, Dubois 82513

EXECUTIVE COMMITTEE OF THE SOUTHERN BAPTIST CONVENTION

901 Commerce Street, Nashville, Tennessee 37203 Telephone (615) 244-2355

FRANK S. PAGE, President and Chief Executive Officer

Becky Chandler, Executive Assistant C. Ashley Clayton, Special Assistant to the President, Cooperative Program and Stewardship

> D. August (Augie) Boto, Executive Vice President and General Counsel Chris M. Chapman, Director, Information Systems Wayne Mann, Manager, Technology Services Leanne B. Adams, Publications Specialist

Kenneth B. (Ken) Weathersby, Vice President for Convention Advancement

William E. (Bill) Townes, Vice President for Convention Finance Donald R. (Don) Magee, Associate Vice President for Convention Finance Phillip W. (Phil) Baker, Building Superintendent Martha Clark, Financial Systems Associate

Roger S. (Sing) Oldham, Vice President for Convention Communications and Relations
Arthur J. (Art) Toalston, Jr., Editor, Baptist Press
Associate Editor (vacant at time of publication), Baptist Press
Erin Roach, Assistant Editor, Baptist Press
Diana Chandler, Staff Writer, Baptist Press
Laura Erlanson, Operations Coordinator, Baptist Press
Andy Beachum, Production Manager

THE SOUTHERN BAPTIST FOUNDATION

(A subsidiary corporation of the SBC Executive Committee)
Chartered in 1947

901 Commerce Street, Suite 600, Nashville, Tennessee 37203 Telephone: (615) 254-8823 FAX: (615) 255-1832 www.sbfdn.org

www.mylegacyoffaith.org

WARREN L. PEEK, President

Margaret D. Cammuse, Secretary
Judy C. Garner, Treasurer
Harold Monroe, Vice President of Investments
John Kea, General Counsel/Vice President

Part 6

GUIDESTONE FINANCIAL RESOURCES OF THE SOUTHERN BAPTIST CONVENTION

Chartered 1918 2401 Cedar Springs Road, Dallas, Texas 75201-1498 Telephone: (214) 720-0511

O. S. HAWKINS, President and Chief Executive Officer

John R. Jones, Executive Vice President and Chief Operating Officer

Benefit Solutions and Services John T. Raymond, Executive Officer

Denominational & Public Relations Services Timothy E. Head, Executive Officer

Financial & Administrative Services

Jeffrey P. Billinger, Executive Officer, Treasurer and Chief Financial Officer

Financial Solutions & Services Patricia A. Weiland, Executive Officer

Investment Services
Rodric E. Cummins, Executive Officer

Legal & Compliance Services Rodney R. Miller, Executive Officer, General Counsel and Secretary

Organizational Development & Strategic Planning Services Samuel E. Stohner, Executive Officer

INTERNATIONAL MISSION BOARD

Organized 1845

3806 Monument Avenue, Richmond, Virginia 23230 Telephone: (804) 353-0151

THOMAS D. ELLIFF, President

Clyde D. Meador, Executive Vice President

Fonceil Blake, Executive Assistant to the President
Gayle Stanley, Executive Assistant to the

Derek Gaubatz, General Counsel
John Bayer, Director, Internal Audit

Executive VP Dave Clippard, Associate VP, Development

Randy Rains, Associate VP, Spiritual Life and Formation

Gordon Fort, Senior Vice President, Prayer Mobilization and Training

Randy Rains, Associate VP, Spiritual Life and Formation Ed Cox, Director, Global Prayer Strategy

Scott Holste, Vice President, Global Strategic Mobilization

Jeff Palmer, Executive Director, Relief and Development

OFFICE OF GLOBAL STRATEGY

John Brady, Vice President

Jim Haney, Director, Global Research

Grant Lovejoy, Director, Orality Strategy

David Garrison, Strategist, Evangelical Advance

Ron Wilson, Associate VP, Leadership Development/ILC Coordination

Elbert Smith, Director, Field Personnel Orientation
Lloyd Rodgers, Director, International Centre
for Excellence in Leadership

Debbie Pillow, Director, Conference Services
Celeste Corey, Director, Children's Education and
Resource Center

Hal Cunnyngham, Associate VP, Strategic Screening, Deployment & Training

OFFICE OF FINANCE

David Steverson, Vice President and Treasurer

Lynn Terrill, Associate VP, Financial Services Gary Stevens, Director, Securities and Risk Management

Tim Thomas, Controller

Lynn Burton, Associate VP, Financial Support Margaret Holmes, Director, Treasury and Banking Joe Lovell, Director, Financial Resources

OFFICE OF GLOBAL PERSONNEL Tom Williams, Vice President

Gala Kizzar, Director, Systems, Payroll and Tax Pam Kibler, Director, Benefits

Roger Haun, Director, Personnel Service Center Kristy Edwards, Director, Staff Human Resources

Dickie Nelson, Associate VP, Personnel Support

Doug Floyd, Director, Personnel Relations

OFFICE OF GLOBAL LOGISTICS SUPPORT Randy Pegues, Vice President

Scott Brawner, Director, Risk Management

Ron Coker, Associate VP, Stateside Logistics Services

Gary Beaty, Director, Facilities and Operations ILC Mike Giannotti, Director, Facilities and

David Harpe, Director, Logistics Administration Operations Home Office

Bill Hogg, Associate VP, Field Logistics Services

Cheri Spence, Associate VP, Global Technology Services

Dan Hulen, Director, Shared Technology Services Bill Slate, Director, Application Technology

Tracey Byrd, Director, Client Services Services

Directories of Corporations

CHURCH AND PARTNER SERVICES Ken Winter, Vice President

Les White, Director, Constituent Research and Marketing Bobby Box, Director, Constituent Information Data

Don Martin, Associate VP, Global Communication

Craig Martin, Managing Director, Global Communications, Richmond

Dan Beatty, Director, Digital Strategies

Terry Pedigo, Director, Visual Design

Bill Bangham, Director, Media Production

Van Payne, Director, Creative Strategies

D. Ray Davis, Associate VP, Church and Partner Connections

Eric King, Director, Missional Church Strategies

Tim Hood, Director, Affinity Connections

Mark Morris, Director, Non Traditional Church

Mike Lopez, Director, Student Mobilization

David Campbell, Director, Missions Involvement

Terry Sharp, Director, State and Association

Partnership Advance Relations

Larry McCrary, Director, Missional Church Initiatives

Wendy Norvelle, Associate VP, Constituent Relations

Brad Womble, Director, Event Coordination Terri Willis, Director, National Relations

NORTH AMERICAN MISSION BOARD, SBC

Organized 1997

4200 North Point Parkway, Alpharetta, GA 30022-4176 Telephone: (770) 410-6000

KEVIN EZELL, President

SENIOR LEADERSHIP GROUP

Kevin Ezell, President Micah Millican, Director of Church Planter Relations Michael Lewis, Executive Director, Revitalization & Pastor Relations

MOBILIZATION GROUP

Aaron Coe. Vice President. Mobilization Stan Albright, National Director of Associations Chad Childress, Team Leader, Development Team Shane Critser, Team Leader, Discovery Team Steve Kersh, Team Leader, Missionary Development Dhati Lewis, Team Leader, Urban Missions Initiative Greg Murphree, Director of Mobilization

EVANGELISM GROUP

Al Gilbert, Vice President, Evangelism & Executive Director, LoveLoud Doug Carver, Executive Director, Chaplaincy

Jerry Daniel, Team Leader, LoveLoud

Ken Ellis, Team Leader, GPS

Chris Emery, Team Leader, Church Revitalization Brian Frye, National Collegiate Evangelism Strategist Keith Travis, Team Leader, Chaplaincy Fritz Wilson, Executive Director, Disaster Relief

MISSIONS SUPPORT GROUP

Carlos Ferrer, Vice President/Chief Financial Officer, Missions Support

Terry Burr, Chief Accounting Officer and Controller Rob Dickson, Chief Development Officer

Matthew Martin, Corporate Attorney

Tom Wigginton, Chief IS Officer

Joe Outlaw, Chief HR Officer Ty Salter, National Director of Church Finance

COMMUNICATIONS GROUP

Mike Ebert, Vice President, Communications Chip Acker, Team Leader, Creative Services Clark Berryman, Team Leader, Marketing & Client

Carmon Keith, Team Leader, Convention Relations &

MINISTRY CONTROLS GROUP

Clark Logan, Vice President, Ministry Controls & Trustee

Richie Stanley, Team Leader, Missional Research

REGIONS GROUP

Steve Bass, Vice President, West Region Rick Curtis, Regional Mobilizer, West Region

Missions Education

Jeff Christopherson, Vice President, Canada Region & Northeast Region

Peter Blackaby, Regional Mobilizer, Canada Region Kevin Marsico, Regional Mobilizer, Northeast Region

Steve Davis, Vice President, South Region Bob Burton, National Regional Mobilizer, South Region Neal Hughes, Regional Mobilizer, South Region

Gary Frost, Vice President, Midwest Region & Prayer Tim Cotler, Regional Mobilizer, Midwest Region

North American Missionaries

ALABAMA

Alexander, Willie; Beckner, James; Bell, Jerome; Bradford, David; Brents, Zane; Campbell, Sammy; Carrell, Joycelyn; Castleberry, Larry; Cook, Dale; Covin, Grady; Davis, Charlie; Davis, Ronald; Diehl, Nathan; Ekis, Robert; Elliott, Jacob; Ethridge, Michael; Gallahair, William; Gunter, John; Hanks, Cary; Hinton, Lonnie; Jackson, Eric; Johnson, Earl; Jones, James; Kim, Hansup; Lovett, James; Lowe, Dianne; Martin, Joseph; Milford, John; Nicholson, Aaron; Norris, Randall; Perez, Michael; Phipps, Abby; Rivas, Ramon; Robayna, Annel; Roberts, Dale; Ross, Richard; Roy, James; Slayton, Joseph; Snyder, Deborah; Squires, Roland; Swafford, Gary; Taunton, Bryan; Taylor, John; Thomas, John; Wade, Webster; Williams, Johnny; Winningham, Philip; Yi, Chun

ALASKA

Balos, Michael; Bearce, Gary; Boney, Joseph; Dial, Alan; George, David; Stewart, James; Strickland, Durward

ALBERTA

Allain, Robert; Blackaby, Peter; Cruikshank, Melville; Ferrell, Roger; Gonzales, Manuel; Johnson, Paul; Morales, Kathryn; Morgan, Daniel; Neal, Terrance; Porter, Brett; Shelton, Robert; Snider, Wayne

ARIZONA

Bard, Christopher; Barfield, Bennie; Barraza, Armando; Belflower, Kenneth; Bishop, Michael; Bowman, Donald; Bradley, Clarence; Campos, Oliver; Castillo, Rodrigo; Chamblee, Stephen; Collette, Joel; Conner, Dennis; Danielsen, Richard; Delperdang, Chase; Dodrill, Gary; Elliott, Ken; Fass, Jeremy; Gorham, Roger; Gourley, Scott; Griffin, Andrew; Griffin, Jason; Guillott, John; Herrera, Jorge; Holland, Thomas; Jung, Hae; Keller, Crystal: Lepage, Raymond: Lindsey, Stephen: McDonald, Mitchell: Moore, Albert: Norton, Patrick: Oh. Chunkuk: Osobampo, Juan; Patton, Monty; Poku, Yaw; Pratt, James; Pruit, Timothy; Reiner, Byron; Reves, Joel; Rodriguez, Ramon; Rogers, Daniel; Rose, Steven; Russell, Tommy; Sawyer, James; Sikes, Leon; Spears, Louis; Thomas, Tommy; Thompson, Jackie; Vickers, Donald; White, Stephen; Woods, Jimmie

ARKANSAS

Beavers, Charles; Bell, James; Boatwright, Clyde; Breeding, Jeffrey; Brisco, Richard; Cantrell, A; Carpenter, Michael; Carvajal, Carlos; Chaffin, James; Cottes, Cesar; Dancer, Dean; Fielding, Robert; Forrest, Michael; Freeman, Breckery; Fulton, Gary; Gaunt, Roger; Gomez, Francisco; Hall, Phill; Harris, George; Harris, Paul; Hoover, Doyle; Howse, William; Kary, Robert; LaCaze, Dallas; Launius, Michael; Martin, William; McClung, Paul; Melton, Michael; Montgomery, Ricky; Moore, Johnny Jr.; Murphy, Robert; Petty, Harley; Prince, Michael; Ross, James; Rothacher, Matthew; Shockley, Bobby; Simmons, Charles; Thao, Koua; Walker, Michael; Wallace, Timothy; Wicker, Timothy; Williams, David; Wilson, Tracy

BRITISH COLUMBIA

Arrington, Joshua; Laughlin, Nathan; Mah, Esther; Phillips, Jeffrey; Woodard, Ray

CALIFORNIA

Ahaev, Anthony; Alexander, Lyman; Ballard, Jerry; Bennett, Randy; Berglin, Scott; Bergquist, Eric; Bergquist, Linda; Burbank, Scot; Burkhart, Howard; Cabrera, Moises; Cano, Richard; Carranza, Emilio; Chong, Loren; Churchwell, Charles; Climer, Ronald; Coleman, Edward; Cook, Michael; Cookson, Daniel; Cookson, Tammy; Corum, Charlie; Danganan, Joel; Dean, Kenneth; Doan, Thien; Downing, Ulysses; Drake, Zachary; Earls, Rodney; Ewbank, Brook; Fernandez, Salvador; Fredricks, Dennis; Galicia, Marcos; Garza, Ricardo; Gaytan, Salvador; Graham, Richard; Greene, Vernon; Hilton, Jawane; Holmes, James; Hsu, Frank; Hunnel, Craig; Hyde, Ramone; Jackson, Ronald; Kim, Byoungchan; Kim, Sherann; Kim, Song; Kirby, Kevin; Knapp, Ted; Ko, Junheon; Lackey, Deryl; Lee, Jin; Lee, Jun; Lee, Sangjun; Lee, William; Lodico, Carl; Logerquist, Timothy; Loo, Steven; Ma, Julius; Majors, Anthony; Martinez, Rodolfo; McClung, Charles; McWhorter, Randy; Medina, Claudio; Mendoza, Jorge; Mileyev, Ivan; Milner, Timothy; Morales, Antonio; Muhyee, Mustafa; Nathaniel, William; Nguyen, Tuan; Nichols, Travis; Norman, Daniel; Oh, Song; Overstreet, Donald; Pak, David; Pan, Justin; Pilgreen, Benjamin; Pitt, Robby; Queen, Jason; Roberts, Jack; Robledo, Josias; Rowell, Dorothy; Salazar, Mark; Sanchez, Oscar; Sasis, Paul: Schloss, Victor: Seun, Jesse: Shat, Htee: Shepherd, Ross; Shockey, Julie; Smith, Donald; Smith, Jorvon; Smith, Joshua; Tacheff, Ryan; Thomas, James; Torosian, Ara; Turnage, Noland; Uk, Bual; Uriostegui, Ernesto; Van Patten, Eric; Vedanayagam, Hancock; Watson, George; Wilburn, Portique; Williams, Jason; Wohler, Deborah; Yong, Jeremy Yuen- Ming; Zingkhai, Rufus

CANADA

Docksteader, Josh; Finnemore, William; Funderburk, Daniel; Hess, Matthew; MacMaster, Howie; Ngweth, Pauline; Pulgarin, Carlos

COLORADO

Almas, Justin; Bachman, Jeffrey; Banks, Michael; Barley, Bryan; Briggs, Alan; Bullock, Shauri; Campos, Ramiro; Clement, Ronald; Cole, Gregory; Coleman, KaRon; Cornelius, Frank; Cowger, Brad; De La Cruz, Oscar Sr.; De La Cruz, Oscar; English, Timothy; Gandy, William; Gonzales, Ernesto; Heller, Ryan; Hoekstra, Stephen; Holguin, Juan; Hovis, Brad; Howeth, John; Jiles, Michael; Jimenez, Moises; Lark, Bryan; Lee, John; Lighty, William; Little, Christopher; Lopez, Carlos; Martin, Colin; Matias, Felipe; McGinnis, John; McKinley, Angus; Metzger, Andrew; Misloski, James; Mori, Yoichi; Nason, Christopher; Odnoralov, Anatoliy; Reed, Walter; Ross, Clayton; Sanchez, Joseph; Sutton, David; Templin, Nathan; Tipton, Jason; Vanderburg, Adrian; Van Gorder, Andrew; Vaughn, James; Vaughn, James; Wiles, Stephanie

CONNECTICUT

Acosta, David; Campbell, Aaron; Crossman, Duane; Dorsett, Terry; Faccinto, Janet; Rojas, Luis; Thiel, Steven; Torres, Gregorio

DELAWARE

Hardcastle, Ian; Lashey, Mark Anthony

DISTRICT OF COLUMBIA

Clifton, Clint; Golden, Brandi; Knight, Nathaniel

FLORIDA

Anderson, Kevin; Beckman, Robert; Bennett, Timothy; Burton, David; Campbell, Arvan; Castillo, Misael; Clunan, Jonathan; Coats, Patrick; Comesanas, Alex; Coto, Deris; Culbreth, Craig; Cummings, Erick; Daily, Michael; Fernandez, Adalberto; Han, Bokman; Hessinger, Jeffrey; Hoffmann, Michael; Johnston, Marcus; Lancaster, James; Lawrence, Ricky; Lentz, Mary; Matthews, Isaac; McRaney, Will; Miller, Maxie; Moreno, Frank; Peavyhouse, Matthew; Perry, Justin; Pierre, Raymond; Pineiro, Julio; Pirkle, Daniel; Robinett, James; Shepherd, Richard; Smith, Nathan; Toby, Enoc; Tola, Francisco; Vicens, Natanael; Weible, Mark

GEORGIA

Aung, Naing; Baldwin, Brenda; Barragan, Ignacio; Biswa, Purna: Bocanegra, Jesus: Bogran, David: Bolis, Rex: Burns, Pearline; Cabrera, Ovidio; Chuong, Jason; Davilus, Vercanne; DeHart, Paulette; Del Cid, Jose Manuel; Dharnal, Tek; Dye, Matthew; Eom, Chong; Estimphile, Jacques; Guzman, Max; Hammond, Eric; Harvie, Aaron; Haskell, James; Hinds, Donald; Hooke, Clifford; Hrang, Joshua; Hughes, Donald; Ivey, Keith; Jocelyn, Joseph; Joga, Jose; Johnson, William; Jones, Galen; Kim, Ciseon; Kim, Seongwhan; Ko, Deuk; Kumar, Anujh; Lang, Benjamin; Le, Hau; Lee, Daniel; Lovera, Adriel; Marin, Wilmer; McClendon, Daniel; McCormick, Margaret; Monger, Shiva; Morguarge, Avril; Mullen, Richard; Nagi, Raj; Oglesby, Corwin; Oh, Heung; Owusu, Charles; Palli, Christopher; Park, Pan; Pham, An; Ramdam, Santa; Rivera, Dennis; Rodriguez, Fransisco; Sance, Elmer; Sanchez, Moises; Seo, Seong; Shon, Youngman; Spencer, Caresse; Suh, Yong; Thirakoune, Oudone; Tran, Nathan; Ukegbu, Muche; Valdes, Moses; Wolfe, Timothy; Xavier, Yvon; Xiong, Tsu; Zamora, Eduardo; Zaragoza, Adrian

GUAM

Nam, Chang; Phanchy, John

HAWAII

Abagon, Michael; Baker, Leonard; Berona, Joel; Brooks, Kenneth; Casey, Joshua; Davis, Aaron; Esah, Sekap; Gruspe, Arjay; Hamrick, Gary; Hockney, David; Inga, Juan; Kang, Sung; Kool, Somporn; Landry, Michael; Lathrop, Sean; Lawrence, Carlye; Martinez, Raul; McFatridge, Faith; Nakasone, Harlan; Nguyen, Tram; Peoples, Shawn; Phillips, Douglas; Poll, Jefferson; Ramones, Marino; Uruman, Dionis; Whitehead, David

IDAHC

Ballard, Ophir; Martin, Jerry; Plath, Scott; Sparkman, Ray

<u>ILLINOI</u>S

Abner, James; Aidoo, Eric; Alexander, Rex; Butler, Serena; Campbell, Charles; Cantrell, Douglas; Cotler, Timothy; Cruz, Roberto; Cureton, Barnicio; Davis, Jon; Day, Jerald; Emerson, Mark; Evans, Brian; Everette, Edward Fowler, Samuel; Gomez, Lupe; Griffin, Jeremiah; Guthrie, Jeromy; Howell, Phillip; Jiminez, Pablo; Johnson, Dave; Ketchens, Jacob; Kicklighter, Van; Lorance, Cody; Martin, Nathaniel; Mattingly, John; MeJean, Cynthia; Melendez, Jorge; Miglioratti, Phil; Munoz, Felix; Noh, Jae; Olive, Norman; Pullen, Edward; Rea, Richard; Renaldy, Hillary; Rodriguez, Edgar; Sadler, Timothy; Sedgwick, Jonathan; Seever, Eric; Simmons, Jacob; Traeger, Mark; Venable, Scott; Wright, Christopher; Wright, Kevin

INDIANA

Anders, Max; Blanchard, Steven; Brown, Jeremiah; Burgos Jr., Jose; Castro, Matthew; Caudill, James; Cox, Robert; Farmer, Scott; Gaspar, Emilio; Gomez-Bossio, Joel; Gunn, Steven; Hafenbreidel, Mark; Hampton, Jason; Haynes, Warren; Horn, John; Jackson, Jeff; Jividen, Adam; Jividen, Douglas; Jones, Garry; Lacy, Boyd; Lindsey, Forrest; McNeil, Steven; Mileski, Rodney; Parker, Zachery; Pierce, Randall; Rodriguez, Raphael; Rogers, John; Roque, Oslirio; Say, Elma; Shields, James; Shockney, Mathew; Smith, Clarence; Stidd, Derin; Wells, Todd; Wright, James

IOWA

Achucarro, Arnoldo; Berry, Tyrone; Dermody, Carrie' Dryer, Joshua; Funk, Justin; Graves, Roger; Green, Mitchell; Hayek, Stanley; Jamison, Jon; Jamison, Melinda; Jones, Wesley; Knight, Robert; Parker, James; Roberts, Michael; Safford, Geoffrey; Shaull, John; Soh, Byeong; Thompson, Herbert; Trunk, Garrett; Ulmer, Darin

KANSAS

Arevalo, Abraham; Banks, Justin; Bearden, Duwayne; Beckner, Kenneth; Bluvan, Enrique; Bluvan, Jesus; Boujakly, Georges; Boyd, Timothy; Brisco, Bradley; Bryant, Loyd; Caddell, Randy; Carter, Debbie; Caudill, Lyle; Centeno, Axel; Clifton, John; Crawford, John; Cress, Mark A; Davis, Robert; De la Cruz, Jeronimo; Duncan, Norman; Duzan, Gordon; Eaton, Joshua; Edwards, Thomas; Franklin, Eric; Garrett, Carl; Gregg, Lane; Lindsay, Richard; Lucas, John; Maestas, Matthew; McCord, Marty; McIlvain, Terry; Mitchell, David; Murphy, Scott; Pennington, Jermaine; Phippen, Loren; Phothisane, Si; Roberson, Adrion; Roy, Michael; Sapp, Jon; Simmons, Bradley; Simpson, Donald; Smilko, Kristopher; Taylor, Richard; Thomas, Larry; Tiner, Toby; VanBebber, David; Villanueva, Jason

KENTUCKY

Aghamkar, Prasad; Allen, Eric; Bang, Yongtaek; Bender, Timothy; Campbell, Carrie; Carpenter, James; Cuentas, Jorge; Cunningham, Christopher; Cutino, Eduardo; De La Barra, Carlos; Eldridge, John T; Frazier, Dock; Garcia, Jorge; Gentleman, Carlo; George, Andrew; Giron, Julio; Gonzalez, Francisco; Hasty, Grant; Johnson, Eric; Johnson, Sellers; Juarez, Job; Montalvo, Rudy; Moore, Nicholas; Morris, John; Northcutt, Benjamin; Parrett, Teresa; Pleman, Nova; Rivera, Juan; Roberts, Kenneth; Royalty, Tracey; Santiesteban, Yurian; Santos, Jose; Stone, Jammie; Taylor, Stuart; Taylor, Toby; Torres Erazo, Heriberto; Van Camp, Ray; Velazquez, Pedro; Webb, David; Williams, Sandra; Witham, Alan; Young, Jonathan; Zapata, Emilio

LOUISIANA

Allen, Luke; Beach, Adam; Beckham, Steven; Bennett, Teresa; Blount, Todd; Brown, Oscar; Charrier, Louis; Cheatham, Scott; Cleveland, Lonnie; Cook, Jeffery; Corley, Stephen; Crawford, Jacob; Dawson, Jessica; Garza, David; Gill, Randall; Gore, Mary; Hamilton, Michael; Hein, Michael; Hernandez, Isidro; Jagers, Kyle; Jenkins, Craig; Jenkins, James; Johnson, Clay; Johnson, Joseph; Johnson, Richard; Landry, Norris; Le, Thuong; Lora, Jose; Louviere, James; Magbanua, Julieto; McCartney, Jon; Medina, Victor; Merrell, Chad; Meza, Carlos; Miller, Robert; Phothisack, Thomas; Pittman, Alan; Rodriguez, Jose; Rosales, Carlos; Rosenow, Alvin; Ryder, Toby; Salas, Elias; Salinas, Eliseo; Sammons, Michael; Schmidt, Carl; Sheppard, Wayne; Sikes, Joshua; Son, Kye-hwan; Stockert, Jeremy; Tasayco, Fortunato; Tribe, Andrew; Tucker, Laymond; Tucker, Lonnie; Tunon, Virgilio; Us, Ruben; Us JR, Jose; Williamson, Philip

MAINE

Dancer, Lester; McClendon, Marilyn; Murry, Barry; Terry, Scott

MANITOBA

Boswell, Aaron; Buck, Robert; Frank, Wallace; Plante, Gilbert; Vedoya, Nathan

MARYLAND

Bennett, Martin; Blankenship, Ronnie; Brittain, John; Carr, Reynold; Castro Salas, Rolando; Choi, Joenggyu; Dowell, Mitchell; Heath, Kenneth; Jackson, James; Kim, Robert; Mackey, Robert; McQuitty, John; Moncada, Isaac; Moon, Seok; Nater, Jose; Nishio, Naoki; Nuon, Samuel; Rainey, Joel; Reynolds, Donald; Seo, Illwhan; Sheffield, Daniel; Stewart, Vickie; Udovich, Ellen; Watts, Brian; Woods, John; Woods, Justin; Yi, David; Zambrano, Ender

MASSACHUSETTS

Ablaza, Christopher; Allison, Brandon; Arias, Luis; Bass, Christopher; Biswa, Mani; Biswas, Paul; Brown, Steven; Buehner, Timothy; Byrd, James; Cabral, Thomas; Chewning, Matthew; Clark, Allyson; Colwell, Shane; Cook, Curtis; Daniels, Rebecca; Dean, Michael; Dos Reis, Manoel; Dunn, Charles; Figueroa, Jorge; Fisher, Joseph; Fontaine, Emmanuel; Galgoul, John; Ghising, Nima; James, Bruce; James, Christopher; Jeune, Jean; Lang, Earnest; Lopez, Efrain; Maclean, Juan; Magar, Bir; Mahon, Brian; McAlpin, Stephen; McDonald, Stephen; Nerger, Steven; Pillay, Soloman; Pokharel, Danny; Rai, Nar; Ramirez, Jose; Simeon, Marc; Souza, Josias; Sprinkle, Randy; Thomasson, James; Triani, Ricardo; Turley, Tanner; Vezikov, Jan; Weaver, Tra'Vorus; Williamson, Noel; Willis, Christopher; Wirth, Anthony; Wyatt, Joshua; Yeme, Claudio; Yoo, Youngil

MICHIGAN

Armstrong, Scott; Ballard, Glen; Bewley, Marc; Blanchard, Scott; Boling, Jeremy; Bosi, Renato; Bouyer, Coye; Bradley, Cynthia; Broeker, Donn; Burnett, Larry; Chappell, Timothy; Cung, Van; Durbin, Michael; Emmerling, Ronald; Ferrett, Bradley; Fountain, George; Greer, Darren; Holmgren, Chad; Howard, James; Johnson, Matthew; Klempp, Nicholas; Liese, Clifford; Longstaff Jr., David; Lor, Nomyee; Marcus, James; Medina, Gilberto; Medina, Juan; Miller, Justin; Park, Sang; Santos, Roberto; Sluka, Daniel; Smith, John; Taguinod, Pedro; Tengler, Thomas; Thompson, Christophere

MINNESOTA

Contreras, Efrain; Dyess, Steven; Goba, Daniel; Hart, Travis; Johnson, Scott; Lemaster, Jonathan; Melvin, Stephen; Nnadi, Matthew; Ray, Thomas; Satchwill, Aaron; Stockland, Robert; Sundeen, David; Vang, Tong; Wedekind, David

MISSISSIPPI

Williams, Gregory

Directories of Corporations

MISSOURI

Akins, Jerry; Austin, Gene; Bohning, Robert; Boone, Sean; Caddy, Zachary; Caldwell, Daniel; Conley, Christopher; Creath, Jim; Dawson, Jason; Fulton, Bryan; gaumer, Greg; Hedger, Gary; Hendricks II, Adrian; Hess, David; Hicks, Andrew; House, Jonathan; Keagy, Paul; Kearns, Matthew; Kenyon, David; King, Derrick; Lansdown, Brandon; Mathes, Chad; McCune, Kenneth; Mendoza, Luis; Moncada, Edwin; Oldham, Noah; Perry, Carlos; Petty, Kenneth; Sebag, Ednor; Simmons, Thomas; Simon, Eric; Smith, Brandon; Smith, Nathan; Stoddard, Adam; Stratton, Kevin; Ubukata, Yoshinori; Welch, Lynndon

MONTANA

Birky, Samuel; Crusch, Eric; Damron, Charles; Fowler, Mark; Hales, James; Hasenyager, Mark; Howeth, David; Hutcheson, Douglas; James, Terry; Johnson, William; Johnstone, Richard; Jones, Paul; Langley, Mark; Lawton, Jonathan; Lee, Noah; Liner, Michael; Merck, James; Payton, Gregory; Seddon, Paul; Shawgo, Gregory; Smith, Edward; Smith, Pamela; Stevenson, Sean; Swisher, Brodie; Tribble, Sean

NEBRASKA

Dale, Cecil; Elliott, Mark; Goombi, Ronald; Hansen, John; Jones, Mark; Lee, Richard; Liscom, Craig; McDonald, David; Moran, Bryant; Murillo, Gibran; Powell, William; Willett, Darren

NEVADA

Alsina, Mario; Aquino, Julius; Arnold, Terry; Brady, Kevin; Cho, Hang; Collins, James; Creecy, Neal; Dilone, Jose; Dollar, Jeremiah; Earley, David; Freiburger, Floyd; French, Matthew; French, Parker; Fronk, Scott; Frye, Sam; Gomez, Neftali; Hancock, James; Harwood, Paul; Hwang, Inmok; Kern, Theodore; Lawler, Melanie; Martin, William; Miller, Charles; Pabellon, Lambert; Perez, Hector; Ramos, Ernesto; Tomaselli, Ezekiel-Ethan; Vaughn, Charlie; Watson, Harry; White, Kevin

NEW BRUNSWICK

Jones, Derek; Storey, David

NEW HAMPSHIRE

Kruger, Robert; Santos, Miguel; Simonton, Sean

NEW JERSEY

Babenko, Ilya; Flores, Paul; Georges, Lesly; Hernandez, Pedro; Pearson, Jeremiah; Persson, David; Plunk, Lena

NEW MEXICO

Arreola, Raul; Bridge, Jared; Clymer, Daniel; Dixon, Connie; Englehart, David; Escobar, Pedro; Hernandez, Rony; Napier, Michael; Osburn, Derek; Pearce, Dan; Romero, Bennie; Sellers, Matthew; Smith, Joyce; Swann, Samuel; Tai, Anna; Taylor, Jack; Tillery, Joseph; Tovar, Juan; Turnbo, James; Williams, Merrell; Wilson, Scott

NEW YORK

Abreu, Pedro; Adhikary, Liton; Allampalli, Vijay; Allen, Steven; Arevalo, Brooke; Austin, Joshua; Bissell, Timothy; Biswa, Bhim; Button, David; Carter, Rebecca; Clayman, Christopher; Collins, Joshua; Creitz, Brian; Creswell, Kelli; Crouch, Mark; Doyle, James; Duke, Freddie; Duncan, Donald; Edwards, Charles; Emile, Jean; Field, John; Flannery, Michael; Florival, Jean; Goubran, Kareem; Keisling, Brooke; Kenney, Michael; Kovalenko, Slava; Kumar, Ananth; Kwak, Won; Lee, Gwang Ho; Mann, Andrew; Mehboob, Derick; Moncher, Habacuc; Namkung, Hyun; Neyhard, Zachary; Parascando, Raymond; Pierce, Sean; Ronoh, John; Russ, George; Russell, James; Sadler, Raleigh; Sahir, Setiady; Santiago, Jonathan; Saraj, Yousaf; Schneider, Ryan; Skora, Paul; Sneed, Elliott; Speed, Jonathan; Tubbs, Nathan; Wall, J.; Warren, Lyandon; Williams, David

NORTH CAROLINA

Darst, Bradley; Foy, Bobby; Gray, William; Lee, Richard; Leonard, Robert; Melton, Norma; Mungo, Pamela; Nelson, Zachary; O'Brien, Bradley; Reed, Charles; Ridley, John; Santos, Amaury; Schofield, James; Smith, Darrick; Smith, Jeffrey; Soriano, Guillermo; White, Raymond

NORTH DAKOTA

Brown, Tim; Fisher, John; MacDonald, Frederick; McNeal, Christopher; Medford, Morgan; Page, Will

NOVA SCOTIA

Cahill, James; Morrison, Hugh

<u>OHIO</u>

Badar, Manuel; Bannister, George; Baylor, Josh; Beike, Charles; Binns, Timothy; Blackledge, Edward; Blanco, Pedro; Brooks, Michael; Burton, Robert; Calloway, Jeffrey; Calzado-Rosado, Ruben; Cattell, John; Chambers, Robert; Chestnut, William; Clark, Gregory; Coker, Alan; Coley, Darrell; Coppedge, Horace; Crichton, Paul; Davenport, Travis; Dillard, Kenneth; Duffy, Daniel; Dullinger, Aaron; Ennes, Alex; Floro, Duane; Friedlein, James; Frye, Brian; Fulks, Dean; Gaines, Larry; Gajmer, Arjun; Ghimire, Raj; Green, Wayne; Halcombe, Richard; Harris, Antonio; Hawkins, Oliver; Helton, Jack; Herbst, Bradley; Hickerson, Jason; Hilderbran, Matthew; Holmes, Dennis; Jones, Martin; Kadariya, Bedanidhi; Kinner, Christopher; Kostelnik, Michael; Kovacs, Joel; Lauderdale, Dallas; Lenon, Joshua; Lin, David; Litchfield, Kevin; Long, Stephen; Mackens, Jonathan; McGuire, Joshua; Medina, Cutberto; Moss, Quinton; Odom, Randall; Owens, Stephen; Pardi, Albert; Parker, Lawrence; Parks, Michael; Phillips, Trevor; Pineda, Wady; Pope, John; Pound, Leona; Puckett, Michael; Pursel, William; Renfrow, Steven; Saunders, Douglas; Schroder, Jack; Sibcy, Douglas; Slack, Jason; Smith, Bruce; Smith, Gene; Smith, Jonathan; Snyder, David; Staton, Steven; Taylor, Rockwell; Thomas, Wade; Traverse, Edward; Velasquez, Jaime; Velasquez, LeAnna; Weems, Andrew; Weihrauch, Zachary; Wilford, Buckley; Wilson, Cory; Zhakunets, Oleh

OKLAHOMA

Aguilar, Carlos; Alvarez, Jose; Aviles, Roberto; Barnes, Philip; Baskin, Gregory; Beddow, Thomas; Berta, Sandor; Bettis, Paul; Bohn, Robert; Brock, Billy; Brunk, James; Buntt, David; Caceres, Daniel; Carmona, Jairo; Cin, Thawng; Clement, Chad; Conchos, Antonio; Copenhaver, Jason; Crabtree, James; Davis, Gary; Duncan, Charles; Falls, Rendon: Fincher, Russell: Flowers, Norman: Frizzell, Greg; Guillermo, Robert; Gunn, Rusty; Guzman, Ramon; Hague, Beau; Haile, Solomon; Hamblin, Ralph; Haokip, Konkhogin; Harden, Steve; Harris, Ruth; Hart, John-Mark; Harvey, Christopher; Hawkins, Gary; Hawkins, Roy; Haymes, Barry; Heffron, Jay; Her, Txarh; Holland, James; Holland, James; Holman, Allison; Huerta, Rosendo; Jackson, Kujanga; Jaimes, William; Jo, Yun-Ho; Jung, Shadrach; Kauahquo, Franklin; Kinder, Wesley; Larkin, Ray; Leafgreen, Debra; Lewis, Brian; Li, Chunhai; Lindsey, Eddie; Lowery, Cris; Lujan, Cristobal; Mang, Kap; Martin, Tyson; McAfee, Scott; McDonald, Andrew; McDowell, Jess; Namelo, Silas; Pacheco, Jesus; Penna, Gregory; Reyes, Gaspar; Rockwell, Donald; Rudrapathi, Chandra; Sanchez, Josefath; Scott, Samuel; Spears, Joseph; Spriggs, Delbert; Taylor, Jonathan; Taylor, Michael; Tiger, Donald; Toma, George; Tullis, Earnest; Tung, Hang; Tyler, Randell; Varela, Rigoberto; Vargas, Isaias; Voigt, Clayton; Whitehead, Elmer; Wilkerson, Joseph; Williams, Donald; Wilson, Robert

ONTARIO

Hauser, Michael; Kim, Jay; Lamme, Andrew; McGibbon, Gerald; Oldfield, David; Rittenhouse, Robert; Rourk, Christopher; Seaman, Michael; Smith, Daniel; Starzeba, Piotr; Sun, Qingshun; Suprunov, Yury; Tenkink, Marinus; Wasti, Robin; Worcester, John

OREGON

Alfaro, Boris; Allen, Ronald; Brown, Sam; Callaway, Kinne; Castro, Juan; Floyd, Gary; Holcomb, Clayton; Howeth, Joshua; Hughes, Wesley; Jolley, Matthew; Lukman, Michael; Rodruan, Prachan; Sloan, Bruce

PENNSYLVANIA

Autry, Christopher; Benjamin, Emmanuel; Bonhomette, Gerard; Chapman, Justin; Chripczuk, Mark; Chung, William; Cordray, Kenneth; Couch, Michael; Farag, Victor; Gedeon, Wadner; Gilles, Bernier; Hallman, Gail; Hernandez, Alberto; Hogan, James; Hopkins, Hal; Hylton, Robert; Jenkins, Clifford; Kieffer, Charles; Largent, Gibson; Lemmon, Tom; Losch, Pusey; Mackie, William; Manao, Roger; Morrison, William; Moshkovsky, Anatoly; Mounce, Gerald; Nerger, Michael; Nyakoon, Enoch; Paz, Edgardo; Pearson, David; Pilot, Douglas; Ratz, Jerzy; Reyes, Eduardo; Richardson, John; Ritchey, Jeffrey; Sholka, Oleksiy, Shook, Ashely; Smith, Stanley; Snyder, Larry; Talampas, Roger; Torres, Rafael; Turner, Robert; Velarde, Joseph; Wall, Richard; Whitworth, Barry; Williams, Stanley; Yanes, Pedro; Zellner, Mark

PRINCE EDWARD ISLAND

Tsai, Wen-Pei

PUERTO RICO

Aviles, Isai; Aviles, Pedro; Figueroa, Carmen; Lebron, Santiago; Leon, Luis; Lugo-Rivera, Roberto; Martinez, Junior; Medina, Carmelo; Morales, Jose; Rodriguez, Carlos; Rodriguez, Jose; Rodriguez-Meletiche, Juan; Santiago-Cruz, Samuel; Sepulveda, Jose; Valcarcel, Wilfredo

QUEBEC

Akinpelu, Michael; Avakian, Jacques; Chausse, Dominic; Pothier, David; Smith, Gary; Vining, Alonzo

RHODE ISLAND

Bankston, Calvin; Bass, Derek; Haynes, Andrew; Mancuso, Anthony; Mejia, Norbert

SASKATCHEWAN

Milne, Dennis

SOUTH CAROLINA

Avant, David; Barker, Ronald; Bazemore, Perry; Blasingame, Scott; Borrero, Benjamin; Bowers, Brandon; Bray, Stanley; Brigman, Walter; Case, David; Chambers, John; Coward, Ronald; De Jesus, Ruben; Dickerson, Frank; Disharoon, Randall; Dixon, Douglas; Dyer, Johnny; Frederick, Ant; Hanna, Zohair; Hipp, Brian; Kioko, Samuel; Kite, David; Lal, Sa; Lee, David; Logan, Brian; Martin, Carl; Mathis, Gary; McKee, Steven, Mincey, William; Molina, Jose; Morrison, Garry; Navarrete, Ruben; Ramirez, Luis; Rice, Timothy; Rodriguez, Samuel; Ruiz, Carlos; Sargent, Jeremy; Sewell, Adam; Shields, Gregory; Simmons, Paul; Spurlock, Adam; Stewart, Louanne; Swain, Charles; Tanner, Walter; Thrasher, Joel; Trammel, Mitch; Wallace, Michael; Wilds, Philip; Winburn, Andrew; Wright, William; Zamora, Raul

SOUTH DAKOTA

Berhow, Michael; Dancer, Justin; Hill, Leland; VanLandingham, David

TENNESSEE

Black, William; Bonner, Randall; Hodges, Thomas; Isham, James; McMullen, Lewis; Patterson, Margaret; Pool, Randell; Reynolds, Sheila; Teel, Gregory

TEXAS

Antonio, Hervin; Avila, Chuy; Bostick, Angelia; Burleson, Nicholas; Burris, Jonathan; Cho, Won; Christopher, Nitin; Christy, Mark; Clayton, Aaron; Cochran, John; Coy, Terrell; Dawood, Jalil; DeLuna, Christopher; Dunham, Luiz; Fleming, Timothy; Fuller, Bobby; Garcia, Mario; Gillett, Cameron; Gonzales, Paul; Gonzalez, Mario; Griffin, Jonathan; Gross, Steven; Halliday, Damon; Hays, Benjamin; Hemati, Iraj; Jamir, Kika; Khup, Pau; Kim, Hun; Landry, Clarence; Levant, Philip; Lopez, Rolando; Ngwolo, Patrick: Ngwolo, Patrick: Nyberg, Jon: Page, Russell; Park, Seung-Chul; Parrish, Scott; Prado, Norberto; Price, Danny; Pruitt, Michael; Puia, Sang; Richardson, Willis; Robison, Michael; Roblero, Olber; Said, Tharwat; Sanders, Jimmy; Serrato, Luis; Sloan, Bryan; Smith, Aaron; Snow, George; Sorrels, Brent; Takarada, Yutaka; Vavrosky, Peter; Villanueva, Gilberto; Williams, Chris; Zifer, Raymond

UTAH

Blinn, Kenneth; Booth, Ryan A, DeLoach, Josh; Edwards, Billy; Fox, Travis; Frye, Eric; Haeger, John; Hazelton, James; Hurlbut, Jeffrey; Hurlbut, Shayla; Lopez, Leonardo; Madden, Adam; Melendez, Jose; Parker, James; Porter, Myron; Santana, Juan; Spraggins, Dennis; Thomas, Geoffrey; Waldrop, Michael; Walker, Danny

VERMONT

Brown, Aaron; Conyers, Brian

VIRGIN ISLANDS

John, El

VIRGINIA

Aldridge, Randall; Bannister, Morris; Black, Druie; Chacon, Manuel; Cook, Roger; Custalow, Mark; Davis, Jonathan; Diaz Lopez, Habacuc; Fletcher, Darrell; Guardia, Sergio; Hembree, Brandon; Jessie, Kimberly; Jones, Ron; Kidd, Ronald; Kim, James; Knotts, Benjamin; Ko, Sang; Kwon, Yi; Lavinder, Timothy; Limato, Paul; Love, Richard; Mangieri, Fernando; Maritim, John; McDaniel, Paul; Orsatti, Louis; Payan, Carlos; Rodriguez, Edwin; Sanchez, Marisa; Shin, Sang; Singleton, Shawn; Sluss, Jeremiah; Thompson, Daniel; Turner, Jennifer; Wennersten, Wilhelm; Wyble, John

WASHINGTON

Arthur, Andrew; Benfield, Garry; Bote, Josif; Braswell, Vernon; Byrnes, Daniel; Carpenter, Keith; Chupik, Gary; Cook, Pendleton; Corbin, Timothy; Evans, Joseph; Flegal, Joe; Guest, Bradley; Guest, Carie; Habila, Haggai; Harper, Brian; Higginbotham, Robert; Hirpo, Yisehak; Hong, Soong-Yol; Irby, Gary; Kim, John; Lee, Eric; Lee, Hun; Lee, Won; Mainard, Warren; Mbala, Baron; McWhirter, Bevan; Montenegro, Ever; Nestico, Leonardo; Nguyen, Jonathan; Onggao, Jeremias; Peters, Philip; Pourian, Jamal Balam; Ramirez, Erik; Ramirez, Santos; Ray, Gary; Seo, Dooman; Shepard, Ronald; Staab, Bryan; Stebly, Dennis; Ward, Stephen; Wieser, Keith

WEST VIRGINIA

Atchley, Jacob; Barrow, Christopher; Basham, William; Boyer, Michel; Brown, Richard; Canfield, Rick; Carpenter, James; Carter, Roy; Cunningham, Danny; DeHart, Andrew; Drake, James; Green, Thomas; Harris, Paul; Inmon, Tony; Doseph, Jaryl; LaRue, Glenn; Minney, Charles; Mullins, Kevin; Noh, Sung Cheun; Osborne, Shay; Pilcher, Harold; Reed, John; Sligar, Ace; Smith, James; Whitaker, Scott

WISCONSIN

Brent, Joe; Cummings, Chad; Friebel, Robert; Hansen, Dennis; Her, Cher; Her, Nhia; Hopgood, Roy; Jozwiak, Aaron; Kott, David; Lee, Woongki; Millman, Mark; Short, Steven; Smith, Robert; Vang, Abraham

WYOMING

Bascue, Dale; Brown, Jeffrey; Crabtree, Drew; Creason, James; Edwards, Zachary; Graves, Deane; Kimzey, Brian; Mills, Richard; Montalvo, Elias; Porter, Mark; Sain, Alexander; Sain, Michael; Scott, James; Whalen, Donald

LIFEWAY CHRISTIAN RESOURCES Organized 1891

One LifeWay Plaza, Nashville, Tennessee 37234 Telephone: (615) 251-2000

OFFICE OF THE PRESIDENT THOM RAINER, Chief Executive Officer

Amy Jordan, Executive Assistant

OFFICE OF THE EXECUTIVE VICE-PRESIDENT

Brad Waggoner, Executive Vice-President Amy Thompson, Special Assistant Shanna Faulk, Executive Assistant

LIFEWAY INSIGHTS

Ed Stetzer, Vice-President
Dwayne Ewers, Executive Assistant
Scott McConnell, Associate Director, LifeWay Research
Lizette Beard, Project Manager
Daniel Price, Statistician
Paula Hancock, ACP, SBDS Coordinator
Matt Lowe, Research Assistant

Paul Fries, Director, Ministry Development Shirley Cross, Administrative Assistant

CORPORATE RELATIONS

Tom Hellams, Director Sharon Robinson, Administrative Assistant Ernie McAninch, Manager, Ministry Ventures Steve Gateley, Supervisor, E. C. Dargan Library Steve Drake, Director of Pastoral Relations

COMMUNICATIONS DEPARTMENT

Martin King, Director
Martin Duren, Social Media Strategist
Jonathan Howe, ELT Social Media Facilitator
Donna Grace, Administrative Assistant
Jon Wilke, Manager, Media Relations
Carol Pipes, Manager, Editorial Services
Polly House, Specialist, Corporate Communication
Russ Rankin, Coordinator, Corporate Visuals
Katie Shull, Graphic Designer

BROADMAN & HOLMAN PUBLISHING

Selma Wilson, Vice-President Sue Farmer, Executive Assistant to the Vice-President Melissa Fuller, Manager's Assistant Nicholas Gilbert, Fin Lead, Digital & Direct Paul Mikos, Manager, Digital Products William Glorioso, Coordinator, CrossBooks Aaron Linne, Manager, B&H Technology Brian Smith, Lead Graphic and Web Designer Kendra Purnell, Graphic Designer Justin Floyd, Software, Quality Assurance Tech Justin Johnson, UX & Content Quality Assurance Tech Bobby Reinsch, E-Business Tech Specialist Shelley Richardson, Business Systems Analyst Timothy Sledge, B&H Digital Graphic Designer Lauren Wood, Graphic Designer, Digital Stephanie Drummond, Strat. Support & Asset Curator

ASSOCIATE TO VICE-PRESIDENT B&H

Cossy Pachares, Associate to the VP
Debbie Walters, Administrative Assistant
Devin Maddox, Acquisitions & Dev Jr Editor
Jeremy Howard, Manager, Bibles & Ref Prod. Dev.
Steve Bond, Sr. Editor, Reference Books Acquis.
Ray Clendenen, Editor, B&H Academic
David Stabnow, Editor, Bibles, Ref & Comm
Micah Carter, HCSB Translation Spokesperson
James Koffman, Manager, Bus and Operations Analysis
Gary Wiggins, Lead, Bus & Opns Analysis
Gregory Scott, Lead Analyst, Bus & Ops Analysis
Rachel Spears, B&H Performance Analyst, Mktg

TRADE SALES DEPARTMENT
Craig Featherstone, Director
Robert VanFleteren, Sales Strategy & Effect Leader
Paula Thomas, Trade Sales Coordinator
James Phillips, Manager, Mass Mkt Sales, Channel Dev
Layza Cassidy, Key Acct Sales Rep Bilingual
David Humphrey, Key Account Sales Representative
Ashish Sam Thomas, Key Account Sales Coordinator
Jeffrey Cooley, Manager, Sales Channel Support Services
Paul Harrison, Latin Channel Devpt Strategist
James Cook, Senior Director, B&H International
Rolando Gonzalez, Manager, Spanish & Int'l Sales
Jackeline Rodriguez, Administrative Assistant
Margo Bradley, Manager, Int'l Sales and Telesales
Elizabeth Lopez, B&H Sales Rep. Bilingual

Frederick Evans, Manager, CBA Sales
David O'Brien, Sales Rep, CBA Key Accounts
Edward Barber, Sales Rep, CBA Key Accounts
Gary Sipes, Territory Sales Rep, CBA Ind
William McNatt, Territory Sales Rep, CBA Ind
Vicki Catoe, Key Account Sales Assistant
Susan Dawson, Territory Customer Contact Rep
Sandra Yates, Territory Customer Contact Rep
Nancy Temple, Territory Customer Contact Rep
Cheryl Frazier, Sales Support and Resource Rep
Martha Goostree, Sr. Manager, Customer Rel & Phone
Sales

Angela Baker, Key Account Lead Team Specialist Pamela Wiley, Acct Reconciliation Associate Barbara Ann Morgan, Trade Sales Assistant Deborah Boutwell, Key Account Team Assistant Rhonda Shelton, Key Account Team Assistant Matthew West, Manager, Global Dig & Gen Mkt Sales David Woodard, Data Manager

Heather Counsellor, Key Account Sales Assistant Charles Banks, Data Merchandising Coordinator

TRADE MARKETING OFFICE

Mary Katherine Hunt, Director Lindsay Ann Curtis, Administrative Assistant David Schrader, Manager, PR & Communications Robin Patterson, HCSB Bibles, Ref Span, Promo Manager

Jennifer McAfee, Specialist, Adv. & Trade Show David Myers, Social Media Associate

Amanda Nelson-Sloan, Mktg. Manager, Women's Publishing

Patrick Bonner, Marketing Strategist Trade Bks Laurel Teague, Coordinator, Trade Marketing Timothy Jordan, Mktg. Mgr., Bibles, Ref, Supp & S Carolina Adams, Spec, Data Mgt & Mktg Research

TRADE PRODUCTION

Ricky King, Director Adrian Johnson, Administrative Assistant Rebeca Mainord, Editorial Coordinator, Spanish Pub. Jeff Godby, Manager, Graphic Design Diana Lawrence, Graphic Designer Jennifer Allison, Graphic Designer Matt Stewart, Manager, Church and Ed. Supplies David Chandler, Manager, Trade Production Garry Fulton, Project Editor, Trade Prod Lloyd Mullens, Editor, Bibles & Reference Kevin Kunce, Bible Buyer Emily Ryan, Book Buyer / System Admin. Laura Dunkley, Buyer & Inv. Control, Supplies Jorge Roa, Oracle Data Coordinator Kimberly Stanford, Managing Editor, Trade Books Dean Richardson, Academic Project Editor Victoria Lee, Reprint & Proj. Editor, Trade Books Patricia Carter, Trade Prod Dev Dept. Assistant James Kilcullen, Manager, Digital Production Deidre Sims, Specialist, eBooks

WORDsearch

Micah Grooms, eBook Technician

David Seibert, Director Terrence, Van Someren, Manager, Direct Marketing Kristina Vandiver, Manager, eBook Development Rebecca Lee, eBook Developer Bayron Benitez, eBook Developer Armando Maese, eBook Developer Joe Hendley, eBook Developer Chris Lilly, eBook Developer Katherine Cornett, Administrator, eBook Dev Erica Robinson, eBook Developer Marvin Smith, eBook Developer Paul Valerio, eBook Developer Adam Cooper, Manager, Business Development Scott Winter, Manager, Business Development Richard Perry, Manager, Business Development Richard Milone, Specialist, Business Development Steven Ward, Manager, End User Training Linda Perry, End User Trainer Kelli Kelly, Manager, Operations Udo Hafner, Manager, Shipping Lori Roeckers, Administrative Assistant Austin Bush, Manager, Customer Sales & Tech Support

Ronald Richardson, Phone & Email Sales & Support Rep Paul Best, Phone & Email Sales & Support Rep Michael Giles, Phone & Email Sales & Support Rep Desiree Schreiner, Phone & Email Sales & Support Rep James Johnsen, Phone & Email Sales & Support Rep Debra Thiemann, Phone & Email Sales & Support Rep Dulian Garcia, Phone & Email Sales & Support Rep Theodore Douglas, Phone & Email Sales & Support Rep Larry Connally, Phone & Email Sales & Support Rep Michael Lechtenberger, Phone & Email Sales & Support Rep Support Rep

Andrew, Cogan, Manager, Desktop Product Dev David Scofield, Advanced Software Developer James Sandahl, Advanced Software Developer Derek Kurth, Manager, Digital Development

ACQUISITIONS AND STRATEGIC ALLIANCE

Vacant, Director
David Kimbrough, Editor, Acquisitions
Dawn Woods, Editor, Acquisitions & Dev.
Silvia Calcada, International Editor in Chief
Dan Lynch, Acquisitions Dev Editor (Kids)
Jedidah Coppenger, Acquisitions Ed, Leadership & CL
Cristina O'Shee, Editor, Spanish Publishing
Jean Eckenrode, Coordinator, Contracts & Licensing
Terri Solorio, Administrative Assistant
Jennifer Lyell, Manager, Trade Books
Julie Gwinn, Acquisitions and Dev Editor
James Baird, Manager, Academic Product Dev
Christopher Cowan, Academic Acquisitions and Proj
Andreas Kostenberger, Acquisitions Editor, B&H Acad
India Cannon-Harkless, Project Coordinator

BUSINESS & OPERATIONS ANALYSIS

Scott Baker, Director Donald Bynum, Bus & Oper Analyst, Production

FINANCE & BUSINESS SERVICES DIVISION

Jerry Rhyne, Vice-President and Chief Financial Officer Rachel Hatcher, Executive Assistant to the Vice-President Miles Shackleford, Director, Investment Services

Phyllis Kelley, Lead Portfolio Accountant Joan Stroud, Investment Services Assistant

Larry Cannon, General Counsel

arry Cannon, General Counsel
Constance Swinehart, Copyright Associate
Alan Phillips, Associate General Counsel
Mark Absher, Associate General Counsel
Laura Jernigan, Senior Risk & Insurance Specialist
Lori Ann Morrison, Paralegal
Diane Rivers, Legal Services Assistant

INTERNAL AUDIT

Kimberly Phegley, Director Chuck Webber, Lead Retail Internal Auditor Amy Duffer, Internal Auditor, Corporate Christy Cross, Internal Auditor II Brandon Puckett, Internal Auditor I

FINANCE DEPARTMENT

Joe Walker, Senior Director and Corporate Controller Beth Douglas, Administrative Assistant Craig Cox, Lead Budget & Financial Analyst Angela Cain, Analyst II David Grant, Senior Manager, General Accounting Section

Sylvia Wolfer, Reconciliation Assistant Linda Boyd, Finance Assistant Tamera Rives, Royalty Assistant Tracy Avery, Financial Systems Specialist Mike Stoops, Senior Corporate Financial Specialist Tim Slocum, Staff Accountant, SBU & Prod. Report Sue Carpenter, Staff Accountant, SBU & Corporate Support

Teresa Walters, Staff Accountant, SBU & Fixed Assets Carol Pinkston, Royalty Administrator Candace McGreevy, Finance Security Administrator

Shayne Gilpin, Manager, Accounts Payable Section

Wendell Jones, Supervisor, Retail Accounts Payable Edna Adams, Supervisor, Corporate Accounts Payable Donna Hale, Audit and Control Assistant

Teresa McCormack, Check Req Audit & Cntrol Asst Doug Pack, Suppliers Data Steward

Stacie Riley, Travel Audit Associate

Patricia Martin, Corp Acctg Audit Associate Lea Ann White, Supervisor, Corp PO & Retail Stmts

Mike Hamblin, Manager, Accounts Receivable Section Karen Sharp, Collections Coordinator

Tammy Durham, Lead Credit Associate

James Jordan, Manager, Credit & Collection Unit

Sharon Wiley, Customer Account Rep. Johnny Bilbrey, Key Account Credit and Collection Mercy Swander, Bi-lingual Credit and Collection Cindy Messer, Credit Services and Recon.

Brenda West, Senior Credit & Collection Associate

Darrell Bevill, Manager, Customer Accounts Unit Therese McClurg, Account Representative Jacquelene, Gourley, Account Representative Brenda Branch, Account Representative Patricia Edwards, Account Representative Sherri Galbreath, Key Account Credit and Collect Bettye Briggs, Lead Customer Account Rep Lori Smith, Lead Customer Accuont Rep

Debbie Fuson, Credit or Accounting Associate Steve Fox, Manager, Retail Financial Services Angela Sumner, Retail Store Accounting Associate

Linda Pfenning, Tax Assistant Monica Cody, Retail Store Acconting Associate Phillip Boshers, Retail Store Accounting Associate

Ray Baggett, Staff Accountant, Tax

Eric Byrd, Accounting Associate, Tax Charlotte Bradford, Specialist, Retail Accounting

HUMAN RESOURCES DEPARTMENT

Rusty Faulks, Director Jackie Atwood, Administrative Assistant Cynthia Croley, Manager, HR Technology Bill Cooper, Specialist, Employee Relations Jennifer Hunnicutt, Corp Policy & Forms Admin Chris Moss, Manager, Compensation & Benefits

Ron Samuels, Senior Specialist, Employee Benefits Ed Clark, Specialist, Compensation

Carrie Harris-Deal, Benefits Administrator

Gary Maggart, Manager, Recruiting and Staffing David Wright, Consultant, Recruiting Linda Ondrejcak, Consultant, Recruiting Tricia Murphy, Senior Specialist, Recruiting & Staffing Shyonne Petty, Recruiter, Temporary Employment

Scott Pryimak, Manager, Learning & Development Marlane Peak, Specialist, Learning & Development Tawni Dedman, Coordiantor, Learning & Development Chelsea Sanchez, Coordiantor, Learning & Development

Kirk Weimer, Manager, Payroll Section

Ellen Kidwell, Payroll Coordinator II Alicia Clawson, Payroll Coordinator I Bethany Vantrease, Payroll Specialist

CORPORATE SERVICES DEPARTMENT

Russell Vance, Director

Collene Hall, Administrative Assistant

David Bryan, Supervisor, Prepress & Print

Debra Smith, Customer Coordinator / Jr. Buyer Larry Tomlin, Four Color Press Operator Kevin Durr, Digital Press Operator

Ernest Fenn, Digital Prepress Technician Randy Hughes, Photographer

Christy Adkins, Supervisor / Print and Mail Production Jerry King, Print Services Cust Coord./Jr. Buyer

Robin Tenpenny, Manager, Travel and Administration Phyllis Hazelwood, Travel and Text Management

Willy Burns, Text Management Edit Associate Abbie Cox, Text Management Design Associate Pam Braswell, Text Management Design Associate Ruth Smith, Team Leader, Administrative Services Nancy Morrison, Travel Services Coordinator

Mike Whittle, Senior Manager, Business Support Services Michelle Marentette, Specialist, Space and Furnishing

Tom Lamb, Jr., Manager, Facility Operations

Scott Sullivant, Security Admin. Analyst James Simmons, Jr, Manager, Facility Engineering Jeff Anderson, Facility Planner/Scheduler

Kenny Spurlin, Facilities Supervisor

Michael Yarber, Audiovisual Technician Habtu Gebregiorgis, Mechanic, Prev Maintenance Brian Hill, Mechanic Prev Maintenance Timothy Hicks, Mechanic, Prev Maintenance Bobby Nees, Mechanic, Prev Maintenance Frank Tejeda, Mechanic, Prev Maintenance

LOGISTICS DEPARTMENT

Mike Harry, Director

Linda Kay Clark, Administrative Assistant

Rick Mathis, Supervisor, Corporate Procurement

Dan Manning, Jr., Specialist, Procurement/Production

Cindy Kim, Purchasing Agent

Rhonda Brown, Purchasing Agent Tracy Brooks, Sr. Purchasing Agent

Nathan Adams, Purchasing Agent

Gena Deere, Assistant DC Manager, Inventory Control Robert Peterson, Industrial Engineer, Level 3 Dianna Harrison, Supervisor, Inventory Control Nicole Hudson, Supervisor, Inventory Control

Rodney Cathey, General Manager, Lebanon Distribution Tammy Key, Supervisor, Logistics Davida Rutherford, Supervisor, Logistics Jennifer Painter, Supervisor, Logistics

Clinton Weavil, Supervisor, Logistics

John Pippin, Sr. Assistant DC / Manager Phillip Brown, Supervisor, Logistics

Donald Potts, Traffic Specialist

Timothy Sullivan, Manager, Supply Chain & Systems Kristin Rothe, Strategic Information Engineer Marcia McCord, Strategic Information Engineer Alice Johnson, Third Party Relationship Spec Cherish Sears, Supply Chain Analyst Bill Buckles, Supervisor, Industrial Engineer Tammy Bryant, Supervisor, Distribution Diane Trescott, Manager, Inbound Transportation

LIFEWAY CONFERENCE CENTERS

Byron Hill, Director
Blake Morgan, Lead Creative Artist
Edward Barnes, Manager, Programs
Timothy Darnell, Sales and Event Specialist
Melissa Inman, Manager, Sales & Marketing
Robin Hawkins, Sales Representative
Annette Frisby, Sales Representative
Eric Williamson, Church Sales Representative
Elizabeth Wilson, Sales Representative
James Dalton, Sales Coordinator

Ronald Springs, Manager, Ridgecrest Summer Camps
Phillip Berry, Staff – Prog Coord. Camp Ridgecresst
Sharon Aylestock, Staff-Prog Coord, Camp Crestridge
Christine Pineda, Camps Administrative Assistant
Marty Quinn, Sr., Maintenance Coordinator, RSC
Art Snead, Financial Analyst

LIFEWAY GLORIETA CONFERENCE CENTER

Hal Hill, Director

Joyce Martinez, Sr. Administrative Assistant
John Suggs, Manager, Operations
John Hoogendoorn, Manager, Facilities
James Villanueva, Preventative Maint Wkr/Propane
Patrick White, Leader, Water & Wastewater
Gregory Romero, Water, Wastewater & Auto Mechanic

RIDGECREST OPERATIONS

Bill Bowman, General Manager Melissa Marlowe, Administrative Associate Rose Verlander, Manager Event Coor. Catering Sales Krista Jessee, Event Coordinator Lindsay Sloas, Coordinator, Event Services Ken Turbyfill, Manager, Business Section Tom Huntley, Assistant General Manager Catherine Williams, Vol Coord/Event Coord Asst William Vickery, Event Services Unit Leader Jo Ann Turner, Satellite Unit Leader Perry Yoder, Service Unit Leader Mark Ricketts, Production Leader, Purch. & Adm. Randy Bagamary, Manager, Facility Management David Workman, Safety Leader Robin Wilson, Unit Leader Clifford Schlegelmilch, Preventive Maintenance Leader Kenneth Freeburg, Lead Carpenter Ted Higdon, Tech Services Unit Leader,

Cynthia Cannington, Senior Manager, Rooms Rebecca Johnson, Supervisor, Guest Housing Judith Patton, Laundry Leader Joyce Ledford, Sr. Supervisor, Reservations

LIFEWAY CHRISTIAN STORES DIVISION

Tim Vineyard, Vice-President Cheryl Moore, Executive Assistant to the Vice-President

DIRECT MARKETING DEPARTMENT

Vacant, Director

Mike Wilkins, Manager, Music Sales Unit Susan Jarrett, Telephone Sales Representative Cindy Butterworth, Office Coordinator Buyer David Edmonds, Coordinator, Catalog Store Stefanie Dillon, Coordinator, Customer Care Team James Hammett, Customer Service Rep. Bilingual Lila Rose, Associate, Customer Care Team Nathan Tingle, Associate, Customer Care Team Hang Huynh, Associate, Customer Care Team Joshua Cole, Associate, Customer Care Team Christina Pineiro, Associate, Customer Care Team Christy Traughber, Associate, Customer Care Team Ron Chandler, Manager, Direct Sales Section Gay Dean, Service Representative Jenny Taylor, Marketing Coordinator Sonya Chilous, Buyer/Inventory Associate

CSD FINANCIAL OPERATIONS

Barry Harms, Director
Heather Burczynski, Administrative Assistant
Melissa Mitchell, Director, Loss Prevention & Inv. Control
Daniel Daugherty, Investigator & Spec.
Thomas Courtney, Investigator, Loss Prevention
Donald Faires, Loss Prevention Analyst
Bob Klapwyk, Supervisor, Inventory Control
Clark Bond, Inventory Control Support Associate
Janice Schneidt, Inventory Control Analyst 1
Charles Layne, Inventory Control Analyst 1

Cynthia Floyd, Inventory Control Analyst 1

Vacant, Manager, Business Analysis Section
J. C. Haynes, Senior Financial Analyst
Andrew Hughes, Business Analyst
Kimberly Garner, Business Analyst III
Jeremy Bussell, Business Analyst II
Kristin Parks, Business and Financial Analyst

ASSOCIATE TO THE VICE PRESIDENT

Eric Glover, Associate to the Vice-President Cindy Kernagis, Administrative Assistant to the Associate Vice-President

John Babb, Director, Store Development Monica Palmer, Manager's Assistant Ryan Musser, Coord. Prop. Mgt and Leasing Melita Browning, Senior Lease Administrator Jack Keller, Sr. Manager, Store Planning and Construction

CSD MARKETING & BUSINESS SUPPORT

Vacant, Director

Harold King, Senior Manager, Retail Training Sven Blomberg, Specialist, Organizational Perf. Jonelle Capps, LCS Corporate Associate Kim Cox, Retail Training Office Coordinator Gregory Freeman, Manager, Knowledge Management

iregory Freeman, Manager, Knowledge Ma Jeff Gilliam, Project Manager

CSD MARKETING

Perry Chancey, Director
David Hobbs, Special Projects Manager
Janet Jones, Administrative Assistant
Lori Adams, Manager, Customer Information Marketing
Darrell Turner, Analyst, Customer Information
Marketing
Emily Watson, Analyst II, CIM

Jim Carlton, Manager, Creative Services
Cooper Kandler, Editor, Retail Mkg. Comm.
Linda Bowen, Lead Designer
Jerry Mayhew, Advertising Artist
Guy Johnson, Advertising Artist
Dan Newsom, Production Graphic Designer
Bradford Blackman, Advertising Artist
Elizabeth Baker, Creative Writer

Gregory Petree, Manager, Marketing Planning Nathan Magness, Marketing and Promotions Coord. Amy Flowers, Coordinator, Planning Team David Ecrement, Manager, Media and Events Barbara Hamilton, Lead Print Adv. & Prod. Coord. Ronald Young, Buyer, Corp. Procurement Janell Fadler, Loc Store Mktg & Spec Proj Coord Ellen Hairr, National Marketing Project Coord. Sheila Brown, Local Store Marketing Coord. Sherry Ivy, Production Coordinator

LIFEWAY CHRISTIAN STORE DIVISION

Vacant, Director, Retail Merch & Store Operations

RETAIL STORE OPERATIONS

Michael Houston, Director Jennifer Ryan, Administrative Assistant Lisa Jennette, Administrative Assistant Hugh Hunter, Manager in Training

Jeremy Cohn, Manager in Training

Michael Hernandez, Manager in Training

RETAIL STORE OPS CAMPUS DISTRICT

Walker Downs, Director

Timothy Harrelson, Academic Buyer

Andrew Sherwood, Academic, Buyer 1

Andy Morris, Manager, Union Campus Store Chad Poorman, Assistant Manager

William Eldridge, Assistant Manager (LM) Joshua Whetstine, Manager, Southern Campus Store

Daniel Smith, Assistant Manager Ronald Hays, Assistant Manager (LM)

Darren Draeger, Manager, Golden Gate Campus Store Brantley Scott, Manager, New Orleans Campus Store

Cory Barnes, Assistant Manager William Jackson, Assistant Manager (LM)

Mark Smith, Manager, Southeastern Campus Store

Lawrence White, Assistant Manager (LM) Johan Wessels, Manager, Southwestern Campus Store Tamera Currie, Assistant Manager (LM)

Debra Richerson, Manager, Midwestern Campus Store Rebecca McGinnis, Assistant Manager

Kirsten Andreson, Manager, Moody Campus Store Audrey Ellis, Assistant Manager Gabriel Swift, Assistant Manager (LM)

Elaine Sisk, Manager, Ridgecrest, North Carolina Store Ann Dillingham, Assistant Manager (LM)

RETAIL STORE OPS ASSOCIATE DIRECTOR

Gary Eaton, Associate to the Director Alice Gossage, Administrative Assistant Robert Tennille, Jr., Manager, Store Operations, Admin Jo Kelley, Administrative Assistant

CSD WEST REGION

Chris Rodgers, Director Jann Greene, Administrative Assistant

CSD WEST REGION

David Pigg, Director W1 Robert Romney, Manager, Murray, Utah Russel Brockmeier, Assistant Manager (LM) Ryan Lilly, Manager, Paducah, Kentucky Pauletta Smoot, Assistant Manager (LM) Lynette Yates, Manager, Carterville, Illinois David Utley, Assistant Manager (LM) Francine Evans, Manager, Bridgeton, Missouri Barbara Brooks, Assistant Manager (LM) Lawrence O'Keefe, Manager, Topeka, Kansas Logan Appenfeller, Assistant Manager (LM)

David Meador, Manager, Beaverton, Oregon John Dotson, Assistant Manager (LM) James Schelley, Manager, Spokane, Washington Marion Blosser, Assistant Manager (LM) Thomas Hyde, Manager, Centennial, Colorado Hans Edlund, Assistant Manager (LM) Janet Steen, Manager, Kansas City, Missouri Kim Hartsock, Assistant Manager (LM) Michael Wilson, Manager, Cape Girardeau, Missouri Sheila Gray, Assistant Manager (LM) Kyle Gomez, Manager, Brea, California Wendy Gonzalez, Assistant Manager Jordyn Eichenberger, Assistant Manager (LM) Craig Stout, Manager, Olathe, Kansas Genna Ferrell, Assistant Manager (LM) Craig Bartels, Manager, Edina, Minnesota Michelle O'Hara Kobi, Assistant Manager (LM) Paula Brown, Manager, Maple Grove, Minnesota Sandra Stokes, Assistant Manager (LM) Gregory Borgen, Manager, Woodbury, Minnesota Donald Albee, Assistant Manager (LM) Cheryl Dickson, Manager, Burnsville, Minnesota Linda Pederson, Assistant Manager (LM) Franklin Waller, Manager, Coon Rapids, Minnesota

Megan Kirby, Assistant Manager (LM) Karl Freeman, Manager, Tustin, California

Laura Kreyche, Assistant Manager (LM) Jan Watkins, Manager, Tukwila, Washington Tim Weltz, Assistant Manager (LM)

CSD WEST REGION

William McGregor, Director, District W2 Lowell Bowen, Manager, Springfield, Missouri Debra McGarry, Assistant Manager (LM) Christopher Crosswhite, Manager, Flower Mound, Texas Sheila Staats, Assistant Manager (LM) Matthew Burrow, Manager, Plano, Texas Jeffrey Boyd, Assistant Manager (LM) Vacant, Manager, Fort Worth, Texas Stephanie Forsyth, Assistant Manager (LM) Lance Marrs, Manager, Memphis East, Tennessee Cliff VanNostrand, IV, Assistant Manager (LM) Ralph Owen, Manager, Memphis South, Tennessee

Jarrod Thomas, Assistant Manager (LM) Ryan Bogard, Manager, Oklahoma City, Oklahoma Richard Bouchard, Manager, Tulsa, Oklahoma Linda Johnson, Assistant Manager (LM)

Vincent Wyatt, Manager, Arlington, Texas Lisa Kennedy, Assistant Manager (LM)

Sam Colletti, Manager, Mesquite, Texas Drew Altom, Manager, Hurst, Texas

Miranda Sparks, Assistant Manager (LM)

Michael Bickett, Manager, Lubbock, Texas Sandra Cruz, Assistant Manager (LM)

Greg Stinnett, Manager, Little Rock, Arkansas Leslie Plant, Assistant Manager

Sharon Watson, Assistant Manager (LM) James Drake, Manager, Fort Smith, Arkansas Paul Eardensohn, Assistant Manager (LM)

James Marconi, Manager, Jonesboro, Arkansas Elizabeth Stivers, Assistant Manager (LM)

Steve Judkins, Manager, Amarillo, Texas John White, Assistant Manager

Cindy Blake, Assistant Manager (LM) Christopher Tesar, Manager, Sherman, Texas

Jerry Dowd, Assistant Manager (LM) Mary Gowen, Manager, Southaven, Mississippi David Burgess, Assistant Manager (LM) Greg Card, Manager, Texarkana, Texas Jeffery Patterson, Assistant Manager (LM) Mark Gibson, Manager, Hot Springs, Arkansas Adam Brown, Assistant Manager (LM) David Stephens, Manager, Abilene, Texas Mary Dezell, Assistant Manager (LM) Keith Newton, Manager, Rogers, Arkansas George Brown, Jr., Assistant Manager (LM)

CSD WEST REGION Larry Wilson, Director, District W3 Jeffrey Verlander, Manager, Tyler, Texas Royce Rosenhauch, Assistant Manager Susan Mouser, Assistant Manager (LM) Deborah Begley, Manager, Austin, Texas Detra Anderson, Assistant Manager (LM) Mark Qualls, Manager, Longview, Texas Dean Hanssen, Assistant Manager (LM) Gary Baltrusch, Manager, Monroe, Louisiana Michele Pray, Assistant Manager (LM) Danny Stone, Manager, Katy, Texas Byron Jones, Assistant Manager Wanda Drummond, Assistant Manager (LM) Roger Wise, Manager, Alexandria, Louisiana Pamela Williamson, Assistant Manager (LM) Martha Poe, Manager, El Paso, Texas Olga Maynard, Assistant Manager (LM) David Scheffer, Manager, Webster, Texas Janet Burton, Assistant Manager (LM) Jonathan Gallegly, Manager, Conroe, Texas Charmaine Ermey, Assistant Manager Jamie Blalock, Assistant Manager (LM) Alicia Lowery, Manager, Gulfport, Mississippi James Henderson, Assistant Manager (LM) Terri Dusenberry, Manager, Temple, Texas Justin Garcia, Assistant Manager (LM) Sadie Burton, Manager, San Antonio, Texas Michael Trevino, Assistant Manager (LM) Richard Hudson, Manager, Shreveport, Louisiana James Scott, Assistant Manager Christopher Keeny, Assistant Manager (LM) Mike Jolly, Manager, Jackson, Mississippi William Kelly, Assistant Manager Grace Quarles, Assistant Manager (LM) Mark Rodgers, Manager, Baton Rouge, Louisiana Sharon Whittemore, Assistant Manager Bridget Tillman, Assistant Manager (LM) James Peterson, Manager, Beaumont, Texas Lynne Wittung, Assistant Manager Bobbe Wright, Assistant Manager (LM) Becky Merrywell, Manager, Humble, Texas

Shelton Easley, Assistant Manager (LM) Scott Doughty, Manager, Houston NW Store Mike Bovender, Assistant Manager Damaris Perez, Assistant Manager (LM) Glenn Hawley, Manager, Meridian, Mississippi Joshua Marks, Assistant Manager (LM) Gary Loftin, Manager, Houston SW, Texas Stephanie Morris, Assistant Manager (LM) Steven Blake, Manager, Hattiesburg, Mississippi Curtis Austin, Assistant Manager Lisa Madaris, Assistant Manager (LM)

CSD EAST REGION

Zachary Lang, Director Marilyn Leonard, Administrative Assistant

CSD EAST REGION Eddy Perry, Director, District E3 David Abernathy, Manager, Morrow, Georgia Velma Wilson, Assistant Manager (LM) Marc Amason, Manager, Kennesaw, Georgia Gary Stevens, Assistant Manager (LM) Kimon Woosley, Manager, Brandon, Florida Renee Green, Assistant Manager (LM) Shawn Sullivan, Manager, Conyers, Georgia John Elliott, Assistant Manager (LM) Rick Stevens, Manager, Buford, Georgia Michelle Luscre, Assistant Manager Margaret Weiss, Assistant Manager (LM) William Lvnn, Jr., Manager, Columbus, Georgia Pam Moore, Assistant Manager Minnie Besaw, Assistant Manager (LM) Mark McMillan, Manager, Tallahassee, Florida Nathan Wright, Assistant Manager (LM) Jeffrey Lynn, Manager, Douglasville, Georgia Terri Bowens, Assistant Manager (LM) Cheryl Warren, Manager, Macon, Georgia Mike Bertram, Manager, Albany, Georgia Kelli Massey, Assistant Manager (LM) Ron Kegley, Manager, Jacksonville West, Florida Angela Gibson, Assistant Manager (LM) Maggie Wright, Manager, Tampa, Florida William Daugherty, Assistant Manager (LM) Vacant, Manager, North Charleston, South Carolina Joshua Crawford, Manager in Training Cynthia Wells, Assistant Manager (LM) Adam Farris, Manager, Hixson, Tennessee Stephen Archer, Assistant Manager (LM) Jason Hart, Manager, Cleveland, Tennessee Connie Powers, Assistant Manager (LM) Amy Brossette, Manager, Davie, Florida Carolyn Bonner, Assistant Manager (LM) David Forister, Manager, Jacksonville, Florida Sarah Coughlin, Assistant Manager Julie Turner, Assistant Manager (LM) Billy Ennis, Manager, Orlando, Florida Rebekah Rabon, Assistant Manager Kevin Forbes, Manager, Savannah, Georgia Betty Elkins, Assistant Manager (LM) Justin Watson, Assistant Manager (LM) Johnny Smith, Manager, Chattanooga, Tennessee Debbie Hodges, Assistant Manager

CSD EAST REGION

Vacant, Director, District E4 David Love, Manager, Franklin, Tennessee Rebekah Shepherd, Assistant Manager Michael Brennan, Assistant Manager (LM) Scott Tarver, Manager, Huntsville, Alabama Wanda Reeves, Assistant Manager (LM) Linda Singletary, Manager, Dothan, Alabama Leslie Bruley, Assistant Manager (LM) Joseph Coppage, Manager, Murfreesboro, Tennessee Ruth Himbert, Assistant Manager (LM)

Priscilla Boley, Assistant Manager (LM)

Hal Perdue, Manager, Augusta, Georgia

Bryant Neal, Assistant Manager Lynn Hollis, Assistant Manager (LM) Roger Smith, Manager, Pensacola, Florida Kevin Hasty, Assistant Manager (LM)

Chris McCormick, Manager, Tupelo, Mississippi Melanie Bruce, Assistant Manager Remona Long, Assistant Manager (LM)

Dana Cooper, Manager, Owensboro, Kentucky Joshua Baldwin, Assistant Manager (LM)

Matt Jaggers, Manager, Nashville, Tennessee

Dianne King, Assistant Manager

Becky Brooks, Assistant Manager (LM)

Gaby Maxner, Manager, Birmingham South, Alabama Thomas Craig, Assistant Manager (LM)

Jerry Sager, Manager, Birmingham NE, Alabama Christopher Malone, Assistant Manager

Karyn Yerbey, Manager, Florence, Alabama Kyle Ellis, Assistant Manager (LM)

Sandra Corbin, Manager, Clarksville, Tennessee Brenda Fye, Assistant Manager (LM)

Marsha Somerville, Manager, Bowling Green, Kentucky Ashley McFarland, Assistant Manager (LM)

Christine Greiner, Manager, Hendersonville, Tennessee Darvin Harp, Assistant Manager (LM)

Louis Johnson, Manager, Tuscaloosa, Alabama Jason Humphries, Assistant Manager (LM)

Brandon Felder, Manager, Decatur, Alabama Sandra Cole, Assistant Manager (LM)

Jonathan Moore, Manager, Destin, Florida Andrea Kinsey, Assistant Manager (LM)

Ben Blasingame, Manager, Mobile, Alabama

Clayton Slaughter, Assistant Manager (LM)

Victor Ivester, Manager, Montgomery, Alabama William Anderson, Assistant Manager Cassandra Pierce, Assistant Manager (LM)

Eric Stephens, Manager, Oxford, Alabama James Roberts, Assistant Manager (LM)

Teresa Renfroe, Manager, Birmingham SE, Alabama Gertrude Sykes, Assistant Manager (LM)

Ralph Capps, III, Manager, Mt. Juliet, Tennessee Jami Dragan, Assistant Manager (LM)

Troy Carter, Manager, Cookeville, Tennessee Leigh Terry, Assistant Manager (LM)

CSD EAST REGION

Bob Fuller, Director, District E1 Patrick Hayes, Manager in Training

Scott Zaborowski, Manager, Toledo, Ohio Maurice Baker, Assistant Manager (LM)

Scott Bailey, Louisville, Kentucky

Mary Middlebrooks, Assistant Manager Karen Meredith, Assistant Manager (LM)

Mark Reiss, Manager, Lexington, Kentucky

Lynn Hall, Assistant Manager Barbara Walker, Assistant Manager (LM)

Larry Porter, Manager, Elizabethtown, Kentucky

Ron Brady, Manager, Columbus N., Ohio

Anna Keefer, Assistant Manager Sharen Rice, Assistant Manager (LM)

Scott Glover, Manager, Reynoldsburg, Ohio Janet Washburn, Assistant Manager (LM)

Tim Cremean, Manager, Columbus West, Ohio Patricia Ratliff, Assistant Manager (LM)

Timothy McDonald, Manager, Indianapolis, Indiana Mary Schuck, Assistant Manager

Roberta Carlson, Assistant Manager (LM)

Alan Hankins, Manager, Springfield, Virginia

Jeanie Ervin, Assistant Manager

Cynthia Stewart, Manager, Baltimore, Maryland Charlotte Goins, Assistant Manager

Michael Lechleitner, Manager, York, Pennsylvania Abigail Miller Assistant Manager

David Lohss, Assistant Manager (LM)

Doug Wilkinson, Manager, Chambersburg, Pennsylvania Justin Hoke, Assistant Manager (LM)

Diane Armstrong, Manager, Hagerstown, Maryland Aaron Miller, Assistant Manager (LM)

Daniel Clement, Manager, Newport News, Virginia Chloe Butts, Assistant Manager (LM)

Vacant, Manager, Harrisburg, Pennsylvania Jana Speck, Assistant Manager (LM)

Leigh Ann Armstrong, Manager, Chesapeake, Virginia Walter VanDavier, Assistant Manager (LM)

Ryan Baysden, Manager, Glen Allen, Virginia Susan Bernhardt, Senior Assistant Manager (LM)

David Shaffer, Manager, Midlothian, Virginia Teresa Hague, Assistant Manager (LM)

Timothy Shoemaker, Manager, Roanoke, Virginia Lisa Shelor, Assistant Manager (LM)

Vacant, Manager, Fredericksburg, Virginia Robert Turner, Assistant Manager (LM)

James Hall, Manager, Richmond, Kentucky Knox Rizarri, Assistant Manager, (LM)

George Barth, Manager, Lynchburg, Virginia Steve Gilliatt, Assistant Manager (LM)

CSD EAST REGION

Rex Williams, Director, District E2

April Clodfelter, Manager, Hickory, North Carolina Kreg Cheshire, Manager, Johnson City, Tennessee

Amanda Hutchins, Assistant Manager

Robert Rose, Manager, Charlotte, North Carolina Youa Lewis, Assistant Manager

Monica Cooper-Walser, Manager, Winston-Salem, North Carolina

Tiffany Elliott, Assistant Manager (LM)

Aaron Wilson, Manager, Gastonia, North Carolina Susan Young, Assistant Manager (LM)

Gary Miles, Manager, Cary, North Carolina Laura Curry, Assistant Manager (LM)

Rocco Ritorto, Manager, Anderson, South Carolina

William Barenkamp, II, Manager, Knoxville W, Tennessee Ruby Callis, Assistant Manager

Rodney Wilson, Assistant Manager

Joel Shearon, Manager, Florence, South Carolina

Daniel Henderson, Manager, Rocky Mountain, North

Robin Kelly, Assistant Manager (LM)

Bryan Eckardt, Manager, Myrtle Beach, South Carolina Deborah Carroll, Assistant Manager (LM)

Steve Srobel, Manager, Greensboro, North Carolina Diane Tucker, Assistant Manager (LM)

Ed Page, Manager, Pineville, North Carolina

Amber Butts, Assistant Manager (LM)

Derek Suggs, Manager, Kingsport, Tennessee Amy Daily, Assistant Manager (LM)

Michael Dubose, Manager, Raleigh, North Carolina Greg Sessoms, Manager, Asheville, North Carolina

Jennifer Carlson, Assistant Manager (LM) Russ Evans, Manager, Columbia, South Carolina

Roger Acton, Assistant Manager (LM) Bryan Boone, Manager, Greenville, South Carolina

Directories of Corporations

Rebecca Beard, Assistant Manager (LM) Kimberly Harris, Manager, Morristown, Tennessee Jacqueline Barnes, Assistant Manager (LM) Richard Hall, Manager, Knoxville E, Tennessee

Steve Hall, Assistant Manager (LM)

Jean Ellis, Manager, Danville, Virginia

Ronald Jones, Jr., Manager, Fayetteville, North Carolina Robin Macanas, Assistant Manager (LM)

Kyle Friar, Manager, Burlington, North Carolina Amanda Martineau, Assistant Manager (LM)

CSD MERCHANDISING 2

Troy Donaldson, Director Sherian Denton, Administrative Assistant Jay Wallis, Merchandise Projects Manager Stacie Weavil, Manager, Visual Merchandising Rvan Westbrooks, Specialist, Visual Merchandising

MERCHANDISE PLANNING AND CONTROL

Carl Thompson, Director Robert Morrison, Merchandise Planner II Joseph Holmes, Merchandise Planner I Johnna Smith, Manager, Merchandise Services Leticia Templeton, Inventory Associate Yvonne Cunningham, Inventory Associate

DIVISION MERCHANDISING 2

Mick Rowland, Director

Tonya Moss, Manager's Assistant

Donald Mencke, Specialist, Merch Promotions

Alison Stacey, Manager, Retail Merchandising

Gregory Swanner, Buyer III Angela Bauer, Buyer III

Kirsten Hicks, Buyer II

David Tanner, Manager, Retail Merchandising

Neil Miller, Buyer I

Michael Robbins, Buyer III

Donald Baldwin, Buyer III

Franklin Kennedy, Buyer III

Rachel McRae, Buyer III

John Redding, Buyer II

MERCHANDISE ADMINISTRATION

John Jared, Director

Bob Osburn, Manager, Merchandise Support

Teresa Edwards, Database Assistant

Janie Ralph, Associate Buyer, New Stores, Events

James Hale, Specialist, Data Development

Craig Bitterling, Merchandising Retail Analyst

Alma Holland, Database Coordinator

Brenda Adams, Store Communications Associate

Brenda Link, Database Associate

Tommy Baggott, Manager, Merchandise Operation

Mark Garrison, Merchandiser II

Joey Hammond, Mer I, Program /Supplies

Polly Harding, Merchandiser I

Myra McMahan, Merchandiser I

Lorene Lindsey, Merchandiser I

Ruth Anderson, Merchandiser I, Bibles/Ref.

Patricia Harris, Merchandiser I, DC

LIFEWAY CHURCH RESOURCES DIVISION

Eric Geiger, Vice President

Heather Nunn, Executive Assistant to the VP

DISCIPLESHIP

Michael Kelley, Director

Robert Tims, Discipleship Strategist

Brandon Hiltibidal, Discipleship Strategist Laura Magness, Content Editor

Andrew Shurson, Content Editor

Meredith Teasle, Content Editor

LIFEWAY CHURCH RESOURCES

Earl Roberson, Associate VP

CRD MARKETING OFFICE

Jon Emery, Director

Cristi Boulter, Administrative Assistant

Cindy Landes, Team Leader, Marketing/Strat

John Stiles, Specialist, Marketing

Kris Seidenkranz, Marketing Strategist

Kimberly Ostrosky, Campaign Designer/Unica Expert

Rudy Kish, Marketing Strategist

Robin Yates, Marketing Associate

Misti Frazier, Marketing Associate

Linda Glorioso, Marketing Exhibit Coordinator

Rhonda Buescher, Manager, Media Bus Dev Magazines

Susan Beasley, Administrative Assistant

Scott Hancock, Mag Adv & Audience Dev Specialist

CUSTOMER SERVICE

Janice Bell, Director

Cathy Harper, Manager, Operations Unit

Steve Wheeler, Customer Service Trainer

Rachel Swaner, ACD Systems Coordinator

Patrick Canfield, Specialist, Customer Care

Cindy Harris, Training Associate Becky Rau, Specialist, Customer Care

Gloria Sanford, Data Associate

Melissa Hall, Adjustment Resource Specialist Phyllis Young, Unit Administrator, Phone & Events

Eva Herndon, Supervisor, Events Registration

Teresa Wayman, Specialist, Events Registration

Becky Oakes, Specialist, Events Registration Financial

James Whitby, Supervisor, Telephone Team 1

Jessica Hupp, Domestic Trade Accounts Rep Rhonda Anthony, Supervisor, Telephone Team 2

Robert Torbert, Jr., Supervisor, Intl Customer Service

Team

Joshua Krebs, International Trade Rep Owen Jones, Unit Administrator, Adj & Order Entry Unit

Kathy Lansford, Order Mgnt QA Associate

Brittanie Thompson, Order Mgnt QA Associate Joshua Hartz, Supervisor, Web Customer Support

Michael Corl, Web Support Analyst Sidney Wallace, Internet Representative

Alex Derry, Internet Representative Ron Parham, Web Support Analyst

Jonathan Leath, Internet Representative

Angela Walker, Supervisor, Customer Response Allison Marshall, Specialist, Cust Res Team Resource

CRD TECHNOLOGY & MEDIA

Thomas Gilbert, Director

Kathy Perry, Administrative Assistant

Brian Krebs, Analyst, Business Information

David Watts, Business Analyst

ShawnMarie Frazier, Analyst, Business Information

Kristin Freudenthal. Software Quality Assurance Tech

Matthew Morris, Manager, Transmedia Content

Stephanie Salvatore, Specialist, Transmedia Design Judy Hewitt, Sr. Specialist, Transmedia Content

Melissa Finn, Specialist, Transmedia Content

David Johnson, Specialist, Transmedia Content

Dustin Smith, Specialist, Transmedia Content

Christopher Elliott, Producer, Transmedia Content

MEDIA OFFICE

Justin Diel. Director

Alissa Oma, Administrative Assistant

Darrel Girardier, Manager, Creative Development

Rick Simms, Senior Creative Producer

Bill Cox, Media Strat & Creative Produce Lynne Norris, Media Project Producer

Neil Hoppe, Media Project Producer

Travis Hawkins, Creative Producer

Lisa Turner, Producer, Media Project

Erin Moon, Creative Producer

Micah Lanier, Graphic Designer

Cameron Childs, Media Project Producer

Matthew Hail, Creative Producer

Scott Mills, Manager, LifeWay Films

Angela Flatt, Coordinator, LifeWay Films

Kevin Jarrell, Manager, Media Production

Stephen Fralick, Technical Specialist

Kenneth Adams, Multimedia Developer

Joshua Webb, Event Media Specialist

Charles Farthing, Event Lighting Producer Frederick Whitaker, Producer, Media Systems

Phillips LeBeau, Video Editor

Darlene Moreland, Coordinator, Media Production

Justin Wylie, Multimedia Developer

CHURCH PARTNERSHIPS

Bret Robbe, Director

Sherri Downing, Administrative Assistant

James Perry, Associational Partner

Harold Pinto, Director, Espanol & International

Troy Wilson, Media Logistics Coordinator

Karla Solis, Sales Coordinator, Intl & Espanol

Kevin Rudd, Canada Solutions Partner

Ann Cretin, Asia/Australia Solutions Partner

Luis Lopez, Espanol USA Lead Solutions Partner

Jorge Claudio, Latin Amer & Sp Solutions Partner

Patrick Regalado, Espanol USA Solutions Partner David Trammel, Manager, Western Church Partnership

Russell Richardson, Church Partner

Kenneth Lupton, Church Partner

William Ford, Church Partner

Steve Taylor, Church Partner

Larry Golden, Church Partner

Kenneth Marler, Church Partner

Kevin Roberts, Church Partner

Gary Jennings, Church Partner

Samuel Galloway, Church Partner

Ralph Tone, Church Partner

Dan Garland, Manager, Eastern Church Partnership

Keith Feather. Church Partner

Aaron Tolbert Church Partner

Charles Gaines, Church Partner

Edward Clay, Church Partner Michael Gentry, Church Partner

Thomas Crocker, Church Partner

Richard Edfeldt, Church Partner

Jeffery Eads, Church Partner

David Burt, Church Partner

Richard West, Church Partner

Renate Paradise, Administrative Assistant

Doug Merritt, Manager, National Strategist & Spec Ops

Doug Akers, Specialist, Training & Tactics

Michael Smith, Church Partner, Small Church

Melissa Stewart, Sr. Church Solutions Specialist

Jill Niehaus, Specialist, Networks Support

BLACK AND URBAN CHURCH

Vacant, Director

Jeffrey Curtis, Church Partner

Charles Grant, Church Partner

Beth Watson, Event Project Coordinator

FINANCE AND CHURCH INFORMATION

Mike White, Director

Leslie Mayo, Operational Analyst & Assistant

Timothy Davis, Church Information Analyst

Adam Creel, Business Analyst

William Peter, Analyst, Church Information

Wayne Moore, Jr., Manager, Business Analyst

Gregory Moser, Business Analyst

Jennifer O'Neill, Business Analyst

David Yowell, Business Analyst Stephen Fancher, Business Analyst

Elizabeth Dickson, Business Analyst

Tanya Bogart, Business Analyst

Mike Puckett, Sr. Manager, Procurement

Martha Weaver, Specialist, Product Development

Nathan Sledge, Sr. Inventory Specialist

Cynthia Lumpkin, Specialist, Product Development

Royce Armstrong, Specialist, Product Costing

Candy Gibson, Specialist, Product Costing

Linda Bond, Reprint Specialist

Catherine Waller-Newcomb, Buyer Shelia Traughber, Sr. Buyer

Melissa Pettus, Buver

Candve Cochran, Buyer

Sharon Turrentine, Product Data Associate

LIFEWAY CHURCH RESOURCES

Bill Craig, Director of Publishing

Angel Ortiz, Team Leader, Publishing

Oscar Fernandez, Sr. Team Leader, Publishing

Elizabeth Works, Content Editor

Michelle Swafford, Production Editor

STUDENT MINISTRY

Ben Trueblood, Director

Patricia Baker, Administrative Assistant

Kristina McCloskey, Team Leader, Student Mkt-Strat

Nathaniel Farro, Graphic Designer

Joe Hicks, Manager, Camps & Events

Rachel Trammell, Department Assistant

Mark Robbins, Event Coordinator

Kyle Cravens, Event Coordinator Jana Spooner, Event Coordinator

Julie Plunk, Event Coordinator

Megan Ruble, Event Coord/Camp/Rec Specialist

John Wiley, Event Project Coordinator Nana Sheradin, Administrative Assistant James Davis, Manager, Student Life Development Bethany Murray, Administrative Assistant Graham Hill, Specialist, Event Management Jared Brown, Specialist, Event Management Tanya Smith, Human Resources Generalist Zachary Condie, Ministry Event Associate Madison Terry, Ministry Event Associate John Childress, Ministry Event Associate Corey Elliott, Ministry Event Associate Marvin, Francis, Creative Leader for Events

Taylor Hide, Video Producer
Jacob Brantley, Producer
William McClendon, Staff Writer

Bryan Belknap, Leader, Marketing/Creative Timothy Bailey, Web Producer

Laurel-Dawn McBurney, Graphic Designer Patrick Henley, Web Producer Aaron Ammon, Marketing Spec/Event Katherine Owens, Graphic Designer Jenna DeWitt, Graphic Designer

Virginia Ramsey, Manager, Information Systems Hannah Letson, Receptionist/Cust Service Rep Macey Phelps, Church Care Associate

Bradley Barnett, Manager, Student Life Operations Christopher Kulow, Master Carpenter/Facil Coord Robin McNeese, Event Resources Coordinator

Amanda Glover, Team Leader, Ministry Event
Danielle Sullivan, Coordinator, Property/Venue
Melissa Nicholson, Coordinator, Mission Project
Audra Swafford, Coordinator, Ministry Event
Blaire Wickham, Coordinator, Ministry Event
Lesley Blanton, Coordinator, Ministry Event
Angela Terry, Coordinator, Ministry Event

Brett Mims, Leader, Finance Team
John Bailey, Manager, World Changers & Power Plant
Paul Turner, WC City Strategy Coordinator
Kyle Wiltshire, Coord., World Changers Strategy
Jonathan Hodge, National Missionary
David Mac Neill, Coord., Power Plant Strategy
Joseph Swann, National Missionary
James Scott, Jr., National Missionary
William Kisner, National Missionary
William Kagay, National Missionary
Stephen Eddleman, National Missionary

STUDENT MINISTRY PUBLISHING

Jeff Pratt, Director Michael Wakefield, Team Leader, Publishing Chad Jordan, Team Leader, Publishing Charles Long, Graphic Designer Alicia Claxton, Content Editor Chris Swain. Content Editor Andrew McLean, Content Editor Mandy Crow, Content Editor Karen Daniel. Content Editor Amy Lyon, Graphic Designer Kaitlin McIntosh, Graphic Designer Scott Latta, Editor, Content & Production Angela Reed, Production Editor Tessa Morrell, Production Editor Jennifer Hooks, Production Editor Katharine Williamson, Production Editor

YOUNG ADULT MINISTRY

Vacant, Director

KIDS MINISTRY

Lance Howerton, Director
Kimberly Bennett, Administrative Assistant
Andrew Dukes, Event Coordiantor
Jerry Wooley, Specialist, VBS Ministry
Jerry Vogel, Specialist, Kids Ministry
Klista Storts, Specialist, Kids Ministry
William Emeott, Specialist Kids Ministry
William Emeott, Specialist Kids Ministry
Courtney Baker, Team Ldr, Kids Mkt Strategist
Pamela Goodwin, Graphic Designer
Roberta Lehman, Marketing Specialist
Katherine DeCillo, Specialist, Mktg Social Media
Jeremy Echols, Manager, Kids Camps & Events

KIDS MINISTRY PUBLISHING

Jana Magruder, Director William Summey, Jr., Team Leader, Publishing Samuel Capps, Team Leader, Publishing Debbie Ruth, Content Editor Rhonda VanCleave, Team Leader, Publishing Michael Tyrrell, Graphic Designer Claire Apple, Graphic Designer Michael Lang, Graphic Designer Tracey Rogers, Content Editor Gordon Brown, Graphic Designer Brenda Parrish, Content Editor Melita Thomas, Content Editor Carol Tomlinson, Content Editor Candace Powell, Production Editor Jennifer Brady. Production Editor Barbara Love, Production Editor Brenda Frazier, Production Editor Kelly Mikhailiuk, Production Editor Bethany Brown, Production Editor Landry Holmes, Manager, Kids Publishing Jennifer Hall, Publication Assistant Jeffry Land, Team Leader, Publishing James Hargrave, Content Editor Rachel Coe. Content Editor Timothy Pollard, Team Leader, Publishing Kathryn Collins, Content Editor Mitch Mann, Graphic Dseigner Jacquelyn Jones, Graphic Designer Edward Maksimowicz, Graphic Designer Cheryl Lewis, Content Editor Dathan Hale, Content Editor Shelly Harris, Content Editor Helen Owens, Content Editor Jessica Shippen, Graphic Designer Linda Grammer, Graphic Designer Jeremy Cornelius, Graphic Designer Andrew Scates, Graphic Designer Alyssa Jones, Content Editor Mary Carlisle, Content Editor Valerie Cowan, Production Editor Linda Gardner, Content Editor Andrea Hultman, Production Editor Susan Bailey, Production Editor Mary Bradley, Production Editor Erika Scrimpshire, Production Editor Rachel Myrick, Production Editor

ADULT MINISTRY

Faith Whatley, Director

Tracie Cook, Administrative Assistant

Rebekah Loyd, Manager, Adult Marketing

Mary Brown, Strategist, Marketing

Chad DeBoard, Graphic Designer

Leigh Ann Dans, Graphic Designer

Darren Wiedman, Specialist, Marketing

Larissa Arnault, Specialist, Marketing

Deborah Whisenant, Specialist, Marketing Amy Jacobs, Strategist, Marketing

Roger Poindexter, Strategist, Marketing

Linda Denton, Strategist, Marketing

Phil Davis, Strategist, Marketing

Sarah Hobbs, Graphic Designer

Christopher Harlan, Specialist, Marketing & Social

ADULT LIVE EVENTS OFFICE

Paige Greene, Director, Women's Ministry T&E

William Noe, Event Coordintor

Carol Riley, Administrative Assistant

Adrienne Lindsey, Event Associate

Patricia Murphy, Event Coordinator

Betsy Langmade, Event Coordinator

Clark Lawrence, Event Coordinator

Melissa Wilson, Event Coordinator Lindsey Castleman, Event Project Coordinator

Tammy Slayton, Event Project Coordinator

DIGITAL ADULT EVENTS

James Porterfield, Director

Michaele McCloud. Event Coordinator

Katie Winters. Event Coordinator

ADULT PUBLISHING

Philip Nation, Director

Joel Polk, Production Editor

Sam House, Jr., Specialist, Author Relations

Trevin Wax, Team Leader, Publishing

Karen Bell, Administrative Assistant Karen Sanders, Sr. Administrative Assistant

Deborah Johnson, Manager Adult MinMagazines & Dev

Chandra Bennett, Team Leader, Publishing

Ivey Beckman, Content Editor

Christina Kearney, Specialist, Graphic Design

Dawn Wyse, Graphic Designer

Rene Holt, Content Editor

Pam Nixon, Content Editor

Brenda Shoemake, Specialist, Digital Content

Dawn Hollomon, Content Editor

Tamara Drolsum, Content Editor

Stacey Owens, Content & Production Editor

Nancy Comeaux, Production Editor

Kenneth Braddy, Jr., Manager, Ad Min Ongoing Bible St

Peggy Neeley, Sr. Publication Assistant

Cynthia Thompson, Publication Assistant

Darin Clark, Specialist, Graphic Design

Dwayne McCrary, Team Leader, Publishing

Geraldon Howell, Jr., Content Editor

Lynn Pryor, Team Leader

Janice Meier, Content Editor

Ross McLaren, Content Editor

Michael Livingstone, Content Editor

Jeffrey Holder, Content Editor

Curtis Honts. Content Editor

James Jackson, Content Editor

David Briscoe, Content Editor

Karen Dockrey, Content Editor

Brent Bruce, Graphic Designer

Beverly Sonnier, Content Editor

Daniel Stephenson, Specialist, Digital Content

Nicole Childress, Graphic Designer

Brenda Harris, Content Editor

John Dent, Content Editor

Amber Vaden, Content Editor

Daniel Davis, Editor, Content & Production

Adam York, Content Editor

Pat Phillips, Production Editor

Timothy Lynch, Production Editor

Lee Bailey, Production Editor

Christopher Richards, Production Editor

Amy Lowe, Manager, Adult Min Short Term Study

Michelle Hicks, Team Leader, Publishing

Dale McCleskey, Content Editor

Christopher Johnson, Team Leader, Publishing

Brian Daniel, Team Leader, Publishing

Heather Wetherington, Graphic Designer

Jonathan Rodda, Graphic Designer

Richard Gass, Content Editor

David Haney, Content Editor

Sharon Roberts, Content Editor

Samuel O'Neal, Content Editor

Gena Rogers, Content Editor

Lauren Randalls, Graphic Designer

Lindsey Bush, Content Editor

Rebecca Cipriani, Editor, Content & Production Denise Wells, Graphic Designer

Megan Hamby, Production Editor

CHURCH EDUCATION

Bruce Raley, Director

Chris Adams, Sr. Specialist, Women's Ministry

Wayne Poling, Sr. Specialist, Sunday School

Alan Raughton, Specialist, Adult Ministry Mark Whitt, Specialist, Nat'l Coll Min & Young Adult

Claude King, Specialist, Discipleship

Jason Ellerbrook, Specialist Men's Ministry Sergio Arce, Discipleship Specialist

David Apple, Specialist, Adult Ministry

Patricia Holley, Event Project Coordinator

Mary Collingsworth, Event Project Coordinator

SMALL GROUPS

Vacant, Director

SUNDAY SCHOOL

David Francis, Director

Sharon Burroughs, Administrative Assistant

WORSHIP

Michael Harland, Director

Renee Hardwick, Administrative Assistant

Craig Adams, Manager, Worship Resc Development

Amy Little, Copyright Administrator

Wendell McGuirk, Graphic Design Specialist

Bruce Cokeroft, Project Leader

Kenneth Barker, Project Leader

Daniel Zaloudik, Project Coordinator

Vicki Dvoracek, Product Development Specialist

Michael Russo, Technical Graphic Coordinator

Charles Sinclair, Project Coordinator Brian Brown, Manager, Worship Sales & Bus Development

Karen Gilchrist, Marketing Strategist

Timothy Henning, Coordinator, Music Clubs & Plans Michael Rice, Solutions Catalog Producer Lawrence St. John, Strategist, Bus Development Ernest Bleam, Worship Music Sales Supv Strat Celia Powers, Events Associate, Worship Connie Jarrell, Music Account Rep Jennifer Chambers, Music Account Rep Emily Roberts, Music Account Rep. Bryan Williams, Music Account Rep. Sheila Brown, Music Account Rep. Desiree Whitlock, Music Account Rep. Ryan McArthur, Music Account Rep. Joseph Hunter, Music Account Rep. Scott Dotta, Technical Service Rep. Daren Wells, Technical Service Rep. Lynsey Delp, Administrative Assistant

LEADERSHIP

James Adkins, Director Kevin Spratt, Leadership Specialist Kailey Black, Content Coordinator Lydia McMillan, Specialist, Leadership Content Teresa Jenkins, Administrative Assistant

Cheryl Marting, Connection Coordinator

James Bethany, Graphic Design Specialist

William Mancini, Director

CONSULTING

James Randall, Manager, Auxano Consulting Patrick Bowick, Auxano Lead Navigator Michael Gammill, Auxano Lead Navigator Bryan Rose, Auxano Lead Navigator Robert Adams, Coordinator, Vision Room Gary Grider, Manager, Consulting Services Douglas McMichen, Auxano Lead Navigator Andrea Kandler, Administrative Assistant Gary Nicholson, Manager, Church Architecture Steven Newton, Lead Architectural Navigator Regina Thompson, Architect

Kara Stokes, Architectural Drafter I Mark Traylor, Architectural Drafter I

Theresa Rice, Production Coord. & Admin Assistant

LIFEWAY TECHNOLOGY DIVISION

Vacant, Vice-President and Chief Information Officer Jeff Rozell, Associate to the Vice President Tracy Cothran, Administrative Assistant to the

Associate VP

Terry Boney, Manager, Tech Assets and Compliance Barry Waggoner, Systems Administrator Gayle Kee, Manager, TD Finance and Security

Daniel Ladisa, Financial Analyst, TD Joyce Anderson, Manager's Assistant Natalie Smith, Network Security Specialist Tracy Oden, Network Security Specialist

Vacant, Manager, Project Management Office Michelle Watkins, Manager, Tech Project, Advanced Troy West, Manager, Tech Project, Advanced Sandra Simpson, Manager, Tech Project, Advanced Rhonda Stewart, Manager, Technology Project Advanced

LaTonya Marsh, Advanced Business Analyst Lisa Ferron, Technical Business Analyst

ENTERPRISE TECHNOLOGIES

Vacant, Director

TD SUPPORT TECHNOLOGIES

Richard Langeland, Director
Kim Loftis, Supervisor, Business Technology
Jonathan Reeves, Application Developer, Adv
Paula Manners, Application Developer, Adv
Bill Greer, Application Developer
Chad Price, Application Developer
Joseph Tennent, Application Developer, Assoc
Joseph Steimle, Client Services Eng., Assoc
Nancy Marks, Manager, Telecom & End User Services
Becky Day, Coordinator
Kevin Cecil, Advanced Application Specialist

Kevin Cecil, Advanced Application Specialist Duane Kilby, Advanced Application Specialist Mary Maclennan, Sr. Quality Assurance Engineer Jeanne Burnet, Telecommunications Applications Engineer

Matt Barber, Application Specialist Royce Pendley, Telecommunications Application Engineer

John Atkins, OA Analyst/Engineer

Laura Edwards, Supervisor, Client Services Analyst
Daniel Williams, Client Services Analyst, Advanced
Melinda Pippin, Client Services Analyst Advanced
Luke Keultjes, Client Services Analyst

Richard Stephenson, Supervisor, Client Services Engineer Bryan Unsell, Advanced Client Services Engineer Steve Choatie, Client Services Engineer Matt Shoemake, Client Services Engineer Brant Taylor, Client Services Engineer Rick Spurgeon, Manager, Development

Joseph Testa, Application Developer, Advisory Mike Crain, Sr. Supervisor, Systems Engineer Roger Epps, Advanced Client Services Analyst Phyllis Hooper, Client Services Engineer Joan Jackson, Client Services Analyst Carl Wade, Client Services Analyst Evelyn Litchford, Client Services Analyst

Steve Wilcox, Supervisor, Systems Engineer John Cook, Application Specialist James Johnston, Systems Engineer

BUSINESS TECHNOLOGIES

Robert Tudor, Director
Gaby Richards, Administrative Assistant
James Garrett, Senior Manager, Infrastructure and Ops
Stanley Ragan, Computer Operations Adm, Ad
Burt Empson, Computer Operations Admin.
Bob Heeth, Senior Advanced Systems Administrator
Mike Galloway, Advanced Systems Administrator
Mark Sneed, Advanced Systems Administrator
Randy Alexander, Advanced Systems Administrator
David Elliott, Advanced Systems Administrator
Erick Kendall, Advanced Systems Middleware
Engineer
Walter Fore, II, Advanced Systems Middleware

Walter Fore, II, Advanced Systems Middleware Engineer Mark Bradford, Systems Middleware Engineerr

Terry Bridges, Systems Administrator
Timothy Newcomb, Systems Administrator
Constance Hawks, Database Developer
Anton Coleman, Systems Administrator
Michael Ramsey, Systems Administrator, Assoc.
Jeremy Duncan, Systems Administrator Assocr
Benjamin Hauk, Supervisor, Systems Engineer
David Jamieson, Manager, Business Technology

Charles Bailey, Advanced Application Developer Norman Koon, Advanced Application Developer Richard Murdock, Application Developer Marilyn Spicer, Application Analyst

Bill Dockrey, Manager, Business Technology Donna Williams, Advanced Application Analyst Roger Campbell, Advanced Application Developer Thomas Williams, Jr., Application Developer

Jacquelyn Young, Manager, Business Technology Scott Hawkins, Advanced Application Developer William Wright, Advanced Application Developer Darrin Fuqua, Application Developer

Loyd Dill, Application Analyst

William Walker, Application Developer Emmett Wood, Application Analyst Sheryl Eastridge, Application Analyst Maryanne Maulbeck, Application Analyst

Jason McCleskey, Application Developer Amy Goolsby, Application Analyst Jeffrey Yeager, Supervisor, Business Technology

Lynn Goolsby, Manager, Lifeway.com Jeffrey Mikres, Managing Director, Digital Tech John Jastrow, Application Developer, Advances Russell White, Application Developer, Advanced Tyler Poschel, Developer, Mobil Applications

STRATEGIC TECHNOLOGIES

Robert Brown, Director

Earl Nobles, Enterprise Architect Lisa Hall, Manager, Development

sa Hail, Manager, Development
Susan Messamore, Advanced Application Developer
Wesley Plunk, Advanced Application Developer
Jason Carter, Application Developer, Advanced
Christy West, Application Developer

Chris Bowman, Manager, Business Intelligence

Duane Freudenthal, Application Analyst Dina Reed, Database Developer, Int.

Stephen Williams, Supervisor, Customer Data Steward
Melissa Lackey, Customer Data Steward

Lisa Traughber, Advanced Customer Data Steward

Michael Shaw, Manager, Application Development

Daniel Palma, Advanced Application Developer John Harris, Application Developer

Austin Pernell, Application Developer, Assoc Bobbi Martin, Web Designer

James Forrester, Supervisor, Data Management

Dora Eddula, Application Developer, Adv Allen Tinius, Systems Database Admin, Adv

Joseph White, Database Developer, Ad Paul Pruett, Application Developer, Adv

Christopher Beasley, Application Developer, Adv

Roger Davis, Application Developer, Adv

Dwayne Benefield, Advanced Application Developer

Amos Wood, Application Developer, Adv

Steven Ford, Advanced Application Developer Bradley Plumlee, Systems Database Administrator

Dwayne Adams, Database Developer Michael Hack, Application Developer

Rob Vann, Application Developer

ENTERPRISE DIGITAL STRATEGY

Vacant, Director

Vacant, Managing Director, Digital Strategy

ECOMMERCE & LIFEWAY.COM

David Thoma, Director

Scott Allen, Application Specialist, Advanced

Ken Dean, Application Specialist

Tyler Litton, Application Specialist, Assoc.

Leah Claytor, Administrative Assistant

Lynette Jones, Manager, Marketing Merchandise

Timothy Huffine, Advertising Sales Strategist

Keith Hatton, Strategist, Marketing & Merchandise

Valerie Hancock, Strategist, Online Content

Brian Bauman, Strategist, Marketing & Merchandise Julie Langmade, Strategist, Marketing & Merchandise

John Cade, Social Commerce Strategist

Ray Sadler, Video Merchandising Strategist Jeff Large, Online Content Editor

Glenn Castleberry, Email Specialist

Daniel Kassis, Online Content Editor

John Clark, Manager, Business Operations

Jennifer Wingard, Strategist, Business Dev & Pla David Hargrove, Strategist, Solutions Catalog

Bruce Aderholt, Data Analytics Strategist

Zach Delph, Solutions Catalog Producer

Carol Mills, Solutions Catalog Producer

Tamra Wright, Solutions Catalog Producer

Stephen Polizzotto, Analyst, Search & Data

Joshua Lyon, Search Engine Mkt & Data Analyst Jacob Fentress, Supervisor, Cust Experience & Creative

Nicholas Pruitt, Lead Web Designer

Joseph Croasdaile, Web Designer

Kyle Willett, Web Designer

Justin Aven, Web Designer
Shawn Daniel, Web Designer III

Brandon Woodall, Web Designer III

Robert Deal, Web Designer II

Steven St. Clair, Web Designer II

GOLDEN GATE BAPTIST THEOLOGICAL SEMINARY

Established 1944

201 Seminary Drive, Mill Valley, California 94941 Telephone: (415) 380-1300 • FAX: (415) 380-1302 JEFF IORG, President

FACULTY

- Jeff Iorg, BA, MDiv, DMin, President
- William O. Crews, BA, BD, LHD, DD, DMin, President Emeritus
- Michael Ahn, BA, MA, MDiv, PhD, Associate Professor of New Testament Studies
- Gary P. Arbino, BA, MDiv, PhD, Professor of Archeology and Old Testament Interpretation
- Mark Bradley, BS, MDiv, PhD, Associate Professor of Leadership Skills Formation
- Kelly Campbell, BS, MLS, MATS, Assistant Professor of Theological Research
- Chris Chun, BA, MDiv, ThM, PhD, Associate Professor of Church History
- Phillip Conner, BA, MDiv, MACE, DMin, EdD, Professor of Ministry
- Don Dent, BA, MDiv, DMiss, Associate Professor of Missions
- Leslie Dodrill, BS, MARE, PhD, Associate Professor of Educational Leadership
- Rodrick K. Durst, BA, MDiv, PhD, Professor of Historical Theology
- Leroy Gainey, BA, MDiv, PhD, Professor of Educational Leadership
- Harry A. Hahne, BS, MDiv, ThD, Associate Professor of New Testament Studies
- Lisa Hoff, BA, MAIS, MDiv, Assistant Professor of Intercultural Studies
- David W. Johnson, BA, MDiv, DMin, PhD, Associate Professor of New Testament Studies
- Richard Johnstone, BA, MDiv, DMin, Associate Professor of Leadership Formation
- D. Allan Karr, BA, MDiv, PhD, Associate Professor of Church Planting
- Paul G. Kelly, BA, MDiv, ThM, PhD, Associate Professor of Educational Leadership
- Joseph J. Kim, BS, MS, MACE, PhD, Associate Professor of Intercultural Education

- R. Michael Kuykendall, BA, MDiv, PhD, Professor of New Testament Studies
- Prosperly Lyngdoh, BTh, MA, DMiss, Associate Professor of Missions
- Gary W. McCoy, BME, MCM, DWS, DMA, Professor of Worship and Church Music
- D. Michael Martin, BA, MDiv, PhD, Professor of New Testament Studies
- Richard R. Melick, Jr., BA, MDiv, PhD, Distinguised Professor of New Testament Studies
- Shera Melick, BS, RN, MS, EdD, Associate Professor of Educational Leadership
- Glenn Prescott, BA, MDiv, DMin, Associate Professor of Ministry
- John W. Shouse, BA, MDiv, STM, PhD, Professor of Christian Theology
- Paul Allen Smith, BA, MDiv, PhD, Associate Professor of Old Testament Studies
- Debbie Steele, BS, MS, MA, ThM, PhD, Associate Professor of Christian Counseling
- Reginald C. Thomas, BA, MDiv, DMin, Assistant Associate Professor of Leadership Skills Formation
- Stephen Veteto, BS, MDiv, PhD, Associate Professor of New Testament Studies
- Earl Waggoner, BA, MDiv, PhD, Associate Professor of Theology and Church History
- R. Gregg Watson, BA, MDiv, PhD, Associate Professor of Old Testament Studies
- Paul Wegner, BA, MDiv, ThM, PhD, Professor of Old Testament Studies
- Timothy Wiarda, BA, MA, PhD, Professor of New Testament Studies
- James L. Wilson, BA, MDiv, DMin, Associate Professor of Leadership Skills Formation
- Kon H. Yang, BM, MDiv, PhD, Associate Professor of Old Testament Studies

ADMINISTRATION

- Jeff Iorg, BA, MDiv, DMin, President
- William O. Crews, BA, BD, LHD, DD, DMin, President Emeritus
- C. Don Beall, BA, MDiv, Director, Contextualized Leadership Development
- Mark Bradley, BS, MDiv, PhD, Director, Pacific Northwest Campus
- Kelly Campbell, BS, MLS, MTS, Director of Library Services
- Jeff Colbert, Director of Information Technology Don Dent, BA, MDiv, DMiss, Director of Kim School of
- Global Missions
 Rodrick K. Durst, BA, MDiv, PhD, Director, eCampus and
- Master of Divinity Program Robert Dvorak, BS, Director of Facilities Management
- Phyllis Evans, BA, Director of Communications

- David Young Hwan Gill, BA, MDiv, MACE, DMin,
 Director of Korean English Bilingual Program
- Gary Groat, BS, MBA, Vice President for Business and Finance
- Adam Groza, BS, MDiv, ThM, PhD, Vice President of Enrollment and Student Services
- David W. Johnson, BA, MDiv, PhD, Director, Arizona Campus
- D. Michael Martin, BA, MDiv, PhD, Vice President for Academic Affairs and Academic Dean
- Richard R. Melick, Jr., BA, MDiv, PhD, Director, Academic Graduate Studies Program
- Jennifer Peach, BS, MDiv, Registrar
- Glenn Prescott, BA, MDiv, DMin, Director, Theological Field Education
- Karen Robinson, BA, MACE, Director of Enrollment Management

Victor Vanloo, BA, MDiv, Director of Development Stephen Veteto, BS, MDiv, PhD, Director, Rocky Mountain Campus Earl Waggoner, BA, MDiv, PhD, Director, Southern California Campus Harry Weaver, BS, Controller Christi Williams, BS, MAEL, Director, Golden Gate Academy James Wilson, BA, MDiv, DMin, Director, Doctor of Ministry Program

MIDWESTERN BAPTIST THEOLOGICAL SEMINARY Established 1957

5001 North Oak Trafficway, Kansas City, Missouri 64118 Telephone: (816) 414-3700

JASON K. ALLEN, President

FACULTY

- Jason K. Allen, BS, MDiv, PhD, President Thomas Jerrell Sutton, BA, MDiv, PhD, Dean of the Faculty, Vice President for Academic Development
- Thorvald B. Madsen II, BA, MA, MDiv, PhD, Dean of Midwestern Baptist College, SBC
- James L. Anderson, BA, MDiv, ThD, Chancellor Pro Tem, Midwestern Baptist College, SBC, Professor of Biblical Studies
- Stephen J. Andrews, BA, MDiv, ThM, MPhil, PhD, Professor of Old Testament, Hebrew and Archaeology
- Matthew B. Arbo, BA, MA, ThM, PhD, Assistant Professor of Ethics
- Ben E. Awbrey, BS, MDiv, ThD, Professor of Preaching J. Alan Branch, BBA, MDiv, PhD, Professor of Christian Ethics
- Timothy T. Chong, BA, MDiv, STM, PhD, Associate Professor of Theology
- Christopher K. Cornine, BA, MS, PhD, Appointed Assistant Professor of Counseling
- Larry L. Cornine, BS, MA, MS, EdD, PhD, Associate Professor of Pastoral Care and Counseling
- Theodore E. Davis, BTH, MDiv, MA, DMin, Associate Professor of Christian Education
- Eric A. Foley, BS, MACM, DMA, Assistant Professor of Church Music
- Radu Gheorghita, BS, MDiv, PhD, Associate Professor of Biblical Studies
- Ronald T. Habermas, BRE, MDiv, MA, PhD, Professor of Discipleship and Christian EducationRobin D. Hadaway, BA, MDiv, ThD, DMin, Professor of
- Missions
 Redney A. Harrison, R.A. MDiv. MACE, DMin, Associate
- Rodney A. Harrison, BA, MDiv, MACE, DMin, Associate Professor of Christian Education
- Michael Hawkins, BA, MDiv, DMin, Assistant Professor of Pastoral Ministry

- N. Blake Hearson, BA, MA, MDiv, MPhil, PhD, Associate Professor of Old Testament and Hebrew
- Ronald V. Huggins, BFA, MCS, ThD, Associate Professor of New Testament and Greek
- Thomas Paul Johnston, BA, MDiv, PhD, Professor of Evangelism
- John R. Lee, BM, MDiv, PhD, Assistant Professor of New Testament
- Thorvald B. Madsen II, BA, MA, MDiv, PhD, Professor of New Testament, Ethics and Philosophy
- Robert J. Matz, BE, MDiv, Instructor of Theology
- Morlee H. Maynard, BS, MRE, DEdMin, Professor of Christian Education
- David M. McAlpin, BA, MDiv, PhD, Associate Professor of Biblical Interpretation
- Michael D. McMullen, BD, MTh, PhD, PGCE, Professor of Church History
- Tony L. Preston, BS, MDiv, DMin, Professor of Pastoral Leadership
- Minsoo Sim, BA, MRE, MDiv, PhD, Appointed Assistant Professor of Christian Education and Pastoral Ministry
- Gustavo V. Suarez, BS, MDiv, DMin, Professor of Church Planting
- Buck Seung Sung, BA, MA, MDiv, PhD, Appointed Assistant Professor, Pastoral Ministry
- Thomas Jerrell Sutton, BA, MDiv, PhD, Professor of Preaching and Church History
- Steven H. Thompson, BSE, BA, MDiv, DMin, Assistant Professor of Pastoral Ministry
- F. Alan Tomlinson, BS, ThM, PhD, Professor of New Testament and Greek
- Rustin J. Umstattd, BBA, MBA, MDiv, ThD, Assistant Professor of Theology
- Daniel R. Watson, BA, ThM, MPhil, PhD, Associate Professor of Old Testament

ADMINISTRATIVE STAFF

- Jason K. Allen, BS, MDiv, PhD, President
- Robin D. Hadaway, BA, MDiv, ThD, DMin, Interim Vice President of Administration & CFO, Director, Mission Atlas Proj
- Thomas Jerrell Sutton, BA, MDiv, PhD, Dean of the Faculty, Vice President for Academic Development
- Rodney A. Harrison, BA, MDiv, MACE, DMin, Vice President for Institutional Effectiveness, Director of Doctoral Studies, Dean of Online Studies Program
- David M. McAlpin, BA, MDiv, PhD, Vice President for Student Development
- Charles W. Smith, BS, MDiv, Vice President for Institutional Advancement
- Thorvald B. Madsen II, BA, MA, MDiv, PhD, Dean of Midwestern Baptist College, SBC
- J. Craig Kubic, BA, MLS, MDiv, DEdMin, Librarian Michael Hawkins, BA, MDiv, DMin, Registrar

- James L. Anderson, BA, MDiv, ThD, Chancellor Pro Tem, Midwestern Baptist College, SBC
- Timothy T. Chong, BA, MDiv, STM, PhD, Dean of Korean Studies Program
- Stephen J. Andrews, BA, MDiv, ThM, MPhil, PhD, Director of the Morton-Seats Institute, Director of PhD Program
- Morlee Maynard, BS, MRE, DEdMin, Director of the Doctor of Education Ministry Program
- Eric A. Foley, BS, MACM, DMA, Director of Church Music Program
- Theodore E. Davis, BTH, MDiv, MA, DMin, Director of Master of Arts in Theological Studies Online
- Tony L. Preston, BS, MDiv, DMin, Director of Supervised Ministry
- Gustavo V. Suárez, BS, MDiv, DMin, Director of Nehemiah Project

Ronald V. Huggins, BFA, MCS, ThD, Midwestern Journal Editor

Steven H. Thompson, BSE, BA, MDiv, DMin, Director of Profiles of Ministry Program, Assistant V.P. of Institutional Effectiveness, Associate DMin Director Robert J. Matz, BE, Director of BA Online Program Rustin J. Umstattd, BBA, MBA, MDiv, ThD, Associate Academic Dean, Director of Collegiate Program

EMERITI

Milton Ferguson, BA, BD, ThD, President Emeritus (1973-1995)

John C. Howell, BA, BD, MA, ThD, PhD, DD, Academic Dean Emeritus (1960-1999)

NEW ORLEANS BAPTIST THEOLOGICAL SEMINARY

Established 1917

3939 Gentilly Boulevard, New Orleans, LA 70126-4858 Telephone: (504) 282-4455

CHARLES S. KELLEY, JR., President

FACULTY

- Jerry N. Barlow, Professor of Preaching and Pastoral Work; Dean of Graduate Studies; BS, MDiv, ThD
- Angela G. Bauman, Assistant Professor of Christian Education; Director of Student Services, North Georgia Hub; BSEd, MDivCE, ThM, PhD
- Jeanine C. Bozeman, Senior Professor of Social Work; BA, MSW, MRE, PhD
- Page M. Brooks, Assistant Professor of Theology, Ministry Based; BS, MDiv, ThM, PhD
- Rex D. Butler, Professor of Church History and Patristics; BA, MA, PhD
- Eddie D. Campbell, Professor of English in Leavell College; BEd, MEd, MDiv, PhD
- Kristyn S. Carver, Associate Professor of Psychology and Counseling, occupying the James D. and Rose Ramsey Chair of Psychology and Counseling; BS, MAMFC, PhD, LPC, LMFT, Approved Supervisor
- Bong Soo Choi, Professor of New Testament and Greek; Director, Korean Theological Institute; BA, MDiv, MA, ThM, PhD
- R. Dennis Cole, Professor of Old Testament and Archaeology, occupying the McFarland Chair of Old Testament and Archaeology; Chairman, Division of Biblical Studies; Co-Director of the Center for Archeological Research; BA, MDiv, ThM, PhD.
- L. Clay Corvin, C.P.A., Professor of Administration; Vice President for Business Affairs; BS, MRE
- William H. Day, Jr., Professor of Evangelism and Church Health, occupying the Gurney Chair of Evangelism and Church Health; Associate Director of the Leavell Center for Evangelism and Church Health; BS, MS, MDiv, PhD
- Jody Dean, Assistant Professor of Christian Education; BA, MDiv, ThM, PhD
- Scott Drumm, Professor of Theological & Historical Studies in Leavell College; Associate Dean of Leavell College; Director of Institutional Effectiveness; BA, MDiv, MEd, PhD
- Jimmy W. Dukes, Senior Professor of New Testament and Greek; Director of Prison Programs; BA, MDiv, ThD
- Michael H. Edens, Professor of Theology and Islamic Studies; Associate Dean of Graduate Studies; BA, MDiv, PhD
- Damian O. Emetuche, Assistant Professor of Church Planting, occupying the Cecil B. Day Chair of Church Planting; Director of the Day Center for Church Planting; BA, ThM, PhD
- Archie W. England, Professor of Old Testament and Hebrew, occupying the J. Wash Watts Chair of Old Testament and Hebrew; Director of the Baptist College Partnership Program; BBA, MDiv, PhD
- Darryl K. Ferrington, Professor of Music Education; Director of the DMA Program; BME, MAME, PhD
- J. Craig Garrett, Assistant Professor of Psychology and Counseling; Dean of Students; BA, MEd, ThM

- John F. Gibson, Jr., Professor of Communication in Leavell College; BA, MDiv, ThD
- Jeff D. Griffin, Associate Professor of Old Testament and Hebrew; Dean of Libraries; BBA, MLA, MDiv, PhD
- Norris Grubbs, Professor of New Testament and Greek in Leavell College; Associate Provost for Extension Centers and Enrollment Management; Senior Regional Associate Dean for the Extension Center System; BS, MDiv, PhD
- R. Clyde Hall, Jr., Professor of Youth Ministry, Ministry-Based, AA, BA, MA, EdD
- Robert B. Hall, Associate Professor of Discipleship, Ministry-Based; BS, MA, MDiv, DMin
- Benjamin L. Harlan, Composer in Residence; Professor of Composition, Ministry-Based; BM, MM, DMA
- Lloyd A. Harsch, Professor of Church History, occupying the SBC Chair of Cooperative Program Studies; Director of Institute for Faith and the Public Square; BA, BS, MDiv, PhD
- Adam Harwood, Associate Professor of Theology, occupying the MacFarland Chair of Theology; Editor, Journal for Baptist Theology and Ministry; Director of the Baptist Center for Theology and Ministry; BA, MDiv, PhD
- Daniel H. Holcomb, Senior Professor of Church History, occupying the John T. Westbrook Chair of Church History; BA, BA, MA, BD, ThM, ThD
- R. Allen Jackson, Professor of Youth Education; Director of Youth Ministry Institute; Director of Providence Learning Center; Director of Collegiate MissionLab; BS, MRE, PhD
- Ian F. Jones, Professor of Psychology and Counseling, occupying the Baptist Community Ministries Chair of Pastoral Counseling; Chairman, Division of Church and Community Ministries; BA, MARE, MDiv, PhD, PhD, LPC, LMFT, Approved Supervisor
- Charles S. Kelley, Jr., Professor of Evangelism; President; BA, MDiv, ThD
- Peter W. Kendrick, Professor of Theology and Culture, Regional Dean Associate Dean for Alabama and Georgia; Director, North Georgia Hub; BS, MDiv, ThD
- Jonggil Lee, Assistant Professor of Expository Preaching, Director, Korean Doctor of Ministry Program; BA, MDiv, ThM, PhD
- David Lema, Assistant Professor of Theology and Missions, Ministry Based; Director of the South Florida Center; BA, MARE, MDiv, DMin
- Steve W. Lemke, Professor of Philosophy and Ethics; Provost BA, MDiv, MARE, PhD
- W. Michael Miller, Associate Professor of Expository Preaching, Ministry-Based; Campus Pastor; BS, MDiv, DMin, ThM, PhD
- Harold R. Mosley, Professor of Old Testament and Hebrew; Acting Director, Doctor of Ministry Program; BBA, MDiv, PhD

- Jeffery W. Nave, Associate Professor of Psychology and Counseling; Director of Testing and Counseling; BS, MDiv, PhD, LPC, LMFT, Approved Supervisor
- Blake M. Newsom, Assistant Professor of Expository Preaching; Dean of Chapel; Director of Spiritual Formation; Special Enlistment Facilitation for the Doctor of Ministry Program; BS, MA, MDiv, ThM, PhD
- Preston L. Nix, Professor of Evangelism and Evangelistic Preaching, occupying the Roland Q. Leavell Chair of Evangelism; Director of the Leavell Center for Evangelism and Church Health; Acting Director, Supervised Ministry; Chairman, Division of Pastoral Ministries; BA, MDiv, PhD
- Reggie R. Ogea, Professor of Leadership and Pastoral Ministry, occupying the Perry Sanders Chair of Pastoral Leadership; Associate Dean of Professional Doctoral Programs; BS, MDiv, ThD
- James O. Parker, Associate Professor of Biblical Interpretation; Associate Vice President of Facilities; Executive Director, Mike and Sara Moskau Institute of Archaeology; BS, MDiv, PhD
- Donna B. Peavey, Associate Professor of Christian Education; BS, MRE, ThM, PhD
- Dennis L. Phelps, Professor of Preaching, occupying the J. D. Grey Chair of Preaching; Director of Church Relations and Alumni; BA, MDiv, PhD
- Philip A. Pinckard, Professor of Missions, occupying the Owen Cooper Chair of Global Missions; Director of the Global Missions Center; BA, MDiv, MARE, PhD
- W. Craig Price, Professor of New Testament and Greek, occupying the Robert Hamblin Chair of New Testament Exposition; Director for Innovative Learning; Associate Dean of Online Learning; BA, MA, MDiv, PhD
- Rhyne R. Putman, Assistant Professor of Theology and Culture; BA, MDiv, ThM, PhD
- Charles A. Ray, Jr., Professor of New Testament and Greek; Associate Dean for the Research Doctoral Program; BA, MEd, MAET, MDiv, PhD
- Jeffrey B. Riley, Professor of Ethics; Chairman, Division of Theological and Historical Studies; BS, MDiv, PhD Loretta G. Rivers, Associate Professor of Social Work;
- LCSW, BA, MACE, MSW, PhD
- John Robson, Associate Professor of Christian Ministry, Ministry Based; Director of the LSP Angola Extension Center; BA, MDiv, DMin
- Jake P. Roudkovski, Associate Professor of Evangelism; occupying the Max & Bonnie Thornhill Chair of Evangelism; Director, Supervised Ministry; BA, MDiv, ThM, PhD
- Michael D. Sharp, Professor of Worship Studies, occupying the Lallage-Feazel Chair of Keyboard and Worship; Chapel Music Coordinator; BM, MCM, PhD Joel B. Sherrer, Professor of Adult Education,
- Joel B. Sherrer, Professor of Adult Education, Ministry-Based; BA, MARE, EdD
- Edward L. Steele, Associate Professor of Music in Leavell College; BME, MCM, DMA
- Kathryn A. Steele, Associate Professor of Psychology and Counseling, occupying the James H. and Susan E. Brown Christian Counseling Chair; Director of Clinical Training; BA, MAMFC, PhD, LPC, LMFT, Approved Supervisor

- Gerald L. Stevens, Professor of New Testament and Greek; BS, MDiv, PhD
- M. Hal Stewart, Jr., Associate Professor of Discipleship, occupying the Broadmoor Chair of Discipleship; BS, MEd, MDiv, ThM, PhD
- Robert B. Stewart, Professor of Philosophy and Theology, occupying the Greer-Heard Chair of Faith and Culture; Director of the Institute for Christian Apologetics; BA, MDiv, PhD
- Randall L. Stone, Associate Professor of Christian Education; Director, Doctor of Educational Ministry Program; Chairman, Division of Christian Education; BS. MRE. ThM. PhD
- Paula A. Stringer, Professor of Preschool & Children's Ministry, Ministry-Based; BS, MEd, EdD
- L. Thomas Strong III, Professor of New Testament and Greek in Leavell College; Dean, Leavell College; BA, MDiv, PhD
- Kenneth B. Taylor, Jr., Professor of Urban Missions, occupying the Chester L. Quarles Chair of Missions; Missions Mobilization Coordinator for the Global Missions Center; BS, JD, MDiv, PhD, MLIS
- W. Mark Tolbert, Professor of Evangelism and Pastoral Ministry; Director of the Doctor of Ministry Program; BS, MDiv, DMin
- J. Christopher Turner, Assistant Professor of Voice, BM, MM, DMA
- Sandra F. Vandercook, Associate Professor of English in Leavell College; BA, MEd, MA, PhD
- Daniel A. Warner, Associate Professor of Old Testament and Archaeology at the Orlando Hub, occupying the Don & Helen Bryant Chair of Old Testament and Archaeology, Special Contract Faculty; Co-Director of the Center for Archaeological Research; BA, ThM, PhD
- William F. Warren, Jr., Professor of New Testament and Greek, occupying the Landrum P. Leavell II Chair of New Testament and Greek; Director of the Milton Haggard Center for New Testament Textual Studies; AA, BS, MDiv, PhD
- Douglas Watkins, Associate Professor of Christian Education; Regional Associate Dean for Florida; Director of the Orlando Hub; AA; BA, MACE, DEdMin
- Laurie Watts, Professor of Educational Technology in Leavell College, Associate Vice President for information Technology; BA, MDivCE, PhD
- Robert H. Welch, Visiting Professor of Church Administration; BS, MS, MARE, PhD
- Gregory A. Woodward, Assistant Professor of Conducting, occupying the Lallage-Feazel Chair of Church Music; Chairman, Division of Church Music Ministries; Director of Choral Programs; AA, BME, MME, PhD
- William R. "Rick" Yount, Visiting Professor for Foundations in Christian Education; BS, MARE, PhD

SOUTHEASTERN BAPTIST THEOLOGICAL SEMINARY Established 1951

Wake Forest, North Carolina 27588-1889 (P.O. Box 1889) Telephone: (919) 556-3101

DANIEL L. AKIN, President

FACULTY

- Daniel L. Akin, President/ Professor of Preaching and Theology, BA, MDiv, PhD
- Bruce Riley Ashford, Jr., Provost/Associate Professor of Theology and Culture, BA, MDiv, PhD
- Brent J. Aucoin, Associate Dean of the College/Associate Professor of History, BA, MA, PhD
- David R. Beck, Associate Dean of Biblical Studies/ Professor of New Testament and Greek, BA, MDiv, PhD
- David Alan Black, Dr. M.O. Owens, Jr. Chair of New Testament Studies/Professor of New Testament and Greek, BA, MDiv, DTheol
- John E. Boozer, Professor of Church Music, BM, MCM, DMA
- Todd Borger, Associate Professor of Old Testament and Hebrew, BM, MDiv, PhD
- John W. Burkett, Director of the Writing Center/Assistant Professor of Rhetoric and Composition, BS. MA, MA, PhD
- Kenneth S. Coley, Director, Ed.D. Studies, Professor of Christian Education, BA, MEd, EdD
- James Dew, Dean of the College/Assistant Professor of History of Ideas and Philosophy, BS, MDiv, PhD
- Mike Dodson, Associate Director for North American Missions of the Center for Great Commission Studies North American Mission Board Mobilization Ministry/Assistant Professor of Church Planting and Evangelism, BBA, MDiv, DMiss
- Jeremy A. Evans, Assistant Professor of Philosophy, BA, MDiv, PhD
- John Ewart, Associate Vice President for Project Development/Fletcher Professor of Missions/
- Professor of Church Growth and Evangelism, BA, MDiv, DMiss
- Nathan A. Finn, Assistant Professor of Church History and Baptist Studies, AA, BA, MDiv, PhD
- Nannette Minor Godwin, Professor of Church Music and Keyboard, BM, MDiv/CM, PhD
- Anthony B. Greenham, Assistant Professor of Missions and Islamic Studies, BA, MABS, PhD
- John S. Hammett, Associate Dean of Theological Studies/ Professor of Systematic Theology, BA, MDiv, DMin, PhD
- Keith Harper, Professor of Baptist Studies, BA, MA, PhD Charles Harvey, Director, DMin Studies/Professor of Christian Education/BA, MD, DMin
- Daniel R. Heimbach, Senior Professor of Christian Ethics, BS. MA, MDiv, MPhil, PhD
- R. Alton James, Associate Dean of Proclamation Studies/ Professor of Missions, BS. MDiv, ThD
- David W. Jones, Director of ThM and Thesis Studies/ Associate Professor of Christian Ethics, BS, MDiv, PhD
- Robert D. Jones, Assistant Professor of Biblical Counseling, BA, MDiv, DMin

- Kenneth D. Keathley, Director of the L. Russ Bush Center for Faith and Culture/Professor of Theology, BA, MNS, MDiv, PhD
- L. Scott Kellum, Associate Professor of New Testament and Greek, BA, MDiv, PhD
- Andreas J. Köstenberger, Senior Research Professor of New Testament and Biblical Theology
- Mag. et Dr. rer. soc. oec., MDiv, PhD
- Steven W. Ladd, Associate Professor of Theology and Philosophy, BA, MA, MDiv, PhD
- David E. Lanier, Professor of New Testament, BA, MA, MDiv, PhD
- Charles Edward Lawless, Jr., Dean of Graduate Studies/ Professor of Evangelism and Missions, BS, MDiv, PhD
- J. Gregory Lawson, Professor of Christian Education, BA, MA, JD, MEd, EdD, MA, MDiv
- Mark D. Liederbach, Vice President for Student Services/ Dean of Students/Professor of Theology, Ethics and Culture, BS. MA, PhD
- Bruce A. Little, Director of the Francis A. Shaeffer Collection/Senior Professor of Philosophy, BRE, MA, MAR, DMin, PhD
- Susan Durham Lozaw, Instructor of Music, BM, MM, DMA(candidate)
- Shawn C. Madden, Director of Library Services/Associate Professor of Old Testament and Hebrew, BA, MABS, MLS, PhD
- Ferris L. McDaniel, Professor of Old Testament and Hebrew, BA, ThM, ThD
- Tracy J. McKenzie, Assistant Professor of Biblical Studies, BA, MDiv, PhD
- Steven A. McKinion, Associate Professor of Theology and Patristic Studies, BA, MA, PhD
- Tony Merida, Johnny Hunt Chair of Biblical Preaching/ Associate Professor of Preaching, BS, MDiv, ThM, PhD
- Benjamin L. Merkle, Associate Professor of New Testament and Greek, BRE, MDiv, PhD
- N. Allan Moseley, Professor of Old Testament and Hebrew, BA, MDiv, ThD
- Matthew Mullins, Assistant Director of the Writing Center/Assistant Professor of English and History of Ideas, BA, MA, PhD
- James P. Porowski, Professor of Child and Family Development, BA, ThM, MA, PsyD
- Larry Purcell, Associate Dean of Ministry Studies, Associate Professor of Leadership and Discipleship, BA, BRE, MA, PhD
- Benjamin Quinn, Instructor of History of Ideas, BA, MDiv, ThM, PhD (Candidate)
- Alvin L. Reid, Bailey Smith Chair of Evangelism/ Professor of Evangelism and Student Ministry, BA, MDiv. PhD
- George G. Robinson, IV, Richard and Gina Headrick Chair of World Missions/Assistant Professor of Missions and Evangelism, BA, MDiv, DMiss

- Maurice A. Robinson, Senior Professor of New Testament, BA, MDiv, ThM, PhD
- Mark F. Rooker, Professor of Old Testament and Hebrew, BA, ThM, MA, PhD
- Josef Solc, Professor of Evangelism and Missions, BA, MDiv, PhD
- C. Ivan Spencer, Professor of History and Philosophy, BA, MA, PhD
- Heath A. Thomas, Director, Ph.D. Studies/Associate Professor of Old Testament and Hebrew, BA, MA, PhD
- Michael E. Travers, Associate Vice President of Institutional Effectiveness/Professor of English, BA, MA, DipEd, PhD

- Steven P. Wade, Director of the Great Commission Equipping Network and Student Field Ministry/ Associate Professor of Pastoral Theology, BA, MDiv, PhD
- Joshua A. Waggener, Instructor of Music, BM, MM, MCM, PhD (Candidate)
- Greg Welty, Associate Professor of Philosophy, BA, MDiv, MPhil, DPhil
- Keith Whitfield, Associate Dean of Institutional Effectiveness for the College at Southeastern/Instructor of Theology, BS. MDiv, ThM, PhD (Candidate)
- Fred M. Williams, III, Associate Professor of History and Languages, BA, MDiv, ThM, PhD
- Sam R. Williams, Professor of Counseling, BS, MA, PhD

ADJUNCTIVE AND VISITING FACULTY

- Donald Allard, Adjunctive Professor of History of Ideas, BS, MA, DMin
- Amanda Aucoin, Adjunctive Professor of History, BA, MA, PhD
- Shane Baker, Adjunctive Professor of Christian Education, BA, MDiv, ThM, EdD
- Anne Basden, Adjunctive Instructor of Music, BM, MA Seth Bible, Adjunctive Instructor of Christian Ethics, BA, MDiv, PhD
- David Bledsoe, Visiting Professor of Missions, AEET, BBA, MDiv, DMin, ThD
- John Bohannon, Adjunctive Professor of Preaching, BA, MDiv, PhD
- Pat Boozer, Adjunctive Instructor of Music, BM, MCM Travis Bradshaw, Adjunctive Professor of Education, BS, MA, PhD
- Timothy Brannagan, Adjunctive Professor of Missions, BS, MATS, MDiv, PhD
- Gary J. Bredfeldt, Non-Resident Professor of Leadership, Education and Discipleship, BA, MA, PhD
- Ashley Brooks, Adjunctive Professor of Counseling, BS, MMFC, ThM, PhD
- Edward A. Buchanan, Emeritus Professor of Christian Education, BA, MRE, PhD
- Frank Cantanzaro, Adjunctive Professor of Pastoral Care and Counseling, BA, MRE, EdD
- R. Logan Carson, Emeritus Professor of Christian Theology, BA, BD, ThM, PhD
- Marc Collins, Adjunctive Instructor of Science, BS, MS, MAT
- Andrew Davis, Visiting Professor of Historical Theology, BS, MDiv, PhD
- Derek Day, Adjunctive Instructor of Guitar, BM, MCM Jeffrey Doyle, Adjunctive Professor of Pastoral Ministry, BS, MA, DMin
- Stephen Eccher, Adjunctive Professor of Christian Theology, BA, MDiv, MLitt, PhD
- Steven Edworthy, Adjunctive Professor of Missions, BA, PhD
- Paul Enns, Adjunctive Professor of Theology (Tampa extension), BRE, ThM, ThD
- Alfonza Fullwood, Adjunctive Professor of Preaching, DMin, PhD
- Gary A. Galeotti, Emeritus Professor of Old Testament, BA, MDiv, ThD
- Margaret Garriss, Adjunctive Instructor of Violin, BM, MM

- Kay Gelo, Adjunctive Professor of English, BA, MAEd, EdD
- Paul Gould, Adjunctive Professor of History of Ideas, BA, MA. PhD
- Ed Gravely, Coordinator for the Charlotte Extension Center/Non-Resident Professor for Biblical Studies and History of Ideas, ThB, MDiv, PhD
- James David Greear, Visiting Professor of Evangelism and Missions, BA, MDiv, PhD
- Gary Hallquist, Adjunctive Professor of Music, MM, MTS, DWS
- Bradley Hambrick, Adjunctive Instructor of Biblical Counseling, BS, MDiv, ThM
- Wesley L. Handy, Adjunctive Professor of Missions, BA, MA, MDiv, PhD
- Charles Hannaford, Visiting Professor of Counseling, ADN, BS, MS, PhD
- Bryce Hantla, Adjunctive Instructor of English, BA, MA William Haselton, Adjunctive Instructor of ESL, BA, MA Gregory Heisler, Adjunctive Instructor of Preaching & Speech, BA, MDiv, PhD
- Tom Hellams, Visiting Professor of Leadership, BA, MA, MDiv. DMin
- Thomas High, Adjunctive Professor of Orality
- Scott Hildreth, Adjunctive Instructor of Theology, BA, MA, PhD (Candidate)
- David Hogg, Adjunctive Professor of Theology and Medieval Studies, BA, MDiv, PhD
- David Horner, Adjunctive Instructor of Pastoral Ministry, BA, MDiv
- Ryan Hutchinson, Adjunctive Instructor of Finance, BS,
- Charles Jacumin, Adjunctive Professor of Pastoral Ministry, BA, MDiv, PhD
- Alexander Jech, Adjunctive Professor of History of Ideas, BA, PhD
- Rebekah Jenks, Adjunctive Instructor of Mathematics, BA, MA
- Wayne Jenks, Adjunctive Instructor of Computers, BA, MDiv
- Eric L. Johnson, Visiting Professor of Pastoral Theology, BTh, MACS, MA, PhD
- Mark Johnson, Visiting Professor of Leadership and Discipleship, AS, BA, MDiv, DMiss (candidate)
- Amy Jones, Adjunctive Instructor of Horn
- Galen Jones, Adjunctive Professor of Christian Leadership, AA, BA, BTh, MACE, PhD

- Debbie Kim, Adjunctive Instructor of Music, BA, MM Marny Köstenberger, Adjunctive Professor of Women's Studies, BS, MA, PhD
- Laura Laird, Adjunctive Instructor of Music, BM, MCM Jerry Lassetter, Adjunctive Instructor of History of Ideas, BS, MDiv
- Peter Link, Adjunctive Professor of Old Testament, BS, MDiv. PhD
- Grant Lovejoy, Visiting Professor of Oral Strategies, BA, MDiv, PhD
- Jeff Lovingood, Adjunctive Professor of Christian Education
- Ned L. Mathews, Emeritus Professor of Pastoral Ministries, BA, MDiv, MTheol, DTheol
- Gregory Mathias, Adjunctive Instructor of Missions, BS, MDiv, PhD (Candidate)
- Wayne V. McDill, Emeritus Professor of Preaching, BA, MDiv, ThD
- Adrianne Miles, Adjunctive Professor of English and Linguistics, BA, MA, PhD
- Dwayne Milioni, Adjunctive Professor of Pastoral Ministries, BA, MA, MA, PhD
- Jonathan Milton, Adjunctive Instructor of Music, BM, MM, MCM
- Phillip Newton, Adjunctive Instructor of Pastoral Ministry, BA, MDiy, DMin, PhD (Candidate)
- Denise O'Donoghue, Adjunctive Instructor of Women's Studies, BA, MA, EdD (Candidate)
- J.D. Payne, Adjunctive Professor of Missions and Evangelism
- Norman Peart, Adjunctive Professor of History, BS, MDiv, ThM, PhD
- Jonathan Pennington, Adjunctive Professor of New Testament
- Martha Phillips, Adjunctive Instructor of Spanish, BA, MA
- David Platt, Adjunctive Professor, BA, ABJ, MDiv, ThM, PhD

- Thom Rainer, Visiting Professor of Leadership, BA, MDiv, PhD
- Charles Register, Adjunctive Professor of Missions, BA, MDiv, ThD
- Nik Ripken, Adjunctive Professor of Missions Jenna Robinson, Adjunctive Professor of Political Science, BA, MA
- Stephen Rummage, Visiting Professor of Preaching, BA, MDiv, PhD
- Peter Schemm, Visiting Professor of Theology, BBA, MDiv, PhD
- James Schofield, Adjunctive Professor
- Jimmy Scroggins, Visiting Professor of Student Ministry, BA, MDiv, PhD
- Jim Shaddix, Non-Resident Professor of Preaching, BS, MDiv, DMin, PhD
- Fred Smith, Adjunctive Instructor of Brass
- Susan Smith, Adjunctive Instructor of English, BS, MA Ed Stetzer, Visiting Professor of Missional Research, BA, MDiv, PhD
- L. Currie Tilley, Adjunctive Professor of Christian Education, BA, MDiv, EdD
- Tanner Turley, Adjunctive Professor of Pastoral Ministry, BA, MDiv, PhD
- Brian Upshaw, Adjunctive Professor of Christian Education and Leadership, BMEd, MDiv, ThM, PhD
- Carl Waden, Adjunctive Professor of History, ADiv, BA, MA, MA, DD, EdD
- Brad Waggoner, Visiting Professor of Leadership and Discipleship, BS, MRE, MA, PhD
- Russell Woodbridge, Adjunctive Professor of Theology and Church History, BS, MDiv, PhD
- Tom Woodward, Adjunctive Professor of Bible (Tampa extension), BA, ThM, PhD
- Adam York, Adjunctive Instructor of History of Ideas, BA, MDiv, MA, PhD
- William Youngmark, Adjunctive Instructor of History of Ideas, BA, MDiv, ThM, PhD

ADMINISTRATION

- Daniel L. Akin, President/Professor of Preaching and Theology, BA, MDiv, PhD
- Bruce Riley Ashford, Jr., Provost/Associate Professor of Theology and Culture, BA, MDiv, PhD
- Charles Edward Lawless, Jr., Dean of Graduate Studies/ Professor of Evangelism and Missions, BS, MDiv, PhD
- James Dew, Dean of the College/Assistant Professor of History of Ideas and Philosophy, BS, MDiv, PhD
- Ryan Hutchinson, Executive Vice-President for Operations/Adjunctive Instructor of Finance, BS, MDiv
- Dennis Darville, Vice President for Institutional Advancement, BA, MDiv
- Mark D. Liederbach, Vice President for Student Services/ Dean of Students/Professor of Theology, Ethics and Culture, BS, MA, PhD

THE SOUTHERN BAPTIST THEOLOGICAL SEMINARY

Founded 1859

2825 Lexington Road, Louisville, Kentucky 40280 Telephone: (502) 897-4011 R. ALBERT MOHLER, JR., President

FACULTY SCHOOL OF THEOLOGY

- R. Albert Mohler, Jr., BA, MDiv, PhD, Joseph Emerson Brown Professor of Christian Theology; President
- Gregg R. Allison, BS, MDiv, PhD, Professor of Christian Theology
- Terry J. Betts, BSE, MDiv, PhD, Associate Professor of Old Testament Interpretation
- Phillip Bethancourt, BBA, MS, MDiv, PhD, Assistant Professor of Christian Theology, Associate Vice President of Enrollment Management
- Chad O. Brand, BA, MDiv, PhD, Professor of Christian Theology
- Theodore J. Cabal, BA, MA, MDiv, PhD, Professor of Christian Philosophy and Applied Apologetics
- William F. Cook, III, BA, MDiv, PhD, Professor of New Testament Interpretation
- Mark T. Coppenger, BA, MA, MDiv, PhD, Professor of Christian Apologetics, Vice President of Extension Education, Director of Nashville Extension Center
- James W. Cox, BA, MDiv, PhD, Senior Professor of Christian Preaching
- Russell T. Fuller, BS, MA, MPhil, PhD, Professor of Old Testament Interpretation
- Duane A. Garrett, BA, MDiv, PhD, John R. Sampey Professor of Old Testament Interpretation
- Peter J. Gentry, BA, MA, PhD, Professor of Old Testament Interpretation
- James Hamilton, BA, ThM, PhD, Associate Professor of Biblical Theology
- Charles P. Hannaford, BS, MS, PhD, Clinical Professor of Biblical Counseling
- Michael A.G. Haykin, BA, MRel, ThD, Professor of Church History and Biblical Spirituality; Director of the Andrew Fuller Center for Baptist Studies
- Eric L. Johnson, BTh, MACS, MA, PhD, Lawrence and Charlotte Hoover Professor of Pastoral Care
- Richard Land, BA, ThM, PhD, Distinguished Visiting Professor of Christian Ethics
- Kenneth T. Magnuson, BA, MDiv, PhD, Professor of Christian Ethics
- George H. Martin, BS, MDiv, ThD, Professor of Biblical Studies
- Eugene Merrill, BA, MA, PhD, MPhil, PhD, Distinguished Professor of Old Testament Interpretation
- Russell D. Moore, BS, MDiv, PhD, Professor of Christian Theology and Ethics; Dean, School of Theology; Senior Vice President for Academic Administration
- Thomas J. Nettles, BA, MDiv, PhD, Professor of Historical Theology
- James Parker, BA, MA, MDiv, ThM, DTheol, Professor of Worldview and Culture; Associate Dean, Worldview and Culture

- Jonathan T. Pennington, BA, MDiv, PhD, Associate Professor of New Testament Interpretation, Director of Research Doctoral Studies
- Jeremy Pierre, BA, MA, MDiv, PhD, Assistant Professor of Biblical Counseling
- Robert L. Plummer, BA, MDiv, PhD, Associate Professor of New Testament Interpretation
- John B. Polhill, BA, MDiv, PhD, Senior Professor of New Testament Interpretation
- David L. Puckett, BA, ThM, PhD, Professor of Church
- David E. Prince, B, MDiv, PhD, Assistant Professor of Christian Preaching
- Thomas R. Schreiner, BS, MDiv, ThM, PhD, James Buchanan Harrison Professor of New Testament Interpretation; Associate Dean, Scripture and Interpretation
- Stuart W. Scott, BA, MDiv, DMin, Associate Professor of Biblical Counseling; Executive Director, National Center of Biblical Counseling
- Mark A. Seifrid, BS, MDiv, MA, PhD, Mildred and Ernest Hogan Professor of New Testament Interpretation
- Kevin L. Smith, BS, MDiv, Assistant Professor of Christian Preaching
- Robert H. Stein, BA, BD, STM, PhD, Senior Professor of New Testament Interpretation
- Brian J. Vickers, BA, MA, MDiv, PhD, Associate Professor of New Testament Interpretation
- Robert A. Vogel, BA, MDiv, ThM, MA, PhD, Carl E. Bates Professor of Christian Preaching; Director, Advanced Master of Divinity Program; Associate Vice President for Institutional Assessment
- Bruce A. Ware, AS, BA, MDiv, ThM, MA, PhD Professor of Christian Theology
- Stephen J. Wellum, BS, MDiv, PhD, Professor of Christian Theology; Editor, *The Southern Baptist Journal of Theology*
- Donald S. Whitney, BA, MDiv, DMin, Associate Professor of Biblical Spirituality; Senior Associate Dean, School of Theology
- Gregory A. Wills, BS, MDiv, ThM, PhD, Professor of Church History; Director, Center for the Study of the Southern Baptist Convention; Associate Dean, Theology and Tradition, Vice President for Research and Assessment
- Shawn D. Wright, BA, MDiv, PhD, Associate Professor of Church History
- Hershael W. York, BA, MA, MDiv, PhD, Victor & Louise Lester Professor of Christian Preaching; Associate Dean, Ministry and Proclamation

FACULTY - SCHOOL OF CHURCH MINISTRIES

- Gregory B. Brewton, BME, MCM, DMM, Carolyn King Ragan Associate Professor of Church Music; Department Coordinator, Church Music, Associate Dean of Church Music and Worship Leadership
- Joseph Crider, BA, MA, DA, Professor of Music and Worship Leadership, Senior Associate Dean
- Esther R. Crookshank, BM, MA, PhD, Ollie Hale Chiles Professor of Church Music; Director, Academy Of Sacred Music and Seminary School for the Arts
- William R. Cutrer, MA, MD, C. Edwin Gheens Professor of Christian Ministry; Director, Gheens Center for Christian Family Ministry
- Dan S. Dumas, BA, MDiv, Professor of Leadership and Church Ministry
- Timothy P. Jones, BA, MDiv, DEd, Associate Professor of Discipleship and Family Ministry; Editor, *The Journal* of Family Ministry, Associate Vice President of Online Learning
- Mary Kassian, BS, Distinguished Professor of Women's Studies
- G. Maurice Hinson, BA, MM, DMA, Senior Professor of Church Music

- J. Phillip Landgrave, BA, BCM, MCM, DMA, Senior Professor of Church Music
- Charles Lewis, MCM, MME, BME, Assistant Professor of Music and Worship Leadership
- Brian C. Richardson, BA, MA, PhD, Basil Manly, Jr. Professor of Leadership and Church Ministry
- Randy L. Stinson, BA, MDiv, ThM, PhD Associate Professor of Leadership; Dean, School of Church Ministries; Vice President of Academic Innovation
- Troy W. Temple, BS, MA, EdD, Associate Professor of Youth and Family Ministry; Associate Director, International Center for Youth Ministry; Associate Dean, Masters Studies
- John David Trentham, BA, MA, PhD, Assistant Professor of Leadership and Church Ministry
- Michael S. Wilder, BBA, MDiv, PhD, Associate Professor of Leadership and Discipleship, Associate Dean for Doctoral Studies, School of Church Ministries; Director of Professional Doctoral Studies; Associate Vice President for Doctoral Studies
- Dennis E. Williams, BS, MA, MA, MRE, PhD,
 Distinguished Senior Professor of Leadership and Church
 Ministry

FACULTY - BILLY GRAHAM SCHOOL OF MISSIONS AND EVANGELISM

- Timothy K. Beougher, BS, MDiv, ThM, PhD, Billy Graham Professor of Evangelism and Church Growth; Associate Dean; Director of Research Doctoral Studies
- Theodore J. Cabal, BA, MA, MDiv, PhD, Professor of Christian Philosophy and Applied Apologetics
- Adam W. Greenway, BA, MDiv, PhD, Assistant Professor of Evangelism and Applied Apologetics; Senior Associate Dean
- Kenneth S. Hemphill, BA, MDiv, DMin, PhD, Distinguished Professor of Missions, Evangelism and Church Growth
- William D. Henard, III, BA, MDiv, DMin, PhD, Assistant Professor of Evangelism and Church Growth
- Charles E. Lawless, Jr., BS, MDiv, PhD, Distinguished Professor of Evangelism and Church Growth

- Zane Pratt, BA, MDiv, Associate Professor of Christian Missions, Dean of Billy Graham School of Missions & Evangelism
- Thom S. Rainer, BS, MDiv, PhD, Distinguished Professor of Evangelism and Church Growth
- M. David Sills, BA, MDiv, DMiss, PhD, A.P. and Faye Stone Professor of Christian Missions and Cultural Anthropology; Director, Doctor of Missiology Program; Director, Intercultural Programs
- T. Vaughn Walker, BS, MS, MDiv/CE, PhD, WMU Professor of Christian Ministries; Professor of Black Church Studies
- Jeffrey K. Walters, BA, MDiv, PhD, Assistant Professor of Christian Ministries and Urban Ministry, Director of Dehoney Center

FACULTY - BOYCE COLLEGE

- Gary Almon, BS, MDiv, PhD, Assistant Professor of Christian Education; Associate Director, International Center for Youth Ministry; Department Coordinator, Leadership and Church Ministry
- Terry J. Betts, BSE, MDiv, PhD, Associate Professor of Old Testament Interpretation
- Chad O. Brand, BA, MDiv, PhD, Professor of Christian Theology; Associate Dean, Biblical and Theological Studies; Department Coordinator, Biblical Studies
- Gregory B. Brewton, BME, MCM, DMM, Carolyn King Ragan Associate Professor of Church Music; Department Coordinator, Church Music, Associate Dean of Church Music and Worship Leadership
- Denny Burk, BA, ThM, PhD, Associate Professor of New Testament;
- Scott Connell, BS, MM, Instructor of Music and Worship Leadership
- David R. DeKlavon, BA, MDiv, PhD, Associate Professor of New Testament Interpretation; Associate Dean, Academic Administration

- Dan DeWitt, BS, MDiv, EdD, Assistant Professor of Worldview and Culture; Dean of Boyce College
- Charles W. Draper, BA, MDiv, DMin, PhD, Associate Professor of Biblical Studies
- Alvin Hickey, BA, MA, EdD, Associate Professor of Christian Education; Department Coordinator, Teacher Education Program
- Barry Joslin, BA, ThM, PhD, Associate Professor of Christian Theology
- Travis Kerns, BA, MDiv, Assistant Professor of Christian Worldview and Apologetics; Department Coordinator, Worldview and Apologetics
- Heath Lambert, BA, MA, PhD, Assistant Professor of Biblical Counseling; Department Coordinator, Biblical Counseling
- Jim Scott Orrick, BA, MA, MDiv, PhD, Professor of Literature and Culture; Department Coordinator, General Studies
- Brian K. Payne, BS, MA, MDiv, ThM, PhD, Assistant Professor of Christian Theology and Expository Preaching

Owen Strachan, AB, MDiv, PhD, Assistant Professor of Christian Theology and Church History

Melissa Tucker, BS, MEd, EdD, Assistant Professor of Teaching Education

Others With Faculty Status

Bruce L. Keisling, BA, MSLS, Associate Vice President for Academic Resources; Seminary Librarian

FULL-TIME ADMINISTRATIVE STAFF

R. Albert Mohler, Jr., BA, MDiv, PhD, President; Joseph Emerson Brown Professor of Christian Theology

Gary Almon, BS, MDiv, PhD, Assistant Professor of Christian Education; Associate Director, International Center for Youth Ministry; Department Coordinator, Leadership and Church Ministry

Dale Anderson, BA, MDiv, Director of Development and Major Gifts

T. Ryan Baltrip, BA, MDiv, ThM, Director of Online Education

Mary Belcher, Housekeeping Supervisor, Legacy Center Timothy Belcher, BA, Front Desk Supervisor, Legacy Center

Timothy K. Beougher, BS, MDiv, ThM, PhD, Associate Dean Evangelism and Church Growth, Billy Graham School of Missions, Evangelism, and Church Growth; Billy Graham Professor of Evangelism and Church Growth

Phillip Bethancourt, BBA, MS, MDiv, PhD, Assistant Professor of Christian Theology, Associate Vice President of Enrollment Management

Jerry Bishop, BS, Campus Police Officer

Nathaniel Bishop, BA, MA, Director of Software Development

Sarah Booth, BS, Assistant Retail Manager

Chad O. Brand, BA, MDiv, PhD, Professor of Christian Theology; Associate Dean, Biblical and Theological Studies; Department Coordinator, Biblical Studies

Gregory B. Brewton, BME, MCM, DMM, Carolyn King Ragan Associate Professor of Church Music; Department Coordinator, Church Music, Associate Dean of Church Music and Worship Leadership

Jason Brown, BS, Desktop/NW Support Analyst Maegan Brown, BA, Women's Ministry Coordinator Carl E. Burgin, Assistant Chief of Campus Police and

Daniel Carroll, BFA, Designer

Grant Castleberry, BS, Student Life Coordinator

Norman K. Chung, BS, MDiv, Registrar Richard Clark, BA, Classroom Technology and CIV Manager

Peter Coats, Regional Director of Institutional Advancement

Jason Coobs, BS, Marketing Supervisor

Mark T. Coppenger, BA, MA, MDiv, PhD, Professor of Christian Apologetics, Vice President of Extension Education, Director of Nashville Extension Center

Joshua E. Cottrell, BA, Webmaster

P. Michael Craig, BS, Associate Director of Institutional Advancement

Amy Crider, Writing Center Coordinator

Joseph Crider, BA, MA, DA, Professor of Music and Worship Leadership, Senior Associate Dean

Esther R. Crookshank, BM, MA, PhD, Ollie Hale Chiles Professor of Church Music; Director, Academy Of Sacred Music and Seminary School for the Arts

Phillip Crust, BA, Energy Education Specialist

William R. Cutrer, MA, MD, C. Edwin Gheens Professor of Christian Ministry; Director, Gheens Center for Christian Family Ministry

Jeff Dalrymple, BA, Vice President of Hospitality Services

Anna Damico, BS, Admin Assistant to Sr. VP of Institutional Administration

Frank DeTalente, BS, Campus Police Officer

David R. DeKlavon, BA, MDiv, PhD, Associate Dean, Academic Administration, Boyce College; Associate Professor of New Testament Interpretation

Dan DeWitt, BS, MDiv, EdD, Assistant Professor of Worldview and Culture; Dean of Boyce College

Benjamin Dockery, BA, MDiv, Director of Admissions & Alumni Relations

Retta Draper, Administrative Assistant to the Vice President for Institutional Advancement

Dan Dumas, BA, MDiv, Senior Vice President of Institutional Administration, Professor of Leadership and Church Ministry

Charles Thomas "CT" Eldridge, BS, Executive Assistant to SVP Institutional Administration

Matthew Emadi, BS, MDiv, Director of Health & Recreation

Sam Emadi, BS, Academic Advisor

John Thomas "JT" English, BA, ThM, Director of Theological Research

Melissa Erwin, LPN, Assistant Nurse Manager Rebekah Felcman, BA, Assistant Director of Admissions, Guest Services

Thomas Fitzgerald, Campus Police Officer Jason Fowler, BA, MA, Associate Librarian John Gardner, Information and Computing Support Specialist

Kody Gibson, BA, Associate Director, Admissions at

Matthew Graf, BA, Videographer

Adam W. Greenway, BA, MDiv, PhD, Assistant Professor of Evangelism and Applied Apologetics; Senior Associate Dean

Jeremy Griswold, BA, Manager of Event Media David Gundersen, BA, MDiv, Director of Student Life Programs

Jason D "JD" Gunter, AS, BS, BA, Director of Communications to President

Matthew Hall, BA, MDiv, ThM, Chief of Staff to the President

Michael Hampshire, BA, Assistant Chief of Campus Police and Security

Nathan Hampshire, Supervisor of Campus Police and Security

Aaron Hanbury, BA, Manager of News & Information Emil Handke, AS, BA, Photographer

Paula Hardin, BS, Assistant Controller

Jennifer Harrison, BA, Manager of Budgeting and Financial Reporting

Troy Harrison, BS, MA, Executive Assistant to Dean of Church Ministries

- Joe Harrod, BA, MDiv, Director Institutional Assessment Matthew Haste, BA, MDiv, Ministry Connections Specialist
- Michael A.G. Haykin, BA, MRel, ThD, Professor of Church History and Biblical Spirituality; Director of the Andrew Fuller Center for Baptist Studies
- Amanda Hays, BA, Assistant Director of Applications & Analytics
- Jason Heath, BA, Associate Vice President of Campus Technology
- Kieler Henry, BA, Admissions Counselor, Boyce College Mark Hickman, Campus Police Officer
- Alvin Hickey, BA, MA, EdD, Associate Professor of Christian Education; Department Coordinator, Teacher Education Program
- Rachel Hultz, BS, Administrative Assistant to the Office of the President
- Raymond Johnson, BA, MDiv, ThM, Assistant Director of Student & Alumni Services
- Erin Joiner, MA, Manager of Financial Aid
- Timothy P. Jones, BA, MDiv, DEd, Associate Professor of Discipleship and Family Ministry; Editor, The Journal of Family Ministry, Associate Vice President of Global Learning
- Tyler Jones, BA, MDiv, Special Projects Accountant Bruce L. Keisling, BA, MSLS, Associate Vice President for Academic Resources; Seminary Librarian
- Chad Kincer, BA, MDiv, Research & Special Projects Coordinator to the Dean of the School of Theology
- W. Robert Konemann, BA, MATS, Construction Project Manager
- Emily Kraft, BA, Event Planner
- Stephanie Lewis, BS, Associate Director of Human Resources
- George H. Martin, BS, MDiv, ThD, Associate Dean, Billy Graham School of Missions and Evangelism; M. Theron Rankin Professor of Christian Missions
- Lynn Matala, AA, Bursar
- Matthew McDougal, BA, Lead Videographer John Merritt, AA, BS, Director of Library Technology Thomas Miles, AA, Campus Police Officer
- Leigh Milner, BA, Admissions Counselor Boyce
- Matthew Minier, BA, MPA, Director of Student Success Naomi Mobley, BS, Event Planner
- Russell D. Moore, BS, MDiv, PhD Senior Vice President for Academic Administration; Dean, School of Theology; Professor of Christian Theology and Ethics
- Justin Myers, BA, MDiv, Retail Manager Haley Nail, BS, Admissions Counselor SBTS
- Lisa J. Nowak, AA, BSC Computing Operations Manager Marsha K. Omanson, BA, MA, Instructor of Written Communication
- Michael O'Neill, BS, Controller
- Kimberly Osborne, BS, Manager of Accounting Operations
- James Parker, III, BA, MA, MDiv, DTheol, Associate Dean, School of Theology, Worldview and Culture Division; Professor of Worldview and Culture
- Craig Parker, BA, MBA, Vice President of Institutional
- Daniel Patterson, BS, MDiv, Exec. Assistant to Sr. VP of Academic Administration
- Jacintha Payne, Administrative Assistant to the Dean of Boyce College

- Kari Payton, BA, General Manager of the Legacy Hotel and Conference Center
- Jay Pierce, Chief of Campus Police, Safety and Security Lindsey Poenie, BS, Account Executive
- Heather Post, Payroll Accountant
- Martha C. Powell, BM, MM, MLS, Director of Technical Services
- Zane Pratt, BA, MDiv, Associate Professor of Christian Missions, Dean of Billy Graham School of Missions & Evangelism
- Michael Redmond, Campus Police Officer
- Abigail Rogers, Event Planner
- Blake Rogers, Associate Director of Boyce Recruiting Joshua K. Roland, AA, BA, Media Director
- Thomas R. Schreiner, BS, MDiv, ThM, PhD, Associate Dean, School of Theology, Scripture and Interpretation Division; James Buchanan Harrison Professor of New Testament Interpretation
- Stuart W. Scott, BA, MDiv, DMin, Executive Director, National Center of Biblical Counseling; Associate Professor of Biblical Counseling
- D. Kevin Sigafoos, BA, MBA, Manager of Gift Processing
- M. David Sills, BA, MDiv, DMiss, PhD, A.P. and Faye Stone Professor of Christian Missions and Cultural Anthropology; Director, Doctor of Missiology Program; Director, Intercultural Programs
- Brian Smith, MA, Director of Student Housing
- Christopher A. Smith, BA, MDiv, Supervisor of Media Creation and Production
- Christopher H. Smith, MDiv, Admissions Counselor E. Darlene Smith, Desktop and Network Support Analyst Garnetta Smith, AA, BA, Academic Advisor Andrea Stember, BFA, Lead Designer
- Randy L. Stinson, BA, MDiv, ThM, PhD, Vice President for Academic Innovation; Associate Professor of Leadership, Dean, School of Leadership and Church Ministries
- James Stitzinger, MA, Director of Human Resources Edward Stucky, BA, MDiv, Admissions Counselor Timothy Sweetman, Web Content Editor
- Troy W. Temple, BS, MA,PhD, Director, National Center for Youth Ministry; Assistant Professor of Youth Ministry
- Jason Thacker, BA, Project Manager
- Matthew Thomas, BM, Assistant Director of Student Housing
- Thomas Treadwell, BS, JD, Vice President of Business Services
- Sharilyn Unthank, BA, Sales Manager
- D. Andrew Vincent, BA, Vice President of Operations Robert A. Vogel, BA, MDiv, ThM, MA, PhD, Associate Vice President for Institutional Assessment; Director, Advance Master of Divinity Program; Carl E. Bates Professor of Christian Preaching
- Jeffrey K. Walters, BA, MDiv, PhD, Assistant Professor of Christian Ministries and Urban Ministry, Director of Dehoney Center
- R. Ben Ward, BA, Admissions Counselor, Boyce College Stephen Watters, BA, MA, Vice President of Communications
- Stephen J. Wellum, BS, MDiv, ThM, PhD, Editor, *The Southern Baptist Journal of Theology*; Associate Professor of Christian Theology

- Donald S. Whitney, BA, MDiv, DMin, Associate Professor of Biblical Spirituality; Senior Associate Dean, School of Theology
- Michael S. Wilder, BBA, MDiv, PhD, Associate Professor of Leadership and Discipleship, Associate Dean for Doctoral Studies, School of Church Ministries; Director of Professional Doctoral Studies; Associate Vice President for Doctoral Studies
- Ana Williams, AA, Supervisor of Accounts Payable and Travel
- Gregory A. Wills, BS, MDiv, ThM, PhD, Professor of Church History; Director, Center for the Study of the Southern Baptist Convention; Associate Dean, Theology and Tradition, Vice President for Research and Assessment
- Adam Winters, BA, MDiv, Processing Archivist
 Michael H. Withers, BS, MDiv, Supervisor for
 International Students & Students w/ Disabilities
 Hershael W. York, BA, MA, MDiv, PhD, Associate Dean,
 Ministry and Proclamation Division; Victor and
 Louise Lester Professor of Christian Preaching
 Michael Ziegler, BS, Academic Advisor Boyce

SOUTHWESTERN BAPTIST THEOLOGICAL SEMINARY

Chartered 1908

2001 W. Seminary Drive, Fort Worth, Texas 76115 P.O. Box 22000, Fort Worth, Texas 76122 Telephone (817) 923-1921

PAIGE PATTERSON, President

FACULTY SCHOOL OF THEOLOGY

- Gerardo A. Alfaro, BA, BA, ThM, STM, PhD, Professor of Systematic Theology
- David L. Allen, BA, MDiv, PhD, Dean of the School of Theology, George W. Truett Chair of Ministry, Director of the Center of Expository Preaching, Professor of Preaching
- Robert W. Bernard, BA, MA, MDiv, PhD, Director of the Modern Language Studies Department, Professor of Modern Languages
- Deron J. Biles, BA, MDiv, PhD, Dean of the Southwestern Center for Extension Education, Associate Professor of Pastoral Theology
- Craig A. Blaising, BS, ThM, ThD, PhD, Executive Vice President and Provost, Professor of Theology
- Robert W. Caldwell III, BA, MA, MDiv, PhD, Assistant Professor of Church History
- Vern Charette, BA, MDiv, ThM, PhD Candidate, Instructor of Preaching
- Dongsun Cho, BA, MDiv, ThM, PhD, Assistant Professor of Historical Theology, Chair of Theology and Church History Division
- Thomas Davis, BA, MA, PhD, Professor of Archaeology and Biblical Backgrounds, Chair of the Archaeology and Biblical Backgrounds Department
- C. Berry Driver, Jr., BA, MDiv, MSLS, PhD, Dean of Libraries, Senior Librarian, Professor of Systematic Theology
- Jason G. Duesing, BA, MDiv, PhD, Vice President for Strategic Initiatives, Assistant Professor of Historical Theology
- Candi Finch, BA, MDiv, PhD Candidate, Assistant Professor of Theology in Women's Studies, Executive Assistant to the First Lady
- William E. Goff, BA, BD, MDiv, ThD, Senior Professor of Christian Ethics
- Paul L. Gritz, BA, MA, MDiv, PhD, Professor of Church History
- Paul M. Hoskins, BA, MDiv, ThM, PhD, Associate Professor of New Testament
- John B. Howell III, BA, MDivBL, ThM, MA, PhD, Assistant Professor of Philosophy, Chair of Philosophy Department
- Friedhelm Jung, Dip BA, Dip French, MDiv, ThD, Director of the Master of Arts in Theology Program, Bonn, Germany Extension, Professor of Systematic Theology
- Kevin D. Kennedy, BS, MDiv, PhD, Associate Professor of Theology
- Thomas H. Kiker, BS, MDiv, PhD, James T. Draper, Jr. Chair of Pastoral Ministry, Assistant Professor of Pastoral Theology, Chair of Pastoral Ministry Department

- Jeremiah Kim, BA, MDiv, ThM, PhD Candidate, Director of Korean DMin Studies Program, Assistant Professor of Systematic Theology
- George L. Klein, BA, MA, MDiv, ThM, PhD, Senior Associate Dean for the Research Doctoral Program, Professor of Old Testament, Chair of the Old Testament Department
- Jason K. Lee, BA, MDiv, PhD, Professor of Historical Theology, Chair of the Church History Department
- Mark R. Leeds, BS, MDiv, PhD, Associate Vice President for Institutional Research and Assessment and Registrar, Assistant Professor of Systematic Theology
- Evan Lenow, BA, MDiv, PhD, Associate Director of the Richard Land Center for Cultural Engagement, Assistant Professor of Ethics, Chair of Ethics Department
- Matthew F. McKellar, BA, MDiv, PhD, Associate Professor of Preaching, Chair of the Preaching Department
- Craig V. Mitchell, BS, BS, MS, MMIS, MS, MDiv, PhD, Director of the Richard Land Center for Cultural Engagement, Associate Professor of Ethics
- Eric A. Mitchell, BBA, MDiv, PhD, Associate Professor of Old Testament and Archaeology, Chair of Archaeology and Biblical Backgrounds Division
- Steven M. Ortiz, BA, MA, MA, PhD, Director of the Charles D. Tandy Institute for Archaeology, Professor of Archaeology and Biblical Backgrounds
- Dorothy K. Patterson, BA, ThM, DMin, DTheol, Professor of Theology in Women's Studies
- Paige Patterson, BA, ThM, PhD, President, L.R. Scarborough Chair of Evangelism ("Chair of Fire"), Professor of Theology
- Helmuth Pehlke, Dip English, Dip Theol., Dip Missions ThM, ThD, Professor of Old Testament for the Bonn, Germany Extension
- Robert L. Phillips, BA, MDiv, ThM, MLS, PhD, Associate Dean of Libraries
- Scott Preissler, BA, MS, MA, PhD, Bobby L. and Janis Eklund Chair of Stewardship, Director of the Center for Biblical Stewardship, Professor of Stewardship, Chair of the Preaching and Pastoral Ministry Division
- S. Aaron Son, ThB, BA, MDiv, PhD, Professor of New Testament
- Ryan Stokes, BA, MA, MPhil, PhD, Assistant Professor of Old Testament
- John W. Taylor, BA, MDiv, PhD, Associate Professor of New Testament, Chair of the New Testament Department
- Mark E. Taylor, BBA, MDiv, PhD, Associate Dean for Master's Programs, Professor of New Testament

- Thomas White, BA, MDiv, PhD, Vice President for Student Services and Communications, Associate Professor of Systematic Theology
- James R. Wicker, BA, MDiv, PhD, Director of Web-Based Education, Associate Professor of New Testament
- Terry Wilder, BA, MA, MDivBL, PhD, Wesley Harrison Chair of New Testament, Editor of the Southwestern Journal of Theology, Professor of New Testament
- Joshua Williams, BA, MDiv, PhD, Assistant Professor of Old Testament
- W. Michael Wilson, BS, MDiv, EdD, Associate Dean for Applied Ministries, Associate Professor of Pastoral Ministry, Chair of Applied Ministries Division
- Malcolm B. Yarnell, III, BS, MDiv, ThM, DPhil,
 Director of the Center for Theological Research,
 Director of the Oxford Study Program, Professor of
 Systematic Theology, Chair of the Systematic Theology
 Department
- John Yeo, BS, BA, MA, ThM, PhD, Assistant Professor of Old Testament

JACK D. TERRY, JR. SCHOOL OF CHURCH AND FAMILY MINISTRIES

- John E. Babler, BGS, MACSS, MSSW, PhD, Director of the Walsh Counseling Center, Associate Professor of Counseling
- Max D. Barnett, BS, MDiv, DMin, Director of Collegiate Ministry Training, Edgar F. "Preacher" Hallock Chair of Baptist Student Work, Professor of Collegiate Ministry
- Frank Catanzaro, BA, MRE, PhD, Associate Dean for DEdMin Studies, Associate Professor of Adult Education and Counseling
- Johnny L. Derouen, BS, MA, PhD, Chair of Human Growth and Development Division, Associate Professor of Student Ministry
- Karen Kennemur, BBA, MACE, PhD, Assistant Professor of Children's Ministry
- Kelly King, BA, MRE, PhD, Assistant Professor of Childhood Education
- Patricia Nason, BA, MEd, PhD, Acting Director of MACSE Program, Chair of the Foundations Division, Professor of Foundations of Education
- Waylan B. Owens, BA, MDiv, PhD, Dean of the Jack D. Terry, Jr. School of Church and Family Ministries, Associate Professor of Church and Family Ministries, Acting Associate Dean of the Research Doctoral Program

- David R. Penley, BS, MDiv, MACSS, PhD, Hope for the Heart Chair of Biblical Counseling, Chair of Psychology and Counseling Division, Associate Professor of Counseling
- Richard A. Ross, BA, MRE, PhD, J. M. Price Chair of Religious Education, Professor of Student Ministry
- Nathan Christian Shirley, BBA, MARE, PhD, Assistant Professor of Adult Ministry
- Terri H. Stovall, BA, MARE, MDiv, PhD, Dean of Women's Programs, Associate Professor of Women's Ministries
- Paul Stutz, DipRE, GrdPRE, MS, PhD, Associate Dean for Master's Programs, Assistant Professor of Administration and Church Recreation
- Jack D. Terry, Jr., BA, MRE, PhD, Vice President Emeritus for Institutional Advancement, Special Assistant to the President, Professor of Foundations of Education
- Alicia C. Wong, BA, MA, MDiv, EdD Candidate, Assistant Professor of Women's Ministry

SCHOOL OF CHURCH MUSIC

- Scott Aniol, BM, MMus, PhD Candidate, Instructor of Church Music
- H. Gerald Aultman, BM, MCM, PhD, Dick Baker Chair of Music Missions and Evangelism, Professor of Music
- Edgar G. Cajas, BS, MCM, MM, PhD, Associate Professor of Church Music Education
- Angela F. Cofer, BA, MCM, MM, DMA, Professor of Voice
- William W. Colson, BM, MM, DMA, Associate Dean for the Performance Division, Chair of the Music Theory and Composition Department, Distinguished Professor of Music Theory and Composition
- Garry Joe Hardin, BM, MM, MM, DMA, Chair of the Jazz and Instrumental Department, Associate Professor of Instrumental and Jazz Studies
- Fang-Lan Hsieh, BA, MM, MLS, PhD, Associate Dean of Libraries and Bowld Music Librarian
- Stephen P. Johnson, BM, MM, DMA, Dean of School of Church Music, Associate Professor of Music Theory and Composition
- Yoon-Mi Lim, BM, MM, DM, Albert L. Travis Chair of Organ, Chair of the Organ Department, Associate Professor of Organ

- R. Allen Lott, BM, MPhil, PhD, Senior Associate Dean for Academic Division, Chair of the Music History Department, Professor of Music History
- J. David Robinson, BME, MM, DMA, James C. McKinney Chair of Church Music, Chair of the Voice Department, Professor of Voice
- John Simons, BME, MM, DMA, Associate Dean of Community Relations, Chair of Ministry Department, Professor of Music Ministry
- Robert C. Smith, BM, MS, DMA, Chair of the Piano Department, Professor of Piano
- Tom Keumsup Song, BM, MCM, Associate Dean for Undergraduate Music Studies, Thad Roberts Chair of Music Ministry, and Associate Professor of Church Music
- Jill T. Sprenger, BA, BM, MM, DMA, Professor of PianoR. Christopher Teichler, BM, MM, DM, AssociateProfessor of Music Theory and Composition
- David R. Thye, BA, MM, DMA, Robert L. Burton Chair of Conducting, Chair of the Conducting Department, Professor of Conducting
- Donald J. Wyrtzen, BS, ThM, DMin, Professor of Church Music

Directories of Corporations

- J. Denny Autrey, BBA, MDiv, DMin, Dean of the J. Dalton Havard School for Theological Studies, Professor of Pastoral Ministries
- David Hutchison, BA, MDivBL, PhD, Assistant Professor of New Testament
- Ira Jones, BS, MRE, EdD, Associate Professor of Christian Education
- David Klingler, BBA, ThM, PhD, Assistant Professor of Biblical Studies
- John D. Laing, BS, MDiv, PhD, Associate Professor of Systematic Theology and Philosophy
- John Moldovan, BS, MDiv, PhD, George W. Bottoms Chair of Missions, Associate Professor of Evangelism and Intercultural Studies

- Miles S. Mullin, II, BA, MDiv, PhD, Coordinator of Havard Recruitment, Associate Professor of Church History
- Robert M. Overton BA. MDiv. DMin. Associate Dean. Director of Applied Ministries, Professor of Pastoral
- Benjamin B. Phillips, BA, MDivBL, PhD, Associate Dean, Director of Darrington Extension, Associate Professor of Systematic Theology
- Stephen Presley, BS, ThM, PhD, Assistant Professor of Biblical Interpretation
- John Wilsey, BA, MDiv, PhD, Assistant Professor of History and Christian Apologetics
- Douglas A. Wood, BME, MARE, PhD, Associate Professor of Education and Worship and Director of Chapel Worship

ROY FISH SCHOOL OF EVANGELISM AND MISSIONS

J. DALTON HAVARD SCHOOL FOR THEOLOGICAL STUDIES, HOUSTON, TEXAS

- Dan R. Crawford, BA, MDiv, DMin, Chair of Prayer Emeritus, Senior Professor of Evangelism and Missions
- Keith E. Eitel, BA, MA, DMiss, DTheol, Dean of the Roy Fish School of Evangelism and Missions, Director of the World Missions Center, Professor of Missions
- Steve Lee, BA, MRE, PhD, Nehemiah Professor of Baptist Church Planting
- Tony T. Maalouf, MS, MS, ThM, PhD, Director of MA in Islamic Studies Program, Professor of Missions
- John D. Massey, BA, MDiv, PhD, Associate Professor of
- David Mills, BA, MDivBL, ThM, PhD, Associate Dean Applied Ministry and Mentorship, Assistant Professor of Evangelism

- Mike Morris, BS, MDiv, DMin, PhD, Assistant Professor
- Paige Patterson, BA, ThM, PhD, President, L.R. Scarborough Chair of Evangelism ("Chair of Fire"), Professor of Theology
- Matthew Queen, BA, MDiv, PhD, Associate Dean for Doctoral Programs, Assistant Professor of Evangelism
- Daniel R. Sanchez, BA, MDiv, DMin, PhD, Associate Dean for Master's Programs, Vernon D. and L. Jeannette Davidson Chair of Missions, Director of the Scarborough Institute for Church Growth, Professor of Missions
- Samuel Shahid, BA, MA, PhD, Senior Professor of Missions
- Dean Sieberhagen, BCom, MDiv, PhD, Assistant Professor of Missions and Islamic Studies

THE COLLEGE AT SOUTHWESTERN

- David P. Bertch, AA, BA, MDiv, DMin, PhD, Professor of Humanities
- Charles Carpenter, BA, MA, MATH, Director of the Writing Center, Associate Professor of English
- Travis Dickinson, BA, MA, MA, MA, PhD, Assistant Professor of Philosophy and Christian Apologetics
- Patricia Ennis, BA, MA, EdD, Director of the Homemaking Program, Distinguished Professor of Homemaking
- Michael N. Keas, BA, MA, PhD, Professor of History and Philosophy of Science
- Donald Kim, BA, MDiv, PhD Candidate, Assistant Professor of Bible
- Keith Loftin, BA, MA, MA, PhD Candidate, Assistant Professor of Humanities

- Matthew L. Sanders, BA, MA, PhD, Assistant Professor of Greek
- Gregory S. Smith, BS, MA, MDiv, PhD, Associate Vice President for Academic Administration, Associate Professor of Bible
- Steven W. Smith, BS, MDiv, PhD, Dean of the College at Southwestern, Professor of Communication
- Harvey E. Solganick, BA, MEd, MLA, PhD, Professor of Humanities
- Michael W. Whitlock, BA, MATH, PhD Candidate, Instructor in Theology
- Michael Wilkinson, BA, MDiv, PhD, Assistant Professor of Bible
- James Lee Williams, BA, MA, PhD, Associate Dean, Associate Professor of History

WILLIAM MARSHALL CENTER FOR THEOLOGICAL STUDIES, SAN ANTONIO, TEXAS

- Rudolph D. González, BA, MDiv, ThM, PhD, Dean of the William R. Marshall Center for Theological Studies, Professor of New Testament
- John Moldovan, BS, MDiv, PhD, George W. Bottoms Chair of Missions, Associate Professor of Evangelism and Intercultural Studies

ADMINISTRATIVE STAFF

- Paige Patterson, BA, ThM, PhD, President, L.R. Scarborough Chair of Evangelism, ("Chair of Fire"), Professor of Theology
- Craig A. Blaising, BS, ThM, ThD, PhD, Executive Vice President and Provost, Professor of Theology
- Michael C. Hughes, BBA, Vice President for Institutional Advancement
- Thomas White, BA, MDiv, PhD, Vice President for Student Services and Communications, Associate Professor of Systematic Theology
- Kevin D. Ensley, BBA, MBA, Vice President for Business Administration
- Jason Duesing, BA, MDiv, PhD, Vice President for Strategic Initiatives, Assistant Professor of Historical Theology
- Jack D. Terry, Jr., BA, MRE, PhD, Vice President Emeritus for Institutional Advancement, Special Assistant to the President, Professor of Foundations of Education
- Mark R. Leeds, BS, MDiv, PhD, Associate Vice President for Institutional Research and Assessment and Registrar, Assistant Professor of Systematic Theology
- Gregory S. Smith, BS, MA, MDiv, PhD, Associate Vice President for Academic Administration, Associate Professor of Bible
- David L. Allen, BA, MDiv, PhD, Dean of the School of Theology, George W. Truett Chair of Ministry, Director of the Center for Expository Preaching, Professor of Preaching

- J. Denny Autrey, BBA, MDiv, DMin, Dean of the J. Dalton Havard School for Theological Studies, Professor of Pastoral Ministries
- Deron J. Biles, BA, MDiv, PhD, Dean of the Southwestern Center for Extension Education, Associate Dean of the Doctor of Ministry Program, Associate Professor of Pastoral Theology
- C. Berry Driver, BA, MDiv, MSLS, PhD, Dean of Libraries, Senior Librarian, Professor of Systematic Theology
- Keith E. Eitel, BA, MA, DMiss, ThD, Dean of the Roy Fish School of Evangelism and Missions, Director of the World Missions Center, Professor of Missions
- Rudolph D. González, BA, MDiv, ThM, PhD, Dean of the William Marshall Center for Theological Studies, Professor of New Testament
- Stephen P. Johnson, BM, MM, DMA, Dean of School of Church Music, Associate Professor of Music Theory and Composition
- Waylan B. Owens, BA, MDiv, PhD, Dean of the Jack
 D. Terry, Jr. School of Church and Family Ministries,
 Associate Professor of Pastoral Ministry, Acting
 Associate Dean of the Research Doctoral Program
- Steven W. Smith, BS, MDiv, PhD, Dean of the College at Southwestern, Professor of Communication
- Terri H. Stovall, BA, MARE, MDiv, PhD, Dean of Women's Programs, Associate Professor of Women's Ministries

Part 6

SEMINARY EXTENSION

Organized 1951

A Ministry of the Southern Baptist Convention Incorporated under the Council of Seminary Presidents 901 Commerce Street, Suite 500, Nashville, TN 37203-3631

Director: RANDAL A. WILLIAMS

Telephone: (615) 242-2453 FAX: (615) 782-4822

Email: se@seminaryextension.org

Staff:

Office Manager: Carmen Ferreira

THE ETHICS & RELIGIOUS LIBERTY COMMISSION Organized 1947

901 Commerce Street Leland House

 Suite 550
 505 Second Street, NE

 Nashville, TN 37203
 Washington, DC 20002

 Phone: (615) 244-2495
 Phone: (202) 547-8105

 FAX: (615) 242-0065
 FAX: (202) 547-8165

erlc.com

RUSSELL D. MOORE, President

NASHVILLE STAFF:

Harold Harper, Executive Vice President Dwayne Hastings, Vice President for Communications Bobby Reed, Vice President for Business & Finance

WASHINGTON, D.C. STAFF:

Barrett Duke, Vice President for Public Policy & Research, Director of the Research Institute Tom Strode, Director for Communications C. Ben Mitchell, Consultant, Bioethics and Life Issues

WOMAN'S MISSIONARY UNION

Organized 1888

Highway 280, East, 100 Missionary Ridge, Birmingham, AL 35242-5235 Telephone: (205) 991-8100

WANDA S. LEE, Executive Director/Treasurer

Corporate Communication & Financial Center

Accounting Team

Judy Patterson, Team Leader/Controller

Ken Crittenden, Assistant Controller

Leslie Sasser, Assistant Controller

Corporate Communications Team

Julie Walters, Team Leader/Communications Specialist

Beth Ann Higgs, Webmaster

Courtney Simpson, Web/Social Media Specialist

Megan Wolters. Web Designer

Executive Office Team

Reva Salter, Team Leader

Human Resources Team

Joyce Peters, Team Leader

Missions Resource Center

Carol Causey, Director

Adult Resource Team

Jean Roberson, Team Leader/Ministry Consultant

Kristy Carr, Ministry Consultant

Sheryl Churchill, Ministry Consultant

Dianne Daniels, Ministry Consultant/Design Editor

Janet Erwin, Design Editor

Kathleen Penton, Assistant Editor

Children's Resource Team

Steve Heartsill, Managing Editor

Heather Keller, Ministry Consultant

MRC Marketing Team

Dick Bodenhamer, Team Leader

Aaron Calvert, Marketing Strategist

Michelle Drashman, Marketing Strategist

Preschool Resource Team

Joye Smith, Team Leader/Ministry Consultant

Student Resource Team

Kym Mitchell, Team Leader/Design Editor

Suzanne Reece, Ministry Consultant

Operational Services Center

Charles Rumbley, Director

Creative Services Team

Linda Hutto, Production Team Leader

Clay Allison, Graphic Designer

Theresa Barnett, Graphic Designer

Sherry Hunt, Graphic Designer

Cathy Lollar, Graphic Designer

Kelly Perry, Graphic Designer

Kathy Sealy, Graphic Designer

Freda Souter, Graphic Designer

Bruce Watford, Graphic Designer

Gayle West, Graphic Designer

Charlotte White, Inventory Management Specialist

Customer Relations Team

Sharon Jones, Team Leader

Sandy Garner, Customer Relations Specialist

Distribution Services Team

Lynn Bailey, Team Leader

Information Technology Team

Jason Lite, Team Leader/Network Administrator

Susan Gray, System Administrator

Staff Services Team

Nancy Duckett, Team Leader

Cindy Johnson, Librarian

Product Development Center

Andrea Mullins, Director/Publisher

New Hope Publishers Team

Joyce Dinkins, Managing Editor

WorldCrafts Team

Andrea Mullins, Team Leader

Emily Swader, Marketing Strategist

Woman's Missionary Union Foundation

David George, President

Directories of Corporations

WMU EXECUTIVE BOARD

President: Debby Akerman (Mrs. Brad) 704 Two Rivers Court

Myrtle Beach, SC 29579

Vice-Presidents:

ALABAMA: New president to be elected in July.

ALASKA: Ruby Stogsdill (Mrs. Van) P.O. Box 2915, Soldotna 99669

ARIZONA: Nadine Peterson 917 S. Acorn Avenue, Tempe 85281

ARKANSAS: Diane Blackwood (Mrs. Michael) 2505 Davis Drive, Jonesboro 72401

CALIFORNIA: Janine Joseph (Mrs. Thomas) 5091 Camino Playa Portofino, San Diego 92124

COLORADO: June Tate (Mrs. Burney) 365 Primrose Drive, Loveland 80537

DAKOTA does not currently have a president.

DISTRICT OF COLUMBIA: Jannie Lindsay 9739 Wyman Way, Upper Marlboro, MD 20772

FLORIDA: New president to be elected in spring.

GEORGIA: New president to be elected in spring.

HAWAII: Diane Hom (Mrs. John) 2363 Liliha Street, Honolulu 96817

ILLINOIS: Gail Miller (Mrs. Tom) 10338 Knights Armor Lane, Roscoe 61073

INDIANA: Mary Fullhart (Mrs. Phil) 2800 W. Memorial Drive, Lot 184, Muncie 47302

IOWA: Wilma Faulkner (Mrs. John) 21811 Henton Drive, Glenwood 51534

KANSAS/NEBRASKA: Marca Deimund (Mrs. Richard) P.O. Box 388, Cimarron, KS 67835

KENTUCKY: Linda Cooper (Mrs. Jim) 168 Red Haven Court, Bowling Green 42103

LOUISIANA: Salli Perry (Mrs. Charles) 206 Bower Road, Monroe 71203-9208

MARYLAND/DELAWARE: Darline Ballou (Mrs. Don) 1510 Wyncote Circle, Severn, MD 21144

MICHIGAN: Mary Allen (Mrs. Larry) 27549 Groveland Avenue, Roseville 48066

MINNESOTA/WISCONSIN:
Mycie Vue (Mrs. Chou Vang)
9200 Jones Avenue North, Brooklyn Park, MN 55444

Recording Secretary: Rosalie Hunt (Mrs.Bob) 5009 Doris Lane Guntersville, AL 35976

MISSISSIPPI: New president to be elected in August.

MISSOURI: Joan Dotson (Mrs. Bill) 914 Palmer Court, Lake St. Louis 63367

MONTANA: Paula Rasmussen (Mrs. Ed) P.O. Box 156, White Sulphur Springs 59645

NEVADA does not currently have a president.

NEW ENGLAND: Jennifer Hamilton (Mrs. Scott) 36 Crescent Lane, Douglas, MA 01516

NEW MEXICO: Sharon Montgomery (Mrs. Bart) 407 Sundial Avenue, Alamogordo 88310

NEW YORK: Cathy Charles (Mrs. Steve) 48 Chapin Street, Canandaigua 14424

NORTH CAROLINA: Tana Hartsell (Mrs. Fletcher) 129 Overbrook Drive Northeast, Concord 28025

NORTHWEST: Does not currently have a president.

OHIO: Joanne Hopkins 106 Red Bud Lane, Mt. Orab 45154

OKLAHOMA: Paula Adams (Mrs. Randall) 11609 Randwick Drive, Oklahoma City 73162

PENN./SOUTH JERSEY: Kathy Sheldon (Mrs. Steve) 449 Black Barren Road, Peach Bottom, PA 17563

SOUTH CAROLINA: Lil Drawdy (Mrs. Charlie) P.O. Box 85, Hampton 29924

TENNESSEE: Bobby Turner (Mrs. Monford) 500 Wyndham Hall Lane, Knoxville 37934

TEXAS: Gloria Mills (Mrs. Doug) 1102 North Marshall, Henderson 75652

UTAH/IDAHO: Mary McFarling (Mrs. Russ) 2320 Dickson Circle West, Idaho Falls, ID 83402

VIRGINIA: Pat Wright (Mrs. Allan) 116 Arena Street, Williamsburg 23185

WEST VIRGINIA: New president to be elected in April.

WYOMING does not currently have a president.

PUERTO RICO AND VIRGIN ISLANDS: Sonia Hernandez (Mrs. Wilfredo Isaac) Country Club Calle, 260 GY #30, Carolina, PR 00982

2013 STATE CONVENTIONS AND OFFICERS

State	Date	Place and President	Recording Secretary	Statistical Secretary
Alabama	Nov. 12-13	Whitesburg Baptist Church, Huntsville John Killian, president 4679 Birmingham Rd. Maytown, AL 35118	Mary Sue Bennett	W. Robert DuBois
Alaska	Sept. 23-25	Glacier Valley Baptist Church, Juneau Don Shannon, president P.O. Box 110205 Anchorage, AK 99511	Mary Sue Foster	
Arizona	Nov. 15	Emmanuel Baptist Church, Tucson Chad Garrison, president 1605 S. McCullouch Lake Havasu City, AZ 86406	Lacey Bastman	
Arkansas	Oct. 28-29	Cross Church at Pinnacle Hills, Rogers Greg Addison, president First Baptis: Church 204 N. 3 rd St. Cabot, AR 72012	Marty Davis	Don Pucik
California	Oct. 22-23	Shadow Mountain Community Church, El Cajon Mike Nolen, president 13400 W. Middle Rd. Tracy, CA 95304	Beth Downey	
Colorado	Oct. 15-16	Doubletree Hotel & Conf. Ctr., Grand Junction Aaron "Tree" Cooper, president The Alpine Chapel P.O. Box 2701 Telluride, CO 81435-2701	Ginger LeBlanc	Ginger LeBlanc
Dakotas	Sept. 26-27	FBC, Mandan, ND Steve Lindsay, president 4684 Crooked Oaks Rd. Piedmont, SD 57769	Kathy Osborne	Karen Holmes
District of Columbia	Oct. 28-29	To be determined Kendrick Curry, president Pennsylvania Avenue Baptist Church 3000 Pennsylvania Ave. SE Washington, DC 20020-3718	Joe Francis Bedney	
Florida	Nov. 11-12	North Jacksonville Baptist Church Timothy Maynard, president 501 State Rd. 13 Jacksonville, FL 32259	Randy Huckabee	Lonnie D. Wright
Georgia	Nov. 11-12	Hebron Baptist Church, Dacula John Waters, president First Baptist Church 108 N. Main St. Statesboro, GA 30458	Danny Henson	
Hawaii	Nov. 7-8	Hawaii Baptist Academy Steve Irvin, president Pali View Baptist Church 45-510 Halekou Rd. Kaneohe, HI 96744-5299	Connie Landry	
Illinois	Nov. 13-14	Hilton, Springfield Jonathan Peters, president 626 W. Bottom Ave. Columbia, IL 62236	Nina Wilson	
Indiana	Oct. 14-15	Northside Baptist Church, Indianapolis Randall (Randy) Forsythe, president Grace Baptist Church 5785 Mulberry Ave. Portage, IN 46368-2954	Sandra (Sandy) Irick	
Iowa	Nov. 1-2	Holiday Inn & Suites, Des Moines Dan Wiersema, president Immanuel Bapitst Church Cedar Rapids 1900 F Avenue NW Cedar Rapids, IA 52405	Jerome Risting	

2013 STATE CONVENTIONS AND OFFICERS

State	Date	Place and President	Recording Secretary	Statistical Secretary
Kansas- Nebraska	Oct. 14-15	New Covenant Church, Lincoln, NE John Shields, president 101 Apache Lexington, NE 68850	Bryan Jones	
Kentucky	Nov. 12	Lone Oak First Baptist Church, Paducah Dan Summerlin, president 3601 Lone Oak Rd. Paducah, KY 42003	Wilma Simmons	Wilma Simmons
Louisiana	Nov. 11-12	Riverfront Convention Center, Alexandria Waylon Bailey, president First Baptist Church 16333 Hwy. 1085 Covington, LA 70433	Jeannie Maxwell	
Maryland- Delaware	Nov. 10-12	Ogletown Baptist Church, Newark, DE Robert Anderson, president 9411 Liberty Rd. Randallstown, MD 21133	To be determined	
Michigan	Ост. 29-30	Cedar Street Church, Holt Larry Allen, president Warren Woods Baptist Church 14251 Twelve Mile Rd. Warren, MI 48088	James Jones	
Minnesota- Wisconsin	Oct. 25-26	Trinity Baptist Church, Reedsburg, WI Mike Fahey, president 2580 Kenzie Terrace #101 St. Anthony, MN 55418	Wes Schemwell	
Mississippi	Oct. 29-30	First Baptist Church, Jackson David Hamilton, president West Heights Baptist Church 328 W. Oxford St. Pontotoc, MS 38863-1204	Michael Weeks	Jim Futral
Missouri	Oct. 28-30	Kansas City Wesley Hammond, president 603 Cleveland Paris, MO 65275	David Krueger	
Montana	Oct. 1-2	Westside Baptist Church, Great Falls, MT B.J. Hallmark, president 3800 6th Ave. South Great Falls, MT 59405		
Nevada	Oct. 22-23	Las Vegas, NV, Summerlin Com. Baptist Church Sam Crouch, president 521 Walnut St. Elko, NV 89801		
New England	Nov. 8-9	Doubletree Westborough Hotel Ron Mills, president 112 Wash Pond Rd. Hampstead, NH 03841	Sandy Coelho	Sandy Coelho
New Mexico	Oct. 22-23	Sandia Baptist Church, Albuquerque Tar Henderson, president PO Box 62 Gila, NM 88038	Nancy Faucett	Nancy Faucett
New York	Sept. 22-24	Amherst Baptist Church Ed Hart, president 7 Tolls Corners Rd. Candor, NY 13743	Van McClain	June Highlan
North Carolina	Nov. 11-12	Koury Convention Center, Greensboro Mark Harris, president First Baptist Church 301 S Davidson St. Charlotte, NC 28202	Teresa Jones	Ron Rasberry

2013 STATE CONVENTIONS AND OFFICERS

State	Date	Place and President	Recording Secretary	Statistical Secretary
Northwest	Nov. 12-13	Yakima Convention Center, Yakima, WA Steve Schenewerk, president Community Baptist Church PO. Box 2076 Winston, OR 97496	Marsha Gray	Twyla Outhier
Ohio	Nov. 6-7	Holiday Inn French Quarter, Perrysburg Mike Wilson, president 512 N. Stewart Rd. Mansfield, OH 44905	Faye Rodgers	
Oklahoma	Nov. 11-12	First Baptist Church, Broken Arrow Nick Garland, president First Baptist Church 100 West Albany Broken Arrow, OK 74012	Pat Wagstaff	Bob Shelton
Penn S. Jersey	Nov. 7-8	Country and Town Baptist Church, Mechanicsburg, PA Pusey Losch, president 3366 Evendale Hill Rd.	Kenton Hunt	
Puerto Rico	Nov. 16	Mayaguez Jorge D. Alvarez, president Cotto Station, PO Box 9564 Arecibo, PR 00613	Juan B. Ruiz	Juan B. Ruiz
South Carolina	Nov. 12-13	Columbia, SC Ralph Carter, president 4999 Old Spartanburg Rd. Taylors, SC 29687	Luella Sargent	Lisa Coley
Tennessee	Nov. 12-13	Chattanooga Convention Center Dean Haun, president First Baptist Church Morristown PO. Box 1899 Morristown, TN 37816	N/A	N/A
Texas (BGCT)	July 15-17	San Antonio Jeff Johnson, president FBC Commerce 1401 Washington St. Commerce, TX 75428	Jill Larsen	Clay Price
Texas (SBTC)	Oct. 28-29	Amarillo Terry Turner, president Mesquite Friendship Baptist Church 680 E. Hwy. 80 Mesquite, TX 75149	James Nickell	Geoff Kolander
Utah-Idaho	Oct. 22-23	Calvary Baptist Church, Idaho Falls, ID Kirk Baker, president 785 First St. Idaho Falls, ID 83401	Arie Sparkman	Sally Teny
Virginia (BGAV)	Nov. 12-13	Fredericsksburg Carl W. Johnson, president 2232 Waters Mill Circle Richmond, VA 23235	Frederick Anderson	Frederick Anderson
Virginia (SBCV)	Nov. 10-12	First Baptist Church, Roanoke, VA Randall T. Hahn, president Colonial Heights Baptist Church 17201 Jefferson Davis Hwy. South Chesterfield, VA 23834-5335	Daryl Harbin	Lisa Martz
West Virginia	Nov. 8-9	Immanuel Baptist Church, Princeton Greg Varndell, president 215 Fairlawn Dr. Parkersburg, WV 26101	Jim Messenger	
Wyoming	Nov. 7-8	First Southern Baptist Church, Casper Quin Williams, president Boyd Avenue Baptist Church 1930 Boyd Ave. Casper WY 82604	Hope Reynolds	Renec' Hanson

STATE CONVENTIONS, STATE OFFICES, AND STATE OFFICERS

State	Name of State Body	Convention Offices	Date Founded	Executive Director	Assistant or Associate Director
Alabama	Alabama Baptist State Convention	P.O. Box 11870 (36111-0870) 2001 E. South Blvd. Montgomery, AL 36116-2463	1823	Rick Lance (334) 288-2460	W. Robert DuBois
Alaska	Alaska Baptist Convention	1750 O'Malley Road Anchorage, AK 99507	1946	Mike Procter (907) 344-9627	
Arizona	Arizona Southern Baptist Convention	2240 N. Hayden Road, Ste. 100 Scottsdale, AZ 85257	1928	David Johnson	
Arkansas	Arkansas Baptist State Convention	10 Remington Dr. Little Rock, AR 72204	1848	J. D. "Sonny" Tucker (501) 376-4791, ext. 5102	Don Pucik (501) 376-4791, ext. 5103
California	California Southern Baptist Convention	678 East Shaw Avenue Fresno, CA 93710-7704	1940	Fermin A.Whittaker (559) 229-9533 x230	Michael B. McCullough
Colorado	Colorado Baptist General Convention	7393 S. Alton Way Centennial, CO 80112-2302	1956	Mark H. Edlund (303) 771-2480	Douglas B. Lohrey (303) 771-2480
Dakotas	Dakota Baptist Convention	1719 West Main Rapid City, SD 57702	2004	Garvon Golden (605) 877-1163	
D.C.	District of Columbia Baptist Convention	1628 Sixteenth Street, NW Washington, DC 20009	1877	Ricky Creech (202) 265-1526, ext. 205	Robert D. Cochran (202) 265-1526, ext. 214
Florida	Florida Baptist Convention	1230 Hendricks Avenue Jacksonville, FL 32207	1854	John Sullivan (904) 596-3016	Glen E. Owens
Georgia	Executive Committee of the Baptist Convention of the State of Georgia	6405 Sugarloaf Parkway Duluth, GA 30097-4092	1822	J. Robert White (770) 455-0404	Robert A. Boswell
Hawaii	Hawaii Pacific Baptist Convention	2042 Vancouver Drive Honolulu, HI 96822	1942	Veryl Henderson (808) 946-9581	
Illinois	Illinois Baptist State Association	P.O. Box 19247 Springfield, IL 62794-9247 (3085 Stevenson Drive 62703-4440)	1907	Nate Adams (217) 786-2600	Melissa Phillips
Indiana	State Convention of Baptists in Indiana	900 N. High School Road Indianapolis, IN 46214	1958	Cecil W. Seagle (317) 481-2400	
Iowa	Baptist Convention of Iowa	2400 86 th Street #27 Des Moines, IA 50322	1969	Thomas L. Law, III, Interin (515) 278-1566	n
Kansas- Nebraska	Kansas-Nebraska Convention of Southern Baptists	5410 SW 7 th Street Topeka, KS 66606	1945	Robert (Bob) Mills (785) 228-6800	David Manner
Kentucky	Kentucky Baptist Convention	13420 Eastpoint Centre Drive Louisville, KY 40223-0433	1837	Paul Chitwood (502) 489-3369	Curtis Woods (502) 489-3365
Louisiana	Louisiana Baptist Convention	1250 MacArthur Drive Alexandria, LA 71303	1848	David E. Hankins (318) 448-3402	Wayne Sheppard
Maryland- Delaware	Baptist Convention of Maryland/Delaware	10255 Old Columbia Road Columbia, MD 21046-1736	1836	David H. Lee (410) 290-5290	Robert Simpson (410) 290-5290
Michigan	Baptist State Convention of Michigan	8420 Runyan Lake Road Fenton, MI 48430-9290	1957	Bobby Gilstrap (810) 714-1907	
Minnesota- Wisconsin	Minnesota-Wisconsin Baptist Convention	519 16th Street SE Rochester, MN 55904	1983	Leo Endel (507) 282-3636	
Mississippi	Mississippi Baptist Convention	515 Mississippi Street P.O. Box 530 Jackson, MS 39205-0530	1836	James R. Futral (601) 292-3201	David Michel Steve Stone Barri A. Shirley
Missouri	Missouri Baptist Convention	400 E. High Street Jefferson City, MO 65101-3253	1834	John L. Yeats (573) 636-0400 ext. 301	
Montana	Montana Southern Baptist Convention	1130 Cerise Rd. Billings, MT 59101-7336	2002	Fred Hewett (406) 252-7537	
Nevada	Nevada Baptist Convention	406 California Avenue Reno, NV 89509-1520	1978	Kevin White (775) 786-0406, ext. 14	

STATE CONVENTIONS, STATE OFFICES, AND STATE OFFICERS

State	Name of State Body	Convention Offices	Date Founded	Executive Director	Assistant or Associate Director
New England	Baptist Convention of New England	87 Lincoln Street Northborough, MA 01532	1983	James Wideman (508) 393-6013	
New Mexico	The Baptist Convention of New Mexico	P.O. Box 94485 Albuquerque, NM 87199	1912	Joseph Bunce (505) 924-2325	
New York	Baptist Convention of New York	6538 Baptist Way East Syracuse, NY 13057	1969	Terry Robertson (315) 433-1001	
North Carolina	Baptist State Convention of North Carolina	205 Convention Dr. Cary, NC 27511	1830	Milton A. Hollifield, Jr. (919) 467-5100	Brian K. Davis
Northwest	Northwest Baptist Convention	3200 NE 109th Ave. Vancouver, WA 98682	1948	Randy Adams (360) 882-2110	
Ohio	State Convention of Baptists in Ohio	9000 Antares Ave. Columbus, OH 43240	1954	Jack P. Kwok (614) 258-8491	Bruce Smith
Oklahoma	Baptist General Conven- tion of the State of Oklahoma	3800 North May Ave. Oklahoma City, OK 73112	1906	Anthony L. Jordan (405) 942-3800	Ron Fannin
Penn S. Jersey	Baptist Convention of Pennsylvania- South Jersey	4620 Fritchey St. Harrisburg, PA 17109	1970	David C. Waltz (717) 652-5856	Stanley K. Smith (717) 652-5856
Puerto Rico	Convention of Southern Baptist Churches in Puerto Rico and U.S. Virgin Islands	PMB 811 138 Ave. W. Churchill San Juan, PR 00926	2003	Carlos R. Rodriguez (787) 731-5010	
South Carolina	South Carolina Baptist Convention	190 Stoneridge Dr. Columbia, SC 29210-8254	1821	Jim Austin (803) 765-0030	Wayne Terry Roger Orman David Parks
Tennessee	Tennessee Baptist Convention	P.O. Box 728 5001 Maryland Way Brentwood, TN 37024	1874	Randy C. Davis (615) 371-2091	Bobby Welch
Texas	The Baptist General Convention of Texas	333 North Washington Dallas, TX 75246-1798	1885	David W. Hardage (214) 828-5301	Steve Vernon
Texas	Southern Baptists of Texas Convention	P.O. Box 1988 Grapevine, TX 76099-1988	1998	James W. Richards (817) 552-2500	Randi Kent
Utah-Idaho	Utah-Idaho Southern Baptist Convention	12401 South 450 East, G-1 Draper, UT 84020	1964	Robert Lee (801) 572-5350	Debbie Chidester
Virginia (BGAV)	Baptist General Association of Virginia	2828 Emerywood Pkwy. Richmond, VA 23294	1823	John V. Upton, Jr. (804) 915-5000	Walter Harrow Glenn Akins Paige Peak
Virginia (SBCV)	Southern Baptist Conservatives of Virginia	4956 Dominion Blvd. Glen Allen, VA 23060	1996	Brian Autry	
West Virginia	West Virginia Conven- tion of Southern Baptists	Number One Mission Way Scott Depot, WV 25560	1970	Terry L. Harper (304) 757-0944	Greg Wrigley
Wyoming	Wyoming Southern Baptist Convention	3925 Casper Mountain Rd. Casper, WY 82601	1984	Lynn Nikkel (307) 472-4087	

Part 7

STATE PAPERS, SOUTHERN BAPTIST CONVENTION

State and Frequency of Issue	Name and Address of Paper	Editor	Associate Editor(s)	Circulation	Subscription per Year	Year Founded
Alabama Weekly	The Alabama Baptist 3310 Independence Dr., Birmingham 35209	Воь Тету	Jennifer Rash	85,870	individual: \$ 20.95 church: \$ 13.00	1843
Alaska Monthly	Alaska Baptist Milepost 1780 O'Malley Rd., Anchorage 99507	Mike Procter	Betsy Shilling	812	in-state: \$8.00 out-of-state: \$10.00	1946
Arizona Bimonthly	Portraits 2240 N. Hayden Rd., Ste 100, Scottsdale 85257	Elizabeth Young		20,000	\$10.00	1997
Arkansas Bimonthly	Arkansas Baptist News 10 Remington Dr., Little Rock 72204	Tim Yarbrough		print: 20,000 digital: 555	print: \$ 11.00 digital: \$ 6.00	1901
Califomia Monthly	California Southern Baptist 678 E. Shaw Ave., Fresno 93710	Terry Barone	Holly Smith	8,000	\$ 9.50	1941
Colorado Bimonthly	Rocky Mountain Baptist Newsjournal 7393 S. Alton Way, Centennial 80112-2302	Mark Edlund (303) 771-2480	Ginger LeBlanc	3,000		1956
District of Columbia Bimonthly	Capital Baptist 1628 Sixteenth St. NW, Washington 20009	Ricky Creech	Leslie Copeland-Tune Managing Editor	2,289	8.00	1954
Florida Bimonthly	Florida Baptist Winess 1230 Hendricks Ave., Jacksonville, FL 32207	James Smith, Sr.	Joni Hannigan	37,000	\$ 17.95	1884
Georgia Bimonthly	The Christian Index 6405 Sugarloaf Pky., Duluth 30097	J. Gerald Harris	Joe Westbury	45,000	\$ 12.00 digital: \$ 6.00	1822
Hawaii Bimonthly	Hawaii Pacific Baptist 2042 Vancouver Dr., Honolulu 96822	Veryl Henderson	Faith McFatridge		\$ 12.00	1943
Illinois 20 per year	Illinois Baptist 3085 Stevenson Dr., Springfield 62703-4440	Meredith Flynn, managing editor	Lisa Sergent, contributing editor Eric Reed, editorial consultant	6,933	Free	1905
Indiana Bimonthly	Indiana Baptist Magazine 900 N. High School Rd., Indianapolis 46214	Steve McNeil	Bev Olonoh	10,158	free	1958
Iowa 10 per year	Iowa Baptist 2400 86 th St., #27, Des Moines 50322	Thomas L. Law, III (515) 278-1566	Jon Olsen	1,940	•	1978

STATE PAPERS, SOUTHERN BAPTIST CONVENTION

State and Frequency of Issue	Name and Address of Paper	Editor	Associate Editor(s)	Circulation	Subscription per Year	Year Founded
Kansas-Nebraska Monthly	The Baptist Digest 5410 SW 7th St., Topeka 66606	Tim Boyd	Eva Wilson Derek Taylor	7,694	Free	1956
Kentucky 49 per year	Western Recorder 13420 Eastpoint Centre Dr., Louisville 40223	Todd Deaton	Drew Nichter	24,000 indivi	individual print: \$ 15.00 group print: \$ 10.00 online: \$ 10.00	1825
Louisiana Bimonthly	Baptist Message 1250 MacArthur Dr., Alexandria 71303	Kelly Boggs	Karen Willoughby	40,000	\$ 14.00	1886
Maryland/Delaware BaptistLIFE Bimonthly print/online 10255 Old C	BaptistLIFE 10255 Old Columbia Rd., Columbia, MD 21046	Robert Simpson	Iris White	25,000	Free	1849
Michigan Monthly	Baptist Beacon 8420 Runyan Lake Rd., Fenton 48430	Bobby Gilstrap	Karen Willoughby	300	Free	1958
Minnesota-Wisconsin Quarterly	The Minnesota-Wisconsin Baptist 519 16th St. SE Rochester, MN 55904	David Williams		3,500	\$ 5.50	1985
Mississippi 50 per year	The Baptist Record P.O. Box 530, Jackson 39205-0530	William H. Perkins, Jr.	Tony Martin	71,680	\$ 10.35	1877
Missouri Biweekly	The Pathway 400 East High St., Jefferson City 65101	Don Hinkle	Brian Koonce	22,000	Open Distribution	2003
Montana	MT Baptist E-News 1130 Cerise Rd., Billings 59101	Fred Hewett	Brandi Taber	digital	Free	1988
Nevada Monthly	The Nevada Baptist (online only) 406 California Ave., Reno 89509	Donna Campbell			Free	1978
New England Twice monthly	BCNE E-Journal 87 Lincoln St., Northborough, MA 01532	James Wideman				
New Mexico Weekly	Baptist New Mexican P.O. Box 94485, Albuquerque 87199	John Loudat	Linda Prescott	9,872	\$ 5.50	1912
New York Quarterly (online)	New York Baptist 6538 Baptist Way, East Syracuse 13057	Kathy Aubrey		320	\$ 12.00	1970
North Carolina Biweekly	Biblical Recorder PO Box 1185, Cary 27512	K. Allan Blume	Shawn Hendricks	19,065	\$ 15.99	1833

72.
_
_

North Dakota/ South Dakota Bimonthly	Dakota Connections P.O. Box 549, Rapid City, SD 57709-0549	Garvon Golden (605) 877-1163	Karen Willoughby	2,000	\$10.00	9861
Northwest Monthly	Northwest Baptist Witness 3200 NE 109 [®] Ave., Vancouver, WA 98682	Cameron Crabtree	Sheila Allen	10,000		1931
Ohio Bimonthly	The Ohio Baptist Messenger 9000 Antares Ave., Columbus 43240	Jack Kwok (614) 258-8491	N/A	25,000		1954
Oklahoma Weekly	Baptist Messenger 3800 North May Ave., Oklahoma City 73112	Brian Hobbs	Bob Nigh ir	individual: 54,768 digital: 3,013	individual: \$13.75 church: \$ 8.50	1912
Pennsylvania- South Jersey Biannual print; 8 digital	Penn-Jersey Baptist 4620 Fritchey St., Harrisburg, PA 17109 al	David Waltz	Fanny Grote		ı	1970
Puerto Rico	N/A					
South Carolina Every 2 weeks	Baptist Courier 100 Manly St., Greenville 29601	Rudy Gray	Butch Blume	54,000	individual: \$ 16.00 church: \$ 7.00	1869
Tennessee Weekly	Baptist & Reflector 5001 Maryland Way, Brentwood 37027	Lonnie Wilkey	Connie Davis Bushey	44,000	\$ 13.00	1835
Texas (BGCT) Monthly	The Baptist Standard P.O. Box 259019, Plano 75025-9019	Mary Knox	Ken Camp			1888
Texas (SBTC) Semimonthly; digital Monthly; print	Southern Bapitst Texan P.O. Box 1988, Grapevine 76099	Gary Ledbetter	Jerry Pierce	print: 42,000 digital: 7,800	N/A	1998
Utah-Idaho	eNews 12401 South 450 East, G-1, Draper, UT 84020	Rob Lee		digital: 650		2009
Virginia (BGAV) Bimonthly	Religious Herald 2828 Emerywood Pkwy, Richmond 23294	James E. White	Robert H. Dilday	8,488	\$ 19.00	1828
Virginia (SBCV) Quarterly	The Proclaimer 4956 Dominion Blvd., Glen Allen 23060	Brandon Pickett	1	16,100	Free	9661
West Virginia 10 per year	The West Virginia Southern Baptist Number One Mission Way, Scott Depot 25560	Greg Wrigley		8,600		1970
Wyoming Quarterly online	WSBC Horizons 3925 Casper Mountain Rd., Casper 82601	Lynn Nikkel	Pam Hans		N/A	1984
Total distribution		741,407		741,407		

STAFF OF STATE BAPTIST CONVENTIONS

		Church		Conserstive Program	Fyacutiva	Sunday School	Disciploshin	
State	Missions Division	Planting Div.	Business Division		Director's Assistant	Director	Director	WMU Director
Alabama	Reginald Quimby	Rick Barnhart	W. Robert DuBois	Jim Swedenburg	Marry Sue Bennett	Daniel Edmonds	Daniel Edmonds	Candace McIntosh
Alaska	Durwood Strickland	Durwood Strickland	Mike Procter	Mike Procter	Sylvia Rylander	Jimmy Stewart	Jimmy Stewart	
Arizona		Ken Bellflower	Kathy Keller	David Johnson	Lacey Bastman	Eddy Pearson	Eddy Pearson	Terrie Sullivan
Arkansas	Robby Tingle	Robby Tingle	Dan Jordan	Rusty Hart	Vera Clancy	David Bond		Diane Parker
California	Anthony Ahev	Anthony Ahev	Steve Pearson	Mike McCullough	Beth Downey	Tom Belew	Tom Belew	Eva De La Rosa
Colorado		S.Hoekstra; J. Misloski	Doug Lohrey		Ginger LeBlanc			
Dakotas	Leland "Buck" Hill	Leland "Buck" Hill	Garvon Golden	Garvon Golden	Jean Jones	Garvon Golden	Garvon Golden	Jean Jones
D.C.		Robert D. Cochran	Lashanor Doolittle		Starlette McNeill		Robert Cochran	Ellen Teague
Florida	Craig Culbreth	Al Fernandez	Stephens Baumgardner		Glen Owens	John Boone		Cynthia Goodwin
Georgia		Butch Butcher/Jerry Baker		Buck Burch	Debbie Gaines	Tim Smith	Alan Folsom	Barbara Curnutt
Hawaii	Steven Kang	Steven Kang			Karen Hazlett		Clyde Kakiuchi	Marcia McQuitty, Interim
Illinois	Mark Emerson	Van Kicklighter	Melissa Phillips	Nate Adams	Sandy Barnard	Dale Davenport	Tim Sadler	Serena Butler
Indiana	Steve McNeil	Bobby Pell	Kyle Brennan	Kyle Brennan	Dana Higgins	Steve McNeil	Steve McNeil	Allison Kinion
Iowa	Thomas L. Law, III	Roger Graves	Bobbie Thies		Sandy Guthrie	Mike Roberts	Mike Roberts	Joni Wilkinson
Kansas-Nebraska	Georges Boujakly	Georges Boujakly	Becky Holt	Tim Boyd	David Manner	Marie Clark	Georges Boujakly	Mari Jaquith
Kentucky	Eric Allen	Chuch McAlister	Lowell Ashby	Curtis Woods	Pat Beverly	Darryl Wilson	Darryl Wilson	Joy Bolton
Louisiana	John Hebert	John Hebert	Dale Lingenfelter	Michael Stewart	Jeannie Maxwell	Sean Keith	Sean Keith	Janie Wise
Maryland-Delaware		David Jackson	Tom Stolle	Tom Stolle	Misty Pearson	June Holland		1
Michigan					Anne Glissman	Robert Wood	Robert Wood	Cindy Bradley
Minnesota-Wisconsin		Steve Melvin			Julie Sundeen			Jeanne Wedekind
Mississippi	David Michel	Johnny Ervin	Barri A. Shirley	David Michel	Brenda Box	Kiely Young		Kay Cassibry
Missouri	Ben Hess	Ben Hess	Jerry Field	Rob Phillips	Carla Stegeman	M. Donnell/S. Scroggins	Rick Hedger	Laura Wells
Montana	Stan Bricker	William Johnson			Breeanna Jones	Mark Langley		Paula Rasmussen
Nevada	Kevin White	Kevin White		Kevin White	Reesa Scott			
New England		Steve Nerger			Ana Souza	Sandy Coelho		Anne Scoggins
New Mexico	Joseph Bunce	Scott Wilson	Gerald Farley	Joseph Bunce	Nancy Faucett	Mike Napier	Mike Napier	Connie Dixon
New York			June Highlan	Tommy Echols	Cathy Meyer	Steve Sallis	Tommy Echols	Cathy Meyer
North Carolina	Chuck Register	Mark Gray	John Butler	Mike Creswell	Pam Young	Phil Stone	Brian Upshaw	Ashley Allen
Northwest	Bevan McWhirter	Bevan McWhirter			Marsha Gray			Laura Harper
Ohio	Duane Floro	Gary Odom	Dave Warton	Jack Kwok	Linnett Snodgrass	Dwayne Lee	Steve Hopkins	Cathy Pound
Oklahoma	Randall Adams	Bo Holland	Kerry Russell	Bob Shelton	Lori Warren	Bob Mayfield	Bob Mayfield	Kelly King
Pennsylvania-S. Jersey	Stanley Smith	Barry Whitworth		Stanley Smith	Tiffany Meeder			Pamela Smith
Puerto Rico/Virgin Islands	Carlos Rodriguez	Carlos Rodriguez		1	Lauri Alers	1		Nellie Torrado
South Carolina	Wayne Тепу	Daryl Price	Pam Carroll	Gary Anderson	C. Williams/C. Renfro	Belinda Jolley	Lee Clamp	Laurie Register
Tennessee	Gary Rickman	Don Pierson	William Maxwell	Gary Rickman	Phyllis Bates	Mark Miller	Mark Miller	Candy Phillips
Texas (BGCT)								
Texas (SBTC)	Terry Coy	D. Alexander/R. Taylor/ C. Avila/B. Calhoun	Joe Davis	Kenneth Priest	Randi Kent	Mark Yoakum	Lance Crowell	
Utah-Idaho	John Haeger	John Haeger	Janice Trotter	Rob Lee	Debbie Chidester	Jason McNair	Jason McNair	Shayla Hurlbut
Virginia (BGAV)	Jerry Jones	Wayne Faison	Edward Stratton	Paige Peak	Marilee White	Tony Brooks	Tony Brooks	Laura McDaniel
Virginia (SBCV)	Mark Gauthier	Mark Custalow	Eddie Urbine	Eddie Urbine	Tami Walker	Steve Bradshaw	Steve Bradshaw	Tammy Bennett
West Virginia	Gerry White	Gerry White	Terry Hamer	Terry Hamer	Susan Carpenter	Greg Wrigley	Randy Spurgeon	1
Wyoming		Don Whalen		Lynn Nikkel	Pam Hans			

Part 7

STAFF OF STATE BAPTIST CONVENTIONS

State	Men's Ministry Director	Music Director	Evangelism Director	Language Missions Director	Campus Ministries Director	Stewardship Director	Promotion Director	Assemblies Director
Alabama Alaska Arizona Arkansas Galifornia Colorado Dakotas	Steve Stephens Durwood Strickland Ben Phillips Don Hargis Bob Hower	Keith Hibbs Jinmy Stewart Larry Grayson Roger Byrd	Sammy Gilbreath Jinnny Stewart Mitch McDonald Marcus Brown Randy McWhorter Ron Clement Fred MacDonald	Durwood Strickland Roger Gaunt Anthony Ahev	Michael Nuss Keith Henry David James Neil Walker Max Barnett Ledand "Bauck Hill Robert D. Cochan	Jim Swedenburg Mike Procter Denny Wright Rod Wiltrout Garvon Golden	Doug Rogers Mike Procter - Terry Barone - Leslie Coreland-Time	N. J. Taylor, Jr. Jason Wilkie Terry Barrone Marcus Rawls
Florida Georgia Hawaii Illinois Illinois Illoridana Iowa Kansas-Nebraska Kentucky Louisiana Maryland-Delaware	Glen McCall Rex Alexander Bobbyy Cox Ty Berry John Lucas Coy Webb Gribbin McMillan	Terry Williams Jon Duncan Steve Hamrick Steve Blanchard David Manner Jaon Sewart Ban Sewart Bal Archer	David Burron Joel Sutherland Michael "Bong" Abagon Tim Sadler John Rogers Ty Berry Jon Sapp Chuck McAlister Wayne Jenkins Ellen Udovich	Jerry Baker Van Kicklighter John Rogerss Wee, Jones George Boujakly Carlos De la Barra Carlos Schmidt Rolando Castro	Joe Graham Joe Chasan Chase Abner John Rogers John L. Shaull Jon Sapp Bran Combs (Interim) Mark Robinson Mike McQuitry	Clarence Hackert Buck Burch Sylvan Knobloch Ray Barrett Thomas L. Law III Tim Boyd Curis Woods Michael Stewart Tom Solle	Lisa Sergent Sreve McNeil Thomas L. Law III Tim Boyd Curris Woods John Kyle Shannon Baker	Don Sawyer B. Blackburn/B. Wheeler Melissa Phillips Dave Wilson Terry McHvain David Melber Sam White Doug DuBois
Michigan Mississippi Mississippi Missouri Montana Newada New England New York Nort Carolina Northwert Ofitio Oldio Pensylvania-S. Jersey	James W. Jones Jim Didlake Tommy Echols Neal Eller Duane Floro Keith Burkharr	Slater Murphy Tomny Echols Kenny Lamm Dwayne Lee Randy Lind	David Sundeen Don Lum Rick Helger Mark Langley Mark Langley Bruce James Mike Napier Johathan Santiago Marin Dupree Joe Flegal Jack Helton Tim Genry	Paula Smith Paula Smith Ken Tan Gary Odom Ghary Odom Anatoly Moshkovsky	Larry Woods Bob Smith Weaver McCacken Matt Kearns David Engleharr Wes Hughes Binan Frye Cris Lowery, Int. Robert Tumer	Spencer Hutson Spencer Hutson Gerald Farley Tommy Echols Mite Creswell Dave Warton Bab Shelen Stanley Smith	Ian Richardson Rob Phillips Kathryn Carson Bob Shelton Sanley Smith	Daniel Kucharczyk Jim Ray/Roddy Reed John Butler Scott Seder James Swain
Puetro Rico/Virgin Islands South Carolina Ternessee Texas (BGCT) Texas (BGCT) Ural-Idaho Virginia (BGAV) Virginia (BGAV) West Virginia Wyoming	Bobby Jackson Phil Young - Lance Crowell Jacon McNair - Mark Gauthier Greg Wrigley	Mark Powers Paul Clark, Jr	Lee Clamp Steve Pearson Steve Pearson Andran Lorick Jerry Martin Wayne Faison Steve Bradshaw Mart Shamblin	Sanuel Rodriguez M. Gonzales/B/ Molina John Haeger Sang Shin Mark Custalow	Ken Owens Bill Choate - Lance Crowell Jason McNair Susan McBride Steve Bradwhaw	Juan L. Rediguez Jerry Sosobee	Roger Ornan Kenneth Priest Kige Peak Brandon Pickett	Tim Hughes Tim Bearden Rod Miller

STAFF OF STATE BAPTIST CONVENTIONS

State	Public Relations Director	Foundation Director	Race Relations Director	Church Building Consultant	Missions Director	Minister-Church Relations Director	GuideStone Representative	Business Manager
Alabama	Keirh Hinson	Вапт Bedsole	Ronald Davis	Mel Iohnson	Rick Barnhart	Dale Huff	Lee Wright	W. Robert DuBois
Alaska	Mike Procter	Adam Long			Durwood Strickland		Mike Procter	Debra Long
Arizona	Elizabeth Young	,		Ken Belflower		Keith Henry	Keith Henry	Keith Henry
Arkansas		David Moore	Robby Tingle	Lynn Riley	Robby Tingle	Denny Wright	William Jaques	Dan Jordan
California	Terry Barone	Phil Kell		Steve Pearson	Anthony Ahev	Mike McGuffee	Rod Wiltrout	Steve Pearson
Colorado		Mark Edlund	1				Bob Bender	Doug Lohrey
Dakotas	1		,		Leland "Buck" Hill	Garvon Golden	June Highlan	June Highlan
D.C.	Leslie Copeland-Tune		,	,	•	•	,	Lashanor Doolittle
Florida	Donald Hepburn	Eddie McClelland	1		1	Lewis Miller	Don McLeod	,
Georgia	Eddy Oliver	Pete Rockett			Frank Nuckolls	Danny Watters	Keith Hamilton	Toby Howell, III
Hawaii	,	•	1	,	Steven Kang	,	1	Gerald Sulliban
Illinois	Lisa Sergent	Doug Morrow	1	Sylvan Knobloch	Mark Emerson	Sylvan Knobloch	Sylvan Knobloch	Melissa Phillips
Indiana	,	Ray Barrett	Cecil W. Seagle	Kyle Brennan	Steve McNeil	Steve McNeil	Kyle Brennan	Kyle Brennan
Iowa	Thomas L. Law, III	Thomas L. Law, III	Wes Jones		Thomas L. Law, III	Mike Roberts	Thomas L. Law, III	Bobbie Thies
Kansas-Nebraska	Tim Boyd	Doyle Smith	Georges Boujakly	,	Georges Boujakly	David Manner	Becky Holt	Becky Holt
Kentucky	Curtis Woods	Barry Allen	Curtis Woods	Steve Rice	Eric Allen	Karl Babb	Don Spencer	Lowell Ashby
Louisiana	John Kyle	Wayne Taylor	James Jenkins		1	Bill Robertson	Stacy Morgan	Dale Lingenfelter
Maryland-Delaware	Shannon Baker	Tom Stolle	James Dixon	Stan Beall	Ellen Udovich	Robert Simpson	Tom Stolle	Tom Stolle
Michigan	,	Bobby Gilstrap					,	,
Minnesota-Wisconsin			1		,	,	,	Leah Smith
Mississippi	William H. Perkins, Ir.	Daniel C. Hall	,	Keith Gordon	Ken Rhodes	Bruce Cappleman	Robin Nichols	Barri A. Shirley
Missouri	Rob Phillips		1	Spencer Hutson	Im Wells	Garv Mathis	Gene Foster	Jerry Field
Montana	-	Ed Hudson	1	- ,	Stan Bricker	` '	,	
Nevada		,	1				,	,
New England	,	1		,	1	1	James Wideman	,
New Mexico	Joseph Bunce	Rick Breeden	,	Gerald Earley	,	Joseph Bunce	Gerald Farley	Gerald Farley
New York		Terry Robertson			1	Tommy Echols	farms nm	Carhy Meyer
North Carolina	Melices Lilley	M Clay Warf	M Ivan Sasser	Phil Srone	Michael Sowers	David Moore	Johanny Boss	Beyerly Vol
Northweet	Cameron Crabtree	Tom Hivson		Inn Score		-	Pamela Brock	Pamela Brock
Ohio	Took Kwok	Inch Halton	John Kurol	Dugna Horo	Bruce Cmith	Seam Honking	Dave Warren	Days Worker
Old-t-	Data INVOR	D-L V-II-	Jack KWOR	D-1 M-6-13	Diuce Silliui	Deve Librains	The watton	Zave waiton
Oktanoma	Drian riodos	Nobert Nellogg	1	DOD MAYTER	Nandali Adams	Drett Selby	Inomas Jordan	Nerry Mussell
rennsylvania-5. Jersey		,	1		Stanley Smith	1	Stanley Smith	:
Puerto Rico/Virgin Islands			1		Carlos Rodriguez		, ,	Carlos Rodriguez
South Carolina	Roger Orman	Barry Edwards	,	1	Tim Rice	Monty Hale	Robert Grant	Pa, Carroll
Tennessee	,	Gary Coltharp		Archer Thorpe	Gary Rickman	Gary Rickman	Richard Skidmore	William Maxwell
Texas (BGCT)	,	,	1	,	,	,	1	1
Texas (SBTC)	Gary Ledbetter	Jonathan Gray	M. Gonzales/B. Calhoun		Terry Coy	Tom Campbell	Tom Campbell	Joe Davis
Utah-Idaho	Rob Lee	Rob Lee	1	Jason McNair	John Haeger	Jason McNair	Janice Trotter	Janice Trotter
Virginia (BGAV)	Paige Peak	Ron Hall	Wayne Faison	Rod Hale	Jerry Jones	Ken Kessler	Jeff Cranford	Edward Stratton
Virginia (SBCV)	Brandon Pickett	Doyle Chauncey	Mark Custalow	N/A	Mark Gauthier	Steve Bradshaw	Gary Horton	Eddie Urbine
West Virginia	Terry Harper	Greg Wrigley		Randy Spurgeon	Gerry White	Terry Harper	Greg Wrigley	Terry Harper
Wyoming					•	•	Lynn Nikkel	Janice Trotter

ADDITIONAL STAFF MEMBERS

ALABAMA Jamie Baldwin Associate, Sunday School & Discipleship
James Blakeney Associate, Sunday School & Discipleship

James Blakeney Associate, Sunday School & Discipleship
Jesse Conte Media Associate, Communications Services

Mickey Crawford Associate, Computer Services

Rick Ellison Associate, Leadership & Church Health
Scotty Goldman Associate, Global Missions

Karen Gosselin Associate, Worship Leadership & Church Music Virginia Hancock Associate, Accounting/Human Resources

Billy Harris Associate, Evangelism
Brian Harris Associate, Communications Services
Mike Jackson Director, Leadership & Church Health
Jo Ellen Johnson Coordinator, Accounting Services

Keith Loomis Associate, Collegiate & Student Ministries
Chris Mills Associate, Collegiate & Student Ministries
Eileen Mitchell Associate, Sunday School & Discipleship

Ron Parnell Coordinator, Facility Services

Chip Smith Associate, LeaderCare & Church Administration Sonya Tucker Associate, Sunday School & Discipleship

Scott Whittington Associate, Computer Services Phil Winningham Associate, Evangelism

Erin Bishop Missions & Ministry Consultant for Students, WMU

Brittany Gardner Communications Specialist, WMU

Pat Ingram Missions & Ministry Consultant for Adults, WMU

Pat Sanders Electronic Media Specialist, WMU

Cynthia White Children, Preschoolers, Language Women's Work & Partnerships

Consultant, WMU

Cindy Wilson Assistant to Executive Director, WMU

Lorie Morris Director, Alaska Baptist Family Services Don Shannon Chairman of the Board, Alaska Baptist Convention Frank Taylor Chairman of the Board, Alaska Baptist Family Services Leon May Chariman of the Board, Alaska Baptist Foundation Johnny McCov First Vice President, Alaska Baptist Convention Tim Hoffman First Vice President, Alaska Baptist Family Services Jeff Milton Vice President, Alaska Baptist Foundation Jack Sherman Second Vice President, Alaska Baptist Convention Mary Sue Foster Recording Secretary, Alaska Baptist Convention Judy Cabe Recording Secretary, Alaska Baptist Family Services

Ben Shilling Recording Secretary, Alaska Baptist Foundation Sylvia Rylander Receptionist

Betsy Shilling Evangelism Assistant
Adam Long Foundation Accountant
Durward "Butch" Strickland Mission Service Corp Coordinator

ARIZONA Ken Belflower Church Planting Resource Facilitator

ALASKA

Fernando Amaro Hispanic Church Facilitator

Eddy Pearson Church Ministries (Discipleship) Facilitator

Keith Henry Church Ministries (Leadership Development) Facilitator

Mitch McDonald Church Evangelism Facilitator

ARKANSAS Jeff Corley Controller/CPA. Business Affairs Team

Al Farmer

Computer Services Manager, Business Affairs Team

David Bond

Adult Sunday School, Evangelism and Church Growth Team

Marcus Brown

Bean Mills

Lynn Riley

Adult Sunday School, Evangelism & Church Growth Team

Lynn Riley

Adult Sunday School, Evangelism & Church Growth Team

Preschool-Children's Sunday School & Discipleship, Evangelism

& Church Growth Team

Tim Deahl Theological Education, Executive Support Team
Matt Ramsey Information and Communication, Executive Support Team

Jimmie Sheffield Leadership, Leadership & Worship Team

Bill Cantrell Missions Mobilization Strategist, Missions Ministries Team
Phill Hall Associational Missions Strategist, Missions Ministries Team
Chris Copeland Chaplaincy & Inclusion Ministries, Missions Ministries Team
Bob Fielding Partnership Missions and Chaplaincy, Missions Ministries Team
Gary Fulton Church Planter Strategist, Missions Ministries Team

Gary Fulton Church Planter Strategist, Missions Ministries Team Roger Gaunt Church Planter Strategist, Missions Ministries Team Francisco Gomez Hispanic Consultant, Missions Ministries Team

Breck Freeman Church and Community Ministries, Missions Ministries Team Willie Jacobs Urban Church Planting Strategist, Missions Ministries Team Dave McClung Innovative New Work Strategist, Missions Ministries Team

Travis McCormick Churchwide Missions/Men and Boys Missions Education Strategist,

Missions Support Team

Debbie Moore Women's Ministry, Evangelism, Women's Missions, Missions Support Team Charity Gardner Preschool, Children, Student, and Collegiate Missions Education, Missions

Support Team

CALIFORNIA

Linda Bergquist Church Starting Group Church Planting Catalyst Howard Burkhart Church Starting Group Church Planting Catalyst Richard Cano Church Starting Group Church Planting Catalyst Daniel Cookson Church Starting Group Church Planting Catalyst Salvador Fernandez Church Starting Group Church Planting Catalyst Tim Fortescue Church Starting Group Church Planting Catalyst Ron Jackson Church Starting Group Church Planting Catalyst Song Sik Kim Church Starting Group Church Planting Catalyst Rodolfo Martinez Church Starting Group Church Planting Catalyst Church Starting Group Church Planting Catalyst Ivan Milevey William Nathaniel Church Starting Group Church Planting Catalyst Don Overstreet Church Starting Group Church Planting Catalyst Robby Pitt Church Starting Group Church Planting Catalyst Josias Robledo Church Starting Group Church Planting Catalyst Joshua Smith Church Starting Group Church Planting Catalyst

Church Starting Group Church Planting Catalyst Consultant
Claudio Medina Church Starting Group Church Planting Catalyst Consultant
Port Wilburn Church Starting Group Church Planting Catalyst Consultant
Church Starting Gro

Oscar Sanchez Migrant Ministries Field Specialist
Ron Climer Community Ministries Field Specialist
Tammy Cookson Community Ministries Field Specialist
Ken Dean Community Ministries Field Specialist

Chris Watson Telegraph Avenue Baptist Center Director & Community Ministries Field

Specialist

Debbie Wohler Resort Ministries Field Specialist
Charlie Corum Community Ministries Field Specialist
James Thomas Chaplaincy Liaison

Andy Broese Van Groenou Volunteer Mobilization Specialist

Vacant Language Church Starting Hispanic Strategist Sequoia Kern County

DAKOTAS

Garvon Golden Executive Director/Treasurer; LifeWay; Church Health
Karen Holmes ACP Director

Buck Hill State Missions Director

Morgan Medford State Church Planter Catalyst
June Highlan Convention Bookkeeper

D.C.

Gail Webb Lacy Ministry Assistant Margarita Pinto Ministry Assistant

Leslie Copeland-Tune Director for Communications; Resource Development

Starlette McNeill Coordinator of Ministerial Leadership/Communications;

Executive Director Assistant

Kelly Williams Bookkeeper

Saul Garcia Building Maintenance Robin Fitzgerald Building Maintenance

FLORIDA

Rahul Agarwal Baptist Campus Minister, Collegiate Ministries Team
Delton Beall Strategist, Disaster Relief and Recovery Ministries Team
Lance Beauchamp Baptist Campus Minister, Collegiate Ministries Team
Robert Beckman Field Missionary, Anglo Church Planting Team
Bob Bumgarner Lead Strategist, Church Leadership Development Group
Ray Campbell Field Missionary, African-American Church Planting Team

Misael Castillo Field Missionary, Migrant Ministries

Patrick Coats Field Missionary, Urban Impact Ministries Team

Deris Coto Strategist, Language Church Development Ministries Team
Brad Crawford Baptist Campus Minister, Collegiate Ministries Team

Jill Cumbo Associate, Women's Missions & Ministries/Missions Education Team

Barbara Denman Director, Communications Office

Roger Felipe Associate, Theological Education Ministries Team
Joseph Gaston Strategist, Haitian Church Development Ministries Team
Eddie L. Gilley Baptist Campus Minister, Collegiate Ministries Team
Jeff Hessinger Strategist, Personal/Student Evangelism Team
Anthony L. Hoffman Associate, Sunday School, Groups and Discipling Team
Mike Hoffmann Field Missionary, Anglo Church Planting Team

Mike Hoffmann Field Missionary, Anglo Church Planting Team
John Holloway Strategist, Partnership Missions Team
Marcus O. Johnston Strategist, Church and Community Ministries Team
Keith Lancaster Field Missionary, Anglo Church Planting Team
David Lema Associate, Theological Education Ministries Team

Brenda McCollum Strategist, Strategic Endowed Giving Team\

Eugene McCormick Strategist, African-American Church Development Ministries Team

Frank Moreno Strategist, Language Church Planting Team Tony C. Olesky Baptist Campus Minister, Collegiate Ministries Team Iulio Pineiro Field Missionary, Language Church Planting Team Jim Robinett Strategist, Church Revitalization and Loans Team Emmanuel Roque Strategist, Leadership Ministries Team

Roy Lee Saint Associate, Congregational Support Ministries Team

Charles Staton Director, Accounting Office

Rick Shepherd Strategist, Prayer/Spiritual Awakening Team Enoc Toby Associate, Language Church Planting Team Francisco Tola Field Missionary, Language Church Planting Team Gary Townsend Director, Church Staff Benefits Office Doug Watkins Strategist, Theological Education Ministries Team

Jerry White Director, Human Resources Office

Lonnie D. Wright Director, Technology Services Office

Executive Director/Chief Executive Office Robert Boswell Assistant Executive Director

Charles Jones Historian/Archivist

J. Robert White

GEORGIA

Specialist, Association Missions, Disaster Relief & Missions Mobilization Frank Nuckolls Stuart Lang Consultant, Association Missions, Disaster Relief & Missions Mobilization Ricky Thrasher Consultant, Association Missions, Disaster Relief & Missions Mobilization

Keith Hamilton Specialist, Church Financial Services

Consultant, Church Financial Services/Convention Financial Services Tony Neal

Danny Watters Specialist, Church Minister Relations

Robert Anderson Consultant, Pastoral Care, Church Minister Relations

Consultant, Church Minister Relations Marc Merritt

Mary Cox Coordinator, Ministers' Wives' Ministry, Church Minister Relations

Butch Butcher Specialist, Church Planting Ben Lang Consultant, Church Planting Galen Iones Consultant, Church Planting Joe Graham Specialist, Collegiate Ministries

Dennis Rogers Discipleship Strategist, Collegiate Ministries

Clarissa Morrison Consultant, Collegiate Ministries Eddy Oliver Specialist, Communication Services

Jon Graham Associate Consultant Visual Media. Communication Services Rod Hampton Associate Consultant Audio Media, Communication Services

Kelly Hopkins Consultant Print Media, Communications Ron Lawson Consultant Electronic Media, Communications Elizabeth Locke Associate Consultant Graphic Artist, Communications

Toby Howell Vice President Finance

Michelle Eller Associate Consultant, Convention Financial Services

Buck Burch Specialist, Cooperative Program/Stewardship

John Bryan Advancement and Endowment Ministries, Cooperative Program/Stewardship

Joel Sutherland Specialist, Evangelism Jonathan Jordan Consultant, Evangelism Scott Smith Consultant, Evangelism Barry Dollar Consultant, Media Strategy

Alan Folsom Specialist, Discipleship & Spiritual Renewal Maria Brannen Consultant, Discipleship & Spiritual Renewal Consultant, Discipleship & Spiritual Renewal Marty Youngblood

Kevin Smith Vice President of Operations

Stephen Lillard Consultant, Risk Management/Employee Services Matt Williams Associate Consultant, Employee Services

Specialist, Information Services Tim Huggins Kevin Wilson Consultant, Information Services

Jerry Baker Specialist, Intercultural Church Planting & Missions Paulette Dehart Consultant, Intercultural Church Planting & Missions An Van Pham Consultant, Intercultural Church Planting & Missions Dennis Rivera Consultant, Intercultural Church Planting & Missions Moses Valdes Consultant, Intercultural Church Planting & Missions Larry Wynn Vice President of Church Revitalization/Leadership Benny Pate Specialist, Church Revitalization/Leadership Jav Vinevard Consultant, Church Revitalization/Leadership

Glen McCall Specialist, Men's Ministries Michael Flowers Consultant, Men's Ministries Ion Duncan Specialist, Music & Worship Keith Chandler Consultant, Music & Worship Steve Brown Consultant, Music & Worship Charles Drummond Regional State Missionary Harris Malcom Regional State Missionary

Mike Everson Regional State Missionary Tom Crites Specialist, Research Services Bryan Nowak Consultant, Research Services Tim Smith Specialist, Sunday School/Small Groups Mike Taylor Consultant, Sunday School/Small Groups

Judy Hinesley Director, Facility Support Services Stu Butler Director, Camp Pinnacle

Barbara Curnutt Specialist, WMU/Women's Enrichment Ministry Karen Pace Consultant, WMU/Women's Enrichment Ministry Beth Ann Williams Consultant, WMU/Women's Enrichment Ministry

Douglas Couch Specialist, Youth Ministries Brian Bone Consultant, Youth Ministries Cindy Fruitticher Administrator, Youth Ministries Vice President of Staff Coordination & Development

Georgia Baptist Conference Center, Toccoa Bill Wheeler Brian Blackburn Georgia Baptist Conference Center, Norman Park

HAWAII Dawn Akutagawa Leadership Development, Prayer, Evangelism, BCM Ministry Assistant

> Karen Hazlett Executive Office, Business Services, Ministry Assistant Lisa Tabudlo Ministry Assistant Church Planting & WMU/Women's Ministries

Faith McFatridge Volunteer Mobilization Darrell McCain Disaster Relief

ILLINOIS Chase Abner Collegiate Specialist

Steve Parr

Nate Adams Executive Director Illinois Baptist State Association Van Kicklighter Associate Executive Director Church Planting Team Charles Campbell Director of Church Planting Southern Illinois Tim Cotler Director Church Planting No. East Region

Dale Davenport Director, Education and Leadership Development Ministries

Jerry Day Administrative Director Zone Strategy and So. IL Leadership Development

Meredith Flynn Associate Editor Illinois Baptist

Doug Devore Executive Director Baptist Children's Home and Family Services

Mark Emerson Associate Executive Director Missions Involvement Rex Alexander Director Specialized Missions Mobilization Philip Hall Manager Lake Sallateeska Baptist Camp Steve Hamrick Director Worship & Church Music Drew Heironimus Director Information and Support Services Doug Morrow Executive Director Baptist Foundation Sylvan Knobloch Director Church Health Development John Mattingly Director Church Planting, Northwest Region

Jorge Melendez Strategist Church Planting

Jay Noh Multi-Ethnic Church Planting Catalyst

Pat Pajak Associate Executive Director Church Strengthening Team Tim Sadler Director Evangelism, Discipleship, Student and Family Ministries

Melissa Phillips Associate Executive Director Business Team Accountant

Eddie Pullen Strategist Church Planting Tim Rickman

Lisa Sergent Director Communications Larry Walter Manager Streator Baptist Camp Serena Butler Director Missions Awareness Chris Wright Strategist Church Planting

INDIANA Yale Wall Media Specialist

Sarah Bohrer Children's Ministry Director

Allison Kinion Women's Missions & Ministry Director

Bobby Cox Regional Church Planting Catalyst for Mobilization and Equipping Garry Jones Regional Church Planting Catalyst for Mobilization and Equipping Mark Hafenbreidel Regional Church Planting Catalyst for Mobilization and Equipping Steve Blanchard Regional Church Planting Catalyst for Mobilization and Equipping Clarence Smith Regional Church Planting Catalyst for Mobilization and Equipping Doug Jividen Regional Church Planting Catalyst for Mobilization and Equipping John Horn Regional Church Planting Catalyst for Mobilization and Equipping

Brian Christy Camp Director Dave Wilson Camp Team Leader Kyle Brennan Business Services Director Charlotte Jones Prayer Coordinator Joel Gomez Hispanic Missions Strategist

IOWA Jon Jamison State Community Ministries Director & Friendship Center Director

> Mindy Jamison State Community Ministries Director & Friendship Center Director

KENTUCKY

Eric Allen Missions Mobilization Team Leader

Lowell Ashby Finance & Business Services Team Leader and Business Manager

Karl Babb Transition & Conflict Management Consultant
John Bennett Preschool & Children's Ministries Consultant

 Peggy Berry
 Ministry Transition Specialist

 Larry Brannin
 Media Production Director

 Paul Chitwood
 Executive Director-Treasurer

 Brian Combs
 Collegiate Evangelism Strategist

 Jeff Crabtree
 South Region Pastoral Consultant

 Carlos De la Barra
 Cross-Cultural Ministry Strategist

 Alan Dodson
 South East Region Pastoral Consultant

Jim Donnell Administration & Executive Office Team Leader

Troy Fulkerson Information Technology Director
Todd Gray West Region Pastoral Consultant
Aaron Harvie Church Planting Strategist

Michael Hendricks LAN Manager

Shelly Johns Women's & Senior Adult Ministries Consultant
Chuck McAlister Evangelism & Church Planting Team Leader
Jay Parker Media & Communications Specialist
Teresa Parrett Kentucky Missions Mobilization Coordinator

Tonya Penick Senior Accountant

Scott Pittman Mission Strategies & Partnerships Consultant
Dannah Prather Marketing & Media Relations Associate
Rick Pryor Training & Development Specialist
Ronny Raines North Region Pastoral Consultant

Steve Rice Church Consulting & Revitalization Team Leader

Shari Rogers Administrative Services Specialist
Cathi Roy-Sanders Accounting Services Director
Brenda Smith External Comminications Associate
Don Spencer Church Financial Benefits Consultant

Jason Stewart Worship/Music Consultant Coy Webb Disaster Relief Director

Darryl Wilson Sunday School & Discipleship Consultant
Alan Witham Central Region Pastoral Consultant & Group Leader

Denise Withers Events & Hospitality Specialist

Curtis Woods Associate Executive Director for Convention Relations

LOUISIANA

Shana Johnson Information Services Support Supervisor

Jessica Fontenot Human Resources Specialist
John Ammons Digital Communications
Karon McCartney Archives Coordinator
Justin Bufkin Production Manager
Keith Manuel Evangelism Associate
Kevin Boles Youth Ministry Strategist

Sean Keith Sunday School/Discipleship Strategist
David Anderson Childhood Education Strategist

Jeff Ingram Adult Ministry Strategist

Larry Badon Church Planting/Language Missions Strategist
Jeff Cook Ministry Evangelism Strategist

James Jenkins African American/Hispanic Missions Strategist

Ed Jelks Mission Church Builder
Gary Mitchell Bivo/Smaller Church Strategist
Eddie DeHondt Bivo/Smaller Church Strategist
Janie Wise WMU Missions and Ministry Strategist
Kimberly Aguillard Children/Youth Missions Strategist

MARYLAND/ DELAWARE Ellen Udovich Disaster Relief, Lay Mobilization, Senior Adults
Rolando Castro Hispanic Church Planting/Evangelism/Development
Randy Millwood Missional Leadership, Small Groups, Spiritual Formation
Robert Kim Asian Church Planting/Evangelism/Development

Sherry Lee Ministers' Wives and Families

June Holland Preschool/Children, VBS, Weekday Education

MINNESOTA/ Dave Wedekind Disaster Relief/Missions Ministry Catalyst

WISCONSIN Clint Calvert Church Leadership Catalyst

Part 7

MISSISSIPPI

Paul Pinson Director, Accounting & Personnel Services
Tony Martin Associate Editor, Baptist Record

Wayne Pinkerton Procurement Officer, Business Office
Jimmy Porter Executive Director, Christian Action Commission
Rob Chambers Consultant, Christian Action Commission

Susan Luttrell Contract Consultant, Youth Music/Drama, Church Music Wyndy South Contract Consultant, Keyboard, Church Music Contract Consultant, Instrumental, Church Music Ken Hall Consultant-Students, Discipleship & Family Ministry

Don Hicks Consultant-Preschool/Children, Discipleship & Family Ministry
Glenn Shows Consultant-Family Ministry/Adults Discipleship & Family Ministry

Glenn Shows Consultant-Family Ministry/Adults Discipleship & Family Mi Don Gann Consultant, Men's Ministry Jim Ray Manager, Central Hills Baptist Retreat Ken Rhodes Director, Missions Mobilization

 Paul Harrell
 Consultant, Missions Mobilization

 Alan Woodward
 Director, Pastor/Leadership Development

 Keith Gordon
 Consultant, Pastor/Leadership Development

 Angie Boydstun
 Consultant-Preschool & Children, Sunday School

Tammy Anderson Missions Consultant, WMU

Paula Smith

Roddy Reed Manager, Garaywa Camp and Conference Center, WMU

Missions Consultant, WMU

MISSOURI

Jerry Field Support Services Team Leader

Sondi Scroggins Preschool/Children's Sunday School Specialist
Mark Donnell Adult Sunday School Specialist

Mark Donnell Adult Sunday School Specialist
Joe Ulveling Communications Specialist
Matt Kearns Student Ministries Director
Jeff Carson Student Ministries Associate
Gene Austin Collegiate Regional Coordinator
Bill Victor Collegiate Regional Coordinator
David Hendrick Collegiate Regional Coordinator
Ed Moncada International Collegiate Coordinator

Ben Hess Church Planting Team Leader

Ken McCune Multi-Cultural Church Planting Catalytic Missionary

Kurt Simon Church Planting Catalytic Missionary Rick Hedger Missions/Evangelism Team Leader Brian Koonce Staff Writer, The Pathway Church Strengthening Team Leader Spencer Hutson David Ellis Media & Technology Specialist Information Systems Specialist Jody Burkett Jim Thorne Print Graphics Specialist Kari Wiens Web Graphics Specialist Jim Wells Strategic Partners Team Leader Kenny Shaw Building & Properties Manager Gene Foster Human Resources Specialist

Gene Foster Human Resources Specialist
Gary Mathis Pastoral Ministries Specialist
Mark Snowden Discipleship/Evangelism Specialist

MONTANA

Fred Hewett Executive Director

Mark Langley Strengthening Churches Team Leader

Elizabeth Tucker

Breeanna Jones Office Manager/ Ministry Assistant/Event Planner

Stan Bricker Mission Service Corps Coordinator/Building Supervisor/

Sending Churches Team

Diana Bricker Mission Service Corps Coordinator/Associate Editor
Eddie Smith Church Planting Catalyst – Big Sky Association
Sam Birky Church Planting Catalyst – Glacier Association
Steve Fowler Church Planting Catalyst – Treasure State Association
Mike Ammons Interim Associational Missionary – Triangle Association
Darwin Payton Associational Missionary – Yellowstone Association

NEVADA

Cindy Hedrick Bookkeeper

Donna Campbell Editor, TNB; Web master

NEW ENGLAND

Steve Nerger Church Planting Director
Tim Buehner Ministry & Volunteer Mobilization Consultant

Tim Buehner Ministry & Volunteer Mobilizat
Sandy Coelho Lay Leadership Development
Allyson Clark Youth Leadership Development
Andy Haynes Collegiate Church Planting
Bruce James Evangelism Director
John & Anne Scoggins MSC Coordinators

NEW MEXICO Ron Samp Camp Manager

Wynelle Klopfer Camp Manager

Richard Gomez Mission Service Corp Coordinator
Bobby Erickson Campus Minister, UNM
David Englehart Campus Minister, NMSU
Dag Sewell Campus Minister, ENMU

Sam Swann Student Leadership Development & Evangelism Krista Peterson Children's and Women's Ministry Director

NEW YORK Tim Bissell Church Planting Catalyst, Syracuse/Rochester/Buffalo Mike Flannery Church Planting Catalyst, Frontier Baptist Association

David Williams Church Planting Catalyst, Finger Lakes Baptist Association

Sean Pierce Church Planting Catalyst, Hudson Baptist Association, Adirondack Baptist

Association, Thousand Islands Association

Steve Allen Church Planting Catalyst, Tri-State Metro NYC Region David Persson Church Planting Catalyst, North Jersey Net Association

George Russ Church Planting Catalyst, Metropolitan New York Baptist Association

Chris Clayman Church Planting Catalyst, NYC
Taylor Field Church Planting Catalyst, NYC

Vijay Kumar Church Planting Catalyst, Allampalli NYC

NORTH Mark D. Abernathy Senior Consultant, Baptist Men

Brian Davis

CAROLINA

Kenny Adcock Senior Consultant, Caraway Conference Center

Ashley Allen Director, Embrace Women's Ministry

Barbara Bowen Accounting Team

K. Brown Senior Consultant, Video Production
Richard Brunson Executive Director, Baptist Men
John Butler Executive Leader, Business Services
Kathryn Carson Senior Designer Creative Team
Russ Conley Senior Consultant, Church Health Team
Mike Creswell Senior Consultant, CP Mission Giving

Martin H. Dupree Team Leader, Evangelism & Church Development Team
Neal Eller Team Leader, Church Health Team
Lester Evans Senior Consultant, Associational Partnerships Team
Bob Foy Senior Consultant, Office of Prayer & Church Lay Renewal

Executive Leader, Administration & Convention Relations

Ralph Garay Church Planting Strategist, Church Planting Team

Mark Gray Team Leader, Church Planting Team
Rick Holbrook Director, NC Baptist Assembly
Milton A. Hollifield. Jr. Executive Director-Treasurer

David Horton President, Fruitland Baptist Bible Institute

Linda Hudson Director of Human Resources
Jimmy Huffman Director, Caraway Conference Center
Rick Hughes Senior Consultant, Church Health Team
Merrie Johnson Senior Consultant for Student Evangelism
Tommy Johnson Facilities Director, Building Services Team
John Jones Team Leader, Information Technology
Larry E. Jones Senior Consultant, Multicultural Team

Sammy Joo International Campus Minister Consultant, Campus Ministries Team

Thomas W. Knight III Senior Consultant, Campus Ministries Team Richard Lee Church Planting Strategist, Church Planting

Melissa Lilley Office of Public Relations

Daniel G. McClintock
Don McCutcheon
David Moore
Gaylon Moss
Senior Consultant, Campus Ministries Team
Executive Leader, Evangelization
Senior Consultant, Church Health Team
Gaylon Moss
Senior Consultant, Baptist Men

Pam Mungo Church Planting Strategist, Church Planting Team

Jeff Pate Senior Consultant, Campus Ministries Team

Ron Rasberry Information Technology

Chuck Register Executive Leader - Church Planting and Missions Development

John Ridley Senior Consultant, Campus Ministries Team

Johnny Ross Annuity Team

Lai Salmonson Web Master, Information Technology
Ronald Sanders Senior Consultant, Campus Ministries Team

Antonio Santos Senior Consultant, Mulit Cultural Ministries, Congregational Services Taam

Lynn Sasser Executive Leader, Congregational Services

Chris Schofield Director, Office of Prayer
Russell D. Schwab Information Technology

Guillermo Soriano Senior Consultant for Multicultural Evangelism

Michael Sowers Senior Consultant, Church Planting & Missions Development

David Stone Senior Consultant, Campus Ministries Team
Phil Stone Senior Consultant, Church Ministry Team
Kenneth Tan Team Leader, Multicultural Team
Eddie Thompson Senior Consultant, Church Ministry Team
Rick Trexler Team Leader, Campus Ministries Team

Brian Upshaw Team Leader, Church Ministry Team
Beverly Volz Director. Accounting Services

Frank White Church Planting Strategist, Church Planting Team

Eddie Williams Baptist Men

Donnie Wiltshire Senior Consultant, Multicultural Team Jonathan Yarborough Senior Consultant, Campus Minister

NORTHWEST

Ken Houston Technology Manager

Danny Kuykendall Student Ministry

Leigh Ann Stark Preschool/Children's Ministry

Sherry Hodgson Volunteers Coordinator

OKLAHOMA

Randall Adams Team Leader - Church Outreach Glenn Barber Specialist, Childhood Ministries

Ryan Bauer Specialist, Cross Timbers Mission Adventure Camp Paul Bettis Specialist, Chaplaincy/Community Ministries

Jim Brunk Specialist, Associational/Smaller in Attendance Church Outreach

Keith Burkhart Specialist, Family & Men's Ministries

Daniel Caceres Strategist, Church Planting

Marta Elisa Caceres Director, Robert Haskins School of Leadership

Ron Fannin Senior Associate Executive Director/Team Leader - Support Services

Norman Flowers Specialist, Student Evangelism/Mobilization Greg Frizzell Specialist, Prayer & Spiritual Awakening

Tim Gentry Specialist, Evangelism
Marty Harkey Chief Development Officer

Andy Harrison Specialist, Student Ministries/Education

Brian Hobbs Team Leader - Communications; Editor, Baptist Messenger

Bo Holland Specialist, Church Planting Anthony Jordan Executive Director-Treasurer

Thomas Jordan Specialist, Church and Employee Benefit Services Kelly King Specialist, Women's Missions & Ministries Randy Lind Specialist, Worship and Music Ministries

Eddie Lindsey Strategist, Church Planting

Charles Loper Manager, Technology

Cris Lowery Specialist, Emerging Generations Evangelism; Interim Specialist, Collegiate

Ministries

Bob Mayfield Specialist, Sunday School/Adult Discipleship

Alan McCoy Director, Technology

 Rob Miller
 Specialist, Print Communications

 Bob Nigh
 Managing Editor, Baptist Messenger

 Jesús Pacheco
 Strategist, Ethnic Evangelism

 Greg Penna
 Strategist, Church Planting

Scott Phillips Team Leader - Church & Family Equipping
Sam Porter Specialist, Partnership & Volunteer Missions
Kerry Russell Chief Financial Officer/Team Leader - Finance

Brett Selby Specialist, Pastoral Leadership

Bob Shelton Director, Stewardship/Cooperative Program/Associational Relations

James Swain Director, Conference Centers Lori Warren Executive Assistant

PENNSYLVANIA/ S. JERSEY Hal Hopkins Philly, Regional Team Leader/C.P.C.

Gerald Mounce Central Region C.P.C.
Alberto Hernandez Central Region C.P.C.
Peter Yanes Philly Region C.P.C.
Doug Pilot West Region C.P.C.

Makenzie Woerner Central Öffice Administrative Support
Fanny Grote Central Office Administrative Support
Chris Transue Central Office Administrative Support
Debbie Toone Central Office Administrative Support
Iva Fox Central Office Administrative Support

Emma Tentarelli SJ Administrative Support LaVeta Jones Philly Administrative Support Karen Warren West Administrative Support

PUERTO RICO/ VIRGIN ISLANDS Pedro Feliciano Accountant

Lauri Alers Administrative Assistant Miguel Madera Disaster Relief Bob Bell Deaf Ministries Donald T. Moore Apologetics SOUTH CAROLINA Kristy Adams Director, Accounting Group

Donna Britt WMU Associate

Ronnie Cox Apartment Life in Missions Mobilization Group
Monty Hale Director, Association & Pastoral Ministries Office
Sue Harmon Associate Director, Childhood Ministry Group
Tim Hughes Director, White Oak Conference Center
David Parks Director, Church Strengthening and Support Team

Roger Orman Director, Communications and Missions Development Team

Eddie Pettit McCall RA Camp Manager

 John Pitzer
 Director, Technology Services Group

 Cindy Skelton
 WMU Associate

 Sandra Tapp
 WMU Associate Executive Director

TENNESSEE David Acres Disaster Relief Director

Vickie Anderson Missions Growth/Leadership Development Specialist

Tim Bearden Senior Manager, Conference Centers William Black Smoky Mountain Resort Missionary

Trent Bowden Assistant Manager, Carson Springs Conference Center
Denise Bronaugh WMU Ministry Specialist//Adults and Communications

Nicki Brooks Communication/Marketing Specialist

William Burton Hispanic & Ethnic Evangelism and Church Plant Specialist

Connie Bushey

Linda Chinery

Paul Clark Jr.

B&R News Editor

Children's Camp Consultant

Worship Specialist

Steven Clark Assistant Manager, Linden Valley Conference Center

Shelia Darden HR Manager

Fred Davis Church Planter Specialist Royce DeGrie Senior Graphic Designer Libby Eaton Information Specialist Bruce Edwards Youth Ministry Specialist Dan Ferrell Production Services Manager Bivocational Ministries Specialist Ray Gilder Steve Pearson State Evangelism Director Tommy Griffin Software Administrator

Julie Heath WMU Ministry Specialist/Pre-School/Children/Students

Steve Holt East TN Cluster Strategist

Vicki Hulsey Childhood SS/Discipleship Specialist Mark LeMay Facilities /Support Services Manager Kim Margrave Church Volunteer Missions Specialist William Maxwell Administrative Director

Willie McLaurin West Tennessee Cluster Specialist
Mark Miller State Sunday School Director

Kevin Perrigan Conference Center Manager - Carson Springs

Candy Phillips WMU Exec. Director Treasurer

Don Pierson Jr. Prayer Specialist
Tony Rankin Family Specialist

Gary Rickman Director, Strategic Relationships
Lana Rose Church Secretaries Specialist/VBS Consultant
Mike Salva Communication/Website/Specialist

Richard Skidmore Communication/Website/Specialist
Church Ministers Financial Support Specialist

Raymond Smith Technology Services Manager
Deborah Taylor Accounting Services Manager
Archer Thorpe Jr. Middle Tennessee Cluster Strategist

Lonnie Wilkey B&R Editor

Jeff Williamson Youth Camp Consultant

Phil Young Church Missions/Ministry Specialist

TEXAS (SBTC)

Barry Calhoun
Tom Campbell

Senior Ministry Staff - Missional Ministries Team Leader
Senior Ministry Staff - Director of Minister/Church Relations

Terry Coy Senior Ministry Staff - Director of Missions

Joe Davis Senior Ministry Staff - Chief Financial Officer & Supporting Ministries

Team Leader

Mike Gonzales Senior Ministry Staff - Director of Language Ministries

Gary Ledbetter Senior Ministry Staff - Director of Communications, Public Relations &

Facilitating Ministries

Nathan Lorick Senior Ministry Staff - Director of Evangelism

Kenneth Priest Senior Ministry Staff - Leadership Ministries Team Leader Mark Yoakum Senior Ministry Staff - Director of Church Ministries Johnathan Gray Executive Director, Southern Baptists of Texas Foundation

David Alexander Associate Ministry Staff - Church Planting
Chuy Ávila Associate Ministry Staff - Church Planting
Jesse Contreras Associate Ministry Staff - Language Ministries
Lance Crowell Associate Ministry Staff - Church Ministries

Chris Enright Associate Ministry Staff - Operational & Financial Services
Gordon Knight Associate Ministry Staff - Minister/Church Relations

 Ken Lasater
 Associate Ministry Staff - Church Ministries

 Bruno Molina
 Associate Ministry Staff - Language Evangelism

 Heath Peloquin
 Associate Ministry Staff - Minister/Church Relations

Jerry Pierce Associate Ministry Staff - Communications & Public Relations

Jim Richardson Associate Ministry Staff - Disaster Relief Associate Ministry Staff - Church Ministries Emily Smith Scottie Stice Associate Ministry Staff - Minister/Church Relations Associate Ministry Staff - Church Planting Richard Taylor Garrett Wagoner Associate Ministry Staff - Student Evangelism Olin Boles Ministry Facilitator - Associational Strategist Felix Cornier Ministry Facilitator - Church Planting Silvano Paiva Ministry Facilitator - Church Planting Ministry Facilitator - Church Planting Shawn Kemp Rick Head Ministry Facilitator - Disaster Relief Rockie Naser Ministry Facilitator - Women's Mobilization Darryl Cason Ministry Facilitator - Texas Baptist Chaplains Ministry Facilitator - News Editor Tammi Ledbetter Paul Anderson Ministry Facilitator - Field Ministry Strategist

Chad Barnes Ministry Facilitator - Field Ministry Strategist David Bradley Ministry Facilitator - Field Ministry Strategist Ted Elmore Ministry Facilitator - Field Ministry Strategist Joe Perkins Ministry Facilitator - Field Ministry Strategist Ron Proctor Ministry Facilitator - Field Ministry Strategist Richard Waters Ministry Facilitator - Field Ministry Strategist Rodney Williams Ministry Facilitator - Field Ministry Strategist Ted Elmore Ministry Facilitator - Prayer Strategist

Hyoung Min Kim Ministry Facilitator - Korean/Asian Ethnic Groups

T.C. Melton Specialist - Executive Director
Casey Perry Specialist - Executive Director
Aric Randolph Consultant - Deaf Ministry

Sam Douglas Consultant - Church Planter Coaching
Juan Munoz Specialist - Mexico
Joe Simmons Consultant - Crusade/Event Evangelism
Don Cass Consultant - Evangelism
Jack Harris Specialist - Event Evangelism
Timothy Moore Consultant - Legislative Representative
Lucian Stohler Specialist - Bible Drill/Speakers Tournament

Jim Myers Specialist - Business Administration
Gary Waller Specialist - Business Administration
Curtis James Consultant - Church Media and Technology

Specialist - Facilities

Bryce Greene Specialist - Facilities
Irma Ramos Consultant - Women's Ministry
Ronnie Yarber Specialist - Information Meetings
E.W. McCall Consultant - African American Ministry

UTAH/IDAHO Gary and Naomi McKean

Lawrence Foxworth

Mike Lovett Disaster Relief
Shayla Hurlbut Women's Ministries Consultant
Leonardo Lonez Hispanic Church Planting Missiona

Shayla Hurlbut Women's Ministries Consultant
Leonardo Lopez Hispanic Church Planting Missionary
Jason McNair Religious Education Consultant
Janice Trotter Director of Business Services

John Haeger Missions/Leadership Development Consultant

VIRGINIA (BGAV)

 Jim Ailor
 Field Strategist – Northern Region

 Chris Backert
 National Director, Fresh Expressions

 Leigh Anne Baggs
 Payroll and Benefits Specialist

 Glenn Akins
 Demographics and Research Specialist

 Daniel Carro
 Kingdom Advance Ambassador/Latino Ministries

John Chandler Leader, Ray & Anne Spence Network for Congregational Leadership

Mission Service Corp Volunteers/Baptist Builders/Campers on Mission

Gary Chapman Director, Christian Leaders Link

Bill Cumby Properties Manager

Jody Faig V3, Network Development & Operations

J.R. Woodward Coordinator, V3

Darrell Fletcher Field Strategist – Southwest & New River Valley Region
Caitlin Figura Coordinator, Christian Community Development
Niki Gourley Co-Director, Piankatank Camp and Conference Center
Steven Gourley Director, Camp Piankatank and Conference Center

Walter Harrow Associate Executive Director
Eddie Heath Field Strategist – Tidewater Region

Thomas Ingram Field Strategist/Worship & Church Music Specialist
Ben Jamison Fresh Expressions, Operations & Training
Ken Kessler Team Leader and Field Strategist – Capital Region

Dawn Lee Accountant

Habacuc Diaz Lopez, Sr. Coordinator, Semillas de Mostaza

Glenn Maddox Missions Events and Development Coordinator

Susan McBride Team Leader, Emerging Leader Team
Reginald McDonough Team Leader, Capital Stewardship Services
Dean Miller Disaster Relief and Virginia Missions Coordinator
Robert & Celia Munson Kingdom Advance Ambassador/Philippines

Welford Orrock Kairos Coordinator, part-time Metro Richmond Collegiate/Young Adult

Minister

Nichole Prillaman
Charity Roberson
Learning Communities/Equipping Coach
Faysal Sharif
Sang Shin
V3, People Groups
V3, People Groups

Gannon Sims Fresh Expression, Communications & Networking Greg Smith Kingdom Advance Ambassador/Latino Ministries Ralph & Tammy Stocks Kingdom Advance Ambassador/Romany Gypsies

Tom Stocks Field Strategist – Valley Region, Deacon Team Ministry Specialist

Leslie Straw Team Leader, Support Ministries Team
Diane Turlington Accountant
Craig Waddell Missions Partnership Coordinator
Kirk Walker Information Services Director
Nathan White Web and Social Network Minister

Meghan Wirt Graphic Designer

Lynn Yarbrough Kingdom Advance Ambassador/China

VIRGINIA (SBCV) Shawn Ames Regional Missionary, Central West

Randy Aldridge Church Planting Strategist, Southwest Region Tammy Bennett Women's Ministry Strategist

Larry Black Church Planting Strategist, Central-West Region

Steve Bradshaw Church Strengthening Team Leader & Church Health Strategist,

Central-East Region

David Bounds Regional Missionary, Southeast Region Don Cockes Regional Missionary, Valley Region

Mark Custalow Church Planting Team Leader & Church Planting Strategist,

Southeast Region

 Mark Gauthier
 Missions Mobilization Team Leader

 Gary Horton
 Regional Missionary, Southwest Region

 Ron Kidd
 Church Planting Strategist, Central-East Region

 Don Matthews
 Regional Missionary, Central West Region

Steve Maltempi Student Ministry Strategist

Jack Noble Regional Missionary, Southside Region Brandon Pickett Director of Communications

Sue Sawyer Associate Church Mobilization Strategist, Projects Eddie Urbine Director of Ministry Support and Treasurer

Darrell Webb Regional Missionary, North Region
Bill Wennersten Church Planting Strategist, North Region

WEST VIRGINIA Charlie Minney CPC Northwest Region

 James C. Smith
 CPC Central Region

 Jim Drake
 CPC Southeast Region

 Frank Pilcher
 CPC Northeast Region

 Tony Inmon
 CPC Southwest Region

WYOMING Don Whalen State Missionary for Church Planting Strategies

Frances Irizarry Leadership Development Associate Elias Montalvo Hispanic Church Planting Specialist

Part 7

LOCAL DIRECTORS OF COLLEGIATE MINISTRIES

ALABAMA (AL)

Alexander Willie PO Box 554 Normal 35762 Andrews Kim 401 University Blvd Tuscaloosa 35401 Bensinger Brad 507 S Collegedale St Troy 36081 Brittain Gary PO Box 151 Jacksonville 36265 Brown Jerrod PO Box U-1087 USA Mobile 36688 Chambers Eddie 1822 Braddock Rd Montgomery AL 36106 Duke Jake 1206 Lake Lane Demopolis 36732 Dymond Lee 7095 AUM Dr Montgomery 36117 Griggs Tracie 4612 Fox Hollow Cir Montgomery 36109 Hawkins Craig 1216 15th St S Birmingham 35205 Hocutt Edwin 450 Sparkman Dr Huntsville 35805 Hughes Shannon PO Box U-1087 USA Mobile 36688 Morrison Bill 1216 15th St S Birmingham 35205 Sumner David UNA Box 5281 Florence 35632 Thompson Stephen 135 N College St Auburn 36830 Thornton Sean PO Box 8 Montevallo 35115 Young Nate 401 University Blvd Tuscaloosa 35401

ALASKA (AK)

Stewart Jimmy Director of Evangelism and Church Growth 1750 O'Malley Rd Anchorage 99507

Smith Josh Campus Evangelism 1197 University Ave Fairbanks

Grossardt Rochelle Director UAS Campus Ministries PO Box 34365 Juneau 99803

ARIZONA (AZ)

Asher, Brian, ASU Downtown

Bush, Trevor, ASU Tempe

Coleman, Shawn, Chandler Gilbert Community College

Evans, Julie, University of Arizona

Fearing, Eddie, ASU Polytechnic

Fry, Kelcey, Mesa Community College Red Mountain Fry, Patrick, ASU Tempe

Hall, Kyle, ASU West/Glendale Community College/Estrella Mountain Community College/Grand Canyon University

Hill, Marc, Northern Arizona University

Lows, Jan, International Collegiate Ministry, ASU Tempe

Martinez, Sarah, Mesa Community College Parrow, Nathaniel, ASU Tempe/Scottsdale Community College

Pinto, Madison, ASU Tempe

Powers, Bryan, ASU Downtown/Mesa Community College/Grand Canyon University

Schneeflock, Brad, ASU Tempe

Wilson, Aaron, Central Arizona College

ARKANSAS (AR)

James David Collegiate Ministry Team Leader Arkansas Baptist State Convention 10 Remington Dr Little Rock 72204 Loyd Lynn 106 N Palmer Fayetteville 72701 Baker Sherry 1100 College Dr Mena 71953 Beavers Stephen 17 Longmeadow Pine Bluff 71603 Browning Nancy PO Box 638 Judsonia 72081 Bryant Kim 210 SFC 420 Forrest City 72335 Chaney Ken 4827 Hwy 49 West Helena 72390 Clayton Michael 101 College Dr Box 7 NPCC Hot Springs 71913 Crow Jeff 5 Ragan Ct Searcy 72143 Eugene Aaron 407 W Martin Pl Pine Bluff 71601 Fendley Seth 200 E Church St Morrilton 72110 Frachiseur Homer PO Box 150 Gillham 71841 Gillam Carissa 1825 Missile Base Rd Judsonia 72081 Hair Gary 303 Kingsway Dr West Memphis 72301 Huddleston Joella 370 Reed Wade Rd Batesville 72501 Hughes Bill 93 Sandhill Ln Mountain Home 72653 Jackson Dave PO Box 219 Newport 72112 Kohlman Chris 3002 Napa Ln Springdale 72764 Larmoyeux Chris Box 5164 UCA Conway 72035 Logan Chad Box 730 ASU State University 72467 McCarty Josh PO Box 3632 College City 72476 Nelson Neal 713 N 12th St Arkadelphia 71923 Penick Cole 944 W Maple Fayetteville 72701 Ray Darrel PO Box 620 Russellville 72811

Sandusky Mike PO Box 9275 SAU Magnolia 71754

Schaffner John UAFS PO Box 2792 Fort Smith 72913

Searcy Barbara 4596 Center Loop Omaha 72662 Slaughter Phillip UAM Box 3073 Monticello 71656 Stephens Teresa 5515 W 32nd St Little Rock 72204 Taylor James Box 3783 OBU Arkadelphia 71998 Tillery Joyce Box 3499 SAU-T BCM Camden 71701 Wagley Julie 415 N College Ave C Box 7017 Clarksville 72830 Woolf Judy 3195 Anna Batesville 72501 Young Jeremiah 1000 W Gibson Ozark 72944

CALIFORNIA (CA)

Bohrer Bethany cbugrad2005@yahoo.com CSU Sacramento Churukian Courtney cchuruk@gmail.com Santa Monica College Santa Monica

Hughes Milt unclemiltie@juno.com CSU San Marcos

Jimerson Jeff jeff.jimerson@gmail.com California Polytechnic Institute Pomona

Johnstone Ethan ethanjohnstone@gmail.com University of California Riverside

Walker Neil neilw@usc.edu University of Southern California

Worcester Andy andy.worcester@gmail.com Grossmont College

Worcester David davidworcester@gmail.com California State University San Diego

Worcester Paul paul@challengecsuc.com California State University Chico

Zuniga Brian bzunigha@calbaptist.edu California Baptist University Riverside

COLORADO (CO)

Biby Cody & Melissa Adams State College Alamosa Clyma Gary Front Range Community College-Larimer Campus

Crow Darrin Mesa State College Grand Junction

Gandy Bill & Kelly United States Air Force Academy Colorado

Gregory Derrick & Julee University of Colorado Boulder

Ketchum Ricky, University of Denver

King Zach Mesa State College Grand Junction

Lamke Michael & Christine Trinidad State Junior College Trinidad

Lilly Josh & Sarah Colorado State University Ft Collins

Lindsey Ryan Colorado State University Pueblo

McEntyre Ian & Haley University of Northern Colorado Greeley Miller Paul & Holly Metro State CU Denver Community College of

Denver & the University of Denver Denver

Pacheco Wade & Carol Colorado State University Ft Collins Perdue John Mark & Sue University of Northern Colorado Greeley

Pruett Bethany University of Colorado Boulder

Pruett Bobby & Gayle University of Colorado Boulder Pruett Robby & Mary Colorado School of Mines Golden

Ricks Joe & Angela Western State College of Colorado Gunnison

Slack Kent & Elizabeth University of Colorado Colorado Springs Story Josh & Jennifer Ft Lewis College Durango

Tucker Vickie & Mark Mesa State College Grand Junction Walcker Ginger & Dave University of Northern Colorado Greeley

Young Kevin Mesa State College Grand Junction

DAKOTAS (ND/SD)

Davis Geoffrey c/o Connection Church PO Box 1178 Spearfish

Ford Steve c/o Grace Baptist Church PO Box 135 Vermillion SD

DISTRICT OF COLUMBIA (DC)

Carrera LeeAnn DC Baptist Convention 1628 16th St NW 20009 Johnson J Siafa DC Baptist Convention 1628 16th St NW 20009 Ngudiankama Adrien DC Baptist Convention 1628 16th St NW 20009

FLORIDA (FL)

Agarwal Rahul USF 13110 N 50th St Tampa 33617 Beauchamp Lance FSU 200 S Woodward Ave Tallahassee 32304 Bumgarner Lauren UNF 4420 Hodges Blvd Jacksonville 32224 Craighead Chris FSU 200 S Woodward Ave Tallahassee 32304 Crawford Brad UCF PO Box 163235 Orlando 32816-3235 Gilley Eddie UF 1604 W University Ave Gainesville 32603

Olesky Tony UWF 11000 University Pkwy Pensacola 32514 Pardo Joseph USF 13110 N 50% St Tampa 33617 Pirkle Daniel FIU 1200 Stanford Dr Coral Gables 33146 Poland Phyliss GBCC 5230 W Hwy 98 Panama City 32401-1058 Richards Roger BCF 5400 College Dr Graceville 32440 Ricks Connie State BCM Missions Coordinator 1620 Tangerine St Melbourne 32901

Smith Mark UNF 4420 Hodge Blvd Jacksonville 32224 Taylor Bret LSCC 2420 Fairway Ave Eustis 32726 Wofford Matt UM 1200 Stanford Dr Coral Gables 33146

GEORGIA (GA)

Blackburn Donna PO Box 8117 GSU Statesboro 30460 Branham Tony 12033 Abercorn St Savannah 31419 Bryan Chris 1120 Marks Church Rd Augusta 30909 Byrd Nathan 450 S Lumpkin St Athens 30605 Chesnut Penny 433 Adams Rd Chula 31733 Deavers Tracey 188 South Third St Cochran 31014 Ellis Chad 1254 Southlake Cove Ct Jonesboro 30236 Ford Jeff 1522 N Oak St Valdosta 31602 Foreman Cyndi 740 Techwood Dr NW Atlanta 30313 Forrester James 166 Park St South Dahlonega 30533 Fuller Chris 1400 Coleman Ave Macon 31207 Grissett Bill 201 West Georgia Dr Carrollton 30117 Johnson Jerry PO Box 8117 GSU Statesboro 30460 Jones Ken 166 Park St South Dahlonega 30533 Kirkland David 216 N Clarke St Milledgeville 31061 Roland David Shorter University Box 2118 Rome 30165 Royall Teresa 125 Edgewood Ave SE Atlanta 30303 Scott Franklin 450 South Lumpkin St Athens 30605 Skinner Warren 740 Techwood Dr NW Atlanta 30313 Stewart Dave 1100 S Marietta Pkwy Marietta 30060 Wade Keith 100 Alumni Dr Cleveland 30528 Wood Joe 202 Tanner St Americus 31709 Youmans Lauren BPC #2081 PO Box 197 Mt Vernon 3044

HAWAII (HI)

Gruspe Arjay 2009A Oahu Ave Honolulu 96822 Lathrop Sean HPBC 2042 Vancouver Dr Honolulu 96826

ILLINOIS (IL)

Abner Chase 545 Williams St. Springfield 62704 Bening Leah 825 W Mill St Carbondale 62901 Boyce Tim 846 C St Charleston 61920 Boyd Scott 1008 S Lincoln Urbana 61801 Carlton James 2185 Willow Grove Rd Harrisburg 62946 Daniels Chet 1508 Smith Rd Urbana 61802 Eisfelder Aaron 951 Lincoln Ave Jacksonville 62650 Hollis Shunelle 8358 S Paxton Chicago 60617 Jupp Joel 360 W Western Ave Bartlett 60103 Kelly Scott PO Box 5185 Evanston 60204 Lorance Cody 112 Horizon Circle Carol Stream 60188 Llovet Adam 1301 W Jefferson St Apt 21D Morton 61550 Olive Craig 1413 Lismore Lane Normal 61761 Ozee Chad 272 W 5th St Manteno 60950 Rhodus Tim 19453 Hurricane Dr Carlinville 62626 Shaw John 7775 Collinsville Rd Troy 62294 Starner Curtis 1 Erven Ave Streator 61364 Stillwell Bob 2100 Illinois Ave Granite City 62040 Walls Danny 401 Dartmouth O'Fallon 62269

INDIANA (IN)

Bear Rose 800 N 6th St Terre Haute 47807
Beck Benjamin 507 Waldron W Lafayette 47906
Boswell Josh 615 Park East Blvd New Albany 47150
Byman Greg PO Box 15471 Fort Wayne 46885
Cramer Mike 11593 McKinley Hwy Osceola 46561
McKinney Rebekah 3340 S Lincoln Ave Marion 46953
Nichols Darrell 1810 S Windpoint Dr Muncie 47302
Shockney Mat PO Box 1477 Bloomington 47402
Taylor Elyse 504 Anita Springs Ct LaGrange KY 40031
Wall Autumn 201 N Girls School Rd Indianapolis 46214

IOWA (IA)

Arant Mark 435 Highway 1 West Iowa City 52246 Cline Cody 56829 US Hwy 30 Ames 50010 Lee Jong Koo 1715 Mormon Trek Blvd Iowa City 52246 Noble Steve and Patsy 8521 NW 54th Ave Johnston 50131 Safford Geoff PO Box 456 Indianola 50125

KANSAS/NEBRASKA (KS/NE)

Sapp Jon Director KNCSB 5410 SW 7th St Topeka KS 66606 Anderson Bob Director Campus Ministry PO Box 832 Manhattan KS 66505

Yohn Brett Director Campus Ministry PO Box 30083 Lincoln NE 68503

Baldwin Terry 1411 Sherwood Lane Salina KS 67401 Boucher, Miles PO Box 488 Liberal KS 67905 Brown Justin 251 Maple Chadron NE 69337 Clock Rick 739 E 1100 Baldwin City KS 66006

Cochran Carin 1723 Golden Belt Dr Hays KS 67601 Dirrim Randy 1415 S Plummer Chanute KS 66720 Egli Nick PO Box 111 Yoder KS 67585

Freerksen Craig 1914 SW Belle Ave Topeka KS 66604 Huebner Jason 1406 Rural St Emporia KS 66801

Joseph Jeswan 3208 N Cranberry St Wichita KS 67226

Monhollon Josh 113 N Hwy 61 Pratt KS 67124 Powell Dallas 1812 Ave I Scottsbluff NE 69363

Robinson Jim & Teri 1002 W 1st Coffeyville KS 67337

Smith Carol 4200 Sandpiper Lane Great Bend KS 67530 Still Jamin 2130 N Oliver St Wichita KS 67220 Trent Mike 503 Hobson Pl Pittsburg KS 66762

White Hubert 146 E Indian Ave Lawrence KS 66046 Whitaker Brian PO Box 4061 Lawrence KS 66046

KENTUCKY (KY)

Akers Lori (Volunteer) Centre College BCM 335 Streamland Dr Danville 40422

Prosser Jeff Eastern Kentucky University BCM 325 University Dr Richmond 40475

Berry Daniel University of Kentucky BCM 429 Columbia Ave Lexington 40508

Byers Riley (Part-Time) University of Louisville International Students BCM Belknap Campus Louisville 40292 Gibson Paul (Interim) University of Louisville Belknap Campus

Louisville 40292

Bunch Clark (Volunteer) Oneida Baptist Institute BCM PO Box 67

Oneida 40972 Ellis Jeremy (Interim) Northern Kentucky University BCM Nunn

Dr Highland Heights 41099 Coogle Michael (Volunteer) Elizabethtown Community & Technical

College BCM PO Box 1434 Elizabethtown 42702 Davis Jason (Volunteer) Ashland Community College Russell 41169

Hammonds Anna Pikeville College BCM 610 Cedar Creek Rd Pikeville 41501

Johnson Tommy Western Kentucky University BCM 1574 Normal Dr Bowling Green 42101

Marcum Norm (Part-Time) Big Sandy Community & Technical College BCM Prestonsburg 41653

Stewart Matt Alice Lloyd College

Pelphrey Cindy Owensboro Region

Pavy Ed Campbellsville University Campbellsville 42718

Burns Tina (Volunteer) Clear Creek Baptist Bible College 300 Clear Creek Rd Pineville 40977

Combs Roger (Volunteer) Hazard Community College Hinton Brian (Interim) Kentucky State 495 E Main St Frankfort 40601

Parr Gene Morehead State University 342 University St Morehead 40351

Jeff Finley & Susan Stinson Harris (Interims) Murray State University 800 Waldrop Dr Murray 42071

Poe Chuck (Volunteer) Hopkinsville Community College Phelps Dusty Somerset Community College 116 Ford St Somerset 42501

Wahlstedt Walter (Volunteer) Union College

Whitaker Dean University of the Cumberlands 7521 College Station Dr Williamsburg 40769

Northcutt Ben (Volunteer) West Kentucky CTC Paducah 42001

LOUISIANA (LA)

Robinson Mark State Student Director LA Baptist Convention PO Box 311 Alexandria 71309

PO Box 311 Alexandria 71309

Belmore Scott 1226 Johnston St Lafayette 70503-2022

Clark Jonathan 501 West Dakota Hammond 70401

Cating Keith 4328 Ryan St Lake Charles 70605

Collins Bill NSU Box 3384 Natchitoches 71497

Droddy Jamey One University Pl Shreveport 71115

Inman Kevin 419 Arizona St Ruston 71270

Johnson Joshua PO Box 1129 LSU-E Eunice 70535

LaFleur Jonathan Box 2044 NSU Thibodaux 70310

Masters Steve Box 25118 Baton Rouge 70894-5118 McClurg Chad 8100 Hwy 71 S Alexandria 71302

Olivier Corey 7111 Freret St New Orleans 70118-5144 Strain Todd 1005 University Ave Monroe 71203-3629 Wright Lance 403 Main St Grambling 71245

MARYLAND/DELAWARE (MD/DE)

Hardcastle Blake 50 Rawlings Dr Bear DE 19701
McQuitty Mike 10255 Old Columba Rd Columbia MD 21046
Muhtaseb Adam 1008 Zircon Ct Salisbury MD 21804
Peek Peggy 2109 Piney Branch Cir Hanover MD 21076
Senasack Jessica 1562 Fallowfield Ct Crofton MD 21114
Stewart Vickie 1201 East 36th St Baltimore MD 21218
Woods Justin 201 Hanover St Annapolis MD 21401

MICHIGAN (MI)

Woods Larry State Director 212 Loree E Lansing 48823 Miller Justin 10504 Bond Rd DeWitt 48820 Parsons Rob 1288 Dowling St Westland 48186 Richardson Kevin 749 Knollwood Ct Saline 48176 Symes Greg 5750 New Haven Dr Portage 49024

MINNESOTA/WISCONSIN (MN/WI)

Smith Bob Director Collegiate Ministry Minnesota Wisconsin Baptist Convention PO Box 14249 Minneapolis MN 55414 Ray Nathan 501 Oak St SE Minneapolis MN 55414 Upshaw Lentz 428 East Bluff Madison WI 53704-2376

MISSISSIPPI (MS) McCracken Weaver Director Collegiate Ministry Mississippi Baptist Convention Board PO Box 530 Jackson 39205-0530 Allen Chase PO Box 4772 Biloxi 39535-4772 Aulds Nancy 1321 College St Columbus 39701-5902 Baker Morris PO Box 292 University 38677-0292 Ball Michael PO Drawer BU Miss State 39762-5570 Brady Bruce PO Box 469 Wesson 39191-0469 Britt Anthony PO Box 200 SMCC Summit 39666-0200 Burrows Chris PO Box 933 Fulton 38843-0933 Busby Justin 910 HWY 19N Box 417 Meridian 39307-5397 Cheatham Heidi PO Box 4062 Clinton 39058-4062 Davis Stan PO Drawer 570 Poplarville 39470-0570 Davison Gary PO Box 1166 Raymond 39154-1166 Ernest Ed PO Box 566 Booneville 38829-0566 Glaze Tim 498 Tuscan Ave #156 Hattiesburg 39401-5461 Hunt Rob PO Box 4772 Biloxi 39535 Kirkpatrick Bill PO Box 1444 Cleveland 38732-1444 Long, Charlie PO Box 1707 Starkville 39760-1707 Lunceford Lloyd 118 College Dr #5185 Hattiesburg 39406-0001 Maddox Ben PO Box 4062 Clinton 39058 McLaughlin Tom NWCC Box 7049 Senatobia 38668 Middlecamp Matt PO Box 4772 Biloxi 39535 Moser Tracey PO Box 160 Blue Mountain 38610-0160 Peavey Jep PO Box 1180 Moorhead 38761-1180 Pickle Jan PO Box 469 Wesson 39191-0469 Porter Frank BSU-JCJC Ellisville 39437 Richardson Drew PO Box 200 SMCC Summit 39666 Scoggins June PO Drawer BU Miss State 39762-5570 Smith Eric PO Box 992 Ridgeland 39158-0992 Tankersley Wes PO Box 236 Goodman 39079-0236

Taylor Ashley PO Drawer BU Miss State 39762-5570

Vandiver Wavne PO Box 566 Booneville 38829-0566

Walbert Tamara PO Box 236 Goodman 39079-0236

Tyler Justin BSU-JCJC Ellisville 39437

Vaughn Scott PO Box 39 Decatur 39327-0039

Watts Jake PO Box 236 Goodman 39079-0236

Thrash Shane 498 Tuscan Ave #156 Hattiesburg 39401-5461

Walters Kris 118 College Dr #10005 Hattiesburg 39406-0001

MISSOURI (MO)

Kearns Matt Multi-Generation Leadership Development Team Leader 400 East High St Jefferson City 65101

Austin Gene Multi-Generation Leadership Development Team 3907 Deerfoot Way Columbia 65203

Victor Bill Multi-Generation Leadership Development Team 3006 Crabapple Lane Columbia 65203

Hendrick David Multi-Generation Leadership Development Team Moncada Ed Multi-Generation Leadership Development Team – ISM 10710 Meath Dr St Louis 63123

Banderman Joe Mineral Area College 5169 Flat River Rd Farmington 63640-7404

Barb Eric Southeast Missouri State University 5103 Old Cape Rd East Jackson 63755

Barnes Diann North Central College 1108 N Main Trenton 64683 Bryant Scott Ozark Technical College 906 S National Springfield 65804

Collins John Three Rivers Community College 1080 Three Rivers Blvd Poplar Bluff 63902

Conover Carson Blue River Community College Longview Community College Kansas City

Damery Paul Missouri Western University 4534 Mitchell St Joseph 64507

Grady Billy Missouri State University 906 S National Springfield 65804

Hamm Travis University of Missouri-Kansas City Houk Jaben University of Central Missouri 302 S College Warrensburg 64093

Murray Heather Washington University St Louis

Pollard Jacob University of Missouri Columbia

Price Michelle Missouri University of Science & Technology PO Box 1066 Rolla 65402

Rapinchuk Kyle College of the Ozarks Point Lookout/Branson Russell Brad South St Louis Area 2012 Missouri State Rd Arnold 63010

Smith Jon Missouri Southern State University 1124 N Duquesne Rd Joplin 64801

Toolen Tim & Teresa Maryville University St Louis

Valentine Brian Lincoln University Jefferson City
Werner Aaron Crowder College 4151 Beaumont Dr Neosho 64850
Wilson Chris Missouri State University 906 S National Springfield

Xander Greg Truman State University 110 West Normal Kirksville 63501

Yarnell Jason Northwest Missouri State University 401 West 4th Maryville 64468-1508

MONTANA (MT)

Arbaugh Mark 1126 W Steele Butte 59701-2136 Payton Greg PO Box 81684 Billings 59108-1684 Todd Joe 413 N 21st Ave Bozeman 59718-3133

NEVADA (NV)

White Kevin 406 California Ave Reno 89509

NEW ENGLAND (CT, MA, ME, RI, VT)

Barnett Rhiannon 498 Chamberlain Mills Rd Salem MA Campbell Aaron 190 Babcock Hill Coventry CT Cook Abbey 38 Teel St Arlington MA 02474 Cox Kevin 110 Hamilton St #1 Worcester MA 01604 Daniel Rebecca 132 Elm St #5 Worcester MA 01609 Dean Michael 55 Perry Henderson Dr Framingham MA 01701 Elizalde Itamar 43 Cleveland Ave Worcester MA 01603 Gaines Jennifer 5 Farmington Dr Shrewsbury MA 01545 Harrison Michael 175 Maple St Marlborough MA 01752 Haynes Andy 71 Imera Ave Providence RI 02909 Henderson Matt and Alis PO Box 1647 Kingston RI 02881 James Chris 141 John St #526 Lowell MA 01852 Landry Sarah 40 Riverside St #1 Lowell MA 01854 Lopes Jose 133 Pinney St Ellington CT 06029 McClendon Marilyn 751 Main St #81 S Portland ME 04106 Merkosky Robbie 351 Pawtucket Blve #4 Lowell MA 01854 Mott Chris 26 Andover St #1 Worcester MA 01606 Parker Doug 565 Main St Burlington VT 05401 Rymer Travis 247 Rankin Ave Providence RI 02908 Schwartz Patrick 530 Skyline Dr #25 Dracut MA 01826 Stotyn Shaun 23 Russell St Winooski VT 05404 Todd Irene 87 Pleasant St Windsor CT

Trevino Sunday 256 Newbury St Boston MA 02116 Vroegindeweij Kimberly 198 Jewett St Providence RI 02906 Young Kevin 59 Havassu Rd Orono ME 04473

NEW MEXICO (NM)

Englehart David Collegiate Minister New Mexico Baptist Convention PO Box 94485 Albuquerque 94485 Erickson Bobby 401 University NE Albuquerque 87106 Sewell Dag PO Box 2005 Portales 88130 Scott Hunt PO Box 3304 Las Vegas 87701 Steve Timmons 909 W College Silver City 88061 Zach Souter 5512 Lovington Hwy Hobbs 88240

NORTH CAROLINA (NC) Trexler Rick 205 Convention Dr Cary 27511 - Campus Ministry Team Leader Awuni Jill One University Pl Murfreesboro 27855 Barrineau Bryan 828 9th Ave NE Hickory 28601-4013 Battle Donna 118 E South St Raleigh 27601-2341 Beam Faithe PO Box 566 Buies Creek 27506 Blackerby Evan 2928 Alamance Church Rd Greensboro 27406 Booker Richard 2702 Hillsborough St Raleigh 27607 Bunton Eddy 4668 Burkmont Rd Morganton 28655 Farmer Brian 223 N Fulton St Salisbury 28144-4223 Freese Scott PO Box 5272 Winston-Salem 27113 Hartzog Becky Box 7204 Winston-Salem 27109 Heath Daniel PO Box 1467 Wilson 27894-1467 Hinton Kelton 102 West Noble St Selma 27576 Holden Carlene 610 S College Rd Wilmington 28403 Jessup Tracy Box 7328 Boiling Springs 28017 Joo Sammy 11209 Sedgefield Dr Raleigh 27613 Jordan Dane Campus Box 3073 Wingate 28174-0157 Knight Tom 8817 Landsdowne Ave Harrisburg 28075 Macemore Kristen 1328 South Collegiate Dr Wilkesboro 28697-0120

McClintock Dan 1328 John Kirk Dr Charlotte 28262 McLeskey Stephanie PO Box 6675 Mars Hill 28754 Mark Mofield 621 East Haggard Ave Elon 27244 Mosby Tina 1701 E Market St Greensboro 27401 Myrick Rocky 6218 Mallard Dr Wilmington 28403 Page Michael Box 19353/NCCU Durham 27707 Pardue Stacy 1800 Hillsborough St Raleigh 27607-5298 Pate Jeff PO Box 1419 Cullowhee 29723 Payne Neal Campus Box 7328 Boiling Springs 28017 Perry Debbie Elon University CB 2525 Elon 27244 Ridley John Box 2275 ECU Station Greenville 27836 Roberson Charity 2702 Hillsborough Raleigh 27607-7133 Sanders Ron UNCP Box 1510 Pembroke 28372 Scarboro Susan PO Box 1287 Lexington 27293-1287 Shumaker Steve PO Box 7164 Hickory 28603 Sorrells Sam 3681 Wyandotte Ave Winston-Salem 27127 Stone David 138 Sevier St Asheville 28804 Micheles, Lance 203 Battle Ln Chapel Hill 27514 Whitt Alta 201 Dixie Tr Raleigh 27607 Wiles Mari One University Pl Murfreesboro 27855 Womack Audrey 2205 Ontario St Greensboro 27403 Yarboro Jonathan 143 Appalachian St Boone 28607

NORTHWEST (ID, OR, WA)

Hughes Wes 1300 NW 10th St Battle Ground WA 98604 Black April 2537 W Falls Ave Kennewick WA 99336 Boers Molly PO Box 1605 Pullman WA 99163 Boyd Jamie PO Box 1605 Pullman WA 99163 Coumbs Arlette 1115 Moyer St Cheney WA 99004 England Beth 14290 Marjorie Lane Apt #1023 Oregon City OR 97045

Eyelander Katie PO Box 1605 Pullman WA 99163 Furtado Allie PO Box 1605 Pullman WA 99163 Herrera Richard 14045 SW Teal Blvd Apt 41F Beaverton OR 97008

Johnson Jeremy 406 N Chestnut St Ellensburg WA 98926 McMillan Chad PO Box 1605 Pullman WA 98466 Moore Ryan 3855 Polar Ave Eugene OR 97401 Munger Matt & Jackie 212 East St Oregon City OR 97045 Royal David PO Box 1605 Pullman WA 99163 Sealey Stacia 107 King Pl Ellensburg WA 98926 Tomasini Ashley & Von 281 Catron St N Monmouth OR 97361 Tweet Rachel 1818 NE 45th St Seattle WA 98105 Van Wie Josh PO Box 1605 Pullman WA 99163 White Bo & Stephanie 747 Wheeler St Longview WA 98632 Wieser Keith & Paige 215 NW Thomas St Pullman WA 99163

OHIO (OH)

Frye Brian State Convention of Baptists in Ohio Collegiate Ministry Strategist 9000 Antares Ave Columbus 43240 Andrews Ben 7719 Graphics Way Lewis Center 43035 Booher Kale 7719 Graphics Way Lewis Center 43035 Dillard Ken/Mary Kay 2715 Clifton Ave Cincinnati 45220 Frank Chad/Eva 499 Marigold Lane Kent 44240 Hilderbran Matt 6262 Willow Brook Dr Liberty Twp 45011 McClure Matthew 499 Marigold Lane Kent 44240 McDonald Jason/Christina PO Box 8031 Columbus 43201 Olszewski Matt 615 Pasteur Ave Bowling Green 43402 Pardi Matt/Mary Lynn 615 Pasteur Ave Bowling Green 43402 Parson Josh/Amanda 311 S College Ave #210 Oxford 45056 Pickerel LeAnna 1082 Fairview Ave Apt H2 Bowling Green 43402 Puckett Mike/Kelly 350 E Bath Rd Cuyahoga Falls 43223 Slack Jason/Lindsey 499 Marigold Lane Kent 44240 Smith Aaron 2715 Clifton Ave Cincinnati 45220 Steck Harry/Sue 2458 Red Apple Dr Beavercreek 45431 Traverse Ed/Tammy PO Box 8031 Columbus 43201 Waardenburg Ty/Julianne 312 Marion Ave Painesville 44077 Warren Rob 615 Pasteur Ave Bowling Green 43402 Whaley Jim/Denise 201 North TR 15 Tiffin 44883 Wiles Bryan/Sarah 615 Pasteur Ave Bowling Green 43402

OKLAHOMA (OK)

Lowery Cris Collegiate Ministries Interim Specialist Baptist General Convention of Oklahoma 3800 N May Ave Oklahoma City 73112

Lillard Suzanne Collegiate Ministries Administrative Assistant Baptist General Convention of Oklahoma 3800 N May Ave Oklahoma City 73112

Barnett Mike 2407 N Kentucky Oklahoma City 73106 Boren Pauline 719 N Bradley Weatherford 73096 Brister Brandon 710 S College Tulsa 74104 Burnett Lance PO Box 607 Wilburton 74578 Coffey David 710 S College Tulsa 74104 Colby Corsaut PO Box 12 Durant 74702 Coleman Chad PO Box 1480 Edmond 73083 Compton Odus 500 W University Shawnee 74804 Cross Shannon 710 S College Tulsa 74104 Freeman Denny 2108 E Maine Enid 73701 Freeman Denny 201 S Jenkins Tonkawa 74653 Gilliland Jamey 2020 W Blue Starr Claremore 74017 Hart Gavin 6420 SE 15 Midwest City 73110 Henderson Ron 719 N Bradley Weatherford 73096 Hill Bentley 1507 S McKenna Poteau 74953 Kammerer Shane 2407 N Kentucky Oklahoma City 73106 Karch Chuck 2507 W Wrangle Blvd Seminole 74868 Kelsey John 1320 W Lindsey Norman 73069 Kindsvater Jay 1300 S Country Club Rd El Reno 73036 Lipscomb Bobby 804 N Grand Tahlequah 74464 Lipscomb Debbie 804 N Grand Tahlequah 74464 Morris Rowdy PO Box 370 Warner 74469 Payne Ronnie PO Box 432 Alva 73717 Story Mike 1015 West University Stillwater 74074 Toombs Danny 2614 E Ave Lawton 73505 Townsend Matt PO Box 70 Goodwell 73939 Townshend Randy PO 1867 Ada 74820 Tuck Tony 1015 West University Stillwater 74074 Turvaville Mark PO Box 202 Altus 73522 Waldron Kimily 915 4th Ave NE Miami 74354 Waller Ted 300 N Mission Okmulgee 74447 Wilkerson John 1822 W Alabama Chickasha 73018 Williams Jason PO Box 612 Tishomingo 73460

PENNSYLVANIA/SOUTH NEW JERSEY (PA/NJ)

Ackley Kerris 1005 W Beaver Ave State College PA 16801
Batdorf Aaron 420 E Waters St Lock Haven PA 17745
Brown Martinique 605 E Mt Pleasant Ave Philadelphia PA 19119
Cherry Doug & Kiki 4010 Ridgemont Dr Gibsonia PA 15044-9660
Echerd Lara 194 Faith Circle Boalsburg PA 16827
Fowler Cory & Amy 406 Woodland Rd Pittsburgh PA 15137
Kelly Michael 2701 Chestnut St Apt D5 Chester PA 19013
Musser Brian & Jennifer 1249B West Maple Ave Langhorne PA

Pons Johnny & Kathy 1005 W Beaver Ave State College PA 16801-2813

Richey Kirk & Michelle 711 Helen Ct Cranberry Township PA 16066

Smith Brodie & Becky 222 N Everhart Ave Apt C West Chester PA 19380

Turner Robert & Brenda 4620 Fritchey St Harrisburg PA 17109 Underhill Scott & Briana 121 South 4th Ave Clarion PA 16214 Weigner Scott & Liz 622 Maple St Indiana PA 15701 Williams Stanley & Trina 6 Ava Ave Somerdale NJ 08083 Wilson Kimberly 16 Carson St Belle Vernon PA 15012

SOUTH CAROLINA (SC)

Bachelor Suzanne 509 Tenosha Dr Spartanburg 29303
Blankenship Jack 620 West Oakland Ave Rock Hill 29730
Davis Jon PO Box 118087 Charleston 29423
Danford Kendal PO Box 12743 Florence 29504
Hunt Doug PO Box 350 Clemson 29633
Hyatt Peter PO Box 20187 Charleston 29413
Jennings Jody PO Box 1892 Tigerville 29688
Neace, David PO Box 1146 Anderson 29621
Smith Scott 154 W Cambridge Ave Greenwood 29646
McMillan Nate PO Box 7654 300 College St NE Orangeburg 29117
Weems Andy 819 Main St Columbia 29201

TENNESSEE (TN)

Choate Bill PO Box 728 Brentwood 37024 Collegiate Ministries Group Leader

Smith Nanette PO Box 728 Brentwood 37024 Collegiate Missions Specialist

Murphree Stacy 306 Drane St Clarksville 37040 Billings Damon 630 S Davy Crockett Morristown 37813 Cavness Stan PO Box 1134 Dyersburg 38025 Chanin Cynthia 1480 Nashville Pike Gallatin 37066 Gill Bryan 757 Sourt Ave Memphis 38105-5005 Johnston Steven 1475 Norman Chapel Rd Cleveland 37312 Hall Bob 1811 Melrose Ave Knoxville 37916 Hawes, Samantha 1811 Melrose Ave Knoxville 37916 Wallace Glenn 2535 Middle Tennessee Blvd Murfreesboro 37130 Hogstrom Eric 1012 Seminole Dr Johnson City 37604 Jones Jeff 469 Patterson St Memphis 38111 Matthew John Aaron 106 West 7th St Cookeville 38501 Measles Nenette Box 71913 Jefferson City 37760 Nored Charles PO Box 8500 Lynchburg 37352 Owen Morgan 112 Hurt St Martin 38237 Roper Steve 540 Vine St Chattanooga 37403 Teel Alan 2035 N Parkway Dr Jackson 38305 Thornton Thom 2406 Vanderbilt Pl Nashville 37212

TEXAS (TX) SBTC

Crowell Lance PO Box 1988 Grapevine TX 76099
Wagoner Garrett PO Box 1988 Grapevine TX 76099
(The SBTC partners with SBTC churches to employ a church-based ministry approach to reach students.)

UTAH/IDAHO (UT/ID)

Grant Philip Boise State University 1716 S Camas Nampa ID 83686 Monroe Eula 1144 W Columbia Ln Provo UT 84604 Porter Mickey 1133 North Main Suite 204 Layton UT Smith Spencer 1144 W Columbia Ln Provo UT 84604 Swenson Bryant 4277 N Wagon Wheel Dr Cedar City UT 84720 Thompson Paul 204 Eastland Dr Twin Falls ID 843301

VIRGINIA (BGAV)

Almarode Daphne 711 S Main St Harrisonburg 22801 Buffkin Jeffrey Drawer JB Williamsburg 23187 Sherlin Conan Baptist Student Union UVAW Box 4513 1 College Ave Wise 24293 Cook Darrell 307 Washington St SW Blacksburg 24060

Jones Erin Because Christ Matters 1000 University Pl c/o Student Activities DSU 330 Newport News 23606

Elmore Nathan BCM @ VCU PO Box 843091 Richmond 23284-3091


Hansen Evan 1500 Jefferson Park Ave Charlottesville 22903 Mark Elizabeth 186 Deer Run Rd Danville 24540 Sims Carey 1514 College Ave Fredericksburg 22401 Baddorf Brett 1410 W 49th St Norfolk 23508 Mullins Jennifer 418 Tyler Ave Radford 24141 Wise Cheri Baptist Student Center 303 Griffin Blvd Farmville 23901

WEST VIRGINIA (WV)

Carbaugh Richard 446 4-H Lake Rd Daniels 25832 Howerton Kevin 145 Wyndale Dr Princeton 24740 LaRue Glenn 1105 10th Ave Huntington 25701

WYOMING (WY)

Bell Aaron 7015 N College Dr Cheyenne 82009 Martin David 1514 Custer Laramie WY 82070 Shane Rosty 955 N Sheridan Ave Sheridan 82801 Tharp Ed 2121 W 40th Casper 82604



HISTORICAL TABLE of the Southern Baptist Convention Since Its Organization

1845 Augusta, GA 293* William B, Johnson, SC Jasse Harwell, AL, Lames C Crane, VA Richarder, NA 162 Milliam B, Johnson, SC Jasse Harwell, AL, Lames C Crane, VA Richarder, NA 162 Milliam B, Johnson, SC Jasse Harwell, AL, Lames C Crane, NA Milliam Carey Crane, MS Milliam Carey	Date	Place of Meeting	Registration	President	Secretaries	Preacher
Relation of J. V. 162 William B. Obhoson, SC Johnson, American, American, American, American, American, SC Johnson, American, American, American, American, American, American, Sc Johnson, American, A	1845	Augusta, GA	293*	William B. Johnson, SC	Jesse Hartwell, AL; James C. Crane, VA	
Charleson, SC 103 William B, Lotheson, SG James C, Crane, W. William Cary Crane, MS Mushville, TN 124 R. B. C. Howell, VA James C, Crane, W. William Cary Crane, MS Mongonery, A. 235 R. B. C. Howell, VA William Cary Crane, MS Redunded Line, MD William Cary Crane, MS, James M, Walk, AL Redunder Julie, MD William Cary Crane, MS, George B Taylor, MD Augusta, GA 181 P. H. Mell, GA George B Taylor, MD Russilville, KY 244 P. H. Mell, GA George B Taylor, MD Russilville, KY 244 P. H. Mell, GA George B Taylor, MD Russilville, KY 244 P. H. Mell, GA George B Taylor, MD Memphis, TN 230 P. H. Mell, GA George B Taylor, WJ Baltimore, MD 327 P. H. Mell, GA A P. Abell, VA, A P. Crane, MD Baltimore, MD 327 P. H. Mell, GA A P. Abell, VA, A P. Crane, MD Baltimore, MD 330 P. H. Mell, GA A P. Abell, VA, A P. Crane, MD Baltimore, MD 340 P. H. Mell, GA A P. Abell, VA, A P. Crane, MD Ra	1846	Richmond, VA	162	William B. Johnson, SC	Jesse Hartwell, AL; James C. Crane, VA	Richard Fuller, MD
Masshvile, TM 124 R B. C. Howell, VA Hundel, VA <td>1849</td> <td>Charleston, SC</td> <td>103</td> <td>William B. Johnson, SC</td> <td>James C. Crane, VA; Basil Manly, Jr., AL</td> <td>W. B. Johnson, SC</td>	1849	Charleston, SC	103	William B. Johnson, SC	James C. Crane, VA; Basil Manly, Jr., AL	W. B. Johnson, SC
Baltimore, MD 154 R B C. Howell, VA H K Elyson, VA, William Cuey Crane, MS. Baltimore, MD 184 R B C. Howell, VA William Cuey Crane, MS. Jances M Waits, AI. Rehmond, NA 187 Rehard Fuller, MD William Cuey Crane, MS. George B. Taylor, MD Savannah, GA 181 P H Mell, GA George B. Taylor, MD Russelville, KY 234 P H Mell, GA George B. Taylor, MD Memphis, TN 226 P H Mell, GA George B. Taylor, MD Macon, GA 266 P H Mell, GA A P Abell, VA, A F Crane, MD St. Louis, MO 360 P H Mell, GA A P Abell, VA, A F Crane, MD St. Louis, MO 360 P H Mell, GA B C Calvin Williams, MD St. Louis, MO 360 P H Mell, GA B C Calvin Williams, MD St. Louis, MO 360 P H Mell, GA B C Calvin Williams, MD St. Louis, MO 360 P H Mell, GA B C Calvin Williams, MD St. Louis, MO 360 P H Mell, GA B C Calvin Williams, MD St. Louis, MO 360 P H Mell, GA B C Calvin Williams, MD	1851	Nashville, TN	124	R. B. C. Howell, VA	James C. Crane, VA; William Carey Crane, MS	J. B. Jeter, VA; J. L. Reynolds, SC
Montgomey, Al. 348 R. B. C. Howell, VA William Carey Crane, MS, Lanes M. Budin, M. Montgomey, Al. 184 R. B. C. Howell, VA William Carey Crane, MS, George B. Taylor, MD	1853	Baltimore, MD	154	R. B. C. Howell, VA	H. K. Ellyson, VA; William Carey Crane, MS	R. B. C. Howell, VA; S. Baker, KY
Louisville, KY 184 R. B. C. Howell, VA William Carey Crane, MS, Gorge B Taylor, MD	1855	Montgomery, AL	235	R. B. C. Howell, VA	William Carey Crane, MS; James M. Watts, AL	A. D. Sears, KY
Richard Fuller, MD William Carey Crane, MS, Googe B, Taylor, MD Richard Fuller, MD William Carey Crane, MS, Googe B, Taylor, MY, Silveans Landrum, GA Rescholls, KY 24 P, H. Mell, GA George B, Taylor, WA, Silveans, Landrum, GA Memphis, TN 250 P, H. Mell, GA A Cooge B, Taylor, WA, Silveans, Landrum, KY Mathor, M. 250 P, H. Mell, GA A P. Abell, VA, A F. Crane, MD Macon, GA 350 P, H. Mell, GA A P. Abell, VA, A F. Crane, MD St. Louis, MO 360 P, H. Mell, GA A P. Abell, VA, A F. Crane, MD St. Louis, MO 360 P, H. Mell, GA A P. Abell, VA, A F. Crane, MD St. Louis, MO 360 P, H. Mell, GA B. Calvin Williams, MD St. Louis, MO 360 P, H. Mell, GA B. Calvin Williams, MD Raleigh, NC 360 P, H. Mell, GA C. Calvin Williams, MD Raleigh, NC 360 Brane P, Boyce, KY C. E. M. Dobbs, KY, W. O. Tuggle, GA Charleston, SC 360 James P, Boyce, KY C. E. W. Dobbs, KY, W. E. Tanner, VA Reworlie, TX 360 P, H. Mell, GA C. E. W. Dobb	1857	Louisville, KY	184	R. B. C. Howell, VA	William Carey Crane, MS; George B. Taylor, MD	William Carey Crane, MS
Swannah, GA 177 Richard Buller, MD William Carey Crane, MS, George B Taylor, MS, Sylvamus Landarun, GA Russeliville, KY 24 P. H. Mell, GA George B Taylor, VA; W. Popr Yenman, KY Memphis, TN 250 P. H. Mell, GA A. P. Abell, VA; W. Popr Yenman, KY Baltimore, MD 377 P. H. Mell, GA A. P. Abell, VA; A. F. Crane, MD Ameon, GA 266 P. H. Mell, GA A. P. Abell, VA; A. F. Crane, MD Louisville, KY 399 P. H. Mell, GA A. P. Abell, VA; A. F. Crane, MD St. Louis, MO 360 P. H. Mell, GA A. P. Abell, VA; A. F. Crane, MD St. Louis, MO 360 P. H. Mell, GA B. Calvin Williams, MD Rabidition, A. 259 Jennes P. Boyce, KY G. R. MeCall, GA, W. O. Tuggle, GA Alberteson, TX 259 Jennes P. Boyce, KY G. R. World, W. O. Tuggle, GA Rehmond, VA 250 Jennes P. Boyce, KY G. C. Bulling, W. W. C. Tuggle, GA Rehmond, VA 253 Jennes P. Boyce, KY C. E. W. Dobbs, KY, W. E. Clasgory, MD Reidmond, XY 253 P. H. Mell, GA C. E. W. Dobbs, KY, W. E. Tanner, VA	1859	Richmond, VA	580	Richard Fuller, MD	William Carey Crane, MS; George B. Taylor, MD	Duncan R. Campbell, KY
Augusta, GA 181 P. H. Mell, GA George B. Taylor, W.; W. Pope Yearnan, GA Reachplis, FY 244 P. H. Mell, GA George B. Taylor, W.; W. Pope Yearnan, KY Memphis, TN 250 P. H. Mell, GA A. P. Abell, Va, A. F. Carne, MD Baltimore, MD 257 P. H. Mell, GA A. P. Abell, Va, A. F. Carne, MD Memon, GA 266 P. H. Mell, GA A. P. Abell, Va, A. F. Carne, MD St. Louisville, KY 399 P. H. Mell, GA A. Abell, Va, A. F. Carne, MD St. Louisville, KY 360 P. H. Mell, GA B. Calvin Williams, MD. Truman S. Summer, AL. Relation, NC 302 James P. Boyce, KY C. C. Button, KY, W. O. Tuggle, GA Jefferson, TX 289 James P. Boyce, KY C. C. Button, KW, W. O. Tuggle, GA Rehnanc, AN 302 James P. Boyce, KY C. C. Button, KW, W. O. Tuggle, GA Rehnanc, GA 313 James P. Boyce, KY C. E. W. Dobbs, KY, W. E. Tamer, VA Adatan, GA 313 James P. Boyce, KY C. E. W. Dobbs, KY, O. F. Gregory, RC Classing Burrows, GA 335 P. H. Mell, GA Laussing Burrows, GA; O. F. Gregory, MD<	1861	Savannah, GA	177	Richard Fuller, MD	William Carey Crane, MS; George B. Taylor, MD	William H. McIntosh, AL
Resselville, KY 244 P H Mell, GA A Cacege B Taylor, W.; W Pope Yeamann, KY Baltmore, MD Amenphis, TN 250 P H Mell, GA A P Evaller, W.; A F, Crane, MD Baltmore, MD 257 P H Mell, GA A P Abell, VA; A F, Crane, MD Louisville, KY 399 P H Mell, GA B P Abell, VA; A F, Crane, MD St. Louis, MO 360 P H Mell, GA E Calvin Williams, MD Truman S. Summer, AL Raleigh, NC 304 James P Boyce, SC A B Whatron, KY; E C. Williams, MD A B Whatron, KY; E C. Williams, MD Abbils, AL 222 James P Boyce, KY Q R. McCall, GA; W O. Tuggle, GA A B Whatron, KY; E C. Williams, MD New Orleans, LA 164 James P Boyce, KY C C. Bitting, Wi. E. Calvin Williams, MD New Orleans, LA 164 James P Boyce, KY C C. E. Williams, MD New Orleans, LA 313 James P Boyce, KY C C. E. W. Dobbs, KY; W. E. Tanner, VA Alatant, GA 313 James P Boyce, KY C E. W. Dobbs, KY; W. E. Tanner, VA Columbus, MS 320 P H Mell, GA C E. W. Dobbs, KY; W. E. Tanner, VA Alatant, GA <	1863	Augusta, GA	181	P. H. Mell, GA	George B. Taylor, VA; Sylvanus Landrum, GA	J. L. Burrows, VA
Memphis, TN 250 P. H. Mell, GA A. Fuller Crane, MD. A. P. Abell, VA, A. F. Crane, MD. Macon, GA A. P. Habell, VA, A. P. Crane, MD. A. P. Abell, VA, A. P. Crane, MD. Macon, GA Baltimore, MD 366 P. H. Mell, GA A. P. Abell, VA, A. P. Crane, MD St. Louis, MO 366 P. H. Mell, GA E. Calvin Williams, MD. Truman S. Summer, AL. Balesgh, NC Raleigh, NC 304 James P. Boyce, SC E. Calvin Williams, MD. Truman S. Summer, AL. Balesgon, NC Jefferson, SC 302 James P. Boyce, KY G. R. McCall, GA Charleston, SC 302 James P. Boyce, KY G. R. McCall, GA Rehmond, VA 289 James P. Boyce, KY G. C. Bitting, VA; E. Calmin, VA New Orleans, LA 164 James P. Boyce, KY C. C. Bitting, VA; E. Tanner, VA New Orleans, LA 313 James P. Boyce, KY C. E. W. Dobbs, KY; W. E. Tanner, VA Alanta, GA 313 James P. Boyce, KY C. E. W. Dobbs, KY; W. E. Tanner, VA Alanta, GA 313 James P. Boyce, KY C. E. W. Dobbs, KY; W. E. Tanner, VA Celumbus, MS 270 P. H. Mell, GA C. E. W. Dobbs, KY; W. E. Tanner, VA	1866	Russellville, KY	244	P. H. Mell, GA	George B. Taylor, VA; W. Pope Yeamann, KY	Richard Fuller, MD
Baltimore, MD 337 P. H. Mell, GA A. P. Abell, VA, A. F. Crane, MD Louisville, KY 366 P. H. Mell, GA A. P. Abell, VA, A. F. Crane, MD St. Louis, MO 360 P. H. Mell, GA J. Russell Hawkins, KY; E. C. Williams, MD St. Louis, MO 360 P. H. Mell, GA J. Russell Hawkins, KY; E. C. Williams, MD Rabigh, NC 239 James P. Boyce, KY G. E. Cadvin Williams, MD Jefferson, TX 222 James P. Boyce, KY G. R. McCall, GA Charleston, SC 330 James P. Boyce, KY W. O. Tuggle, GA Charleston, SC 289 James P. Boyce, KY C. C. Bitting, W.; E. Calvin Williams, MD Now Orleans, LA 164 James P. Boyce, KY C. C. Bitting, W.; E. Calvin Williams, MD Now Orleans, LA 331 James P. Boyce, KY C. C. Bitting, W.; E. Calvin Williams, MD Now Orleans, LA 333 James P. Boyce, KY C. E. W. Dobbs, KY; W. E. Tanner, VA Columbus, MS 230 P. H. Mell, GA C. E. W. Dobbs, KY; W. E. Tanner, VA Columbus, MS 235 P. H. Mell, GA Lansing Burrows, GA; O. E. Gregory, ND	1867	Memphis, TN	250	P. H. Mell, GA	A. Fuller Crane, MD; A. P. Abell, VA	W. T. Brantley, MD
Macon, GA 266 P. H. Mell, GA A. P. Abell, VA; A. F. Crane, MD Louis, MO 399 P. H. Mell, GA J. Russell Hawkins, KY; E. C. Williams, MD St. Louis, MO 360 P. H. Mell, GA E. Calvin Williams, MD Releigh, NC 304 James P. Boyce, SC E. Calvin Williams, MD Mobile, AL 259 James P. Boyce, KY G. R. McCall, GA Jefferson, TX 302 James P. Boyce, KY W. O. Tuggle, GA Jefferson, TX 289 James P. Boyce, KY W. O. Tuggle, GA Rehmond, VA 289 James P. Boyce, KY C. E. Bitting, KY, E. Calvin Williams, MD Noshville, TN 253 James P. Boyce, KY C. E. W. Dobbs, KY, W. E. Tamer, VA Aduanis, GA 313 James P. Boyce, KY C. E. W. Dobbs, KY, W. E. Tamer, VA Lexington, KY 360 P. H. Mell, GA C. E. W. Dobbs, KY, Lansing Burrows, KY Lexington, KY 353 P. H. Mell, GA Lansing Burrows, GA; O. F. Gregory, MD Aluguati, CA 528 P. H. Mell, GA Lansing Burrows, GA; O. F. Gregory, MD Aluguati, CA 528 <	1868	Baltimore, MD	327	P. H. Mell, GA	A. P. Abell, VA; A. F. Crane, MD	T. E. Skinner, TN
Louisville, KY 399 P. H. Mell, GA J. Russell Hawkins, KY, E. C. Williams, MD St. Louis, MO 360 P. H. Mell, GA E. Cakini Williams, MD; Thuman S. Sumner, AL. Rabeigh, NC 259 James P. Boyce, SC M. B. Wharton, KY, W. O. Tuggle, GA Jefferson, TX 222 James P. Boyce, KY G. R. McCall, GA, W. O. Tuggle, GA Charleston, SC 302 James P. Boyce, KY C. C. Bitting, VA; E. Calvin Williams, MD New Orleans, LA 164 James P. Boyce, KY C. C. Bitting, VA; E. Calvin Williams, MD New Orleans, LA 164 James P. Boyce, KY C. E. W. Dobbs, KY; W. E. Tamer, VA Alaman, GA 313 James P. Boyce, KY C. E. W. Dobbs, KY; W. E. Tamer, VA Lexington, KY 360 P. H. Mell, GA C. E. W. Dobbs, KY; W. E. Tamer, VA Columbus, MS 270 P. H. Mell, GA C. E. W. Dobbs, KY; O. E. Gregory, NC Greenville, SC 335 P. H. Mell, GA Lansing Burrows, GY; O. F. Gregory, MD Augusta, GA 528 P. H. Mell, GA Lansing Burrows, GY; O. F. Gregory, MD Augusta, GA 528 P. H. Mell, GA Lansing Bu	1869	Macon, GA	266	P. H. Mell, GA	A. P. Abell, VA; A. F. Crane, MD	E. T. Winkler, SC
St. Louis, MO 360 P. H. Mell, GA E. Calvin Williams, MD; Truman S. Sunner, AL Bediegh, NC E. Calvin Williams, MD; Truman S. Sunner, AL Bediegh, NC Rableigh, NC 394 James P. Boyce, SC M. B. Whatton, KY; W. O; Tuggle, GA Charleston, TX 222 James P. Boyce, KY W. O; Tuggle, GA Charleston, SC 392 James P. Boyce, KY W. O; Tuggle, GA New Orleans, LA 164 James P. Boyce, KY C. C. Bitting, W. E. Calvin Williams, MD New Orleans, LA 164 James P. Boyce, KY C. C. Bitting, W. E. Calvin Williams, MD New Orleans, LA 164 James P. Boyce, KY C. C. Bitting, W. E. Calvin Williams, MD New Orleans, LA 184 James P. Boyce, KY C. E. W. Dobbs, KY, W. E. Tanner, VA Alames P. Boyce, KY C. E. W. Dobbs, KY, W. E. Tanner, VA Alames P. Boyce, KY C. E. W. Dobbs, KY, W. E. Tanner, VA Columbus, MS 270 P. H. Mell, GA C. E. W. Dobbs, KY, W. E. Tanner, VA Alexingon, KY 612 P. H. Mell, GA C. E. W. Dobbs, KY, W. E. Cargory, NC Baltimore, MD 637 P. H. Mell, GA Lansing Burrows, KY, O. F. Gregory, NC	1870	Louisville, KY	399	P. H. Mell, GA	J. Russell Hawkins, KY; E. C. Williams, MD	J. L. Burrows, VA
Raleigh, NC 304 James P. Boyce, SC E. Calvin Williams, MD; Truman S. Sumner, AL Mobile, AL 259 James P. Boyce, SC G. M. B. Whatron, KY, W. O. Tuggle, GA Jefferson, TX 222 James P. Boyce, KY G. C. Bitting, W. O. Tuggle, GA Richmond, VA 289 James P. Boyce, KY C. C. Bitting, VA; E. Calvin Williams, MD New Orleans, LA 164 James P. Boyce, KY C. C. Bitting, VA; E. Calvin Williams, MD New Orleans, LA 133 James P. Boyce, KY C. E. W. Dobbs, KY; W. E. Tanner, VA Lexington, KY 313 James P. Boyce, KY C. E. W. Dobbs, KY; W. E. Tanner, VA Lexington, KY 360 P. H. Mell, GA C. E. W. Dobbs, KY; W. E. Tanner, VA Greenville, SC 335 P. H. Mell, GA C. E. W. Dobbs, KY; U. E. Gregory, NC Augusta, GA 528 P. H. Mell, GA Lansing Burrows, KY; O. F. Gregory, ND Augusta, GA 528 P. H. Mell, GA Lansing Burrows, GA; O. F. Gregory, MD Richmond, VA 835 James P. Boyce, KY Lansing Burrows, GA; O. F. Gregory, MD Richmond, VA 835 Jonathan Haralson, AL L	1871	St. Louis, MO	360	P. H. Mell, GA	E. Calvin Williams, MD; Truman S. Sumner, AL	William Williams, SC
Mobile, AL 259 James P. Boyce, SC M. B. Wharton, KY; W. O. Tuggle, GA Jefferson, TX 222 James P. Boyce, KY G. R. McCall, GA, W. O. Tuggle, GA Charleston, SC 302 James P. Boyce, KY W. O. Tuggle, GA, G. R. McCall, GA New Orleans, LA 164 James P. Boyce, KY C. C. Bitting, VA; E. Calvin Williams, MD New Orleans, LA 133 James P. Boyce, KY C. E. W. Dobbs, KY; W. E. Tanner, VA Atlanta, GA 313 James P. Boyce, KY C. E. W. Dobbs, KY; W. E. Tanner, VA Columbus, MS 270 P. H. Mell, GA C. E. W. Dobbs, KY; W. E. Tanner, VA Creenville, SC 335 P. H. Mell, GA C. E. W. Dobbs, KY; W. E. Tanner, VA Augusta, GA 528 P. H. Mell, GA Lansing Burrows, KY; O. F. Gregory, NC Augusta, GA 528 P. H. Mell, GA Lansing Burrows, KY; O. F. Gregory, MD Richmond, VA 835 James P. Boyce, KY Lansing Burrows, GA; O. F. Gregory, MD Richmond, VA 835 James P. Boyce, KY Lansing Burrows, GA; O. F. Gregory, MD Ronthan Haralson, AL Lansing Burrows, GA; O. F. Gregory, MD	1872	Raleigh, NC	304	James P. Boyce, SC	E. Calvin Williams, MD; Truman S. Sumner, AL	J. W. M. Williams, MD
Lefferson, TX 222 James P. Boyce, KY G. R. McCall, GA; W. O. Tuggle, GA Charleston, SC 302 James P. Boyce, KY W. O. Tuggle, GA, G. R. McCall, GA Richmond, VA 289 James P. Boyce, KY C. C. Bitting, VA; E. Calvin Williams, MD New Orleans, LA 164 James P. Boyce, KY C. C. Bitting, VA; E. Calvin Williams, MD New Orleans, LA 313 James P. Boyce, KY C. E. W. Dobbs, KY; W. E. Tanner, VA Atlanta, GA 313 James P. Boyce, KY C. E. W. Dobbs, KY; W. E. Tanner, VA Lexington, KY 360 P. H. Mell, GA C. E. W. Dobbs, KY; O. E. Gregory, SC Columbus, MS 373 P. H. Mell, GA Lansing Burrows, KY; O. E. Gregory, NC Battimore, MD 637 P. H. Mell, GA Lansing Burrows, KY; O. E. Gregory, NC Augusta, GA 528 P. H. Mell, GA Lansing Burrows, GA; O. E. Gregory, MD Richmond, VA 883 P. H. Mell, GA Lansing Burrows, GA; O. E. Gregory, MD Rethmond, VA 885 James P. Boyce, KY Lansing Burrows, GA; O. E. Gregory, MD Rott Worth, TX 801 Jonathan Haralson, AL Lansi	1873	Mobile, AL	259	James P. Boyce, SC	M. B. Wharton, KY; W. O. Tuggle, GA	T. G. Jones, TN
Charleston, SC 302 James P. Boyce, KY W. O. Tuggle, GA; G. R. McCall, GA Richmond, VA 289 James P. Boyce, KY C. C. Bitting, VA; E. Calvun Williams, MD New Orleans, LA 164 James P. Boyce, KY C. E. W. Dobbs, KY; W. E. Tanner, VA Atlanta, GA 313 James P. Boyce, KY C. E. W. Dobbs, KY; W. E. Tanner, VA Lexington, KY 360 P. H. Mell, GA C. E. W. Dobbs, KY; W. E. Tanner, VA Columbus, MS 270 P. H. Mell, GA C. E. W. Dobbs, KY; L. Brainer, Barner, VA Greenville, SC 335 P. H. Mell, GA C. E. W. Dobbs, KY; L. Brainer, Barner, VA Waco, TX Gregory, RC C. E. W. Dobbs, KY; L. Brainer, Barner, VA Augusta, GA P. H. Mell, GA Lansing Burrows, KY; O. F. Gregory, NC Augusta, GA P. H. Mell, GA Lansing Burrows, GA; O. F. Gregory, MD Lousiville, KY 689 P. H. Mell, GA Lansing Burrows, GA; O. F. Gregory, MD Richmond, VA 835 James P. Boyce, KY Lansing Burrows, GA; O. F. Gregory, MD Memphis, TN 706 Jonathan Haralson, AL Lansing Burrows, GA; O. F. Gregory, MD A	1874	Jefferson, TX	222	James P. Boyce, KY	G. R. McCall, GA; W. O. Tuggle, GA	E. G. Taylor, LA
Richmond, VA 289 James P. Boyce, KY C. C. Bitting, VA; E. Calvin Williams, MD New Orleans, LA 164 James P. Boyce, KY O. F. Gregoy, A.; W. E. Tamer, VA Nashville, TN 233 James P. Boyce, KY C. E. W. Dobbs, KY; W. E. Tamer, VA Lexington, KY 313 James P. Boyce, KY C. E. W. Dobbs, KY; W. E. Tamer, VA Lexington, KY 360 P. H. Mell, GA C. E. W. Dobbs, KY; O. F. Gregory, SC Columbus, MS 270 P. H. Mell, GA C. E. W. Dobbs, KY; Lasning Burrows, KY Greenville, SC 335 P. H. Mell, GA Lansing Burrows, KY Augusta, GA 528 P. H. Mell, GA Lansing Burrows, KY; O. F. Gregory, NC Augusta, GA 528 P. H. Mell, GA Lansing Burrows, KY; O. F. Gregory, MD Lousville, KY 689 P. H. Mell, GA Lansing Burrows, GA; O. F. Gregory, MD Richmond, KY 835 James P. Boyce, KY Lansing Burrows, GA; O. F. Gregory, MD Richmond, KY 835 Jonathan Haralson, AL Lansing Burrows, GA; O. F. Gregory, MD Aliama, GA 915 Jonathan Haralson, AL Lansing Burrows, GA; O. F. Grego	1875	Charleston, SC	302	James P. Boyce, KY	W. O. Tuggle, GA; G. R. McCall, GA	T. H. Pritchard, NC
New Orleans, LA 164 James P. Boyce, KY O. F. Gregory, AI.; W. E. Tanner, VA Autanta, GA 313 James P. Boyce, KY C. E. W. Dobbs, KY; W. E. Tanner, VA Atlanta, GA 313 James P. Boyce, KY C. E. W. Dobbs, KY; W. E. Tanner, VA Lexington, KY 360 P. H. Mell, GA C. E. W. Dobbs, KY; O. F. Gregory, SC Columbus, MS 370 P. H. Mell, GA C. E. W. Dobbs, KY; O. F. Gregory, SC Greenville, SC 335 P. H. Mell, GA Lansing Burrows, KY; O. F. Gregory, NC Baltimore, MD 637 P. H. Mell, GA Lansing Burrows, GA; O. F. Gregory, NC Augusta, GA 528 P. H. Mell, GA Lansing Burrows, GA; O. F. Gregory, MD Richmond, VA 835 James P. Boyce, KY Lansing Burrows, GA; O. F. Gregory, MD Rowthpits, TN 706 Jonathan Haralson, AL Lansing Burrows, GA; O. F. Gregory, MD Atlanta, GA 915 Jonathan Haralson, AL Lansing Burrows, GA; O. F. Gregory, MD Atlanta, GA 978 Jonathan Haralson, AL Lansing Burrows, GA; O. F. Gregory, MD Allanta, GA 978 Jonathan Haralson, AL Lansin	1876	Richmond, VA	289	James P. Boyce, KY	C. C. Bitting, VA; E. Calvin Williams, MD	George C. Lorimer, MA
Nashville, TN 253 James P. Boyce, KY C. E. W. Dobbs, KY; W. E. Tanner, VA Lexington, KY 360 P. H. Mell, GA C. E. W. Dobbs, KY; W. E. Tanner, VA Lexington, KY 360 P. H. Mell, GA C. E. W. Dobbs, KY; O. F. Gregory, SC Columbus, MS 270 P. H. Mell, GA C. E. W. Dobbs, KY; O. F. Gregory, NC Greenville, SC 335 P. H. Mell, GA Lansing Burrows, KY P. Gregory, NC Baltimore, MD 637 P. H. Mell, GA Lansing Burrows, GA; O. F. Gregory, NC Augusta, GA 528 P. H. Mell, GA Lansing Burrows, GA; O. F. Gregory, NC Louisville, KY 689 P. H. Mell, GA Lansing Burrows, GA; O. F. Gregory, MD Richmond, VA 835 James P. Boyce, KY Lansing Burrows, GA; O. F. Gregory, MD Memphis, TN 706 Jonathan Haralson, AL Lansing Burrows, GA; O. F. Gregory, MD Allamingham, AL 915 Jonathan Haralson, AL Lansing Burrows, GA; O. F. Gregory, MD Allamingham, AL 978 Jonathan Haralson, AL Lansing Burrows, GA; O. F. Gregory, MD Dalas, TX 772 Jonathan Haralson, AL	1877	New Orleans, LA	164	James P. Boyce, KY	O. F. Gregory, AL; W. E. Tanner, VA	Henry McDonald, KY
Adanta, GA 313 James P Boyce, KY C. E. W. Dobbs, KY; W. E. Tanner, VA Lexington, KY 360 P. H. Mell, GA C. E. W. Dobbs, KY; W. E. Tanner, VA Columbus, MS 270 P. H. Mell, GA C. E. W. Dobbs, KY; Lo. F. Gregory, SC Greenville, SC 335 P. H. Mell, GA Lansing Burrows, KY; O. F. Gregory, NC Baltimore, MD 637 P. H. Mell, GA Lansing Burrows, KY; O. F. Gregory, NC Augusta, GA 528 P. H. Mell, GA Lansing Burrows, GA; O. F. Gregory, NC Lousville, KY 689 P. H. Mell, GA Lansing Burrows, GA; O. F. Gregory, MD Richmond, VA 835 James P. Boyce, KY Lansing Burrows, GA; O. F. Gregory, MD Richmond, VA 835 James P. Boyce, KY Lansing Burrows, GA; O. F. Gregory, MD Fort Worth, TX 801 Jonathan Haralson, AL Lansing Burrows, GA; O. F. Gregory, MD Atlanta, GA 978 Jonathan Haralson, AL Lansing Burrows, GA; O. F. Gregory, MD Ashville, TN 818 Jonathan Haralson, AL Lansing Burrows, GA; O. F. Gregory, MD Dalas, TX 772 Jonathan Haralson, AL Lansing B	1878	Nashville, TN	253	James P. Boyce, KY	C. E. W. Dobbs, KY; W. E. Tanner, VA	B. H. Carroll, TX
Lexington, KY 360 P. H.Mell, GA C. E. W. Dobbs, KY; Lansing Barrows, KY Columbus, MS 270 P. H.Mell, GA C. E. W. Dobbs, KY; Lansing Barrows, KY Greenville, SC 335 P. H.Mell, GA Lansing Burrows, KY Waco, TX 612 P. H.Mell, GA Lansing Burrows, KY Baltimore, MD 637 P. H.Mell, GA Lansing Burrows, KY Augusta, GA 528 P. H.Mell, GA Lansing Burrows, GA; O. F. Gregory, NC Louisville, KY 689 P. H.Mell, GA Lansing Burrows, GA; O. F. Gregory, MD Richmond, VA 835 James P. B. Dayce, KY Lansing Burrows, GA; O. F. Gregory, MD Romthpis, TN 706 Jonathan Haralson, AL Lansing Burrows, GA; O. F. Gregory, MD Aliama, A 10 Jonathan Haralson, AL Lansing Burrows, GA; O. F. Gregory, MD Aliama, GA 978 Jonathan Haralson, AL Lansing Burrows, GA; O. F. Gregory, MD Aliama, GA 978 Jonathan Haralson, AL Lansing Burrows, GA; O. F. Gregory, MD Aliama, GA 978 Jonathan Haralson, AL Lansing Burrows, GA; O. F. Gregory, MD <t< td=""><td>1879</td><td>Atlanta, GA</td><td>313</td><td>James P. Boyce, KY</td><td>C. E. W. Dobbs, KY; W. E. Tanner, VA</td><td>J. C. Furman, SC</td></t<>	1879	Atlanta, GA	313	James P. Boyce, KY	C. E. W. Dobbs, KY; W. E. Tanner, VA	J. C. Furman, SC
Columbus, MS 270 P. H. Mell, GA C. E. W. Dobbs, KY; Lansing Burrows, KY Greenville, SC 335 P. H. Mell, GA Lansing Burrows, KY Lansing Burrows, KY Waeo, TX 612 P. H. Mell, GA Lansing Burrows, KY D. Gregory, NC Augusta, GA 528 P. H. Mell, GA Lansing Burrows, GA; O. F. Gregory, NC Augusta, GA 528 P. H. Mell, GA Lansing Burrows, GA; O. F. Gregory, LA Louisville, KY 689 P. H. Mell, GA Lansing Burrows, GA; O. F. Gregory, MD Richmond, VA 835 Jannes P. Boyce, KY Lansing Burrows, GA; O. F. Gregory, MD Memphis, TN 706 Jonathan Haralson, AL Lansing Burrows, GA; O. F. Gregory, MD Alianta, GA 915 Jonathan Haralson, AL Lansing Burrows, GA; O. F. Gregory, MD Alianta, GA 978 Jonathan Haralson, AL Lansing Burrows, GA; O. F. Gregory, MD Dalas, TX 772 Jonathan Haralson, AL Lansing Burrows, GA; O. F. Gregory, MD	1880	Lexington, KY	360	P. H. Mell, GA	C. E. W. Dobbs, KY; O. F. Gregory, SC	P. H. Mell, GA
Greenville, SC 335 P. H. Mell, GA Lansing Burrows, KY; O. F. Gregory, NC Waco, TX 612 P. H. Mell, GA Lansing Burrows, KY; O. F. Gregory, NC Baltimore, MD 637 P. H. Mell, GA Lansing Burrows, GA; O. F. Gregory, NC Augusta, GA 528 P. H. Mell, GA Lansing Burrows, GA; O. F. Gregory, LA Montgomery, AL 488 P. H. Mell, GA Lansing Burrows, GA; O. F. Gregory, MD Louisville, KY 689 P. H. Mell, GA Lansing Burrows, GA; O. F. Gregory, MD Richmond, VA 835 James P. Boyce, KY Lansing Burrows, GA; O. F. Gregory, MD Fort Worth, TX 801 Jonathan Haralson, AL Lansing Burrows, GA; O. F. Gregory, MD Birmingham, AL 915 Jonathan Haralson, AL Lansing Burrows, GA; O. F. Gregory, MD Atlanta, GA 978 Jonathan Haralson, AL Lansing Burrows, GA; O. F. Gregory, MD Nashville, TN 772 Jonathan Haralson, AL Lansing Burrows, GA; O. F. Gregory, MD Dallas, TX 772 Jonathan Haralson, AL Lansing Burrows, GA; O. F. Gregory, MD	1881	Columbus, MS	270	P. H. Mell, GA	C. E. W. Dobbs, KY; Lansing Burrows, KY	Sylvanus Landrum, GA
Waco, TX 612 P. H.Mell, GA Lansing Burrows, KY, O. F. Gregory, NC Augusta, GA 528 P. H.Mell, GA Lansing Burrows, GA, O. F. Gregory, LA Lousville, KY 689 P. H.Mell, GA Lansing Burrows, GA, O. F. Gregory, MD Richmond, A 835 James P. Boyce, KY Lansing Burrows, GA, O. F. Gregory, MD Romphis, TN 706 Jonathan Haralson, AL Lansing Burrows, GA, O. F. Gregory, MD Birmingham, AL 915 Jonathan Haralson, AL Lansing Burrows, GA, O. F. Gregory, MD Atlanta, GA 978 Jonathan Haralson, AL Lansing Burrows, GA, O. F. Gregory, MD Atlanta, GA 978 Jonathan Haralson, AL Lansing Burrows, GA, O. F. Gregory, MD Atlanta, GA 978 Jonathan Haralson, AL Lansing Burrows, GA, O. F. Gregory, MD Dalas, TX 772 Jonathan Haralson, AL Lansing Burrows, GA, O. F. Gregory, MD Dalas, TX 772 Jonathan Haralson, AL Lansing Burrows, GA, O. F. Gregory, MD	1882	Greenville, SC	335	P. H. Mell, GA	Lansing Burrows, KY; O. F. Gregory, NC	T. T. Eaton, KY
Baltimore, MD 637 P. H. Mell, GA Lansing Burrows, GA; O. F. Gregory, NC Augusta, GA 528 P. H. Mell, GA Lansing Burrows, GA; O. F. Gregory, LA Lousivelle, KY 689 P. H. Mell, GA Lansing Burrows, GA; O. F. Gregory, MD Gremond, VA 835 James P. Boyce, KY Lansing Burrows, GA; O. F. Gregory, MD Lansing Burrows, GA; O. F. Gregory, MD Lansing Burrows, GA; O. F. Gregory, MD For Worth, TX 801 Jonathan Haralson, AL Lansing Burrows, GA; O. F. Gregory, MD Birminghan, AL 915 Jonathan Haralson, AL Lansing Burrows, GA; O. F. Gregory, MD Atlanta, GA 978 Jonathan Haralson, AL Lansing Burrows, GA; O. F. Gregory, MD Atlanta, GA 978 Jonathan Haralson, AL Lansing Burrows, GA; O. F. Gregory, MD Jakhvile, TN 818 Jonathan Haralson, AL Lansing Burrows, GA; O. F. Gregory, MD Dallas, TX 772 Jonathan Haralson, AL Lansing Burrows, GA; O. F. Gregory, MD Lansing Burrows, GA; O. F. Gregory, MD Dallas, TX 772 Jonathan Haralson, AL Lansing Burrows, GA; O. F. Gregory, MD Lansing Burrows, GA; O. F. Gregory, MD Dallas, TX 772 Jonathan Haralson, AL Lansing Burrows, GA; O. F. Gregory, MD	1883	Waco, TX	612	P. H. Mell, GA	Lansing Burrows, KY; O. F. Gregory, NC	John A. Broadus, KY
Augusta, GA 528 P. H. Mell, GA Lansing Burrows, GA; O. F. Gregory, LA Montgomery, AL 488 P. H. Mell, GA Lansing Burrows, GA; O. F. Gregory, MD Louisville, KY 689 P. H. Mell, GA Lansing Burrows, GA; O. F. Gregory, MD Grethmond, VA 835 James P. Boyce, KY Lansing Burrows, GA; O. F. Gregory, MD Jonathan Haralson, AL Lansing Burrows, GA; O. F. Gregory, MD Jonathan Haralson, AL Lansing Burrows, GA; O. F. Gregory, MD Atlanta, GA Jonathan Haralson, AL Lansing Burrows, GA; O. F. Gregory, MD Atlanta, GA Jonathan Haralson, AL Lansing Burrows, GA; O. F. Gregory, MD Jonathan Haralson, AL Lansing Burrows, GA; O. F. Gregory, MD Jonathan Haralson, AL Lansing Burrows, GA; O. F. Gregory, MD Jonathan Haralson, AL Lansing Burrows, GA; O. F. Gregory, MD Jalas, TX 772 Jonathan Haralson, AL Lansing Burrows, GA; O. F. Gregory, MD Lansing Burrows, GA; O. F. Gregory, MD Jalas, TX 772 Jonathan Haralson, AL Lansing Burrows, GA; O. F. Gregory, MD Lansing Burrows, GA; O	1884	Baltimore, MD	637	P. H. Mell, GA	Lansing Burrows, GA; O. F. Gregory, NC	Lansing Burrows, GA
Montgomery, AL 488 P. H. Mell, GA Lansing Burrows, GA; O. F. Gregory, MD Richmond, VA 835 James P. Boyee, KY Lansing Burrows, GA; O. F. Gregory, MD James P. Boyee, KY Lansing Burrows, GA; O. F. Gregory, MD Jonathan Haralson, AL Lansing Burrows, GA; O. F. Gregory, MD Jonathan Haralson, AL Lansing Burrows, GA; O. F. Gregory, MD Jonathan Haralson, AL Lansing Burrows, GA; O. F. Gregory, MD Aldanta, GA 100 and han Haralson, AL Lansing Burrows, GA; O. F. Gregory, MD Aldanta, GA 100 and han Haralson, AL Lansing Burrows, GA; O. F. Gregory, MD Jonathan Haralson, AL Lansing Burrows, GA; O. F. Gregory, MD Jonathan Haralson, AL Lansing Burrows, GA; O. F. Gregory, MD Jonathan Haralson, AL Lansing Burrows, GA; O. F. Gregory, MD Lansing Burrows, GA; O. F. Gregory, MD Jonathan Haralson, AL Lansing Burrows, GA; O. F. Gregory, MD Jo	1885	Augusta, GA	528	P. H. Mell, GA	Lansing Burrows, GA; O. F. Gregory, LA	J. L. M. Curry, VA; J. L. Burrows
Louisville, KY 689 P. H. Mell, GA Lansing Burrows, GA; O. F. Gregory, MD Richmond, VA 835 James P. Boyce, KY Lansing Burrows, GA; O. F. Gregory, MD Fort Work, TX 801 Jonathan Haralson, AL Lansing Burrows, GA; O. F. Gregory, MD Birmingham, AL 915 Jonathan Haralson, AL Lansing Burrows, GA; O. F. Gregory, MD Atlanta, GA 978 Jonathan Haralson, AL Lansing Burrows, GA; O. F. Gregory, MD Lansing Burrows, GA; O. F. Gregory, MD Atlanta, GA 978 Jonathan Haralson, AL Lansing Burrows, GA; O. F. Gregory, MD	1886	Montgomery, AL	488	P. H. Mell, GA	Lansing Burrows, GA; O. F. Gregory, MD	J. B. Hawthorne, GA
Richmond, VA 835 James P. Boyce, KY Lansing Burrows, GA; O. F. Gregory, MD Memphis, TN 706 Jonathan Haralson, AL Lansing Burrows, GA; O. F. Gregory, MD Fort Worth, TX 801 Jonathan Haralson, AL Lansing Burrows, GA; O. F. Gregory, MD Atlanta, GA 978 Jonathan Haralson, AL Lansing Burrows, GA; O. F. Gregory, MD Nashville, TN 818 Jonathan Haralson, AL Lansing Burrows, GA; O. F. Gregory, MD Dallas, TX 772 Jonathan Haralson, AL Lansing Burrows, GA; O. F. Gregory, MD	1887	Louisville, KY	689	P. H. Mell, GA	Lansing Burrows, GA; O. F. Gregory, MD	George Cooper, VA
Memphis, TN 706 Jonathan Haralson, AL Lansing Burrows, GA; O. F. Gregory, MD Fort Worth, TX 801 Jonathan Haralson, AL Lansing Burrows, GA; O. F. Gregory, MD Allanta, GA 1978 Jonathan Haralson, AL Lansing Burrows, GA; O. F. Gregory, MD Allanta, GA 1978 Jonathan Haralson, AL Lansing Burrows, GA; O. F. Gregory, MD Nashville, TN 818 Jonathan Haralson, AL Lansing Burrows, GA; O. F. Gregory, MD Dallas, TX 772 Jonathan Haralson, AL Lansing Burrows, GA; O. F. Gregory, MD Lansing Burrows, G	1888	Richmond, VA	835	James P. Boyce, KY	Lansing Burrows, GA, O. F. Gregory, MD	Francis M. Ellis, MD
Fort Worth, TX 801 Jonathan Haralson, AL Lansing Burrows, GA; O. F. Gregory, MD Birminghan, AL 915 Jonathan Haralson, AL Lansing Burrows, GA; O. F. Gregory, MD Atlanta, GA 978 Jonathan Haralson, AL Lansing Burrows, GA; O. F. Gregory, MD Nashville, TN 818 Jonathan Haralson, AL Lansing Burrows, GA; O. F. Gregory, MD Dallas, TX 772 Jonathan Haralson, AL Lansing Burrows, GA; O. F. Gregory, MD Lansing Burrows, GA; O. F. Gregory, MD Dallas, TX 772 Jonathan Haralson, AL Lansing Burrows, GA; O. F. Gregory, MD	1889	Memphis, TN	902	Jonathan Haralson, AL	Lansing Burrows, GA; O. F. Gregory, MD	J. P. Greene, MO
Birmingham, AL 915 Jonathan Haralson, AL Lansing Burrows, GA; O. F. Gregory, MD Atlanta, GA 978 Jonathan Haralson, AL Lansing Burrows, GA; O. F. Gregory, MD Nashville, TN 818 Jonathan Haralson, AL Lansing Burrows, GA; O. F. Gregory, MD Dallas, TX 772 Jonathan Haralson, AL Lansing Burrows, GA; O. F. Gregory, MD	1890	Fort Worth, TX	801	Jonathan Haralson, AL	Lansing Burrows, GA; O. F. Gregory, MD	J. W. Carter, NC
Atlanta, GA 978 Jonathan Haralson, AL Lansing Burrows, GA; O. F. Gregory, MD Nashville, TN 818 Jonathan Haralson, AL Lansing Burrows, GA; O. F. Gregory, MD Dallas, TX 772 Jonathan Haralson, AL Lansing Burrows, GA; O. F. Gregory, MD	1891	Birmingham, AL	915	Jonathan Haralson, AL	Lansing Burrows, GA; O. F. Gregory, MD	Carter H. Jones, TN
Nashville, TN 818 Jonathan Haralson, AL Lansing Burrows, GA; O. F. Gregory, MD Dallas, TX 772 Jonathan Haralson, AL Lansing Burrows, GA; O. F. Gregory, MD	1892	Atlanta, GA	826	Jonathan Haralson, AL	Lansing Burrows, GA; O. F. Gregory, MD	J. B. Gambrell, MS
Dallas, TX 772 Jonathan Haralson, AL Lansing Burrows, GA; O. F. Gregory, MD	1893	Nashville, TN	818	Jonathan Haralson, AL	Lansing Burrows, GA, O. F. Gregory, MD	W. E. Hatcher, VA
	1894	Dallas, TX	772	Jonathan Haralson. AL	Lansing Burrows, GA: O. F. Gregory, MD	F. H. Kerfoot, KY

*See History of Baptist Convention, page 29, footnote 35.

HISTORICAL TABLE - Continued

Preacher	Geo. B. Eager, AL; W.H. Whitsitt, K.Y. Chas. A. Stakeby, D.C. R. A. Venable, M.S. B. L. Whitman, D.C. Geo. W. Truett, T.X. J. J. Taylor, V.A. E. Y. McConnell, G.A. W. H. L. Smith, V.A. A. J. Williamson, M.O. W. W. Landram, G.A. W. H. Erlix, K.Y. W. R. L. Smith, V.A. A. J. Dickinson, A.L. Henry, W. Battle, N.C. Edwin C. Dargan, G.A. E. L. Pickard, G.A. C. S. Gardner, K.Y. Z. T. Cody, S.C. T. W. O'Kelley, N.C. Geo. W. McDaniel, V.A. J. W. O'Kelley, N.C. Geo. W. McDaniel, V.A. J. W. Daniel, G.A. C. W. Dute, F.L. W. O'Kelley, N.C. Geo. W. McDaniel, V.A. J. W. Daniel, G.A. C. W. Dute, F.L. W. Daniel, G.A. C. W. Dute, F.L. W. H. Bodd, L.A. J. N. Porter, N.Y. E. G. Bowers, T.X. E. F. Gibson, K.Y. Len G. Broughton, F.L. F. F. Brown, T.N. Wallae Basset, T.X. J. R. Hobbs, A.L. W. I. Ball, S.C. Robt, G. Lee, T.N. John W. Hahlips, A.L. W. Marshall Craig, T.X. W. Marshall Craig, T.X. W. Marshall Craig, T.X.	J. L. White, FL T. L. Holcomb, OK J. B. Weatherspoon, KY
Secretaries	Lansing Burrows, GA; O. F. Gregory, MD Lansing Burrows, TN; O. F. Gregory, AL Lansing Burrows, TN; O. F. Gregory, AL Lansing Burrows, TN; O. F. Gregory, AL Lansing Burrows, TN; O. F. Gregory, VA Lansing Burrows, GA; O. F. Gregory, VA Lansing Burrows, G	Hight C. Moore, TN; J. Henry Burnett, GA Hight C. Moore, TN; J. Henry Burnett, GA Hight C. Moore, TN; J. Henry Burnett, GA
President	Jonathan Haralson, AL Jonathan Haralson, AL Jonathan Haralson, AL Jonathan Haralson, AL Jonathan Haralson, AL Jonathan Haralson, AL W. J. Northen, GA W. J. Northen, GA W. J. Northen, GA James P. Eagle, AR James P. Eagle, AR Joshua Levering, MD Joshua Levering, MA Lansing Burrows, GA Lansing Rurows, GA Lansing Burrows, GA Lansing Rurows, GA Lansing Burrows, GA Lansing Burrows, GA Lansing Rurows, GA Lansing Burrows, GA Lansing Burrows, GA Lansing Burrows, GA Lansing Rurows, GA Lansing Burrows, GA Lansing Burrows, GA Lansing Burrows, GA Lansing Cate W. McDaniel, VA Geo, W. McDaniel, VA Geo, W. Truett, TX Geo, W. Junett, TX June McGlothin, SC W. J. McGlothin, SC	F. F. Brown, TN M. E. Dodd, LA M. E. Dodd, LA
Registration	870 819 857 866 866 867 867 867 867 867 867 867 86	2,765 4,435 4,268
Place of Meeting	Washington, DC Chattanooga, TN Wilmington, NC Norfolk, VA Louisville, KY Hot Springs, AR New Orleans, LA Asheville, NC Savamah, GA Nashville, TN Kansus City, MO Chattanooga, TN Richmond, VA Hot Springs, AR Louisville, KY Baltimore, MD Jacksonville, FL Oklahoma City, OK St. Louis, MO Nashville, TN Houston, TX Asheville, NC New Orleans, LA Hot Springs, AR Atlanta, GA Washington, DC Chattanooga, TN Jacksonville, FL Kansus City, MO Allanta, GA Memphis, TN Houtson, TX Louisville, KY Chattanooga, TN Jacksonville, FL Kansus City, MO Allanta, GA Memphis, TN Houtson, TX Louisville, KY Chattanooga, TN Jacksonville, TN Houtson, TX Houtson, TX New Orleans, LA Birmingtam, AL Birmingtam, AL Birmingtam, AL St. Petersburg, FL	Washington, DC Fort Worth, TX Memphis, TN
Date	1895 1896 1898 1898 1898 1900 1900 1900 1900 1911 1912 1913 1924 1925 1926 1927 1928 1928 1928 1928 1928 1928 1939	1933 1934 1935

HISTORICAL TABLE - Continued

	St. Louis, MO New Orleans, LA Richmond, VA Oklahoma City, OK Baltimore, MD Birmingham, AL San Antonio, TX Atlanta, GA Miami, FL Sin. Louis, MO Memphis, TV Oklahoma City, OK Chicago, IL San Francisco, CA Miami, FL Houston, TX St. Louis, MO Miami, FL Houston, TX St. Louis, MO Miami, FL Houston, TX St. Louis, MO Chicago, IL Houston, TX St. Louis, MO Chicago, IL Kanasa City, MO Chicago, IL Houston, TX St. Louis, MO Chicago, IL Kanasa City, MO Chicago, IL Louisville, KY Miami Beath, FL St. Louisville, KY Miami Beath, FL St. Louisville, KY Miami Beath, FL	3,702 4,507 5,785 4,598 4,598 3,776 5,884 4,301 7,973 8,508 8,43 9,393 8,151 6,493 10,960 10,962 10,962 10,962	John R. Sampey, KY John R. Sampey, KY John R. Sampey, KY L. R. Scarborough, TX L. R. Scarborough, TX W. W. Hamilton, LA W. W. Hamilton, LA Pat M. Neff, TX Louie D. Newton, GA Louie D. Newton, GA Louie D. Newton, GA Robert G. Lee, TN Robert G. Lee, TN Robert G. Lee, TN	Hight C. Moore, TN; J. Henry Burnett, GA	John A. Huff, LA Solon B. Cousins, VA
	'Orleans, LA muond, 'VA ihoma City, OK imond, 'VA ahoma City, OK mingham, AL Antonio, TX mita, GA mi, FL Cousis, MO aphis, TN ahoma City, OK cago, IL mi, FL ston, TX ston, TX ston, TX ston, TX mi, FL ston, TX ston, TX ston, TX ston, TX mingham, TN mingham, T	4,507 5,788 4,598 4,598 5,884 4,774 4,301 7,973 8,508 8,843 8,151 6,493 10,960 10,962 10,962 10,962	John R. Sampey, KY John R. Sampey, KY L. R. Scarborough, TX L. R. Scarborough, TX L. R. Scarborough, TX W. W. Hamilton, LA W. W. Hamilton, LA Pat M. Neff, TX Louie D. Newton, GA Louie D. Newton, GA Louie D. Newton, GA Robert G. Lee, TN Robert G. Lee, TN	III. Lt C Moore TN: I Danny Durnott CA	Solon B. Cousins, VA
	umond, VA imore, MD implame City, OIK imore, MD implame, AL Antonino, TX muta, GA mui, El Louis, MO mphis, TN mphis, TN mphis, TN mphis, TN mi, EL mi, MO mi, EL mi, EL mi, MO mi, EL mi, MO mi, EL mi, MO mi, MO mi, EL mi, Mo mi mi, Mo mi, Mo mi mi mi, Mo mi	5,785 4,798 3,776 5,884 4,774 4,774 4,701 7,973 8,508 8,508 8,151 6,493 10,960 10,960 10,962 10,962	John R. Sampey, KY L. R. Scarborough, TX L. R. Scarborough, TX W. W. Hamilton, LA W. W. Hamilton, LA Pat M. Neff, TX Pat M. Neff, TX Louie D. Newton, GA Louie D. Newton, GA Robert G. Lee, TN Robert G. Lee, TN	filgh C. Mooie, 118, J. fielly burnen, U.A.	
	thoma City, OK initiation, MD innore, MD innore, MD innore, MD innore, MD inner, GA and GA an	4,598 3,776 5,884 4,774 4,301 7,973 8,843 8,843 9,393 8,151 6,493 10,960 10,962 10,962	L. R. Scarborough, TX W. W. Hamilton, LA W. W. Hamilton, LA W. W. Hamilton, LA Pat M. Neff, TX Pat M. Neff, TX Louie D. Newton, GA Louie D. Newton, GA Louie D. Newton, GA Robert G. Lee, TN Robert G. Lee, TN	Hight C. Moore, TN; J. Henry Burnett, GA	E. P. J. Garrott, AR
	ininote, MD iningham, AL Antonio, TX utta, GA mi, FL Louis, MO uphis, TN ahoma City, OK aeago, IL Francisco, CA mi, FL ston, TX ston, TX mi, FL ston, TX ston, TX ston, TX mi, FL mi, FL ston, MO statistic FL min Beach, FL FL stones, MO	3,776 5,884 4,714 4,301 7,973 8,843 8,843 9,393 8,151 6,493 10,960 10,962 10,962 10,562	L. R. Scarborough, TX W. Hamilton, LA W. W. Hamilton, LA Pat M. Neff, TX Pat M. Neff, TX Louie D. Newton, GA Louie D. Newton, GA Robert G. Lee, TN Robert G. Lee, TN	Hight C. Moore, TN; J. Henry Burnett, NC	Perry F. Webb, TX
	uingham, Al. Antonio, TX Antonio, TX Antonio, TX Antonio, TX Antonio, TX Antonio, TX Antonio, MO Aphis, TN Abona City, OK Agon, TX Aston, TX Aston	5.884 4.774 4.301 7.973 8.508 8.843 9.393 8.151 6.493 10.960 10.962 10.962	W. W. Hamilton, LA W. W. Hamilton, LA Pat M. Neff, TX Pat M. Neff, TX Pat M. Neff, TX Louie D. Newton, GA Louie D. Newton, GA Robert G. Lee, TN	Hight C. Moore, TN; J. Henry Burnett, NC	W. R. White, OK
	unta, GA muta, GA AAntonio, TX mi, FL Louis, MO publis, TN publis, TN publis, TN publis, TN mi, FL stron, TX stron, TX stron, TX stron, TX stron, TX stron, TX mi Beach, FL FL FL mi Beach, FL F	4,774 4,774 7,973 8,508 8,843 9,393 8,151 6,493 10,960 10,962 10,962 11,254	W. W. Hamilton, LA Pat M. Neff, TX Pat M. Neff, TX Louie D. Newton, GA Louie D. Newton, GA Robert G. Lee, TN	Hight C. Moore, TN; J. Henry Burnett, NC	J. Clyde Turner, NC
	min, GA mi, EL couis, MO mi, FL couis, MO mphis, TN mphis, TN mphis, TN mphis, TN cago, IL Francisco, CA mi, EL mi, EL cusis, MO cago, IL stson, TX couis, MO cago, IL stson, TX missel, CK missel, EL missel, FL	4,301 7,973 8,508 8,843 9,393 8,151 6,493 10,960 10,962 10,962 10,962	Pat M. Neff, TX Pat M. Neff, TX Loute D. Newton, GA Loute D. Newton, GA Robert G. Lee, TN	Hight C. Moore, TN; J. Henry Burnett, NC	Ellis A. Fuller, GA
	mmi, FL. -ouis, MO -phis, TM ahoma City, OK eago, IL. Francisco, CA mi, FL. iston, TX iston, TX iston, TX iston, TX sasa City, MO cago, IL. mi, FL. mi, EL. mi, FL. mi, EL. mi, FL. mi Beach, FL. mi Beach, FL. Francisco, CA Fra	7,973 8,508 8,843 9,393 8,151 6,493 10,960 10,962 10,562 11,254	Pat M. Neff, TX Louie D. Newton, GA Louie D. Newton, GA Robert G. Lee, TN	Hight C. Moore, NC; J. Henry Burnett, NC	John H. Buchanan, AL
	oouis, MO publis, TN publis, TN publis, TN publis, TN cago, IL mi, FL ston, TX mi Beach, FL min Beach, FL publis, MO publis, MO	8,508 8,843 9,393 8,151 6,493 10,960 11,976 10,837 12,554	Louie D. Newton, GA Louie D. Newton, GA Robert G. Lee, TN	Hight C. Moore, NC; J. Henry Burnett, NC	J. W. Storer, OK
	puphis, TN ahoma City, OK ago, IL Francisco, CA min, FL Louis, MO min, FL Louis, MO cago, IL stston, TX stston, TX stston, TX stston, TX isville, KY mi Beach, FL min Beach, FL min Beach, FL min Beach, FL Francisco, CA Francisco, CA Francisco, CA Francisco, CA Francisco, CA Francisco	8,843 9,393 8,151 6,493 10,960 10,962 10,837 12,254	Louie D. Newton, GA Robert G. Lee, TN	Porter Routh, TN; Joe W. Burton, TN	W. A. Criswell, TX
	ahoma City, OK ago, IL Francisco, CA mi, FL Louis, MO mi, FL Louis, MO mi, FL ssas City, MO ssas City, MO ssas City, MO mi Beach, IL sston, TX mi Beach, FL mous, MO Francisco	9,393 8,151 6,493 10,960 12,976 10,862 10,837 12,254	Robert G. Lee, TN	Porter Routh, TN; Joe W. Burton, TN	W. R. Pettigrew, KY
	aago, IL mi, FL mi, FL stronisco, CA stronisco, CA stronisco, TX Louis, MO mi, FL mi, FL cago, IL cago, IL missis City, MO cago, IL missis FL missis FL missis FL missis FL FL missis FL FL missis FL FL missis FL FL FL missis FL F	8,151 6,493 10,960 12,976 10,962 10,837 12,254	1 400	Porter Routh, TN; Joe W. Burton, TN	Norman W. Cox, MS
	mi, Francisco, CA mi, F.L stson, TX couis, MO mi, F.L cago, IL stson, TX stson, TX stson, TX stson, F.Y mm Beach, F.L mm Beach, F.L francisco, CA francisco	6,493 10,960 12,976 10,962 10,837	Robert G. Lee, TN	Porter Routh, TN; Joe W. Burton, TN	R. C. Campbell, NC
	mi, FL ston, TX ston, TX mi, FL sas City, MO eago, IL stston, TX siston, TX mi Beach, FL Couis, MO	10,960 12,976 10,962 10,837 12,254	Robert G. Lee, TN	Porter Routh, TN; Joe W. Burton, TN	C. Roy Angell, FL
	iston, TX -ouis, MO -ouis, MO mi, FL ssas City, MO cago, IL sston, TX min Beach, FL couis, MO	12,976 10,962 10,837 12,254	J. D. Grey, LA	Porter Routh, TN; Joe W. Burton, TN	Ramsey Pollard, TN
	Louis, MO mi, FL sas City, MO eago, IL ston, TX sisville, KY mi Beach, FL cours, MO	10,962 10,837 12,254	J. D. Grey, LA	George B. Fraser, DC; Joe W. Burton, TN	J. H. Landes, TX
	mi, FL isas City, MO cago, IL siston, TX sisville, KY mi Beach, FL Louis, MO	10,837 12,254	J. W. Storer, OK	Joe W. Burton, TN	Slater A. Murphy, TN
	sas City, MO cago, IL siston, TX iisville, KY mii Beach, FL LCuuis, MO	12,254	J. W. Storer, OK	James W. Merritt, GA; Joe W. Burton, TN	Monroe F. Swilley, GA
	cago, IL ston, TX isville, KY imi Beach, FL Louis, MO		C. C. Warren, NC	James W. Merritt, GA; Joe W. Burton, TN	Harry P. Stagg, NM
	isville, KY mi Beach, FL Louis, MO	9,109	C. C. Warren, NC	James W. Merritt, GA; Joe W. Burton, TN	Herschel H. Hobbs, OK
	isville, KY mi Beach, FL Louis, MO	11,966	Brooks Hays, AR	James W. Merritt, GA; Joe W. Burton, TN	Robert E. Naylor, TX
	mi Beach, FL Louis, MO	12,326	Brooks Hays, AR	James W. Merritt, GA; Joe W. Burton, TN	R. Paul Caudill, TN
	Louis, MO	13,612	Ramsey Pollard, TN	James W. Merritt, GA; Joe W. Burton, TN	Ralph A. Herring, NC
	Eronoico CA	11,140	Ramsey Pollard, TN	James W. Merritt, GA; Joe W. Burton, TN	A. B. Van Arsdale, AL
	rialicisco, CA	9,396	Herschel H. Hobbs, OK	James W. Merritt, GA; Joe W. Burton, TN	H. Franklzn Paschall, TN
	Kansas City, MO	12,971	Herschel H. Hobbs, OK	James W. Merritt, GA; Joe W. Burton, TN	Carl Bates, NC
	Atlantic City, NJ	13,136	K. Owen White, TX	James W. Merritt, GA; Joe W. Burton, TN	Enoch C. Brown, SC
	Dallas, TX	16,053	W. Wayne Dehoney, TN	Joe W. Burton, TN; W. Fred Kendall, TN	John H. Haldeman, FL
		10,414	W. Wayne Dehoney, TN	Clifton J. Allen, TN; W. Fred Kendall, TN	Ray E. Roberts, OH
	Miami Beach, FL	14,794	H. Franklin Paschall, TN	Clifton J. Allen, TN; W. Fred Kendall, TN	Landrum P. Leavell II, TX
	Houston, TX	15,071	H. Franklin Paschall, TN	Clifton J. Allen, TN; W. Fred Kendall, TN	W. Douglas Hudgins, MS
	New Orleans, LA	16,678	W. A. Criswell, TX	Clifton J. Allen, TN; W. Fred Kendall, TN	Scott L. Tatum, LA
	Denver, CO	13,692	W. A. Criswell, TX	Clifton J. Allen, TN; W. Fred Kendall, TN	Grady C. Cothen, OK
		13,716	Carl E. Bates, NC	Clifton J. Allen, TN; W. Fred Kendall, TN	John R. Claypool, KY
	Philadelphia, PA	13,153	Carl E. Bates, NC	Clifton J. Allen, TN; W. Fred Kendall, TN	 E. Hermond Westmoreland, TX
	Portland, OR	8,871	Owen Cooper, MS	Clifton J. Allen, NC; W. Fred Kendall, TN	Dotson M. Nelson, Jr., AL
		18,190	Owen Cooper, MS	Clifton J. Allen, NC; Fred Kendall, TN	R. J. Robinson, GA
	Miami Beach, FL	16,421	Jaroy Weber, TX	Clifton J. Allen, NC; Fred Kendall, TN	Jimmy Allen, TX
	Norfolk, VA	18,637	Jaroy Weber, TX	Clifton J. Allen, NC; Fred Kendall, TN	Warren Hultgren, OK
	Kansas City, MO	16,271	James L. Sullivan, TN	Clifton J. Allen, NC; Fred Kendall, TN	William Self, GA
	Atlanta, GA	22,872	Jimmy R. Allen, TX	Martin B. Bradley, TN; Lee Porter, TN	Jesse Fletcher, TX
	Houston, TX	15,760	Jimmy R. Allen, TX	Martin B. Bradley, TN; Lee Porter, TN	William Hinson, LA
-	St. Louis, MO	13,844	Adrian P. Rogers, TN	Martin B. Bradley, TN; Lee Porter, TN	H. Edwin Young, TX
1981 Los	Los Angeles, CA	13,529	Bailey E. Smith, OK	Martin B. Bradley, TN; Lee Porter, TN	James L. Monroe, FL
1982 New	New Orleans, LA	20,456	Bailey E. Smith, OK	Martin B. Bradley, TN; Lee Porter, TN	William E. Hull, LA

HISTORICAL TABLE - Continued

Date	Place of Meeting	Registration	President	Secretaries	Preacher
1983	Pittsburgh, PA	13,740	James T. Draper, Jr., TX	Martin B. Bradley, TN; Lee Porter, TN	James L. Pleitz, TX
1984	Kansas City, MO	17,101	James T. Draper, Jr., TX	Martin B. Bradley, TN; Lee Porter, TN	Russell H. Dilday, Jr., TX
1985	Dallas, TX	45,519	Charles F. Stanley, GA	Martin B. Bradley, TN; Lee Porter, TN	Charles G. Fuller, VA
1986	Atlanta, GA	40,987	Charles F. Stanley, GA	Martin B. Bradley, TN; Lee Porter, TN	Adrian P. Rogers, TN
1987	St. Louis, MO	25,607	Adrian P. Rogers, TN	Martin B. Bradley, TN; Lee Porter, TN	Jerry Vines, FL
1988	San Antonio, TX	32,727	Adrian P. Rogers, TN	Martin B. Bradley, TN; Lee Porter, TN	Joel Gregory, TX
1989	Las Vegas, NV	20,411	Jerry Vines, FL	Martin B. Bradley, TN; Lee Porter, TN	Morris Chapman, TX
1990	New Orleans, LA	38,403	Jerry Vines, FL	Martin B. Bradley, TN; Lee Porter, TN	Fred Wolfe, AL
1991	Atlanta, GA	23,465	Morris H. Chapman, TX	David W. Atchison, TN; Lee Porter, TN	Tom D. Elliff, OK
1992	Indianapolis, IN	17,956	Morris H. Chapman, TX	David W. Atchison, TN; Lee Porter, TN	Lewis A. Drummond, NC
1993	Houston, TX	17,768	H. Edwin Young, TX	David W. Atchison, TN; Lee Porter, FL	Jack N. Graham, TX
1994	Orlando, FL	20,370	H. Edwin Young, TX	David W. Atchison, TN; Lee Porter, FL	Bobby N. Boyles, OK
1995	Atlanta, GA	20,654	James B. (Jim) Henry, FL	David W. Atchison, TN; Lee Porter, FL	R. Albert Mohler, Jr., KY
1996	New Orleans, LA	13,706	James B. (Jim) Henry, FL	David W. Atchison, TN; Lee Porter, GA	Ronnie W. Floyd, AR
1997	Dallas, TX	12,420	Thomas D. (Tom) Elliff, OK	David W. Atchison, TN; Lee Porter, GA	Richard D. Land, TN
8661	Salt Lake City, UT	8,582	Thomas D. (Tom) Elliff, OK	John L. Yeats, OK; Lee Porter, GA	James G. Merritt, GA
1999	Atlanta, GA	11,608	Paige Patterson, NC	John L. Yeats, OK; Lee Porter, GA	Ralph Smith, TX
2000	Orlando, FL	11,951	Paige Patterson, NC	John L. Yeats, OK; Lee Porter, GA	Bailey E. Smith, GA
2001	New Orleans, LA	9,584	James Merritt, GA	John L. Yeats, OK; Lee Porter, GA	Fred Luter, Jr., LA
2002	St. Louis, MO	9,645	James Merritt, GA	John L. Yeats, OK; Lee Porter, GA	Claude Thomas, TX
2003	Phoenix, AZ	7,077	Jack Graham, TX	John L. Yeats, OK; Jim Wells, MO	O.S. Hawkins, TX
2004	Indianapolis, IN	8,600	Jack Graham, TX	John L. Yeats, OK; Jim Wells, MO	Steve Gaines, AL
2005	Nashville, TN	11,641	Bobby Welch, FL	John L. Yeats, OK; Jim Wells, MO	Ken Whitten, FL
2006	Greensboro, NC	11,639	Bobby Welch, FL	John L. Yeats, LA; Jim Wells, MO	Donald Wilton, SC
2007	San Antonio, TX	8,630	Frank Page, SC	John L. Yeats, LA; Jim Wells. MO	Rob Zinn, CA
2008	Indianapolis, IN	7,277	Frank Page, SC	John L. Yeats, LA; Jim Wells, MO	Al Gilbert, NC
2009	Louisville, KY	8,795	Johnny Hunt, GA	John L. Yeats, LA; Jim Wells, MO	John Marshall, MO
2010	Orlando, FL	11,075	Johnny Hunt, GA	John L. Yeats, LA; Jim Wells, MO	Mac Brunson, FL
2011	Phoenix, AZ	4,852	Bryant Wright, GA	John L. Yeats, LA; Jim Wells, MO	David Platt, AL
2012	New Orleans, LA	7,874	Bryant Wright, GA	John L. Yeats, LA; Jim Wells, MO	David Uth, FL
2013	Houston, TX	5,103	Fred Luter, Jr., LA	John L. Yeats, MO; Jim Wells, MO	Danny Akin, NC
2014	Baltimore, MD		Fred Luter, Jr., LA	John L. Yeats, MO; Jim Wells, MO	John Meador, TX
2015	Columbus, OH				
2016	St. Louis, MO				
2017	Phoenix, AZ				
2018	Dallas, TX				

The following persons were the treasurers of the Southern Baptist Convention for the year or years indicated: M. T. Mendenhall (SC) – 1845-52; B. C. Pressley (SC) – 1853-56; J. J. Toon (SC) – 1865-66; George Washington Norton (KY) – 1866*-89; George Washington Norton (KY) – 1866*-89; George Washington Norton (KY) – 1860-1924; George Washington Norton (KY) – 1925-28; Hight C. Moore (TN) – 1934-46; Duke Kimbrough McCall (TN) – 1947-51; Porter Wroe Routh (TN) – 1952-79; Harold Clark Bennett (TN) – 1979-1992; Morris H. Chapman (TN) – 1992-2010; Frank S. Page (TN) - 2010-present.

*After 1866, the Southern Baptist Convention met annually.



INDEX TO PROCEEDINGS, SBC 2013

Proceedings for the 2013 Southern Baptist Convention are found on pp. 52–100.

Budget, SBC Cooperative Program Allocation 2013-2014, p. 61

Committees:

Committee on Committees, p. 53 Committee on Nominations, pp. 70–78 Credentials Committee, p. 58 Resolutions Committee, p. 58 Tellers Committee, p. 58

Convention Message – Daniel Akin, 2013, Item 133; text: pp. 108–114

Crossover Houston Report, p. 58

Election of Officers, Item 61, p. 70; Item 66, p. 79; Items 86–87, p. 80; Items 93–94, p. 83; Item 99, p. 83

SBC Annual Meeting Statistics, p. 99

Motions:

Adkins, Jay -

Requesting a List of all Convention-Elected Trustees be Posted on SBC.net (Items 18 and 47)

Ball. Steven -

Requesting the SBC to Withdraw Fellowship from Lake Shore Baptist Church, Waco, TX (Items 21 and 48)

Cunningham, Paul -

Requesting a Change in Reserve Seating Allocations at the Convention (Items 72 and 83)

Drake, Wiley -

Asking the SBC President to Lead the SBC in Celebrating the Saturday Sabbath and Lord's Day on Sunday (Items 22 and 49)

Drake, Wiley -

Requesting the SBC President to Lead the SBC to Join a Specific Prayer Movement (Items 17 and 49)

Floyd, Ronnie -

Requesting the Executive Committee and SBC Entities to Assist Churches with Mental Health Ministries (Items 20 and 48)

Kilgore, Channing -

Requesting that Persons Speaking in an Official SBC Capacity Refrain from Speaking about Immigration Issues as if there is an Official Position (Items 51 and 83)

Overton, Tim -

Requesting the Executive Committee to Publish a Theological Position Paper on Using Gender Neuteral Bibles (Items 15 and 48)

Phillips, Harold M. -

Requesting the Executive Committee to Appoint a Task Force to Explore Alternatives to the Boy Scouts (Items 16 and 48)

Reiter, Kenneth -

Instructing the Ethics and Religious Liberty Commission to Investigate the American Cancer Society's Stand on Stem Cell Research (Items 71 and 84)

Senn, Phillip –

Requesting Entities "Overseeing the Ministries of the Churches of this Convention" to Refrain from Using Commercial Advertising to Solicit Funds (Items 70 and 84)

Yeats, John Mark –

Requesting the Executive Committee to Update the Provisions of Article III of the SBC Constitution Regarding Minimal Standards and Additional Messengers (Items 54 and 83)

Parliamentarians 2013, p. 53

President Fred Luter, Jr.'s Address 2013,

Item 78; text: pp. 102-107

Recommendations:

Amendment of SBC Bylaw 19, Committee on Committees, and Territorial Adjustments Involving the District of Columbia, p. 60

2013-14 SBC Cooperative Program Allocation Budget, p. 61

2013-14 Proposed SBC Operating Budget, p. 62

North American Mission Board: Contingency Reserve Fund, p. 62

SBC Calendar of Activities, pp. 63-64

GuideStone Financial Resources of the Southern Baptist Convention: Request for Approval of Ministry Statement Amendment, pp. 64–66

Resolution of Appreciation for Richard D. Land, President, The Ethics and Religious Liberty Commission of the Southern Baptist Convention, pp. 66–68

Registration of Messengers by State, p. 100 Reports:

Committee on Committees, p. 53; pp. 80–82 Committee on Nominations, pp. 70–78 Committee on Order of Business.

pp. 53–57, 69, 80, 83, 91, 98

Ethics and Religious Liberty Commission, p. 78

p. 78
Executive Committee, pp. 60–68; p. 70
GuideStone Financial Resources, p. 68
Historical Library and Archives, p. 68
International Mission Board, p. 91
LifeWay Christian Resources, p. 79
North American Mission Board, p. 68
Resolutions Committee, pp. 83–97
Woman's Missionary Union, p. 83

Seminaries:

Golden Gate, p. 70 Midwestern, p. 68 New Orleans, p. 83 Southeastern, p. 68 Southern, p. 83 Southwestern, p. 79

Resolutions:

On Appreciation, pp. 83-84

In Recognition of the Billy Graham Evangelistic Team, p. 84

On Sexual Abuse of Children, pp. 85-86

On Human Trafficking, pp. 86–87

On Mental Health Concerns and the Heart of God, pp. 87–88

On the Change of Membership Policy of the Boy Scouts of America, pp. 89–91

On Tithing, Stewardship, and the Cooperative Program, pp. 91–92

On Recognition of the 125th Anniversary of the Woman's Missionary Union, p. 93

On Prayer for the President and Other Political Leaders, pp. 93–94

On Violations of Religious Freedom and Assembly in the United States, pp. 94–96

On the Danger of Age Discrimination in Healthcare Rationing, p. 96

On America's Growing Prison Population, pp. 96–97









