

New Adaption With Gi-FI Technology

P. H. Kulkarni and Shreyas A. Dhole Department of Electronics & Tele-communication Dr. D. Y. Patil Institute of Engineering & Technology, Pune

Abstract -- Gi-Fi will helps to push wireless communications to faster drive. For many years cables ruled the world. Optical fibers played a dominant role for its higher bit rates and faster transmission. But the installation of cables caused a greater difficulty and thus led to wireless access. The foremost of this is Bluetooth which can cover 9-10mts. Wi-Fi followed it having coverage area of 91mts. No doubt, introduction of Wi-Fi wireless networks has proved a revolutionary solution to "last mile" problem. However, the standard's original limitations for data exchange rate and range, number of channels, high cost of the infrastructure have not yet made it possible for Wi-Fi to become a total threat to cellular networks on the one hand, and hard-wire networks, on the other. But the man's continuous quest for even better technology despite the substantial advantages of present technologies led to the introduction of new, more up-to-date standards for data exchange rate i.e., Gi-Fi.

Gi-Fi or Gigabit Wireless is the world's first transceiver integrated on a single chip that operates at 60GHz on the CMOS process. It will allow wireless transfer of audio and video data up to 5gigabits per second, ten times the current maximum wireless transfer rate, at one-tenth of the cost, usually within a range of 10 meters. It utilizes a 5mm square chip and a 1mm wide antenna burning less than 2 watts of power to transmit data wirelessly over short distances, much like Bluetooth. The development will enable the truly wireless office and home of the future. As the integrated transceiver is extremely small, it can be embedded into devices. The breakthrough will mean the networking of office and home equipment without wires will finally become a reality. In this we present a low cost, low power and high broadband chip, which will be vital in enabling the digital economy of the future.

Keywords: Gi-Fi, wireless communications, transceiver, Bluetooth, wireless transfer rate.

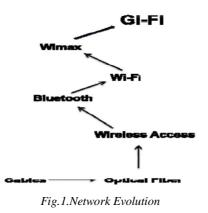
I. INTRODUCTION

Wi-Fi (IEEE-802.11b) and Wi-Max (IEEE-802.16e) have captured our attention, as there are no recent developments in the above technologies which cannot transfer data and video information at a faster rate and led to the introduction of Gi-fi technology. It offers some advantages over Wi-Fi, a similar wireless technology, that offers faster information rate in Gbps less power consumption and low cost for short range transmissions.

Gi-Fi or Gigabit Wireless is the world's first transceiver integrated on a single chip in which a small antenna used and both transmitter receiver are integrated on a single chip which is fabricated using the complementary metal oxide semiconductor (CMOS) process. Because of Gi-Fi transfer of large videos, files can be done within seconds. Researchers of Melbourne University has come up with a wireless technology which promises high speed short range data transfers with a speed of up to 5Gbps within a radius of 10 meters. The new wireless technology is named as Gi-Fi and operates on the 60GHz frequency band, which is currently mostly unused. The Gi-Fi Chip developed by the Australian researcher's measures 5mm square and is manufactured using existing complementary metal-oxide-semiconductor (CMOS) technology, the same system that is currently used to print silicon chips. The best part about this new technology is its cost effectiveness and power consumption, it consumes only 2watts of power for its operation with antenna (1mm) included and the development of Gi-Fi chip costs approximately \$10 (Rs 380) to manufacture. In theory this technology would transfers GB's of your favorite high definition movies in seconds. So Gi-Fi can be considered as a challenger to Bluetooth rather than Wi-Fi and could find applications ranging from new mobile phones to consumer electronics.

II. NETWORK EVOLUTION

Communication technology can be divided into two types.1) wired technology and 2) wireless technology. The evolution of wireless technology will leads to the GI-FI technology. The following diagram will gives the network evolution





A.CABLES

B.OPTICAL FIBER



Fig.5.Blue Tooth

E. Wi-Fi

Wi-Fi is based on the IEEE 802.11 wireless local area network (WLAN) specification. Actually it was designed to be used indoors at close range for example home user and office environment. The main goal of Wi-Fi technology is to provide service for mobile computing device like laptop.

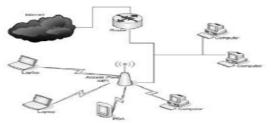


Fig.5 Wi.Fi

Fig.4. Wireless Access



F. Wi-Max

IEEE standard 802.16, also known as Wi-MAX, is a technology for last-mile wireless broadband as an alternative to cable and DSL and where the cost is

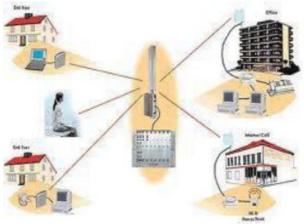


Fig.6 Wi.-Max Services

G. Gi-Fi

Gi-Fi technology provides many features such as ease of deployment, small form factor, enabling the future of information management, high speed of data transfer, low power consumption etc. With growing consumer adoption of High-Definition (HD) television, low cost chip and other interesting features and benefits of this new technology it can be predicted that the anticipated worldwide market for this technology is vast.



Fig.7 High speed data transmission through Gi-Fi

III. Working Principle Used in Gi-Fi

In this we will use time division duplex for both transmission and receiving. Here data files are up converted from IF range to RF60Ghz range by using 2 mixers and we will feed this to a power amplifier, which feeds milli meter wave antenna. The incoming RF signal is first down converted to an IF signal cantered at 5 GHz and then to normal data ranges. Here we will use heterodyne construction for this process to avoid leakages due to direct conversion and due to availability of 7 GHz spectrum the total data will be will be transferred within seconds.

A. Time -Division Duplex

Time-Division Duplex (TDD) is the application of time-division multiplexing to separate outward and return signals. It emulates full duplex communication over a half duplex communication link. As uplink traffic increases, more channel capacity can dynamically be allocated to that, and as it shrinks it can be taken away.

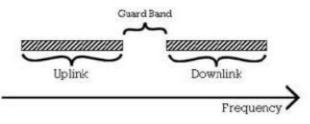


Fig. 8 Time-Division Duplex



Time division duplex (TDD) refers to duplex communication links where uplink is separated from downlink by the allocation of different time slots in the same frequency band. It is a transmission scheme that allows asymmetric flow for uplink and downlink data transmission. Users are allocated time slots for uplink and downlink transmission. This method is highly advantageous in case there is an asymmetry of uplink and downlink data rates. TDD divides a data stream into frames and assigns different time slots to forward and reverse transmissions, thereby allowing both types of transmissions to share the same transmission medium

1. Technologies Used

This mm Wave WPAN will operate in the new and clear band including 57-64 GHz unlicensed band defined by FCC 47 CFR 15.255. The millimeter-wave WPAN will allow high coexistence (close physical spacing) with all other microwave systems in the 802.15 family of WPANs.

Two Technologies that help realize GWLAN are,

- Multiple Input Multiple Output (MIMO)
- System-On-a-Package (SOP)

(i). Multiple Input Multiple Outputs

MIMO wireless is an emerging cost effective technology that offers substantial leverages in making 1Gbps wireless links a reality. We can in principle, meet the 1Gbps data rate requirement if the product of bandwidth (measured in Hz) and spectral efficiency (measured in bps/Hz) equals 10^9. MIMO wireless constitutes a technological breakthrough that will allow Gbps speeds in NLOS wireless networks. The performance improvements resulting from the use of MIMO systems are due to

- 1. Array gain
- 2. Diversity gain
- 3. Spatial Multiplexing Gain
- 4. Interference Reduction

(ii). System-On-A-Package

SOP approach for the next-generation wireless solution is a more feasible option than SOC. Recent development of materials and processes in packaging area makes it possible to bring the concept of SOP into the RF world to meet the stringent needs in wireless communication area. Wireless devices implementing complex functionality require a large amount of circuitry and consequently, require a large conventional package or MCM real estate. SOP goes one step beyond Multi Chip Module (MCM) by enhancing overall performances and adding more functionality

2. Operation At 60 Ghz

Here we will use millimeter wave antenna which will operate at 60 GHz frequency which is unlined band Because of this band we are achieving high data rates energy propagation in the 60 GHz band has unique characteristics that make possible many other

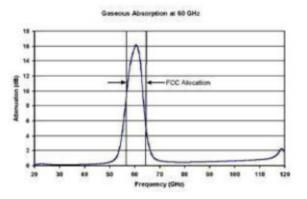


Fig 9. Oxygen Attenuation vs. Frequency

benefits such as excellent immunity to co-channel interference, high security, and frequency re-use. Point-to-point wireless systems operating at 60 GHz have been used for many years for satellite-to-satellite communications. This is because of high oxygen absorption at 60 GHz (10-15 dB/Km). For this reason, 60GHz is an excellent choice for covert communication.

(i). Ultra Wide Band Frequency Usage

A technology with high bit rate, high security and faster data transmission. It is a zero carrier technique with low coverage area. So we have low power consumption. These features are Ultra- Wideband is a technology for transmitting information spread over a large bandwidth (>500 MHz) that should, be able to share spectrum with other users. Regulatory settings of FCC are intended to provide an efficient use of scarce radio bandwidth while enabling both high data rate personal-area network (PAN) wireless connectivity and longer-range, low data rate applications as well as radar and imaging systems.



(ii). Features

• High level of frequency re-use enabled – communication needs of multiple customers within a small geographic region can be satisfied

- It is also highly portable-we can construct where ever we want.
- It deploys line of sight operation having only shorter coverage area, it has more flexible architecture.
- Multi-gigabit wireless technology that removes the need for cables between consumer electronic devices.
- More than 100 times faster than current short-range wireless technologies.
- Allows wireless streaming of uncompressed high-definition content.
- Operates over a range of 10 meters without interference.
- Entire transmission system can be built on a cost effective single silicon chip.

Characteristics	Bluetooth	Wi-Fi	Gi-Fi
Specification Authority	Bluetooth SIG	IEEE, WECA	NICTA
Development Start date	1998	1990	2004
Primary Devices	Mobile phones, PDAs, Consumer, Electronics Office Industrial, automation Devices	Notebock Computers, Desktop Computers, Servers	Mobile phones, Home Devices, PDAs, Consumer, Electronics, Office, Industrial, automation Devices
Power Consumption	5 mw	10 mw	< 2 mw
Data Transfer Rate	800 Kbps	11 Mbps	5 Mbps
Range	10 Meters	100 Meters	10 Meters
Frequency	2.4 GHz	2.4 GHz	57-64 GHz

iii. Comparison of Gi-Fi and Existing Technologies

IV. ADVANTAGES OF GI-FI

1. Removing Cables

For many years cables ruled the world. Optical fibres played a dominant role for its higher bit rates and faster transmission. But the installation of cables caused a greater difficulty and thus led to wireless access. The foremost of this is Bluetooth which can cover 9-10mts. Wi-Fi followed it having coverage area of 91mts. The standard's original limitations for data exchange rate and range and high cost of the infrastructures have not yet made it possible for Wi-Fi to become a good replace for the cables. Gi-Fi technology Removes need for cables to connect consumer electronics devices and all the devices in the range of 10 meters can be connected in order to transmit the data wirelessly.

2. Low Cost Chip

Gi-Fi's chip uses only a tiny one-millimeter-wide antenna and less than 2mili watts of power. Low-cost chip allows technology to be readily incorporated into multiple devices. The chip in Gifi Would likely cost about \$10 or less to build. This and a small design would allow cell phones and other small devices to add the technology without significantly drive up the price, according to the company. Gi-Fi is based on an open, international standard. Mass adoption of the standard, and the use of low-cost, mass produced chipsets, will drive costs down dramatically, which is very less in compare to present technologies.

3. Security

Among the factors that have held back enterprise uptake of wireless LANs outside green field sites have been security fears and lack of performance compared to wire line Ethernet. About 70 per cent of firms have deployed their WLAN in a secure firewall zone but are still using the old WEP protocol, which does not protect the application layer effectively, so better encryption is urgently needed. Secure encryption technology in Gi-Fi ensures privacy and security of content.

4. Simplicity

One of the problems with wire connections and cables is complexity for connecting, but in the Gigabit wireless technology simplicity is one of the features. Simple connection improves the consumer experience. The new gigabit wireless system provides Multi-gigabit wireless technology that removes the need for cables between consumer electronic devices and is More than 100 times faster than current short-range wireless technologies such as Bluetooth and Wi-Fi. This technology with high level of frequency re-use can satisfy the communication needs of multiple customers within a small geographic region. This Gi-Fi technology allows wireless streaming of uncompressed high-definition content and operates over a range of 10 meters without interference. It is highly portable and can be constructed in everywhere. Entire transmission system can be built on a cost effective single silicon chip that operates in



the unlicensed, 57-64 GHz spectrum band. Gi-Fi technology also enables the future of information management is easy to deployment with the small form factor. Gi-fi chip has flexible architecture.



Fig 9.1. GI-FI access devices

Some of the Gi-Fi access devices are shown in fig. These access devices include termination units, internal radio modules, network interface cards, printers, PC's, and all household electronic appliances.

2. Broadcasting Video Signal Transmission System in Sports Stadium

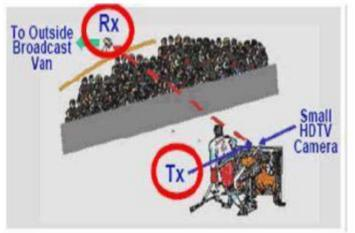


Fig. 9.2. Sports Stadium

Easy and immediate construction of temporal broadband network such as in sports stadium for the advertisement of information distribution can be possible as shown in fig. 9.2



International Journal of Innovative Research in Advanced Engineering (IJIRAE) Volume 1 Issue 7 (August 2014)

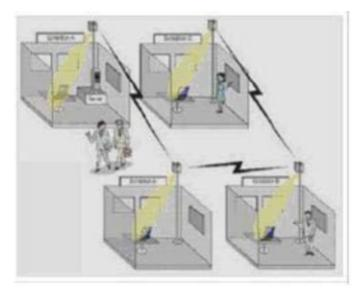


Fig 9.3. In office

As Gi-Fi data transfer rate is very high we can transfer data at very high speed in offices as shown in fig. 9.3 which made work very easy and it also provides high quality of information from the internet.

4. Video Information Transfer



Fig 9.4.video transformation

By using present technologies video swapping takes hours of time where as with this technology as shown in fig 9.4 we can transfer data at a speed of giga bits/sec same as that for the transfer of information from a PC to a mobile and vice-versa.

5. Inter Vehicle Communication System

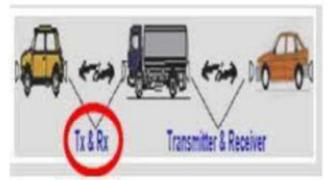


Fig 9.5. Inter vehicle communication system

The data exchange between vehicles is made possible by ad-hoc networks. These short- distance connections are spontaneously created between the vehicles as the need arises and can organize. Them selves without the help of any external infrastructure.

VI. Future Scope

A completely integrated single chip transceiver has been fabricated, tested and demonstrated in Gi- Fi chip and a transceiver with integrated phased array antenna on 65nm CMOS technology has been sent for fabrication. Gi-Fi technology demonstrates the world's first fully integrated transceiver on CMOS technology operating at 60 GHz and provides new technique for integrating antennas on CMOS. Demonstrations of Gi-Fi technology can be arranged showing the huge potential it has to change the way consumers use their in-home electronic devices. The Gi-Fi team is looking for partners interested in commercializing its 60GHz chips and with growing consumer adoption of High-Definition (HD) television, low cost chip and other interesting features of this new technology it can be



predicted that the anticipated worldwide market for this technology is vast. Within next few years, we expect Gi-Fi to be the dominant technology for wireless networking. By providing low-cost, high broadband access, with very high speed large files swapped within seconds it could develop wireless home and office of future. As the integrated transceiver is extremely small, it can be embedded into devices. The breakthrough will mean the networking of office and home equipment without wires will finally become a reality. The Gi-Fi integrated transceiver chip may be launched by the starting of next year by NICTA. Due to the less cost of chip so many companies are coming forward to launch the chip. The potential of mm wave range for ultra fast data exchange has prompted many companies like Intel, LG, Panasonic, Samsung, Sony& Toshiba to form wireless HD. Specifically wireless HD has a stated goal of enabling wireless connectivity for streaming high definition content between source devices and high definition devices.

VII. Conclusion

In this paper Gi-Fi technology is defined that will allow wireless transfer of audio and video data up to 5 gigabits per second, ten times the current maximum wireless transfer rate, at one-tenth of the cost, usually within a range of 10 meters that operates at 60GHz on the CMOS process. This technology removes cables that for many years curled the world and provides high speed data transfer rate. The comparison that is performed between Gi-Fi and existing wireless technologies in this paper shows that these features along with some other benefits such as Low-cost chip, No Frequency Interference, Low Power Consumption and High Security that are explained in detail in this paper, makes it suitable to replace the existing wireless technologies for data transmission between devices that are placed in the short distances from each other.

Gi-Fi technology has much number of applications and can be used in many places and devices such as smart phones, wireless pan networks, media access control and mm-Wave video-signals transmission systems. This chip could also replace HDMI cables and develop wireless home and office of future. Finally some of the future works related to Gi-Fi has given and it is conspicuous that more research should be done in the field of this new wireless technology and its applications.

VIII. References

[1] Gast, Matthew, —802.11 Wireless Networks: The Definitive Guide, Second Edition, Sebastopol, CA: O'Reilly & Associates, Inc., 2005.

[2] Ross, John, —The Book of Wireless: A Painless Guide to Wi-Fi and Broadband Wireless, Second Edition, San Francisco, CA: No Starch Press, 2008.

[3] Sachin Abhyankar, Rishi Toshiwal, Carlos Cordeiro and Dharma Agraqal, —Emerging Technologies: WLANS and WPANS: On the Application of Traffic Engineering over Ad Hoc Networksl, Unpublished, 2003

[4] Electronista Staff, —NICTA GiFi Chipset,[Online],Availableat:http://www.electronista.com/articles/08/02/22/nicta.gifi.chipset/, February 2008.

[5] Gowtham S Shetty, —GiFi: Next Generation Wireless Technology, Seminar report, Visvesvaraya Technological university Belgaum, 2011.

[7] S.Dheeraj, S.Gopichand, —Gi-Fi: New Era of Wireless Technology, [Online], Available at: http://www.yuvaengineers. com/?p=570, 2010.

[8] F. Ramirez-Mireles, —On Performance of Ultra Wideband Signals in Gaussian Noise and Dense Multipath, IEEE Trans on Vehicular Technology, January 2001, pp. 244-249