

# WEEKLY REPORT FOR DEATHS ATTRIBUTED TO COVID-19 ISSUED AUGUST 21, 2020

#### DEATHS REGISTERED: 7,558

This report is based on COVID-19 deaths that occurred in Pennsylvania. This information has been extracted from death records registered with the Department's Vital Records Program as of 11:59 pm on August 20, 2020. Please see <u>State Registrar Notice (SRN) 2020-13</u> for detailed information regarding the reporting of these deaths. These deaths meet the CDC's National Center for Health Statistics guidance.<sup>1</sup> Death records included in this report include laboratory confirmed COVID-19 deaths and clinically confirmed COVID-19 deaths.<sup>2</sup>

This death data information is considered provisional information. Due to the time associated with reporting deaths, recent death data is incomplete and only reflected in the figures below if the death record is complete. Death data will continue to be updated as additional COVID-19 deaths are registered and amended with the Vital Records Program.

#### <u>GENDER</u>

Gender	# of Deaths
Female	3,897
Male	3,661

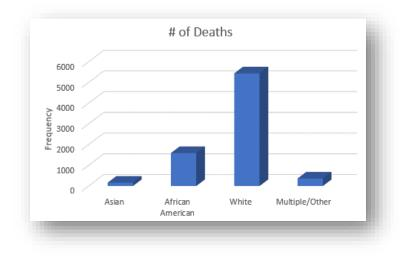


<sup>&</sup>lt;sup>1</sup> <u>https://www.cdc.gov/nchs/nvss/vsrr/covid19/tech\_notes.htm</u>

Coronavirus disease deaths are identified when coronavirus disease 2019 or COVID-19 are reported as a cause that contributed to death on the death record. These can include laboratory confirmed cases, as well as cases without laboratory confirmation. <sup>2</sup> This report only includes deaths among individuals who may have tested positive for COVID-19 if the death record meets the criteria listed in footnote 1 above.

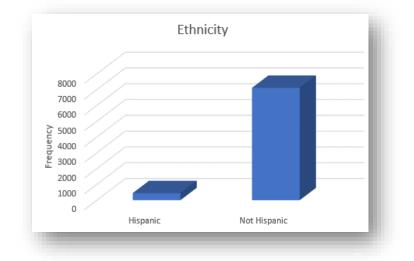
#### RACE

Race	# of Deaths	
Asian	162	
African American	1,593	
White	5,440	
Multiple/Other	363	



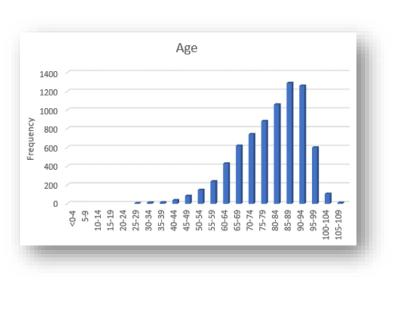
### **ETHNICITY**

Ethnicity	# of Deaths
Hispanic	447
Not Hispanic	7,111



<u>AGE</u>

Age	# of Deaths
<0-4	*
5-9	*
10-14	*
15-19	*
20-24	*
25-29	6
30-34	13
35-39	15
40-44	38
45-49	85
50-54	148
55-59	239
60-64	430
65-69	620
70-74	743
75-79	883
80-84	1,060
85-89	1,291
90-94	1,260
95-99	601
100-104	106
105-109	11



## PLACE OF DEATH

Based on national standards, the place of death is categorized as shown above. The place of death of the decedent is reported by the medical certifier, such as a physician, CRNP, or coroner, based on the physical location where the death occurred.

\*Counts less than 5 are suppressed.

Place of Death	# of Deaths
Hospice	170
Hospital	3,859
Long-Term Living	3,267
Residence	259
Other	3



#### COMORBIDITIES

Due to the novel nature of COVID-19, this is a list of comorbidities currently being tracked in Pennsylvania. This subset of comorbidities should not be interpreted as a list of conditions that caused an individual to be more suspectable to the disease. Since an individual may have multiple comorbidities, this count is not mutually exclusive. For instance, a decedent with hypertension and diabetes will be counted in both comorbidity types.

At the time of this reporting, approximately 37% of death records did not include comorbidity data. While medical certifiers are encouraged to include comorbidities that significantly contributed to the death, medical certifiers often underreport comorbidity data.

Comorbidities Grouped by Classification		
Cancer	344	
Cardio: Congestive Heart Failure	512	
Coronary Artery Disease	581	
Hypertension	1,488	
Immuno: HIV	14	
Organ Transplant	13	
Kidney: Chronic	491	
End-Stage Renal	165	
Liver: Chronic	8	
Cirrhosis	36	
Metabolic: Diabetes	938	
Obesity	161	
Neuro: Dementia	1,609	
Parkinson's	183	
Respiratory: Asthma	60	
COPD	603	
Sleep Apnea	60	

Comorbidities in Descending Order	
Neuro: Dementia	1,609
Cardio: Hypertension	1,488
Metabolic: Diabetes	938
Respiratory: COPD	603
Cardio: Coronary Artery Disease	581
Cardio: Congestive Heart Failure	512
Kidney: Chronic	491
Cancer	344
Neuro: Parkinson's	183
Kidney: End-Stage Renal	165
Metabolic: Obesity	161
Respiratory: Asthma	60
Respiratory: Sleep Apnea	60
Liver: Cirrhosis	36
Immuno: HIV	14
Immuno: Organ Transplant	13
Liver: Chronic	8