#denotes NCAA record

Prior to 2002, the NCAA only recognized regular-season games for records-keeping purposes. Beginning in 2002, all postseason games are now included in league and NCAA records. I-AA playoff games prior to 2002 still are not factored into league or NCAA records.

Individual Player Records ALL-PURPOSE YARDS

Game:

- 373, Aaron Stecker, WIU, vs. S. Illinois, 1997
- 331, M. Abdulqaadir, SIU, vs. W. Va. Tech, 2002
- 329, Keith Williams, SMS, vs. Illinois State, 1985
- 317, Keith Williams, SMS, vs. Nicholls State, 1985
- 316, Marquis Mosely, ILS, vs. UNI, 1997
- 312, M. Abdulqaadir, SIU, vs. E. Michigan, 2002
- 305, Aveion Cason, ILS, vs. SMS, 1999
- 301, Frisman Jackson, WIU, vs. Southern Utah, 2001
- 301, Tony Gilbert, SMS, vs. Alcorn State, 1989
- 295, Michael Cosey, SMS, vs. Indiana State, 1996
- 291, Ray Fouchea, ILS, vs. Buffalo, 1996
- 290, Coe Bonner, SIU, vs. Illinois State, 1996
- 287, Mike Furrey, UNI, vs. Western Illinois, 1999
- 286, Frisman Jackson, WIU, vs. Indiana State, 2001

Season:

- 2,245, Aaron Stecker, Western Illinois, 1997
- 2,142, Karlton Carpenter, Southern Illinois, 1998
- 2,014, David Wright, Indiana State, 1992
- 2,008, Michael Cosey, SMS, 1996
- 2,007, Jamie Jones, Eastern Illinois, 1991
- 2,004, Cornell Craig, Southern Illinois, 1999
- 1,943, Keith Williams, SMS, 1985
- 1,943, Jon Frazier, Western Ky., 2002 (15 games)
- 1.847. Carl Bovd. UNI. 1987
- 1,762, Toby Davis, Illinois State, 1992
- 1,745, Kenny Shedd, UNI, 1992

Career:

- 5,583, Jamie Jones, Eastern Illinois, 1988-91
- 5,341, David Wright, Indiana State, 1992-95
- 4,580, Tony Gilbert, SMS, 1986-89
- 4,557, Cornell Craig, Southern Illinois, 1996-99
- 4,454, Mike Furrey, UNI, 1997-99
- 4,372, Karlton Carpenter, S. Illinois, 1995-99
- 4,363, Toby Davis, Illinois State, 1989-92

TOTAL OFFENSE

Game:

- 548, Ryan Helming, UNI, vs. Western Illinois, 1999
- 517, Kevin Glenn, ILS, vs. UNI, 1998
- 507, Sean Payton, EIU, vs. Saginaw Valley, 1985
- 483, Sam Clemons, WIU, vs. Indiana State, 2001
- 470, Kevin Glenn, ILS, vs. Western Illinois, 1997
- 469, DeAndre Smith, SMS, vs. Tulsa, 1990

Season:

- 3,528, Ryan Helming, UNI, 2000
- 3,469, Ryan Helming, UNI, 1999
- 3.397. Sean Payton, Eastern Illinois, 1986
- 3,304, Sherard Poteete, Southern Illinois, 1999
- 3,167, Russ Michna, W. Illinois, 2002 (13 games)
- 3,114, Mike Smith, UNI, 1986
- 3,005, Sean Payton, Eastern Illinois, 1985
- 3,005, Kevin Glenn, Illinois State, 1998
- 2,768, Jay Rodgers, SMS, 1999
- 2,749, Sam Clemons, Western Illinois, 2001
- 2,697, Derek Jensen, SMS, 1998

- 9,217, Ryan Helming, UNI, 1997-00
- 8,522, Kevin Glenn, Illinois State, 1997-00
- 7,816, Paul Singer, Western Illinois, 1985-88
- 7,460, Mike Smith, UNI, 1985-87
- 7,326, Jeremy Hoog, SMS, 1994-97
- 7,036, Jeff Ryan, Youngstown State, 1998-01
- 6,813, Jay Johnson, UNI, 1989-92

6,402, Sean Payton, Eastern Illinois, 1985-86 6,317, Jeff Thorne, Eastern Illinois, 1990-93 5,653, DeAndre Smith, SMS, 1987-90

POINTS SCORED

Game:

- 36, M. Abdulqaadir, SIU, vs. W. Virginia Tech, 2002 30, Keith Williams, SMS, vs. Truman State, 1985
- 24 several

Season:

- 150, Aaron Stecker, Western Illinois, 1997
- 132, P.J. Mays, Youngstown State, 2001
- 128, Muhammad Abdulqaadir, Southern Illinois, 2002
- 120, Toby Davis, Illinois State, 1992
- 116, Justin Langan, W. Illinois, 2002 (13 games)
- 110, Charles Tharp, Western Illinois, 2000
- 109, Brian Mitchell, UNI, 1990
- 103, Wayne Boyer, SMS, 1996
- 103, Peter Martinez, Western Ky., 2002 (15 games)
- 102, DeAndre Smith, SMS, 1990
- 102, Karlton Carpenter, Southern Illinois, 1998 Career

278, Brian Mitchell, UNI, 1989-91

- 270, P.J. Mays, Youngstown State, 2000-02
- 266, Todd Kurz, Illinois State, 1993-96
- 256, Dedric Ward, UNI, 1993-96
- 254, Keith Jones, Western Illinois, 1994-97
- 248, Mackenzie Hoambrecker, UNI, 2000-02
- 247. Wavne Bover, SMS, 1993-96
- 238, Toby Davis, Illinois State, 1989-92
- 234, Aaron Stecker, Western Illinois, 1997-98
- 234. Scott Everhart. Southern Illinois. 1999-02
- 228, Tom Koutsos, Southern Illinois, 1999-present
- 225, Travis Brawner, SMS, 1997-99
- 222, Cornell Craig, Southern Illinois, 1996-99
- 222, Willie High, Eastern Illinois, 1992-95
- 222, Adrian Brown, Youngstown State, 1997-99
- 216, DeAndre Smith, SMS, 1987-90


TOUCHDOWNS SCORED

Game:

- 6, M. Abdulqaadir, SIU, vs. W. Virginia Tech, 2002
- 5, Keith Williams, SMS, vs. Truman State, 1985
- 4. several

Season:

- 25. Aaron Stecker, Western Illinois, 1997
- 22, P.J. Mays, Youngstown State, 2001
- 21, Muhammad Abdulqaadir, Southern Illinois, 2002



QB Ryan Helming (1997-00) of UNI is the all-time leader in Gateway history with 9,089 career passing yards.

- 20, Toby Davis, Illinois State, 1992
- 18, Charles Tharp, Western Illinois, 2000
- 17, DeAndre Smith, SMS, 1990
- 17, Jeff Stovall, UNI, 1993
- 17, Karlton Carpenter, Southern Illinois, 1998
- 45, P.J. Mays, Youngstown State, 2000-02
- 44. Jeff Stovall, UNI, 1993-96
- 43, Dedric Ward, UNI, 1993-96
- 39, Toby Davis, Illinois State, 1989-92
- 39, Aaron Stecker, Western Illinois, 1997-98
- 38, Tom Koutsos, Southern Illinois, 1999-present
- 37, Willie High, Eastern Illinois, 1992-95
- 37, Cornell Craig, Southern Illinois, 1996-99
- 37, Adrian Brown, Youngstown State, 1997-99
- 36, DeAndre Smith, SMS, 1987-90

EXTRA POINTS KICKED

Game:

- 11, Doug Jackson, UNI, vs. Wayne State, 1988
- 11, Keith Jones, WIU, vs. Iowa Wesleyan, 1995
- 10, Keith Jones, WIU, vs. Murray State, 1994
- 10, Joe Lopez, WIU, vs. Morgan State, 2000
- 10, Scott Everhart, SIU, vs. W. Virginia Tech, 2002 Season:
- 56, Justin Langan, Western Illinois, 2002 (13 games)
- 49, Peter Martinez, Western Ky., 2002 (15 games)
- 47, Rich Ehmke, Eastern Illinois, 1986
- 46, Brian Stegall, UNI, 1999
- 46, Travis Brawner, SMS, 1999
- 45, Scott Everhart, Southern Illinois, 1999
- 44, Richard Grote, SMS, 1990
- 44, Joe Lopez, Western Illinois, 2000
- 44, Mackenzie Hoambrecker, UNI, 2000
- 42. Chris Potthast, SMS, 1989 42, Travis Brawner, SMS, 1998

- 137, Keith Jones, Western Illinois, 1994-97
- 126, Scott Everhart, Southern Illinois, 1999-02
- 123, Jake Strader, Illinois State, 1997-00
- 122, Steve Largent, Eastern Illinois, 1992-95
- 111, Travis Brawner, SMS, 1997-99
- 109, Richard Grote, SMS, 1990-92 107, Joe Lopez, Western Illinois, 1998-00
- 101, Brian Mitchell, UNI, 1989-91 100, Wayne Boyer, SMS, 1993-96

CONSECUTIVE EXTRA POINTS

- Season:
- 42, Travis Brawner, SMS, 1998
- 40, Brian Mitchell, UNI, 1991

38, Justin Langan, Western Illinois, 2002 35, Brian Long, SMS, 2001

34, Chris Potthast, SMS, 1989

101, Brian Mitchell, UNI, 1989-91

Multi-Seasons:

73, Steve Largent, Eastern Illinois, 1992-94 **FIELD GOALS**

- Game:
- 5, Rich Ehmke, E. Illinois, vs. Winona St., 1986
- 5, Brian Mitchell, UNI, vs. Idaho, 1991
- 5, Mackenzie Hoambrecker, UNI, vs. Cal Poly, 2002 5, Mackenzie Hoambrecker, UNI, vs. YSU, 2002
- #26, Brian Mitchell, UNI, 1990
- 25, Wayne Boyer, SMS, 1996 25, Mackenzie Hoambrecker, UNI, 2002
- 21, Travis Brawner, SMS, 1997
- 20, Justin Langan, Western Illinois, 2002 (13 games)
- 59, Brian Mitchell, UNI, 1989-91 59, Todd Kurz, Illinois State, 1993-96

52, Mackenzie Hoambrecker, UNI, 2000-02 49, Wayne Boyer, SMS, 1993-96

CONSECUTIVE FIELD GOALS #26, Brian Mitchell, UNI, 1989-91



Aaron Stecker, seen here with the NFL's Tampa Bay, set the league's single-season mark with 1,957 yards in 1997.

TWO 50-YARDERS, SAME GAME

57, 52, Wayne Boyer, SMS, vs. Truman State, 1996

55, 53, Wayne Boyer, SMS, vs. Jacksonville, 1996 52, 54, Mike Megyesi, INS, vs. Murray State, 2002

50, 53, Justin Langan, WIU, vs. YSU, 2002

RUSHING ATTEMPTS

Game:

- 48, Willie High, EIU, vs. UNI, 1993
- 47, Toby Davis, ILS, vs. Southern Illinois, 1992 46, Tank Corner, UNI, vs. Southern Illinois, 1992
- 43, Derrick Franklin, INS, vs. Illinois State, 1990
- 43, Adam Benge, UNI, vs. Youngstown State, 1998
- 43, M. Abdulqaadir, SIU, vs. E. Michigan, 2002 42, Karlton Carpenter, SIU, vs. W. Illinois, 1998
- 41, Willie High, EIU, vs. Southern Illinois, 1993
- 41, Michael Cosey, SMS, vs. Illinois State, 1995 Season:
- 341, Toby Davis, Illinois State, 1992
- 323, Karlton Carpenter, Southern Illinois, 1998
- 318, Derrick Franklin, Indiana State, 1991
- 314, Willie High, Eastern Illinois, 1995
- 303, Jon Frazier, Western Ky., 2002 (15 games)
- 298, Aaron Stecker, Western Illinois, 1997
- 297, Willie High, Eastern Illinois, 1994
- 297, Tom Koutsos, Southern Illinois, 2000
- 293, Michael Cosey, SMS, 1996
- 284, Derrick Franklin, Indiana State, 1990

Career:

- 913, Willie High, Eastern Illinois, 1992-95
- 825, Toby Davis, Illinois State, 1989-92
- 801, Tom Koutsos, Southern Illinois, 1999-present
- 784. David Wright, Indiana State, 1992-95
- 750, Jeff Stovall, UNI, 1993-96
- 735, Adam Benge, UNI, 1998-99, 2001-02
- 727, Jamie Jones, Eastern Illinois, 1988-91
- 710, Derrick Franklin, Indiana State, 1989-91
- 663, Karlton Carpenter, S. Illinois, 1995-99
- 651, P.J. Mays, Youngstown State, 2000-02
- 620, Willie Watts, Illinois State, 1998-01
- 560, Adrian Brown, Youngstown State, 1997-99
- 558, DeAndre Smith, SMS, 1987-90
- 550, Aaron Stecker, Western Illinois, 1997-98

RUSHING YARDS

- Game (there have been 52 200-yard games) 312, M. Abdulqaadir, SIU, vs. E. Michigan, 2002
- 289, Aaron Stecker, WIU, vs. Southern Illinois, 1997
- 264, M. Abdulgaadir, SIU, vs. W. Va. Tech, 2002
- 261, M. Abdulgaadir, SIU, vs. Western Illinois, 2002

- 255, Toby Davis, ILS, vs. SE Missouri State, 1991
- 254, Tank Corner, UNI, vs. Southern Illinois, 1992
- 253, Derrick Franklin, INS, vs. Murray State, 1990
- 249, Aaron Stecker, WIU, vs. SMS, 1997
- 248, Toby Davis, ILS, vs. Southern Illinois, 1992 248, Jeff Stovall, UNI, vs. Southern Illinois, 1996
- 248, Maurice Daniels, SMS, vs. CS-Northridge, 1998
- 245, Donte Pimpleton, WKU, vs. Illinois State, 2001
- 244. Aaron Stecker, WIU. vs. Alcorn State, 1997
- 240, Willie High, EIU, vs. Northwestern State, 1993 240, Michael Cosey, SMS, vs. Jacksonville, 1996
- 237, Derrick Franklin, INS, vs. S. Illinois, 1991
- 237, Aaron Stecker, WIU, vs. Illinois State, 1997 235. Vic Northern, ILS, vs. Missouri-Rolla, 1988
- 233, Karlton Carpenter, SIU, vs. YSU, 1998
- Season (there have been 45 1,000-yard rushers) 1,957, Aaron Stecker, Western Illinois, 1997
- 1,892, Karlton Carpenter, Southern Illinois, 1998
- 1,561, Toby Davis, Illinois State, 1992
- 1,537, Jon Frazier, Western Ky., 2002 (15 games)
- 1,523, Charles Tharp, Western Illinois, 2000
- 1,505, Derrick Franklin, Indiana State, 1991
- 1,487, Willie High, Eastern Illinois, 1993
- 1.458. Willie High. Eastern Illinois. 1995
- 1,453, Michael Cosey, SMS, 1996
- 1,446, P.J. Mays, Youngstown State, 2001
- 1,403, Jamie Jones, Eastern Illinois, 1991
- 1,331, Muhammad Abdulgaadir, SIU, 2002
- 1,313, David Wright, Indiana State, 1992
- 1,311, Charles Tharp, Western Illinois, 1999
- 1,310, Brian Knuckles, Western Illinois, 1996
- 1,301, Derrick Franklin, Indiana State, 1990
- 1,284, P.J. Mays, Youngstown State, 2002
- 1,262, David Wright, Indiana State, 1993
- 1,257, Tom Koutsos, Southern Illinois, 2000 1,234, Coe Bonner, Southern Illinois, 1996
- Career:
- 4,231, Willie High, Eastern Illinois, 1992-95
- 4,181, David Wright, Indiana State, 1992-95 3,747, Tom Koutsos, Southern Illinois, 1999-present
- 3,702, Toby Davis, Illinois State, 1989-92
- 3,476, P.J. Mays, Youngstown State, 2000-02
- 3,466, Jamie Jones, Eastern Illinois, 1988-91
- 3,452, Jeff Stovall, UNI, 1993-96
- 3,406, Adam Benge, UNI, 1998-02
- 3,231, Derrick Franklin, Indiana State, 1989-91
- 3,178, Karlton Carpenter, So. Illinois, 1995-99
- 3,115, Willie Watts, Illinois State, 1999-01
- 3,081, Aaron Stecker, Western Illinois, 1997-98
- 2,834, Charles Tharp, Western Illinois, 1999-00
- 2,708, Carl Boyd, UNI, 1985-87
- 2,641, Errol Peebles, UNI, 1985-88
- 2,549, Jeff Stovall, UNI, 1992-95
- 2,536, Adrian Brown, Youngstown State, 1997-99
- 2,363, Kendall McDonald, Western Illinois, 1992-94

TOUCHDOWNS RUSHING

Game:

- 5, M. Abdulqaadir, SIU, vs. W. Virginia Tech, 2002
- 4, Toby Davis, ILS, vs. Eastern Illinois, 1992
- 4, Brian Knuckles, WIU, vs. Cal Poly, 1996
- 4, Aaron Stecker, WIU, vs. SMS, 1997
- 4, Aaron Stecker, WIU, vs. Illinois State, 1997
- 4, Karlton Carpenter, SIU, vs. Illinois State, 1998
- 4, Aveion Cason, ILS, vs. Southern Illinois, 1998 4, Derek Jensen, SMS, vs. Illinois State, 1998
- 4, Adam Benge, UNI, vs. Youngstown State, 1998
- 4. Charles Tharp, WIU, vs. UNI, 2000
- 4, P.J. Mays, YSU, vs. Indiana State, 2001 4, Tom Koutsos, SIU, vs. Kentucky Wesleyan, 2002
- 4, Zach Dechant, SMS, vs. SE Missouri State, 2002
- 4, M. Abdulqaadir, SIU, vs. Western Illinois, 2002
- 4, M. Abdulgaadir, SIU, vs. UNI, 2002

- 24, Aaron Stecker, Western Illinois, 1997
- 21, P.J. Mays, Youngstown State, 2001 20, Toby Davis, Illinois State, 1992
- 20, Muhammad Abdulgaadir, Southern Illinois, 2002
- 17. DeAndre Smith, SMS, 1990

- 17, Charles Tharp, Western Illinois, 2000
- 16, Jeff Stovall, UNI, 1993
- 16, Karlton Carpenter, Southern Illinois, 1998 Caree
- 43, Jeff Stovall, UNI, 1993-96
- 42, P.J. Mays, Youngstown State, 2000-02
- 38, Tom Koutsos, Southern Illinois, 1999-present
- 37, Toby Davis, Illinois State, 1989-92
- 37, Willie High, Eastern Illinois, 1992-95
- 36, Adrian Brown, Youngstown State, 1997-99
- 36, DeAndre Smith, SMS, 1987-90
- 36, Aaron Stecker, Western Illinois, 1997-98


MOST GAMES, 100+ YARDS RUSHING

Season:

- 10, Derrick Franklin, Indiana State, 1991
- 10, Karlton Carpenter, Southern Illinois, 1998
- 10, Charles Tharp, Western Illinois, 2000
- 9, Toby Davis, Illinois State, 1992
- 9, Michael Cosey, SMS, 1996
- 9, Aaron Stecker, Western Illinois, 1997
- 9, Charles Tharp, Western Illinois, 1999 9, Jon Frazier, Western Kentucky, 2002 (15 games)
- Career:
- 21, Willie High, Eastern Illinois, 1992-95
- 19, David Wright, Indiana State, 1992-95
- 19, Charles Tharp, Western Illinois, 1999-00 18, Tom Koutsos, Southern Illinois, 1999-present
- 17, Jamie Jones, Eastern Illinois, 1988-91
- 17, Toby Davis, Illinois State, 1989-92
- 17. Adam Benge, UNI, 1998-99, 2001-02
- 16, Aaron Stecker, Western Illinois, 1997-98
- 15, Derrick Franklin, Indiana State, 1989-91 15, Willie Watts, Illinois State, 1998-01

MOST PASS ATTEMPTS

- Game: 69, Ryan Helming, UNI, vs. Western Illinois, 1999
 - 66, Kevin Glenn, ILS, vs. Western Illinois, 1997
- 61, Kevin Glenn, ILS, vs. UNI, 1998 60, Scott Gabbert, SIU, vs. Northern Illinois, 1989
- 60, Ryan Helming, UNI, vs. Illinois State, 1999
- 494, Sean Payton, Eastern Illinois, 1985
- 423, Sean Payton, Eastern Illinois, 1986 418, Paul Singer, Western Illinois, 1987



Illinois State's Kevin Glenn ranks No. 2 on the all-time Gateway list with 1,119 career pass attempts from 1997-00.

#denotes NCAA record



Dedric Ward of UNI ended his career ranked second in the NCAA in all-time receiving yardage with 3,876 yards.

Career:

1,171, Paul Singer, Western Illinois, 1985-88

1 119 Kevin Glenn Illinois State 1997-00

1,093, Ryan Helming, UNI, 1997-00

1,042, Jeremy Hoog, SMS, 1994-97

MOST PASS COMPLETIONS

Game:

41, Scott Gabbert, SIU, vs. Northern Illinois, 1989

41, Kevin Glenn, ILS, vs. Western Illinois, 1997

256, Sean Payton, Eastern Illinois, 1985

253, Ryan Helming, UNI, 1999

239. Paul Singer, Western Illinois, 1987

231, Kevin Glenn, Illinois State, 1998

222, Sean Payton, Eastern Illinois, 1986

219, Ryan Helming, UNI, 2000

208, Derek Jensen, SMS, 1998

206, Jay Rodgers, SMS, 1999

203, Sherard Poteete, Southern Illinois, 1999 Career:

662, Ryan Helming, UNI, 1997-00

646, Paul Singer, Western Illinois, 1985-88

645, Kevin Glenn, Illinois State, 1997-00 569, Jeremy Hoog, SMS, 1994-97

536, Jeff Thorne, Eastern Illinois, 1990-93

518, Mike Smith, UNI, 1985-87

COMPLETION PERCENTAGE

Season:

.6498, Jeff Hecklinski, Western Illinois, 1997

.6477, Donny Simmons, Western Illinois, 1992

.6381, Kevin Glenn, Illinois State, 1998 .6351, Jeff Hecklinski, Western Illinois, 1996

.6348, Demond Tidwell, Youngstown State, 1997

.6319, Jay Rodgers, SMS, 1999

.6283, Sam Clemons, Western Illinois, 2000

.6277, Ryan Helming, UNI, 1999

.627, Mike Smith, UNI, 1986

Career (minimum 400 attempts):

.610, Donny Simmons, Western Illinois, 1991-92

.6057, Ryan Helming, UNI, 1997-00 .5807, Sam Clemons, Western Illinois, 2000-01

.5764, Kevin Glenn, Illinois State, 1997-00

.5716, Jeff Ryan, Youngstown State, 1998-01

.570, DeAndre Smith, SMS, 1987-90

CONSECUTIVE COMPLETIONS

#20, Austin Moherman, SMS, vs. Indiana State, 2000 17, Sean Payton, EIU, vs. Western Kentucky, 1986

17, Sam Clemons, WIU, vs. Indiana State, 2001 14, Donny Simmons, WIU, vs. Mo. Western, 1992

13, Kevin Cox, INS, vs. Southern Illinois, 1995

11. Mike Smith. UNI. vs. Indiana State. 1986

11, Danny Barnett, ILS, vs. Washburn/WIU, 1994 11, Griff Jurgens, UNI, vs. Indiana State, 2001

PASSING YARDS

Game (there have been 13 400-yard games):

541, Ryan Helming, UNI, vs. Western Illinois, 1999

509, Sean Payton, EIU, vs. Saginaw Valley, 1985

472, Sam Clemons, WIU, vs. Indiana State, 2001

457, Kevin Glenn, ILS, vs. UNI, 1998

446, Kevin Glenn, ILS, vs. Western Illinois, 1997

419, Ryan Helming, UNI, vs. Indiana State, 1999

414, Kevin Glenn, ILS, vs. Southern Utah, 1998

413, Mike Smith, UNI, vs. McNeese State, 1986 410, Ryan Helming, UNI, vs. SMS, 2000

407, Paul Singer, WIU, vs. Western Kentucky, 1988

405, DeAndre Smith, SMS, vs. Tulsa, 1990

401, Donny Simmons, WIU, vs. Indiana State, 1992

400, Sean Payton, EIU, vs. Southern Illinois, 1986

399, Sherard Poteete, SIU, vs. Murray State, 1999

397, Jay Johnson, UNI, vs. Southern Illinois, 1990 Season:

3,469, Ryan Helming, UNI, 1999

3.456. Sean Payton, Eastern Illinois, 1986

3,146, Sean Payton, Eastern Illinois, 1985

3,145, Ryan Helming, UNI, 2000

3,125, Mike Smith, UNI, 1986

3,037, Russ Michna, W. Illinois, 2002 (13 games)

2,818, Kevin Glenn, Illinois State, 1998

2,777, Sherard Poteete, Southern Illinois, 1999

2,768, Jay Johnson, UNI, 1990

2,741, Jay Rodgers, SMS, 1999

2,639, Paul Singer, Western Illinois, 1988

Career:

9,089, Ryan Helming, UNI, 1997-00

8,032, Kevin Glenn, Illinois State, 1997-00

7,850, Paul Singer, Western Illinois, 1985-88

7,493, Mike Smith, UNI, 1985-87

7,049, Jay Johnson, UNI, 1989-92

6,959, Jeremy Hoog, SMS, 1994-97

6,602, Sean Payton, Eastern Illinois, 1985-86 6,578, Jeff Thorne, Eastern Illinois, 1990-93

5,322, Jeff Ryan, Youngstown State, 1998-01

5,139, John Sahm, Indiana State, 1986-89

TOUCHDOWN PASSES THROWN

6, Mike Smith, UNI, vs. McNeese State, 1986

6, Kevin Glenn, ILS, vs. St. Francis, 1998

6, Sherard Poteete, SIU, vs. Murray State, 1999

5, several times

Season

31, Ryan Helming, UNI, 1999

30, Ryan Helming, UNI, 2000

27, Mike Smith, UNI, 1986

25, Donny Simmons, Western Illinois, 1992

25, Kevin Glenn, Illinois State, 1998

24, Sherard Poteete, Southern Illinois, 1999

24, Jay Rodgers, SMS, 1999

23, Sean Payton, Eastern Illinois, 1986

23, Russ Michna, Western Illinois, 2002 (13 games)

22, Sean Payton, Eastern Illinois, 1985

22, Scott Gabbert, Southern Illinois, 1992

22, Paul Singer, Western Illinois, 1987 Career:

77, Ryan Helming, UNI, 1997-00

61, Paul Singer, Western Illinois, 1985-88

61, Kevin Glenn, Illinois State, 1997-00

56, Mike Smith, UNI, 1985-87

50, Jay Johnson, UNI, 1989-92

45, Sean Payton, Eastern Illinois, 1985-86

44, Jeff Ryan, Youngstown State, 1998-01

44, Jeff Thorne, Eastern Illinois, 1990-93

37, Scott Gabbert, Southern Illinois, 1989-92

36, Jeremy Hoog, SMS, 1994-97

MOST PASS RECEPTIONS

Game:

14, Eddie Berlin, UNI, vs. Western Illinois, 1999

14, Frisman Jackson, WIU, vs. Indiana St., 2001

13, Darnell Jones, ILS, vs. Western Illinois, 1997

13, Demeris Johnson, WIU, vs. Indiana St., 1992

13, Cornell Craig, SIU, vs. Indiana State, 1998

13, Mike Furrey, UNI, vs. Western Illinois, 1999

13, Jeff Hewitt, SMS, vs. Indiana State, 2000

13, Marlus Mays, UNI, vs. Western Illinois, 2002

12, Calvin Pierce, EIU, vs. Truman State, 1985

12, Calvin Pierce, EIU, vs. Saginaw Valley, 1985

12, Roy Banks, EIU, vs. Saginaw Valley, 1985

12, Marquis Mosely, ILS, vs. UNI, 1997

12, Rickey Garrett, ILS, vs. Southern Utah, 1998

12, Eddie Berlin, UNI, vs. Southern Illinois, 1998

12, Cornell Craig, SIU, vs. Indiana State, 1999

12, Eddie Berlin, UNI, vs. SMS, 2000

Season: 86, Mike Furrey, UNI, 1998

82, Mike Furrey, UNI, 1997

77, Cornell Craig, Southern Illinois, 1999

74, Mike Furrey, UNI, 1999

74, Eddie Berlin, UNI, 2000

72, Rickey Garrett, Illinois State, 1998

70, Stacy Coleman, W. Illinois, 2002 (13 games)

65, Calvin Pierce, Eastern Illinois, 1986

65, DuWayne Pitts, Eastern Illinois, 1985

65, Eddie Berlin, UNI, 1998 64, Cornell Craig, Southern Illinois, 1998

64, Eddie Berlin, UNI, 1999

62, Jake Soliday, UNI, 2000

61, Marquis Mosely, Illinois State, 1997 60, Calvin Pierce, Eastern Illinois, 1985

Career:

249, Eddie Berlin, UNI, 1997-00

242, Mike Furrey, UNI, 1997-99 207, Cornell Craig, Southern Illinois, 1996-99

176, Dedric Ward, UNI, 1993-96

162, Rickey Garrett, Illinois State, 1996-99 144, Gunnard Twyner, Western Illinois, 1993-95

137, Chance Thurman, SMS, 1996-99

136, Jason Cannon, SMS, 1995-97

135, Rodney Porter, Indiana State, 1986-89

132, Carl Boyd, UNI, 1985-87

130, Steve Williams, Western Illinois, 1986-89

127, Jake Soliday, UNI, 1998-01 125, Calvin Pierce, Eastern Illinois, 1985-86

125, Reggie Fowler, Southern Illinois, 1994-97

RECEIVING YARDS

Game (there have been 18 200-yard games):

286, Mike Furrey, UNI, vs. Western Illinois, 1999 286, Frisman Jackson, WIU, vs. Indiana St., 2001

266, Frisman Jackson, WIU, vs. S. Utah, 2001 259, Rickey Garrett, ILS, vs. Southern Utah, 1998

253, Chris Johnson, INS, vs. Illinois State, 1986

247, Dedric Ward, UNI, vs. Illinois State, 1996

245, Dedric Ward, UNI, vs. William & Mary, 1996 238, Calvin Pierce, EIU, vs. SMS, 1986

223, Jason Cannon, SMS, vs. W. Illinois, 1995

219, Cornell Craig, SIU, vs. Illinois State, 1997

219, Marlus Mays, UNI, vs. Western Illinois, 2002 215, Stacy Coleman, WIU, vs. N. Illinois, 2002

214, Dedric Ward, UNI, vs. Indiana State, 1996

214, Elliott Giles, YSU, vs. Montana, 1999 205, Dedric Ward, UNI, vs. Southern Illinois, 1995

205. Jeff Hewitt, SMS, vs. Indiana State, 2000 203, Dedric Ward, UNI, vs. Western Illinois, 1995

201, Ralph Stewart, EIU, vs. S. Illinois, 1988

Season (there have been 15 1,000-yard receivers):

- 1,419, Cornell Craig, Southern Illinois, 1999
- 1,291, Mike Furrey, UNI, 1997
- 1,200, Calvin Pierce, Eastern Illinois, 1986
- 1,195, Eddie Berlin, UNI, 2000
- 1,179, Mike Furrey, UNI, 1999
- 1,169, Dedric Ward, UNI, 1996
- 1,164, Dedric Ward, UNI, 1995
- 1,154, Rickey Garrett, Illinois State, 1998
- 1,103, Stacy Coleman, W. Illinois, 2002 (13 games)
- 1,074, Mike Furrey, UNI, 1998
- 1,071, Steve Elmlinger, Indiana State, 1988
- 1,041, Frisman Jackson, Western Illinois, 2001
- 1,036, Cornell Craig, Southern Illinois, 1997
- 1,014, Roy Banks, Eastern Illinois, 1986
- 1,006, Dedric Ward, UNI, 1994

Career:

- 3,876, Dedric Ward, UNI, 1993-96
- 3,735, Eddie Berlin, UNI, 1997-00
- 3,544, Mike Furrey, UNI, 1997-99
- 3,508, Cornell Craig, Southern Illinois, 1996-99
- 2,558, Rickey Garrett, Illinois State, 1996-99
- 2,243, Kenny Shedd, UNI, 1989-92
- 2,243, Gunnard Twyner, Western Illinois, 1993-95
- 2,100, Calvin Pierce, Eastern Illinois, 1985-86
- 2,014, Vito Golson, Illinois State, 1999-02
- 1,987, Carl Boyd, UNI, 1985-87
- 1,971, Chance Thurman, SMS, 1996-99 1,913, Jason Cannon, SMS, 1995-97
- 1,906, Rodney Porter, Indiana State, 1986-89
- 1,897, Alonzo Clayton, UNI, 1994-97
- 1.891. Steve Williams. Western Illinois. 1987-89
- 1,856, Jake Soliday, UNI, 1998-01
- 1,831, Roy Banks, Eastern Illinois, 1985-86

TOUCHDOWN PASSES CAUGHT

Game:

- 4, Gunnard Twyner, WIU, vs. Buffalo, 1994
- 4, Dedric Ward, UNI, vs. Western Illinois, 1995
- 4, Rickey Garrett, ILS, vs. Kentucky State, 1998
- 4, Rickey Garrett, ILS, vs. Southern Utah, 1998
 - 16, Eddie Berlin, UNI, 2000
 - 15, Cornell Craig, Southern Illinois, 1999
 - 14, Dedric Ward, UNI, 1996
 - 13, Rickey Garrett, Illinois State, 1998
- 12, Demeris Johnson, Western Illinois, 1992
- 12, Dedric Ward, UNI, 1995
- 11, Roy Banks, Eastern Illinois, 1986 Career:

- 41, Dedric Ward, UNI, 1993-96
- 37, Cornell Craig, Southern Illinois, 1996-99
- 34, Eddie Berlin, UNI, 1997-00
- 27, Mike Furrey, UNI, 1997-99
- 22, Rickey Garrett, Illinois State, 1996-99 20, Billy Swain, Southern Illinois, 1990-93
- 20, Kenny Shedd, UNI, 1989-92
- 19, Steve Williams, Western Illinois, 1987-89
- 18, Jeff Hewitt, SMS, 1998-00
- 17, LaVance Banks, Southern Illinois, 1991-93
- 17, Demeris Johnson, Western Illinois, 1991-92
- 17, Jason Cannon, SMS, 1995-97
- 17, Vito Golson, Illinois State, 1999-02

CONSECUTIVE GAMES W/CATCH

- 44, Eddie Berlin, UNI, 1997-00
- 38, Cornell Craig, Southern Illinois, 1996-99
- 33, Gunnard Twyner, Western Illinois, 1993-95
- 33, Jason Cannon, SMS, 1995-97
- 33, Mike Furrey, UNI, 1997-99
- 29, Vito Golson, Illinois State, 1999-02
- 27, Dedric Ward, UNI, 1993-96
- 27, Jake Soliday, UNI, 1998-01
- 25, Steve Williams, Western Illinois, 1987-89

MOST PUNTS

- 13, Chris Hurst, SMS, vs. McNeese State, 1995
- 12, Jake Strader, ILS, vs. Minnesota, 1999

- 12, Eddie Pena, SMS, vs. McNeese State, 2000
- 11, Jon Frangoulis, SMS, vs. La. Tech, 1987
- 11, David Peters, SIU, vs. Western Illinois, 1989
- 11, Mark Gagliano, SIU, vs. UNI, 1995
- 11, Todd Kurz, ILS, vs. North Texas, 1996
- 11, John Amitrano, SIU, vs. Murray State, 1998 11, Troy Maskel, ILS, vs. Western Kentucky, 2002
- 79, Mark Gagliano, Southern Illinois, 1994
- 77, Drew Morrison, Southern Illinois, 1986
- 74, Mark Gagliano, Southern Illinois, 1995 74, Patrick Jordan, Indiana State, 2000
- 73, Travis Brawner, SMS, 1997
- 73, Mike Krause, Western Illinois, 1989
- 73, Eddie Pena, SMS, 2000

Career:

280, Mike Krause, Western Illinois, 1985-89

- 264, Mark Gagliano, Southern Illinois, 1993-96
- 262, Mike McCabe, Illinois State, 1985-88

PUNTING YARDS

Game:

- 533, Chris Hurst, SMS, vs. McNeese State, 1995
- 527, Jake Strader, ILS, vs. Minnesota, 1999
- 513, John Amitrano, SIU, vs. Murray State, 1998
- 498, Mark Gagliano, SIU, vs. UNI, 1995
- 479, Eddie Pena, SMS, vs. McNeese State, 2000
- 457, Wayne Boyer, SMS, vs. Okla. State, 1996
- 454, Troy Maskel, ILS, vs. Western Kentucky, 2002
- 449, Jon Frangoulis, SMS, vs. La. Tech, 1987 Season:
- 3.274. Mark Gagliano. Southern Illinois. 1994 3,040, John Amitrano, Southern Illinois, 1997
- 3,024, Mike McCabe, Illinois State, 1988 Career: 11,313, Mike Krause, Western Illinois, 1985-89 10,804, Mark Gagliano, Southern Illinois, 1993-96

PUNTING AVERAGE

Game (min. 3 punts):

- 61.5, Mike Scifres, WIU, vs. S. Utah, 2002 (4-246)
- 56.8, Mike Scifres, WIU, vs. YSU, 2002 (4-227)
- 56.3, Mike Scifres, WIU, vs. SHSU, 2001 (3-169)
- 56.3, Mike Scifres, WIU, vs. Drake, 2002 (3-169)
- 56.0, Jeff Baker, WIU, vs. UNI, 1998 (4-224 yds.)
- 54.7, Ryan Hoffman, ILS, vs. UNI, 2001 (3-164 yds.)
- 54.0, Mike Scifres, WIU, vs. YSU, 2000 (3-162 yds.)
- 53.4, Mark Gagliano, SIU, vs. C. Arkansas, 1996 52.8, Mark Gagliano, SIU, vs. Tenn.-Martin, 1996
- 52.8, Mike McCabe, ILS, vs. Indiana State, 1988 52.3, Mark Gagliano, SIU, vs. Winston-Salem, 1996

Illinois State's Ryan Szokola (1997-00) set a league single-season mark with 50 punt returns in 2000. He ranks second all-time with 81 career returns.

Season:

- 48.0, Mike Scifres, W. Illinois, 2002 (13 games)
- 45.0, Mark Gagliano, Southern Illinois, 1996
- 44.1, Mike McCabe, Illinois State, 1988
- 43.8, Jeff Baker, Western Illinois, 1998
- 43.6, Derrick Frost, UNI, 2002
- 43.1. Mike Scifres. Western Illinois. 2000
- 43.1, Clay Netusil, UNI, 1986

Career (minimum 100 punts):

- 43.35, Mike Scifres, Western Illinois, 1999-02
- 42.27, John Amitrano, Southern Illinois, 1997-98
- 41.2, Chris Hurst, SMS, 1994-95
- 41.14, Jake Strader, Illinois State, 1997-00
- 40.92, Mark Gagliano, Southern Illinois, 1993-96
- 40.4, Ross Schulte, Western Illinois, 1992-94
- 40.4, Mike Krause, Western Illinois, 1986-89

MOST KICKOFF RETURNS

Season:

- 35, Wes Anderson, UNI, 1988
- 32, Ray Fouchea, Illinois State, 1996

Career:

102, Tony Gilbert, SMS, 1986-89

YARDS GAINED ON KO RETURN

Season

845, Ray Fouchea, Illinois State, 1996

835, Wes Anderson, UNI, 1988

Career: 2,219, Tony Gilbert, SMS, 1986-89

MOST PUNT RETURNS

Season:

- 50, Ryan Szokola, Illinois State, 2000
- 48, Robbie Fresquez, SMS, 1995
- 45, Ashlee Frazier, Western Illinois, 2000 42, Larry Scally, Indiana State, 1996
- 40, Ben Sanderson, UNI, 2002

39, Chuck Calhoun, SMS, 1990

- Career:
- #123, Chuck Calhoun, SMS, 1990-93
- 81, Ryan Szokola, Illinois State, 1997-00
- 79, Craig Phillips, SMS, 1986-89
- 79, Kenny Shedd, UNI, 1989-92
- 78, Robbie Fresquez, SMS, 1994-95 77, Von Ganaway, Indiana State, 1990-93

YARDS GAINED ON PUNT RETURN

- Season:
- 525, Milo Popovic, UNI, 1989
- 517, Larry Scally, Indiana State, 1996 484, Antonio Veals, Western Ky., 2002
- 477. Kenny Shedd. UNI. 1992

464, Buck Phillips, Western Illinois, 1994

- Career:
- 1,081, Kenny Shedd, UNI, 1989-92
- 959, Chuck Calhoun, SMS, 1990-93 790, Milo Popovic, UNI, 1988-89

RETURNS (ANY TYPE) FOR A TD

782, Larry Scally, Indiana State, 1993-96

Game:

Season:

- 3, Buck Phillips, WIU, 1994 (2 punts, 1 interception) 2, Rory Lee, Western Illinois, 1993 (#2 kickoffs)
- 4, Kenny Shedd, UNI, 1992 (#4 punts)
- 4, Buck Phillips, W. Illinois, 1994 (3 punts, 1 int.)
- 2, held by several players

3, Ken Braden, SMS, 1985-87

- #7, Kenny Shedd, UNI, 1989-92 6, Buck Phillips, Western Illinois, 1994-95
- 3, Willie Beamon, UNI, 1989-90, 92
- 3, Larry Scally, Indiana State, 1993-96 3, Bryan Cox, Western Illinois, 1987-90
- 3, Ty Talton, UNI, 1995-98 3, Terrance Malone, UNI, 1995-98
- 3, Ryan Doak, UNI, 1997-00

#denotes NCAA record

LONG PLAYS

Field Goals

- 59, Mackenzie Hoambrecker, UNI, vs. SMS, 2002
- 58, Rich Ehmke, EIU, vs. UNI, 1986
- 57, Brian Mitchell, UNI, vs. Illinois State, 1991
- 57, Wayne Boyer, SMS, vs. Truman State, 1996
- 57. Mackenzie Hoambrecker, UNI, vs. Cal Polv. 2002
- 56, Mike Scifres, WIU, vs. UNI, 2000
- 56, Stephen Carroll, ILS, vs. Youngstown, 2002
- 55, Wayne Boyer, SMS, vs. Jacksonville St., 1996
- 55, Joe Lopez, WIU, vs. SMS, 1998
- 54, Danny Gasser, SMS, vs. C. Missouri, 1985
- 54, Richard Grote, SMS, vs. Washburn, 1990
- 54, Dan Helmer, UNI, vs. SMS, 1987
- 54, Mike Megyesi, INS, vs. Murray State, 2002 Rushing Plays
- #99, Phillip Collins, SMS, vs. WIU, 1989 (TD)
- 92, Aaron Stecker, WIU, vs. Truman State, 1997 (TD)
- 90, Donte Pimpleton, WKU, vs. ILS, 2001 (TD)
- 85, Todd Jochem, INS, vs. W. Illinois, 1989 (TD)
- 85, Paul Carney, SMS, vs. Illinois State, 1989 Passing Plays
- #99, Jay Johnson to Kenny Shedd, UNI, vs. Okla. St., 1990
- 98, Derek Jensen to Jason Cannon, SMS, vs. EIU, '95
- 98, Kevin Glenn to Rickey Garrett, ILS, vs. INS, 1998
- 97, Lester Anderson to Kevin Glenn, ILS, vs. Ball St., '93
- 96, Rick Fahnestock to Albert Brown, WIU, vs. UNI, 1986
- 96, Chris Berg to Dedric Ward, UNI, vs. WIU, 1995
- 93, Mike Smith to Carl Boyd, UNI, vs. SMS, 1986 93, Steve Beard to Dedric Ward, UNI, vs. INS, 1996 Punts
- 89, Mike Scifres, WIU, vs. SMS, 2000
- 85, Troy Lefever, YSU, vs. UNI, 2000
- 83, Drew Morrison, SIU, vs. Austin Peay, 1986
- 79, Steve Largent, EIU, vs. Western Illinois, 1994
- 76, Tim Mosley, UNI, vs. Indiana State, 1992
- 75, Jake Strader, ILS, vs. Youngstown State, 1997
- 75, Derrick Frost, UNI, vs. Indiana State, 2002
- 75, Mike Scifres, WIU, vs. Southern Utah, 2002
- 74, Mike Atzen, SMS, vs. Southern Illinois, 1986
- 74, Mike McCabe, ILS, vs. Indiana State, 1988
- 74, Pat Jordan, INS, vs. Murray State, 2002

Kickoff Returns

- #100, Chris Watson, EIU, vs. UNI, 1995
- #100, Marquis Mosely, ILS, vs. Buffalo, 1997
- #100. Aveion Cason, ILS, vs. SMS, 1999
- #100, Aveion Cason, ILS, vs. Western Illinois, 1999
- #100, JerMarsh Robinson, SIU, vs. Indiana St., 2000
- #100, Terry Tharps, WIU, vs. Sam Houston, 2001
- 99, Mel Mitchell, WKU, vs. McNeese State, 2001
- 98, Ty Kingsby, WIU, vs. Central Michigan, 1998
- 97, Charles Swann, INS, vs. W. Kentucky, 1990
- 97, Ty Talton, UNI, vs. Eastern Illinois, 1996
- 97, Matt Nelson, INS, vs. Western Kentucky, 1998
- Punt Returns
 - 95, Joseph Jefferson, WKU, vs. Illinois St., 2001
 - 89, Milo Popovic, UNI, vs. Illinois State, 1989 86, Jamaine Blalock, WIU, vs. Alcorn State, 1996
- 86, Larry Scally, INS, vs. St. Joseph's, 1996
- 86, Ashlee Frazier, WIU, vs. Mississippi Valley, 1999
- 86, Antonio Veals, WKU, vs. Murray State, 2002 Interception Returns for a TD

- 100, Moses Aimable, UNI, vs. W. Illinois, 1985
- 100, Ryan Doak, UNI, vs. Indiana State, 2000 98, Chris Klieman, UNI, vs. W. Illinois, 1989
- 92, K.J. Friday, WIU, vs. Mississippi Valley, 1999
- 84, Justin Jansen, UNI, vs. S.F. Austin, 2000
- 81, Henry Saxon, UNI, vs. W. Illinois, 1985
- 81. Willie Beamon, UNI, vs. E. Illinois, 1989
- 81, Bill Randles, ILS, vs. UNI, 1995
- 81, Jerome Peterson, UNI, vs. SMS, 1999

Fumble Returns

- 90, Sam Wilkerson, SIU, vs. SMS, 1996
- 90, Cornell Middlebrook, WIU, vs. UNI, 2002
- 88, Daryl Warren, SMS, vs. SE Missouri, 2001
- 79, Tony Albrinck, INS, vs. Southern Illinois, 1999
- 77, Joe Woods, ILS, vs. Western Illinois, 1991

INTERCEPTIONS

- 3, Jeff Smith, ILS, vs. Western Illinois, 1986
- 3, David Calhoun, ILS, vs. Southern Illinois, 1989
- 3, Adrion Smith, SMS, vs. Indiana State, 1991

- 3, Mike Williams, ILS, vs. Indiana State, 1993 Season:
- 7, Jeff Smith, Illinois State, 1986
- 7, R.L. Reynolds, Eastern Illinois, 1986
- 7, Adrion Smith, SMS, 1991

- 7, Ty Talton, UNI, 1996
- 7, Ryan Doak, UNI, 2000
- 7, LeVar Greene, Youngstown State, 2001
- 24, Adrion Smith, SMS, 1990-93
- 21, Jeff Smith, Illinois State, 1985-88
- 18, Ty Talton, UNI, 1995-98
- 17, Frank Spraggins, Western Illinois, 1994-97
- 14, R.L. Reynolds, Eastern Illinois, 1986-89

TACKLES

- 31, Tim Carver, EIU, vs. Texas-El Paso, 1994
- 29, Ian Dominelli, YSU, vs. Cal Poly, 1999
- 28, Rodney Harrison, WIU, vs. W. Kentucky, 1993

- 26, Edgerton Hartwell, WIU, vs. Elon College, 1999
- 26, Boomer Grigsby, ILS, vs. Youngstown St., 2002
- 25, Joe Woods, ILS, vs. SMS, 1991
- 25, Tim Lance, EIU, vs. Western Kentucky, 1990

- 180, Tim Johnson, Youngstown State, 1999
- 179, Tim Carver, Eastern Illinois, 1994
- 179, Boomer Grigsby, Illinois State, 2002
- 171, Dietrich Lapsley, Indiana State, 2002
- 169, Edgerton Hartwell, Western Illinois, 2000
- 163, Tim Johnson, Youngstown State, 2000
- 163, P.J. Jones, SMS, 2001
- 159, Charles Thompson, WKU, 2002 (15 games)

- 155, Kevin Kilgallon, Southern Illinois, 1988 155, James Milton, Western Illinois, 1998

- 528, Galen Scott, Illinois State, 1997-00
- 487, Corky Martin, SMS, 1997-00
- 472, Edgerton Hartwell, Western Illinois, 1998-00
- 461, Ken McMillan, Western Illinois, 1991-93
- 443, Chris Stevens, Illinois State, 1992-95
- 426, Jeff Mills, Eastern Illinois, 1985-86, 1988-89
- 426, Richard Moss, Indiana State, 1993-96 426, Matt Pedersen, UNI, 1996-99

- 3, Frank Spraggins, WIU, vs. SMS, 1994
- 3. Tv Talton, UNI, vs. Iowa, 1995
- 3, Orlando Rogers, SIU, vs. Tenn.-Martin, 1998
- 8, Willie Beamon, UNI, 1990

- 7, Emrick Wilcox, Western Illinois, 1988
- 7, Adrion Smith, SMS, 1992
- 7, Frank Spraggins, Western Illinois, 1994

- 29, Jeff Mills, EIU, vs. SMS, 1988
- 27, Galen Scott, ILS, vs. Southern Utah, 1998
- 26, Tony Pryor, INS, vs. Youngstown State, 1998
- 25, Chris Libaire, INS, vs. Eastern Illinois, 1995
- 25, Tim Johnson, YSU, vs. Indiana State, 1999
- 25, Tim Johnson, YSU, vs. Hofstra, 2000
- 187, Ian Dominelli, Youngstown State, 1999 183, Matt Soraghan, SMS, 1987
- 175, Galen Scott, Illinois State, 1998
- 168, Edgerton Hartwell, Western Illinois, 1999
- 159, James Houston, SMS, 1985
- 156, Wilbert Brown, Illinois State, 1991
- - 565, Tim Carver, Eastern Illinois, 1992-95
 - 500, P.J. Jones, SMS, 1998-01
- 470, Wilbert Brown, Illinois State, 1988-91
- 453, Ryan Doak, UNI, 1997-00

Bryan Cox holds the league record with 10 blocked kicks (1987-90). He aided New England to a Super Bowl victory.

SACKS

- Game:
 - 6, John Jurkovic, EIU, vs. SMS, 1986
 - 5, Rich Zukowski, ILS, vs. Wichita State, 1986 4, Matt Pedersen, UNI, vs. Indiana State, 1997
- 4, James Turnage, SMS, vs. UNI, 1988 4, Troy Lefevra, INS, vs. Murray State, 1998 4, Galen Scott, ILS, vs. Indiana State, 2000
- Season:
 - 15, Michael Fox, SMS, 1989
- 15, William Freeney, UNI, 1992
- 14, William Freeney, UNI, 1990
- 13, William Freeney, UNI, 1991 13, Bill Walter, SMS, 1991
- 13, Todd Eagen, UNI, 1990
- 13, Bill Walter, SMS, 1989
- 13, John Jurkovic, Eastern Illinois, 1986
- 13, Dan Brandenburg, Indiana State, 1993 13, Dave Watson, Western Illinois, 1998
- 13, Sherrod Coates, Western Ky., 2002 (15 games)
- Career: 42, William Freeney, UNI, 1989-92
- 40. Bill Walter. SMS. 1988-91
- 37, Andre Allen, UNI, 1991-94 32, Dan Brandenburg, Indiana State, 1992-95 27. John Jurkovic, E. Illinois, 1985-86, 1988-89
- 27, Michael Fox, SMS, 1989-90 24, DeLaun Fowler, SMS, 1992-95

24, Shannon Jackson, Indiana State, 1996-99 24, Troy Lefevra, Indiana State, 1996-99

- **FUMBLE RECOVERIES** Game: 3, Dempster Jackson, SMS, vs. S. Illinois, 1985
 - 4, Preston Estes, SMS, 1986 4, Bob Bronaugh, Eastern Illinois, 1985
 - 4. Jim Sarver, Eastern Illinois, 1988 4, Spencer Cowan, UNI, 1986
- 4, Tim Carver, Eastern Illinois, 1994 4. Jason Vasconez. Western Illinois. 1994
- 4, Jerry Creer, Illinois State, 1996 4, LeKeith Hampton, SMS, 1997 4, Ryan Szokola, Illinois State, 1998
- 4, Bart Scott, Southern Illinois, 1999 4, Edgerton Hartwell, Western Illinois, 2000
- 4, Richard Harris, Indiana State, 2002 4, Karl Maslowski, WKU, 2002 (15 games)
- 10, Preston Estes, SMS, 1985-87

BLOCKED KICKS

- 3, Scott Johnson, EIU, vs. WIU, 1988 (3 PATs)
- 3, Scott Johnson, EIU, vs. Western Kentucky, 1988
- 2, Michael Fox, SMS, vs. UNI, 1989
- 2, Karl Anthony, SMS, vs. Eastern Illinois, 1989
- 2, Bryan Cox, WIU, vs. Mont. State, 1990 (2 punts)
- 2, Jeff Killeen, SMS, vs. Jacksonville State, 1997 2, Carlos Dallis, UNI, vs. S. Illinois, 2000 (punt, FG)
- 2, David Gunn, UNI, vs. Cal Poly, 2000 (two PATs)
- 2, Chris Crowder, INS, vs. UNI, 1996

- 6, Scott Johnson, Eastern Illinois, 1988
- 4, Daryl Holcombe, Eastern Illinois, 1988
- 4, Michael Fox, SMS, 1989
- 4, Brent Browner, UNI, 2001

Career:

- 10, Bryan Cox, Western Illinois, 1987-90
- 7, Jeff Killeen, SMS, 1996-99
- 7, Brent Browner, UNI, 1998-01
- 6, Scott Johnson, Eastern Illinois, 1985-88
- 5, DeJuan Alfonzo, Indiana State, 1996-99
- 5, Daryl Holcombe, Eastern Illinois, 1985-88
- 5, Robin Johnson, Indiana State, 1999-2002

Team Records

WINS

Single-Season Victories (includes playoffs):


- 13, Youngstown State, 1997
- 12. UNI. 1992 & 1996
- 12, Youngstown State, 1999
- 12, Western Kentucky, 2002
- 11. UNI. 1991 & 2001
- 11, Eastern Illinois, 1986
- 11, Western Illinois, 1997, 1998, & 2002
- 11. Illinois State, 1999

Consecutive Victories (includes playoffs):

- 11, Eastern Illinois, 1986
- 11, UNI, 1985
- 10, Western Kentucky (2002-present)
- 9, four times

Consecutive Victories (league games only):

- 13. UNI. 1993-95
- 11, Western Illinois, 1997-1998
- 9, UNI, 1987-88
- 8, SMS, 1988-89
- 8, UNI, 1991-92
- 7, Western Illinois, 1988-89
- 7, UNI, 1996-97
- 7. Illinois State, 1998-2000



Adrion Smith of SMS is the league's alltime leader with 24 career picks. He had three vs. Indiana State in 1991.

POINTS

- 86, Western Illinois, vs. Iowa Wesleyan, 1995
- 78, Southern Illinois, vs. Kentucky Wesleyan, 2002
- 77, UNI, vs. Wayne State, 1988
- 77, Western Illinois, vs. Mississippi Valley State, 1999
- 76, Southern Illinois, vs. West Virginia Tech, 2002
- 75, Illinois State, vs. West Virginia Tech, 2000 73, Western Illinois, vs. Murray State, 1994
- 73, Western Illinois, vs. Morgan State, 2000
- 68, Southwest Missouri St., vs. Indiana State, 1991
- 68, Western Illinois, vs. Southern Illinois, 1999
- 66, Southwest Missouri St., vs. Washburn, 1992 66. Indiana State, vs. Lock Haven, 1992
- 66, Indiana State, vs. Murray State, 1998
- 66, UNI, vs. Winona State, 1998
- 66, Indiana State, vs. Southern Illinois, 1999

MOST FIELD GOALS KICKED

Game:

- 5, Eastern Illinois, vs. Winona State, 1986
- 5, UNI, vs. Idaho, 1991
- 5, UNI, vs. Cal Poly, 2002
- 5, UNI, vs. Youngstown State, 2002

Season:

- 26, UNI, 1990
- 25, SMS, 1996
- 25, UNI, 2002

MOST EXTRA POINTS KICKED

Game

- 11, UNI, vs. Wayne State, 1988
- 11, Western Illinois, vs. Iowa Wesleyan, 1995
- 10, Western Illinois, vs. Murray State, 1994
- 10, Western Illinois, vs. Morgan State, 2000
- 10, Southern Illinois, vs. West Virginia Tech, 2002 Season:
- 56, Western Illinois, 2002 (13 games)
- 52, Western Kentucky, 2002 (15 games)
- 48, Illinois State, 1998
- 47, Eastern Illinois, 1986
- 47, Southern Illinois, 2002
- 46, four times: (UNI, SIU, SMS 1999; WIU 2000)

MOST TOUCHDOWNS SCORED

Game:

- 12, Western Illinois, vs. Iowa Wesleyan, 1995
- 11, UNI, vs. Wayne State, 1988
- 11, Western Illinois, vs. Mississippi Valley State, 1999
- 11, Southern Illinois, vs. West Virginia Tech, 2002
- 10, Western Illinois, vs. Murray State, 1994
- 10, Western Illinois, vs. Southern Illinois, 1999 10, Western Illinois, vs. Morgan State, 2000
- 10, Illinois State, vs. West Virginia Tech, 2000
- 10, Southern Illinois, vs. Kentucky Wesleyan, 2002 Season:
- 59, UNI, 1987
- 58, Western Illinois, 2002 (13 games)
- 57. SMS. 1989
- 56, Illinois State, 1998
- 56, Southern Illinois, 1999
- 56, Southern Illinois, 2002
- 54, Eastern Illinois, 1986
- 54, UNI, 1999
- 54, Western Kentucky, 2002 (15 games)

MOST FIRST DOWNS

Game:

- 39, Illinois State, vs. Truman State, 1999
- 36, SMS, vs. W. Kentucky, 1985
- 35, Southern Illinois, vs. Western Kentucky, 1999
- 35, SMS, vs. Drake, 2001
- 34, SMS, vs. Mo. Southern, 1988
- 34, Illinois State, vs. UNI, 1998
- 34, Illinois State, vs. Youngstown State, 1998

Season:

- 263, Western Kentucky, 2002 (15 games)
- 262, Southern Illinois, 1999
- 262, UNI, 1999
- 261, Western Illinois, 2002 (13 games)
- 258, Southern Illinois, 1992
- 254. UNI. 1986
- 254, Illinois State, 1999
- 250, Illinois State, 1998

MOST PLAYS (OFFENSE)

Game:

- 106, Western Illinois, vs. Central Florida, 1992
- 104, Illinois State, vs. Southern Illinois, 1997
- 103, UNI, vs. Western Illinois, 1987

Season:

- 996, Western Kentucky, 2002 (15 games)
- 919, Western Illinois, 2002 (13 games)
- 872, UNI, 1985
- 858. Eastern Illinois, 1985
- 856, Illinois State, 1999
- 854, UNI, 1986

MOST YARDS, TOTAL OFFENSE

Game.

- 752, SMS, vs. Mo. Southern, 1988
- 733, Illinois State, vs. West Virginia Tech, 2000
- 727, Illinois State, vs. Southern Illinois, 1999
- 691. SMS. vs. Drake. 2001
- 690, SMS, vs. Truman State, 1985

Season:

- 5,479, Western Kentucky, 2002 (15 games)
- 5,235, UNI, 1999
- 5,213, UNI, 1986
- 5,149, Western Illinois, 2002 (13 games)
- 5,057, Southern Illinois, 1992
- 5,037, Illinois State, 2000
- 4.999. Southern Illinois. 1999

MOST RUSHING ATTEMPTS

- 83, SMS, vs. Mo. Southern, 1988
- 78, SMS, vs. Southern Illinois, 1985
- 828, Western Kentucky, 2002 (15 games)
- 668, Western Kentucky, 2001
- 646. SMS. 1992 613, Southern Illinois, 2002
- 609, SMS, 1989

MOST RUSHING YARDS

- Game: #681, SMS, vs. Mo. Southern, 1988
- 567, SMS, vs. Drake, 2001 505, SMS, vs. Truman State, 1985
- Season:
- 3,793, Western Kentucky, 2002 (15 games) 3,470, SMS, 1989
- 3,335, Western Kentucky, 2001
- 3,308, Southern Illinois, 2002 3,286, SMS, 1985

MOST TOUCHDOWNS RUSHING

- Game:
- 9, UNI, vs. Wayne State, 1988 8, Western Illinois, vs. Morgan State, 2000
- Season: 41, Western Kentucky, 2002 (15 games)
- 38, SMS, 1989
- 38. SMS. 1990
- 37, Youngstown State, 1997
- 36, Southern Illinois, 2002
- 35, Western Illinois, 1997

MOST PASS ATTEMPTS

Game:

69, UNI, vs. Western Illinois, 1999

67, Illinois State, vs. Western Illinois, 1997

66, Southern Illinois, vs. Indiana State, 1999

63, Illinois State, vs. Eastern Illinois, 2002

62, Illinois State, vs. UNI, 1998

60, Southern Illinois, vs. Northern Illinois, 1989

60, Illinois State, vs. UNI, 1997

60, UNI, vs. Illinois State, 1999

Season:

503, Eastern Illinois, 1985

MOST PASS COMPLETIONS

Game:

42, Southern Illinois, vs. Indiana State, 1999

41, Illinois State, vs. Western Illinois, 1997

41, Southern Illinois, vs. Northern Illinois, 1989

40, Eastern Illinois, vs. Saginaw Valley, 1985

Season:

279, UNI, 1999

262. Eastern Illinois. 1985

254. Western Illinois. 1987



Since joining the league in 1997. Youngstown State has established the GFC's top 19 single-game attendance marks.

MOST PASSING YARDS

Game (there have been 19 400-yard passing games)

541, UNI, vs. Western Illinois, 1999

518, Western Illinois, vs. Indiana State, 2001

509, Eastern Illinois, vs. Saginaw Valley, 1985

457, Illinois State, vs. UNI, 1998

452. Eastern Illinois vs. Southern Illinois, 1986

446, Illinois State, vs. Western Illinois, 1997

446, Illinois State, vs. UNI, 1997

444, Eastern Illinois vs. Winona State, 1986

444, Southern Illinois, vs. Indiana State, 1999

Season:

3,717, UNI, 1999

3,587, Eastern Illinois, 1986

3 426 UNI 1986

3,205, Eastern Illinois, 1985

MOST TOUCHDOWN PASSES

Game:

6, UNI, vs. McNeese State, 1986

6, Western Illinois, vs. Indiana State, 1987

6, Western Illinois, vs. Northwest Missouri, 1988

6, Western Illinois, vs. Morgan State, 1992 6, Western Illinois, vs. Buffalo, 1994

6, Illinois State, vs. St. Francis, 1998

6, Illinois State, vs. Southern Utah, 1998

6, UNI, vs. Winona State, 1998

6, Southern Illinois, vs. Murray State, 1999

6, UNI, vs. Southwest (Minn.) State, 1999 Season:

33, UNI, 1999

30. UNI. 2000

29, UNI, 1986

28, Western Illinois, 1992

27, Southern Illinois, 1999

26, Illinois State, 1998

MOST PENALTIES

Game:

18, UNI, vs. Youngstown State, 1985

18, UNI, vs. Illinois State, 1992

18, Southern Illinois, vs. Western Kentucky, 1994

18, SMS, vs. SE Missouri State, 1998

Season:

109, Western Illinois, 1988

MOST PENALTY YARDS

228, Western Illinois, vs. Morgan State, 2000

184, SMS, vs. SEMO, 1998

182, UNI, vs. Illinois State, 1992

163, Illinois State, vs. Truman State, 1999

Season:

1,054, Illinois State, 2000

1,011, Western Illinois, 1988

ATTENDANCE (Gateway Sites)

21,119, UNI at Youngstown St. (10/14/00)

20,813, Indiana State at Youngstown St. (10/28/00)

20,519, Buffalo at Youngstown State (10/11/97) 20,380, So. Illinois at Youngstown State (10/10/98)

19,682, Cal Poly at Youngstown State (10/16/99)

19.331. Western Illinois at Youngstown St. (9/22/01)

19,171, Illinois State at Youngstown State (10/20/01)

18,879, Indiana State at Youngstown State (10/5/02)

18,699, UNI at Youngstown State (10/19/02)

18,162, Indiana State at Youngstown State (9/19/98)

18,147, Southern Illinois at Youngstown St. (11/2/02)

17.974. Kent at Youngstown State (9/6/97)

17,846, Florida A&M at Youngstown State (12/11/99)

17,834, Clarion at Youngstown State (8/29/02)

17,829, McNeese State at Youngstown St. (9/7/02)

17,759, Slippery Rock at Youngstown St. (8/31/00)

17,107, Delaware at Youngstown State (10/17/98) 16,955, N.C. A&T at Youngstown State (12/4/99)

16,832, Hofstra at Youngstown State (11/4/00)

16,741, Illinois State at Western Illinois (10/24/98)

YEARLY GATEWAY ATTENDANCE

Season	Teams	Games	Attendance	Per Game
1985	6	35	281,632	8,047
1986	7	37	351,972	9,513
1987	7	36	315,318	8,759
1988	7	36	332,800	9,244
1989	7	40	315,633	7,891
1990	7	36	313,409	8,706
1991	7	38	332,482	8,750
1992	7	40	345,823	8,646
1993	7	36	285,921	7,942
1994	7	40	293,437	7,336
1995	7	41	317,344	7,740
1996	6	33	294,724	8,931
1997	7	41	399,221	9,737
1998	7	39	366,029	9,385
1999	7	39	392,203	10,056
2000	7	40	404,187	*10,104
2001	8	44	436,217	9,914
2002	8	49	*465,337	9,497
*indicates all-time high				

YEARLY GFC ATTENDANCE LEADERS

Year	Gateway Leader	Runnerup
1991	S. Illinois (12,225)	SMS (11,721)
1992	UNI (14,052)	SMS (12,128)
1993	UNI (12,716)	SMS (9,608)
1994	UNI (14,736)	SMS (8,930)
1995	UNI (11,508)	SMS (10,911)
1996	UNI (13,436)	SMS (13,181)
1997	Youngstown (14,930)	SMS (12,950)
1998	Youngstown (16,303)	UNI (10,649)
1999	Youngstown (16,006)	SMS (12,098)
2000	Youngstown (18,109)	UNI (11,758)
2001	Youngstown (16,319)	UNI (11,364)
2002	Youngstown (17,174)	UNI (10,758)
*sinc	e 1991	

HOME ATTENDANCE RECORDS

HOME ATTEMBANGE RECORDS			
School	Record	Opponent	
Illinois State	21,500	Indiana State (1970)	
Indiana State	18,293	S. Illinois (1980)	
UNI	16,324	(seven times)	
Southern Illinois	16,500	Illinois State (1991)	
SMS	16,672	Pittsburg St. (1997)	
Western Illinois	19,850	C. Michigan (1973)	
Western Kentucky	20,428	E. Kentucky (1968)	
Youngstown St.	21,119	UNI (2000)	

HOME/AWAY (all games, GFC years)

	Home	Away	Overall
Eastern Illinois	44-12-1	25-44	69-56-1
Illinois State	62-38-1	28-68-3	90-106-4
Indiana State	52-39	20-77	72-116
UNI	96-17	57-48-1	153-65-1
Southern Illinois	44-49	21-85	65-134
SMS	60-39-1	42-56-1	102-95-2
Western Illinois	76-27-1	52-51	128-78-1
Western Kentucky	11-2	9-5	20-7
Youngstown State	33-8	22-12	55-20

Gateway Games Only

	Home	Away	Overall
Eastern Illinois	21-7-1	13-23	34-30-1
Illinois State	27-27	15-37-2	42-64-2
Indiana State	23-27	13-40	36-67
UNI	44-10	36-18	80-28
Southern Illinois	20-34	10-44	30-78
SMS	26-26-1	25-30	51-56-1
Western Illinois	33-18	35-22	68-40
Western Kentucky	5-2	6-1	11-3
Youngstown State	13-6	12-7	25-13

Non-Conference Only

	Home	Away/Neut.	Overall
Eastern Illinois	23-5	12-21	35-26
Illinois State	35-11-1	13-31-1	48-42-2
Indiana State	29-12	7-37	36-49
UNI	52-7	21-30-1	73-37-1
Southern Illinois	24-15	11-41	35-56
SMS	34-13	17-26-1	51-39-1
Western Illinois	43-8-1	17-29	60-37-1*
Western Kentucky	6-0	2-4	8-4*
Youngstown State	20-2	10-5	30-7

*does not include Western Kentucky win against Western Illinois in 2002 playoffs, which is neither a conference game or non-conference game -- see page 170 for a complete non-conference breakdown.