# 12 HOURS TILL VOTES ARE COUNTED, BUSH PULLS BACK AHEAD IN NEVADA



## FINAL NUMBERS: BUSH 53%, KERRY 45% ... 5 ELECTORAL VOTES AT STAKE

- ON ELECTION EVE, GEORGE W BUSH PULLS BACK AHEAD OF JOHN KERRY IN NEVADA, AFTER A VOLATILE WEEK OF POLLING, & CAPTURES THE SILVER STATE'S 5 ECV, 53% TO 45%, ACCORDING TO 7TH & FINAL SURVEYUSA TRACKING POLL OF 636 LIKELY VOTERS CONDUCTED 10/30 11/1.
- ▼ 2 WKS AGO, BUSH LED BY 7 IN NV. 3 DAYS AGO, CONTEST WAS TIED. NOW IT'S BUSH BY 8.
- 54% OF THOSE IN TODAY'S LIKELY VOTER POOL HAVE ALREADY VOTED. OF THEM, BUSH LEADS 53% TO 46%. OF THOSE WHO HAVE NOT YET VOTED, BUT SURVEYUSA BELIEVES WILL VOTE ON ELECTION DAY, BUSH LEADS 53% TO 43%. WHEN THE 2 GROUPS ARE COMBINED, IT'S 53% TO 45%.
- BUSH & KERRY TIE AT 48% IN GREATER LAS VEGAS. BUSH LEADS BY 26 PTS IN REST OF STATE.

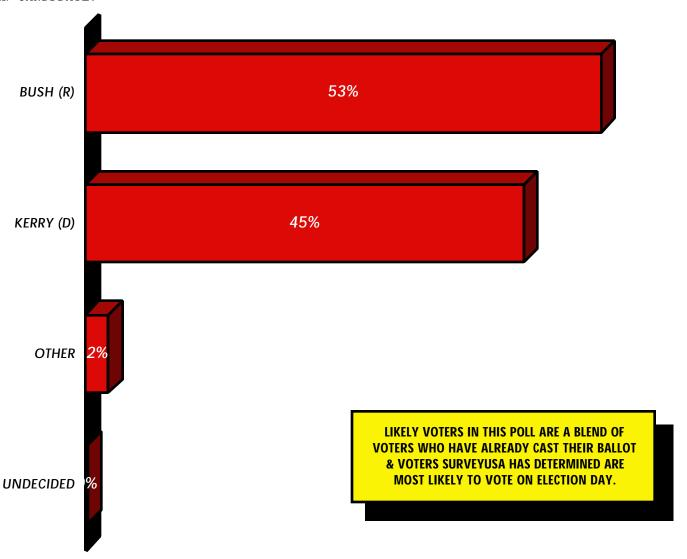
RESEARCH CONDUCTED E.T.	041030 13: 33-23: 49 041031 15: 34-20: 55 041101 18: 32-22: 21 ET
RESPONDENTS DRAWN FROM	THE ENTIRE STATE OF NEVADA
RANDOM SAMPLE SELECTED BY	SURVEY SAMPLING INC.

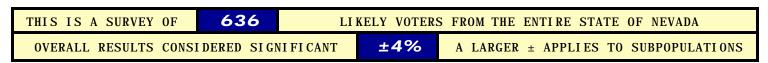
### RESEARCH CONDUCTED FOR KVBC-TV LAS VEGAS

© 2004 SURVEYUSA, PROUD TO BE AMERICA'S POLLSTER

## **VOTE FOR PRESIDENT / ALL LIKELY VOTERS**

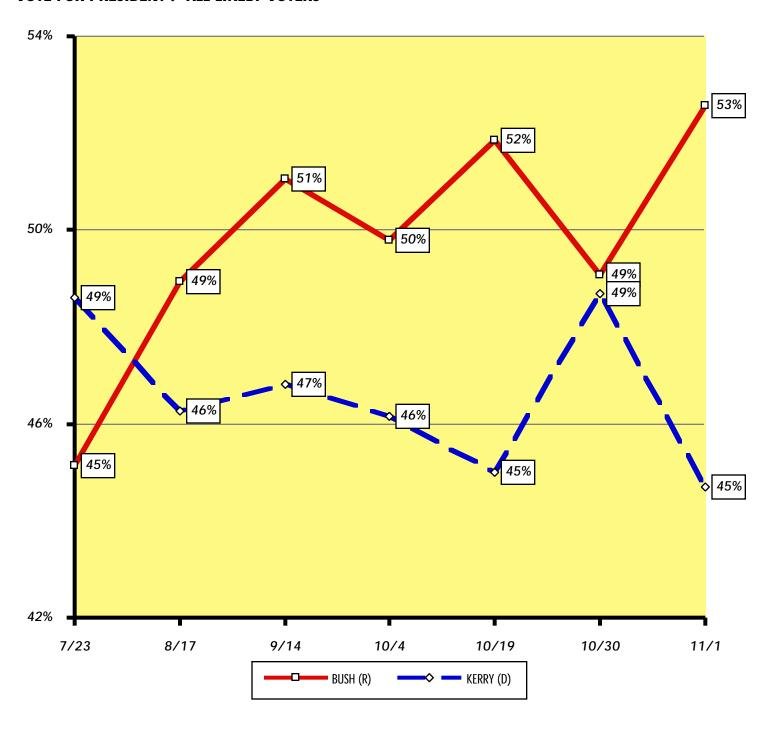
AMERICANS WILL CAST BALLOTS FOR PRESIDENT FROM NOW THROUGH NOVEMBER 2ND. IF THE ELECTION FOR PRESIDENT OF THE UNITED STATES WERE HELD TODAY, AND YOU WERE STANDING IN THE VOTING BOOTH RIGHT NOW, WHO WOULD YOU VOTE FOR? REPUBLICAN GEORGE W. BUSH? DEMOCRAT JOHN KERRY? OR SOME OTHER CANDIDATE?





RESULTS MAY NOT ADD TO 100%, BECAUSE PERCENTAGES ARE ROUNDED TO WHOLE NUMBERS

# **VOTE FOR PRESIDENT / ALL LIKELY VOTERS**



# **VOTE FOR PRESIDENT / RESPONSES COMPARED BY PERCENTAGES AND BY INDEX**

OVERALL	ALREADY VOTED	NOT YET VOTED	MALE	FEMALE	AGE 18-34	AGE 35-49	AGE 50-64	AGE 65+	WHITE	BLACK	HISPANIC	ASIAN/OTHER	BUSH (R)	KERRY (D)
---------	---------------	---------------	------	--------	-----------	-----------	-----------	---------	-------	-------	----------	-------------	----------	-----------

BUSH (R) KERRY (D) **OTHER** UNDECIDED

**VOTED 'FOR' CANDIDATE** 'AGAINST' OTHER CAND.

		RE	SPO	VSES	SORT	ED B	Y DEN	/IOGR	APHI	C CA	ΓEGO	RY		
53%	53%	53%	56%	49%	48%	57%	53%	52%	57%	20%	49%	47%		
45%	46%	43%	42%	48%	50%	39%	45%	45%	40%	80%	50%	47%		
2%	1%	4%	3%	2%	1%	4%	1%	3%	3%	0%	1%	5%		
0%	0%	1%	0%	1%	0%	0%	0%	0%	0%	0%	0%	1%		
													81%	54%
													18%	42%
100%	0%	0%	100%	100%	100%	100%	100%	100%	100%	100%	100%	100%		

BUSH (R) KERRY (D) OTHER UNDECIDED

C	ЕМО	GRAF	PHIC S	SUBP	OPUL	ATIO	VS IN	DEXE	D TO	OVE	RALL	RESP	ONSE	S
100	100	100	106	93	91	108	101	99	108	39	93	90		
100	103	96	93	107	113	87	102	101	89	178	113	104		
100	59	149	107	93	54	178	37	122	114	0	32	214		
100	0	220	0	203	143	57	125	71	113	0	0	315		

ALREADY VOTED NOT YET VOTED

FEMALE

AGE 18-34

AGE 35-49 AGE 50-64

AGE 65+

BLACK

HISPANIC

ASIAN/OTHER

## **VOTE FOR PRESIDENT / RESPONSES COMPARED BY PERCENTAGES AND BY INDEX**

OVERALL  REPUBLICAN  DEMOCRAT  INDEPENDENT/OTHE  GRADUATE SCHOOL  COLLEGE GRAD  NO COLLEGE  MODERATE  MILITARY/VET
--

BUSH (R) KERRY (D) OTHER Undecided

	RESPONSES SORTED BY DEMOGRAPHIC CATEGORY														
53%	91%	13%	40%	46%	55%	54%	53%	79%	43%	14%	55%	48%			
45%	8%	86%	51%	50%	42%	43%	45%	18%	54%	84%	41%	50%			
2%	0%	1%	8%	3%	3%	2%	1%	2%	2%	2%	3%	1%			
0%	0%	1%	0%	0%	0%	1%	1%	0%	0%	0%	0%	0%			
100%	100%	100%	100%	100%	100%	100%	100%	100%	100%	100%	100%	100%			

BUSH (R) KERRY (D) OTHER Undecided

D	ЕМО	GRAP	PHIC S	SUBP	OPUL	ATIOI	NS IN	DEXE	D TO	OVE	RALL	RESP	ONSE	S
100	174	24	77	88	105	102	101	151	81	27	105	92		
100	18	192	115	113	94	97	102	41	122	188	92	113		
100	20	33	342	144	105	101	33	103	101	63	119	55		
100	0	174	45	0	0	175	149	0	120	70	139	46		

OVERAL

REPUBLICAN

DEMOCRAT

INDEPENDENT/OTHER
GRADUATE SCHOOL

COLLEGE GRAD

SOME COLLEGE

NO COLLEGE
CONSERVATIVE

MODERATE

LIBERAL

NON-MILITARY/VET

MILITARY/VET

# OVERALL OVERALL OVERALL UNION NON-UNION SERVICES OCCASIONAL RELIGIOUS SERVICES REGULAR RELIGIOUS SERVICES PRO-LIFE S40K/YR S80K/YR S80K/YR S80K/YR S80K/YR S80K/YR S80K/YR

BUSH (R) KERRY (D) OTHER Undecided

	RESPONSES SORTED BY DEMOGRAPHIC CATEGORY														
53%	45%	55%	46%	46%	65%	78%	38%	46%	52%	60%					
45%	52%	42%	52%	51%	32%	20%	60%	50%	45%	39%					
2%	3%	2%	2%	2%	3%	2%	2%	3%	2%	2%					
0%	0%	0%	0%	0%	0%	0%	0%	1%	0%	0%					
100%	100%	100%	100%	100%	100%	100%	100%	100%	100%	100%					

BUSH (R) KERRY (D) OTHER Undecided

D	ЕМО	GRAP	PHIC S	SUBP	OPUL	ATIOI	VS IN	DEXE	D TO	OVE	RALL	RESP	ONSE	S
100	86	105	87	88	123	148	71	88	100	114				
100	116	95	116	114	72	44	134	112	102	86				
100	120	85	82	87	113	85	99	126	78	72				
100	44	122	86	127	64	114	85	169	102	0				

> \$80K/YR

OVERALL

UNION

NON-UNION

OCCASIONAL RELIGIOUS SERVICES

REGULAR RELIGIOUS SERVICES

PRO-LIFE

PRO-CHOICE

< \$40K/YR

\$40K/YR

# **VOTE FOR PRESIDENT / RESPONSES COMPARED BY PERCENTAGES AND BY INDEX**

OVERALL
LAS VEGAS AREA
REST OF STATE
URBAN
SUBURBAN

BUSH (R) KERRY (D) OTHER Undecided

		RE	SPOI	VSES	SORT	ED B	Y DEN	ЛОGR	RAPHI	C CA	TEGO	RY	
53%	48%	62%	51%	49%	70%								
45%	48%	36%	48%	47%	28%								
2%	3%	1%	1%	4%	2%								
0%	0%	0%	0%	0%	0%								
100%	100%	100%	100%	100%	100%								

BUSH (R) KERRY (D) OTHER Undecided

	DEM	<b>DGRAI</b>	PHIC	SUBP	OPUL.	ATIO	NS IN	DEXE	D TO	OVE	RALL	RESP	ONSE	S
100	92	118	97	94	134									
100	108	81	107	105	62									
100	) 117	61	32	150	73									
100	97	107	88	111	86									

OVERALL LAS VEGAS AREA REST OF STATE

URBAN

PAGE 7 OF 12

RURAL

THE RESPONSES PLEASE EXERCISE E		E CAU												
	OVERALL	ALREADY VOTE	NOT YET VOTED	MALE	FEMALE	AGE 18-34	AGE 35-49	AGE 50-64	AGE 65+	WHITE	BLACK	HISPANIC	ASIAN/OTHER	
REGISTERED	690	346	290	346	344	211	213	157	109	485	045	110	050	
ALREADY VOTED	346	346	000	184	163	083	103	095	065	245	023	059	019	
NOT YET VOTED	290	000	290	140	150	101	100	057	032	211	021	039	020	
LIKELY	636	346	290	323	313	184	203	151	097	456	043	098	039	
BUSH (R)	334	182	152	181	153	088	115	081	050	259	009	048	018	
KERRY (D)	284	159	125	134	150	092	079	069	044	182	034	049	018	
OTHER	015	005	010	008	007	002	009	001	003	013	000	001	002	
UNDECIDED	002	000	002	000	002	001	000	001	000	002	000	000	000	
TOTAL	800	346	290	406	394	262	249	171	118	551	049	134	065	
COMPOSITION OF ADULTS	100%	43%	36%	51%	49%	33%	31%	21%	15%	69%	6%	17%	8%	
COMP. OF REG. VOTERS	100%	50%	42%	50%	50%	31%	31%	23%	16%	70%	7%	16%	7%	
COMP. OF LIKELY VOTERS	100%	54%	46%	51%	49%	29%	32%	24%	15%	72%	7%	15%	6%	

800 NEVADA ADULTS WERE INTERVIEWED BY TELEPHONE 10/30 - 11/1. OF THEM, 690 WERE REGISTERED TO VOTE.

OF THEM, 636 WERE JUDGED TO BE 'LIKELY' TO VOTE.

OF LIKELIES, 346 HAVE ALREADY VOTED; 290 HAVE NOT YET VOTED. LV'S ON 11/1 INCLUDE 54% ALREADY VOTED & 46% YET TO VOTE.

THE RESPONSES PLEASE EXERCISE E	OF A	SUBPO E CAU	PULAT	I O監 O	F 100 AWING	WOUL C <b>®</b> NC	D TYP	I CALL NS FR	Y BE OM SU	CONSI BPOPU	DERED LATIO	ACCU NS SM	RATE :	± 10% THAN	150
	OVERALL	REPUBLICAN	DEMOCRAT	INDEPENDENT/0	NOT SURE	GRADUATE SCH	COLLEGE GRAD	SOME COLLEGE	NO COLLEGE	CONSERVATIVE	MODERATE	LIBERAL	NOT SURE	MILITARY/VET	NON-MILITARY
REGISTERED	690	280	236	168	005	118	138	241	188	263	289	108	018	395	283
ALREADY VOTED	346	143	131	071	001	070	072	115	087	132	157	043	007	209	130
NOT YET VOTED	290	125	084	078	002	045	057	110	076	116	107	054	009	165	120
LIKELY	636	268	215	149	004	115	129	225	163	247	264	098	016	375	250
BUSH (R)	334	245	027	060	002	053	071	121	087	196	113	014	005	207	120
KERRY (D)	284	022	184	076	001	058	054	097	074	045	144	082	010	155	126
OTHER	015	001	002	012	000	004	003	005	001	006	006	001	000	011	003
UNDECIDED	002	000	001	000	001	000	000	001	001	000	001	000	001	002	000
TOTAL	800	280	236	168	005	128	146	263	253	283	337	132	026	438	339
COMPOSITION OF ADULTS	100%	35%	30%	21%	1%	16%	18%	33%	32%	35%	42%	16%	3%	55%	42%
COMP. OF REG. VOTERS	100%	41%	34%	24%	1%	17%	20%	35%	27%	38%	42%	16%	3%	57%	41%
COMP. OF LIKELY VOTERS	100%	42%	34%	23%	1%	18%	20%	35%	26%	39%	42%	15%	2%	59%	39%
	800	NEVA	DA AI	ULTS	WER	E IN	ΓERVI	EWED	BY '	NELLE	PHONE	10/	30 -	11/1	
	OF T	HEM, I KEL		WERE 346	JUD HAVE	GED T	ΓΟ BE EADY	E 'LI VOTE	KELY D; 2	90 HA	AVE N	10T Y 2T TO			
	LV S	UN	I 1 / I	INCL	UDE	J4% A	ALKEA	עד ע	OTED	<b>a</b> 40	7/0 I E	10	VUII	<u>.</u>	

Æ	CES				
IS S	RVI				
WEGULD	YPI CALLY	BE	CONSI DERED	ACCURATE	±

THE RESPONSES PLEASE EXERCISE I				F <b>E</b> 00 AWENG	_	0 <b>158</b> U.	I CALLY	Y BE OM SU	CONSI BPOPU	DERED LATI O	ACCU	RATE IALLER	± 10%. THAN	100
	OVERALL	UNION NON-UNION	NOT SURE	NO RELIGIOUS SE	OCCASIONAL REL	REGULAR RELIGIK	PRO-LIFE	PRO-CHOICE	NOT SURE	< \$40K/YR	\$40K - \$80K/YR	> \$80K/YR	DECLINE	

ICES

REGISTERED
ALREADY VOTED
NOT YET VOTED
LIKELY
BUSH (R)
KERRY (D)
OTHER
UNDECIDED
TOTAL
COMPOSITION OF ADULTS
COMP. OF REG. VOTERS

690	166	506	004	229	213	228	247	392	029	177	255	192	023	
346	096	242	001	103	114	119	118	204	014	075	133	103	014	
290	058	224	002	109	082	091	108	160	014	077	104	084	008	
636	154	466	003	212	196	211	226	364	027	153	238	187	021	
334	069	258	001	097	091	137	176	136	013	071	124	112	011	
284	080	197	003	110	100	068	045	217	014	076	108	072	009	
015	004	010	000	004	004	006	005	009	001	005	004	003	001	
002	000	002	000	001	001	000	001	001	000	001	001	000	000	
800	191	576	004	268	251	247	274	450	038	212	283	209	025	
100%	24%	72%	1%	33%	31%	31%	34%	56%	5%	27%	35%	26%	3%	
100%	24%	73%	1%	33%	31%	33%	36%	57%	4%	26%	37%	28%	3%	
100%	24%	73%	0%	33%	31%	33%	36%	57%	4%	24%	37%	29%	3%	

800 NEVADA ADULTS WERE INTERVIEWED BY TELEPHONE 10/30 - 11/1. OF THEM, 690 WERE REGISTERED TO VOTE.

OF THEM, 636 WERE JUDGED TO BE 'LIKELY' TO VOTE.

OF LIKELIES, 346 HAVE ALREADY VOTED; 290 HAVE NOT YET VOTED. LV'S ON 11/1 INCLUDE 54% ALREADY VOTED & 46% YET TO VOTE.

THE RESPONSES OF A SUBPOPULATION OF 100 WOULD EVPIC LY BE CONSIDERED ACCURATE ± 10%. PLEASE EXERCISE EXTREME CAUTION IN DRAWING CONCLUS ONS ROM SUBPOPULATIONS SMALLER THAN 1    REGISTERED								벌	<u>ē</u>							
REGISTERED ALREADY VOIED ALGO ALGO ALGO ALGO ALGO ALGO ALGO ALGO	THE RESPONSES	OF A	SUBPO F CAU	PULAT TLON	IONO INDR	F 100 AWING	WOUL	D <u>Ф</u> —YP ≀⊓—2T∩	I C <b>≰</b> LL NS <b>∢</b> ER	Y BE Om Sii	CONSI I	DERED	ACCU NS SN	JRATE MALLET	± 10% THAN	100
REGISTERD ALREADY VOTED ALREADY VOTED ALREADY VOTED Solve of them.  ALREADY VOTED ALREADY VOTED ALREADY VOTED BUSH (R) B	TELNOL EXERCISE I										<u> </u>	<u> </u>	NO DI		· III	100
ALREADY VOTED NOT YET VOTED LIKELY BUSH (R) S34 216 118 111 117 05 057 270 059 005 KERRY (D) OTHER UNDECIDED TOTAL MOPOSITION OF ADULTS COMP. OF RIG. VOTERS DMP. OF LIKELY VOTERS  800 NEVADA ADULTS WERE INTERVIEWED BY TELEPHONE 10/30 - 11/1. OF THEM, 690 WERE REGISTERED TO VOTE. OF LIKELIES, 346 HAVE ALREADY VOTED; 290 HAVE NOT YET VOTED.	DECICTEDED		407	900		074		-							1	
NOT YET VOTED LIKELY BUSH (R) RERY (D) RERRY (D) SAMPLE STATE STAT																
UNDECIDED  TOTAL  MPOSITION OF ADULTS COMP. OF LIKELY VOTERS  BOO NEVADA ADULTS WERE INTERVIEWED BY TELEPHONE 10/30 - 11/1.  OF THEM, 690 WERE REGISTERED TO VOTE.  OF THEM, 636 WERE JUDGED TO BE 'LIKELY' TO VOTE.  OF LIKELIES, 346 HAVE ALREADY VOTED; 290 HAVE NOT YET VOTED.																
BUSH (R) KERRY (D) OTHER UNDECIDED TOTAL BOOD 571 229 264 438 098 IOWA 71% 29% 33% 55% 12% IOWA 71% 29% 33% 54% 12% IOWA 70% 30% 34% 53% 13% IOWA 70% 30% 30% 34% 53% 13% IOWA 70% 30% 30% 30% 30% IOWA 70% 30% 30% 30% IOWA 70% 30% 30% IOWA 70% 30% 30% 30% IOWA 70% 30% 30% 30% IOWA 70% 30% 30% 30%						-										
RERRY (D)								270	059	005						
OTHER UNDECIDED TOTAL 800 571 229 264 438 098	• •															
UNDECIDED TOTAL 800 571 229 264 438 098  MPOSITION OF ADULTS COMP. OF REG. VOTERS INP. OF LIKELY VOTERS INP. OF LIKELY VOTERS  800 NEVADA ADULTS WERE INTERVIEWED BY TELEPHONE 10/30 - 11/1. OF THEM, 690 WERE REGISTERED TO VOTE. OF THEM, 636 WERE JUDGED TO BE 'LIKELY' TO VOTE. OF THEM, 636 WERE JUDGED TO BE 'LIKELY' TO VOTE. OF LIKELIES, 346 HAVE ALREADY VOTED; 290 HAVE NOT YET VOTED.	• •															
TOTAL MPOSITION OF ADULTS COMP. OF REG. VOTERS MMP. OF LIKELY VOTERS MMP. OF THEM, 690 WERE REGISTERED TO VOTE. OF THEM, 690 WERE LIKELY TO VOTE. OF LIKELIES, 346 HAVE ALREADY VOTED; 290 HAVE NOT YET VOTED.																
MPOSITION OF ADULTS COMP. OF REG. VOTERS (MP. OF LIKELY VOTERS)  100% 71% 29% 33% 55% 12%																
COMP. OF REG. VOTERS  100% 71% 29% 33% 54% 12%  100% 70% 30% 34% 53% 13%  800 NEVADA ADULTS WERE INTERVIEWED BY TELEPHONE 10/30 - 11/1.  OF THEM, 690 WERE REGISTERED TO VOTE.  OF THEM, 636 WERE JUDGED TO BE 'LIKELY' TO VOTE.  OF LIKELIES, 346 HAVE ALREADY VOTED; 290 HAVE NOT YET VOTED.	MPOSITION OF ADULTS				33%	55%										
800 NEVADA ADULTS WERE INTERVIEWED BY TELEPHONE 10/30 - 11/1.  OF THEM, 690 WERE REGISTERED TO VOTE.  OF THEM, 636 WERE JUDGED TO BE 'LIKELY' TO VOTE.  OF LIKELIES, 346 HAVE ALREADY VOTED; 290 HAVE NOT YET VOTED.	COMP. OF REG. VOTERS		71%	29%	33%	54%	12%									
OF THEM, 690 WERE REGISTERED TO VOTE. OF THEM, 636 WERE JUDGED TO BE 'LIKELY' TO VOTE. OF LIKELIES, 346 HAVE ALREADY VOTED; 290 HAVE NOT YET VOTED.	MP. OF LIKELY VOTERS	100%	70%	30%	34%	53%	13%									
OF THEM, 690 WERE REGISTERED TO VOTE. OF THEM, 636 WERE JUDGED TO BE 'LIKELY' TO VOTE. OF LIKELIES, 346 HAVE ALREADY VOTED; 290 HAVE NOT YET VOTED.																
OF THEM, 690 WERE REGISTERED TO VOTE. OF THEM, 636 WERE JUDGED TO BE 'LIKELY' TO VOTE. OF LIKELIES, 346 HAVE ALREADY VOTED; 290 HAVE NOT YET VOTED.																
OF THEM, 690 WERE REGISTERED TO VOTE. OF THEM, 636 WERE JUDGED TO BE 'LIKELY' TO VOTE. OF LIKELIES, 346 HAVE ALREADY VOTED; 290 HAVE NOT YET VOTED.																
OF THEM, 690 WERE REGISTERED TO VOTE. OF THEM, 636 WERE JUDGED TO BE 'LIKELY' TO VOTE. OF LIKELIES, 346 HAVE ALREADY VOTED; 290 HAVE NOT YET VOTED.																
OF THEM, 690 WERE REGISTERED TO VOTE. OF THEM, 636 WERE JUDGED TO BE 'LIKELY' TO VOTE. OF LIKELIES, 346 HAVE ALREADY VOTED; 290 HAVE NOT YET VOTED.																
OF THEM, 690 WERE REGISTERED TO VOTE. OF THEM, 636 WERE JUDGED TO BE 'LIKELY' TO VOTE. OF LIKELIES, 346 HAVE ALREADY VOTED; 290 HAVE NOT YET VOTED.																
OF THEM, 690 WERE REGISTERED TO VOTE. OF THEM, 636 WERE JUDGED TO BE 'LIKELY' TO VOTE. OF LIKELIES, 346 HAVE ALREADY VOTED; 290 HAVE NOT YET VOTED.																
OF THEM, 690 WERE REGISTERED TO VOTE. OF THEM, 636 WERE JUDGED TO BE 'LIKELY' TO VOTE. OF LIKELIES, 346 HAVE ALREADY VOTED; 290 HAVE NOT YET VOTED.																
OF THEM, 690 WERE REGISTERED TO VOTE. OF THEM, 636 WERE JUDGED TO BE 'LIKELY' TO VOTE. OF LIKELIES, 346 HAVE ALREADY VOTED; 290 HAVE NOT YET VOTED.																
OF THEM, 690 WERE REGISTERED TO VOTE. OF THEM, 636 WERE JUDGED TO BE 'LIKELY' TO VOTE. OF LIKELIES, 346 HAVE ALREADY VOTED; 290 HAVE NOT YET VOTED.																
OF THEM, 690 WERE REGISTERED TO VOTE. OF THEM, 636 WERE JUDGED TO BE 'LIKELY' TO VOTE. OF LIKELIES, 346 HAVE ALREADY VOTED; 290 HAVE NOT YET VOTED.																
OF THEM, 690 WERE REGISTERED TO VOTE. OF THEM, 636 WERE JUDGED TO BE 'LIKELY' TO VOTE. OF LIKELIES, 346 HAVE ALREADY VOTED; 290 HAVE NOT YET VOTED.																
OF THEM, 690 WERE REGISTERED TO VOTE. OF THEM, 636 WERE JUDGED TO BE 'LIKELY' TO VOTE. OF LIKELIES, 346 HAVE ALREADY VOTED; 290 HAVE NOT YET VOTED.																
OF THEM, 690 WERE REGISTERED TO VOTE. OF THEM, 636 WERE JUDGED TO BE 'LIKELY' TO VOTE. OF LIKELIES, 346 HAVE ALREADY VOTED; 290 HAVE NOT YET VOTED.																
OF THEM, 690 WERE REGISTERED TO VOTE. OF THEM, 636 WERE JUDGED TO BE 'LIKELY' TO VOTE. OF LIKELIES, 346 HAVE ALREADY VOTED; 290 HAVE NOT YET VOTED.		0.00	NITTALA	D.A A-E		VI/III D	r iv	TITIDAY.	THE	D.V.		шома	1.0-	/O.O.		
OF THEM, 636 WERE JUDGED TO BE 'LIKELY' TO VOTE. OF LIKELIES, 346 HAVE ALREADY VOTED; 290 HAVE NOT YET VOTED.											TELLEP	HONE	10/	30 -	11/1	
OF LIKELIES, 346 HAVE ALREADY VOTED; 290 HAVE NOT YET VOTED.											. TEO-	VOTE	,			
														arar 19	ОТЕР	

The following is a material part of this report and should be included when data is referenced:

How this poll was conducted: This SurveyUSA poll was conducted by telephone in the voice of a professional announcer. All respondents heard the questions asked identically. Page 1 of this report contains: the geography that was surveyed; the dates interviews were conducted; the news organization that paid for the research; and the name of the random sample provider. The universe of respondents and the margin of error are stated on Page 2 of this report, and if restated on one or more subsequent pages, it is because the universe and margin of error changed for those subsequent questions. Where necessary, responses were weighted according to age, gender, ethnic origin, geographical area and number of adults and number of voice telephone lines in the household, so that the sample would reflect the actual demographic proportions in the population, using most recent U.S. Census estimates. In theory, with the stated sample size, one can say with 95% certainty that the results would not vary by more than the stated margin of error, in one direction or the other, had the entire universe of respondents been interviewed with complete accuracy. There are other possible sources of error in all surveys that may be more serious than theoretical calculations of sampling error. These include refusals to be interviewed, question wording and question order, weighting by demographic control data and the manner in which respondents are filtered (such as, determining who is a likely voter). It is difficult to quantify the errors that may result from these factors. Fieldwork for this survey was done by SurveyUSA of Verona, NJ. These statements conform to the principles of disclosure of the National Council on Public Polls.