

Cambodia Road Traffic Accident and Victim Information System



Monthly Report



© HIB-Sem Panhavuth

Developed with the support of:

Belgian Cooperation



World Health Organization



Notice: This report may be freely reviewed, abstracted, reproduced or translated in part or in whole, but not for the purposes of sale.

I. Introduction

The **objective** of the Road Traffic Accident and Victim Information System (RTAVIS) is to provide government and development stakeholders in Cambodia with accurate, continuous and comprehensive information on **road traffic accidents and victims**.

It should allow them to better understand the current road safety situation, plan appropriate responses and evaluate impact of current and future initiatives.

The system is being developed by the Ministry of Public Works and Transport, the Ministry of Interior and the Ministry of Health, with the support of Handicap International.

In Siem Reap, Otdar Mean Chey and Kampong Cham provinces, the system is also supported by the Belgian Technical Cooperation.

The system is run based on data collection forms filled in by trained staff at **major hospitals**, private clinics and traffic police.

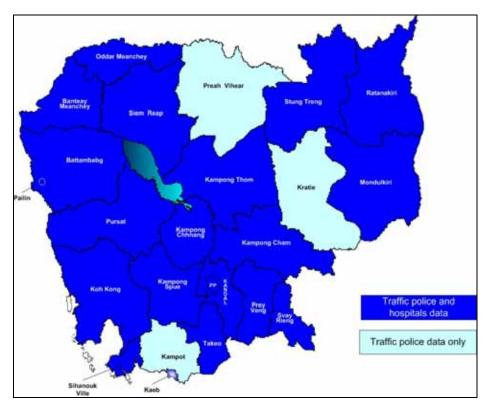
RTAVIS reports are **distributed monthly**. RTAVIS reports can also be found on the following website: <u>www.cnctp.info</u>

Notice:

This monthly report is a snapshot of the situation at a particular time of the year. More analysis is provided in the annual report. The annual report 2005 has been released in June. Annual report 2006 will be released in April 2007.

II. System Coverage

RTAVIS covers the whole country, with health facility and traffic police data, as illustrated on the map here below:





III. System Update

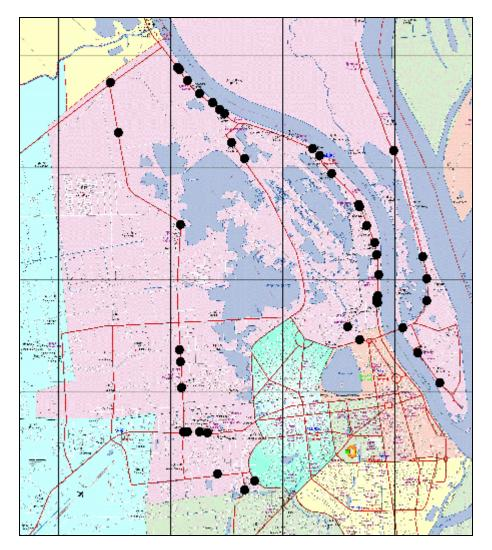
Introduction of GPS

From July 2006, The Global Positioning System (GPS) devices have been introduced to the traffic police in Russei Keo District in Phnom Penh. The GPS coordinates allow us now to exactly locate accidents, using GIS data.

GPS devices will from now be progressively introduced to other districts of Phnom Penh and provinces crossed by major national roads.

On the medium term, this will enable RTAVIS to identify blackspots of the Cambodian Road System.

The following chart shows the locations of road traffic accidents in Russei Keo district from July to November.

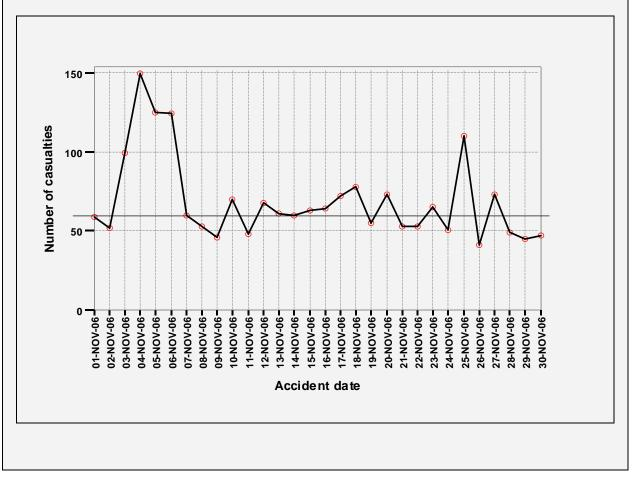




IV. Executive Summary

Key findings for the month of **November 2006** are the following:

- A provisional number of **2,066 casualties** were reported by the participating hospitals, health centres, private clinics and traffic police departments in the 24 reporting provinces. Among them, **565 were severely injured and 91 died**.
- In Phnom Penh, 568 casualties were reported, corresponding to a 7% increase compared to November 2005.
- 43% of casualties suffered from head injuries.
- **3%** of motorbike casualties wearing a helmet.
- **38%** of casualties injured in motorbike-motorbike collisions and **19%** injured in motorbike-4wheeler collisions.
- Other ratios are similar to the ones from previous months:
 - 72% of casualties were males.
 - 74% of casualties were motorbikes riders (driver or passenger) and 8% were pedestrians.
 - 26% of casualties were farmers and 23% were students:
- Highest daily numbers of casualties were reported during the Water Festival period (4th, 5th, and 6th), with a peak of 150 casualties on the 4th of November, corresponding to 2 times higher than the daily average of the month.





V. Evolution of Main Indicators

	Jun-06	Jul-06	Aug-06	Sep-06	Oct-06	Nov-06
Number of casualties reported to RTAVIS	1,530	1,474	1,356	1,955	1,872	2,066
Gender	1,000	.,	1,000	1,000	1,012	2,000
Percentage of males casualties	73%	73%	72%	68%	74%	72%
Age	1070		/ 0	0070		
Percentage of casualties aged between 15 and 24 years						
old	35%	34%	36%	40%	36%	36%
Type of road user						
Percentage of motorbike riders	73%	75%	71%	71%	71%	74%
Percentage of pedestrians	6%	10%	9%	8%	8%	8%
Percentage of car riders (private and taxis)	7%	2%	7%	5%	3%	4%
Percentage of bicycle riders	5%	5%	5%	5%	5%	6%
Occupation				- / -		
Percentage of students	21%	22%	21%	24%	22%	23%
Percentage of farmers	22%	22%	19%	27%	22%	26%
Percentage of workers	22%	21%	26%	18%	21%	20%
Percentage of house keepers	6%	6%	5%	5%	4%	5%
Percentage of vendors/small businesses owners	6%	8%	7%	6%	7%	6%
Percentage of motorbike taxis	5%	7%	3%	4%	5%	4%
Residence of casualty	0,0	. /0	0,0		0,0	. / 0
Percentage of casualties residing in another province						
than the province of accident	18%	14%	15%	12%	12%	14%
Severity of injuries:						
Percentage of severely injured casualties (requiring	26%	17%	170/	100/	27%	27%
chirurgical intervention of ICU)			17%	13%		
,	(398 cases)	(256 cases)	(232 cases)	(253 cases)	(506 cases)	(565 cases)
Percentage of deaths	6%	5%	6%	4%	6%	4%
	(87 cases)	(79 cases)	(78 cases)	(84 cases)	(110 cases)	(91 cases)
Nature of injuries:						
Percentage of casualties suffering from cranial trauma	43%	40%	46%	33%	43%	43%
Percentage of them being considered as severe (coma)	10%	9%	14%	11%	11%	11%
Percentage of casualties suffering from fracture	18%	18%	18%	15%	16%	16%
Percentage of casualties having wounds/cuts	47%	51%	51%	55%	53%	53%
Day of accident:	1170	0170	0170	0070	0070	0070
Percentage of casualties injured during the weekend						
(from Friday 6 pm to Sunday midnight)	31%	36%	29%	34%	39%	37%
Time of accident:						
Percentage of casualties injured during nighttime (from	31%	32%	30%	23%	28%	31%
6 pm to 5.59 am)						
Peak(s) of casualties	7pm-8pm	5pm-6pm	7pm-8pm	4pm-5pm and	6pm-7pm	6pm-7pm
Onversion of a scillar t				6pm-7pm		
Cause of accident						
Percentage of casualties injured in accidents due to	93%	94%	94%	95%	93%	97%
numan error	400/	000/	070/	100/	440/	000/
High speed	42%	39%	37%	42%	41%	38%
Alcohol abuse	15%	18%	18%	15%	16%	18%
Drug abuse	0%	0%	0%	0%	0%	0%
Non respect of rights of way rules	5%	6%	6%	9%	7%	9%
Changing lane without due care	5%	7%	7%	5%	6%	7%
Dangerous overtaking	16%	16%	19%	18%	17%	18%
Driving against flow of traffic	4%	3%	2%	3%	2%	2%
Other	6%	5%	5%	3%	4%	5%
Percentage of casualties injured in accidents due to	7%	7%	10%	10%	11%	7%
road conditions	. /0	. /0		1070		. /0
Percentage of casualties injured in accidents due to	4%	4%	4%	5%	3%	0%
weather conditions	7/0	÷ /0	÷ /0	0 /0	070	0 /0
Percentage of casualties injured in accidents due to	5%	4%	5%	3%	3%	1%
vehicle defect	070	- 70	0 /0	0 /0	0,0	170



	Jun-06	Jul-06	Aug-06	Sep-06	Oct-06	Nov-06
Type of accident:	Juli-00	Jui-00	Aug-00	Sep-00	001-00	100-00
Percentage of casualties injured in motorbike-motorbike						
collisions	34%	37%	35%	37%	35%	38%
Percentage of casualties injured in motorbike-4 wheeler						
collisions	22%	21%	20%	17%	16%	19%
Percentage of casualties injured in motorbike-pedestrian						
collisions	7%	8%	7%	8%	3%	8%
Percentage of motorbike casualties who fell alone	8%	10%	8%	9%	10%	8%
Average number of people injured per accident	2.33	2.16	2.66	4	3.14	2.74
Hit and Run	2.00		2.00	•	0	
Percentage of casualties injured in accidents where the						
driver of the vehicle causing the accidents escaped after	24%	24%	32%	18%	19%	26%
the accident	2170	/ 0	0270	1070	10,0	
Estimation of average vehicle damage cost	169 US\$	141 US\$	182 US\$	161 US\$	191 US\$	190 US\$
Percentage of four-wheeled vehicles with						
Left-hand-drive	66%	65%	56%	51%	85%	82%
Right-hand-drive	34%	35%	44%	49%	15%	18%
Location of accident:						
Percentage of casualties injured in urban areas	46%	51%	45%	42%	48%	51%
Percentage of casualties injured in accidents occurring	F7 0/	500/	F7 0/	-7 0/	F7 0/	500/
on national roads	57%	56%	57%	57%	57%	53%
Percentage of casualties injured in accidents occuring	00/	<u>c</u> 0/	00/	00/	00/	C 0/
on provincial roads	9%	6%	9%	9%	8%	6%
Percentage of casualties injured in accidents occurring	0.001	700/	000/	740/	000/	
on paved roads	82%	79%	82%	74%	82%	77%
Characteristics of location:						
Percentage of casualties injured in accidents occuring						
on straight roads	79%	80%	82%	79%	78%	78%
Percentage of casualties injured in junctions (X, T, Y-						
junctions and roundabout)	10%	10%	8%	10%	12%	11%
Percentage of casualties injured in curves	8%	8%	7%	10%	10%	8%
Safety Measures:	0 /0	0 /0	1 /0	10 /6	1076	0 /0
Percentage of car/truck/bus drivers having a driving						
licence	44%	75%	64%	53%	58%	59%
Percentage of motorbikes' casualties wearing a helmet	3%	3%	4%	5%	3%	3%
	3%	3%	4 %	5%	3%	3%
Time to be transferred to hospitals:						
Percentage of casualties arriving at hospitals between	24%	31%	32%	31%	31%	29%
10 and 30 minutes after the accident Percentage of casualties arriving at hospital more than						
2 hours after the accident	36%	33%	34%	32%	33%	31%
Way to be transferred to hospitals:						
Percentage of casualties transported by ambulance	24%	30%	29%	22%	30%	27%
Percentage of casualties transported by ambuance Percentage of casualties transported to the hospital by						
their family or relatives	61%	51%	54%	62%	50%	56%
Percentage of casualties arriving alone at the hospital	15%	19%	17%	16%	20%	17%
Estimation of average cost of treatment	79 US\$	113 US\$	100 US\$	97 US\$	75 US\$	83 US\$
Attendance of police:	•	+		•		1
Percentage of cases were police was present on the	0001	0001	0001	070/	000/	0001
	68%	62%	60%	67%	68%	62%



VI. Data by source

<u>Hospital data</u>

Total number of casualties reported at hospitals	Jun-06 906	Jul-06 928	Aug-06 867	Sep-06 1,127	Oct-06 1,100	Nov-06 1,297
Number of casualties reported at Phnom Penh	496	479	512	524	552	658
hospitals:						
Calmette	149	144	151	148	197	196
Kossamak Bayon	85 103	93 84	101 83	107 95	97 92	104 145
Sihanouk	29	23	29	43	92 50	65
Dusit	41	48	80	76	48	67
National Pediatric	37	28	20	13	31	36
Vibol Sok	1	2	2	0	0	4
Naga	2	0	10	5	4	2
Chan Trea	49	24	0	0	0	0
Kunthabopha I	NA	33	36	37	33	39
Number of casualties reported at Kampong Cham hospitals:	232	206	232	446	372	383
Kampong Cham provincial hospital	99	108	111	189	149	127
Memot referral hospital	46	36	33	52	72	78
Tboung Kmum referral hospital	41	33	40	50	36	52
Ponhea Krek referral hospital	16	8	13	68	52	28
Prey Chhor referral hospital	7	NYA	6	40	26	45
Cheung Prey referral hospital Ph'av health center	23 NYA	21 NYA	29 NYA	47 NYA	37 NYA	53 NYA
Ampil Tapok health center	NYA	NYA	NYA	NYA	NYA	NYA
Chamkar Leu referral hospital	NYA	NYA	NYA	NYA	NYA	NYA
Doun Thi health center	NYA	NYA	NYA	NYA	NYA	NYA
Lovea health center	NYA	NYA	NYA	NYA	NYA	NYA
Ou Reang Ouv referral hospital	NYA	NYA	NYA	NYA	NYA	NYA
Sdeung Chey health center	NYA	NYA	NYA	NYA	NYA	NYA
Veal Vong health center	NYA	NYA	NYA	NYA	NYA	NYA
Number of casualties reported at Siem Reap hospitals:	NYA	45	NYA	47	41	52
Siem Reap provincial hospital	NYA	38	NYA	20	29	29
Chin Huo	NYA	0	NYA	NYA	NYA	NYA
Prai Norkor	NYA	0	NYA	NYA	NYA	NYA
Koma Angkor	NYA	0	NYA	NYA	NYA	NYA
Sokh Phiep Chin Peekoang	NYA NYA	0	NYA NYA	NYA NYA	NYA NYA	NYA NYA
Kralanh referral hospital	NYA	0	NYA	2	5	5
Puok health center	NYA	5	NYA	6	0	8
Naga	NYA	0	NYA	NYA	NYA	NYA
Sot Nikum referral hospital	NYA	2	NYA	19	7	10
Angkor Chum	NYA	0	NYA	NYA	NYA	NYA
Number of casualties reported at Otdar Mean Chey	3	16	NYA	NYA	9	NYA
hospitals:					-	
Otdar Mean Chey provincial hospital	3	9	NYA	NYA	8	NYA
Beng health center	NA	1	NYA	NYA	NYA	NYA
Trapeang Prasat health center	NA	NA	NA	NA	1	NYA
Anlong Veng health center Number of casualties reported at Kampong Speu	NA	6	NYA	NYA	NYA	NYA
provincial hospital	37	38	41	34	81	50
Number of casualties reported at Kampong Chhnang hospitals:	29	29	26	19	24	15
Kampong Trorlach referral hospital	18	15	14	19	17	15
Kampong Chhnang referral hospital	11	14	12	0	7	NYA
Taing Krasaing health center	NYA	NYA	NYA	NYA	NYA	NYA
Pon Ley health center	NYA	NYA	NYA	NYA	NYA	NYA
Number of casualties reported at Kandal hospital:	16	53	42	57	16	30
Chey Chomnah provincial hospital Ta Khmau health center	10 6	11 16	13 20	6 8	1 10	6 10
Anlong Romiet health center	NYA	5	20	<u>8</u> 11	NYA	NYA
Preak Anh Chanh health center	NYA	0	9 NYA	NYA	5	NYA
Tumnup Thom health center	NYA	0	NYA	NYA	NYA	NYA
Phnom Bat health center	NYA	0	NYA	NYA	NYA	NYA
Prek Pneou health center	NYA	0	NYA	NYA	NYA	NYA
Koh Thom referral hospital	NYA	3	NYA	NYA	NYA	10
Damnak Ampil health center	NYA	0	NYA	NYA	NYA	NYA
Boeng Kiang health center	NYA	7	NYA	16	NYA	NYA
Chheu Teal health center	NYA	0	NYA	2	NYA	NYA
Ksach Kandal referral hospital	NYA	6	NYA	14	NYA	4
Siem Reap health center	NYA	5	NYA	NYA	NYA	NYA
Dey Eth health center	NYA	0	NYA	NYA	NYA	NYA
Kampong Phnom health center	NYA	0	NYA	NYA	NYA	NYA



	Jun-06	Jul-06	Aug-06	Sep-06	Oct-06	Nov-06
Number of casualties reported at Kampong Thom		ND/ 4				
hospitals:	NYA	NYA	NYA	NYA	NYA	29
Kampong Thom provincial hospital	NYA	NYA	NYA	NYA	NYA	19
Baray-Santuk referral hospital	NYA	NYA	NYA	NYA	NYA	NYA
Stoung health center	NYA	NYA	NYA	NYA	NYA	9
Treal health center	NA	NA	NA	NA	NA	1
Number of casualties reported at Battambang hospitals:	42	51	14	NYA	NYA	80
Battambang provincial hospital	NYA	NYA	NYA	NYA	NYA	NYA
Thmor Koul referral hospital	NYA	NYA	NYA	NYA	NYA	18
Phnom SamPov health center	NYA	NYA	NYA	NYA	NYA	NYA
Chrey health center	NYA	NYA	NYA	NYA	NYA	NYA
Moung Russei referral	NYA	NYA	NYA	NYA	NYA	NYA
Emergency Center	42	51	14	NYA	NYA	62
Bavel 1 health center	NYA	NYA	NYA	NYA	NYA	NYA
Number of casualties reported at Pursat hospitals:	NYA	NYA	NYA	NYA	NYA	NYA
Sampov Meas provincial hospital	NYA	NYA	NYA	NYA	NYA	NYA
Bakan referral hospital	NYA	NYA	NYA	NYA	NYA	NYA
Number of casualties reported at Takeo hospitals:	51	NYA	NYA	NYA	NYA	NYA
Doun Keo provincial hospital	50	NYA	NYA	NYA	NYA	NYA
Physical Rehabilitation Center Takeo	1	NYA	NYA	NYA	NYA	NYA
Number of casualties reported at Banteay Mean Chey hospitals:	NYA	NYA	NYA	NYA	NYA	NYA
Preah Netr Preah referral hospital	NYA	NYA	NYA	NYA	NYA	NYA
Phnom Leap health center	NYA	NYA	NYA	NYA	NYA	NYA
Ou Chrov referral hospital	NYA	NYA	NYA	NYA	NYA	NYA
Nimit health center	NYA	NYA	NYA	NYA	NYA	NYA
Malai health center	NYA	NYA	NYA	NYA	NYA	NYA
Phnom Toch health center	NYA	NYA	NYA	NYA	NYA	NYA
Mongkol Borei referral hospital	NYA	NYA	NYA	NYA	NYA	NYA
Srah Chik health center	NYA	NYA	NYA	NYA	NYA	NYA
Ou Russei health center	NYA	NYA	NYA	NYA	NYA	NYA
Number of casualties reported at Krong Keb provincial	NTA	INTA	NTA	INTA	INTA	NTA
hospital	NYA	NYA	NYA	NYA	NYA	NYA
Number of casualties reported at Mondol Kiri privincial hospital	NYA	NYA	NYA	NYA	NYA	NYA
Number of casualties reported at Krong Pailin provincial hospital	NYA	NYA	NYA	NYA	NYA	NYA
Number of casualties reported at Kaoh Kong provincial hospital	NYA	NYA	NYA	NYA	NYA	NYA
Number of casualties reported at Svay Rieng hospitals:	NYA	NYA	NYA	NYA	5	NYA
Svay Rieng referral hospital	NA	NA	NA	NA	5	NYA
Chi Phu referral hospital	NYA	NYA	NYA	NYA	NYA	NYA
Number of casualties reported at Prey Veng hospitals:	NYA	NYA	NYA	NYA	NYA	NYA
Kampong Trabaek referral hospital	NYA	NYA	NYA	NYA	NYA	NYA
Number of casualties reported at Rattanak Kiri provincial						
hospital	NA	11	NYA	NYA	NYA	NYA
Number of hospital data sources	86	90	90	90	90	91



Traffic police data¹

	Jun-06	Jul-06	Aug-06	Sep-06	Oct-06	Nov-06
Total number of casualties reported by traffic police	624	546	485	828	772	769
Number of casualties reported in Phnom Penh	80	58	57	52	83	121
Chamkar Mon district	6	3	4	2	4	12
Dang Kao district	10	13	14	19	21	26
Doun Penh district	17	10	10	7	9	20
Mean Chey district	19	10	12	13	11	6
Pram Pir Makara district	7	6	7	6	8	13
Russei Keo district	10	13	10	4	24	42
Toul Kok district	11	3	0	1	4	2
Unknown	0	0	0	0	2	0
Number of casualties reported in Kandal	37	59	68	47	73	58
Angk Snuol district	10	23	32	12	16	15
Kandal Stueng district	0	2	3	5	11	4
Kaoh Thum district	0	0	0	0	0	0
Kien Svay district	13	8	9	0	16	0
Leuk Daek district	0	0	0	0	0	0
Mukh Kampul district	9	4	12	7	10	27
Ponhea Leu district	1	0	0	6	12	3
S'ang district	0	0	0	14	2	0
Ta Khmau district	4	22	12	3	6	9
Number of casualties reported in Kampong Cham	67	17	31	56	46	60
Batheay district	4	3	7	13	4	2
Memot district	4	1	1	1	3	12
Ponhea Kraek district	12	0	0	5	0	0
Prey Chhor district	3	4	1	2	5	10
Stueng Trang district	0	0	0	0	0	0
Tboung Khmum district	6	1	2	6	2	11
Cheung Prey district	22	0	8	12	2	4
Chamkar Leu district	7	1	4	5	7	18
Dambae district	0	2	0	0	15	2
Ou Reang Ov district	2	1	3	4	3	1
Kang Meas district	0	2	0	1	0	0
Kampong Cham district	7	2	0	2	4	0
Kampong Siem district	0	0	5	5	1	0
Number of casualties reported in Kampong Chhnang	42	29	NYA	46	28	58
Baribour district	15	7	NYA	7	6	2
Kampong Chhnang district	7	9	NYA	8	3	25
Kampong Leaeng district	0	0	NYA	26	0	0
Kampong Trorlach district	2	4	NYA	1	3	3
Rolea B'ier district	16	8	NYA	2	9	27
Sameakki Mean Chey district	2	1	NYA	2	7	0
Tuek Phos	0	0	NYA	0	0	1
Number of casualties reported in Kampong Speu	18	23	24	50	30	9
Chbar Mon district	6	9	3	8	8	0
Phnum Sruoch district	5	7	11	15	18	2
Samraong Tong district	6	5	10	12	3	3
Aoral district	0	0	0	0	0	0
Thpong district	1	0	0	0	1	0
Odongk district	0	2	0	15	0	4
Kong Pisei district	0	0	0	0	0	0
Number of casualties reported in Kampot	NYA	8	18	20	12	20
Angkor Chey district	NYA	2	1	2	0	0
Banteay Meas district	NYA	2	2	5	1	5
Chhouk district	NYA	1	3	4	0	0
Dang Tong district	NYA	0	0	3	0	3
Kampong Bay district	NYA	2	5	4	8	11
Kampot district	NYA	1	6	0	1	1
Kampong Trach district	NYA	0	1	2	2	0
Chum Kiri district	NYA	0	0	0	0	0

¹ The number of casualties reported is this table concerns the casualties reported by the traffic police only. If a casualty is reported by one hospital as well as by the traffic police, it will be taken into account only once and reported as a hospital data.



	Jun-06	Jul-06	Aug-06	Sep-06	Oct-06	Nov-06
Number of casualties reported in Kracheh	20	9	12	50	43	36
Chhloung district	2	3	4	3	5	1
Kracheh district	13	2	8	37	26	22
Sambour district	4	0	0	1	3	6
Snuol district	0	1	0	5	9	7
Preaek Prasab district	1	2	0	4	0	0
Unknown	0	1	0	0	0	0
Number of casualties reported in Mondol Kiri	5	8	16	7	17	11
Kaev Seima district	4	2	6	5	4	0
Kaoh Nhaek district	0	0	0	0	0	0
Ou Reang district	0	0	0	0	3	9
Saen Monorom district	1	6	2	2	10	2
Pich Chenda district	0	0	0	0	0	0
Unknown	NA	NA	8	0	0	0
Number of casualties reported in Pursat	34	35	18	62	10	12
Bakan district	9	6	1	24	2	2
Krakor district	14	14	9	20	7	5
Phmun Kravanh district	4	0	2	6	0	0
Sampov Meas district	6	12	6	9	1	5
Kandieng district	1	2	0	3	0	0
Unknown	0	1	0	0	0	0
Number of casualties reported in Siem Reap	52	49	23	43	63	<u> </u>
Siem Reap district	27	38	23	38	61	38
	8	0	0	2	0	38
Chi Kraeng district Kralanh district	10	0	0	0	0	0
		4	-	-	-	-
Prasat Bakong district	7		2	0	2	0
Puok district	0	0	0	3	0	0
Banteay Srei district	0	0	0	0	0	0
Soutr Nikom district	0	7	0	0	0	0
Number of casualties reported in Svay Rieng	28	19	14	59	37	32
Chan Trea district	7	0	3	0	5	6
Kompong Rou district	3	0	0	8	0	0
Svay Chrum district	3	3	7	10	10	7
Svay Rieng district	8	7	4	13	7	10
Svay Teab district	5	7	0	25	10	9
Romeas Haek distirct	2	2	0	3	5	0
Rumduol distirct	0	0	0	0	0	0
Number of casualties reported in Kampong Thom	32	31	NYA	58	31	38
Baray district	7	4	NYA	11	9	8
Kampong Svay district	3	3	NYA	10	0	8
Prasat Balangk district	3	0	NYA	0	0	0
Santuk district	4	6	NYA	9	3	4
Stoung district	5	9	NYA	19	10	4
Stueng Saen district	10	8	NYA	9	9	14
Prasat Sambour district	NA	1	NYA	0	0	0
Number of casualties reported in Preah Vihear	3	NYA	2	NYA	13	2
Choam Khsant district	0	NAY	0	NAY	0	0
Rovieng district	0	NAY	0	NAY	3	0
Tbaeng Mean Chey district	0	NYA	2	NYA	9	2
Kulaen district	3	NYA	0	NYA	1	0
Sangkom Thmei district	0	NYA	0	NYA	0	0
Number of casualties reported in Sihanouk Ville	14	28	23	34	50	31
Mitta Pheap district	8	17	10	25	36	18
Prey Nob district	6	11	13	9	14	13
Number of casualties reported in Takeo	18	26	23	37	25	35
Bati district	0	10	2	9	7	7
Doun Keo district	2	0	0	1	0	2
Kiri Vong district	4	3	2	19	0	3
Treang district	4	5	16	1	12	14
Tram Kak district	0	8	2	0	0	9
	8	0	1	6	6	9
Somraond district		U		0	0	U
Somraong district				0		0
Angkor Borei district Prey Kabbas district	0	0	0	0	0	0



	Jun-06	Jul-06	Aug-06	Sep-06	Oct-06	Nov-06
Number of casualties reported in Krong Kaeb	NYA	<u>Jui-00</u>	Aug-00	<u> </u>	NYA	16
Damnak Changaeur	NYA	1	0	0	NYA	6
Kaeb	NYA	0	0	0	NYA	10
		-	31	25		48
Number of casualties reported in Banteay Mean Chey Malai district	39	30 0	0		52	-
	0	-	-	0	-	0
Mongkol Borei district	7	16	10	11	21	15
Ou Chrov district	0	5	3	0	10	8
Preah Netr Preah district	0	1	0	1	0	0
Serei Saophoan district	26	7	18	8	19	24
Phnom Srok district	0	0	0	5	0	0
Svay Chek district	6	1	0	0	2	1
Thma Puok district	0	0	0	0	0	0
Number of casualties reported in Kaoh Kong	21	4	12	9	7	9
Koh Kong district	0	0	0	0	0	0
Mondol Seima district	7	0	0	3	0	4
Smach Mean Chey district	9	2	7	5	2	4
Botum Sakor district	0	0	0	0	0	0
Srae Ambel district	2	0	3	1	3	1
Kampong Seila district	3	2	2	0	2	0
Number of casualties reported in Ratanak Kiri	15	1	11	16	14	2
Angdoung Meas district	0	0	0	0	0	0
Ban Lung district	10	1	11	14	5	0
Bar Kaev district	0	0	0	2	0	0
Koun Mom district	2	0	0	0	1	0
Lum Phat district	0	0	0	0	6	0
Ou Chum district	3	0	0	0	2	2
Number of casualties reported in Krong Pailin	14	17	7	10	12	14
Pailin district	10	13	6	5	8	7
Sala Krau district	4	4	1	5	4	7
Number of casualties reported in Prey Veng	17	37	8	37	28	28
Kampong Leav district	5	1	1	2	7	2
Kampong Trabaek district	1	0	0	6	5	9
Kanhchriech district	0	1	0	0	3	3
Peam Ro district	0	9	4	11	1	4
Preah Sdach district	0	16	0	0	0	1
Prey Veaeng district	2	6	3	0	4	1
Me sang district	0	0	0	2	1	4
Ba Phnom district	5	3	0	1	3	0
Kamchay Mear district	2	0	0	5	4	0
Pea Reang district	2	0	0	0	0	0
Peam Chor district	0	0	0	0	0	0
Sothor Kandal district	NA	1	0	10	0	4
Number of casualties reported in Battambang	56	32	74	90	77	78
Banan district	4	0	10	12	1	7
	-	-	-		-	-
Battambang district	10	9	16	22	23	20
Bavel district	2	0	0	2	1	2
Moung Ruessei district	1	7	35	26	8	6
Ratanak Mondol district	2	0	2	0	1	0
Phnom Proek district	0	2	0	0	0	0
Sangkae district	30	5	3	22	24	24
Thmor Koul district	6	8	6	6	17	19
Sampov Loun district	1	1	2	0	2	0
Number of casualties reported in Stueng Traeng	12	25	13	20	11	5
Stueng Traeng district	12	21	13	20	11	5
Sesan district	0	4	0	0	0	0
Number of casualties reported in Odor Mean Chey	NA	NA	NA	NA	10	5
Anglong Veng district	NA	NA	NA	NA	9	0
Banteay Ampil	NA	NA	NA	NA	1	0
Samraong district	NA	NA	NA	NA	NA	5



Contacts

Further analysis and additional information is available on request. Please do not hesitate to contact one of the following persons

 For additional analysis/customized reports and information on the road safety situation in Cambodia:

Ms. SANN Socheata Road Safety Program Manager Handicap International Belgium Mobile: 012 563 172 E mail: <u>sann.socheata@hib-cambodia.org</u>

For information regarding RTAVIS:

Mr. SEM PANHAVUTH RTAVIS Manager Handicap International Belgium Mobile: 023 217 300 E mail: <u>rtavis@hib-cambodia.org</u>

Ms. OU AMRA RTAVIS Developer Handicap International Belgium Mobile: 023 217 300 E mail: <u>rtavis@hib-cambodia.org</u>





<u>Editor</u>

Handicap International Belgium # 18, Street 400, Phnom Penh Kingdom of Cambodia Phone: +855 – 23 – 217 298 Email: <u>rtavis@hib-cambodia.org</u> Website: <u>www.handicapinternational.be</u>