FAMILY

MARRIED BY GENDER

	Male	Female	Total
Officer	72.4%	49.9%	69.8%
Warrant	82.3%	54.7%	80.1%
Enlisted	46.1%	27.0%	43.5%
Total	49.2%	29.0%	46.5%
Total Married	147,403	13,518	160,921

SINGLE WITH CHILDREN

	Male	Female	Total
Officer	5.2%	10.9%	5.9%
Warrant	5.9%	15.4%	6.7%
Enlisted	7.4%	14.9%	8.4%
Total	7.2%	14.6%	8.2%

RESERVE

S OLDIERS					
	Officer	Warrant	Enlisted	Total	
White	71.3%	75.1%	56.6%	59.5%	
Black	16.8%	14.5%	24.4%	22.9%	
Hispanic	6.1%	6.7%	13.0%	11.7%	
Asian	3.5%	1.9%	4.2%	4.0%	
Other	2.3%	1.8%	1.8%	1.9%	
Total	17.8%	1.4%	80.8%	100%	
Total NG	33,787	2,623	153,565	189,975	

FAMILY

MARRIED BY GENDER

	Male	Female	Total
Officer	75.7%	53.2%	70.2%
Warrant	80.3%	43.3%	75.4%
Enlisted	44.8%	32.8%	42.0%
Total	50.8%	36.7%	47.5%
Total Married	74,027	16,238	90,265

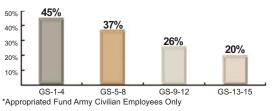
SINGLE WITH CHILDREN

SINGLE WITT	H CHILDREN		
	Male	Female	Total
Officer	5.8%	11.7%	7.2%
Warrant	7.2%	17.8%	8.6%
Enlisted	7.2%	14.2%	8.8%
Total	6.9%	13.7%	8.5%

U.S. ARMY CIVILIANS

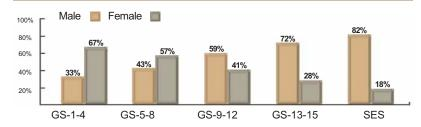
ARMY CIVILIAN EMPLOYEES (EXCLUDES NATIONAL GUARD)

MINORITY EMPLOYEES BY GRADE*



Minority employees include Blacks; Hispanics; Asians/Pacific Islanders; and American Indians/ Alaskan Natives.

EMPLOYEES BY GENDER AND GRADE



RETIREES

U.S. ARMY RETIREES*

20+ Years Active Service	438,590
20+ Years Reserve Service	260,737
Disabled-Temporary	3,536
Disabled-Permanent	75,819
Total	778,682


^{*} Includes Active-Duty and Reserve Retirees

U.S. POPULATION STATISTICS

COMPARISON OF U.S. ARMY AND U.S. POPULATION*

	Population Estimate* of 18-19 Yr. olds w/ HSDG	Army Enlisted Accessions	Population Estimate* of 18-39 Yr. olds w/ HSDG	Army Enlisted	Population Estimate* of 25-54 Yr. olds w/BA Degree	Army Officers
White	63%	70%	61%	59%	75%	74%
Black	16%	14%	16%	22%	9%	12%
Hispanic	17%	11%	19%	12%	6%	5%
Other	4%	5%	4%	7%	10%	9%

^{*} Source: U.S. Census, 2005 population estimates



FY06 ARMY PROFILE

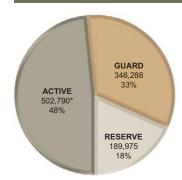


Headquarters, Department of the Army Deputy Chief of Staff of Personnel, G-1 Dr. Betty D. Maxfield, Chief Office of Army Demographics COM: (703) 696-5128; DSN: 426-5128 Betty.Maxfield@hqda.army.mil

The following data are based on numbers provided by the Army and the Defense Manpower Data Center, and are valid as of September 30, 2006.

TOTAL ARMY

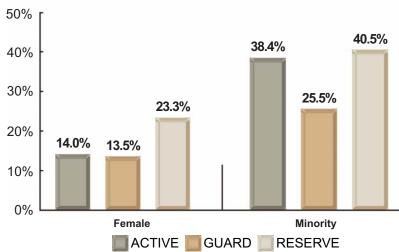
TOTAL STRENGTH OF THE ARMY



As of September 2006, there were 4,346 cadets enrolled at the U.S. Military Academy (85% males and 15% females).

Total Strength = 1,039,053

 Includes active-duty operational support Soldiers from the Reserve Component



ACTIVE-DUTY ARMY

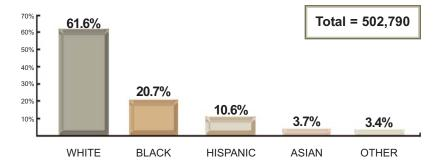
SOLDIERS

ENLISTED ACCESSIONS

Total Prior-Service Non-Prior Service	FY06 80,635 11,240 69,395
Non-Prior Service Demographics	
Female	16.8%
Black	13.9%
Hispanic	11.1%
Test Score Category I-IIIA	61.4%
High School Diploma Graduate	81.2%*

^{*} Percentage based on NPS accessions minus Tier Two Attrition Screen (TTAS) Program.

TOTAL ACTIVE



COMMISSIONED OFFICER

	Male	Female	Total
White	76.8%	59.6%	73.9%
Black	10.0%	23.3%	12.2%
Hispanic	5.1%	5.9%	5.3%
Asian	4.5%	5.6%	4.7%
Other	3.6%	5.6%	3.9%
Total	83.4%	16.6%	100%
Total Officers	58,041	11,575	69,616

WARRANT OFFICER

	Male	Female	Total
White	67.3%	37.6%	65.0%
Black	14.5%	44.6%	16.9%
Hispanic	6.6%	7.8%	6.7%
Asian	3.4%	3.7%	3.4%
Other	8.2%	6.3%	8.0%
Total	92.0%	8.0%	100%
Total Warrants	11,963	1,046	13,009

ENLISTED

	Male	Female	Total
White	62.6%	40.1%	59.5%
Black	19.6%	38.9%	22.2%
Hispanic	11.4%	13.0%	11.6%
Asian	3.5%	4.2%	3.6%
Other	2.9%	3.8%	3.1%
Total	86.2%	13.8%	100%
Total Enlisted	362,153	58,012	420,165

FAMILY

MARRIED BY GENDER

	Male	Female	Total
Officer	71.7%	51.8%	68.4%
<i>N</i> arrant	84.1%	57.3%	82.0%
Enlisted	52.9%	43.6%	51.6%
Total	56.3%	45.1%	54.7%
Total Married	243,134	31.882	275.016

DUAL MILITARY MARRIAGES (PERCENT OF ALL MARRIAGES)

	Male	Female	Total
Officer	4.7%	38.7%	9.0%
Warrant	4.1%	45.1%	6.4%
Enlisted	5.1%	36.7%	8.8%
Total	5.0%	37.3%	8.7%

SINGLE WITH CHILDREN

	Male	Female	Total
Officer	3.0%	7.3%	3.7%
Warrant	5.9%	20.7%	7.1%
Enlisted	5.7%	14.9%	7.0%
Total	5.3%	13.8%	6.5%

FAMILY MEMBERS

Spouses	260,631
Children	473,176
Other Dependents	4,361
Total	738,168

NATIONAL GUARD

SOLDIERS

	Officer	Warrant	Enlisted	Total
Vhite	82.6%	89.0%	73.4%	74.5%
Black	8.2%	4.5%	14.1%	13.4%
Hispanic	5.0%	3.8%	7.8%	7.5%
Asian	2.1%	1.1%	1.8%	1.8%
Other	2.1%	1.6%	2.8%	2.8%
Γotal	8.7%	1.9%	89.4%	100%
Total NG	30,303	6,547	309,438	346,288