



CTFile Formats

November 2007

The documentation is available at www.mdl.com. Log in and navigate to the download site for this product.

October 2007
Copyright © 2005-2007 by Symyx Technologies, Inc. ("Symyx"). All rights reserved. No part of this document may be copied for any means except as permitted in writing by Symyx Technologies, Inc., 2440 Camino Ramon, Suite 300, San Ramon, CA 94583.
Symyx is a registered trademark, and ISIS is a trademark of Symyx in the U.S. and/or other countries.

and/or other countries.

U.S. GOVERNMENT RESTRICTED RIGHTS

If USER is a unit or agency of the U.S. Government or acquiring the Software with Governmental funds; (i) the Programs supplied to the U.S. Department of Defense ("DOD") shall be subject to Symyx's standard commercial license and (ii) all Programs supplied to any unit or agency of the U.S. Government other than the DOD, shall be governed by clause 52.227-19(c) of the FAR (or any successor regulations) or, in the case of NASA, clause 48 1827.405(a) (or any successor regulations) and, in any such case, the U.S. Government acquires only "restricted rights" in the Programs.

All other product and company names may be trademarks or registered trademarks of their respective holders in the U.S.

Contractor/Manufacturer is: Symyx Technologies, Inc., 2440 Camino Ramon, Suite 300 San Ramon, CA 94583

Contents

Chapter 1: Introdu	uction	
	Change Log	. 8
Chapter 2: The Co	onnection Table [CTAB] (V2000)	
	Overview The Counts Line The Atom Block The Bond Block The Atom List Block [Query] The Stext Block [ISIS/Desktop] The Properties Block The Properties Block for 3D Features [3D]	14 14 16 17
Chapter 3: Atom I	Limit Enhancements	
	Phantom Extra Atom Superatom Attachment Point Superatom Class Large REGNO Sgroup Bracket Style	35 36 36
Chapter 4: Molfile	2S	
	Overview	
Chapter 5: RGfile	S	
	Overview	39
Chapter 6: SDfiles	S	
	Overview	
Chapter 7: Rxnfile	es	
	Overview	47

	Header Block	49
Chapter 8: RDfiles		
	Overview	51
	RDfile Header	51
	Molecule and Reaction Identifiers	51
	Data-field Identifier	52
	Data	52
Chapter 9: XDfiles		
	Overview	55
	Data Formatting	56
	XML Processing Instructions	
	Hierarchy of Elements	
	Alphabetic List of Elements	
	XDfile	
	Dataset	
	Source	
	DataSource.	
	ProgramSource. CreatorName	
	CreateDate	
	Create Time.	
	Description	
	Copyright	
	Metadata	
	ParentDef	
	FieldDef	
	Data	
	Parent	79
	Record	80
	Field	
Chapter 10: The Ex	tended Connection Table (V3000)	
	Overview	83
	Specifications For Atom and Bond Descriptions	84
	The Extended Connection Table	85
	The Extended Rgroup Query Molfile.	100
	Automatic V3000 output.	102
Chapter 11: The Ex	tended Reaction File	
	Overview	105

Appendix A: Stereo Notes

Index

Chapter 1: Introduction

Symyx supports a number of file formats for representation and communication of chemical information. This document describes the formats for Symyx's CTfiles (chemical table files):

- Chapters 2 and 3 describe the Connection Table (V2000) format.
- Chapters 4 through 9 describe the standard CTfile formats.
- Chapter 10 describes the V3000 extended molfile format. All extended molfiles can be
 easily identified by the "V3000" version stamp in the header portion of the file. You are
 most likely to find the extended molfile format in CTfiles written from ISIS/Host or
 ISIS/Desktop version 2.0 or higher.
- Chapter 11 describes the V3000 extended rxnfile format.

Note: Symyx products were formerly MDL products.

Change Log

The following are the changes in this document:

Change	Page(s)
November 2007	
Product and company rebranding changes	
June 2005	
Product and company rebranding changes	
Fixed example in 3D feature type -5 in "The Connection Table [CTAB] (V2000)"	25
Added "Automatic V3000 Output" section in "The Extended Connection Table (V3000)"	98
October 2003	
Added new chapter on XDfile format	51
Added XDfile in this Introduction	7
August 2002	
Deleted chapter on moving CTfiles on/off the Clipboard	
Minor corrections	6, 8, 9, 13, 32, 40
Added new information on enhanced stereochemistry features	56
Added new chapter on Extended Reaction File format	62
May, 2001	
Added section describing advantages of V3000 file format	
Added section on V3000 Collection Block	
Minor corrections	
December, 1999	
Updated entries in "Atom List"	
December, 1998	
Updated "Example of an SDfile"	

August, 1998	
Added STBOX field	
June, 1997	
Added Atom Attachment Order	
Added new ATTCHORD field	
October, 1996	
Minor corrections	
Enhanced description of connection table properties block	
Added Sgroup bracket style	

Extended Molfile Format (V3000)

The Extended Molfile format (V3000) molfile format offers a number of advantages over the V2000 format:

- · Consolidates property information for chemical objects
- · Provides better support for new chemical properties or objects
- · Removes fixed field widths to support large structures
- Uses free format and tagging of information for easier parsing
- · Provides better support for backward compatibility through BEGIN/END blocks

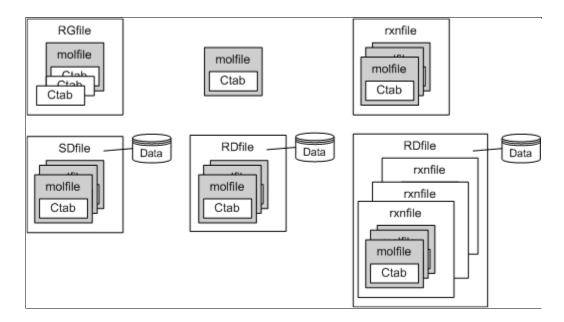
Current Symyx products support reading and writing of *both* molfile formats. These products will also preferentially write V2000 molfiles to maximize interoperability with third party applications. However, the fixed limits and distributed property information in the V2000 format make it harder to add new planned representational enhancements. The V3000 format is intended to be the primary means for communication of future enhancements to Symyx chemical representation features.

Note: There are situations when the V3000 format will automatically be written instead of the V2000 format. See "Automatic V3000 output" on page 102.

Your code for writing molfiles should be able to export structure information in the V3000 format if any structural features are present which cannot be defined in the V2000 format.

Standard CTfiles

The following figure illustrates the relationship between the various file formats described below:



molfiles Molecule files: Each molfile describes a single molecular structure which can contain

disjoint fragments.

RGfiles Rgroup files: An RGfile describes a single molecular query with Rgroups. Each RGfile is a combination of Ctabs defining the root molecule and each member of each Rgroup in the

query.

rxnfiles Reaction files: Each rxnfile contains the structural information for the reactants and products

of a single reaction. Symyx currently supports only the **REACCS** type of rxnfile. The **CPSS** type of rxnfile written by CPSS programs is no longer supported and is not described in this

document.

SDfiles Structure-data files: An SDfile contains structures and data for any number of molecules.

Together with RDfiles, SDfiles are the primary format for large-scale data transfer between

Symyx databases.

RDfiles Reaction-data files: Similar to SDfiles in concept, the RDfile is a more general format that

can include reactions as well as molecules, together with their associated data. Although RDfiles are used primarily by ISIS and REACCS, MACCS-II can also read and write RDfiles except for the reaction structure information (indicated by the square brackets in the

Program table).

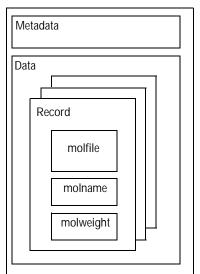
XDfiles XML-data files: XML-based data format for transferring recordsets of structure or reaction

information with associated data. An XDfile can contain structures or reactions that use any of the CTfile formats, Chime strings, or SMILES strings. (Chime is an encrypted format that is used to render structures and reactions on a Web page. SMILES is a line notation format that uses character strings and SMILES, Simplified Molecule Input Line Entry System,

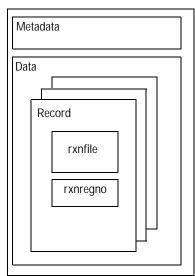
syntax to represent a structure.)

The following figure illustrates three examples of XDfiles:

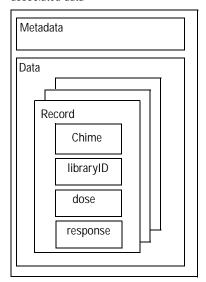
XDfile with molfile structures and associated data



XDfile with rxnfile reactions and associated data



XDfile with Chime strings and associated data



This table shows which CTfiles ISIS and Isentris programs can read and write.

Figure 1 Programs

<u> </u>				
CTfile Type	MACCS-II	REACCS	ISIS	Core Interface
molfiles	+	+	+	+
RGfiles	+		+	+
rxnfiles		+	+	+
SDfiles	+		+	+
RDfiles	[+]	+	+	+
XDfiles				+

Some of the structural and query properties described in this document are generic in their applicability, while others are peculiar to certain CTfile types. The applicability of each property is identified in subsequent chapters by the bracketed terms shown in the following table.

Figure 2 Properties applicable to various CTfile types

Property	molfile	RGfile	SDfile	rxnfile	RDfile	XDfile
[Generic]	+	+	+	+	+	+ (mol/rxn)
[Sgroup]	+	+	+	[+]		+ (mol/[rxn])
[Rgroup]	+	+	+			+ (mol)
[3D]	+	+	+			+ (mol)
[Reaction]				+	+	+ (rxn)

Figure 2 Properties applicable to various CTfile types

[Query]	+	+		+		+ (mol/rxn)
---------	---	---	--	---	--	-------------

Note: The XD file inherits the functionality of the format of the embedded structure or reaction. In addition to the molfile and rxnfile formats, the XD file supports Chime and SMILES strings.

Chapter 2: The Connection Table [CTAB] (V2000)

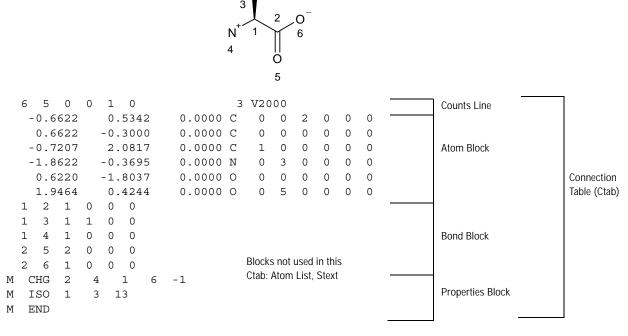
Overview

A connection table (Ctab) contains information describing the structural relationships and properties of a collection of atoms. The atoms may be wholly or partially connected by bonds. Such collections may, for example, describe molecules, molecular fragments, substructures, substituent groups, polymers, alloys, formulations, mixtures, and unconnected atoms. The connection table is fundamental to all of Symyx's file formats.

The following figure shows the connection table of a simple molecule (alanine) with the various data blocks identified. The connection table corresponds to the following alanine molecule. The atom numbers on the structure correspond to atom numbers in the Ctab. An atom number is assigned according to the order of the atom in the Atom Block.

Figure 3 Connection table organization illustrated using alanine

Chiral



The format for a Ctab block is:

L-Alanine

Counts line:	Important specifications here relate to the number of atoms, bonds, and atom lists, the chiral flag setting, and the Ctab version.	
Atom block:	Specifies the atomic symbol and any mass difference, charge, stereochemistry, and associated hydrogens for each atom.	
Bond block:	Specifies the two atoms connected by the bond, the bond type, and any bond stereochemistry and topology (chain or ring properties) for each bond.	
Atom list block:	Identifies the atom (number) of the list and the atoms in the list.	
Stext (structural text descriptor) block:	Used by ISIS/Desktop programs.	
Properties block:	Provides for future expandability of Ctab features, while maintaining compatibility with earlier Ctab configurations.	

The detailed format for each block outlined above follows:

Note: A blank *numerical* entry on any line should be read as "0" (zero). Spaces are significant and correspond to one or more of the following:

- Absence of an entry
- Empty character positions within an entry
- · Spaces between entries; single unless specifically noted otherwise

The FORTRAN format for coordinate information in the V2000 CTfile format is typically F10.4.

The Counts Line

aaabbblllfffcccsssxxxrrrpppiiimmmvvvvvv

Where:

aaa	= number of atoms (current max 255)*	[Generic]
bbb	= number of bonds (current max 255)*	[Generic]
Ш	= number of atom lists (max 30)*	[Query]
fff	= (obsolete)	
CCC	= chiral flag: 0=not chiral, 1=chiral	[Generic]
SSS	= number of stext entries	[ISIS/Desktop]
ххх	= (obsolete)	
rrr	= (obsolete)	
ppp	= (obsolete)	
iii	= (obsolete)	
mmm	= number of lines of additional properties, including the M END line. No longer supported, the default is set to 999.	[Generic]

^{*} These limits apply to MACCS-II, REACCS, and the ISIS/Host Reaction Gateway, but not to the ISIS/Host Molecule Gateway or ISIS/Desktop.

For example, the counts line in the Ctab shown in the previous figure shows six atoms, five bonds, the CHIRAL flag *on*, and three lines in the properties block:

6 5 0 0 1 0 3 V2000

The Atom Block

The Atom Block is made up of atom lines, one line per atom with the following format:

 $\verb"xxxx.xxxyyyyy.yyyyzzzzz.zzz" a a a add cccss shhhbbbvvvHHHrrriiimmmnnneee$

where the values are described in the following table:

Figure 4 Meaning of values in the atom block

Field	Meaning	Values	Notes
хуг	atom coordinates		[Generic]
aaa	atom symbol	entry in periodic table or L for atom list, A, Q, * for unspecified atom, and LP for lone pair, or R# for Rgroup label	[Generic, Query, 3D, Rgroup]
dd	mass difference	-3, -2, -1, 0, 1, 2, 3, 4 (0 if value beyond these limits)	[Generic] Difference from mass in periodic table. Wider range of values allowed by M ISO line, below. Retained for compatibility with older Ctabs, M ISO takes precedence.
ccc	charge	0 = uncharged or value other than these, $1 = +3$, $2 = +2$, $3 = +1$, $4 =$ doublet radical, $5 = -1$, $6 = -2$, $7 = -3$	[Generic] Wider range of values in M CHG and M RAD lines below. Retained for compatibility with older Ctabs, M CHG and M RAD lines take precedence.
sss	atom stereo parity	0 = not stereo, 1 = odd, 2 = even, 3 = either or unmarked stereo center	[Generic] Ignored when read.
hhh	hydrogen count + 1	1 = H0, 2 = H1, 3 = H2, 4 = H3, 5 = H4	[Query] H0 means no H atoms allowed unless explicitly drawn. Hn means atom must have n or more H's in excess of explicit H's.
bbb	stereo care box	0 = ignore stereo configuration of this double bond atom, 1 = stereo configuration of double bond atom must match	[Query] Double bond stereochemistry is considered during SSS only if both ends of the bond are marked with stereo care boxes.
vvv	valence	0 = no marking (default) (1 to 14) = (1 to 14) 15 = zero valence	[Generic] Shows number of bonds to this atom, including bonds to implied H's.
ннн	H0 designator	0 = not specified, 1 = no H atoms allowed	[ISIS/Desktop] Redundant with hydrogen count information. May be unsupported in future releases of Symyx software.
rrr	Not used		
iii	Not used		
mmm	atom-atom mapping number	1 - number of atoms	[Reaction]
nnn	inversion/retention flag	0 = property not applied 1 = configuration is inverted, 2 = configuration is retained,	[Reaction]
eee	exact change flag	0 = property not applied, 1 = change on atom must be exactly as shown	[Reaction, Query]

With Ctab version V2000, the dd and ccc fields have been superseded by the M ISO, M CHG, and M RAD lines in the properties block, described below. For compatibility, all releases since MACCS-II 2.0, REACCS 8.1, and ISIS 1.0:

- Write appropriate values in both places if the values are in the old range.
- Use the atom block fields if there are no M ISO, M CHG, or M RAD lines in the properties block.

Support for these atom block fields may be removed in future releases of Symyx software.

The Bond Block

The Bond Block is made up of bond lines, one line per bond, with the following format:

111222tttsssxxxrrrccc

where the values are described in the following table:

Figure 5 Meaning of values in the bond block

Field	Meaning	Values	Notes
111	first atom number	1 - number of atoms	[Generic]
222	second atom number	1 - number of atoms	[Generic]
ttt	bond type	1 = Single, 2 = Double, 3 = Triple, 4 = Aromatic, 5 = Single or Double, 6 = Single or Aromatic, 7 = Double or Aromatic, 8 = Any	[Query] Values 4 through 8 are for SSS queries only.
SSS	bond stereo	Single bonds: 0 = not stereo, 1 = Up, 4 = Either, 6 = Down, Double bonds: 0 = Use x-, y-, z-coords from atom block to determine cis or trans, 3 = Cis or trans (either) double bond	[Generic] The wedge (pointed) end of the stereo bond is at the first atom (Field 111 above)
ххх	not used		
rrr	bond topology	0 = Either, 1 = Ring, 2 = Chain	[Query] SSS queries only.
ccc	reacting center status	0 = unmarked, 1 = a center, -1 = not a center, Additional: 2 = no change, 4 = bond made/broken, 8 = bond order changes 12 = 4+8 (both made/broken and changes); 5 = (4 + 1), 9 = (8 + 1), and 13 = (12 + 1) are also possible	[Reaction, Query]

The Atom List Block [Query]

Note: Newer programs use the M ALS item in the properties block in place of the atom list block. The atom list block is retained for compatibility, but information in an M ALS item supersedes atom list block information.

Made up of atom list lines, one line per list, with the following format:

aaa kSSSSn 111 222 333 444 555

where:

Field	Meaning
aaa	= number of atom (L) where list is attached
k	= T = [NOT] list, = F = normal list
n	= number of entries in list; maximum is 5
111555	= atomic number of each atom on the list
S	= space

The Stext Block [ISIS/Desktop]

The Stext Block is made up of two-line entries with the following format:

```
xxxxx.xxxxyyyyy.yyyy
TTTT...
```

where:

Field	Meaning
ху	= stext coordinate
T	= stext text

The Properties Block

The Properties Block is made up of mmm lines of additional properties, where mmm is the number in the counts line described above. If a version stamp is present, mmm is ignored and the file is read until an "M END" line is encountered. Currently mmm is no longer supported and is set to 999 as the default.

Most lines in the properties block are identified by a prefix of the form M XXX where two spaces separate the M and XXX. Exceptions are:

- A aaa, V aaa vvvvvv, and G aaappp, which indicate the following ISIS/Desktop properties: atom alias, atom value, and group abbreviation (called residue in ISIS), respectively.
- S SKPnnn which causes the next nnn lines to be ignored.

The prefix: M END terminates the properties block.

Variables in the formats can change properties but keep the same letter designation. For example, on the Charge, Radical, or Isotope lines, the "uniformity" of the vvv designates a general property identifier. On Sgroup property lines, the sss uniformity is used as an Sgroup index identifier.

All lines that are not understood by the program are ignored.

The descriptions below use the following conventions for values in field widths of 3:

```
nn15 number of entries on line; value = 1 to 15
nn8 number of entries on line; value = 1 to 8
nn6 number of entries on line; value = 1 to 6
nn4 number of entries on line; value = 1 to 4
nn2 number of entries on line; value = 1 or 2
nn1 number of entries on line; value = 1
aaa atom number; value = (1 to number of atoms)
```

The format for the properties included in this block follows. The format shows one entry; ellipses (. . .) indicate additional entries.

Atom Alias [ISIS/Desktop]

A aaa x...

aaa: Atom numberx: Alias text

Atom Value [ISIS/Desktop]

V aaa v...

aaa: Atom numberv: Value text

Group Abbreviation [ISIS/Desktop]

G aaappp x...

aaa: Atom numberppp: Atom numberx: Abbreviation label

Abbreviation is required for compatibility with previous versions of ISIS/Desktop which allowed abbreviations with only one attachment. The attachment is denoted by two atom numbers, aaa and ppp. All of the atoms on the aaa side of the bond formed by aaa-ppp are abbreviated. The coordinates of the abbreviation are the coordinates of aaa. The text of the abbreviation is on the following line (x...). In current versions of ISIS, abbreviations can have any number of attachments and are written out using the Sgroup appendixes. However, any ISIS abbreviations that do have one attachment are also written out in the old style, again for compatibility with older ISIS versions, but this behavior might not be supported in future versions.

Charge [Generic]

M CHGnn8 aaa vvv ...

vvv: -15 to +15. Default of 0 = uncharged atom. When present, this property supersedes

all charge and radical values in the atom block, forcing a 0 charge on all atoms not

listed in an M CHG or M RAD line.

Radical [Generic]

M RADnn8 aaa vvv ...

vvv: Default of 0 = no radical, 1 = singlet (:), 2 = doublet (. or ^), 3 = triplet (^^). When present, this property supersedes all charge and radical values in the atom block,

forcing a 0 (zero) charge and radical on all atoms not listed in an M CHG or

м RAD line.

Isotope [Generic]

```
M ISOnn8 aaa vvv ...
```

vvv:

Absolute mass of the atom isotope as a positive integer. When present, this property supersedes all isotope values in the atom block. Default (no entry) means natural abundance. The difference between this absolute mass value and the natural abundance value specified in the PTABLE. DAT file must be within the range of -18 to +12.

Ring Bond Count [Query]

```
M RBCnn8 aaa vvv ...
```

vvv:

Number of ring bonds allowed: default of 0 = off, $-1 = no ring bonds (r0), <math>-2 = as drawn (r^*)$; 2 = (r2), 3 = (r3), 4 or more = (r4).

Substitution Count [Query]

```
M SUBnn8 aaa vvv ...
```

vvv:

Number of substitutions allowed: default of 0 = off, -1 = no substitution (s0), -2 = as drawn (s*); 1, 2, 3, 4, 5 = (s1) through (s5), 6 or more = (s6).

Unsaturated Atom [Query]

```
M UNSnn8 aaa vvv ...
```

vvv:

At least one multiple bond: default of 0 = off, 1 = on.

Link Atom [Query]

```
M LINnn4 aaa vvv bbb ccc
```

vvv,bbb,ccc:

Link atom (aaa) and its substituents, other than bbb and ccc, may be repeated 1 to vvv times, (vvv > = 2). The bbb and ccc parameters can be 0 (zero) for link rades on stoms with attachment point information.

nodes on atoms with attachment point information.

Atom List [Query]

M ALS aaannn e 11112222333344445555...

aaa: Atom number, value

nnn: Number of entries on line (16 maximum)

e: Exclusion, value is T if a 'NOT' list, F if a normal list.

1111: Atom symbol of list entry in field of width 4

Note: This line contains the atom symbol rather than the atom number used in the atom list block. Any data found in this item supersedes data from the atom list block. The number of entries can exceed the fixed limit of *5* in the atom list block entry.

Attachment Point [Rgroup]

```
M APOnn2 aaa vvv ...
```

vvv: Indicates whether atom aaa of the Rgroup member is the first attachment point

(vvv = 1), second attachment point (vvv = 2), both attachment points (vvv = 3);

default of 0 = no attachment.

Atom Attachment Order [Rgroup]

M AAL aaann2 111 v1v 222 v2v ...

aaa:	Atom index of the Rgroup usage atom
nn2:	Number of pairs of entries that follow on the line
111:	Atom index of a neighbor of aaa
v1v	Attachment order for the aaa-111 bond
222	Atom index of a neighbor of aaa
v2v	Attachment order for the aaa-222 bond

Note: v1v and v2v are either 1 or 2 for the simple doubly attached Rgroup member.

This appendix provides explicit attachment list order information for R# atoms. The appendix contains atom neighbor index and atom neighbor value pairs. The atom neighbor value information identifies the atom neighbor index as the *nth* attachment. The implied ordering in V2000 molfiles is by atom index order for the neighbors of Rgroup usage atoms. If atom index order conflicts with the desired neighbor ordering at the R# atom, this appendix allows you to override to this default order.

If v1v=1 and v2v=2, ISIS/Host only writes this appendix if 111 is greater than 222. Note, however, that the attachment values can be written in any order.

Rgroup Label Location [Rgroup]

```
M RGPnn8 aaa rrr ...
```

rrr: Rgroup number, value from 1 to 32 *, labels position of Rgroup on root.

Rgroup Logic, Unsatisfied Sites, Range of Occurrence [Rgroup]

M LOGnn1 rrr iii hhh ooo...

rrr: Rgroup number, value from 1 to 32 *

iii: Number of another Rgroup which must only be satisfied if rrr is satisfied (IF rrr

THEN iii)

hhh: RestH property of Rgroup rrr; default is 0 = off, 1 = on. If this property is applied

(on), sites labeled with Rgroup rrr may only be substituted with a member of the

Rgroup or with H

Range of Rgroup occurrence required: $n = \text{exactly } n, n - m = n \text{ through } m, > n = n \text{ through$

greater than $n_i < n = \text{fewer than } n_i \text{ default (blank) is } > 0$. Any non-contradictory

combination of the preceding values is also allowed; for example:

1, 3-7, 9, >11.

^{*} MACCS-II and ISIS/Desktop limit

^{*} MACCS-II and ISIS/Desktop limit

Sgroup Type [Sgroup]

M STYnn8 sss ttt ...

sss: Sgroup number

ttt: Sgroup type: SUP = superatom, MUL = multiple group, SRU = SRU

type, MON = monomer, MER = Mer type, COP = copolymer, CRO = crosslink, MOD = modification, GRA = graft, COM = component, MIX = mixture, FOR = formulation, DAT = data Sgroup, ANY = any

polymer, GEN = generic.

Note: For a given Sgroup, an STY line giving its type must appear before any other line that supplies information about it. For a data Sgroup, an SDT line must describe the data field before the SCD and SED lines that contain the data (see Data Sgroup Data below). When a data Sgroup is linked to another Sgroup, the Sgroup must already have been defined.

Sgroups can be in any order on the Sgroup Type line. Brackets are drawn around Sgroups with the M SDI lines defining the coordinates.

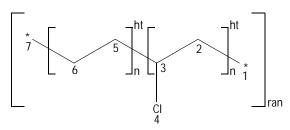
Sgroup Subtype [Sgroup]

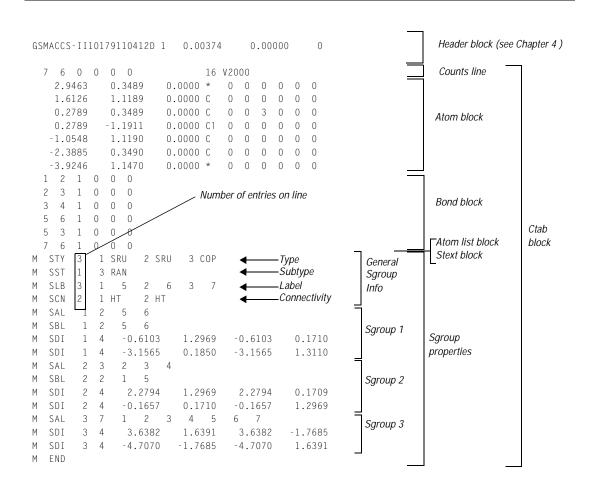
M SSTnn8 sss ttt ...

ttt: Polymer Sgroup subtypes: ALT = alternating, RAN = random, BLO = block

Figure 6 Ctab organization of an Sgroup structure

Polymer





Sgroup Labels [Sgroup]

M SLBnn8 sss vvv ...

vvv: Unique Sgroup identifier (for MACCS-II only, the integer label is from 1-512)

Sgroup Connectivity [Sgroup]

M SCNnn8 sss ttt ...

ttt: HH = head-to-head, HT = head-to-tail, EU = either unknown. Left justified.

Sgroup Expansion [Sgroup]

```
M SDS EXPn15 sss ...
```

sss: Sgroup index of expanded superatoms

Sgroup Atom List [Sgroup]

```
M SAL sssn15 aaa ...
```

aaa: Atoms in Sgroup sss

Sgroup Bond List [Sgroup]

```
M SBL sssn15 bbb ...
```

bbb: Bonds in Sgrou

Bonds in Sgroup sss. (For data Sgroups, bbb's are the containment bonds, for all other Sgroup types, bbb's are crossing bonds.)

Multiple Group Parent Atom List [Sgroup]

```
M SPA sssn15 aaa ...
```

aaa: Atoms in paradigmatic repeating unit of multiple group sss

Note: To ensure that all current molfile readers consistently interpret chemical structures, multiple groups are written in their fully expanded state to the molfile. The M SPA atom list is a subset of the full atom list that is defined by the Sgroup Atom List M SAL entry.

Sgroup Subscript [Sgroup]

```
M SMT sss m...
```

 $m\ldots$ Text of subscript Sgroup sss. (For multiple groups, $m\ldots$ is the text representation of the multiple group multiplier. For superatoms, $m\ldots$ is the text of the superatom label.)

Sgroup Correspondence [Sgroup]

M CRS sssnn6 bb1 bb2 bb3

bb1, bb2: Crossing bonds that share a common bracket

bb3: Crossing bond in repeating unit that connect to bond bb1

Sgroup Display Information [Sgroup]

```
M SDI sssnn4 x1 y1 x2 y2
```

x1, y1, Coordinates of bracket endpoints

x2,y2:

Superatom Bond and Vector Information [Sgroup]

```
M SBV sss bb1 x1 y1
```

bb1: Bond connecting to contracted superatom

x1, y1: Vector for bond bb1 connecting to contracted superatom sss

Data Sgroup Field Description [Sgroup]

```
M SDT sss fff...fffgghhh...hhhiijjj...
```

sss:	Index of data Sgroup
ffffff:	30 character field name (in MACCS-II no blanks, commas, or hyphens)
gg:	Field type (in MACCS-II $F = \text{formatted}$, $N = \text{numeric}$, $T = \text{text}$)
hhhhhh	20-character field units or format
ii:	Nonblank if data line is a query rather than Sgroup data, MQ = MACCS-II query, IQ = ISIS query, PQ = program name code query
jjj:	Data query operator (blank for MACCS-II)

Data Sgroup Display Information [Sgroup]

```
M SDD sss xxxxx.xxxxyyyyy.yyyy eeefgh i jjjkkk ll m noo
```

sss:	Index of data Sgroup
х,у:	Coordinates (2F10.4)
eee:	(Reserved for future use)
f:	Data display, A = attached, D = detached
g:	Absolute, relative placement, A = absolute, R = relative
h:	Display units, blank = no units displayed, $U = display units$
i:	(Reserved for future use)
jjj:	Number of characters to display (1999 or ALL)
kkk:	Number of lines to display (unused, always 1)
11:	(Reserved for future use)
m :	Tag character for tagged detached display (if non-blank)
n:	Data display DASP position (19). (MACCS-II only)
00:	(Reserved for future use)

Data Sgroup Data [Sgroup]

```
M SCD sss d...
M SED sss d...
```

d...: Line of data for data Sgroup sss (69 chars per line, columns 12-80)

Note: A line of data is entered as text in 69-character substrings. Each SCD line adds 69 characters to a text buffer (starting with successive SCDs at character positions 1, 70, and 139). Following zero or more SCDs must be an SED, which may supply a final 69 characters. The SED initiates processing of the buffered line of text: trailing blanks are removed and right truncation to 200 characters is performed, numeric and formatted data are validated, and the line of data is added to data Sgroup sss. Left justification is not performed.

A data Sgroup may have more than one line of data, so more than one set of SCD and SED lines can be present for the same data Sgroup. The lines are added in the same order that they are encountered.

If 69 or fewer characters are to be entered on a line, they may be entered with a single SED not preceded by an SCD. On the other hand, if desired a line may be entered to a maximum of 3 SCDs followed by a blank SED that terminates the line. The set of SCD and SED lines describing one line of data for a given data Sgroup must appear together, with no intervening lines for other data Sgroups' data.

Sgroup Hierarchy Information [Sgroup]

```
M SPLnn8 ccc ppp ...
```

ccc: Sgroup index of the child Sgroup)

ppp: Sgroup index of the parent Sgroup (ccc and ppp must already be defined via an

STY line prior to encountering this line)

Sgroup Component Numbers [Sgroup]

```
M SNCnn8 sss ooo ...
```

sss: Index of component Sgroup

ooo: Integer component order (1...256). This limit applies only to MACCS-II

3D Feature Properties [3D]

M \$3Dnnn

M \$3D...: See below for information on the properties block of a 3D molfile. These lines must

all be contiguous

End of Block

M END

This entry goes at the end of the properties block and is required for molfiles which contain a version stamp in the counts line.

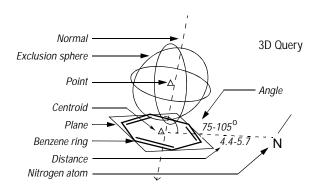
The Properties Block for 3D Features [3D]

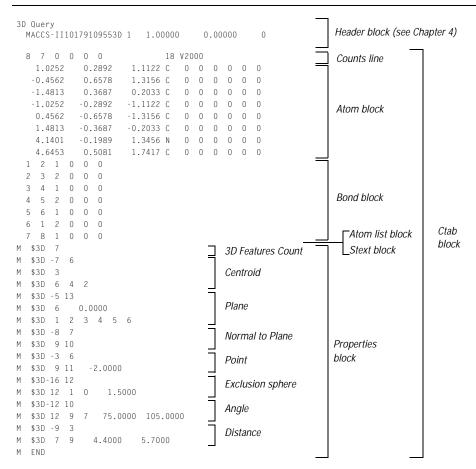
For each 3D feature, the properties block includes:

- One 3D features count line
- One or more 3D features detail lines

The characters M \$3D appear at the beginning of each line describing a 3D feature. The information for 3D features starts in column 7.

Figure 7 Ctab organization of a 3D query





3D features count line

The first line in the properties block is the 3D features count line and has the following format:

M \$3Dnnn

where nnn is the number of 3D features on a model.

3D features detail lines

The lines following the 3D features count line describe each 3D feature on a model. Each 3D feature description consists of an identification line and one or more data lines:

The identification line is the first line and contains the 3D feature's type identifier, color, and name.

Each data line describes the construction of the 3D feature.

Identification line

The 3D feature identification line has the following format:

M \$3Dfffccc aaa...aaa ttt...ttt

where the variables represent:

fff: 3D feature type

ccc: Color number (an internal number which is terminal dependent)

aaa...aaa: 3D feature name (up to 32 characters)

ttt...ttt: Text comments (up to 32 characters) used by Symyx programs (see 3D data

constraints later in this chapter)

Figure 8 3D feature type identifiers

Identifier	Meaning
-1	Point defined by two points and a distance (in Angstroms)
-2	Point defined by two points and a percentage
-3	Point defined by a point, a normal line, and a distance
-4	Line defined by two or more points (a best fit line if more than two points)
-5	Plane defined by three or more points (a best fit plane if more than three points)
-6	Plane defined by a point and a line
-7	Centroid defined by points
-8	Normal line defined by a point and a plane
-9	Distance defined by two points and a range (in Angstroms)
-10	Distance defined by a point, line, and a range (in Angstroms)
-11	Distance defined by a point, plane, and a range (in Angstroms)
-12	Angle defined by three points and a range (in degrees)
-13	Angle defined by two intersecting lines and a range (in degrees)
-14	Angle defined by two intersecting planes and a range (in degrees)
-15	Dihedral angle defined by 4 points and a range (in degrees)
-16	Exclusion sphere defined by a point and a distance (in Angstroms)
-17	Fixed atoms in the model
nnn	A positive integer indicates atom or atom-pair data constraints

Data line

The 3D feature defines the data line format. Each 3D object is treated as a pseudoatom and identified in the connection table by a number. The 3D object numbers are assigned sequentially, starting with the next number greater than the number of atoms. The data line formats for the 3D feature types are:

Figure 9 3D feature type identifiers

Туре	Description of Data Line
-1	The data line for a point defined by two points and a distance (Å) has the following format:
	M \$3Diiijjjddddd.dddd
	where the variables represent:
	iii: ID number of a point
	jjj: ID number of a second point
	ddddd.ddd Distance from first point in direction of second point (Å), 0 if not used
	The following example shows POINT_1 created from the atoms 1 and 3 with a constraint distance of 2Å.
	The first line is the identification line. The second line is the data line.
	M \$3D -1 4 POINT_1
	M \$3D 1 3 2.0000
-2	The data line for a point defined by two points and a percentage has the format:
	M \$3Diiijjjddddd.ddddd
	where the variables represent:
	iii ID number of a point
	jjj ID number of a second point
	addad.ddd Distance (fractional) relative to distance between first and second points, 0 if not used
-3	The data line for a point defined by a point, a normal line, and a distance (Å) has the format:
	M \$3Diiilllddddd.dddd
	where the variables represent:
	iii ID number of a point
	ID number of a normal line
	ddddd.dddd Distance (Å), 0 if not used
	Note: For chiral models, the distance value is signed to specify the same or opposite direction of the normal.

```
-4
         The data lines for a best fit line defined by two or more points have the following format:
             $3Dpppttttt.tttt
         M $3Diiijjj...zzz . . .
         where the variables represent:
                            Number of points defining the line
         ppp
                            Deviation (Å), 0 if not used.
         ttttt.ttt
                            Each iii, jjj, and zzz is the ID number jjj of an item in the model that defines the line
         iii
         jjj
         . . .
                            (to maximum of 20 items per data line)
         ZZZ
         The following line is defined by the four points 1, 14, 15, and 19 and has a deviation of 1.2Å. The first line is the
         identification line. The second and third lines are the data lines.
             $3D -4 2 N_TO_AROM
                           1.2000
             $3D 4
             $3D 1 14 15 19
-5
         The data lines for a plane defined by three or more points (a best fit plane if more than three points) have the
         following format:
         M $3Dpppttttt.ttt
         M $3Diiijjj...zzz
         where the variables represent:
                            Number of points defining the line
         ppp
         ttttt.ttt
                            Deviation (Å), 0 if not used.
         iii
                            Each iii, jjj, and zzz is the ID number jjj of an item in the model that defines the plane
         jjj
          . . .
                            (to maximum of 20 items per data line)
         zzz
         The following plane is defined by the three points 1, 5, and 14. The first line is the identification line. The second
         and third lines are the data lines.
            $3D -5 4 PLANE 2
            $3D 3
                           0.0000
         M $3D 1 5 14
-6
         The data line for a plane defined by a point and a line has the following format:
         M $3Diiilll
         where the variables represent:
         iii
                   ID number of a point
                   ID number of a line
         111
         The following plane is defined by the point 1 and the plane 16. The first line is the identification line. The second
         line is the data line.
            $3D -6 3 PLANE 1
         M $3D 1 16
```

```
-7
         The data lines of a centroid defined by points have the following format:
            $3Diiijjj...zzz ...
         where the variables represent:
                  Number of points defining the centroid
         ppp
         iii
                  Each iii, jjj, and zzz is the ID number jjj of an item in the model that defines the centroid
         jjj
         . . .
                  (maximum of 20 items per data line).
         ZZZ
         The following centroid, ARO CENTER, is defined by 3 items: 6, 8, and 10. The first line is the identification line.
         The second and third lines are the data lines.
             $3D -7 1 ARO_CENTER
         Μ
             $3D 3
             $3D 6 8 10
-8
         The data line for a normal line defined by a point and a plane has the following format:
         M $3Diiijjj
         where the variables represent:
         iii
                  ID number of a point
                  ID number of a plane
         jjj
         The following normal line, ARO NORMAL, is defined by the point 14 and the plane 15. The first line is the
         identification line. The second line is the data line.
             $3D -8 1 ARO_NORMAL
             $3D 14 15
-9
         The data line for a distance defined by two points and a range (Å) has the following format:
         M $3Diiijjjddddd.ddddzzzzz.zzz
         where the variables represent:
         iii
                            ID number of a point
                            ID number of a second point
         jjj
         ddddd.dddd
                            Minimum distance (Å)
         ZZZZZ.ZZZZ
                            Maximum distance (Å)
         The following distance, L, is between items 1 and 14 and has a minimum distance of 4.9Å and a maximum
         distance of 6.0Å. The first line is the identification line. The second line is the data line.
             $3D -9 6 L
             $3D 1 14
                                4.9000
                                              6.0000
-10
         The data line for a distance defined by a point, line, and a range (Å) has the format:
         M $3Diiilllddddd.ddddzzzzz.zzz
         where the variables represent:
         iii
                            ID number of a point
         111
                            ID number of a line
                            Minimum distance (Å)
         ddddd.dddd
         ZZZZZ.ZZZZ
                            Maximum distance (Å)
```

-11	The data line for a	distance defined by a point, plane, and a range (Å) has the format:
	M \$3Diiijjj	ddddd.dddzzzzz.zzz
	where the variable	s represent:
	iii	ID number of a point
	jjj	ID number of a plane
	ddddd.dddd	Minimum distance (Å)
	ZZZZZ.ZZZZ	Maximum distance (Å)
-12	The data line for a	n angle defined by three points and a range (in degrees) has the following format:
	M \$3Diiijjj	kkkddddd.ddddzzzzz.zzzz
	where the variable	s represent:
	iii	ID number of a point
	jjj	ID number of a second point
	kkk	ID number of a third point
	ddddd.dddd	Minimum degrees
	ZZZZZ.ZZZZ	Maximum degrees
		e, THETA1, is defined by the three points: 5, 17, and 16. The minimum angle is 80° and the The first line is the identification line. The second line is the data line.
	M \$3D-12 5 M \$3D 5 17	THETA1 16 80.0000 105.0000
-13	The data line for a	n angle defined by two lines and a range (in degrees) has the following format:
	M \$3Dlllmmm	ddddd.dddzzzzz.zzz
	where the variable	s represent:
	111	ID number of a line, mmm ID number of a second line
	ddddd.dddd	Minimum degrees
	ZZZZZ.ZZZZ	Maximum degrees
		d by the lines 27 and 26 with maximum and minimum angles of 45° and 80°. The first line is ne. The second line is the data line.
	M \$3D-13 5	THETA2
	M \$3D 27 26	45.0000 80.0000
-14	The data line for a	n angle defined by two planes and a range (in degrees) has the following format:
	M \$3Diiijjj	ddddd.ddddzzzzz.zzzz
	where the variable	s represent:
	iii	ID number of a plane
	iii	ID numbers of a second plane
	ddddd.dddd	Minimum degrees
	ZZZZZ.ZZZZ	Maximum degrees
<u> </u>		

```
-15
         The data line for a dihedral angle defined by four points and a range (in degrees) has the following format:
         M $3Diiijjjkkklllddddd.ddddzzzzz.zzzz
         where the variables represent:
                           ID number of a point
         iii
                           ID number of a second point
         jjj
         kkk
                            ID number of a third point
         111
                           ID number of a fourth point
         ddddd.dddd
                           Minimum degrees
         ZZZZZ.ZZZZ
                           Maximum degrees
         DIHED1 is defined by the items 7, 6, 4, and 8 with minimum and maximum angles of 45° and 80°, respectively.
         The first line is the identification line. The second line is the data line.
                       5 DIHED1
             $3D-15
             $3D 7
                                      45.0000
                                                    80.0000
                        6
                           4 8
-16
         The data lines for an exclusion sphere defined by a point and a distance (Å) have the following format:
             $3Diiiuuuaaaddddd.dddd
             $3Dbbbccc...zzz ...
         where the variables represent:
                            ID number of the center of the sphere
         uuu
                           1 or 0.1 means unconnected atoms are ignored within the exclusion sphere during a search;
                           0 otherwise
                           Number of allowed atoms
         aaa
         ddddd.dddd
                            Radius of sphere (Å)
                            Each bbb, ccc, and zzz is an ID number of an allowed atom
         bbb
         CCC
                            (to maximum of 20 items per data line)
         The following exclusion sphere is centered on point 24, has a radius of 5, and allows atom 9 within the sphere.
         The first line is the identification line. The second and third lines are the data lines.
             $3D-16 7 EXCL_SPHERE
             $3D 24
                                   5.0000
                        0 1
             $3D 9
-17
         The data lines of the fixed atoms have the following format:
             $3Dppp
         M $3Diiijjj...zzz ...
         where the variables represent:
         ppp Number of fixed points
         iii
                  Each iii, jjj, and zzz is an ID number of a fixed atom
         jjj
                  (to maximum of 20 items per data line)
         ZZZ
         The following examples shows 4 fixed atoms. The first line is the identification line. The second and third lines are
         the data lines.
             $3D-17
         Μ
             $3D
             $3D 3 7 12 29
```

3D data constraints [3D, Query]

A positive integer is used as a type identifier to indicate an atom or atom-pair data constraint. Two lines are used to describe a data constraint. The lines have the following format:

```
M $3Dnnncccaaa...aaabbbbbbbbbppppppppsss...sss
M $3Diiijjjddd...ddd
```

where the variables represent:

nnn:	Database-field number
ccc:	Color
aaaaaa:	Database-field name (up to 30 characters)
bbbbbbbbbbbbbbbbbbbbbbbbbbbbbbbbbbbbbb	/BOX = box-number (source of data) (up to 8 characters)
pppppppppppppppppppppppppppppppppppppp	/DASP = $n1$, $n2$ where $n1$ and $n2$ are digits from 1-9 (data size and position) (up to 9 characters)
ssssss:	/DISP = 3DN (name), 3DV (value), 3DQ (query), NOT (no text). First three in any combination to maximum total of 15 characters
iii:	ID number of an atom
jjj:	ID number of a second atom for atom-pair data, 0 if data is atom data
dddddd:	Data constraint (based on format from database) (up to 64 characters)

ISIS 3D data query syntax and MACCS-II 3D data query syntax are not identical. The ISIS data query requires a search operator, a blank space, then one or more operands. For more information on ISIS data query syntax, see the ISIS Help system entries on SBF (Search By Form) or QB (Query Builder) for entering text in a query. For information on MACCS-II data searches, see the MACCS-II Command Language Reference.

Note: For MACCS-II, the atom number 999 stands for all atoms. The MACCS-II wild card character (@) can be used in the data constraints.

The following example shows a numeric data constraint for the field CNDO. CHARGE on atom 12. The first line is the identification line. The second line is the data line.

```
M $3D 7 0 CNDO.CHARGE
M $3D 12 0 -0.3300 -0.1300
```

The following example shows a numeric data constraint for the field BOND. LENGTH on the atom pair 1 and 4. The first line is the identification line. The second line is the data line.

```
M $3D 9 0 BOND.LENGTH
M $3D 1 4 2.0500 1.8200
```

The following example shows a data constraint allowing any charge value for the field CHARGE on all the atoms. The first line is the identification line. The second line is the data line.

```
M $3D 12 0 CHARGE
M $3D999 0 @
```

Chapter 3: Atom Limit Enhancements

The formats presented in this chapter were added to support the chemical representation enhancements of ISIS Desktop 2.0.

Phantom Extra Atom

The format for phantom extra atom information is as follows:

M PXA aaaxxxxx.xxxxyyyyy.yyyyzzzzz.zzzz H e...

where:

aaa:	Index of (real) atom for attachment
xyz:	Coordinates for the added atom
Н:	Atom symbol
e:	Additional text string (for example, the superatom label)

The bond to the added phantom atom is added as a crossing bond to the outermost Sgroup that contains atom aaa. Note this appendix supplies coordinates and up to 35 characters of 'label' that can be used for the ISIS/Desktop superatom conversion mechanism. ISIS/Desktop uses this appendix to register hydrogen-only superatoms, which are often used as superatom leaving groups on the desktop, but which cannot be directly registered into ISIS/Host databases. The hydrogen-only leaving groups are converted to PXA appendices for registration, and converted back when ISIS/Desktop reads the structure.

The following are limitations on phantom extra atom:

- Superatom nesting cases
- · No bonded phantom atom-phantom atom support

Superatom Attachment Point

The format for superatom attachment point is as follows:

M SAP sssnn6 iii ooo cc

where:

sss:	Index of superatom Sgroup
nn6:	Number of iii,ooo,cc entries on the line (6 maximum)
iii:	Index of the attachment point atom
000:	Index of atom in sss that leaves when iii is substituted
	2 character attachment identifier (for example, \mathtt{H} or \mathtt{T} for head/tail). No validation of any kind is performed, and ''is allowed. ISIS/Desktop uses the first character as the ID of the leaving group to attach if the bond between ooo and \mathtt{iii} is deleted, and uses the second character to indicate the sequence polarity: 1 for left, \mathtt{r} for right, and \mathtt{x} for none (a crosslink).

The bond iii-ooo is either a sequence bond, a sequence crosslink bond, or a bond to a leaving group that terminates a sequence or caps a crosslink bond. In some cases, this bond may have been deleted by the user, probably to perform a substructure search. In this case, ooo will be 0. If the leaving group attached to iii consists of only a hydrogen, the leaving group will be replaced by a Phantom Extra Atom, as previously described. In this case, iii set equal to ooo as a signal to ISIS/Desktop that a hydrogen-only leaving group must be reattached to iii.

An attachment point entry is one iii, ooo, cc triad.

Multiple M SAP lines are permitted for each superatom Sgroup to the maximum of the atom attachment limit. The order of the attachment entries is significant because the first iii, ooo, c becomes the first connection made when drawing to the collapsed superatom, and so forth.

Superatom Class

The format for superatom class is as follows:

```
M SCL sss d...
```

where:

sss:	Index of superatom Sgroup
d:	Text string (for example, PEPTIDE,) 69 characters maximum

This appendix identifies the class of the superatom Sgroup. It distinguishes, for example, peptide groups from nucleotides.

Large REGNO

The format for the regno appendix is as follows:

```
M REG r...
```

where:

rrr:	Free format integer regno
------	---------------------------

This appendix supports overflow of the I6 regno field in the molfile header. If this appendix is present, the value of the regno in the molfile header is superceded.

Sgroup Bracket Style

The format for the Sgroup bracket style is as follows:

```
M SBTnn8 sss ttt ...
```

where:

sss:	Index of Sgroup
ttt:	Bracket display style: 0 = default, 1 = curved (parenthetic) brackets

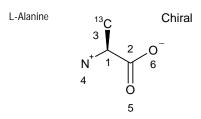
This appendix supports altering the display style of the Sgroup brackets.

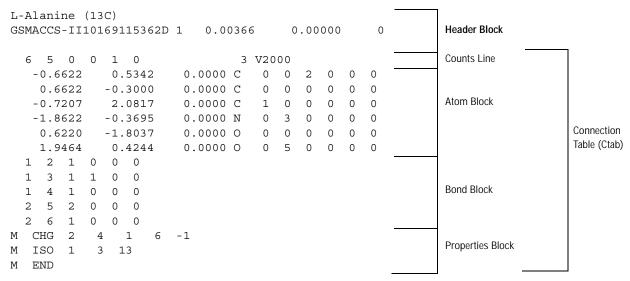
Chapter 4: Molfiles

Overview

A molfile consists of a header block and a connection table. The following shows a molfile for alanine corresponding to the following structure:

Figure 10 Molfile organization illustrated using alanine





The format for a molfile is:

Header		Identifies the molfile: molecule name, user's name, program, date, and other miscellaneous information and comments	
Ctab BI	ock:	Connection table (described in Chapter 2)	

The detailed format for the header block follows.

The Header Block

Line 1:	Molecule name. This line is unformatted, but like all other lines in a molfile may not extend beyond column 80. If no name is available, a blank line must be present.			
	Caution: This line must not contain any of the reserved tags that identify any of the other CTAB file types such as \$MDL (RGfile), \$\$\$\$ (SDfile record separator), \$RXN (rxnfile), or \$RDFILE (RDfile headers).			
Line 2:	This line has the format:			
	IIPPPPPPPPMMDDYYHHmmddSSssssssssEEEEEEEEEEERRRRR (FORTRAN: A2 <a8><a10>A2I2<f10.5-><f12.5><-I6->)</f12.5></f10.5-></a10></a8>			
	User's first and last initials (1), program name (P), date/time (M/D/Y,H:m), dimensional codes (d), scaling factors (S, s), energy (E) if modeling program input, internal registry number (R) if input through MDL form.			
	A blank line can be substituted for line 2.			
	If the internal registry number is more than 6 digits long, it is stored in an M REG line (described in Chapter 3).			
Line 3:	A line for comments. If no comment is entered, a blank line must be present.			

Chapter 5: RGfiles

Overview

The format of an RGfile (Rgroup query file) is shown below. Lines beginning with \$ define the overall structure of the Rgroup query; the molfile header block is embedded in the Rgroup header block.


In addition to the primary connection table (Ctab block) for the root structure, a Ctab block defines each member (*m) within each Rgroup (*r).

```
$MDL REV 1 date/time
$M0L
$HDR
[Molfile Header Block (see Chapter 4) = name, pgm info, comment]
$END HDR
$CTAB
[Ctab Block (see Chapter 2) = count + atoms + bonds + lists + props]
$END CTAB
$RGP
      [where rrr = Rgroup number]
rrr
$CTAB
[Ctab Block]
$END CTAB
$END RGP
$END MOL
```

where:

*r (Rgroup) is repeated. MACCS-II and ISIS/Desktop have an internal limit of 32 Rgroups.

*m (member) is repeated. MACCS-II has a maximum internal limit of 255 total atoms and bonds per Rgroup.



40

The RGfile shown in Figure 11 on page 40 corresponds to the following Rgroup query:

R1 IF R1 THEN R2

R2
$$R1 = C$$

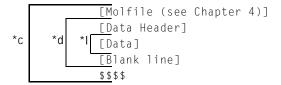
R1 > 0

R2 = C $R2 = C$

Chapter 6: SDfiles

Overview

An SDfile (structure-data file) contains the structural information and associated data items for one or more compounds. The format is:



where:

- *1 is repeated for each line of data
- *d is repeated for each data item
- *c is repeated for each compound

A [Molfile] block has the molfile format described in Chapter 4.


A [Data Header] (one line) precedes each item of data, starts with a greater than (>) sign, and contains at least one of the following:

- The field name enclosed in angle brackets. For example: <melting.point>
- The field number, DTn, where n represents the number assigned to the field in a MACCS-II database

Optional information for the data header includes:

- The compound's external and internal registry numbers. External registry numbers must be enclosed in parentheses.
- Any combination of information

The following are examples of valid data headers:



A [Data] value may extend over multiple lines containing up to 200 characters each. A blank line terminates each data item.

A line beginning with four dollar signs (\$\$\$\$) terminates each complete data block describing a compound.

A datfile (data file) is effectively an SDfile with no [Molfile] descriptions or \$\$\$\$ delimiters. The [Data Header] in a datfile must include either an external or internal registry number in addition to a field name or number.

Notes about using blank lines

- Only one blank line should terminate a data item.
- There should only be one blank line between the last data item and the \$\$\$\$ delimiter line.
- If the SDfile only contains structures, there can be *no* blank line between the last "M END" and the \$\$\$\$ delimiter line.

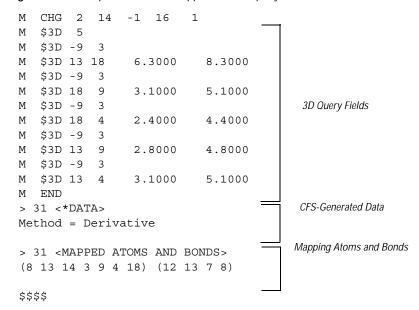
SDfile after a CFS search

After a conformationally flexible substructure (CFS) search, the following format information is appended by ISIS/Base PL to your SDfile after the connection table:

- Query information (M \$3D appendix lines added to embedded molfile)
- CFS generated data (*DATA)
- · MAPPED ATOMS and BONDS

This information describes, for example, how query atoms are mapped, the atom coordinates in models, and what is fitted during a CFS search.

Figure 13 Example of SDfile with appended CFS query information



Chapter 7: Rxnfiles

Overview

Rxnfiles contain structural data for the reactants and products of a reaction. To see a sample rxnfile go to Figure 14 on page 48. The format is:

where:

- *r is repeated for each reactant
- *p is repeated for each product

Header Block

Line 1:	\$RXN in the first position on this line identifies the file as a reaction file.				
Line 2:	A line for the reaction name. If no name is available, a blank line must be present.				
Line 3:	User's initials (I), program name and version (P), date/time ($M/D/Y$, $H:m$), and reactive registry number (R). This line has the format:				
	IIIIIIPPPPPPPPPMMDDYYYYHHmmRRRRRRR (FORTRAN: <-A6-> <a9><i7->)</i7-></a9>				
	A blank line can be substituted for line 3.				
	If the internal registry number is more than 7 digits long, it is stored in an "M REG" line (described in Chapter 3).				
	Note: In rxnfiles produced by earlier versions of ISIS/Host, the year occupied two digits instead of four. There are corresponding minor changes in the adjacen fields. The format of the line is:				
	IIIIIIPPPPPPPPPPMMDDYYHHmmRRRRRRRR (FORTRAN: <-A6-> <a10><i8>)</i8></a10>				
Line 4	A line for comments. If no comment is entered, a blank line must be present.				

Figure 14 Rxnfile for the acylation of benzene \$RXN Header block REACCS81 1017911041 7439 #Reactants and 2 1 #Products \$MOL Molfile delimiter REACCS8110179110412D 1 0.00380 0.00000 315 4 3 0 0 0 0 1 V2000 Molfile for 0.3929 -0.2577 0.0000 C 0 0 0 0 0 0 0 0 0 1 first -1.0590 -0.7710 0.0000 C 0 0 0 0 0 0 0 0 0 2 reactant 0.3929 1.2823 0.0000 0 0 0 0 0 0 0 0 0 0 1.6503 -1.1468 0.0000 C1 0 0 0 0 0 0 0 0 0 0 0 1 2 1 0 0 0 2 1 3 2 0 0 0 2 1 4 1 0 0 0 4 M END Molfile \$MOL delimiter REACCS8110179110412D 1 0.00371 0.00000 6 6 0 0 0 0 1 V2000 0.0000 C 1.3335 -0.7689 0 0 0 0 0 0 0 0 5 0 0 0.7689 0.0000 C 0 0 0 0 0 0 0 0 0 6 0 0 1.3335 0.0000 -1.5415 0.0000 C 0 0 0 0 0 0 0 0 0 0 0 Molfile for 0.0000 0.0000 C 0 0 0 0 0 0 0 0 1.5415 0 8 second -1.3335 -0.7689 0.0000 C 0 0 0 0 0 0 0 0 0 9 reactant -1.3335 0.7689 0.0000 C 0 0 0 0 0 0 0 0 0 10 1 2 1 0 0 0 2 1 3 2 0 0 0 2 2 4 2 0 0 0 2 3 5 1 0 0 0 2 4 6 1 0 0 0 2 5 6 2 0 0 0 2 M END Molfile \$MOL delimiter REACCS8110179110412D 1 0.00374 0.00000 255 9 9 0 0 0 0 1 V2000 -0.5311 -0.1384 0.0000 C 0 0 0 0 0 0 0 0 5 -1.8626 0.6321 0.0000 C 0 0 0 0 0 0 0 0 0 0.0000 C -1.6943 0 0 -0.5311 0 0 0 0 0 0 0 0.8191 0.6284 0.0000 C 0 0 0 0 0 0 0 0 0 -3.2278 -0.1346 0.0000 C 0 0 0 0 0 0 0 0 0 8 -1.8813 -2.4723 0.0000 C 0 0 0 0 0 0 0 0 0 2.1282 -0.1085 0.0000 C 0 0 0 0 0 0 0 0 0 2 0 Molfile for 0.8191 2.2292 0.0000 0 0 0 0 0 0 0 0 0 0 3 product -3.2278 -1.6831 0.0000 C 0 0 0 0 0 0 0 0 10 0 0 0 1 2 1 0 0 0 2 1 3 2 0 0 0 2 0 0 0 4 1 4 1 0 0 2 2 5 2 0 3 6 1 0 0 0 2 4 7 0 0 0 2

4 8 2 0 0 0 2

M END

5 9 1

6 9 2 0 0

0 0 0

2

0 2

Reactants/Products

A line identifying the number of reactants and products, in that order. The format is:

rrrppp

where the variables represent:

rrr Number of reactants*

ppp Number of products*

* ISIS/Host has a limit of 8 reactants and 8 products. Symyx Direct does not impose any limits.

Molfile Blocks

A series of blocks, each starting with \$MOL as a delimiter, giving the molfile for each reactant and product in turn. The molfile blocks are always in the same order as the molecules in the reaction; reactants first and products second.

The rxnfile in Figure 14 on page 48 corresponds to the following reaction:

Chapter 8: RDfiles

Overview

An RDfile (reaction-data file) consists of a set of editable "records." Each record defines a molecule or reaction, and its associated data. An example RDfile incorporating the rxnfile described in Chapter 7 is shown later in this chapter (see Figure 15 on page 53). The format for an RDfile is:

```
[RDfile Header]

[Molecule or Reaction Identifier]
*r *d [Data-field Identifier]
[Data]
```

where:

- *d is repeated for each data item
- *r is repeated for each reaction or molecule

Each logical line in an RDfile starts with a keyword in column 1 of a physical line. One or more blanks separate the first argument (if any) from the keyword. The blanks are ignored when the line is read. After the first argument, blanks are significant.

An argument longer than 80 characters breaks at column 80 and continues in column 1 of the next line. (The argument may continue on additional lines up to the physical limits on text length imposed by the database.)

The RDfile must not contain any blank lines except as part of embedded molfiles, rxnfiles, or data. An identifier separates records.

RDfile Header

\$RDFILE 1: The [RDfile Header] must occur at the beginning of the physical file and identifies the file as an RDfile. The version stamp "1" is intended for future expansion of the format.
\$DATM: Date/time (M/D/Y, c) stamp. This line is treated as a comment and ignored when the program is read.

Molecule and Reaction Identifiers

A [Molecule or Reaction Identifier] defines the start of each complete record in an RDfile. The form of a molecule identifier must be one of the following:

```
$MFMT [$MIREG internal-regno [$MEREG external-regno]] embedded molfile
$MIREG internal-regno
$MEREG external-regno
```

where:

- \$MFMT defines a molecule by specifying its connection table as a molfile
- \$MIREG internal-regno is the internal registry number (sequence number in the database)
 of the molecule

- \$MEREG *external-regno* is the external registry number of the molecule (any uniquely identifying character string known to the database, for example, CAS number)
- Square brackets ([]) enclose optional parameters
- An embedded molfile (see Chapter 4) follows immediately after the \$MFMT line

The forms of a *reaction* identifier closely parallel that of a molecule:

```
$RFMT [$RIREG internal-regno [$REREG external-regno]] embedded rxnfile
$RIREG internal-regno
$REREG external-regno
```

where:

- \$RFMT defines a reaction by specifying its description as a rxnfile
- \$RIREG internal-regno is the internal registry number (sequence number in the database)
 of the reaction
- \$REREG *external-regno* is the external registry number of the reaction (any uniquely identifying character string known to the database)
- Square brackets ([]) enclose optional parameters
- An embedded rxnfile (see Chapter 7) follows immediately after the \$RFMT line

Data-field Identifier

The [Data-field Identifier] specifies the name of a data field in the database. The format is: \$DTYPE field name

Data

Data associated with a field follows the field name on the next line and has the form:

```
$DATUM datum
```

The format of *datum* depends upon the data type of the field as defined in the database. For example: integer, real number, real range, text, molecule regno.


For fields whose data type is "molecule regno," the *datum* must specify a molecule and, with the exception noted below, use one of the formats defined above for a molecular identifier. For example:

```
$DATUM $MFMT embedded molfile
$DATUM $MEREG external-regno
$DATUM $MIREG internal-regno
```

In addition, the following special format is accepted:

```
$DATUM molecule-identifier
```

Here, *molecule-identifier* acts in the same way as *external-regno* in that it can be any text string known to the database that uniquely identifies a molecule. (It is usually associated with a data field different from the *external-regno*.)



Chapter 9: XDfiles

Overview

An XDfile (XML-data file) uses a standard set of XML elements that represent records of data. The XDfile format also provides:

- Metadata or information about the origin of the data. Unlike the other CTfile formats such as the SDfile or RDfile, the XDfile enables the consumer of the data to correctly interpret it.
- The ability to handle generalized data models, such as multiple structures and nonstructure fields per record, multiple reactions per record, multiline data, and binary data. None of the other CTfile formats such as SDFiles or RDFiles have this ability.
- Very few restrictions on data formatting within the actual content. Data formatting is based on XML, which does not have restrictions on line length or blank lines. See "Data Formatting" on page 56.
- Fast and easy parsing by using any XML parser. The XML data can be validated by using a DTD (Document Type Definition) or an XML schema that defines primitive rules which the data must follow. You can download the DTD and XML schema from the CTFile Formats download page at the Symyx web site (www.mdl.com). From the Symyx web site, click Downloads > Download Products > Select a Product > MDL CTFile Formats no-fee > MDL CTFile Formats.

Note: Due to limitations in the capabilities of DTDs and XML schemas, an XDfile that is validated by the DTD and XML schema is not guaranteed to be correct. For example, it is possible to create a record with duplicate field values. The DTD and XML schema only provide a low level of validation. Applications which process XDfiles must provide high level checks on the consistency of the data.

• Flexibility in creating application-specific XML tags. Note, however, that it is the responsibility of the client application to interpret these custom tags.

The Data Source Service of Symyx[®] Core Interface can read an XDfile and load it into an XML data source. It also provides tools for converting SDfiles and RDfiles to XDfiles. For information about these tools, see the "Utilities" section in the "Data Source Service" chapter of Symyx Core Interface Developer's Guide.

Note: Although it is possible to convert SDfiles and RDfiles to XDfiles, there are risks involved in converting an XDfile to the original format. This is because the backward conversion will lose the metadata which is not supported in the other CTfile formats.

The rest of this chapter contains reference information about the XML elements in an XDfile. For the structure of an XDfile, see "Hierarchy of Elements" on page 58. For an alphabetic list of elements in an XDfile, see "Alphabetic List of Elements" on page 60.

Data Formatting

XML puts little or no restrictions on data formatting within the actual content. Data that is sensitive to white space, molfiles and rxnfiles in particular, must be enclosed in a CDATA section. You must set the xml: space attribute to "preserve". The following example is a Field element that contains a molfile:

Note that for data outside a CDATA section, certain characters must be escaped as described in the following table:

Character	Representation in XML
<	<
>	>
п	"
,	'
&	&

For example, "mp < 100" becomes "mp < 100". See also the \underline{XML} specification for more details.

XML Processing Instructions

The XDfile uses the following processing instructions as XML file headers:

- XML declaration
- Java-Locale

XML declaration

The first line in the XDfile specifies the XML version and the character encoding used in the document. The following example shows that the XDfile conforms to the 1.0 specification of XML and uses the UTF-8 Unicode character set.

```
<?xml version="1.0" encoding="UTF-8"?>
```

Java-Locale

The second line in the XDfile specifies the java-locale processing instruction:

```
<?java-locale value="en US"?>
```

Core Interface inserts this processing instruction as the second line in any output XDfile. The value specifies a cultural and geographical setting. Core Interface gets this value from the default locale setting from the Java Virtual Machine used by the Core Interface server. The value consists of the ISO language and country codes. The language code is a lower-case, two-letter code defined by ISO-639; the country code is an upper-case, two-letter code defined by ISO-3166.

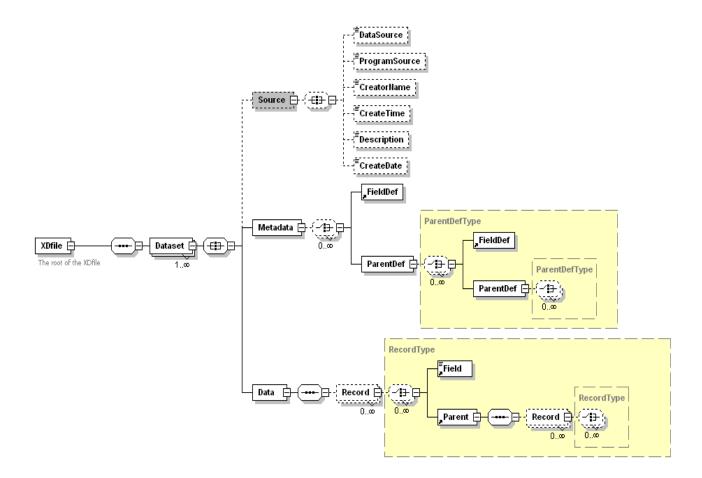
Applications can read this processing instruction using an XML parser. The following example shows how to get the locale value using a parser called XMLPullParser:

Hierarchy of Elements

The following shows the hierarchy of elements within an XDfile. The attributes of the elements are not shown in order to more clearly show the structure of the XML:

```
<<u>XDfi</u>le>
    <<u>Dataset</u>>
        <<u>Source</u>>
           <<u>DataSource</u> />
           <ProgramSource />
           <<u>CreatorName</u> />
           <<u>CreateDate</u> />
           <<u>CreateTime</u> />
           <Description />
           < Copyright />
        </Source>
        <<u>Metadata</u>>
           < FieldDef />
           <<u>ParentDef</u>>
                <<u>FieldDef</u> />
            </ParentDef>
        </Metadata>
        <<u>Data</u>>
           <<u>Record</u>>
                <<u>Field</u>>
                </Field
                <Parent>
                  <Record>
                      < Field >
                      </Field>
                  </Record>
                </Parent>
           </Record>
        </Data>
    </Dataset>
</XDfile>
```

The following XML schema diagram also illustrates the hierarchy of elements in an XDfile:



Alphabetic List of Elements

Element	Parent	Brief Description	
Copyright	Source	A copyright notice for the data	
<u>CreateDate</u>	Source	The date the data was created	
<u>CreateTime</u>	Source	The time the data was created	
<u>CreatorName</u>	Source	The person who created the data	
<u>Data</u>	<u>Dataset</u>	Contains records of data	
<u>Dataset</u>	<u>XDfile</u>	Contains a collection of data	
<u>DataSource</u>	Source	The source of the data	
<u>Description</u>	Source	A description or comment about the data	
<u>Field</u>	Record	The value of a field in a record	
<u>FieldDef</u>	<u>Metadata</u>	The definition of a field in the data	
	<u>ParentDef</u>		
<u>XDfile</u>		The root element	
<u>Metadata</u>	<u>Dataset</u>	Contains definitions of fields in the data	
<u>Parent</u>	Record	Contains subrecords of data	
<u>ParentDef</u>	<u>Metadata</u>	The definition of a parent field in the data	
ProgramSource	Source	The program that created the data	
Record	<u>Data</u>	The unit of data; contains a set of field	
	<u>Parent</u>	values	
Source Dataset		Contains information about the source of data	

XDfile

The root element. XML data that uses the XDfile format must begin with <XDfile> and end with </XDfile>. It contains one or more Dataset elements.

Attributes

The data type of all attributes is CDATA.

Attribute	Required	Description
xmlns	Yes	The default namespace for elements in the XDfile. The default is http://www.mdl.com/XDfile/NS.
version	Yes	The version number of the XDfile data. The default is 1.2.

Parent Element

None

Child Elements

Element	Required	Description
Dataset	Yes	A single collection of data

Example

```
<?xml version="1.0"?>
<XDfile version="1.2" xmlns="http://www.mdl.com/XDfile/NS">
  <Dataset
       name="MySource">
  <Source>
     <DataSource>ACD99.1 Hview
     <ProgramSource>GCS 1.0</programSource>
     <CreatorName>John Doe</CreatorName>
     <CreateDate dateOrder="M/D/Y">7/22/99</CreateDate>
     <CreateTime timeFormat="24">13:45
  </source>
  <Metadata>
     <FieldDef name="Molstructure" type="Structure"</pre>
           molFormat="Chime"/>
     <FieldDef name="Reaction Vessel ID" type="FixedText"</pre>
           maxLength="15"/>
     <FieldDef name="Library ID" type="FixedText"</pre>
           maxLength="8"/>
     <FieldDef name="Tag Id" type="fixedText"</pre>
           maxLength="3"/>
     <ParentDef name="XYZ Test Results">
         <FieldDef name="Dose" type="Double"/>
         <FieldDef name="Response" type="Double"/>
     </ParentDef>
    </Metadata>
    <Data>
       <Record>
          <Field name="Molstructure" xml:space="preserve">
            <![CDATA[7YALEn$Akl$QPbas35quasdfsdf38...]]></Field>
          <Field name="Reaction Vessel ID">SAR6077R-01A02/Field>
          <Field name="Library ID">SAR6077R</Field>
          <Field name="Tag Id">yes</Field>
          <Parent name="XYZ Test Results" totalRecords="2">
             <Record>
                <Field name="Dose">1.0</Field>
                <Field name="Response">99.0</Field>
             </Record>
             <Record>
                <Field name="Dose">2.0</Field>
                <Field name="Response">999.0</Field>
             </Record>
          </Parent>
       </Record>
       <Record>
          <Field name="Molstructure" xml:space="preserve">
            <![CDATA[7YALEn$Akl$QPbas35quasdfsdf38...]]></Field>
          <Field name="Reaction Vessel ID">SAR6077R-01A03/Field>
          <Field name="Library ID">SAR6077R</Field>
          <Field name="Tag Id">no</Field>
       </Record>
    </Data>
  </Dataset>
</XDfile>
```

See Also

Dataset

A self-contained, single collection of data.

Attributes

The data type of all attributes is CDATA.

Attribute	Required	Description
	datasets	The name of the dataset. If XDfile contains only one dataset, name is optional. If XDfile contains multiple datasets, name is required in order to identify each dataset.

Parent Element

XDfile

Child Elements

Element	Required	Description
Source	No	Describes the source of the data
<u>Metadata</u>	No	Describes the individual fields in the actual data
<u>Data</u>	Yes	The actual data

Example

```
<Dataset>
     <FieldDef name="CTAB" type="Structure" molFormat="Chime"/>
     <FieldDef name="Regno" type="Integer" isPrimaryKey="true"/>
     <FieldDef name="Molname" type="FixedText"/>
     <FieldDef name="Date" type="Date"/>
     <FieldDef name="DoubleValue" type="Double"/>
  </Metadata>
  <Data totalRecords="1">
      <Record>
        <Field name="CTAB">40Aieg6Mprlczdb^fg37Ji0h</Field>
        <Field name="Regno">1</Field>
        <Field name="Molname">Test Structure</Field>
        <Field name="Date">05/10/2002</Field>
      </Record>
  </Data>
</Dataset>
```

See Also

Source

Contains information that describes the source of the data. Note that although each child element is optional, the order of the child elements is fixed. If a child element does not follow the order specified below, the element is discarded.

Attributes

None

Parent Element

<u>Dataset</u>

Child Elements

Element	Required	Description
<u>DataSource</u>	No	The source of the data.
ProgramSource	No	The program that created the data.
<u>CreatorName</u>	No	The name of the person who created the data.
<u>CreateDate</u>	No	The date the data was created. The default format is M-D-Y.
<u>CreateTime</u>	No	The time the data was created. The default format is 24-hour.
Description	No	A description or comments about the data.
Copyright	No	A copyright notice for the data.

Example

```
<Source>
     <DataSource>ACD99.1 Hview</DataSource>
     <ProgramSource>Core Interface 1.1</ProgramSource>
     <CreatorName>John Doe</CreatorName>
     <CreateDate dateOrder="M/D/Y">7/22/99</CreateDate>
     <CreateTime timeFormat="24">13:45</CreateTime>
</Source>
```

See Also

DataSource	
	The source of the actual data.
Attributes	
	None
Parent Element	
	<u>Source</u>
Child Elements	
	None
Example	
	<datasource>ACD99.1 Hview</datasource>
See Also	
	"Alphabetic List of Elements" on page 60, "Hierarchy of Elements" on page 58

ProgramSource	
	The program that created the actual data.
Attributes	
	None
Parent Element	
	<u>Source</u>
Child Elements	
	None
Example	
	<pre><programsource>MDL Core Interface 1.0</programsource></pre>
See Also	

CreatorName	
	The person who created the actual data.
Attributes	
	None
Parent Element	
	<u>Source</u>
Child Elements	
	None
Example	
	<creatorname>John Doe</creatorname>
See Also	"Alphabetic List of Elements" on page 60, "Hierarchy of Elements" on page 5
	Approprie List of Exements on page of, Theratchy of Exements on page 3

CreateDate

The date the actual data was created. The default format is M-D-Y.

Attributes

The data type of all attributes is CDATA.

Attribute	Required	Description
dateOrder	No	The format for the date in <createdate>. The separator character is specified as part of the format. The valid formats are:</createdate>
		M-D-Y
		D-M-Y
		Y-M-D
		Y-D-M
		The default format is M-D-Y.

Parent Element

Source

Child Elements

None

Example

<CreateDate dateOrder="M/D/Y">7/22/99</CreateDate>

See Also

CreateTime

The time the actual data was created. The default format is 24-hour.

Attributes

The data type of all attributes is CDATA.

Attribute	Required	Description
timeFormat	No	The format for the time in <createtime>. The valid values are:</createtime>
		24
		12
		The default format is 24.

Parent Element

Source

Child Elements

None

Example

<CreateTime>24:15</CreateTime>

See Also

Description	
	A description or comment about the actual data.
Attributes	None
Parent Element	
Child Elements	Source
	None
Example	<pre><description>This is test data.</description></pre>
See Also	

Copyright	
	A copyright notice for the data.
Attributes	
	None
Parent Element	
	<u>Source</u>
Child Elements	
	None
Example	
	<pre><copyright>Copyright 2003 by Acme Corporation </copyright></pre>
See Also	
	"Alphabetic List of Elements" on page 60, "Hierarchy of Elements" on page 58

Metadata

Contains information that describes the fields in the data. Applications can use this information to allow automatic creation of database tables or better formatting of data. The hierarchical structure of the Metadata element must match the data model contained in the Data element.

Attributes

None

Parent Element

<u>Dataset</u>

Child Elements

Element	Required	Description
<u>ParentDef</u>		Contains information about a single parent within the data
<u>FieldDef</u>	No	Contains information about a single field within the data

Example

```
<Metadata>
   <FieldDef name="Molstructure"
        type="Structure"
        molFormat="Chime"/>
   <FieldDef name="Reaction Vessel ID"
        type="FixedText"
        maxLength="15"/>
   <FieldDef name="Library ID"
        type="FixedText"
        maxLength="8"/>
   <FieldDef name="Tag Id"
        type="FixedText"/>
   <ParentDef name="XYZ Test Results">
      <FieldDef name="Dose"
           type="Double"/>
      <FieldDef name="Response"
           type="Double"/>
   </ParentDef>
</Metadata>
```

See Also

ParentDef

Contains information about a single parent field within the data.

Note: Do not create unnecessary parent fields at the root. Parent fields should only be used when there is an actual hierarchical structure to the data. For example, an SDFile would not have ParentDef elements, but would only have multiple FieldDef elements directly under the Metadata element. The actual data in the SDFile follows this format by having multiple Record elements directly under the Data element.

Attributes

The data type of all attributes is CDATA.

Attribute	Required	Description
name		The name of the parent field. This is a simple name because the context of the parent in the hierarchy is implied by the XML structure.

Parent Element

Metadata

<u>ParentDef</u>

Child Elements

Element	Required	Description
<u>FieldDef</u>	Yes	Contains information about a single field within the data
<u>ParentDef</u>		Contains information about a single parent within the data. A parent within a parent creates a hierarchy.

Example

```
<ParentDef name="XYZ Test Results">
    <FieldDef name="Dose"
        type="Double"/>
        <FieldDef name="Response"
        type="Double"/>
        </ParentDef>
```

See Also

FieldDef

Contains information about a single field within the data.

Attributes

The data type of all attributes is CDATA.

Attribute	Required	Description
name	Yes	The name of the field. This is a simple name because the context of the field in the hierarchy is implied by the XML structure.
type	Yes	The type of data in the field. Applications can define their own type, but it will be the responsibility of client applications to interpret these. The valid values are:
		Reaction
		Structure
		Integer
		Double
		FixedText
		VariableText
		Date
		Time
		DateTime
		Binary
isKey	No	"true" if the field is a key. The valid values are:
		true
		false
		The default value is false.
isPrimaryKey	No	"true" if the field is a primary key. The valid values are:
		true
		false
		The default value is false.
nativeName	No	The name of the field specific to the source from which it is derived. For example, a native name for an Oracle database is schema.table.column.
encoding	No	The encoding set used by the data. Sample values are:
		binhex
		rot64

Attribute	Required	Description
charset	No	The character set used by the text. A sample value is ISO-8859-1.
decimalSeparator	No	The decimal separator used for floating point numbers. The valid values are:
		Period
		Comma
		The default value is Period.
maxLength	No	The maximum length of the data in this field. For binary fields in a relational data source (such as CLOB and BLOB fields), the maximum length varies depending on the version of the Oracle JDBC driver.
molFormat	No	The format for the structure, if the field contains structures. The valid values are:
		Molfile
		Chime
		Smiles
		The default value is Molfile.
rxnFormat	No	The format for the reaction, if the field contains reactions. The valid values are:
		Rxnfile
		Chime
		The default value is Rxnfile.
molVersion	No	The version of the data format. molVersion is currently only applicable to structures. The absence of this attribute implies a pre-V2000 molfile. The valid values are:
		V2000
		V3000
dateOrder	No	The order and format of a date field. The value specifies the separator character. Dates must be specified using numbers only; do not use month names. The valid orders are:
		M-D-Y
		D-M-Y
		Y-M-D
		Y-D-M
		The default value is M-D-Y.

Attribute	Required	Description
timeOrder	No	The order of a date field. The value specifies the separator character. The valid orders are:
		h:m
		m:h
		The default value is h:m.
timeFormat	No	The format of a time field. The valid values are:
		24
		12
		The default value is 24.
precision	No	The precision for a real number field. This is the total number of digits.
scale	No	The scale for a real number field. This is the number of digits to the right of the decimal point.
nullsAllowed	No	"true" if the field can contain nulls. The valid values are:
		true
		false
		The default value is false.
isIndexed	No	"true" if the field is indexed. The valid values are:
		true
		false
		The default value is false.
isHidden	No	"true" if the field is hidden. The valid values are:
		true
		false
		The default value is false.
units	No	The units of measure associated with the field.
javaFormat	No	The Java format to use when the field value is parsed. This is the Java output format used by the NumberFormat Or DateFormat Class.

Parent Element

Metadata, ParentDef

Child Elements

None

Example

```
<FieldDef name="Molstructure"
    type="Structure"
    molFormat="Chime"/>
<FieldDef name="Reaction Vessel ID"
    type="FixedText"
    maxLength="15" />
```

See Also

Data

Contains a collection of <u>Record</u> child elements that contain the actual data. Each <u>Record</u> element contains a collection of <u>Parent</u> and <u>Field</u> elements whose hierarchical structure must match the hierarchy in the <u>Metadata</u> element. The Data element can be empty if there is no data or only the metadata is to be transferred.

Attributes

The data type of all attributes is CDATA.

Attribute	Required	Description
totalRecords	No	The total number of root-level records in the data

Parent Element

Dataset

Child Elements

Element	Required	Description
Record	No	A record of data

Example

```
<Data totalRecords="2">
   <Record>
      <Field name="Molstructure" xml:space="preserve">
        <![CDATA[7YALEn$Akl$QPbas35quasdfsdf38...]]></field>
      <Field name="Reaction Vessel ID">SAR6077R-01A02</field>
      <Field name="Library ID">SAR6077R</Field>
      <Field name="Tag Id">yes</Field>
      <Parent name="XYZ Test Results" totalRecords="2">
         <Record>
            <Field name="Dose">1.0</Field>
            <Field name="Response">99.0</Field>
         </Record>
         <Record>
            <Field name="Dose">2.0</Field>
            <Field name="Response">999.0</Field>
         </Record>
      </Parent>
   </Record>
   <Record>
      <Field name="Molstructure" xml:space="preserve">
        <![CDATA[7YALEn$Akl$QPbas35quasdfsdf38...]]></Field>
      <Field name="Reaction Vessel ID">SAR6077R-01A03</field>
      <Field name="Library ID">SAR6077R</Field>
      <Field name="Tag Id">no</Field>
   </Record>
</Data>
```

See Also

Parent

Contains child records of data. A Parent can contain other Parent elements, thus, creating a sub-hierarchy of data.

Attributes

The data type of all attributes is CDATA.

Attribute	Required	Description
name	Yes	The name of the field.
totalRecords	No	The total number of records under this parent

Parent Element

Record

Child Elements

Element	Required	Description
Record	No	A record of data

Example

See Also

Record

A record of data, and contains a set of Field elements.

Attributes

None

Parent Element

<u>Data</u>

Parent

Child Elements

Element	Required	Description
Field	No	A single field of data
<u>Parent</u>		Contains subrecords of data. A parent within a record creates a hierarchy.

Example

```
<Record>
    <Field name="Dose">1.0</Field>
    <Field name="Response">99.0</Field>
</Record>
```

See Also

Field

Contains data for a single field in a record. Note that the molFormat, molVersion, and rxnFormat attributes can be used on individual Field elements to override the format specified in the Metadata element.

Attributes

The data type of all attributes is CDATA.

Attribute	Required	Description
name	Yes	The name of the parent field.
molFormat	No	The format for the structure, if the field contains structures. This value overrides the molFormat specified in the Metadata element. The valid values are:
		Molfile
		Chime
		Smiles
		The default value is Molfile.
rxnFormat	No	The format for the reaction, if the field contains reactions. This value overrides the rxnFormat specified in the Metadata element. The valid values are:
		Rxnfile
		Chime
		The default value is Rxnfile.
molVersion	No	The version of the data format. molVersion is currently only applicable to structures. The absence of this attribute implies a pre-V2000 molfile. This value overrides the molVersion specified in the Metadata element. The valid values are:
		V2000
		V3000

Parent Element

Record

Example

<Field name="Dose">1.0</Field>

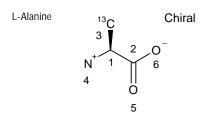
See Also

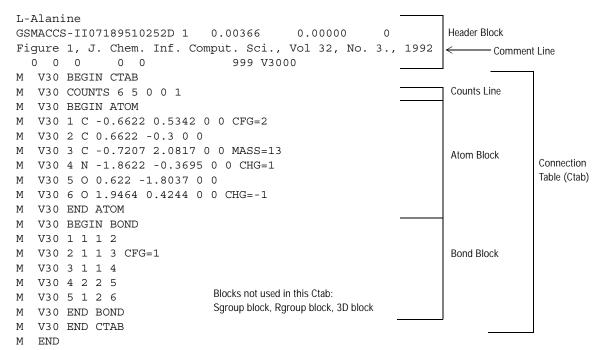
Chapter 10: The Extended Connection Table (V3000)

Overview

The extended (V3000) molfile consists of a regular molfile "no structure" followed by a single molfile appendix that contains the body of the connection table (Ctab). The following figure shows both an alanine structure and the extended molfile corresponding to it. See Chapter 2 for the V2000 version of this same structure.

Figure 16 Extended molfile organization illustrated using alanine





Note that the "no structure" is flagged with the "V3000" instead of the "V2000" version stamp.

There are two other changes to the header in addition to the version:

- The number of appendix lines is always written as 999, regardless of how many there actually are. (All current readers will disregard the count and stop at M END.)
- The "dimensional code" is maintained more explicitly. Thus "3D" really means 3D, although "2D" will be interpreted as 3D if any non-zero Z-coordinates are found.

Unlike the V2000 molfile, the V3000 extended Rgroup molfile has the same header format as a non-Rgroup molfile.

Note: Do **not** create a molfile with a pre-V3000 Rgroup header ("\$MDL", and so forth) but with V3000 Ctab blocks. This is not allowed. A pre-V3000 Rgroup molfile can only have embedded molfiles that are also pre-V3000 versions, for example, the version is either "V2000" or " ".

Specifications For Atom and Bond Descriptions

The general syntax of an entry is:

```
M V30 key posval posval ... [keyword=value] [keyword=value] ...

or

M V30 BEGIN key [blockname]

M V30 posval posval ... keyword=value keyword=value ...

...

M V30 END key
```

Each line must begin with "M V30" with the two blank spaces after M and one blank space after 30. Following this is a list of zero or more required positional values (posval). Optional values may follow which use a 'KEYWORD=value' format. Items are separated by white space. There can also be white space preceding the first item. Trailing white space is ignored.

The value of a keyword can be a list containing two or more values:

```
KEYWORD=(N val1 val2 ... valN)
```

where N specifies the number of items that follow.

Values (posval, value, or vall, and so forth) can be strings. Strings that contain blank spaces or start with left parenthesis or double quote, must be surrounded by double quotes. A double quote may be entered literally by doubling it.

Each entry is one line of no more than 80 characters. To allow continuation when the 80-character line is too short, use a dash (-) as the last character. When read, the line is concatenated with the next line by removing the dash and stripping the initial "M V30" from the following line. For example:

```
M V30 10 20 30 "abc-
M V30 def"
is read as:
M V30 10 20 30 "abc def"
```

Generally, each section of the molfile is enclosed in a block that consists of lines such as:

```
M V30 BEGIN key [blockname]
...
M V30 END key
```

The 'key' value defines the kind of block, for example, CTAB, ATOM, or BOND. Depending upon the type of block, there may or may not be values on the BEGIN line.

Conventions

The new format conventions used in this chapter are as follows:

UPPERCASE	Literal text, to be entered as shown. Only the position of "M V30" is significant; white space may be added anywhere else to improve readability. Note that both lower- and uppercase characters, or any combination of them, are acceptable for literals. They are shown here in uppercase only for readability.
lowercase	A token, which is defined elsewhere.
[]	An optional item. Do not include the brackets.
[]*	An optional item, where there may be zero, one, two, or more of the item.
I	Separates two or more options, only one of which is valid.
/	Separates two or more items. Either or both may appear in any order.
0	Braces are used for grouping. They indicate indefinite or definite repeat.

The Extended Connection Table

The features of the extended connection table are described in this section.

CTAB Block

A Ctab block defines the basic connection table, which is defined as:

M V30 BEGIN CTAB [ctabname]
counts-line
atom-block
[bond-block]
[sgroup-block]
[3d-block]
[link-line] *
M V30 END CTAB

The atom block, like the counts line, is required. The Sgroup block, 3D block, and link lines may occur in any order after the atom and bond blocks. The counts line, atom block, and bond block must appear in the order indicated.

Counts Line

A counts line is required, and must be first. It specifies the number of atoms, bonds, 3D objects, and Sgroups. It also specifies whether or not the CHIRAL flag is set. Optionally, the counts line can specify molregno. This is only used when the regno exceeds 999999 (the limit of the format in the molfile header line). The format of the counts line is:

```
M V30 COUNTS na nb nsg n3d chiral [REGNO=regno] where:
```

na	= number of atoms
nb	= number of bonds
nsg	= number of Sgroups
n3d	= number of 3D constraints
chiral	= 1 if molecule is chiral, 0 if not
regno	= molecule or model regno

Atom Block

An atom block specifies all node information for the connection table. It must precede the bond block. It has the following format:

```
M  V30 BEGIN ATOM
M  V30 index type x y z aamap -
M  V30 [CHG=val] [RAD=val] [CFG=val] [MASS=val] -
M  V30 [VAL=val] -
M  V30 [HCOUNT=val] [STBOX=val] [INVRET=val] [EXACHG=val] -
M  V30 [SUBST=val] [UNSAT=val] [RBCNT=val] -
M  V30 [ATTCHPT=val] -
M  V30 [RGROUPS=(nvals val [val ...])] -
M  V30 [ATTCHORD=(nvals nbr1 val1 [nbr2 val2 ...])] -
. . .
M  V30 END ATOM
```

The values are described in the following table.

Figure 17 Meaning of values in the atom block

Field	Meaning	Values	Notes
index	Atom index	Integer > 0	Identifies atoms. The actual value of the index does not matter as long as each index is unique to each atom. However, extremely large numbers used as indexes can cause the program to fail to allocate memory for the correspondence array.
type	Atom type	Type = reserved atom or atom or [NOT] '['atom, atom,']' where reserved atom = R# = Rgroup A = "any" atom Q = any atom but C or H * = "star" atom Atom = character string (For example, 'C' or 'CI')	A character string. If the string contains white space, it must be quoted. It can be a single atom or an atom list enclosed in square brackets with an optional preceding NOT.
хуг	Atom coordinates	Angstroms	

aamap	Atom-atom mapping	0 = no mapping	Reaction property
		> 0 = mapped atom	
CHG	Atom charge	Integer	Same range as V2000
		0 = none (default)	
RAD	Atom radical	0 = none (default)	
		1 = singlet	
		2 = doublet	
		3 = triplet	
CFG	Stereo configuration	0 = none (default)	
		1 = odd parity	
		2 = even parity	
		3 = either parity	
MASS	Atomic weight		Default = natural abundance
			A specified value indicates the absolute atomic weight of the designated atom.
VAL	Valence	Integer > 0 or	Abnormal valence
		0 = none (default)	
		-1 = zero	
HCOUNT	Query hydrogen count	Integer > 0 or	Same maximum value as V2000
		0 = not specified (default)	
		-1 = zero	
STBOX	Stereo box	0 = ignore the configuration of this	Both atoms of a double bond must be marked to
		double bond atom (default)	search double bond stereochemistry. Alternatively, the
		1 = consider the stereo configuration of this double bond atom	STBOX bond property can be used.
INVRET	Configuration	0 = none (default)	Reaction property
	inversion	1 = configuration inverts	
		2 = configuration retained	
EXACHG	Exact change	0 = property not applied (default)	Reaction property
		1 = exact change as displayed in the reaction	
SUBST	Query substitution	Integer > 0 or	Same maximum value as V2000.
	count	0 = not specified (default)	
		-1 = none	
UNSAT	Query unsaturation	0 = not specified (default)	
	flag	1 = unsaturated	
RBCNT	Query ring bond count	Integer > 0 or	Same maximum value as V2000.
		0 = not specified (default)	
		-1 = none	

ATTCHPT	Rgroup member attachment points	Attachment points on member: -1 = first and second site 1 = first site only 2 = second site only	When the Rgroup member atom has two attachment points, the atom with the lowest index number attaches to the first attachment point
RGROUPS	nvals is the number of Rgroups that comprise this R# atom. val is the Rgroup number.	Integer > 0 Integer > 0	
ATTCHORD	nvals is the number of values that follow on the ATTCHORD line nbr1 is atom neighbor index #1, nbr2 is index #2 val1 is the attachment order for the nbr1 attachment.	Integer > 0	A list of atom neighbor index and atom neighbor value pairs that identify the attachment order information at the R# atom

Bond block

A bond block specifies all edge information for the connection table. It must precede the Sgroup or 3D blocks. Its format is:

```
M V30 BEGIN BOND

M V30 index type atom1 atom2 [CFG=val] [TOPO=val] [RXCTR=val] [STBOX=val]

...

M V30 END BOND
```

where the values are described in the following table:

Figure 18 Meaning of values in the bond block

Field	Meaning	Values	Notes
index	Bond index	Integer > 0	The actual value of the index does not matter as long as all are unique. However, extremely large numbers used as indexes can cause the program to fail to allocate memory for the correspondence array.
type	Bond type	Integer:	Types 4 through 8 are for queries only.
		1 = single	
		2 = double	
		3 = triple	
		4 = aromatic	
		5 = single or double	
		6 = single or aromatic	
		7 = double or aromatic	
		8 = any	

atom1,ato m2	Atom indexes	Integer > 0	Atom1 and Atom2 are bond end points.
CFG	Bond configuration	0 = none (default)	
		1 = up	
		2 = either	
		3 = down	
ТОРО	Query property	0 = not specified (default)	
		1 = ring	
		2 = chain	
RXCTR	Reacting center status	0 = unmarked (default)	
		-1 = not a reacting center	
		1 = generic reacting center	
		Additional:	
		2 = no change	
		4 = bond made or broken	
		8 = bond order changes	
		12 = (4 + 8) bond made or broken and changes	
		5 = (4 + 1), 9 = (8 + 1), and	
		13 =(12 + 1) are also possible	
STBOX	Stereo box	0 = ignore the configuration of this double bond (default)	A double bond must be marked to search double bond stereochemistry
		1 = consider the stereo configuration of this double bond	

Link atom line

There is one link atom line for each link atom in the Ctab. A link atom line has the format:

M V30 LINKNODE minrep maxrep nbonds inatom outatom [inatom outatom...]

Figure 19 Meaning of values in link lines

Field	Meaning	Values	Notes
minrep	Minimum number of group repetitions.	1	For future expansion. Not currently used.
maxrep	Maximum number of group repetitions.	Integer > 0	
nbonds	Number of directed bonds defining the group.	nbonds = # of pairs of inatom-outatom tuples	Number of tuples is usually two but may be one for link nodes with an attachment point.
inatom	Atom index of atom in the repeating group.	Integer > 0	
outatom	Atom index of atom bonded to inatom, but outside of repeating group.	Integer > 0	


Sgroup block

The Sgroup block contains general Sgroup information and information on each Sgroup structure as shown here. For the V2000 version of this Sgroup structure and connection table, see Chapter 2.

Figure 20 Connection Table Organization of an Sgroup Structure

Polymer

$$\begin{bmatrix} 7 & 5 & 2 \\ \hline 6 & n & 3 & n \end{bmatrix}$$
 ran



An Sgroup block defines all Sgroups in the molecule, including superatoms. The format is as follows:

```
V30 BEGIN SGROUP
[M V30 DEFAULT [CLASS=class] -]
  V30 index type extindex -
  V30 [ATOMS=(natoms atom [atom ...])] -
  V30 [XBONDS=(nxbonds xbond [xbond ...])] -
  V30 [CBONDS=(ncbonds cbond [cbond ...])] -
  V30 [PATOMS=(npatoms patom [patom ...])] -
  V30 [SUBTYPE=subtype] [MULT=mult] -
  V30 [CONNECT=connect] [PARENT=parent] [COMPNO=compno] -
  V30 [XBHEAD=(nxbonds xbond [xbond ...])] -
  V30 [XBCORR=(nxbpairs xb1 xb2 [xb1 xb2 ...])] -
  V30 [LABEL=label] -
  V30 [BRKXYZ=(9 bx1 by1 bz1 bx2 by2 bz2 bx3 by3 bz3])* -
  V30 [ESTATE=estate] [CSTATE=(4 xbond cbvx cbvy cbvz)] * -
  V30 [FIELDNAME=fieldname] [FIELDINFO=fieldinfo] -
  V30 [FIELDDISP=fielddisp] -
  V30 [QUERYTYPE=querytype] [QUERYOP=queryop] -
  V30 [FIELDDATA=fielddata] ... -
M V30 [CLASS=class] -
  V30 [SAP=(3 aidx lvidx id)] * -
M V30 [BRKTYP=bracketType] -
M V30 END SGROUP
```

The DEFAULT field provides a way to specify default values for keyword options. The same keyword options and values as defined in the following table.

Figure 21 Meaning of values in the Sgroup block

Field	Meaning	Values	Notes
index	Sgroup index	Integer > 0	The actual value of the index does not matter as long as all indexes are unique. However, extremely large numbers used as indexes can cause the program to fail to allocate memory for the correspondence array.
type	Sgroup type	String. Only first 3 letters are significant:	
		SUPeratom MULtiple SRU MONomer COPolymer CROsslink MODification GRAft COMponent MIXture FORmulation DATa ANY GENeric	
extindex	External index value	Integer => 0:	Use 0 to autogenerate a number.
		If 0, positive integer assigned	This is the V2000 Sgroup label

ATOMS	natoms is the number of atoms that define the Sgroup. atom is the atom index.	Integer > 0 Integer > 0	
XBONDS	nxbonds is the number of crossing bonds.	Integer > 0	
	xbond is the crossing-bond index.	Integer > 0	
CBONDS	ncbonds is the number of containment bonds.	Integer > 0	Only used for Data Sgroups.
	cbond is the containment-bond index	Integer > 0	
PATOMS	npatom is the number of paradigmatic repeating unit atoms.	Integer > 0	This field is expected to become obsolete and is retained for compatibility with MACCS-II. The field is only used for multiple groups.
	patom is the atom index of an atom in the paradigmatic repeating unit for a multiple group.		
SUBTYPE	subtype is the Sgroup subtype.	String. Only the first 3 letters are significant: ALTernate RANdom	
		BLOck	
MULT	mult is the multiple group multiplier.	Integer > 0	
CONNECT	connect is the connectivity.	String values are as follows: EU (default) HH HT	The default, if missing, is EU. The MDL V2000 writer never writes an EU entry.
PARENT	parent is the parent Sgroup index.	Integer > 0	
COMPNO	compno is the component order number.	Integer > 0	
XBHEAD	nxbonds is the number of crossing bonds that cross the "head" bracket.	Integer > 0	
	xbond is the crossing-bond index.	Integer > 0	If XBHEAD is missing, no bonds are paired as the head or tail of the repeating unit

XBCORR	nxbpairs	2 x the number of pairs of crossing-bond correspondence, that is, the number of values in list.		
	xb1 - xb2 is the pairs of crossing-bond correspondence, that is, xb1 connects to xb2.	Integer > 0		
LABEL	label is the display label for this Sgroup.	String	For example, superatom name	
BRKXYZ	bx1 - bz3 are the double (X,Y,Z) display coordinates in each bracket.	Angstroms	By specifying 3 triples, the format allows a 3D display. However, only the first two (X, Y) coordinates are currently used. The Z value and last (X, Y) coordinates are currently ignored and should be set to zero.	
ESTATE	estate is the expanded display state information for superatoms.	String E = expanded superatom or multiple group	Only superatoms and multiple groups (shortcuts) in an expanded internal state are supported. This field defines whether a superatom or multiple group is displayed as expanded or contracted. This field is expected to become obsolete.	
CSTATE	xbond is the crossing bond of the expanded superatom.	Integer > 0	Display vector information for the contracted superatom.	
	cbvx - cvbz is the vector to contracted superatom.	Angstroms	Only present for expanded superatoms. One CSTATE entry per crossing bond.	
FIELDNAME	fieldname is the name of data field for Data Sgroup.	String		
FIELDINFO	fieldinfo is the program-specific field information.	Free-format string	Example: In MACCS-II this is: " <type> <units format="">"</units></type>	
FIELDDISP	fielddisp is the Data Sgroup field display information.	Free-format string	This string is interpreted by V3000 as identical to V2000 appendix for Data Sgroup display ('M SDD') except for the index value.	
QUERYTYPE	querytype is the type of query or no query if missing.	String ' ' = not a query (default) 'MQ' = MACCS-II query 'IQ' = ISIS query Q' = <program> query</program>		
QUERYOP	queryop is the query operator.	String. ISIS: query operator MACCS-II: blank or missing	Example: "=" or "LIKE" in ISIS	
FIELDDATA	fielddata is the query or field data.	Free-format string	Only one entry per query, but can be more than one for actual data. The order of the entries is important.	
CLASS	class is the character string for superatom class.	String	Example: PEPTIDE	

SAP	aidx is the index of attachment point or potential attachment point atom.	Integer > 0	
	lvidx is the index of leaving	Allowed integers are:	
	atom.	0 = none or implied H	
		'aidx' = atom index number of attachment point atom	
		> 0 = atom index number of atom bonded to 'aidx'	
	id is the attachment identifier.	String (two chars in V2000)	There must be multiple entries if superatom has more than one attachment point. The order of the entries defines the order of the attachment points. Note that SAP entries may or may not include the actual attachment points, depending on the particular superatom and its representation on ISIS/Desktop.
BRKTYP	bracketType is the displayed bracket style.	Allowed values for this string are:	This information supports Sgroup enhancements on ISIS/Desktop.
		BRACKET (default)	
		PAREN	

Correspondence with existing V2000 appendices

```
M STY = type
M SST = SUBTYPE
M SLB = extindex
M SCN = CONNECT
M SDS = ESTATE
M SAL = ATOMS
M SBL = XBONDS or CBONDS
M SPA = PATOMS
M SMT = LABEL and MULT
M CRS = XBHEAD, XBCORR
M SDI = BRKXYZ
M SBV = CSTATE
M SDT = FIELDNAME, FIELDINFO, QUERYTYPE, QUERYOP
M SDD = FIELDDISP
M SCD = (not required)
M SED = FIELDDATA
M SPL = PARENT
M SNC = COMPNO
M SAP = SAP
M SCL = CLASS
M SBT = BRKTYP
```

Collection block

A collection block specifies all collection information for objects in the current connection table context. Collection blocks must be provided after the blocks that define the objects included in the collection to minimize the amount of forward object references that must be maintained by the file reader.

```
M V30 BEGIN COLLECTION

[M V30 DEFAULT -]M V30 name/subname -

M V30 [ATOMS=(natoms atom [atom ...])] -

M V30 [BONDS=(nbonds bond [bond ...])] -

M V30 [SGROUPS=(nsgroups sgrp [sgrp ...])] -

M V30 [OBJ3DS=(nobj3ds obj3d [obj3d ...])] -

M V30 [MEMBERS=(nmembers member [member ...])] -

M V30 [RGROUPS=(nrgroups rgroup [rgroup ...])] -

...

M V30 END COLLECTION
```

Figure 22 Meaning of values in the collection block

Field	Meaning	Value	Notes
name/subname	Collection id	Nonblank string	
ATOMS	natoms is the number of atoms included in the collection	Integer > 0	
	atom is the atom index	Integer > 0	
BONDS	nbonds is the number of bonds included in the collection	Integer > 0	
	bond is the bond index	Integer > 0	
SGROUPS	nsgroups is the number of sgroups included in the collection	Integer > 0	
	sgrp is the sgroup index	Integer > 0	
OBJ3DS	nobj3ds is the number of 3D features included in the collection	Integer > 0	
	obj3d is the 3D feature index	Integer > 0	
MEMBERS	nmembers is the number of members included in the collection	Integer > 0	
	member is the member identifier	ROOT or RrMm	r > 0, m > 0
RGROUPS	nrgroups is the number of rgroups included in the collection	Integer > 0	
	rgroup is the rgroup identifier	Rr	r > 0

- Collections can be named in a semi-arbitrary fashion.
- A two part name is supported for collections on import and export.
- The subname designation is required.
- The name is the unique identifier for the collection contents.
- All collections of the same name are presumed to indicate various pieces of the same
 collection, which may be provided in one or more COLLECTION block entries provided
 within various subblocks of the full connection table.
- Collection names are **not** case sensitive, **must** contain only printable characters, and **must** begin with an alphanumeric character.

- Collection objects are presumed to be unordered, and no preservation of input order is necessary or required on subsequent file writes.
- Future enhancements to the collection block information will provide ordered collection support.

The default delimiter for the collection name is the '/' character. If the name begins with a non-alphanumeric character, it is presumed to indicate an alternate delimiter character, thus a collection name that contains a '/' character might be designed as '|name|/subname/|', for example. In addition, if the first character is ", it is presumed that the collection name is being quoted due to the presence of spaces.

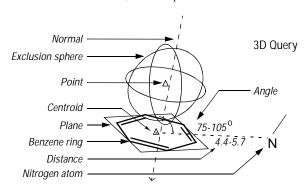
The name MDLV30 is a reserved name used to designate internal collections. User specified collections may use any other arbitrary naming conventions. The default action for all V3000 readers and writers provided by Symyx (formerly MDL) is to preserve all user collection information for CTfile import/export operations. Internal collections may also be preserved if their contents have been validated as correct input for the specified internal representation. There is no implied validation for user collections other than requiring the collection to refer to valid objects. Collections may not contain other collections in their definition.


The default action on registration is to strip user collection information without error, but possibly with status or warning messages being issued. The internal collection types are:

MDLV30/HILITE	Highlighting collection. Default action for renderers is to provide a "highlighted" display of the specified objects. All object types are allowed in this collection: atoms, bonds, Sgroups, 3Dfeatures, Rgroups, members, and components.
MDLV30/STEABS	Absolute stereochemistry collection. This collection defines the set of stereocenters in the structure that have absolute configurations. This is an atom collection.
MDLV30/STERAC <i>n</i>	"Racemic" stereochemistry collection ($n>0$). This collection defines a set of stereogenic centers whose relative configuration is known. A mixture of the two enantiomeric relative configurations is present. This is an atom collection.
MDLV30/STEREL <i>n</i>	Relative stereochemistry collection ($n>0$). This collection defines a set of stereogenic centers whose relative configuration is known. Only one of the two enantiomeric relative configurations is present. There is no assumption about which of the two configurations is present. This is an atom collection.

3D block

The 3D block contains 3D information as shown below. For the V2000 version of this 3D query and its connection table, see Chapter 2.3D Block





A 3D block specifies information for all 3D objects in the connection table. It must follow the atom and bond blocks. As in V2000 molfiles, there can be only one fixed-atom constraint.

The format of the 3D block is as follows:

```
M V30 BEGIN OBJ3D
M V30 index type color name value1 value2 -
M V30 BASIS=(nbvals bval [bval ...]) -
M V30 [ALLOW=(nvals val [val ...])] [PNTDIR=val] [ANGDIR=val] -
M V30 [UNCONNOK=val] [DATA=strval] -
M V30 [COMMENT=comment]
...
M V30 END OBJ3D
```

Figure 23 Meaning of values in the 3D block

Field	Meaning	Values	Notes
index	3D object index	Integer > 0	The actual value of the index does not matter as long as all indexes are unique. However, extremely large numbers used as indexes can cause the program to fail to allocate memory for the correspondence array.
type	Object type	Integer < 0 for geometric constraints and for data constraints	This format is the same as V2000.
		Integer > 0 are field IDs	
color	Color value	Integer > 0	
name	Object name or, for data query, the field name.	String	
value1	Distance, radius, deviation, or minimum value.	Floating point, value1 = 0 if constraint has no floating values	
value2	Maximum value for range constraints.	Floating point, value2 = 0 if not a range constraint	
BASIS	nbvals is the number of objects in basis.	Integer > 0	
	bval is the atom number or 3D object index	Integer or O3D.integer	For objects where order is important, for example, in an angle constructed from three points, the order must be the same as in V2000 molfiles.
ALLOW	nvals is the number of atoms allowed in an exclusion sphere.	Integer > 0	
	val is the atom number.	Integer > 0	
PNTDIR		0 = point has no direction	
		1 = point has direction	
ANGDIR		0 = dihedral angle has no direction	MACCS-II uses 'Chiral'.
		1 = dihedral angle has direction	
UNCONNOK		0 = unconnected atoms are not OK	
		1 = unconnected atoms are OK	
DATA	strval is the data query string	String	
COMMENT	string comment	String. Normally uses the MACCS-II DASP, DISP, and BOX values	Same as V2000 molfile

The Extended Rgroup Query Molfile

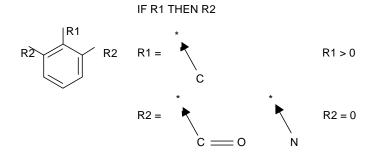
A single molecule or Rgroup molecule connection table. The header is contained in the normal header location, that is, in the first three lines of the file. The body of the new molecule is contained in new appendixes, organized as follows: A molecule block consists of a main Ctab, plus optionally one or more Rgroup definitions.

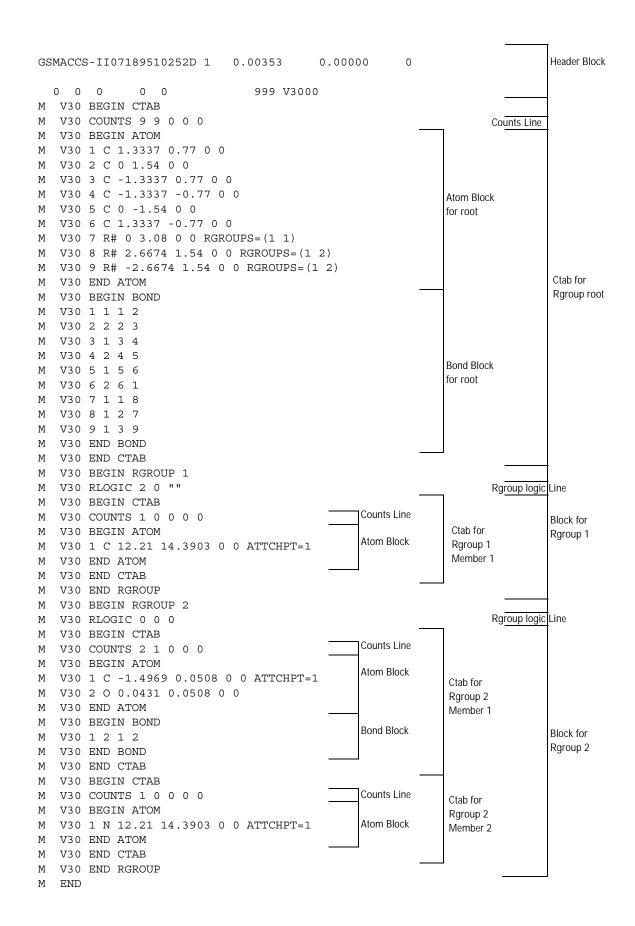
ctab-block
[rgroup-block]*

Rgroup block

The Rgroup file shown in the next figure corresponds to the following Rgroup query. For the V2000 version of the Rgroup query and its connection table, see Chapter 5

Figure 24 Connection table organization of an Rgroup query.





An Rgroup block defines one Rgroup. Each Ctab block specifies one member.

M V30 BEGIN RGROUP rgroup-number [rgroup-logic-line] ctab-block [ctab-block] *
M V30 END RGROUP

Figure 25 Meaning of values in the Rgroup block

Field	Meaning	Values	Notes
rgroup-number	Index of this rgroup	Integer > 0	

Rgroup logic lines

There is zero or one Rgroup logic line for each Rgroup in the molecule. If present, the Rgroup logic line specifies if-then logic between Rgroups, the convention about unfilled valence sites, and the Rgroup occurrence information. Its format is:

M V30 RLOGIC thenR RestH Occur

Figure 26 Meaning of values in Rgroup logic line

Field	Meaning	Values	Notes
thenR	Number of a "then" Rgroup	0 = none (default)	
RestH	Attachment(s) at Rgroup position	0 = off, that is, any molecule fragment at any unsatisfied Rgroup location (default) 1 = only hydrogen or a member of Rgroup is allowed	
Occur	String specifying number (range) of Rgroup occurrence sites that need to be satisfied.	String '> 0' = default	Similar to MACCS-II and ISIS: [N[,[N[,]]]]

Automatic V3000 output

Current Symyx products support reading and writing of V2000 and V3000 formats. These products will preferentially write V2000 molfiles to maximize interoperability with third party applications. However, because of the limitations imposed by the V2000 format, there are situations when the V3000 format will be automatically used.

The following are cases in which the V3000 format is automatically written instead of the V2000 format:

- Structure highlighting The V3000 format is required for molecule or collection highlighting. See the "Collection block" on page 96 which contains information about structure highlighting.
- Enhanced stereochemistry features The V3000 format is required when using the
 enhanced stereochemical representations. See the "Collection block" on page 96 which
 contains information about the enhanced stereochemistry features.

• The maximum length of a field with a fixed width is exceeded - If any of the fields with fixed widths for any connection table properties are exceeded, then the V3000 format will be used. For example, if the number of atoms (or bonds) exceeds 999, the V3000 format will be used. This is because the number of atoms (or bonds) on the V2000 counts line cannot exceed 3 columns (see "The Counts Line" on page 14). For more details about the fixed field widths in the V2000 format, see "Chapter 2: The Connection Table [CTAB] (V2000)" on page 13.

Chapter 11: The Extended Reaction File

Overview

Rxnfiles contain structural data for the reactants and products of a reaction. For the V2000 version of this reaction file, see Chapter 7.

The first line of the file begins with \$RXN to identify the file as a reaction file. The V3000 version follows the \$RXN token to indicate the extended version of the reaction file. There are two new block types introduced: REACTANT and PRODUCT.

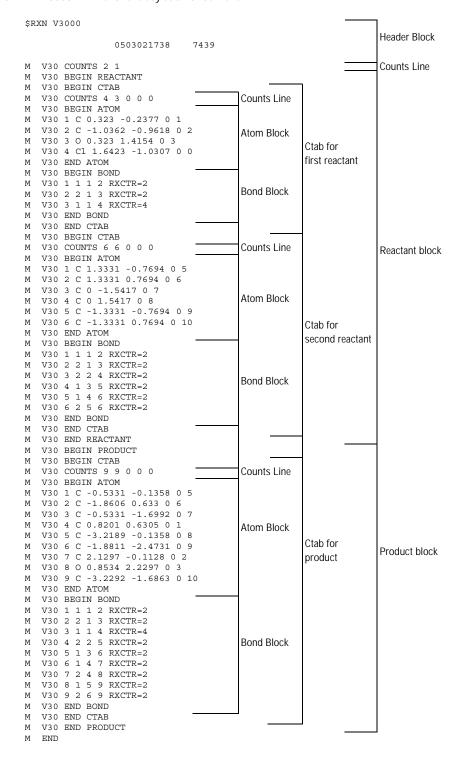


Figure 27 V3000 Rxnfile for the acylation of benzene

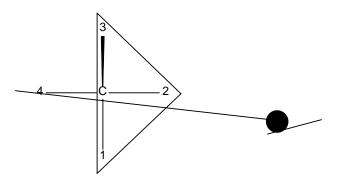
Appendix A: Stereo Notes

Parity is illustrated as follows:

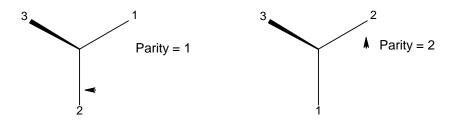
Mark a bond attached at a stereo center Up or Down to define the configuration

Number the atoms surrounding the stereo center with 1, 2, 3, and 4 in order of increasing atom number (position in the atom block) (a hydrogen atom should be considered the highest numbered atom, in this case atom 4). View the center from a position such that the bond connecting the highest-numbered atom (4) projects behind the plane formed by atoms 1, 2, and 3.

Note: In the figure, atoms 1, 2, and 4 are all in the plane of the paper, and atom 3 is above the plane.



Sighting towards atom number 4 through the plane (123), you see that the three remaining atoms can be arranged in either a clockwise or counterclockwise direction in ascending numerical order.



The Ctab lists a parity value of 1 for a clockwise arrangement at the stereo center and 2 for counterclockwise. A center with an Either bond has a parity value of 3. An unmarked stereo center is also assigned a value of 3. The first example above has a parity value of 2.

Index

Numbers

	atom block 14
BD block (V3000 molfiles) 98	atom list block (query) 16
BD features (ctab)	bond block 16
count line 26	counts line 14
data constraints 33	end of block 25
data line 28	extended connection table (V3000 molfiles) 85
detail lines 26	overview 13
identification line 27	properties block 17
properties block 25	stext block 17
type identifiers 27	ctab block (V3000 molfiles) 85
	3D block 98
	atom block 86
4	bond block 88
	collection block 96
atom alias (ctab) 18	counts line 86
tom attachment order (ctab) 20	link atom line 89
tom block (ctab) 14	Sgroup block 91
tom block (V3000 molfiles) 86	ctab properties
tom descriptions (V3000 molfiles) 84	3D data constraints 33
tom limit enhancements 35	3D features count line 26
tom list (ctab) 19	3D features detail lines 26
tom list block (query) 16	3D properties block 25
tom value (ctab) 18	• •
itom, phantom extra 35	atom alias 18
attachment point (ctab) 19	atom attachment order 20
attachment point, superatom 35	atom list 19
	atom value 18
	attachment point 19
3	charge 18
	data Sgroup data 24
plank lines in SDfiles 45	data Sgroup display information 24
oond block (ctab) 16	data Sgroup field description 24
oond block (V3000 molfiles) 88	group abbreviation 18
oond descriptions (V3000 molfiles) 84	isotope 19
pracket style, Sgroup 36	large REGNO 36
	link atom 19
	multiple group parent atom list 23
2	phantom extra atom 35
	radical 18
charge (ctab) 18	range of occurence 20
collection block (V3000 molfiles) 96	Rgroup label location 20
connection table 13	Rgroup logic 20
Copyright (XDfile) 71	ring bond count 19
correspondence, Sgroup 23	Sgroup atom list 23
counts line (ctab) 14	Sgroup bond list 23
counts line (V3000 molfiles) 86	Sgroup bracket style 36
CreateDate (XDfile) 68	Sgroup component numbers 25
CreateTime (XDfile) 69	Sgroup connectivity 23
CreatorName (XDfile) 67	Sgroup correspondence 23

ctab

Sgroup display information 23 Sgroup expansion 23 Sgroup hierarchy information 25 Sgroup labels 22 Sgroup subscript 23 Sgroup subtype 22 Sgroup type 21 substitution count 19 superatom attachment point 35 superatom bond and vector 24 superatom class 36 unsatisfied sites 20 unsaturated atoms 19 CTfile formats 9	l isotope (ctab) 19 J java-locale, XDfile processing instruction 57 L large REGNO 36 link atom (ctab) 19 link atom line (V3000 molfiles) 89 list of elements, XDfile 60 locale, XDfile 57
D	•
Data (XDfile) 78 data line (3D) 28 data Sgroup data (ctab) 24 data Sgroup display information (ctab) 24 data Sgroup field description (ctab) 24 Dataset (XDfile) 63 DataSource (XDfile) 65 Description (XDfile) 70	MDLV30, reserved name (V3000) 97 Metadata (XDfile) 72 molfile blocks (Rxnfiles) 49 molfiles 37 extended 83 header block 38 multiple group parent atom list (ctab) 23
E	
	P
encoding, XDfile 57 end of block (ctab) 25 escaped characters (XDfile) 56 extended connection table (V3000 molfiles) 85 extended molfiles 83 extended Rgroup query molecule (V3000 molfiles) 100 extended rxnfiles 105 extra atom, phantom 35 F Field (XDfile) 81 FieldDef (XDfile) 74	Parent (XDfile) 79 ParentDef (XDfile) 73 parity 107 phantom extra atom 35 preserve CDATA (XDfile) 56 processing instructions java-locale 57 processing instructions, XDfile 57 products (Rxnfiles) 49 ProgramSource (XDfile) 66 properties block - 3D (ctab) 25 properties block (ctab) 17
	Q
G group abbreviation (ctab) 18	query properties 3D data constraints 33 atom list 19 link atoms 19
H header (RDfiles) 51 header block (molfiles) 38 header block (Rxnfiles) 47 hierarchy of elements, XDfile 58	ring bond count 19 substitution count 19 unsaturated atoms 19 R
	radical (ctab) 18 range of occurence (ctab) 20

RDfiles	superatom class 36
header 51	
reactants (Rxnfiles) 49	
Record (XDfile) 80	U
REGNO, large 36	
RGfiles 39	unsatisfied sites (ctab) 20
Rgroup block (V3000 molfiles) 100	unsaturated atoms (ctab) 19
Rgroup label location (ctab) 20	
Rgroup logic (ctab) 20	
Rgroup logic lines (V3000 molfiles) 102	V
Rgroup properties (ctab)	112000 42
atom attachment order 20	V2000 13
attachment point 19	V3000 molfiles 83
range of occurence 20	atoms 84
Rgroup label location 20	bonds 84
Rgroup logic 20	compared with V2000 8
unsatisfied sites 20	correspondence with existing V2000 appendices
ring bond count (ctab) 19	95
Rxnfiles 47	ctab block 85
header block 47	extended connection table 85
molfile blocks 49	extended Rgroup query molecule 100
reactants and products 49	V3000 Rxnfiles 105
V3000 105	
	V
	X
S	XDfile
Om #4	data formatting 56
SDfiles 43	example 62
after a CFS search 45	headers 57
blank lines 45	hierarchy of elements 58
Sgroup block (V3000 molfiles) 91	list of elements 60
Sgroup bracket style 36	locale 57
Sgroup properties (ctab)	overview 55
data Sgroup data 24	preserve CDATA 56
data Sgroup display information 24	processing instructions 57
data Sgroup field description 24	root element 61
multiple group parent atom list 23	XML declaration, XDfile 57
phantom extra atom 35	TEMP decidation, TEMP of
Sgroup atom list 23	
Sgroup bond list 23	
Sgroup bracket style 36	
Sgroup component numbers 25	
Sgroup connectivity 23	
Sgroup correspondence 23	
Sgroup display information 23	
Sgroup expansion 23	
Sgroup hierarchy information 25	
Sgroup labels 22	
Sgroup subscript 23	
Sgroup subtype 22	
Sgroup type 21	
superatom attachment point 35	
superatom bond and vector 24	
superatom class 36	
Source (XDfile) 64	
stereo parity 107	
stext block 17	
substitution count (ctab) 19	
superatom attachment point 35	
superatom bond and vector (ctab) 24	