CATHAY PACIFIC AIRWAYS LIMITED







- CATHAY PACIFIC
- DRAGONAIR
- AIR HONG KONG
- † Freighter services only * Codeshare services

- Los AngelesManchester

Jakarta

Edinburgh*FrankfurtFukuoka

- Kuala Lumpur London

- Bandar Ser

Haikou HangzhouHiroshima

- DalianDhaka

Phnom Penh

- DrusselsDubaiManchesteOsakaSeoul
- Kota Kinabalu
- Kota KinaKuchingKunmingNanjingNingbo

Contents

- 2 Financial and Operating Highlights
- 3 Chairman's Letter
- 4 2001 in Review
- 8 Review of Operations 13 Financial Review
- 20 Directors and Officers
- 22 Directors' Report
- 26 Auditors' Report
- 27 Principal Accounting Policies
- 31 Consolidated Profit and Loss Account
- 32 Consolidated Balance Sheet
- 33 Company Balance Sheet

- 34 Consolidated Cash Flow Statement
- 35 Consolidated Statement of Recognised Gains and Losses
- 35 Reconciliation of Movements in Consolidated Shareholders' Funds
- 36 Notes to the Accounts
- 60 Principal Subsidiary and **Associated Companies**
- 62 Statistics
- 67 Glossary
- 68 Corporate and Shareholder Information

A Chinese translation of this Annual Report is available upon request from the Company's Registrars. 本年報中文譯本,於本公司之股份登記處備索。



Cathay Pacific Airways is an international airline based and registered in Hong Kong, offering scheduled passenger and cargo services to 62 destinations around the world.

We are deeply committed to Hong Kong, where the company was founded in 1946. We have made substantial investments in Hong Kong's aviation industry; in addition to our fleet of aircraft these include catering, aircraft maintenance and ground handling companies, as well as our own corporate headquarters at Hong Kong International Airport.

Cathay Pacific's wholly-owned subsidiary AHK Air Hong Kong Limited is an all-cargo carrier which operates scheduled services to Japan, Korea, Europe and the Middle East. In association with Hong Kong Dragon Airlines Limited our global network extends to a further 27 destinations in China and around the region.

We are also a founder member of the **one**world global alliance whose combined network serves over 570 destinations worldwide. Other members of oneworld are Aer Lingus, American Airlines, British Airways, Finnair, Iberia, LanChile and Qantas.

Cathay Pacific is a member of the Swire Group and is listed on the Stock Exchange of Hong Kong.

FINANCIAL AND OPERATING HIGHLIGHTS

Group Financial Statistics		2001	2000	Change
Results				
Turnover	HK\$ million	30,436	34,523	-11.8%
Profit attributable to shareholders	HK\$ million	657	5,005	-86.9%
Earnings per share	HK cents	19.7	148.4	-86.7%
Dividend per share	HK cents	17.5	65.0	-73.1%
Profit margin	%	2.2	14.5	-12.3%pt
Balance Sheet				
Shareholders' funds	HK\$ million	31,308	32,832	-4.6%
Net borrowings	HK\$ million	14,278	9,886	+44.4%
Shareholders' funds per share	HK\$	9.4	9.8	-4.1%
Net debt/equity ratio	Times	0.46	0.30	+0.16 times
Operating Statistics – Cathay Pacific		2001	2000	Change
Available tonne kilometres ("ATK")	Million	11,827	11,630	+1.7%
Passenger load factor	%	71.3	76.2	-4.9%pt
Passenger yield	HK cents	45.7	48.2	-5.2%
Cargo and mail load factor	%	67.3	72.5	-5.2%pt
Cargo and mail yield	HK\$	1.85	2.07	-10.6%
Cost per ATK	HK\$	2.36	2.32	+1.7%
Cost per ATK without fuel	HK\$	1.93	1.86	+3.8%
Aircraft utilisation	Hours per day	12.1	12.9	-6.2%
On-time performance	%	82.9	84.0	-1.1%pt

CHAIRMAN'S LETTER

The year 2001 presented many challenges, even before the tragic events of September plunged the aviation industry into one of the most difficult periods in its history. The Group recorded a loss of HK\$662 million during the second half of the year, as compared to a profit of HK\$1,319 million in the first six months. For the year as a whole, Cathay Pacific reported an attributable profit of HK\$657 million, compared to a record profit of HK\$5,005 million a year earlier. Turnover fell by 11.8 percent to HK\$30,436 million.

Passenger and cargo traffic both suffered major declines. The effects of the global economic slowdown were already evident at the beginning of the year as demand for business travel weakened. Following the terrorist attacks in the United States public confidence was badly shaken, and passenger demand fell even further still. The loss of confidence amongst travellers was most clearly felt on our trans-Pacific routes whilst other routes, including those to Taiwan and South East Asia, were affected by the economic slowdown. Passenger yield declined from HK48.2 cents to HK45.7 cents.

Our cargo business also experienced difficult market conditions. Hong Kong was partly cushioned by the relatively strong performance of exports from Mainland China, but competition in the overall air cargo market remained intense. Cargo yield fell by 10.6 percent to HK\$1.85.

In the fourth quarter, we temporarily cut back scheduled capacity by some 8 percent and implemented a stringent review of our costs. Our aim is to maintain the integrity of our network and, to the greatest extent possible, to preserve the jobs of our staff.

During the summer the industrial dispute with our pilots' union had an adverse impact on our operations. However, in the wake of rapidly changing industry circumstances the industrial action dissipated and our schedule integrity and on-time performance returned to their usual high levels. We remain committed to resolving the dispute in a constructive manner with the aim of reaching a long-term durable settlement which takes into account the interests of the Hong Kong community and of the airline, our staff and customers.

Our operating fleet increased by 11 aircraft, and at year end totalled 75 aircraft, including 9 freighters. Whilst we remain optimistic about growth prospects, we have taken a cautious view towards future aircraft deliveries, and have only 3 aircraft on order. We will continue to review further aircraft orders to ensure that we can meet any expected recovery in demand.

Our affiliates and associates, despite a decline in profitability, continued to perform satisfactorily.

Notwithstanding difficult market conditions, Cathay Pacific remains committed to focusing on our strengths in terms of superior product and customer service. During the year we pressed ahead with various product and service enhancements including the introduction of a new Business Class product and various e-Business initiatives including the world's first inflight email service; we upgraded passenger lounges around the world and opened a new lounge, The Pier, at Hong Kong International Airport.

Over the years Cathay Pacific has met and overcome many challenges. We have a team of extremely dedicated and talented staff and committed shareholders. We are ideally located in Hong Kong and at the heart of Asia. We are steady in our resolve and intend to come through the current industry crisis in better shape than ever, poised to resume the successful growth of the airline once economic conditions show signs of improvement.

James Hughes-Hallett

Chairman 6th March 2002

The year was an extremely challenging one for Cathay Pacific, due to the effects of the deepening global economic slowdown and the unprecedented impact of the September terrorist attacks on the worldwide demand for air travel. The airline responded by reducing capacity through selective frequency reductions and by implementing a further series of cost-reduction measures. Despite these difficulties Cathay Pacific remains confident over its future and has pressed ahead with new product initiatives and customer service enhancements.

A PRODUCT INNOVATOR

- ▶ We continued with our policy of investing in our products and services, with a new Business Class cabin featuring amongst the longest and widest flat-bed seats in the sky, an exclusive bar, and reception and private dressing areas. The new product will be installed in all the airline's long-haul aircraft.
- ▶ We began to introduce our highly acclaimed new First Class cabin onto our Airbus A340-300s and A330-300s. By the end of the year a total of 27 aircraft had been fitted with the new cabin.
- ▶ We were the first airline in the world to commit to a fleet-wide roll-out of inflight email, with the introduction of Tenzing global inflight email and Web access.
- Dur new inflight entertainment system, Studio^{CX}, more than doubles passenger choice to over 20 channels of video entertainment.
- ▶ We have also launched Audio and Video On Demand – allowing passengers to select movies when they want. This new service is being installed across our long-haul fleet.
- In service, allowing passengers to check-in for flights via the Internet before heading to the airport, was also introduced in the year.
- ▶ We launched a new automated service kiosk at airports in Hong Kong and Taipei, which allows passengers without check-in baggage to check themselves in and receive boarding passes and lounge invitations.

- Dur new lounge, called "The Pier", was opened at Hong Kong International Airport and now complements the luxurious facilities offered by "The Wing".
- ▷ The Asia Miles travel reward programme added more than 350,000 new members over the year, bringing the total membership to over 1.2 million. New airline partners who joined the programme during the year include Asiana and China Eastern. 31 new non-airline partners also joined in 2001.
- Donce again we won a large number of prestigious awards including the World's Leading Airport Lounges from Forbes, Best Business to Consumer E-commerce Website from VISA, Best E-commerce Strategy from FinanceAsia and the Top Service award in the airline category from Next Magazine.

NETWORK CHANGES

- ▶ We continued to strengthen and optimise our global network with the launch of 3 new destinations during the year - Delhi in March, Riyadh in October and Sapporo in December. These helped further strengthen Hong Kong's standing as Asia's leading aviation centre.
- ▶ However, we suspended services to Zurich, Manchester and Istanbul due to weakening passenger demand. We will keep resumption of service to these destinations under review.
- ▶ From October we reduced flight frequencies to 8 destinations, which represented a reduction

- of approximately 8 percent of our total weekly schedule.
- ▶ In November, we signed a codeshare agreement with Philippine Airlines covering the services between Hong Kong and Cebu. This agreement helps both airlines reach more customers through their combined networks.
- ▶ In January 2002, Cathay Pacific and its **one**world partner British Airways expanded codeshare agreements to include 11 more destinations in the UK and Continental Europe. The codeshare agreements also cover Cathay Pacific services from Hong Kong to Auckland and Kuala Lumpur.
- Dur first daytime service between Hong Kong and London will start in July 2002. This 4 times weekly service will raise the frequency of our London flights to 18 per week.

▶ Members of the **one**world global airline alliance reaffirmed their commitment to the alliance. The 8 members offer services to over 570 destinations around the world.

THE GROWING FLEET

- ▶ We continued to invest in our fleet, adding 14 new aircraft during the year. These included 8 A330-300s, 4 A340-300s, and 2 B747-400 freighters. 3 aircraft leased from Air China were returned during the year, bringing the net increase in the fleet size to 11.
- ▷ At the end of the year, our passenger fleet had an average age of 6 years, amongst the lowest of the world's major airlines.
- ≥ 2 of our older freighters and 4 passenger aircraft have been temporarily withdrawn from service due to the general economic downturn.

FLEET PROFILE

	31s	Number as at Decembe						E	xpiry (of	
		Le	ased		Firm c	orders		opera	ating le	eases	
Aircraft type	Owned	Finance	Operating	Total	'02	'03	Total	'02	'03	'06	Options
Aircraft operated by C	athay Pacific										
B747-400	2	15	2	19				1	1		
B747-200F	3	1		4							
B747-400F	1	4		5							
B777-200	1	4		5							
B777-300		7		7							3 ^(a)
A330-300	2	18		20							1 ^(b)
A340-300		11	4	15						4	
A340-600					2	1	3 ^(c)				
Total	9	60	6	75	2	1	3	1	1	4	4
Aircraft not operated b	oy Cathay Pac	ific									
B747-300	6			6 ^(d)							
B747-200F		3		3 ^(e)							
Total	6	3		9							

⁽a) Operating lease options expire in 2007 and are for any B777 model.

⁽b) Option to be exercised in 2002, is interchangeable between A330/A340. (e) Aircraft are operated by AHK.

⁽c) Aircraft will be on 5 year operating leases.

⁽d) 1 aircraft was not leased out as at 31st December 2001.

A LEADING E-BUSINESS STRATEGY

- ▷ In October we took steps to keep ahead of our competitors by launching a version of our Internet site on the world's first commercial 3G mobile phone network, "Freedom of Mobile Multimedia Access". The service is 40 times faster than conventional mobile communications.
- ▷ Also in October we expanded our *notiFLY* Flight Paging service worldwide. Mobile phone subscribers in every country served by Cathay Pacific can now receive automated *notiFLY* text messages to confirm flight arrival and departure times in English, Chinese, Japanese and Korean.
- Our jointly owned Asia-Pacific travel exchange, Zuji, appointed Travelocity as its primary technology provider and Abacus as its primary Global Distribution System provider.
- ▷ IBM took over responsibility for the maintenance and management of our desktop personal computers and workstations in Hong Kong.
- ▶ We invested in the initial public offering of TravelSky, a unit of the Beijing-based Civil Aviation Computer Information Centre.

A HIGHLY-SKILLED WORKFORCE

○ Our people are what make us an exceptional airline, and at the end of 2001 we employed approximately 14,500 staff around the world, including 10,600 based in Hong Kong.

- ▶ We held graduation ceremonies for 20 local cadet pilots at BAE Systems Flight Training in Adelaide, Australia.
- ▷ In August, we welcomed the arrival of our first Learjet 45 training aircraft for use in our comprehensive pilot training programme.
- ▶ We began work on the introduction of a new range of human resource management software from e-Business applications provider, PeopleSoft. The new system will be known as PeopleCX.
- Cathay Pacific's pilot union undertook limited industrial action between July and October as part of an ongoing dispute with the Company over remuneration, benefits and rostering. The action was largely suspended in October, and there has been no further disruption to service.
- Our staff remuneration policies are frequently reviewed with reference to current employment legislation, market conditions and both individual and company performance.

SERVICE TO THE HONG KONG COMMUNITY

- Cathay Pacific staged its biggest ever campaign to promote tourism in Hong Kong. "The World's Biggest Welcome" lucky draw for 10,000 free inbound return tickets drew more than 1 million entries from Hong Kong residents who nominated friends and family members living overseas.
- Cathay Pacific continues to be title sponsor of the Hong Kong Chinese New Year Parade.

- ▷ As part of our contribution to Hong Kong and the local aviation industry, we held a Career Expo at our headquarters in June for almost 1,000 local university graduates.
- successful Hong Kong season of the awardwinning musical, Miss Saigon.
- aircraft sponsored by Cathay Pacific, won the speed category of the London to Sydney Air Race 2001. The team was led by Captain Mike Miller, a Cathay Pacific pilot.
- ▶ Together with the Hong Kong Federation of Youth Groups, we invited 46 students to take part in the Cathay Pacific International Wilderness Experience Programme 2001 held in South Africa in July.
- ▷ Also in July Cathay Pacific and the United Nations Children's Fund (UNICEF) launched their annual "Change for Good" inflight fund-raising programme at a ceremony held at Cathay Pacific City. The fund-raising period was extended from 6 months to year-round.
- ▶ We helped 4 incurably ill children from Hong Kong take the flight of their dreams to Disneyworld's Magic Kingdom in the United States. The trip was arranged by the Dreamflight charity and the air tickets were sponsored by Cathay Pacific.

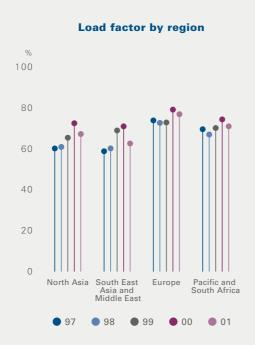
- ▶ In September, we held our second induction course for 40 children enrolled in the Cathay Pacific Junior Pilot Club. The course is designed to stimulate children's interest in the Hong Kong aviation industry.
- ▶ We also announced a special 50 percent discount on air tickets for Hong Kong senior citizens for tickets departing Hong Kong between 12th November 2001 to 28th February 2002.

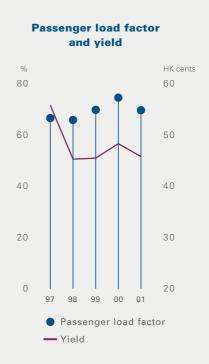
ENVIRONMENT

- Cathay Pacific has continued with its commitment to environmental awareness. During 2001, both green activities and environmental training courses were organised. A briefing on indoor air quality and ISO14000 was conducted for staff members.
- A number of events in which staff and families. were invited took place during the year including tree and mangrove planting and day camps at a green farm.
- ▷ In May, Cathay Pacific played host to the Environmental Protection Bureau from Harbin in Mainland China.

PASSENGER SERVICES

The year saw a significant fall in passenger revenue as compared with 2000. This was due to the worldwide economic slowdown, the impact of the tragic events in the United States on 11th September, the decline in regional currencies and the industrial action initiated by the pilots' union. First Class and Business Class traffic fell by 14.1%.





Available seat kilometres ("ASK"), load factor and yield by region:

		ASK (million)			Load factor (%)			
	2001	2000	Change	2001	2000	Change	Change	
North Asia	10,279	9,912	+3.7%	68.8	74.1	-5.3%pt	-4.1%	
South East Asia and Middle East	13,609	12,097	+12.5%	64.0	72.6	-8.6%pt	-9.1%	
Europe	13,833	14,565	-5.0%	78.4	80.8	-2.4%pt	-5.6%	
Pacific and South Africa	25,069	25,335	-1.0%	72.5	76.0	-3.5%pt	-4.8%	
Overall	62,790	61,909	+1.4%	71.3	76.2	-4.9%pt	-5.2%	

Highlights by region are as follows:

NORTH ASIA

- ▷ Traffic from Japan remained robust until the events in September, which led to an increase in passenger cancellations and a reduction in passenger numbers.
- ▶ The new service to Sapporo in northern Japan

- commenced in December; initial revenue was satisfactory.
- ▶ The Korean market was stable throughout the year.
- ▶ Traffic from Taiwan dropped sharply due to the country's severe economic downturn. Passengers originating from Hong Kong and Mainland China helped sustain revenue on this route.

SOUTH EAST ASIA AND MIDDLE EAST

- ▶ Most South East Asian markets were adversely affected by the slowdown of the US economy. This was partly offset by the greater propensity to travel of overseas workers and Asian emigrants visiting their home countries.
- ▷ A new codeshare agreement was signed with Philippine Airlines in November on the service between Hong Kong and Cebu.
- satisfactorily. The revenue picture was helped by new services to Delhi and Riyadh, which started during the year.

EUROPE

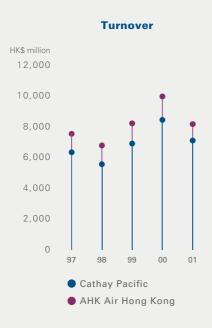
resilient in the face of the downturn than those on any other routes. Yield declined, however,

- due to the weakness of European currencies against US dollar.
- Dur services to Zurich and Manchester were suspended in the middle of the year. Services to Istanbul were also temporarily suspended in November.

PACIFIC AND **SOUTH AFRICA**

- ▶ Trans-Pacific traffic was badly affected by the September incident, and a number of flights to Los Angeles and Vancouver were suspended as a result.
- relatively well in terms of passenger numbers, but yield was again under pressure due to the weakness of local currencies.
- ▶ Traffic to South Africa showed healthy growth, despite currency weakness.

CARGO SERVICES



Capacity - cargo and mail ATK



		ATK (million)			Cargo and mail load factor (%)			
	2001	2000	Change	2001	2000	Change	Change	
Cathay Pacific	5,855	5,740	+2.0%	67.3	72.5	-5.2%pt	-10.6%	
AHK Air Hong Kong	1,074	1,234	-13.0%	73.3	73.9	-0.6%pt	-18.6%	

CATHAY PACIFIC AIRWAYS LIMITED

- Cathay Pacific Cargo operates a fleet of 5 B747-400 freighters and 4 B747-200 freighters serving 20 destinations worldwide.
- ▷ 2 new B747-400 freighters joined the fleet during the year.
- ➤ Turnover decreased by 15.6% as compared to 2000. The slowdown in the world economy reduced the demand for air cargo, especially for traffic between Hong Kong and North America and Europe.
- ▶ In view of the economic situation, 2 B747-200 freighters have been temporarily taken out of service.
- Cargo yield was under pressure due to weak demand and surplus capacity.
- Cargo available tonne kilometres grew by 1.5% for the freighter fleet and 2.0% for the fleet as a whole, whilst overall cargo load factor averaged 67.3%.
- ▷ Insurance and security surcharges were introduced to compensate for the impact of higher insurance premiums following the events in September.
- ▶ The dedicated overnight services operated by Cathay Pacific for DHL Worldwide Express continue to operate successfully. These services enable DHL to offer a superior express freight product.

AHK AIR HONG KONG LIMITED ("AHK")

- ▷ AHK is an all-cargo carrier with scheduled services to Japan, Korea, Europe and the Middle East. The Korean service, which commenced in September, is operated as an extension of the Japanese service.
- ➤ The profitability of the company deteriorated, due to the slowdown in exports from Hong Kong and intense competition across the region.
- Capacity, due to the combination of heavy aircraft maintenance and flight consolidations, fell by 13.0% over 2000. Yield and load factor, which were both under severe pressure from the excess of cargo capacity, fell by 18.6% and 0.6 percentage points respectively.

REVIEW OF AFFILIATED BUSINESSES AND ASSOCIATED COMPANIES

CATHAY PACIFIC CATERING SERVICES (H.K.) LIMITED

- ▶ This wholly-owned subsidiary of Cathay Pacific operates the principal flight kitchen at Hong Kong International Airport.
- The company produced 13 million meals in 2001, down by 1.4 million from last year, and serves 26 scheduled carriers.
- ▶ The company reported a lower profit, compared with last year, due to the lower production volume.

HONG KONG AIRPORT SERVICES LIMITED ("HAS")

- ▶ HAS, in which Cathay Pacific holds a 70% interest, is the leading franchised ramp handling company at Hong Kong International Airport. Services include aircraft loading, passenger steps and air bridge operations, baggage handling and cargo and mail delivery.
- ▶ With over 30 airline customers, the company has maintained a market share of over 50% despite aggressive competition.

- ▶ The company is also contracted to operate passenger, staff and other bus services for the Airport Authority.
- ▷ In September, HAS took over responsibility for load control on Cathay Pacific flights departing from outports.
- ▶ HAS recorded a satisfactory profit in 2001 despite the increased competition, whilst the downturn in the fourth quarter also adversely affected results.

HONG KONG DRAGON AIRLINES LIMITED ("DRAGONAIR")

	А	ASK/ATK* (million)			Load factor (%)		
	2001	2000	Change	2001	2000	Change	Change
Passenger services	5,576	4,885	+14.1%	66.7	66.2	+0.5%pt	-0.6%
Cargo services	552	295	+87.1%	71.1	76.2	-5.1%pt	-26.2%

- Capacities of passenger and cargo services are measured in available seat kilometres ("ASK") and available tonne kilometres ("ATK") respectively.
- ▶ Dragonair operates passenger services to 27 destinations in Asia. 18 of which are in Mainland China.
- ▶ Weekly frequencies to Beijing and Shanghai were increased to 35 and 48 respectively in the summer schedule. Additional flights were operated to major provincial cities in Mainland China in order to meet demand during the summer season. A fourth daily service to Kaohsiung was introduced in March 2001. Services to Ningbo were resumed in September.
- ▶ In May the airline commenced a twice weekly freighter service to Osaka. The freighter service to Shanghai was increased to twice weekly in September, whilst the service to Europe via the

- Middle East was increased to 5 times a week in October.
- Despite reduced traffic following the September incident in the United States, Dragonair recorded a 14.5% increase in passenger revenue and a 0.5 percentage point increase in passenger load factor in 2001. Passenger yield decreased marginally by 0.6%.
- ▶ With the commencement of the all-cargo services in 2000 and the delivery of 2 B747-300 freighters in the second half of 2001, cargo revenue and tonnage increased by 29.8% and 29.3% respectively. Cargo yield dropped by 26.2% due to weak demand and the introduction of additional long-haul services.

- ▶ The airline reported a lower profit compared with the previous year due to a softening of the air cargo market and a reduction in demand for passenger travel in the fourth quarter.
- During 2001 Dragonair took delivery of 2 A330-300s and 2 B747-300 freighters. 1 of the A330-
- ▶ Fleet profile as at 31st December 2001:

- 300s was on an operating lease. At the end of 2001, the airline was operating a fleet of 19 aircraft.
- ▷ Dragonair is well positioned to meet the future opportunities that will arise from the accession of China to the World Trade Organisation.

	31st Dec	per as at ember 2001 ased			Firr	n orders				Expir erating	y of g leases
Aircraft type	Finance	Operating	Total	'02	'03	'04 & beyond	Total	'02	'03	'04	'05 & beyond
A320	2	5	7 ^(a)	1 (b)		3	4		4	1	
A321		3	3	1 (b)	2		3			3	
A330	3	4	7	2			2	1	2		1
B747-300F	2		2								
Total	7	12	19	4	2	3	9	1	6	4	1

⁽a) 1 A320 was returned from a lessee in March 2001.

HONG KONG AIRCRAFT ENGINEERING COMPANY LIMITED ("HAECO")

- ► HAECO, in which Cathay Pacific holds a 27% interest, provides aircraft maintenance and overhaul services at Hong Kong International Airport.
- ▶ The company achieved a profit after tax of HK\$312 million, 22% lower than in the previous year. The decrease was mainly due to the profit arising on the sale of properties and interests in joint ventures in 2000 not being repeated in 2001.
- ▶ While line maintenance revenues increased in line with the increased number of flights into

- Hong Kong, margins remained under pressure. Heavy airframe maintenance and modification activity in the hangar remained high.
- □ Taikoo (Xiamen) Aircraft Engineering Company Limited, 49% owned by HAECO and 9% owned by Cathay Pacific had a profitable year, with high usage of its hangar facilities. A third hangar is currently being built, with completion expected in 2003, which will increase capacity by 50%.
- ▶ Hong Kong Aero Engine Services Limited, HAECO's joint venture with Rolls-Royce plc and SIA Engineering Pte Limited, continued to achieve good results with high workloads.

⁽b) Aircraft will be on operating leases.

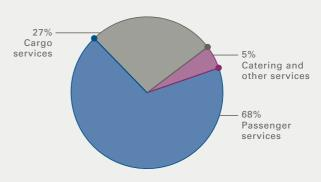
The Group's attributable profit was HK\$657 million compared to a profit of HK\$5,005 million in 2000. This decline was due to the global economic slowdown, while the tragic events in the United States in September further reduced the demand for air travel.

TURNOVER

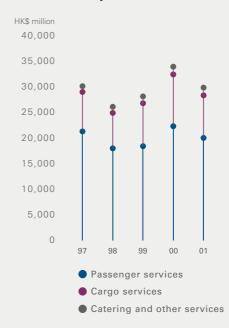
		Са	Cathay Pacific		
	2001	2000	2001	2000	
	HK\$M	HK\$M	HK\$M	HK\$M	
Passenger services	20,580	22,878	20,580	22,878	
Cargo services	8,343	10,136	7,272	8,615	
Catering and other services	1,513	1,509	-	-	
Turnover	30,436	34,523	27,852	31,493	

- □ Group turnover decreased by 11.8% compared with 2000.
- 10.0% to HK\$20,580 million as a result of the reduction in both load factors and yields.
- Cathay Pacific carried 11.3 million passenger in 2001, representing a 5.0% decrease from 2000.
- ▶ Passenger traffic, measured by revenue passenger kilometres, decreased by 5.0% against a 1.4% increase in passenger seat capacity in terms of available seat kilometres. As a result, the passenger load factor decreased from 76.2% to 71.3%.
- ▶ Passenger yield decreased by 5.2% to HK¢45.7 as a result of weak demand, in particular for front-end traffic, and adverse currency movements.
- ▶ First and business class revenues showed a decrease of 16.9% whilst economy class revenue fell by 6.3%.
- by 17.7% to HK\$8,343 million. This reflects the weakening demand for air cargo and the resultant over-capacity.

Composition of group turnover



Group turnover



- Cathay Pacific's cargo and mail load factor decreased by 5.2 percentage points to 67.3% as cargo and mail revenue tonne kilometres decreased by 5.4% against an increase of 2.0% in capacity. AHK Air Hong Kong's load factor also decreased by 0.6 percentage points to 73.3%.
- Cathay Pacific's turnover decreased by HK\$3,641 million because of:

		HK\$M
+1.4%	Passenger capacity	297
+2.0%	Cargo and mail capacity	173
-4.9%pt	Passenger load factor	(1,462)
-5.2%pt	Cargo and mail load factor	(635)
-5.2%	Passenger yield	(1,134)
-10.6%	Cargo and mail yield	(880)
		(3,641)

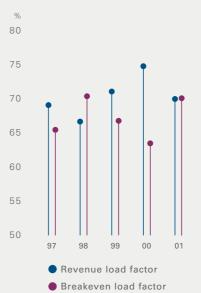
- ▶ Revenue load factor decreased by 4.8 percentage points to 70.4%.
- ▷ Breakeven load factor increased by 6.6 percentage points to 70.5% as yield declined.
- Cathay Pacific's turnover sensitivity is set out below:

Annual effects of:	HK\$M
+ 1 percentage point in passenger load factor	287
+ 1 percentage point in cargo and mail load factor	108
+ HK¢1 in passenger yield	448
+ HK¢1 in cargo and mail yield	39

Cathay Pacific: passengers and cargo carried



Revenue and breakeven load factor

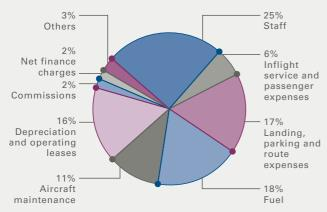


OPERATING EXPENSES

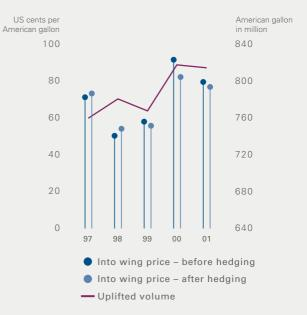
		Group			Cathay Pacific			
	2001	2000		2001	2000			
	HK\$M	HK\$M	Change	HK\$M	HK\$M	Change		
Staff	7,629	7,482	+2.0%	6,857	6,742	+1.7%		
Inflight service and passenger expenses	1,586	1,677	-5.4%	1,586	1,677	-5.4%		
Landing, parking and route expenses	5,112	5,079	+0.6%	4,815	4,724	+1.9%		
Fuel	5,313	5,770	-7.9%	4,985	5,319	-6.3%		
Aircraft maintenance	3,234	2,920	+10.8%	3,177	2,796	+13.6%		
Aircraft depreciation and operating leases	3,993	3,264	+22.3%	3,837	3,127	+22.7%		
Other depreciation and operating leases	975	980	-0.5%	728	726	+0.3%		
Commissions	539	719	-25.0%	534	711	-24.9%		
Exchange (gain)/loss	(100)	166	-160.2%	(105)	160	-165.6%		
Others	1,323	1,177	+12.4%	911	686	+32.8%		
Operating expenses	29,604	29,234	+1.3%	27,325	26,668	+2.5%		
Net finance charges	571	367	+55.6%	535	307	+74.3%		
Total operating expenses	30,175	29,601	+1.9%	27,860	26,975	+3.3%		

- and the end of the contribution holiday on certain pension funds.
- ▷ Inflight service and passenger expenses decreased as a result of the reduction in passenger numbers.
- ▶ Landing, parking and route expenses increased due to additional flights and higher insurance premiums; weak foreign currencies helped reduce the overall increase.
- ▶ Fuel costs decreased as a result of a 6.5% decrease in the average fuel price.





Cathay Pacific: fuel price and consumption



- due to an increase in the fleet size and additional engine overhaul work.
- increased mainly due to the new aircraft deliveries and the charter costs incurred during the disruption in July 2001.
- ▶ Net finance charges increased due to higher average net borrowings resulting from aircraft acquisitions.
- ▷ Cathay Pacific's cost per ATK increased by 1.7% to HK\$2.36, whilst the cost per ATK without fuel rose by 3.8%.

ASSOCIATED COMPANIES

- ▶ The share of profits after tax of associated companies decreased by 37.6% to HK\$153 million.
- HAECO and Dragonair, as compared with last year.

DIVIDENDS

▶ The total dividend for the year 2001 is HK\$582 million, representing a dividend cover of 1.1 times. Dividend per share decreased by 73.1% to HK¢17.5.

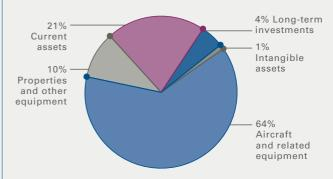
ASSETS

- ▶ Total assets as at 31st December 2001 amounted to HK\$70,408 million.
- ▶ Additions to fixed assets were HK\$7,148 million, comprising HK\$6,870 million for aircraft delivery payments and HK\$278 million for properties and other equipment.





Group total assets



BORROWINGS AND CAPITAL

- ▷ Borrowings increased by 15.3% to HK\$24,024 million compared with HK\$20,838 million in 2000.
- ▶ Borrowings are mainly denominated in US dollar, Japanese yen, Sterling and Euro, and are fully repayable by 2017 with 79% being at fixed rates of interest.
- ▶ Liquid funds, 83% of which are denominated in US dollar, decreased by 11.6% to HK\$9,764 million.
- ▶ Net borrowings increased by 44.4% to HK\$14,278 million.
- ▶ The Group's shareholders' funds decreased by 4.6% to HK\$31,308 million.
- to 0.46 times.

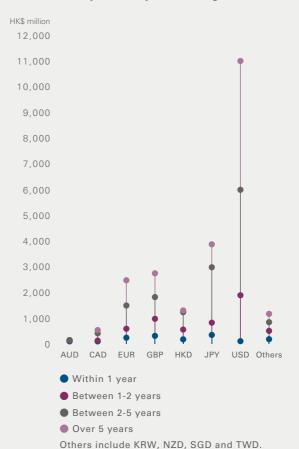
FINANCIAL RISK **MANAGEMENT POLICY**

- ▶ In the normal course of business, the Group is exposed to fluctuations in foreign currencies, interest rates and jet fuel prices.
- ▶ These exposures are managed, sometimes with the use of derivative financial instruments, by the Treasury Department of Cathay Pacific in accordance with the Group's approved policies and parameters.
- Derivative financial instruments are used solely for financial risk management purposes and the Group does not hold or issue derivative financial instruments for trading purposes.
- ▶ Derivative financial instruments which constitute a hedge do not expose the Group to market risk since any change in their market value will be offset by a compensating change in the

Group net debt and equity



Group maturity profile by currency: borrowings

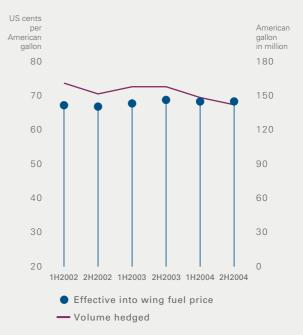


- market value of the asset, liability or transaction being hedged.
- Exposure to foreign currencies, interest rates and jet fuel price movements are regularly reviewed and positions are amended in compliance with internal guidelines and limits.
- ➤ To manage credit risk, transactions are only carried out with financial institutions of high repute and all counterparties are subject to prescribed trading limits which are regularly reviewed. Risk exposures are monitored regularly by reference to market values.

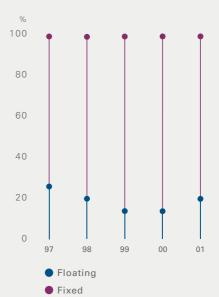
MANAGEMENT OF CURRENCY AND INTEREST RATE EXPOSURES

- ▷ As an international airline, the Group's revenue streams are denominated in a number of foreign currencies resulting in exposure to foreign exchange fluctuations.
- ➤ To manage this exposure assets are, where possible, financed in those foreign currencies in which net operating surpluses are anticipated, thus establishing a natural hedge. In addition, the Group uses currency derivatives to reduce anticipated foreign currency surpluses.
- ▶ The use of foreign currency borrowings and currency derivatives to hedge future operating revenues is a key component of the financial risk management process, as exchange differences realised on the repayment of financial commitments are effectively matched by the change in value of the foreign currency earnings used to make those repayments.
- Derivative financial instruments are used to manage the interest rate profile of the foreign currency commitments.

Cathay Pacific: fuel hedging



Group interest rate profile: borrowings



VALUE ADDED

The following table summarises the distribution of the Group's value added in 2000 and 2001.

	2001 нк s м	2000 нк\$м
Total revenue	30,436	34,523
Less: Purchases of goods and services	(17,716)	(17,429)
Other costs	(435)	(804)
Value added by the Group	12,285	16,290
Add: Income from unlisted investments	64	42
Surplus on sales of investments	452	-
Share of profits of associated companies	153	245
Total value added available for distribution	12,954	16,577
Applied as follows:		
To employees		
– Salaries and other staff costs	7,629	7,482
To government		
- Corporation taxes	171	199
To providers of capital		
- Dividends	1,915	1,585
- Minority interests	42	86
– Net finance charges	571	367
Retained for re-investment and future growth		
- Depreciation	3,884	3,438
- Retained (loss)/profit for the year	(1,258)	3,420
Total value added	12,954	16,577

- HK\$3,623 million mainly due to the decrease in revenue.
- ▷ Salaries and other staff costs grew by HK\$147 million to HK\$7,629 million.
- ▷ Dividends paid increased by HK\$330 million while the amount retained for re-investment and future growth fell by HK\$4,232 million.

DIRECTORS AND OFFICERS

EXECUTIVE DIRECTORS

James Hughes-Hallett, aged 52, has been a Director of Cathay Pacific Airways Limited ("the Company") since July 1998. He was appointed Chairman of the Board in June 1999. He is also Chairman of Swire Pacific Limited, Swire Properties Limited and John Swire & Sons (H.K.) Limited. He joined the Swire Group in April 1976 and in addition to Hong Kong he has worked for the Group in Japan, Taiwan and Australia.

Robert Atkinson, aged 48, has been Finance Director of the Company since June 1997. He joined the Swire Group in 1979 and in addition to Hong Kong has also worked for the Group in Japan, the United Kingdom and the United States of America. He is also a Director of AHK Air Hong Kong Limited.

Ken Barley, aged 57, has been Director Flight Operations since December 1996. He joined the Company as an aircrew member in 1979 and was previously employed by Air New Zealand after serving as an officer in the Royal Air Force.

Philip Chen, aged 46, has been Director and Chief Operating Officer since 1st July 1998 and was previously Deputy Managing Director. He is also a Director of John Swire & Sons (H.K.) Limited. He joined the Swire Group in 1977.

Derek Cridland, aged 56, has been Engineering Director since April 1998. He joined the Company in 1982 and was previously employed by International Civil Aviation Organisation and British Airways. He is also a Director of Hong Kong Aircraft Engineering Company Limited, AHK Air Hong Kong Limited, Hong Kong Aero Engine Services Limited and Associated Engineers Limited.

David Turnbull, aged 46, has been a Director of the Company since January 1994. He has been Deputy Chairman and Chief Executive since 1st July 1998 and was previously Managing Director. He is also Chairman of Hong Kong Aircraft Engineering Company Limited and a Director of Swire Pacific Limited and John Swire & Sons (H.K.) Limited. He joined the Swire Group in 1976.

Tony Tyler, aged 46, has been Director Corporate Development since December 1996 and was previously Director Service Delivery. He is also a Director of John Swire & Sons (H.K.) Limited, Hong Kong Aircraft Engineering Company Limited and Hong Kong Dragon Airlines Limited and the Chairman of AHK Air Hong Kong Limited. He joined the Swire Group in 1977 and has worked in Australia, the Philippines, Canada, Japan and Europe.

NON-EXECUTIVE DIRECTORS

Robert Adams, aged 58, has been a Director of the Company since July 1996. He is an Executive Director of CITIC Pacific Limited.

Martin Cubbon, aged 44, has been a Director of the Company since September 1998. He is also Finance Director of Swire Pacific Limited, a Director of John Swire & Sons (H.K.) Limited and Swire Properties Limited. He joined the Swire Group in 1986.

Henry Fan, aged 53, has been a Director of the Company since October 1992 except for the period from March to June 1996. He was appointed Deputy Chairman in January 1997. He is Managing Director of CITIC Pacific Limited.

Vernon Moore*, aged 55, has been a Director of the Company since October 1992 except for the period from March to June 1996. He is Deputy Managing Director of CITIC Pacific Limited.

Sir Adrian Swire, aged 70, is Chairman of John Swire & Sons Limited. He has been a Director of the Company since June 1965 and is also a Director of Swire Pacific Limited, John Swire & Sons (H.K.) Limited and HSBC Holdings plc.

DIRECTORS AND OFFICERS

NON-EXECUTIVE DIRECTORS (CONTINUED)

Raymond Yuen, aged 56, has been a Director of the Company since September 1998. He is General Manager, China Affairs for the airline and is also a Director of John Swire & Sons (H.K.) Limited and Hong Kong Dragon Airlines Limited. He joined the Swire Group in 1982.

Carl Yung, aged 33, has been a Director of the Company since March 1997. He is an Executive Director of CITIC Pacific Limited and is also a Director of other companies concerned with infrastructure projects in the PRC. He joined CITIC Pacific Limited in 1993.

Zhang Xianlin, aged 48, has been a Director of the Company since August 1997. He is a Director of China National Aviation Corporation (Group) Limited and Hong Kong Dragon Airlines Limited.

INDEPENDENT NON-EXECUTIVE DIRECTORS

Lee Hon Chiu*, GBS, aged 73, has been a Director of the Company since January 1989. He is a Director of China Unicom Limited, Hang Seng Bank Limited, The Hong Kong & China Gas Company Limited and a number of other companies.

Raymond Or*, aged 52, has been a Director of the Company since February 2000. He is General Manager of The Hongkong and Shanghai Banking Corporation Limited.

* Member of the Audit Committee

EXECUTIVE OFFICERS

James Barrington, aged 42, has been Director Sales and Marketing since March 2000. He joined the Swire Group in 1982.

William Chau, aged 48, has been Director Personnel since May 2000. He joined the Swire Group in 1973.

Robert Cutler, aged 48, has been Director Service Delivery since December 1996. He joined the Swire Group in 1975.

Augustus Tang, aged 43, has been Director Corporate Planning since May 2000. He joined the Swire Group in 1982.

SECRETARY

Paul Moore, aged 44, has been Company Secretary since October 1997. He joined the Swire Group in 1989 and has worked with the Group in Hong Kong and Japan.

We submit our report and the audited accounts for the year ended 31st December 2001 which are on pages 27 to 61.

ACTIVITIES

The Cathay Pacific Group ("the Group") is predominantly managed and controlled in Hong Kong. As well as operating scheduled airline services, the Group is engaged in other related areas including airline catering, aircraft handling and engineering. The airline operations are principally to and from Hong Kong, which is where most of the Group's other activities are also carried out. Details are set out in note 2 to the accounts.

Details of principal subsidiary companies, their main areas of operation and particulars of their issued capital, and details of principal associated companies are listed on pages 60 and 61.

ACCOUNTS

The profit of the Group for the year ended 31st December 2001 and the state of affairs of the Company and the Group at that date are set out in the accounts on pages 31 to 61.

DIVIDENDS

We recommend the payment of a final dividend of HK¢5 per share for the year ended 31st December 2001. Together with the interim dividend of HK¢12.5 per share paid on 3rd October 2001, this makes a total dividend for the year of HK¢17.5 per share. This represents a total distribution for the year of HK\$582 million. Subject to shareholders' approval of the final dividend at the Annual General Meeting on 15th May 2002, payment of the dividend will be on 3rd June 2002 to shareholders registered on 15th May 2002. The shareholders' register will be closed from 10th May 2002 to 15th May 2002, both dates inclusive.

RESERVES

Movements in the reserves of the Group and the Company during the year are set out in note 22 to the accounts.

ACCOUNTING POLICIES

The principal accounting policies of the Group are set out on pages 27 to 30. A statement of the reasons for a departure from the standard accounting practices laid down by the Hong Kong Society of Accountants is set out in principal accounting policy 4.

DONATIONS

During the year, the Company and its subsidiary companies made charitable donations amounting to HK\$4 million in direct payments and a further HK\$6 million in the form of discounts on airline travel.

FIXED ASSETS

Movements of fixed assets are shown in note 11 to the accounts. Details of aircraft acquisitions and disposals are set out on page 5.

BANK AND OTHER BORROWINGS

The net bank loans, overdrafts and other borrowings, including obligations under finance leases, of the Company and its subsidiary companies are shown in notes 16 and 20 to the accounts.

SHARE CAPITAL

During the year under review, the Company made the following purchases of its shares on The Stock Exchange of Hong Kong Limited ("The Stock Exchange"). These purchases were made for the benefit of the Company and shareholders taking into account relevant factors and circumstances at the time. All the shares purchased were cancelled.

Month	Number Purchased	Highest Price Paid HK\$	Lowest Price Paid HK\$	Total Paid HK\$
January	17,300,000	14.00	12.10	214,228,178
February	3,700,000	12.55	12.25	45,990,507
Total	21,000,000	14.00	12.10	260,218,685

At 31st December 2001, 3,329,817,848 shares were in issue (31st December 2000: 3,350,621,848 shares).

The Company adopted a share option scheme ("the Scheme") on 10th March 1999 for the purpose of providing flight deck crew of the Group with the incentive to contribute towards the Company's results. All participants of the Scheme were flight deck crew of the Group who paid HK\$1 each in acceptance of their share options and were granted options to subscribe for shares of the Company at a price not less than the higher of 80% of the average of the closing prices of the Company's shares on The Stock Exchange on the 5 trading days immediately preceding the date of grant, and the nominal value of the shares. The maximum number of shares available for issue under the Scheme is 10% of the issued share capital of the Company. The entitlement of each participant has not exceeded 0.32% of the maximum aggregate number of shares in respect of which options have been granted under the Scheme.

Options to subscribe for a total of 68,317,000 shares at the exercise price of HK\$7.47 ("the Exercise Price") per share were granted under the Scheme on the date of grant 15th March 1999. Other than in limited circumstances, the options in relation to 50% of the shares will become exercisable on 15th March 2002, and the balance on 15th March 2004. The options will, except in limited circumstances, be exercisable until 14th March 2009.

During the year under review, 196,000 options were exercised at the Exercise Price (with HK\$10.81 being the weighted average closing share price immediately before the dates on which the options were exercised), 640,000 options at the Exercise Price lapsed, no option was granted under the Scheme and the Company received HK\$1,464,120 in total for the share options exercised. Options to subscribe for 67,134,000 shares (31st December 2000: 67,970,000 shares) were outstanding as at 31st December 2001.

COMMITMENTS AND CONTINGENCIES

The details of capital commitments and contingent liabilities of the Group as at 31st December 2001 are set out in note 32 to the accounts.

AGREEMENT FOR SERVICES

Under an agreement between the 2 parties, the Company reimburses costs and pays fees to John Swire & Sons Limited in exchange for services provided. This agreement can be terminated by either party giving not less than 12 months' notice to take effect on 31st December 2003 or 31st December in any subsequent year. As a director and shareholder of John Swire & Sons Limited, Sir Adrian Swire is interested in this agreement. Edward Scott and Peter Sutch were similarly interested in these capacities.

SIGNIFICANT CONTRACTS

Contracts between the Company and HAECO for the maintenance and overhaul of aircraft and related equipment accounted for approximately 2.8% of the airline's operating costs in 2001. Like the Company, HAECO is an associated company of Swire Pacific Limited; all contracts have been concluded on normal commercial terms in the ordinary course of the business of both parties.

DISPOSAL OF ASSETS

During the year under review, the Group's indirect interest in Equant N.V. was disposed of in exchange for an indirect interest in France Telecom S.A. Details are set out in note 5 to the accounts.

CONNECTED TRANSACTION

The following were connected transactions under the Listing Rules (Main Board) of The Stock Exchange.

On 25th February 2002, Maplebeck Limited, a wholly-owned subsidiary of the Company, acquired from Stabilo Limited, a subsidiary of Shun Tak Holdings Limited ("Shun Tak"), their 25% interest in AHK Air Hong Kong Limited ("AHK") for an aggregate consideration of HK\$194,000,000. AHK operates air cargo transportation services to Japan, Korea, Europe and the Middle East. After the transaction, AHK became a wholly-owned subsidiary of the Company.

The Directors of the Company, including the independent non-executive Directors, confirmed that the consideration and the terms of the Agreement were fair and reasonable and were of the best interests for the Shareholders.

In order to facilitate cash management, interest-free loans were made by AHK to its shareholders, being the Company (75%) and Stabilo Limited (25%), amounting to HK\$60 million and HK\$20 million respectively on 16th October 2000. HK\$40 million of the loans were repaid proportionally by AHK's shareholders on 24th September 2001 with the balance being fully repaid on 8th February 2002.

Shun Tak was a connected person of the Company as it had a 25% interest in the Company's subsidiary AHK. Stanley Ho and Andrew Tse, who were directors and shareholders of Shun Tak and Stabilo Limited, were connected persons of the Company because they were directors of AHK.

MAJOR CUSTOMERS AND SUPPLIERS

6.3% of sales and 28.6% of purchases during the year were attributable to the Group's 5 largest customers and suppliers respectively. 1.8% of sales were made to the Group's largest customer while 9.3% of purchases were made from the Group's largest supplier. HAECO is one of the Group's largest suppliers.

DIRECTORS

All the present Directors of the Company whose names are listed on pages 20 to 21 served throughout the year. In addition, Peter Sutch and Edward Scott also served as Directors of the Company during the year. Peter Sutch resigned on 8th August 2001. It is with sadness that the Directors report the death of Edward Scott on 29th January 2002 and of Peter Sutch on 6th March 2002.

During the year, Peter Lee served as alternate director to H.C. Lee. Tony Tyler served as alternate director to Edward Scott until 29th January 2002.

Article 93 of the Company's Articles of Association provides for all the Directors to retire at the third Annual General Meeting following their election by ordinary resolution. In accordance therewith, Martin Cubbon, James Hughes-Hallett, Sir Adrian Swire and Raymond Yuen retire this year and being eligible, offer themselves for re-election.

No Director has a service contract with the Company which is not determinable by the employer within 1 year without payment of compensation (other than statutory compensation).

Directors' fees paid to the independent non-executive Directors during the year totalled HK\$180,000; they received no other emoluments from the Company or any of its subsidiaries.

CORPORATE GOVERNANCE

The Company has complied throughout the year with the Code of Best Practice as set out in the Listing Rules (Main Board) of The Stock Exchange.

DIRECTORS' INTERESTS

At 31st December 2001, the register maintained under Section 29 of the Securities (Disclosures of Interests) Ordinance ("SDI") showed that Directors held the following beneficial interests in the shares of the Company:

DIRECTORS' INTERESTS (CONTINUED)

	Shares				
	Personal	Family	Other	Total	
Philip Chen	9,000	_	-	9,000	
Derek Cridland	17,000	-	_	17,000	
James Hughes-Hallett	12,000	-	-	12,000	
Tony Tyler	5,000	-	-	5,000	
Raymond Yuen	9,000	-	-	9,000	

Neither during nor prior to the year under review, has any right been granted to, or exercised by, any Director of the Company, or to or by the spouse or minor children of any Director, to subscribe for shares, warrants or debentures of the Company.

Other than as stated above, no Director of the Company held any interest, whether beneficial or non-beneficial, in the share capital or warrants of the Company or any of its associated corporations (within the meaning of the SDI).

At no time during the year did any Director, other than as stated in this report, have a beneficial interest, whether directly or indirectly, in a contract to which the Company, or any of its associated corporations, was a party which was of significance and in which the Director's interest was material.

At no time during the year was the Company or any of its associated corporations, a party to any arrangements to enable the Directors of the Company to acquire benefits by means of the acquisition of shares in or debentures of the Company or any other body corporate.

SUBSTANTIAL SHAREHOLDERS

The register of substantial shareholders maintained under Section 16(1) of the SDI shows that at 31st December 2001 the Company had been notified of the following interests, being 10% or more of the Company's issued share capital. These interests are in addition to those disclosed above in respect of the Directors.

			Remarks
1. John Swire & Sons Limited	1,526,606,246		
2. Swire Pacific Limited	1,526,606,246)	Duplications of John Swire
3. John Swire & Sons (H.K.) Limited	1,526,606,246)	& Sons Limited's holding
4. CITIC Pacific Limited	859,353,462		
5. Super Supreme Company Limited	787,753,462)	Duplication of CITIC Pacific
	6,226,925,662		Limited's holding
Less: Duplications	3,840,965,954		
	2,385,959,708		

AUDITORS

KPMG retire and, being eligible, offer themselves for re-appointment. A resolution for the re-appointment of KPMG as Auditors to the Company is to be proposed at the forthcoming Annual General Meeting.

By order of the Board

James Hughes-Hallett

Chairman

Hong Kong, 6th March 2002

AUDITORS' REPORT

To the shareholders of Cathay Pacific Airways Limited (Incorporated in Hong Kong with limited liability)

We have audited the accounts on pages 27 to 61 which have been prepared in accordance with accounting principles generally accepted in Hong Kong, save as explained in accounting policy 4 on page 27.

RESPECTIVE RESPONSIBILITIES OF DIRECTORS AND AUDITORS

The Hong Kong Companies Ordinance requires the Directors to prepare accounts which give a true and fair view. In preparing accounts which give a true and fair view it is fundamental that appropriate accounting policies are selected and applied consistently, that judgements and estimates are made which are prudent and reasonable and that the reasons for any significant departure from applicable accounting standards are stated.

It is our responsibility to form an independent opinion, based on our audit, on those accounts and to report our opinion to you.

BASIS OF OPINION

We conducted our audit in accordance with Statements of Auditing Standards issued by the Hong Kong Society of Accountants. An audit includes examination, on a test basis, of evidence relevant to the amounts and disclosures in the accounts. It also includes an assessment of the significant estimates and judgements made by the Directors in the preparation of the accounts, and of whether the accounting policies are appropriate to the Company's and the Group's circumstances, consistently applied and adequately disclosed.

We planned and performed our audit so as to obtain all the information and explanations which we considered necessary in order to provide us with sufficient evidence to give reasonable assurance as to whether the accounts are free from material misstatement. In forming our opinion we also evaluated the overall adequacy of the presentation of information in the accounts. We believe that our audit provides a reasonable basis for our opinion.

OPINION

In our opinion the accounts give a true and fair view of the state of affairs of the Company and of the Group as at 31st December 2001 and of the Group's profit and cash flows for the year then ended and have been properly prepared in accordance with the Hong Kong Companies Ordinance.

KPMG

Certified Public Accountants Hong Kong, 6th March 2002

1. BASIS OF ACCOUNTING

The accounts have been prepared in accordance with Statements of Standard Accounting Practice ("HK SSAPs") and Interpretations issued by the Hong Kong Society of Accountants ("HKSA") with the exception of the recognition of certain exchange differences as explained in accounting policy 4 below.

2. BASIS OF CONSOLIDATION

The consolidated accounts of the Group incorporate the accounts of the Company and its subsidiary companies made up to 31st December together with the Group's share of the results and net assets of its associated companies.

The results of subsidiary companies are included in the consolidated profit and loss account and the share attributable to minority interests is deducted from consolidated profit after taxation. Where interests have been bought or sold during the year only those results relating to the period of ownership are included in the accounts.

Goodwill arising on consolidation represents the excess of the cost of subsidiary and associated companies over the fair value of the Group's share of the net assets at the date of acquisition. The Group recognises goodwill arising on consolidation as an intangible asset and amortises it on a straight line basis over its estimated useful economic life not exceeding a period of 20 years.

The carrying amount of goodwill is reviewed annually and is written down if any impairment arises. On disposal of a subsidiary or associated company, the unamortised goodwill is included in the calculation of any gain or loss.

Minority interests in the consolidated balance sheet comprise the outside shareholders' proportion of the net assets of subsidiary companies.

In the Company's balance sheet investments in subsidiary companies are stated at cost less any impairment loss recognised. The results of subsidiary companies are accounted for by the Company on the basis of dividends received and receivable.

3. ASSOCIATED COMPANIES

Associated companies are those companies, not being subsidiary companies, in which the Group holds a substantial long-term interest in the equity share capital and over which the Group is in a position to exercise significant management influence.

The consolidated profit and loss account includes the Group's share of results of associated companies as reported in their accounts made up to 31st December. In the consolidated balance sheet investments in associated companies represent the Group's share of net assets.

In the Company's balance sheet investments in associated companies are stated at cost less any impairment loss recognised and loans to those companies.

4. FOREIGN CURRENCIES

Foreign currency transactions entered into during the year are translated into Hong Kong dollars at the market rates ruling at the relevant transaction dates whilst the following items are translated at the rates ruling at the balance sheet date:

- (i) foreign currency denominated monetary assets and liabilities (including currency derivatives).
- (ii) the balance sheets of foreign subsidiary and associated companies.

4. FOREIGN CURRENCIES (CONTINUED)

Exchange differences arising on the translation of foreign currencies into Hong Kong dollars are reflected in the profit and loss account except that:

(i) to reduce exposure to exchange rate fluctuations on future operating cash flows the Group arranges borrowings and leasing obligations in foreign currencies such that repayment can be met by anticipated operating cash flows. In addition the Group takes out currency derivatives to hedge anticipated cash flows. Any unrealised exchange differences on these borrowings, leasing obligations, currency derivatives and on related security deposits are recognised directly in equity via the statement of recognised gains and losses. These exchange differences are included in the profit and loss account as an adjustment to revenue in the same period or periods during which the hedged transaction affects the net profit and loss.

Although this complies with International Accounting Standards it does not comply with HK SSAP 11 which requires that all such exchange differences are charged to the profit and loss account immediately. The effect of this departure from HK SSAP 11 is set out in note 22 to the accounts.

(ii) unrealised differences on net investments in foreign subsidiary and associated companies (including intra-Group balances of an equity nature) and related long-term liabilities are taken directly to reserves.

The treatment of exchange differences on foreign currency operating cash flow hedges is supported by that element of International Accounting Standards which deals with accounting for hedge transactions. In the opinion of the Directors this treatment fairly reflects the effects of the Group's foreign currency cash flow hedge arrangements. The matching of foreign currency cash flows is a key risk management tool for the Group's airline operations. The appropriateness of continuing this treatment is assessed regularly, taking into consideration the latest operating cash flow projections of each currency. The Directors consider that the immediate recognition of all such exchange fluctuations in the profit and loss account could materially distort year-on-year results and conclude that the adopted treatment gives a true and fair view of the financial position, financial performance and cash flow of the Group.

5. FIXED ASSETS AND DEPRECIATION

Fixed assets are stated at cost less accumulated depreciation and impairment.

Depreciation of fixed assets is calculated on a straight line basis to write down cost over anticipated useful lives to estimated residual values as follows:

Aircraft and related equipment over 20 years to residual value of between 0% to 10% of cost.

Other equipment over 3 to 7 years to nil residual value.

Leasehold land and buildings over the period of the lease to nil residual value.

Major modifications to aircraft and reconfiguration costs are capitalised as part of aircraft cost and are depreciated over periods of up to 10 years.

The Group's depreciation policy and the carrying amount of fixed assets are reviewed annually taking into consideration factors such as changes in fleet composition, current and forecast market prices and technical factors which affect the life expectancy of the assets. Any impairment in value is recognised by writing down the carrying amount to estimated recoverable amount which is the higher of the value in use (the present value of future cash flows) and the net selling price.

6. LEASED ASSETS

Fixed assets held under lease agreements that give rights equivalent to ownership are treated as if they had been purchased outright at fair market value and the corresponding liabilities to the lessor, net of interest charges, are included as obligations under finance leases.

Amounts payable in respect of finance leases are apportioned between interest charges and reductions of obligations based on the interest rates implicit in the leases.

Operating lease payments and income are charged and credited respectively to the profit and loss account on a straight line basis over the life of the related lease.

7. DEFEASANCE OF LONG-TERM LIABILITIES

Where long-term liabilities have been defeased by the placement of security deposits, those liabilities and deposits (and income and charge arising therefrom) are netted off, in order to reflect the overall commercial effect of the arrangements. Such netting off has been effected where a right is held to insist on net settlement of the liability and deposit including in all situations of default and where that right is assured beyond doubt.

8. INTANGIBLE ASSETS

Intangible assets comprise goodwill and expenditure on computer system development. The accounting policy for goodwill is outlined in accounting policy 2 on page 27.

Expenditure on computer system development which gives rise to economic benefits is capitalised as part of intangible assets and is amortised on a straight line basis over its useful life not exceeding a period of 4 years.

9. INVESTMENTS

Long-term investments are stated at fair value and any change in fair value is recognised in the investment revaluation reserve. On disposal or if there is evidence that the investment is impaired, the cumulative gain or loss on the investment is transferred from the investment revaluation reserve to the profit and loss account.

10. STOCK

Stock held for consumption is valued at weighted average cost less any applicable allowance for obsolescence. Stock held for disposal is stated at the lower of cost and net realisable value. Net realisable value represents estimated resale price.

11. FUNDS WITH INVESTMENT MANAGERS AND OTHER LIQUID INVESTMENTS

Funds with investment managers and other liquid investments are valued on a mark to market basis and any gain or loss arising from the revaluation is taken to the profit and loss account.

Cash deposits and notes placed in respect of certain leasing and financing arrangements are stated at cost while other investments purchased to meet future leasing obligation repayments are stated at amortised cost.

12. FUEL PRICE DERIVATIVES

The Group uses fuel derivatives to reduce its exposure to fluctuating fuel costs. Gains and losses on these instruments are recognised upon contract expiry as a component of fuel expense during the period the related fuel is used.

13. DEFERRED TAXATION

Provision is made for deferred taxation using the liability method for all timing differences.

In addition, where initial cash benefits have been received in respect of certain lease arrangements, provision is made for the future obligation to make taxation payments on behalf of the lessors.

14. MAINTENANCE AND OVERHAUL COSTS

Replacement spares and labour costs for maintenance and overhaul of aircraft are charged to the profit and loss account on consumption and as incurred respectively.

15. REVENUE RECOGNITION

Passenger and cargo ticket sales are recognised as revenue when the transportation service is provided. The value of unflown passenger and cargo sales is recorded as unearned transportation revenue. Income from catering and other services is recognised when the services are rendered.

16. RETIREMENT BENEFITS

Arrangements for staff retirement benefits vary from country to country and are made in accordance with local regulations and customs. The significant plans are defined benefit retirement plans and are valued every year using a prospective actuarial valuation method. The Group profit and loss account is charged each year with actuarially determined contributions based on such valuation.

17. FREQUENT-FLYER PROGRAMME

The Group operates a frequent-flyer programme called Asia Miles through a wholly-owned subsidiary company. The incremental cost of providing travel in exchange for redemption of miles earned by members is accrued in the accounts as an operating cost and a future liability after allowing for miles which are not expected to be redeemed. As members redeem awards the incremental liability is reduced to reflect the release of the outstanding obligations.

18. RELATED PARTIES

For the purposes of these accounts parties are considered to be related to the Group if the Group has the ability, directly or indirectly, to control the party or exercise significant influence over the party in making financial and operating decisions, or vice versa, or where the Group and the party are subject to common control or common significant influence. Related parties may be individuals or entities.

CONSOLIDATED PROFIT AND LOSS ACCOUNT

for the year ended 31st December 2001

	Note	2001 HK\$M	2000 HK\$M	2001 US\$M	2000 US\$M
Turnover					
Passenger services		20,580	22,878	2,638	2,933
Cargo services		8,343	10,136	1,070	1,299
Catering and other services		1,513	1,509	194	194
Total turnover	2	30,436	34,523	3,902	4,426
Expenses					
Staff		(7,629)	(7,482)	(978)	(959)
Route		(6,698)	(6,756)	(858)	(866)
Fuel		(5,313)	(5,770)	(681)	(740)
Aircraft maintenance		(3,234)	(2,920)	(415)	(375)
Depreciation and operating leases		(4,968)	(4,244)	(637)	(544)
Commissions		(539)	(719)	(69)	(92)
Others		(1,223)	(1,343)	(157)	(172)
Operating expenses		(29,604)	(29,234)	(3,795)	(3,748)
Operating profit	3	832	5,289	107	678
Finance charges		(2,668)	(2,731)	(342)	(350)
Finance income		2,097	2,364	269	303
Net finance charges	4	(571)	(367)	(73)	(47)
Profit on sale of investments	5	452	-	58	-
Share of profits of associated companies	14	188	279	24	36
Profit before taxation		901	5,201	116	667
Taxation	6	(202)	(110)	(26)	(14)
Profit after taxation		699	5,091	90	653
Minority interests		(42)	(86)	(6)	(11)
Profit attributable to shareholders	7	657	5,005	84	642
Dividends	8	(1,915)	(1,585)	(246)	(203)
Retained (loss)/profit for the year	9	(1,258)	3,420	(162)	439
Basic earnings per share	10	19.7¢	148.4¢	2.5¢	19.0¢
Diluted earnings per share	10	19.6¢	147.0¢	2.5¢	18.8¢

The US\$ figures are for information only and are translated at HK\$7.8.

CONSOLIDATED BALANCE SHEET

at 31st December 2001

	Note	2001 HK\$M	2000 HK\$M	2001 US\$M	2000 US\$M
ASSETS AND LIABILITIES					
Non-current assets and liabilities					
Fixed assets	11	51,660	48,548	6,623	6,224
Intangible assets	12	454	411	58	53
Investments in associated companies	14	1,590	1,532	204	196
Other long-term receivables and investments	15	1,575	2,224	202	285
		55,279	52,715	7,087	6,758
Long-term liabilities		(39,208)	(36,863)	(5,027)	(4,726)
Related pledged security deposits		17,194	17,808	2,205	2,283
Net long-term liabilities	16	(22,014)	(19,055)	(2,822)	(2,443)
Deferred taxation	17	(7,836)	(7,146)	(1,005)	(916)
		(29,850)	(26,201)	(3,827)	(3,359)
Net non-current assets		25,429	26,514	3,260	3,399
Current assets and liabilities					
Stock		587	647	75	83
Trade and other receivables	18	4,778	5,006	613	642
Liquid funds	19	9,764	11,040	1,252	1,415
		15,129	16,693	1,940	2,140
Current portion of long-term liabilities		(3,241)	(2,918)	(416)	(374)
Related pledged security deposits		1,231	1,135	158	146
Net current portion of long-term liabilities	16	(2,010)	(1,783)	(258)	(228)
Trade and other payables	20	(4,556)	(5,619)	(584)	(720)
Unearned transportation revenue		(1,965)	(2,254)	(252)	(289)
Taxation		(626)	(620)	(80)	(80)
		(9,157)	(10,276)	(1,174)	(1,317)
Net current assets		5,972	6,417	766	823
Total assets less current and non-current liabilities		31,401	32,931	4,026	4,222
Minority interests		(93)	(99)	(12)	(13)
Net assets		31,308	32,832	4,014	4,209
CAPITAL AND RESERVES					
Share capital	21	666	670	85	86
Reserves	22	30,642	32,162	3,929	4,123
Shareholders' funds		31,308	32,832	4,014	4,209

The US\$ figures are for information only and are translated at HK\$7.8.

James Hughes-Hallett

Henry Fan
Director

Director

Hong Kong, 6th March 2002

The notes on pages 36 to 61 form part of these accounts.

COMPANY BALANCE SHEET

at 31st December 2001

	Note	2001 HK\$M	2000 HK\$M	2001 US\$M	2000 US\$M
ASSETS AND LIABILITIES					
Non-current assets and liabilities					
Fixed assets	11	44,635	38,873	5,722	4,984
Intangible assets	12	293	229	38	29
Investments in subsidiary companies	13	13,963	21,377	1,790	2,741
Investments in associated companies	14	76	76	10	10
Other long-term receivables and investments	15	1,361	1,956	174	251
		60,328	62,511	7,734	8,015
Long-term liabilities		(36,261)	(32,862)	(4,649)	(4,213)
Related pledged security deposits		8,260	6,578	1,059	843
Net long-term liabilities	16	(28,001)	(26,284)	(3,590)	(3,370)
Deferred taxation	17	(7,707)	(7,026)	(988)	(901)
		(35,708)	(33,310)	(4,578)	(4,271)
Net non-current assets		24,620	29,201	3,156	3,744
Current assets and liabilities					
Stock		575	635	74	81
Trade and other receivables	18	4,302	4,303	552	552
Liquid funds	19	2,852	1,364	366	175
		7,729	6,302	992	808
Current portion of long-term liabilities		(2,907)	(2,751)	(373)	(353)
Related pledged security deposits		218	76	28	10
Net current portion of long-term liabilities	16	(2,689)	(2,675)	(345)	(343)
Trade and other payables	20	(5,538)	(6,152)	(710)	(789)
Unearned transportation revenue		(1,965)	(2,254)	(252)	(289)
Taxation		(599)	(584)	(77)	(75)
		(10,791)	(11,665)	(1,384)	(1,496)
Net current liabilities		(3,062)	(5,363)	(392)	(688)
Net assets		21,558	23,838	2,764	3,056
CAPITAL AND RESERVES					
Share capital	21	666	670	85	86
Reserves	22	20,892	23,168	2,679	2,970
Shareholders' funds		21,558	23,838	2,764	3,056

The US\$ figures are for information only and are translated at HK\$7.8.

James Hughes-Hallett

Henry Fan

Director

Director

Hong Kong, 6th March 2002

The notes on pages 36 to 61 form part of these accounts.

CONSOLIDATED CASH FLOW STATEMENT

for the year ended 31st December 2001

	Note	2001 HK\$M	2000 HK\$M	2001 US\$M	2000 US\$M
Net cash inflow from operating activities	23	4,613	8,284	591	1,062
Returns on investments and servicing of finance					
Interest received		139	192	18	24
Dividends received from associated companies		77	65	10	8
Net interest paid		(1,250)	(1,326)	(160)	(170)
Dividends paid – to shareholders	8	(1,915)	(1,585)	(246)	(203)
- to minority interests	24	(48)	(73)	(6)	(9)
Net cash outflow from returns on investments and servicing of finance		(2,997)	(2,727)	(384)	(350)
Tax paid		(348)	(282)	(45)	(36)
Investing activities		(5.10)	(/	(10)	(
Sales of fixed assets		105	353	13	45
Payments for fixed and intangible assets		(7,305)	(4,307)	(936)	(553)
Net decrease/(increase) in long-term receivables		()	, , ,	,,,,,,,,,,,,,,,,,,,,,,,,,,,,,,,,,,,,,,,	(,
and investments		48	(32)	6	(4)
Receipts from disposal of an associated company		-	22	_	3
Sales of funds with investment managers		2,105	1,105	270	142
Sales/(purchase) of other liquid investments		934	(366)	120	(47)
Net decrease/(increase) in short-term deposits maturing beyond three months		81	(3)	10	_
Repayment of loans from associated companies		4	6	1	1
Net cash outflow from investing activities		(4,028)	(3,222)	(516)	(413)
Net cash (outflow)/inflow before financing		(2,760)	2,053	(354)	263
Financing					
New financing	24	7,970	1,569	1,021	201
Purchases of bonds and security deposits placed	24	(2,640)	(2,068)	(338)	(265)
Loan and finance lease repayments	24	(1,897)	(2,138)	(243)	(274)
Net cash benefit from financing arrangements		1,008	504	129	65
Shares repurchased and issued		(259)	(458)	(33)	(59)
Net cash inflow/(outflow) from financing		4,182	(2,591)	536	(332)
Increase/(decrease) in cash and cash equivalents		1,422	(538)	182	(69)
Cash and cash equivalents at 1st January		1,187	1,786	152	229
Effect of exchange differences		(8)	(61)	(1)	(8)
Cash and cash equivalents at 31st December	25	2,601	1,187	333	152

The US\$ figures are for information only and are translated at HK\$7.8.

The notes on pages 36 to 61 form part of these accounts.

CONSOLIDATED STATEMENT OF RECOGNISED GAINS AND LOSSES

for the year ended 31st December 2001

	2001 НК\$М	2000 HK\$M
Exchange differences on cash flow hedges		
- recognised during the year	1,231	1,648
- transferred to the profit and loss account	(547)	82
Revaluation (deficit)/surplus recognised during the year	(226)	11
Revaluation surplus transferred to the profit and loss account	(452)	_
Exchange differences on foreign investments	(13)	_
Net (losses)/gains not recognised in the profit and loss account	(7)	1,741
Profit attributable to shareholders	657	5,005
Total recognised gains	650	6,746

RECONCILIATION OF MOVEMENTS IN CONSOLIDATED SHAREHOLDERS' FUNDS

for the year ended 31st December 2001

	2001 HK\$M	2000 HK\$M
Shareholders' funds at 1st January – as previously reported		27,215
Prior period adjustment for dividend		914
Shareholders' funds at 1st January (2000: restated)	32,832	28,129
Total disclosed in statement of recognised gains and losses	650	6,746
Transactions with shareholders		
- Dividends paid (note 8)	(1,915)	(1,585)
- Payment for purchase of Company's shares	(260)	(461)
- Premium received from share options exercised	1	3
Shareholders' funds at 31st December	31,308	32,832

The notes on pages 36 to 61 form part of these accounts.

NOTES TO THE ACCOUNTS

1. NATURE OF OPERATIONS AND PRINCIPAL ACTIVITIES

The Cathay Pacific Group ("the Group") is predominantly managed and controlled in Hong Kong. As well as operating scheduled airline services, the Group is engaged in other related areas including airline catering, aircraft handling and engineering. The airline operations are principally to and from Hong Kong, which is where most of the Group's other activities are also carried out.

2. TURNOVER

Turnover comprises revenue from transportation services, airline catering and other services provided to third parties.

(a) Primary reporting by geographical segment

Turnover by origin of sale:

	2001 НК\$М	2000 HK\$M
North Asia		
– Hong Kong and Mainland China	10,956	12,676
– Japan, Korea and Taiwan	6,885	8,030
South East Asia and Middle East	3,710	3,938
Europe	3,685	3,991
Pacific and South Africa	5,200	5,888
	30,436	34,523

South East Asia and Middle East includes Singapore, Indonesia, Malaysia, Thailand, Indian sub-continent and Middle East. Europe includes Continental Europe, United Kingdom, Scandinavia, Russia, Baltic and Turkey. Pacific and South Africa includes U.S.A., Canada, Latin America, Australia, New Zealand, Fiji, Southern Africa and Mauritius.

Analysis of turnover and profit by geographical segment:

The analysis of turnover by origin of sale is derived by allocating revenue to the area in which the sale was made. Management considers that it is not meaningful to allocate cost on this basis and accordingly segment results are not disclosed.

Analysis of net assets by geographical segment:

The major revenue-earning asset of the Group is the aircraft fleet which is registered in Hong Kong and is employed across its worldwide route network. Management considers that there is no suitable basis for allocating such assets and related liabilities to geographical segments. Accordingly, segment assets, segment liabilities and other segment information is not disclosed.

NOTES TO THE ACCOUNTS - PROFIT AND LOSS ACCOUNT

2. TURNOVER (CONTINUED)

(b) Secondary reporting by business segment

	2001 HK\$M	2000 HK\$M
Revenue – external sales		
- Passenger services	20,580	22,878
– Cargo services	8,343	10,136
	28,923	33,014
Unallocated revenue		
– Catering and other services	1,513	1,509
	30,436	34,523

The Cathay Pacific Group is engaged in 2 main business segments: in passenger business through Cathay Pacific Airways Limited and in freight traffic ("Cargo") through Cathay Pacific Airways Limited and AHK Air Hong Kong Limited. Cathay Pacific catering services and other airline supporting services which supplement the Group's operating business are included in unallocated revenue.

Analysis of net assets by business segment:

The major revenue-earning asset of the Group is the aircraft fleet which is jointly used by the passenger services and cargo services segments. Management considers it is not appropriate to allocate such assets between the 2 segments as there is no suitable basis for so doing. Accordingly, analysis of net assets by business segment is not disclosed.

3. OPERATING PROFIT

Operating profit has been arrived at after charging/(crediting):

	2001 HK\$M	2000 HK\$M
Depreciation of fixed assets		
- Leased	2,417	2,014
- Owned	1,467	1,424
Amortisation of intangible assets	111	93
Operating lease rentals		
– Land and buildings	339	357
– Aircraft and related equipment	753	616
- Others	41	37
Operating lease income		
– Aircraft and related equipment	(160)	(297)
Cost of stock expensed	1,281	1,284
Exchange differences	(100)	166
Auditors' remuneration	6	6
Income from unlisted investments	(64)	(42)

NOTES TO THE ACCOUNTS - PROFIT AND LOSS ACCOUNT

4. NET FINANCE CHARGES

	2001 HK\$M	2000 HK\$M
Net interest charges		
- Obligations under finance leases	2,471	2,253
- Interest income on related security deposits, notes and bonds	(1,410)	(1,230)
	1,061	1,023
- Bank loans and overdrafts	167	445
 Interest income on related security deposits 	(10)	(261)
	157	184
- Other loans and bonds wholly repayable within 5 years	4	7
- Other loans not wholly repayable within 5 years	26	26
	1,248	1,240
Income from liquid funds		
- Funds with investment managers	(393)	(494)
– Bank deposits and investments	(284)	(379)
	(677)	(873)
	571	367

Finance income and charges relating to defeasance arrangements have been netted off in the above figures.

5. PROFIT ON SALE OF INVESTMENTS

During the year, the Group's indirect interest in Equant N.V. was disposed of in exchange for an indirect interest in France Telecom S.A. and the mark to market gain previously recognised in equity has, in accordance with HK SSAP 24, been transferred to the profit and loss account.

6. TAXATION

The taxation charge comprises:

	2001 НК\$М	2000 HK\$M
The Company and its subsidiary companies		
– Hong Kong profits tax	38	32
- Overseas taxation	133	167
– Deferred taxation	45	(9)
 Over provision for prior years 	(49)	(114)
	167	76
Associated companies		
– Hong Kong profits tax	22	20
– Overseas taxation	13	14
	202	110

NOTES TO THE ACCOUNTS - PROFIT AND LOSS ACCOUNT

6. TAXATION (CONTINUED)

Hong Kong profits tax is calculated at 16% (2000: 16%) on the estimated assessable profits for the year. Overseas taxation is calculated at rates of tax applicable in countries in which the Group is assessable for tax. Tax provisions are reviewed regularly to take into account changes in legislation, practice and status of negotiations.

7. PROFIT ATTRIBUTABLE TO SHAREHOLDERS

Of the profit attributable to the shareholders, a loss of HK\$268 million (2000 profit: HK\$3,804 million) has been dealt with in the accounts of the Company.

8. DIVIDENDS

	2001 HK\$M	2000 HK\$M
2000 final dividend of HK¢45 per share (1999 final dividend: HK¢27 per share)	1,508	914
2001 interim dividend of HK¢12.5 per share (2000 interim dividend: HK¢20 per share)	416	674
Dividends for purchased shares written back	(9)	(3)
	1,915	1,585

2000 final dividend of HK¢45 per share was proposed on 7th March 2001 and paid on 1st June 2001.

2001 interim dividend of HK¢12.5 per share was proposed on 8th August 2001 and paid on 3rd October 2001.

On 6th March 2002, the Board of Directors proposed a final dividend of HK¢5 per share for the year ended 31st December 2001.

9. RETAINED (LOSS)/PROFIT FOR THE YEAR

	2001 HK\$M	2000 HK\$M
(Loss)/profit for the year retained by		
- The Company	(2,183)	2,219
- Subsidiary companies	849	1,021
– Associated companies	76	180
	(1,258)	3,420

10. EARNINGS PER SHARE

Basic earnings per share and diluted earnings per share are calculated by dividing the profit attributable to shareholders of HK\$657 million (2000: HK\$5,005 million) by the daily weighted average number of shares in issue throughout the year of 3,331 million (2000: 3,372 million) shares and 3,349 million (2000: 3,404 million) shares respectively with the latter adjusted for the effects of the share options.

	2001 Million	2000 Million
Weighted average number of ordinary shares used in calculating basic earnings per share	3,331	3,372
Deemed issue of ordinary shares for no consideration	18	32
Weighted average number of ordinary shares used in calculating diluted earnings per share	3,349	3,404

11. FIXED ASSETS

	Aircraft and related equipment		Other equipment		Properties		
	Owned HK\$M	Leased HK\$M	Owned HK\$M	Leased HK\$M	HK\$M	Total HK\$M	
Group	пкфімі	ПКФІИ	ПКЭМ	ΠΚΦΙΝΙ	ПКФІИ	ΠΙΚΦΙΝΙ	
Cost							
At 1st January 2001	15,523	43,133	2,584	551	6,329	68,120	
Exchange differences	-	_	(2)	_	(1)	(3)	
Additions	2,471	4,399	136	_	142	7,148	
Disposals	(718)	_	(67)	_	_	(785)	
Transfers	(35)	35	4	(4)	_	_	
At 31st December 2001	17,241	47,567	2,655	547	6,470	74,480	
Accumulated depreciation							
At 1st January 2001	6,026	11,314	1,447	166	619	19,572	
Exchange differences	_	_	(1)	_	_	(1)	
Charge for the year	1,007	2,393	216	24	244	3,884	
Disposals	(572)	_	(63)	-	_	(635)	
Transfers	1,697	(1,697)	3	(3)	-	-	
At 31st December 2001	8,158	12,010	1,602	187	863	22,820	
Net book value							
At 31st December 2001	9,083	35,557	1,053	360	5,607	51,660	
At 1st January 2001	9,497	31,819	1,137	385	5,710	48,548	
Company							
Cost							
At 1st January 2001	8,342	45,069	1,163	547	540	55,661	
Additions	2,857	6,254	98	_	112	9,321	
Disposals	(476)	_	(54)	_	_	(530)	
Transfers	1,858	(1,858)	-	-	-	-	
At 31st December 2001	12,581	49,465	1,207	547	652	64,452	
Accumulated depreciation							
At 1st January 2001	3,646	11,791	995	163	193	16,788	
Charge for the year	771	2,484	72	24	64	3,415	
Disposals	(332)	-	(54)	-	_	(386)	
Transfers	1,727	(1,727)	-	-	-	_	
At 31st December 2001	5,812	12,548	1,013	187	257	19,817	
Net book value							
At 31st December 2001	6,769	36,917	194	360	395	44,635	
At 1st January 2001	4,696	33,278	168	384	347	38,873	

11. FIXED ASSETS (CONTINUED)

(a) Finance leased assets

Certain aircraft are subject to leases with purchase options to be exercised by the Group at the end of the respective leases. The remaining lease terms range from 1 to 16 years. Some of the rent payments are on a floating basis which are generally linked to market rates of interest. All leases permit subleasing rights subject to appropriate consent from lessors. Early repayment penalties would be payable on some of the leases should they be terminated prior to their specified expiry dates.

(b) Leased out assets

As at 31st December 2001, 5 B747-300s (2000: 5 B747-300s and 2 B747-200s) and related equipment were leased to a third-party lessee on operating leases with lease terms of 5 years. These have been included under aircraft and related equipment as follows:

	2001 HK\$M	2000 HK\$M
Cost	,798	3,327
Accumulated depreciation and impairment		
At 1st January 2	,412	2,560
Charge for the year	109	304
At 31st December 2	,521	2,864
Net book value	277	463

The future minimum lease payments receivable under these operating leases for each of the following periods are as follows:

	2001 HK\$M	2000 HK\$M
Within 1 year	113	98
After 1 year but within 5 years	282	15
	395	113

(c) Operating leased assets

Certain aircraft, properties and other equipment are under operating leases.

Under the operating lease arrangements for aircraft, the lease rentals are fixed and subleasing is not allowed. At 31st December 2001, the 2 B747-400s (2000: 2) and 4 A340-300s (2000: 3) all with purchase options, delivered and held under operating leases were not capitalised. The estimated capitalised value of these leases being the present value of the aggregate future lease payments is HK\$1,222 million (2000: HK\$563 million).

Operating leases for properties and other equipment are normally set with fixed rental payments with options to renew the leases upon expiry at new terms.

11. FIXED ASSETS (CONTINUED)

The future minimum lease payments payable under operating leases committed as at 31st December 2001 for each of the following periods are as follows:

	2001		2000	
	HK\$M	HK\$M	HK\$M	HK\$M
Aircraft and related equipment				
– within 1 year	440		551	
– after 1 year but within 5 years	1,937		2,080	
– after 5 years	206	2,583	473	3,104
Properties and other equipment				
– within 1 year	359		280	
– after 1 year but within 5 years	537		393	
– after 5 years	242	1,138	266	939
		3,721		4,043

- (d) Advance payments are made to manufacturers for aircraft and related equipment to be delivered in future years. Advance payments included in owned aircraft and related equipment amount to HK\$2 million (2000: HK\$2,295 million) for the Group and HK\$2 million (2000: HK\$15 million) for the Company. No depreciation is provided on these advance payments.
- (e) Due to an impairment in value a charge of HK\$160 million against B747-200 freighters has been recognised in the year.
- (f) Security, including charges over the assets concerned and relevant insurance policies, is provided to the leasing companies or other parties that provide the underlying finance.
- (g) Properties held at 31st December 2001 include land held under medium-term leases in Hong Kong with a net book value of HK\$1,658 million (2000: HK\$1,695 million).

12. INTANGIBLE ASSETS

		Group		Company
	Goodwill HK\$M	Computer systems HK\$M	Total HK\$M	Computer systems HK\$M
Cost				
At 1st January 2001	312	406	718	381
Additions	-	157	157	156
Disposals	-	(4)	(4)	-
At 31st December 2001	312	559	871	537
Accumulated amortisation				
At 1st January 2001	139	168	307	152
Charge for the year	14	97	111	92
Disposals	-	(1)	(1)	-
At 31st December 2001	153	264	417	244
Net book value				
At 31st December 2001	159	295	454	293
At 1st January 2001	173	238	411	229

13. SUBSIDIARY COMPANIES

	Cor	npany
	2001 HK\$M	2000 HK\$M
Unlisted shares at cost	214	214
Net amounts due (to)/from subsidiary companies		
- Loan accounts	(14,945)	(10,659)
- Current accounts	4,201	5,586
Other investments	24,493	26,236
	13,963	21,377

Principal subsidiary companies are listed on page 60.

14. ASSOCIATED COMPANIES

	G	roup	Comp	any
	2001 HK\$M	2000 HK\$M	2001 HK\$M	2000 HK\$M
Hong Kong listed shares at cost				
(Market value: HK\$548 million, 2000: HK\$630 million)	_	_	52	52
Unlisted shares at cost	_	_	39	39
Share of net assets				
– listed in Hong Kong	755	676	-	_
– unlisted	723	740	-	_
	1,478	1,416	91	91
Less: Provision	-	_	(17)	(17)
Loans to associated companies	112	116	2	2
	1,590	1,532	76	76
Share of profits of associated companies				
- listed	95	106	-	_
– unlisted	93	173	-	_
	188	279	-	_
Dividends received and receivable by the				
Company and its subsidiary companies from associated companies	77	65	31	50
		00	31	50

Principal associated companies are listed on page 61.

15. OTHER LONG-TERM RECEIVABLES AND INVESTMENTS

	Group		Company	
	2001 HK\$M	2000 HK\$M	2001 HK\$M	2000 HK\$M
Staff housing loans and other receivables	647	765	564	650
Investments at fair value				
- listed in Hong Kong	128	71	_	_
- listed outside Hong Kong	171	469	168	466
– unlisted	629	919	629	840
	1,575	2,224	1,361	1,956

An impairment loss of HK\$90 million for certain unlisted investments has been recognised under other expenses in the year.

16. LONG-TERM LIABILITIES

	2001			2000		
	Note	Current HK\$M	Non-current HK\$M	Current HK\$M	Non-current HK\$M	
Group						
Long-term loans, bonds and other liabilities	(a)	628	3,268	553	2,657	
Obligations under finance leases	(b)	1,382	18,746	1,230	16,398	
		2,010	22,014	1,783	19,055	
Company						
Long-term loans, bonds and other liabilities	(a)	185	2,580	431	3,400	
Obligations under finance leases	(b)	2,504	25,421	2,244	22,884	
		2,689	28,001	2,675	26,284	

16. LONG-TERM LIABILITIES (CONTINUED)

(a) Long-term loans, bonds and other liabilities

	Group		Company	
	2001 HK\$M	2000 HK\$M	2001 HK\$M	2000 HK\$M
Bank loans				
- secured	3,369	4,148	1,796	3,182
- unsecured	574	198	574	198
Other loans				
- secured	440	514	395	451
- unsecured	49	50	_	-
Bonds				
- unsecured	-	93	-	_
	4,432	5,003	2,765	3,831
Security deposits	(536)	(1,793)	_	_
Amount due within 1 year included under current liabilities	(628)	(553)	(185)	(431)
	3,268	2,657	2,580	3,400
Repayable as follows:				
Bank loans				
– within 1 year	573	541	149	395
– after 1 year but within 2 years	854	966	302	806
– after 2 years but within 5 years	2,516	1,672	1,919	1,150
– after 5 years	-	1,167	-	1,029
	3,943	4,346	2,370	3,380
Other loans				
– within 1 year	55	55	36	36
- after 1 year but within 2 years	39	57	39	39
– after 2 years but within 5 years	162	158	136	133
– after 5 years	233	294	184	243
	489	564	395	451
Bonds				
– within 1 year	_	93	_	_
	4,432	5,003	2,765	3,831
Security deposits	(536)	(1,793)	_	_
Amount due within 1 year included under current liabilities	(628)	(553)	(185)	(431)
	3,268	2,657	2,580	3,400

16. LONG-TERM LIABILITIES (CONTINUED)

Borrowings other than bank loans are repayable on various dates up to 2010 at interest rates between 3.8% and 7.0% per annum.

Long-term loans and other liabilities of the Group and the Company not wholly repayable within 5 years amounted to HK\$444 million and HK\$395 million respectively (2000: HK\$2,259 million and HK\$2,596 million).

As at 31st December 2001, the Group and the Company had long-term liabilities which were defeased by funds and other investments totalling HK\$31,588 million (2000: HK\$26,423 million). Accordingly, these liabilities and the related funds, as well as related expenditure and income, have been netted off in the accounts.

(b) Obligations under finance leases

The Group has commitments under finance lease agreements in respect of aircraft and related equipment expiring during the years 2002 to 2017. The future payments under these finance leases are as follows:

	Group		Со	mpany
	2001 HK\$M	2000 HK\$M	2001 HK\$M	2000 HK\$M
Within 1 year	4,269	3,910	4,390	4,023
After 1 year but within 2 years	6,239	4,271	6,192	4,383
After 2 years but within 5 years	19,189	18,846	18,912	18,502
After 5 years	22,324	21,641	22,056	15,732
Total future payments	52,021	48,668	51,550	42,640
Interest charges relating to future periods	(14,004)	(13,890)	(15,147)	(10,858)
Present value of future payments	38,017	34,778	36,403	31,782
Security deposits, notes and zero coupon bonds	(17,889)	(17,150)	(8,478)	(6,654)
Amounts due within 1 year included under current liabilities	(1,382)	(1,230)	(2,504)	(2,244)
	18,746	16,398	25,421	22,884

The present value of future payments is repayable as follows:

	(Group		mpany
	2001 HK\$M	2000 HK\$M	2001 HK\$M	2000 HK\$M
Within 1 year	2,613	2,229	2,722	2,320
After 1 year but within 2 years	4,459	2,501	4,449	2,694
After 2 years but within 5 years	15,163	14,112	15,219	14,196
After 5 years	15,782	15,936	14,013	12,572
	38,017	34,778	36,403	31,782

As at 31st December 2001, the Group and the Company had obligations under finance leases which were defeased by funds and other investments amounting to HK\$5,804 million and HK\$1,561 million respectively (2000: HK\$5,249 million and HK\$2,317 million). Accordingly, these liabilities and the related funds, as well as related expenditure and income, have been netted off in the accounts.

17. DEFERRED TAXATION

Movements on deferred taxation comprise:

	Group		Con	npany
	2001 HK\$M	2000 HK\$M	2001 HK\$M	2000 HK\$M
At 1st January	7,146	6,714	7,026	6,564
Movements for the year				
- transfer from profit and loss account				
tax provision	45	(9)	36	(42)
operating expenses	118	95	118	158
– initial cash benefit from lease arrangements	759	504	759	504
Amount due within 1 year included under				
current liabilities – taxation	(232)	(158)	(232)	(158)
At 31st December	7,836	7,146	7,707	7,026

The deferred taxation provision comprises:

	Group		Company	
	2001 HK\$M	2000 HK\$M	2001 HK\$M	2000 HK\$M
Timing differences arising from				
 different taxation and accounting treatments of fixed assets 	668	653	539	533
- certain lease arrangements	7,177	6,532	7,177	6,532
- other timing differences	(9)	(39)	(9)	(39)
	7,836	7,146	7,707	7,026

Provision has been made for all deferred taxation liabilities.

The provision in respect of certain lease arrangements equates to payments which are expected to be made during the years 2003 to 2012 (2000: 2002 to 2011) as follows:

	2001 HK\$M	2000 HK\$M
After 1 year but within 5 years	2,751	1,576
After 5 years but within 10 years	3,730	4,342
After 10 years	696	614
	7,177	6,532

18. TRADE AND OTHER RECEIVABLES

	G	Group		npany
	2001 HK\$M	2000 HK\$M	2001 HK\$M	2000 HK\$M
Trade debtors	2,518	2,840	2,120	2,388
Other receivables and prepayments	2,250	2,150	2,181	1,907
Due from associated companies	9	15	_	8
Due from other related companies	1	1	1	_
	4,778	5,006	4,302	4,303

Analysis of trade debtors by age:

		Group		Company	
	2001 HK\$M	2000 HK\$M	2001 HK\$M	2000 HK\$M	
Current	2,336	2,627	2,024	2,258	
1 to 3 months overdue	116	170	65	98	
More than 3 months overdue	66	43	31	32	
	2,518	2,840	2,120	2,388	

The Company normally grants a credit term of 30 days to customers or follows the local industry standard with the debt partially protected by bank guarantee or other monetary collateral.

19. LIQUID FUNDS

	Group		Con	npany
	2001 HK\$M	2000 HK\$M	2001 HK\$M	2000 HK\$M
Short-term deposits and bank balances	2,619	1,275	2,233	616
Short-term deposits maturing beyond 3 months when placed	46	127	46	91
Funds with investment managers				
 debt securities listed outside Hong Kong 	4,140	6,339	_	_
- bank deposits	667	180	_	_
Other liquid investments				
 debt securities listed outside Hong Kong 	115	661	_	_
– bank deposits	2,177	2,458	573	657
	9,764	11,040	2,852	1,364

Included in other liquid investments are short-term bank deposits of HK\$2,177 million (2000: HK\$2,082 million) and debt securities of HK\$115 million (2000: HK\$455 million) which are pledged to lessors as part of long-term financing arrangements. The arrangements provide that the Group must maintain these deposits and debt securities at specified levels for the duration of the financing.

20. TRADE AND OTHER PAYABLES

	G	Group		npany
	2001 HK\$M	2000 HK\$M	2001 HK\$M	2000 HK\$M
Trade creditors	1,617	2,087	1,376	1,650
Other payables	2,657	3,151	3,905	4,143
Due to associated companies	145	72	136	66
Due to other related companies	119	221	107	205
Bank overdrafts – unsecured	18	88	14	88
	4,556	5,619	5,538	6,152

Analysis of trade creditors by age:

		Group		mpany
	2001 HK\$M	2000 HK\$M	2001 HK\$M	2000 HK\$M
Current	1,068	1,315	934	1,136
1 to 3 months overdue	397	493	350	420
More than 3 months overdue	152	279	92	94
	1,617	2,087	1,376	1,650

21. SHARE CAPITAL

	2001	2000		
	Number of shares	HK\$M	Number of shares	HK\$M
Authorised (HK\$0.20 each)	3,900,000,000	780	3,900,000,000	780
Issued and fully paid (HK\$0.20 each)				
At 1st January	3,350,621,848	670	3,384,199,848	676
Shares purchased and cancelled	(21,000,000)	(4)	(33,925,000)	(6)
Share options exercised	196,000	-	347,000	_
At 31st December	3,329,817,848	666	3,350,621,848	670

The Company adopted a share option scheme on 10th March 1999. Details of the scheme can be found in the Directors' Report.

22. RESERVES

			N	on-distributable			
	Retained profit HK\$M	Share premium HK\$M	Capital redemption reserve HK\$M	Investment revaluation reserve HK\$M	Other reserves HK\$M	Cash flow hedge reserve HK\$M	Total нк\$м
Group							
At 1st January 2000	18,186	7,158	11	973	26	185	26,539
Prior period adjustment for dividend	914	_	_	-	_	-	914
As restated	19,100	7,158	11	973	26	185	27,453
Retained profit for the year (restated)	3,420	_	_	-	_	_	3,420
Purchase of Company's shares							
– premium paid on purchase	(455)	-	-	-	-	-	(455)
 transfer between reserves 	(6)	_	6	_	_	_	_
Premium received from share options exercised	_	3	_	-	-	-	3
Exchange differences on cash flow hedges							
 recognised during the year 	-	-	-	-	-	1,648	1,648
- transferred to profit for the year	_	_	_	_	_	82	82
Revaluation surplus recognised during the year	_	_	_	11	_	_	11
At 31st December 2000	22,059	7,161	17	984	26	1,915	32,162
Company							
At 1st January 2000	14,520	7,158	11	1,009	_	30	22,728
Prior period adjustment for dividend	(3,396)	_	_	-	_	_	(3,396)
As restated	11,124	7,158	11	1,009	_	30	19,332
Retained profit for the year (restated)	2,219	_	_	_	_	_	2,219
Purchase of Company's shares							
– premium paid on purchase	(455)	_	_	_	_	-	(455)
- transfer between reserves	(6)	_	6	_	_	-	_
Premium received from share options exercised	_	3	_	_	_	_	3
Exchange differences on cash flow hedges							
 recognised during the year 	_	_	_	_	_	1,952	1,952
- transferred to profit for the year	_	_	_	_	_	111	111
Revaluation surplus recognised during the year	_	_	_	6	_	_	6
At 31st December 2000	12,882	7,161	17	1,015	_	2,093	23,168

22. RESERVES (CONTINUED)

		Non-distributable					
	Retained profit HK\$M	Share premium HK\$M	Capital redemption reserve HK\$M	Investment revaluation reserve HK\$M	Other reserves HK\$M	Cash flow hedge reserve HK\$M	Total HK\$M
Group	тифи	тисфии	тифи	TIIX	Tilloui	ТИСФИ	Пісфілі
At 1st January 2001	22,059	7,161	17	984	26	1,915	32,162
Retained loss for the year	(1,258)	_	_	_	_	_	(1,258)
Purchase of Company's shares							
– premium paid on purchase	(256)	_	_	_	_	_	(256)
- transfer between reserves	(4)	_	4	_	_	_	_
Premium received from share options exercised	_	1	_	_	_	_	1
Exchange differences on cash flow hedges							
- recognised during the year	_	_	_	_	_	1,231	1,231
- transferred to profit for the year	_	_	_	_	_	(547)	(547)
Revaluation deficit recognised during the year	_	_	_	(226)	_	_	(226)
Revaluation surplus transferred to profit for the year on disposal	_	_	_	(452)	_	_	(452)
Exchange differences	_	_	_	_	(13)	_	(13)
At 31st December 2001	20,541	7,162	21	306	13	2,599	30,642
Company							
At 1st January 2001	12,882	7,161	17	1,015	_	2,093	23,168
Retained loss for the year	(2,183)	_	_	_	_	_	(2,183)
Purchase of Company's shares							
– premium paid on purchase	(256)	_	_	_	_	_	(256)
- transfer between reserves	(4)	_	4	_	_	_	_
Premium received from share options exercised	_	1	_	_	_	_	1
Exchange differences on cash flow hedges							
- recognised during the year	_	_	_	-	_	1,403	1,403
- transferred to profit for the year	-	-	_	-	_	(556)	(556)
Revaluation deficit recognised during the year	_	_	_	(236)	_	_	(236)
Revaluation surplus transferred to profit for				(440)			14461
the year on disposal	_			(449)	_	_	(449)
At 31st December 2001	10,439	7,162	21	330	_	2,940	20,892

22. RESERVES (CONTINUED)

Included in retained profit is an amount of HK\$1,033 million (2000: HK\$957 million) relating to retained profit attributable to associated companies.

Investment revaluation reserve relates to changes in the fair value of long-term investments.

Other reserves include the attributable post-acquisition reserves of associated companies capitalised by bonus issues and exchange differences arising from revaluation of foreign investments.

Cash flow hedge reserve relates to exchange differences on borrowings, lease obligations, currency derivatives and related security deposits which are arranged in foreign currencies such that repayments can be met by anticipated operating cash flows.

Exchange differences recorded in the Group cash flow hedge reserve are expected to be credited to operating profit as noted below based on exchange rates ruling at 31st December 2001.

	1st half HK\$M	2nd half HK\$M	Total HK\$M
2002	465	364	829
2003	157	163	320
2004	101	134	235
2005	393	110	503
2006	191	55	246
Beyond 2006			466
			2,599

The actual exchange differences ultimately recognised in operating profit will depend upon exchange rates ruling on the repayment dates of the relevant long-term liabilities and lease obligations.

Had HK SSAP 11 been adopted, there would have been no financial impact on the Group's assets, liabilities and cash flows. HK\$2,599 million (2000: HK\$1,915 million) would have been included in retained profit rather than the cash flow hedge reserve and the effect on profit attributable to shareholders and earnings per share would be:

	2001 HK\$M	2000 HK\$M
Profit attributable to shareholders	657	5,005
HK SSAP 11 adjustment	684	1,730
Adjusted profit with adoption of HK SSAP 11	1,341	6,735
Adjusted earnings per share with adoption of HK SSAP 11	40.3¢	199.7¢
Earnings per share	19.7¢	148.4¢

NOTES TO THE ACCOUNTS - CASH FLOW STATEMENT

23. RECONCILIATION OF OPERATING PROFIT TO NET CASH INFLOW FROM OPERATING ACTIVITIES

	2001 HK\$M	2000 HK\$M
Operating profit	832	5,289
Depreciation	3,884	3,438
Amortisation of intangible assets	111	93
Loss on disposal of fixed assets and intangible assets	48	3
Profit on disposal of an associated company	-	(13)
Currency adjustments and other items not involving cash flows	(428)	140
Decrease in stock	60	1
Decrease/(increase) in trade debtors, other receivables and prepayments	222	(1,175)
Decrease in net amounts due to related and associated companies	(23)	(9)
Decrease in trade creditors and other payables	(964)	(483)
(Decrease)/increase in unearned transportation revenue	(289)	513
Non-operating movements in debtors and creditors	1,160	487
Net cash inflow from operating activities	4,613	8,284

24. ANALYSIS OF CHANGES IN FINANCING

	Long-term loans, bonds and other liabilities HK\$M	Obligations under finance leases HK\$M	Minority interests HK\$M	Total HK\$M
At 1st January 2001	3,210	17,628	99	20,937
New financing	1,975	5,995	-	7,970
Purchases of bonds and security deposits placed	(536)	(2,104)	-	(2,640)
Loan and finance lease repayments	(689)	(1,208)	-	(1,897)
Dividends paid to minority interests	-	-	(48)	(48)
Minority interests' share of subsidiaries' capital and revenue reserves	_	_	42	42
Non-cash movements	(64)	(183)	-	(247)
At 31st December 2001	3,896	20,128	93	24,117
At 1st January 2000	3,962	20,821	86	24,869
New financing	_	1,569	_	1,569
Purchases of bonds and security deposits placed	d –	(2,068)	_	(2,068)
Loan and finance lease repayments	(615)	(1,523)	_	(2,138)
Dividends paid to minority interests	_	_	(73)	(73)
Minority interests' share of subsidiaries' capital and revenue reserves	_	_	86	86
Non-cash movements	(137)	(1,171)	_	(1,308)
At 31st December 2000	3,210	17,628	99	20,937

NOTES TO THE ACCOUNTS - CASH FLOW STATEMENT/DIRECTORS AND EMPLOYEES

25. ANALYSIS OF CASH AND CASH EQUIVALENTS

	2001 HK\$M	2000 HK\$M
Short-term deposits and bank balances	2,619	1,275
Bank overdrafts	(18)	(88)
	2,601	1,187

26. DIRECTORS' REMUNERATION

Directors' remuneration disclosed pursuant to Section 161 of the Hong Kong Companies Ordinance is as follows:

	2001 HK\$M	2000 HK\$M
Fees	_	_
Emoluments		
– Salaries, allowances and benefits in kind	34	33
- Contributions to retirement schemes	2	1
	36	34

Housing costs accounted for 22% (2000: 25%) of emoluments.

27. EMPLOYEE INFORMATION

The 5 highest paid individuals of the Company included 4 (2000: 4) Directors, whose total emoluments are included in the amounts set out in note 26 above, and 1 (2000: 1) other whose emoluments comprised:

	2001 HK\$M	2000 HK\$M
Remuneration		
– Salaries, allowances and benefits in kind	4	4
- Contributions to retirement schemes	1	1
	5	5

NOTES TO THE ACCOUNTS - DIRECTORS AND EMPLOYEES

27. EMPLOYEE INFORMATION (CONTINUED)

The table below sets out the number of individuals, including those who have retired or resigned during the year, in each employment category whose total remuneration for the year fell into the following ranges:

HK\$'000	Director	2001 Flight staff	Other staff	Director	2000 Flight staff	Other staff
0 - 1,000	13	6,466	7,531	13	6,393	7,550
1,000 - 1,500	_	425	160	_	329	104
1,500 - 2,000	_	184	94	_	209	94
2,000 - 2,500	-	191	16	_	200	14
2,500 - 3,000	-	182	8	_	162	8
3,000 - 3,500	-	77	4	_	34	3
3,500 - 4,000	1	18	2	-	8	1
4,000 - 4,500	-	7	4	2	-	3
4,500 - 5,000	1	_	_	_	1	_
5,000 - 5,500	1	2	1	1	1	1
5,500 - 6,000	1	-	-	1	_	_
6,000 - 6,500	-	-	-	1	_	_
6,500 - 7,000	-	-	-	1	_	_
7,000 - 7,500	1	-	-	-	-	-
8,000 - 8,500	1	-	_	_	_	-
	19	7,552	7,820	19	7,337	7,778

28. LOANS TO DIRECTORS

Loans made by the Company to Directors disclosed pursuant to Section 161B of the Hong Kong Companies Ordinance are as follows:

	Balance at 1st January 2001 HK\$M	Balance at 31st December 2001 HK\$M	Maximum balance outstanding during the year HK\$M
Ken Barley	0.1	-	0.1

The loan is repayable on demand and bears interest at Hong Kong prime rate. There was no interest due but unpaid nor any provision made against this loan at 31st December 2001.

NOTES TO THE ACCOUNTS - DIRECTORS AND EMPLOYEES

29. RETIREMENT BENEFITS

The Group operates various defined benefit and defined contribution retirement schemes for its employees in Hong Kong and in some overseas locations. The assets of these schemes are held in funds administered by independent trustees. The retirement schemes in Hong Kong are registered under and comply with the Occupational Retirement Schemes Ordinance. Most of the employees engaged outside Hong Kong are covered by appropriate local arrangements.

Retirement benefit costs for the year were:

	2001 HK\$M	2000 HK\$M
Swire Group Retirement Benefit Scheme	226	_
Cathay Pacific Airways Limited Retirement Scheme	135	_
CPA Provident Fund 1993	74	67
CPA Provident Fund	50	34
Other schemes	161	151
	646	252

The Group operates the following principal schemes:

(a) Defined benefit retirement schemes

The Swire Group Retirement Benefit Scheme ("SGRBS") in Hong Kong, in which the Company and Cathay Pacific Catering Services (Hong Kong) Limited ("CPCS") are participating employers, provides resignation and retirement benefits to its members, which include the Company's cabin attendants who joined before September 1996 and other locally engaged employees who joined before June 1997, upon their cessation of service. The Company and CPCS meet the full cost of all benefits due by SGRBS to their employee members who are not required to contribute to the scheme.

Staff employed by the Company in Hong Kong on expatriate terms before April 1993 were eligible to join another scheme, the Cathay Pacific Airways Limited Retirement Scheme ("CPALRS"). Both members and the Company contribute to CPALRS.

The cost of the schemes to the Group is calculated based upon funding recommendations arising from actuarial valuations. Details of the latest actuarial valuations of CPALRS and of the portion of SGRBS funds specifically designated for the purposes of the actuarial valuation for the Group's employees are:

	SGRBS	CPALRS
Latest actuarial valuation	31st December 2000	31st December 2000
Actuaries	Watson Wyatt Hong Kong Limited	Watson Wyatt Hong Kong Limited
Actuarial valuation method	Attained age	Attained age
Assumed long-term average return on investment	1% higher than assumed average salary increase	1.5% higher than assumed average salary increase
Market value of scheme assets at date of valuation	HK\$3,033 million	HK\$1,938 million
Asset market valuation as a percentage of the present value of past service liabilities	102%	105%

NOTES TO THE ACCOUNTS - DIRECTORS AND EMPLOYEES/RELATED PARTY TRANSACTIONS

29. RETIREMENT BENEFITS (CONTINUED)

The differences between the market values of the schemes' assets and the present value of the accrued past services liabilities at the date of an actuarial valuation are taken into consideration when determining future funding levels in order to ensure that the schemes will be able to meet these liabilities as they become due.

The Group commenced contribution to both schemes in 2001 upon the end of a contribution holiday.

(b) Defined contribution retirement schemes

Staff employed by the Company in Hong Kong on expatriate terms are eligible to join a defined contribution retirement scheme, the CPA Provident Fund 1993. All staff employed in Hong Kong are eligible to join the CPA Provident Fund.

Under the terms of these schemes, other than the Company contribution, staff may elect to contribute from 0% to 10% of the monthly salary. During the year, the benefits forfeited in accordance with the schemes' rules amounted to HK\$15 million (2000: HK\$1.5 million) which have been applied towards the contributions payable by the Company.

(c) Mandatory provident fund scheme ("MPF")

This scheme was established under the MPF Ordinance in December 2000. Since the Company has obtained exemption for its existing retirement schemes, all staff were offered the choice of switching to the MPF scheme or staying in existing schemes. Where staff elected to join the MPF, both the Company and staff are required to contribute 5% of the employees' relevant income (capped at HK\$20,000). Staff may elect to contribute more than the minimum as a voluntary contribution.

30. RELATED PARTY TRANSACTIONS

Material transactions between the Group and associated companies and other related parties which were carried out in the normal course of business on commercial terms are summarised below:

	2001			
	Associated companies HK\$M	Other related parties HK\$M	Associated companies HK\$M	Other related parties HK\$M
Turnover	80	-	67	_
Aircraft maintenance costs	775	1,845	748	1,650
Route operating costs	189	607	195	673
Dividends received	(77)	(28)	(65)	(28)
Fixed assets purchase	10	12	-	61

(a) Other transactions with related parties

(i) Under an agreement between the 2 parties, the Company pays fees and reimburses costs to John Swire & Sons Limited in exchange for services provided. Management services fees calculated at 2.5% of the Group's profit before tax, results of associated companies, minority interests, and any profits and losses on disposal of fixed assets will be paid annually. Management fee paid for the year ended 31st December 2001 was HK\$21 million (2000: HK\$126 million) and expenses of HK\$165 million (2000: HK\$150 million) were reimbursed at cost.

NOTES TO THE ACCOUNTS - RELATED PARTY TRANSACTIONS/SUPPLEMENTARY INFORMATION

30. RELATED PARTY TRANSACTIONS (CONTINUED)

- (ii) The Company received agency commission and services fees from Hong Kong Dragon Airlines Limited ("Dragonair"). The services fees were received in respect of computer support, engineering, station and ground services provided to Dragonair. All these transactions were conducted in the ordinary course of business and on normal commercial terms. A total of HK\$193 million was received from Dragonair for these transactions in 2001 (2000: HK\$178 million). Dragonair is also a partner of the Asia Miles frequentflyer programme.
- (b) Amounts due to and due from associated companies and other related companies at 31st December 2001 are disclosed in note 18 and note 20. These balances arising in the normal course of business are non-interest bearing and have no fixed repayment terms.
- (c) At 31st December 2001, the Company has given guarantees relating to long-term loan facilities of HK\$16 million (2000: HK\$680 million) held by associated and other related companies.
- (d) There were no material transactions with Directors except for those relating to remuneration (note 26) and shareholdings (Directors' Report).

31. WAIVER FROM COMPLIANCE WITH LISTING RULES

Pursuant to Rule 14.04 (8) of the Listing Rules of The Stock Exchange, that exchange has granted to the Company a waiver from full compliance with the provisions of Chapter 14 of the Listing Rules, which relates to notifiable transactions, in relation to the acquisition or disposal of aircraft. As a result of the waiver, instead of the normal tests under Chapter 14, the test for the Company will be made by reference to Available Tonne Kilometres (ATKs). The test will be a calculation based on ATKs for aircraft being acquired or disposed of compared to the aggregate fleet ATKs. ATKs are calculated for each sector by multiplying the capacity, measured in tonnes available for the carriage of passengers, excess baggage, cargo and mail on that sector, by the sector distance.

	2001	2000
Fleet ATKs (in million tonne kilometres)	11,827	11,630

NOTES TO THE ACCOUNTS - SUPPLEMENTARY INFORMATION

32. COMMITMENTS AND CONTINGENCIES

(a) Outstanding payment commitments in respect of capital items and investments authorised at the end of the year but not provided for in the accounts amounted to:

	Group		Com	Company	
	2001 HK\$M	2000 HK\$M	2001 HK\$M	2000 HK\$M	
Authorised and contracted for					
– aircraft and related equipment	121	6,752	121	331	
- others	1	2	-	_	
	122	6,754	121	331	
Authorised but not contracted for					
– aircraft and related equipment	105	407	105	407	
- others	-	3	-	_	
	105	410	105	407	
	227	7,164	226	738	

These Group commitments are expected to be paid as follows:

	HK\$M
2002	204
2003	23
	227

Operating lease commitments are shown in note 11.

(b) The Company has undertaken to indemnify lessors in respect of certain leasing arrangements of the Group so as to maintain a specified rate of return on each of the lessors' investments. The Group has been notified by certain lessors of potential claims under these indemnities. The likelihood of any specific claims being made is dependent upon the resolution of disputes between these lessors and a third party. No claims have been received and the financial effect of these contingencies remains uncertain. In order to avoid prejudicing the Group's position, no further details are disclosed.

(c) At 31st December 2001, contingent liabilities existed in respect of guarantees given by the Company on behalf of subsidiary, associated, other related companies and staff relating to long-term loan facilities of up to HK\$1,202 million (2000: HK\$696 million).

33. CHANGES IN THE FINANCIAL STATEMENTS

In prior years, the final dividend was recognised in the year to which it related. With the introduction of the revised HK SSAP 9 "Events after the balance sheet date", the Group now recognises the final dividend in the year in which it is approved by the shareholders. This change has been accounted for retrospectively and the comparative figures have been restated accordingly.

PRINCIPAL SUBSIDIARY AND ASSOCIATED COMPANIES

at 31st December 2001

SUBSIDIARY COMPANIES

	Place of incorporation and operation	Principal activities	Percentage of issued capital owned			
Abacus Distribution Systems (Hong Kong) Limited	Hong Kong	Computerised reservation systems and related services	53	15,600,000 shares of HK\$1		
AHK Air Hong Kong Limited	Hong Kong	Cargo airline	75*	90,666,816 shares of HK\$1		
Aircrew Services Limited	Hong Kong	Provision of aircrew services	100	9 shares of HK\$10		
Airline Property Limited	Hong Kong	Property investment	100	2 shares of HK\$10		
Airline Stores Property Limited	Hong Kong	Property investment	100	2 shares of HK\$10		
Airline Training Property Limited	Hong Kong	Property investment	100	2 shares of HK\$10		
Cathay Holidays Limited	Hong Kong	Travel tour operator	100	5,000 shares of HK\$100		
Cathay Pacific Aircraft Services Limited	Isle of Man	Aircraft acquisition facilitator	100	10,000 shares of US\$1		
Cathay Pacific Catering Services (H.K.) Limited	Hong Kong	Airline catering	100	600 shares of HK\$1,000		
Cathay Pacific Leasing Limited	Isle of Man	Aircraft leasing	100	5,000,000 shares of US\$1		
Cathay Pacific Loyalty Programmes Limited	Hong Kong	Travel reward programme	100	2 shares of HK\$1		
CLS Catering Services Limited	Canada	Airline catering	60*	330,081 shares of no par value		
Global Logistics System (H.K.) Company Limited	Hong Kong	Computer network for interchange of air cargo related information	97	100 shares of HK\$10		
Guangzhou Guo Tai Information Processing Company Limited	People's Republic of China	Information processing	80*	7,000,000 shares of no par value (wholly foreign equity enterprise)		
Hong Kong Airport Services Limited	Hong Kong	Provision of ground and ramp handling services	70	100 shares of HK\$1		
Prestwick Aviation Limited	Bermuda	Aircraft leasing	100*	12,000 shares of US\$1		
Snowdon Limited	Isle of Man	Financial services	100*	2 shares of GBP1		
Troon Limited	Bermuda	Financial services	100	12,000 shares of US\$1		
Vogue Laundry Service Limited	Hong Kong	Laundry and dry cleaning	100	3,700 shares of HK\$500		

Principal subsidiary and associated companies are those which materially affect the results or assets of the Group.

^{*} Shareholding held through subsidiary companies.

PRINCIPAL SUBSIDIARY AND ASSOCIATED COMPANIES

ASSOCIATED COMPANIES

	Place of incorporation and operation	Principal activities	Percentage of issued capital owned
Associated Engineers Limited	Hong Kong	Airport ground support and general engineering	34
Cathay Kansai Terminal Services Company Limited	Japan	Ground handling	33
Cebu Pacific Catering Services Inc	Philippines	Airline catering	40*
Hong Kong Aircraft Engineering Company Limited	Hong Kong	Aircraft overhaul and maintenance	27
Hong Kong Airport Restaurant Caterers Company Limited	Hong Kong	Airport catering	33
Hong Kong Dragon Airlines Limited	Hong Kong	Airline	19*
VN/CX Catering Services Limited	Vietnam	Airline catering	40*

^{*} Shareholding held through subsidiary companies.

STATISTICS

		2001	2000	1999
Consolidated profit and loss summary	HK\$M			
Passenger services		20,580	22,878	18,979
Cargo services		8,343	10,136	8,391
Catering and other services		1,513	1,509	1,332
Total turnover		30,436	34,523	28,702
Operating expenses		(29,604)	(29,234)	(25,891)
Operating profit/(loss)		832	5,289	2,811
Net finance charges		(571)	(367)	(918)
Profit on sale of investments		452	_	482
Share of profits of associated companies		188	279	108
Profit/(loss) before taxation		901	5,201	2,483
Taxation		(202)	(110)	(219)
Profit/(loss) after taxation		699	5,091	2,264
Minority interests		(42)	(86)	(84)
Profit/(loss) attributable to shareholders		657	5,005	2,180
Dividends		(1,915)	(1,585)	(339)
Retained (loss)/profit for the year		(1,258)	3,420	1,841
		(1,200)	0,120	1,011
Consolidated balance sheet summary	HK\$M	FO 44.4	40.050	40 F41
Fixed and intangible assets		52,114	48,959	48,541
Long-term receivables and investments		3,165	3,756	3,548
Borrowings		(24,024)	(20,838)	(24,783)
Liquid funds less bank overdrafts Net borrowings		9,746 (14,278)	(9,886)	11,567 (13,216)
Net current liabilities (excluding liquid funds and ba	ank overdrafts)	(14,278)	(2,752)	(3,944)
Deferred taxation	ink overdrants)	(7,836)	(7,146)	(6,714)
Minority interests		(93)	(99)	(86)
Net assets		31,308	32,832	28,129
		31,300	32,032	20,123
Financed by: Shareholders' funds		31,308	32,832	28,129
		31,300	32,032	20,123
Per share			0.00	0.04
Shareholders' funds	HK\$	9.40	9.80	8.31
EBITDA	HK\$	1.64	2.70	2.07
Earnings/(loss)	HK cents	19.7	148.4	64.4
Dividend	HK cents	17.5	65.0	30.0
Ratios				
Profit/(loss) margin	%	2.2	14.5	7.6
Return of average shareholders' funds	%	2.0	16.4	8.0
Dividend cover	Times	1.1	2.3	2.1
Interest cover	Times	1.5	14.4	3.1
Gross debt/equity ratio	Times	0.77	0.63	0.88
Net debt/equity ratio	Times	0.46	0.30	0.47

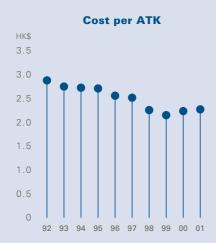
1998	1997	1996	1995	1994	1993	1992
18,532	21,851	23,680	22,128	20,027	18,321	18,284
6,955	7,712	6,797	6,641	5,573	4,277	3,974
1,123	1,014	1,037	941	800	738	585
26,610	30,577	31,514	29,710	26,400	23,336	22,843
(27,281)	(28,537)	(27,738)	(25,956)	(23,258)	(20,767)	(19,230)
(671)	2,040	3,776	3,754	3,142	2,569	3,613
(311)	(335)	(384)	(597)	(557)	(280)	(319)
185	_	559	_	_	_	_
172	306	363	379	381	316	233
(625)	2,011	4,314	3,536	2,966	2,605	3,527
104	(291)	(484)	(516)	(560)	(288)	(505)
(521)	1,720	3,830	3,020	2,406	2,317	3,022
(35)	(40)	(17)	(57)	(33)	(32)	(22)
(556)	1,680	3,813	2,963	2,373	2,285	3,000
(694)	(1,817)	(1,455)	(1,217)	(1,203)	(1,203)	(1,203)
(1,250)	(137)	2,358	1,746	1,170	1,082	1,797
(1,200)	(107)	2,000	1,710	1,170	1,002	1,707
47.00E	41 707	20 120	20.020	24.226	22.240	20.072
47,985 3,635	41,787	38,138 2,302	28,930 2,149	24,226	22,249	20,072
(27,198)	2,728 (23,122)	(26,043)	(21,722)	1,789 (22,036)	1,459 (21,182)	1,319 (19,920)
12,240	14,327	20,178	13,926	14,975	14,383	13,755
(14,958)	(8,795)	(5,865)	(7,796)	(7,061)	(6,799)	(6,165)
(3,970)	(2,652)	(2,904)	(2,639)	(2,153)	(1,705)	(1,962)
(6,359)	(5,802)	(5,359)	(3,954)	(3,006)	(1,951)	(962)
(108)	(104)	(78)	(99)	(88)	(33)	(45)
26,225	27,162	26,234	16,591	13,707	13,220	12,257
20,220	277.02	20,20	. 0,00	.0,, 0,	.0,220	.=,=07
26,225	27,162	26,234	16,591	13,707	13,220	12,257
	, -	-, -	-,	-, -		, -
7.75	8.02	7.63	5.79	4.78	4.61	4.28
0.91	1.47	2.06	2.40	2.16	1.69	2.06
(16.4)	49.1	119.7	103.4	82.8	79.8	104.7
10.0	29.0	53.0	48.0	42.0	42.0	42.0
10.0	20.0		40.0	72.0	72.0	72.0
(0.4)		40.4	40.0	0.0	0.0	10.4
(2.1)	5.5	12.1	10.0	9.0	9.8	13.1
(2.1)	6.3	17.8	19.6	17.6	17.9	27.5
(1.6)	1.7 6.1	2.1 9.8	2.2 6.3	2.0 5.6	1.9 9.2	2.5 11.3
1.04	0.85	0.99	1.31	1.61	1.60	1.63
0.57	0.83	0.99	0.47	0.52	0.51	0.50
0.57	0.32	0.22	0.47	0.02	0.51	0.50

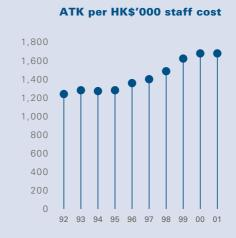
STATISTICS

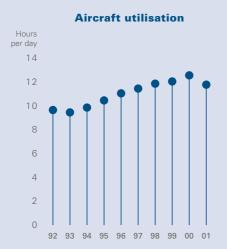
		2001	2000	1999
Operating summary (Cathay Pacific)				
Kilometres flown	Million	224	219	202
Block hours	'000 Hours	307	296	273
Aircraft departures	′000	65	63	58
Available tonne kilometres	Million	11,827	11,630	10,867
Revenue tonne kilometres	Million	8,201	8,650	7,768
Available seat kilometres	Million	62,790	61,909	58,114
Revenue passengers carried	'000	11,269	11,864	10,516
Revenue passenger kilometres	Million	44,792	47,153	41,502
Revenue load factor	%	70.4	75.2	71.5
Passenger load factor	%	71.3	76.2	71.4
Cargo carried	'000 Tonnes	704	769	672
Cargo and mail tonne kilometres	Million	3,938	4,161	3,817
Cargo and mail load factor	%	67.3	72.5	71.5
Excess baggage carried	Tonnes	2,270	3,489	3,376
Mail carried	Tonnes	8,684	8,927	7,094
Length of scheduled routes network	'000 Kilometres	341	363	346
Destinations at year end	Number	51	51	49
Staff number at year end	Number	14,473	14,328	13,159
ATK per staff	'000	810	843	807
On-time performance				
Departure (within 15 minutes)	%	82.9	84.0	83.5
Average aircraft utilisation	Hours per day			
A330-300	, ,	9.4	9.5	9.0
A340-200		_	_	_
A340-300		13.4	14.7	14.9
B747-200/300		_	_	7.7
B747-400		14.4	15.1	14.4
B747-200F		12.2	13.6	14.1
B747-400F		14.3	15.8	15.8
B777-200/300		9.6	9.7	8.9
L1011		_	_	_
Fleet average		12.1	12.9	12.4
Number per fleet at year end				
A330-300		20	12	12
A340-200		_	_	_
A340-300		15	14	14
B747-200/300		6	8	12
B747-400		19	19	19
B747-200F		7	7	7
B747-400F		5	3	2
B777-200		5	5	4
B777-300		7	7	7
D777-300				
L1011		-	-	_

1998	1997	1996	996 1995 1994 1993		1992	
202	193	182	162	146	135	119
271	254	244	217	193	175	165
59	56	55	52	49	46	41
10,857	10,399	10,018	8,946	8,052	7,212	6,466
7,213	7,331	7,072	6,214	5,553	4,834	4,366
60,295	57,104	54,306	49,334	45,892	41,552	37,428
10,299	10,018	10,985	10,381	9,750	8,867	8,363
40,679 67.1	38,962 69.5	40,185 72.6	35,341 70.8	32,727 70.4	29,097 68.9	27,527 70.4
67.5	68.2	72.0	70.6	70.4	70.0	70.4
580	635	568	531	463	395	349
3,339	3,621	3,244	2,847	2,434	2,060	1,739
65.2	72.9	66.9	67.0	66.1	63.3	60.0
3,375	3,301	4,133	4,632	4,807	5,068	6,049
6,775	10,831	13,719	13,112	12,697	13,071	13,569
338	309	296	279	275	276	243
49	48	45	44	42	42	41
13,971	15,747	15,757	14,744	14,469	14,098	13,240
739	663	651	619	574	534	501
80.3	81.8	78.0	77.3	79.0	74.0	69.1
00.0	31.5	, 5.5	,,,,	, 0.0	70	
9.5	8.5	8.9	7.4	_	_	_
_	12.8	14.7	12.3	10.3	_	_
15.8	15.9	16.4	_	_	_	_
7.0	7.1	7.6	8.5	8.8	8.8	11.5
15.3	15.4	15.3	14.5	14.7	14.4	13.0
13.6	14.2	13.8	13.8	14.0	13.9	13.4
15.6	15.3	15.2	14.7	13.9	-	_
8.9	7.9	7.0	-	-	_	-
	_	4.8	6.1	5.6	5.7	6.0
12.2	11.8	11.4	10.8	10.2	9.8	10.0
12	11	10	7	_	_	_
_	_	2	4	2	_	_
11	6	5	_	_	_	_
13	13	13	13	13	13	13
19	19	19	19	18	17	14
7	7	7	4	4	4	4
2	2	2	2	1	_	_
4	4	4	_	_	_	_
4	_	_	_	_	_	_
	_	_	8	17	19	18
72	62	62	57	55	53	49

STATISTICS









— Hang Seng Index (HSI)

2001 2000 1999 1998 1997 1996 1995

		2001	2000	1999	1998	1997	1996	1995	1994	1993	1992
Productivity											
Cost per ATK	HK\$	2.36	2.32	2.24	2.34	2.60	2.64	2.80	2.81	2.84	2.97
ATK per HK\$'000 staff cost	Unit	1,725	1,725	1,669	1,533	1,446	1,403	1,327	1,316	1,326	1,286
Aircraft utilisation	Hours per day	12.1	12.9	12.4	12.2	11.8	11.4	10.8	10.2	9.8	10.0
Share price	HK\$										
High		14.3	17.6	16.8	8.9	16.4	14.9	12.8	15.7	15.3	12.4
Low		6.1	10.3	7.4	4.7	5.4	10.6	10.0	10.2	8.5	8.0
Year-end		10.0	14.4	13.9	7.7	6.3	12.2	11.8	11.3	15.0	9.5
Price ratios (Note)	Times										
Price/Earnings		50.8	9.7	21.6	(46.9)	12.8	10.2	11.4	13.6	18.8	9.1
Market capitalisation/ Shareholders' funds		1.1	1.5	1.7	1.0	0.8	1.6	2.0	2.4	3.3	2.2
Price/Cash flow		7.2	5.9	7.0	6.4	4.5	6.1	4.9	5.4	10.0	5.0

Note: Based on year end share price, where applicable.

GLOSSARY

TERMS

Borrowings Total borrowings (loans and lease obligations) less security deposits, notes and zero coupon bonds.

Net borrowings Borrowings and bank overdrafts less liquid funds.

Available tonne kilometres ("ATK") Overall capacity, measured in tonnes available for the carriage of passengers, excess baggage, cargo and mail on each sector multiplied by the sector distance.

Available seat kilometres ("ASK") Passenger seat capacity, measured in seats available for the carriage of passengers on each sector multiplied by the sector distance.

Revenue passenger kilometres ("RPK") Number of passengers carried on each sector multiplied by the sector distance.

Revenue tonne kilometres ("RTK") Traffic volume, measured in load tonnes from the carriage of passengers, excess baggage, cargo and mail on each sector multiplied by the sector distance.

On-time performance Departure within 15 minutes of scheduled departure time.

EBITDA Earnings before interest, tax, depreciation and amortisation.

RATIOS

Earnings/(loss) per share

Profit/(loss) attributable to shareholders

Weighted average number of shares (by days) in issue for the year

Profit/(loss) margin =

Profit/(loss) attributable to shareholders

Turnover

Interest cover

Operating profit/(loss) Net finance charges

Passenger/Cargo and mail load factor

Revenue passenger kilometres/Cargo and mail tonne kilometres

Available seat kilometres/ Available cargo and mail tonne kilometres

Shareholders' funds per share

Shareholders' funds Total issued and fully paid shares at end of the year

Revenue load factor

Total passenger, cargo and mail traffic revenue

Maximum possible revenue at current yields and capacity

Return on average shareholders' funds

Profit/(loss) attributable to shareholders Average shareholders' funds

Breakeven load factor

A theoretical revenue load factor at which the traffic revenue equates to the operating cost.

Gross debt/ equity ratio

ratio

Borrowings Shareholders' funds

Net borrowings Net debt/equity Shareholders' funds Passenger/Cargo and mail yield

Passenger turnover/Cargo and mail turnover

Revenue passenger kilometres/Cargo and mail tonne kilometres

Dividend cover

Profit/(loss) attributable to shareholders Dividends

Cost per ATK

Total operating expenses of Cathay Pacific ATK of Cathay Pacific

CORPORATE AND SHAREHOLDER INFORMATION

Cathay Pacific Airways Limited is incorporated in Hong Kong with limited liability.

INVESTOR RELATIONS

For further information about Cathay Pacific Airways

Limited, please contact:

Corporate Communication Department

Cathay Pacific Airways Limited

7th Floor, North Tower

Cathay Pacific City

Hong Kong International Airport

Hong Kong

Tel: 2747 5210 Fax: 2810 6563

Cathay Pacific's main Internet address is

http://www.cathaypacific.com

REGISTERED OFFICE

35th Floor, Two Pacific Place 88 Queensway Hong Kong

REGISTRARS

Central Registration Hong Kong Limited 19th Floor, Hopewell Centre 183 Queen's Road East Hong Kong

DEPOSITARY

The Bank of New York American Depositary Receipts 6th Floor 620 Avenue of the Americas New York, NY 10011 U.S.A.

AUDITORS

KPMG 8th Floor, Prince's Building 10 Chater Road Hong Kong

FINANCIAL CALENDAR

Year ended 31st December 2001

Annual General Meeting 15th May 2002 2001 final dividend payable 3rd June 2002

Six months ending 30th June 2002

Interim results announcement August 2002 Interim dividend payable October 2002