USA Basketball Men's Pan American Games History (1951-2003)



FOURTEENTH PAN AMERICAN GAMES -- 2003

Santa Domingo, Dominican Republic August 2-6, 2003

In every game until the final buzzer, the USA men suffered three narrow defeats in five games to place fourth at the 2003 Pan American Games in Santo Domingo, Dominican Republic.

Coached by Michigan State University's Tom Izzo, the U.S. squad comprised of collegians posted a 2-3 record, losing its three games by one, six, and 12 points in a game the U.S. led by two with just over four minutes left.

The 2003 Pan American Games featured eight men's teams divided into two preliminary groups of four teams each.

The USA men opened the tournament in dramatic fashion, rallying in the final minute to record an 80-79 victory over favorite Argentina on Aug. 2 as Chuck Hayes led the scoring attack with 17 points on 7-of-10 shooting. Trailing 71-63 with 5:37 left, Hayes started the U.S. on the comeback trail with a pair of baskets. Then Rickey Paulding hit a 3-pointer, and after Hayes nailed a pair of free throws, the USA was back on top 74-73 with 2:50 left. Tied at 74, Blake Stepp drilled a 25-foot 3-pointer to give the USA a lead it would not relinquish.

In its second wild ride in as many nights, the USA saw Andre Barrett's baseline jumper rim out at the horn to find itself on the short end of an 86-85 score against Puerto Rico on Aug. 3. The USA was led in scoring by Barrett's 16 points, including 3-of-4 from 3-point range. Arthur Johnson contributed 15 points and eight rebounds.

In need of a victory to advance to medal round semifinals, for the third consecutive night the outcome was decided in the final seconds as the USA fought its way to a 74-72 win over Uruguay on Aug. 4. With the USA leading 73-72 and 29 seconds to go, Barrett reached in to tie

up the ball and earn possession back for the USA. Paulding hit the back end of a two-shot foul with eight seconds left to give the U.S. a tenuous two-point cushion, and when Uruguay's would-be game-winning three clanged off the iron as the horn sounded, the Americans had the thrilling 74-72 win. Johnson led the USA effort with 17 points, supported by Barrett's 11 and 10 from Hayes.

Cold shooting at precisely the wrong time relegated the USA to the bronze medal game. With the U.S. leading 76-74 and 4:18 remaining, Brazil went on a 13-0 tear to score a 92-80 victory on Aug. 5. Emeka Okafor scored 18, and the USA's effort was further supported by Hayes' 15 points and game best 13 boards. Paulding contributed 11 points.

Team USA failed to medal at the Pan Ams for just the second time when it fell 76-70 in a rematch with Puerto Rico in the bronze medal game on Aug. 6. The U.S. was within three, 63-60, with 3:49 remaining, but the USA comeback hopes were dashed when Puerto Rico reeled off seven unanswered points to go up 70-60 with 1:22 left to insure their claim on the bronze. The USA was led by Ben Gordon's 12 points, while Okafor scored 10 points and Hayes added 10 points and nine rebounds. Brandon Mouton grabbed a game high 10 rebounds.

Brazil won the gold medal for a second consecutive Pan Am Games after blowing out host Dominican Republic 89-62.

The United States effort was led by Okafor who posted a team high average of 12.0 ppg., Hayes accounted for 11.2 ppg. and a team leading 7.6 rpg., while Johnson finished averaging 10.0 ppg. Barrett, who was credited with 9.2 ppg., led the team in assists averaging 2.4 apg.

	2003 U	SA M	EN'S	PAN	AMERICAN GAME	S ROSTER
NAME	POS	HGT	WGT	AGE	SCHOOL	HOMETOWN
Andre Barrett	G	5-10	172	21	Seton Hall University	Bronx, NY
Josh Childress	F	6-7	198	20	Stanford University	Los Angeles, CA
Ike Diogu	F	6-8	250	19	Arizona State University	Garland, TX
Ben Gordon	G	6-2	195	20	University of Connecticut	Mt. Vernon, NY
Chuck Hayes	F	6-6	247	20	University of Kentucky	Modesto, CA
Chris Hill	G	6-3	190	20	Michigan State University	Indianapolis, IN
Luke Jackson	G	6-7	210	21	University of Oregon	Creswell, OR
Arthur Johnson	F	6-9	265	20	University of Missouri	Detroit, MI
Brandon Mouton	G	6-4	205	22	University of Texas	Lafayette, LA
Emeka Okafor	C	6-9	252	20	University of Connecticut	Houston, TX
Rickey Paulding	G	6-5	212	20	University of Missouri	Detroit MI
Blake Stepp	G	6-4	200	21	Gonzaga University	Eugene, OR

HEAD COACH: Tom Izzo, Michigan State University

ASSISTANT COACH: Lorenzo Romar, University of Washington TEAM PHYSICIAN: Kathryn Dec, Richmond, Virginia ASSISTANT COACH: Quin Snyder, University of Missouri ATHLETIC TRAINER: Casey Smith, Phoenix Suns

2003 USA RESULTS (2-3)

USA	80	Argentina	79	1.	Brazil (5-0)
Puerto Rico	86	USA	85	2.	Dominican Republic (3-2)
USA	74	Uruguay	72	3.	Puerto Rico (3-2)
Brazil	92	USA	80	4.	USA (2-3)
Puerto Rico	76	USA	70	5.	Mexico (2-3)
				6.	Argentina (2-3)
				7.	Canada (2-3)
				8.	Uruguay (1-4)

	G/S	FGM-FGA	PCT	3PM-3PA	PCT	FTM-FTA	PCT	REB/AVG	PTS/AVG	AST	BLK	STL
Emeka Okafor	5/5	28- 41	.683	0- 0		4- 6	.667	14/ 2.8	60/ 12.0	4	7	3
Charles Hayes	5/5	21- 37	.568	0- 0		14- 25	.560	38/ 7.6	56/ 11.2	8	4	7
Arthur Johnson	5/0	21- 44	.477	0- 1	.000	8- 15	.533	17/ 3.4	50/ 10.0	1	1	0
Andre Barrett	5/5	17- 29	.586	7- 13	.538	5- 5	1.000	6/ 1.2	46/ 9.2	12	0	6
Rickey Paulding	5/5	15- 39	.385	3- 10	.300	5- 7	.714	7/ 1.4	38/ 7.6	3	1	1
Brandon Mouton	5/5	15- 44	.341	3- 15	.200	3- 4	.750	21/ 4.2	36/ 7.2	4	1	1
Ike Diogu	5/0	11- 18	.611	0- 0		9- 15	.600	16/ 3.2	31/ 6.2	0	1	0
Ben Gordon	5/0	12- 23	.522	4- 11	.364	0- 2	.000	6/ 1.2	28/ 5.6	6	0	3
Blake Stepp	5/0	4- 14	.286	4- 12	.333	4- 6	.667	5/ 1.0	16/ 3.2	4	2	1
Luke Jackson	5/0	4- 6	.667	2- 2	1.000	4- 5	.800	5/ 1.0	14/ 2.8	0	0	3
Josh Childress	5/0	2- 9	.222	1- 4	.250	2- 4	.500	16/ 3.2	7/ 1.4	2	0	2
Chris Hill	5/0	3- 7	.429	1- 4	.250	0- 0		1/ 0.2	7/ 1.4	0	0	0
USA TOTALS	5	153-311	.492	25- 72	.347	58- 94	.617	152/30.4	389/ 77.8	44	17	27
OPT. TOTALS	5	140-286	.490	36-107	.336	89-140	.636	123/24.6	405/81.0	60	10	29



2003 USA MEN'S PAN AMERICAN GAMES TEAM

Sitting (L-R): Rickey Paulding; Chris Hill; Ben Gordon; Andre Barrett; Blake Stepp; Luke Jackson; Chuck Hayes.

Standing (L-R): Lorenzo Romar, assistant coach; Quin Snyder, assistant coach; Brandon Mouton; Arthur Johnson; Emeka Okafor; Ike Diogu; Josh Childress; Tom Izzo, head coach; Casey Smith, athletic trainer.

Not Pictured: Kathryn Dec, team physician.

THIRTEENTH PAN AMERICAN GAMES -- 1999

Winnipeg, Canada July 31-August 8, 1999

For a second consecutive Pan American Games, 12 of the top players from the Continental Basketball Association (CBA), competed for the USA in Winnipeg, Canada. The CBAers joined together to post a 4-1 record and return with the tournament's silver medal after falling 95-78 to Brazil in the '99 gold medal game.

Beginning preliminary round play on July 31, the USA romped to an impressive 89-48 victory against Cuba. Carl Thomas, a member of the 1995 USA Pan Am silver medal winning team, led all scorers with 17 points, while Damon Bailey, Doug Smith and Michael Hawkins finished with 13, 11 and 10 points, respectively.

The following day, Aug. 1, the Americans claimed a 73-71 win against eventual gold medalist Brazil in a contest that was decided in the final seconds. Travis Williams converted a tough bakset after splitting two defenders with 22 seconds to play, and Smith blocked a layup attempt with nine seconds to go as the USA earned the win. Guards Bailey and Hawkins led the U.S. scoring effort with 13 points apeice.

The U.S. wrapped up preliminary play with a 95-83 triumph against the Dominican Republic to head to the medal round semifinals with a perfect 3-0 record. Trailing by 20 points, 45-25, with 7:10 to go before halftime, the USA assembled a mammoth 27-8 run to only trail 53-52 at half. Making eight of its nine free throw attmepts over the final 3:42, the U.S. went on to record the 95-83 win. Williams tallied a game best 24 points and added eight rebounds, while Hawkins and Smith each added 13 points to pace the U.S.

In the medal round semis, despite trailing by 10 points in the first half, the U.S. dispatched Argentina 84-76. Reserve guard James

Blackwell, who had scored just two points in the USA's first three games, scored seven key points in a span of 1:27 in the fourth quarter to help lift the Americans to the win. Williams finished with a double-double of 19 points and 12 rebounds, and Blackwell finished with 11 points and four assists.

For the third consecutive game, the USA found itself trailing by a double-digit margin in the first half, but this time it was unable to bounce back as Brazil earned a 95-78 win in the gold medal clash.

Leading 49-36 at the intermission, Brazil started the second half by outscoring the Americans 10-3 to move ahead 59-39 with 16:04 to go. The USA went on a 14-2 run to cut Brazil's lead to eight points, 61-53, with 12:00 remaining, but Brazil answered with a 7-2 run to regain control 68-55 with 9:02 to play. The USA made one late charge to cut Brazil's lead to 78-70 with 4:12 to go, but the Brazilians responded by making 12-of-14 free throws down the stretch to secure the 95-78 win and the gold medal. Bailey scored 14 points, and Hawkins finished with 13 points in the loss.

Leading the United States in scoring and rebounding was forward Williams, who averaged 12.8 ppg. and 7.6 rpg. Hawkins, a member of the bronze medal winning 1998 USA Basketball Men's World Championship Team, averaged 11.8 ppg. and a team high 4.6 apg. Thomas, the only returning member of the silver medal winning 1995 USA Basketball Men's Pan American Games Team, averaged 11.8 ppg. and shot a sizzling 58.3 percent (21-36 FGs) from the field, and Bailey averaged 10.0 ppg.

1	999 US	SA M	EN'S	PAN	AMERICAN GAMES R	OSTER
NAME	POS	HGT	WGT	AGE	CBA AFFILIATION / SCHOOL	HOMETOWN
Damon Bailey	G	6-3	200	27	Fort Wayne Fury / Indiana	Heltonville, IN
James Blackwell	G	6-0	190	31	LaCrosse Bobcats / Dartmouth	Armonk, NY
Michael Hawkins	G	6-0	178	26	Rockford Lightning / Xavier	Canton, OH
Kermit Holmes	F	6-6	225	30	Quad City Thunder / Oklahoma	Okmulgee, OK
Byron Houston	F	6-5	250	29	Quad City Thunder / Oklahoma State	Oklahoma City, OK
Гodd Lindeman	C	7-0	265	26	Connecticut Pride / Indiana	Greenwood, IN
James Martin	G	6-4	218	31	Connecticut Pride / Clark	Atlanta, GA
Mikki Moore	C	7-0	230	23	Fort Wayne Fury / Nebraska	Gaffney, SC
Doug Smith	F	6-10	220	29	Quad City Thunder / Missouri	Detroit, MI
Matt Steigegna	F	6-7	225	29	Rockford Lightning / Michigan State	Grand Rapids, MI
Carl Thomas	G	6-4	195	29	Fort Wayne Fury / Eastern Michigan	Dayton, OH
Travis Williams	F	6-7	220	30	Quad City Thunder / South Carolina St.	Columbia, SC

HEAD COACH: Mo McHone, Sioux Falls Skyforce (CBA)

ASSISTANT COACH: Dan Panaggio, Quad City Thunder (CBA) **TEAM PHYSICIAN:** Dave Walden, Colorado Springs, Colorado


ASSISTANT COACH: Keith Smart, Fort Wayne Fury (CBA) **ATHLETIC TRAINER:** Kevin Gorey, Providence College

1999 USA RESULTS (4-1)

USA	89	Cuba	48
USA	73	Brazil	71
USA	95	Dominican Rep.	83
USA	84	Argentina	76
Brazil	95	USA	78

- 1. Brazil (4-1)
- 2. United States (4-1)
- 3. Puerto Rico (4-1)
- 4. Argentina (2-3)
- 5. Canada (2-3)
- 6. Dominican Republic (1-3)
- 7. Cuba (1-3)
- 8. Uruguay (0-4)

	G/S	FGM-FGA	PCT	3PM-3PA	PCT	FTM-FTA	PCT	REB/AVG	PTS/AVG	AST	BLK	STL
Michael Wright	8/8	29- 56	.518	0- 0		34- 39	.872	39/ 4.9	92/ 11.5	3	2	11
Travis Williams	5/5	27- 51	.529	1- 4	.250	9- 21	.429	38/ 7.6	64/ 12.8	6	0	4
Michael Hawkins	5/5	19- 48	.396	12- 27	.444	9- 10	.900	13/ 2.6	59/ 11.8	23	1	4
Carl Thomas	5/0	21- 36	.583	11- 25	.440	6- 8	.750	6/ 1.2	59/ 11.8	7	0	3
Damon Bailey	5/5	17- 43	.395	6- 19	.316	10- 14	.714	7/ 1.4	50/ 10.0	12	0	6
Doug Smith	5/0	16- 36	.444	5- 14	.357	6- 6	1.000	11/ 2.2	43/ 8.6	6	3	2
Mikki Moore	5/5	15- 25	.600	0- 0		11- 13	.846	29/ 5.8	41/ 8.2	8	6	3
Kermit Holmes	5/0	10- 23	.435	0- 3	.000	6- 8	.750	15/ 3.0	26/ 5.2	2	0	3
Byron Houston	5/0	7- 12	.583	0- 0		11- 16	.688	17/ 3.4	25/ 5.0	5	2	3
Matt Steigenga	4/0	4- 6	.667	0- 1	.000	11- 14	.786	8/ 2.0	19/ 4.8	4	1	3
James Blackwell	5/0	4- 14	.286	1- 4	.250	4- 5	.800	2/ 0.4	13/ 2.6	10	0	3
Todd Lindeman	5/5	5- 12	.417	0- 0		3- 4	.750	9/ 1.8	13/ 2.6	2	0	0
James Martin	4/0	3- 6	.500	0- 0		1- 2	.500	6/ 1.5	7/ 1.8	2	0	1
USA TOTALS	5	148-312	.474	36- 97	.371	87-121	.719	177/35.4	419/ 83.8	87	13	35
OPP. TOTALS	5	119-262	.454	35- 79	.443	100-136	.735	157/31.4	373/74.6	67	5	28



1999 USA MEN'S PAN AMERICAN GAMES TEAM

Sitting (L-R): Michael Hawkins; James Blackwell; Keith Smart, assistant coach; Mo McHone, head coach; Dan Panaggio, assistant coach; Carl Thomas, Damon Bailey.

Standing (L-R): Kevin Gorey, athletic trainer; Byron Houston; Kermit Holmes; Matt Steigenga; Todd Lindeman; Mikki Moore; Doug Smith; Travis Williams; James Martin; Dave Walden, team physician.

TWELFTH PAN AMERICAN GAMES -- 1995

Mar del Plata, Argentina March 19-25, 1995

The USA's quest to regain the Pan American Games gold medal again fell short as host Argentina twice beat the U.S. contingent and claimed the gold. The USA earned the silver while Brazil captured the bronze.

Because of the March timing of the '95 Pan Am Games, U.S. college players were unable to be considered for this team. Instead, USA Basketball turned to the Continental Basketball Association (CBA), which agreed to allow players from its teams to miss some of the regular season in order to participate.

Opening against host Argentina, with the backing of a raucous soldout crowd numbering over 8,000 and behind the play of guard Juan Espil, Argentina rallied from as many as 15 points down in the second half to edge the U.S. 68-67. The U.S. either led or was tied for the lead from the 16:30 mark of the first half to the game's final second, however, Argentina's Diego Osella scored the game winning layup with one second remaining to give Argentina the win. Carl Thomas led the U.S. with 14 points, and Kelsey Weems added 12. Espil finished with 27 points, 23 coming in the second half.

One night later the USA watched victory again slip away in the game's final seconds when Brazil's Joao Guia scored on a drive with 15.6 seconds left, and the U.S. failed to score on its last possession as Brazil slipped past the Americans 101-98. Sean Gay led the U.S. with 22 points, and A.J. Wynder added 19. Looking for its first win, the U.S. led from start to finish in a 97-78 victory over Puerto Rico. Thomas led the U.S. with 22 points, Brian Davis added 18, while Scott Paddock finished with 14 points and 17 rebounds, and Chuckie White had 13 points

and a game high 18 rebounds.

Squandering a lead late, the U.S. recovered in overtime to capture a 104-96 win over Uruguay as 6-7 White had a huge game for the U.S., recording 23 points and 21 rebounds. Behind 17 points from Dave Jamerson, the U.S. stormed to its third consecutive victory in impressive style, romping to a 104-80 win over Mexico.

Meeting Brazil in the semifinals, Rumeal Robinson scored 22 points as the U.S. avenged its earlier setback with an 89-85 victory to earn a berth into the gold medal game.

Argentina, motivated by another overflowing vocal and partisan crowd estimated at 9,000, held off a late USA rally to capture a 90-86 victory and the 1995 Pan American Games men's basketball gold medal. It was Argentina's first ever Pan Am men's basketball gold medal.

"The crowd was maniacal... You couldn't hear yourself on the court," stated U.S. head mentor Mike Thibault of the crowd.

The first half was all offense, with the two teams combining for 111 points as Argentina held a 60-51 advantage at halftime. In the first half, Argentina shot a sizzling 71.4 percent (20-28 FGs) while the U.S. managed to shoot 59.4 percent (19-32 FGs).

Trailing by as many as 13 points in the second half, the USA rallied to take a 77-76 lead with 6:49 to play. But Argentina outscored the U.S. nine to four over the next 4:23 to grab an 85-80 lead with 2:26 remaining, and the U.S. never got closer than three points again.

Robinson led the U.S. with 18 points, while Martin accounted for 15. Espil was the high scorer for Argentina with 22 points.

NAME Brian Davis Sean Gay	POS F G	HGT 6-7	WGT	AGE	CDA AFEIL LATION / SCHOOL	
Sean Gay	_	6-7	400		CBA AFFILIATION / SCHOOL	HOMETOWN
3	G		190	24	Pittsburgh Piranhas / Duke	Durham, NC
		6-3	180	28	Omaha Racers / Texas Tech	Houston,TX
Dave Jamerson	G	6-5	192	27	Free Agent / Ohio University	Minerva, OH
Larry Lewis	F	6-7	220	25	Rapid City Thrillers / Morehouse	Los Angeles, CA
Erik Martin	F	6-6	220	23	Yakima Sun Kings / Cincinnati	West Covina, CA
Scott Paddock	C	6-10	245	26	Mexico Aztecas / Notre Dame	Tinley Park, IL
Rumeal Robinson	G	6-2	195	28	Shreveport Crawdads / Michigan	Cambridge, MA
Carl Thomas	G	6-4	185	25	Grand Rapids Mackers / E. Michigan	Lansing, MI
Kelsey Weems	G	6-2	180	27	Rockford Lightning / N.Carolina State	Moline, IL
Chuckie White	F	6-7	220	27	Chicago Rockers / Purdue	Monrovia, CA
Mike Williams	C	6-8	260	31	Sioux Falls Skyforce / Bradley	Chicago, IL
A.J. Wynder	G	6-2	180	30	Tri-City Chinook / Fairfield	Newport, VA

HEAD COACH: Mike Thibault, Omaha Racers (CBA)

ASSISTANT COACH: John Pariseau, Brewster Heights (AAU) ASSISTANT COACH: Sharm Scheuerman, Athletes In Action TEAM PHYSICIAN: Brock Schnebel, McBride Clinic (OK) ATH. TRAINER: Jim Hillis, Oklahoma Center for Ortho Rehab

1995 USA RESULTS (4-3)

Argentina	68	USA	67	1.	Argentina (7-0)
Brazil	101	USA	98	2.	United States (4-3)
USA	104	Uruguay	96 (OT)	3.	Brazil (5-2)
USA	97	Puerto Rico	78	4.	Uruguay (2-5)
USA	104	Mexico	80	5.	Mexico (1-5)
USA	89	Brazil	85	6.	Puerto Rico (1-5)
Argentina	90	USA	86		

	G	FGM-FGA	PCT	3PM-3PA	PCT	FTM-FTA	PCT	REB/AVG	PTS/AVG	AST	BLK	STL
Carl Thomas	7	25- 54	.463	19- 40	.475	10- 16	.625	15/ 2.1	79/ 11.3	9	0	5
Chuckie White	7	25- 46	.543	0- 0		23- 42	.548	77/11.0	73/ 10.4	3	3	7
Sean Gay	7	29- 61	.475	9- 25	.360	4- 4	1.000	16/ 2.3	71/10.1	12	2	7
Brian Davis	7	23- 54	.426	0- 7	.000	24- 31	.774	26/ 3.7	70/ 10.0	6	3	7
Rumeal Robinson	7	22- 51	.431	6- 20	.300	19- 26	.731	9/ 1.3	69/ 9.9	16	0	4
A. J. Wynder	6	22- 36	.611	8- 12	.615	6- 7	.857	13/ 2.2	58/ 9.7	17	0	5
Erik Martin	7	25- 33	.758	0- 0		4- 16	.250	27/ 3.9	54/ 7.7	4	10	6
Scott Paddock	7	18- 32	.563	0- 0		12- 15	.800	48/ 6.9	48/ 6.9	5	1	0
Dave Jamerson	6	15- 33	.455	7- 18	.389	4- 6	.667	11/ 1.8	41/ 6.8	9	0	5
Larry Lewis	6	14- 26	.538	0- 1	.000	7- 15	.467	24/ 4.0	35/ 5.8	3	0	5
Kelsey Weems	6	12- 28	.429	2- 8	.250	1- 4	.250	9/ 1.5	27/ 4.5	12	1	5
Mike Williams	6	6- 7	.857	0- 0		8- 10	.800	21/ 3.5	20/ 3.3	2	2	2
USA TOTALS	7	236-461	.512	51-132	.386	122-192	.635	315/ 45.0	645/ 92.1	98	22	58
OPP. TOTALS	7	209-484	.432	48-147	.327	132-194	.680	246/ 35.1	598/85.4	87	15	63



1995 USA MEN'S PAN AMERICAN GAMES TEAM

Sitting (L-R): Kelsey Weems; Carl Thomas; Rumeal Robinson; A.J. Wynder; Sean Gay; Dave Jamerson.

Standing (L-R): John Pariseau, assistant coach: Jim Hillis, athletic trainer; Erik Martin; Larry Lewis; Scott Paddock; Mike Williams; Chuckie White; Brian Davis; Sharm Scheuerman, assistant coach; Mike Thibault, head coach.

Not Pictured: Brock Schnebel, team physician.

ELEVENTH PAN AMERICAN GAMES -- 1991

Havana, Cuba August 3 - 17, 1991

Seeking to recapture the Pan American Games gold medal, which the USA had lost to Brazil in 1987, the Americans again saw their golden dreams dashed as Puerto Rico defeated the U.S. in the semifinals and went on to secure the gold. For the U.S., it was another good showing that failed to realize the gold. The USA finished with a 6-1 record and the bronze medal.

Opening against host Cuba and playing in front of a capacity home crowd, Thomas Hill of the U.S. initiated the competition by shattering a backboard with a pre-game dunk. After a new backboard was in place, the U.S. started slowly and at half trailed 50-47. Dominating the first 15 minutes of the second half and taking control 86-72, the U.S. squad held on in the final five minutes and earned a 92-88 victory as James Jackson scored 22 points on 10-of-13 shooting from the field, and Duke's Christian Laettner added 19 points.

Two days later, the U.S. again suffered through a sluggish first half, posting just a six point lead over Venezuela, 43-37. But another strong second half lifted the U.S. to a convincing 91-66 win as Jackson and Laettner led the U.S. scoring attack again with 18 and 15 points, respectively. Argentina took the Americans to the limit before the U.S. claimed an 87-81 win. With four minutes to play, the U.S. held a 76-75 lead, but four points from Jackson and four from Clarence Weatherspoon in the closing minutes helped lead the U.S. seal the win. Jackson led the U.S. scoring with 17 points, Laettner added 15 and Weatherspoon tossed in 14 points.

After a three-day break, the U.S. returned to the court facing the Bahamas. Jumping out to an 18-0 lead, the U.S. continued its relent-

less running attack and went on to claim a 116-58 win as six U.S. players scored in double figures. Terry Dehere tallied a game high 21 points, while Jackson and Walt Williams added 19 and 17 each.

Completing pool play with an unblemished 4-0 record, the U.S. disposed of Uruguay 114-68 in the quarterfinals. Jumping out to a 9-0 lead, the USA never looked back as all 12 U.S. players scored in the win, led by UCLA's Tracy Murray's 16 points.

Facing a veteran Puerto Rico team in the semifinals, the USA's golden dreams received a blow when it was learned less than 24 hours before the semifinals contest that Jackson, the USA's leading scorer, would miss the remainder of the competition because of a stress fracture in his left foot.

The U.S. got off to a strong start and at halftime owned a 37-29 advantage over Puerto Rico. With 4:47 to play the Americans led 64-63, but Puerto Rico reeled off eight straight points to take control 71-64 with 1:34 to play. Although the U.S. cut that deficit to 71-68 with 44 seconds left, Puerto Rico made its free throws down the stretch to take the 73-68 win. Williams led the U.S. with 16 points, and Laettner added 14 points and 11 rebounds.

Facing host Cuba in the bronze medal game, the U.S. controlled the first half and led at the mid-way point 56-44. With 13:46 to go, Cuba had rallied to within two, 63-61, but the U.S. regrouped and went on to claim the 93-74 victory and Pan Am bronze. Six U.S. players scored in double digits, with Murray and Williams each accounting for 15 points.

199	1 US	SA M	EN'S	PAN	AMERICAN GAMES R	ROSTER
NAME	POS	HGT	WGT	AGE	SCHOOL	HOMETOWN
Anthony Bennett	G	6-0	170	22	University of Wisconsin-Green Bay	Green Bay, WI
Terry Dehere	G	6-4	175	19	Seton Hall University	Jersey City, NJ
Grant Hill	F	6-7	205	18	Duke University	Reston, VA
Thomas Hill	G	6-4	195	19	Duke University	Lancaster, TX
James Jackson	G	6-6	212	20	Ohio State University	Toledo, OH
Adam Keefe	F	6-9	230	21	Stanford University	Irvine, CA
Christian Laettner	C	6-11	235	21	Duke University	Angola, NY
Eric Montross	C	7-0	251	19	University of North Carolina	Indianapolis, IN
Tracy Murray	F	6-8	220	20	University of California-Los Angeles	Glendora, CA
Mike Peplowski	C	6-10	270	20	Michigan State University	Detroit, MI
Clarence Weatherspoon	F	6-7	240	20	Southern Mississippi University	Crawford, MS
Walt Williams	G	6-8	200	21	University of Maryland	Temple Hills, MD
HEAD COACH: Gene	Keady, l	Purdue U	Jniversity	,	ASSISTANT COACH: Randy Ayers,	, Ohio State University


ASSISTANT COACH: Bob Chipman, Washburn University ASSISTANT COACH: Don Monson, University of Oregon

TEAM PHYSICIAN: Jim Nevins, San Diego, California ATHLETIC TRAINER: Alex Brown, University of Oklahoma

1991 USA RESULTS (6-1)

USA	92	Cuba	88	1.	Puerto Rico (6-1)	6. Venezuela (3-4
USA	91	Venezuela	66	2.	Mexico (4-3)	7. Argentina (3-4)
USA	87	Argentina	81	3.	United States (6-1)	8. Uruguay (1-6)
USA	116	Bahamas	58	4.	Cuba (2-5)	9. Bahamas (2-3)
USA	114	Uruguay	68	5.	Brazil (6-1)	10. Canada (0-5)
Puerto Rico	73	USA	68			
LISA	93	Cuba	74			

	G/S	FGM-FGA	PCT	3PM-3PA	PCT	FTM-FTA	PCT	REB/AVG	PTS/AVG	AST	BLK	STL
James Jackson	5	40- 59	.678	3- 9	.333	8- 12	.667	13/ 2.6	91/18.2	16	1	11
Christian Laettner	7	27- 57	.474	1- 2	.500	44- 48	.917	42/ 6.0	99/ 14.1	10	5	11
Walt Williams	7	28- 55	.509	7- 20	.350	13- 23	.565	16/ 2.3	76/ 10.9	10	3	17
C. Weatherspoon	7	22- 34	.647	0- 0		23- 24	.958	44/ 6.3	67/ 9.6	9	12	9
Adam Keefe	7	24- 34	.706	0- 0		17- 23	.739	20/ 2.9	65/ 9.3	4	1	8
Terry Dehere	7	22- 54	.407	7- 21	.333	8- 10	.800	1/ 0.1	59/ 8.4	16	0	11
Tracy Murray	7	19- 44	.432	7- 23	.304	9- 13	.692	13/ 1.9	54/ 7.7	6	3	4
Anthony Bennett	7	16- 39	.410	4- 15	.267	7- 9	.778	3/ 0.4	43/ 6.1	23	0	15
Grant Hill	7	13- 24	.542	0- 0		11- 14	.786	23/ 3.3	37/ 5.3	21	4	14
Mike Peplowski	7	13- 19	.684	0- 0		2- 3	.667	12/ 1.7	28/ 4.0	1	3	2
Thomas Hill	6	11- 27	.407	1- 10	.100	4- 6	.667	5/ 0.8	27/ 4.5	1	0	5
Eric Montross	5	5- 8	.625	0- 0		5- 10	.500	8/ 1.6	15/ 3.0	1	3	3
USA TOTALS	7	240-454	.529	30-100	.300	151-195	.774	200/28.6	661/ 94.4	118	35	110
OPP. TOTALS	7	174-435	.400	28- 95	.295	132-176	.750	125/17.9	508/72.6	65	0	96



1991 USA MEN'S PAN AMERICAN GAMES TEAM

Sitting (L-R): Tracy Murray; James Jackson; Terry Dehere; Thomas Hill; Walt Williams; Anthony Bennett.

Standing (L-R): Alex Brown, athletic trainer; Bob Chipman, assistant coach; Clarence Weatherspoon; Christian Laettner; Mike Peplowski; Gene Keady, head coach; Eric Montross; Adam Keefe; Grant Hill; Randy Ayers, assistant coach; Don Monson, assistant coach.

TENTH PAN AMERICAN GAMES -- 1987

Indianapolis, Indiana, USA August 7-23, 1987

The 1987 Pan American Games marked the first time the event was held in the United States since 1959 when the U.S. captured the gold medal in Chicago, Illinois. This year, however, the fate of the U.S. squad was not the same. Upset by Brazil in the championship, the United States was denied the gold medal for just the second time in 36-year Pan American history.

Head coach Denny Crum and the United States squad breezed its way through its first five games, winning by an average margin of over 29 points. Opening against Panama, six U.S. players scored in double digits to pace the USA squad to a 91-63 win. Argentina fell 85-58 to the U.S. as all 12 USA team members scored.

The USA's shooting warmed up in its next three games, and the offense responded with three consecutive 100-point games. Dropping Mexico 105-73, the U.S. shot 59.2 percent from the floor, and Rex Chapman scored 18 points. Defeating Venezuela 109-74 the following day, the U.S. again shot 59.2 percent from the floor as Chapman scored 17 points and 7-1 David Robinson added 17 points and 11 rebounds. Shooting 60.9 percent from the floor, the U.S. beat Uruguay 105-81 as every U.S. member scored, including seven in double figures.

Standing 5-0, the U.S. team received its first test when it locked horns with Puerto Rico in the semifinals. Tied at half 39-39, the USA held a slim 74-72 lead heading into the final minute and eventually posted an 80-75 win thanks to the dominating inside play of Robinson and Danny Manning and a strong defense. The U.S. held

Puerto Rico to just 41.2 percent shooting and outrebounded them 47-36. Robinson finished with 20 points and 13 rebounds, and Manning added 20 points and six boards.

With a sold-out Market Square Arena crowd of 16,408 in attendance, the 6-0 USA team took the court against a 5-1 Brazilian team. The U.S. team, which had won 65 of 67 previous Pan American Games, seemed in total control early, cruising to a 68-54 halftime lead. But Brazil, behind international veterans Marcel Souza and Oscar Schmidt, who accounted for 55 of Brazil's 66 second half points, stormed back to capture the win, 120-115. The 29-year old Schmidt put on an offensive display not many will ever forget, scoring 35 second-half points to help lead Brazil to its shocking 120-115 victory over the United States. Schmidt finished the game with 46 points (7-15 3-pt. FGs), and Souza added 31. Despite foul trouble, which limited his playing time to 15 of the game's 40 minutes, Robinson led the U.S. with 20 points and 10 rebounds, while the U.S. scoring was rounded out with Chapman adding 17, Willie Anderson 16, Manning 14, Pervis Ellison 13 (12 rebounds) and Keith Smart tossed in 12.

The United States, which lost only its third contest in the history of the Pan American Games, was led offensively by all-Americans Robinson and Manning. Manning led the squad in scoring averaging 14.6 ppg. and was the team's third leading rebounder, hauling down 5.9 rpg. Robinson was the team's leading rebounder grabbing 9.0 rpg. and was the second leading scorer, averaging 14.0 ppg.

	1987	USA	MEN	'S PAN	AMERICAN GAMES	ROSTER
NAME	PO	S HO	GT WG	T AGE	SCHOOL	HOMETOWN
Willie Anderson	F	6-7	7 192	21	University of Georgia	Decatur, GA
Ricky Berry	F	6-8	3 205	22	San Jose State University	Morgan Hill, CA
Rex Chapman	G	6-4	175	19	University of Kentucky	Lexington, KY
Fennis Dembo	G	6-5	5 215	21	University of Wyoming	San Antonio, TX
Pervis Ellison	F	6-9	9 205	20	University of Louisville	Savannah, GA
Dean Garrett	C	6-1	10 230	20	Indiana University	Los Angeles, CA
Jerome Lane	F	6-6	5 215	20	University of Pittsburgh	Akron, OH
Jeff Lebo	G	6-3	3 180	20	University of North Carolina	Carlisle, PA
Danny Manning	C	6-1	11 215	21	University of Kansas	Lawrence, KS
Jerome Richardson	n G	6-1	177	20	University of California-Los Angeles	Philadelphia, PA
David Robinson	C	7-1	1 230	22	U.S. Naval Academy	Woodbridge, VA
Keith Smart	G	6-1	175	22	Indiana University	Baton Rouge, LA

HEAD COACH: Denny Crum, University of Louisville


ASSISTANT COACH: Jud Heathcote, Michigan State University ASSISTANT COACH: Jerry Jones, University of Louisville **TEAM PHYSICIAN:** David Joyner, Camp Hill, Pennsylvania

ATHLETIC TRAINER: John Streif, University of Iowa

1987 USA RESULTS (6-1)

USA	91	Panama	63	1.	Brazil (6-1)	6.	Panama (3-4)
USA	85	Argentina	58	2.	United States (6-1)	7.	Uruguay (2-5)
USA	105	Mexico	73	3.	Puerto Rico (5-2)	8.	Venezuela (3-4)
USA	109	Venezuela	74	4.	Mexico (2-5)	9.	Argentina (1-4)
USA	105	Uruguay	81	5.	Canada (5-2)	10.	Virgin Islands (0-5)
USA	80	Puerto Rico	75				
Brazil	120	LISA	115				

	G/S	FGM-FGA	PCT	3PM-3PA	PCT	FTM-FTA	PCT	REB/AVG	PTS/AVG	AST	BLK	STL
Danny Manning	7	42- 67	.627	0- 0		18- 21	.857	41/ 5.9	102/ 14.6	18	5	7
David Robinson	7	36- 62	.581	0- 0		26- 40	.650	63/ 9.0	98/ 14.0	9	15	9
Rex Chapman	7	41- 80	.513	8- 23	.348	7- 10	.700	21/ 3.0	97/ 13.9	23	3	8
Willie Anderson	7	29- 58	.500	0- 0		12- 19	.632	31/ 4.4	70/ 10.0	15	3	7
Pervis Ellison	7	25- 48	.521	1- 1	1.000	18- 28	.643	55/ 7.9	69/ 9.9	8	12	2
Keith Smart	7	23- 42	.548	1- 7	.143	5- 8	.625	16/ 2.3	52/ 7.4	12	0	5
Jerome Richardson	7	21- 36	.583	0- 1	.000	6- 13	.462	13/ 1.9	48/ 6.9	37	0	14
Fennis Dembo	7	11- 32	.344	2- 11	.182	15- 21	.714	25/ 3.6	39/ 5.6	9	0	3
Ricky Berry	7	15- 29	.517	3- 6	.500	4- 5	.800	18/ 2.6	37/ 5.3	7	2	4
Dean Garrett	7	11- 31	.355	0- 0		8- 14	.571	26/ 3.7	30/ 4.3	5	10	1
Jeff Lebo	7	11- 26	.423	1- 6	.167	6- 8	.750	9/ 1.3	29/ 4.1	11	1	7
Jerome Lane	6	6- 13	.462	0- 0		7- 14	.500	21/ 3.5	19/ 3.2	10	1	0
USA TOTALS	7	271-524	.517	16- 55	.291	132-201	.657	339/48.4	690/ 98.6	164	52	67
OPP. TOTALS	7	180-449	.401	30- 86	.349	154-219	.703	228/32.6	544/ 77.7	84	18	47



1987 USA MEN'S PAN AMERICAN GAMES TEAM

Seated (L-R): Keith Smart; Rex Chapman; Fennis Dembo; Jerome Richardson; Jeff Lebo; Ricky Berry; Willie Anderson. **Standing (L-R):** Jerry Jones, assistant coach; Jud Heathcote, assistant coach; Pervis Ellison; Danny Manning; David Robinson; Dean Garrett; Jerome Lane; Denny Crum, head coach; John Streif, athletic trainer.

NINTH PAN AMERICAN GAMES -- 1983

Caracas, Venezuela August 14-29, 1983

Featuring a roster filled with future professionals, the 1983 USA Pan American team, coached by Kansas State's Jack Hartman, was as talented a group as any assembled in the history of the Pan American Games. Tested in several games, the United States' solid play offensively as well as defensively carried the team to an unblemished 8-0 record, its third consecutive gold medal, and extended the U.S. win streak to 28 games.

The USA was led by several future NBA standouts -- 6-6 Michael Jordan, 5-11 Mark Price, 6-9 Wayman Tisdale and 6-9 Sam Perkins. Jordan finished the competition averaging 17.3 ppg., while Tisdale pumped in 15.5 ppg. and Perkins added 13.1 ppg. Tisdale and Perkins also topped the U.S. in rebounding, grabbing 7.1 rpg. and 5.9 rpg., respectively.

This USA team flirted with disaster from the start. Outside shooting threat Chris Mullin was forced home before Pan Am competition began after fracturing his foot in an exhibition game in San Juan. The USA ranks were further reduced when inside force Michael Cage returned home after two games because of an illness in his family.

Opening against Mexico, the U.S. men spotted Mexico a 20-4 advantage before rallying to overcome 40.0 percent shooting from the field and capturing a 74-63 win. The Americans' second win was another come-from-behind effort as a Jordan

slam as time expired insured the USA's 72-69 win over Brazil. Facing host Venezuela, the USA found itself in another struggle. However, Georgia Tech sophomore guard Mark Price stepped forward and provided the U.S. with the needed spark, scoring 17 points on 8-of-13 shooting to help lift the USA to a 78-65 victory.

Advancing into the final round, the U.S. rolled past Canada 111-97 as Tisdale exploded for 29 points and 12 rebounds. Then, behind Tisdale's 19 points and 18 more from Jordan, the U.S. handed Mexico an 81-68 loss. Next the U.S. recorded a convincing 88-68 victory over Argentina as Jordan accounted for 24 points.

Balanced scoring was the key to the USA's second win over Brazil. Earning an 87-79 win, six U.S. players scored in double digits, including 16 from Jordan and 16 from University of Kentucky guard James Master. Price and Tisdale each added 12, and Perkins and Leon Wood tossed in 10 apiece. Closing out the competition against Puerto Rico, the U.S. scored a 101-85 victory as Tisdale scored 20 points and Perkins added 18 points and 11 rebounds.

Los Angeles, CA

	190	3 US	АМ	EIN 3	PAN	AMERICAN GAMES	RUSIER
NAME		POS	HGT	WGT	AGE	SCHOOL	HOMETOWN
Michael Cage		F	6-9	225	21	San Diego State University	San Diego, CA
Michael Jordan		F	6-6	196	20	University of North Carolina	Charlotte, NC
James Master		G	6-5	179	21	University of Kentucky	Ft. Wayne, IN
Chris Mullin		G	6-6	203	20	St. John's University	Brooklyn, NY
Sam Perkins		F	6-9	233	22	University of North Carolina	Watervliet, NY
Ed Pinckney		F	6-9	200	20	Villanova University	Bronx, NY
Mark Price		G	5-11	168	18	Georgia Tech	Enid, OK
Fred Reynolds		F	6-6	212	22	University of Texas-El Paso	Houston, TX
Charlie Sitton		F	6-8	217	21	Oregon State University	Carlton, OR
Greg Stokes		F	6-9	214	20	University of Iowa	Hamilton, OH
Wayman Tisdale		F	6-9	251	19	University of Oklahoma	Tulsa, OK

California State University-Fullerton

1002 HEA MEN'S DAN AMEDICAN CAMES DOSTED

HEAD COACH: Jack Hartman, Kansas State University **ASSISTANT COACH:** Bob Chipman, Washburn University **MANAGER:** Lon Kruger, Pan American University

6-3

195

ATHLETIC TRAINER: Don Lowe, Syracuse University

1983 U	SA RES	ULTS (8-0)		1983 PAN AMER	CICAN GAMES FINAL STANDINGS
USA	74	Mexico	63	1. United States (8-0)	NA Cuba (2-2)
USA	72	Brazil	69	2. Brazil (5-3)	NA Venezuela (0-3)
USA	78	Venezuela	65	3. Mexico (4-4)	NA Dominican Republic (0-4)
USA	111	Canada	97	4. Canada (4-5)*	
USA	81	Mexico	68	5. Argentina (4-5)*	
USA	88	Argentina	68	6. Puerto Rico (4-5)*	
USA	87	Brazil	79		
USA	101	Puerto Rico	85	*Final standings determin	ned by results between tied teams.

Leon Wood

	G	FGM-FGA	PCT	FTM-FTA	PCT	REB/AVG	PTS/AVG
Michael Jordan	8	60-134	.448	18- 21	.857	20/ 2.5	138/ 17.3
Wayman Tisdale	8	54-100	.540	16- 20	.800	47/ 5.9	124/ 15.5
Sam Perkins	8	43- 80	.538	19- 24	.792	57/ 7.1	105/ 13.1
Mark Price	8	26- 55	.473	14- 17	.824	9/ 1.1	66/ 8.3
James Master	8	28- 59	.475	0- 0		5/ 0.6	56/ 7.0
Greg Stokes	8	23- 41	.561	10- 15	.667	27/ 3.4	56/ 7.0
Leon Wood	8	21- 42	.500	3- 5	.600	8/ 1.0	45/ 5.6
Charlie Sitton	8	16- 28	.571	6- 8	.750	17/ 2.1	38/ 4.8
Ed Pinckney	8	11- 16	.688	12- 17	.706	14/ 1.8	34/ 4.3
Fred Reynolds	8	10- 22	.455	5- 7	.714	20/ 2.5	25/ 3.1
Michael Cage	2	2- 5	.400	1- 1	1.000	3/ 1.5	5/ 2.5
Chris Mullin	Inj	ured					
USA TOTALS	8	294-582	.505	104-135	.770	227/ 28.4	692/86.5
OPP. TOTALS	8	243-517	.470	108-167	.647	198/ 24.8	594/74.3



1983 USA MEN'S PAN AMERICAN GAMES TEAM

Seated (L-R): Leon Wood; Michael Jordan; Chris Mullin; Wayman Tisdale; Fred Reynolds; James Master; Mark Price. Standing (L-R): Jack Hartman, head coach; Lon Kruger, manager; Michael Cage; Ed Pinckney; Sam Perkins; Greg Stokes; Charlie Sitton; Bob Chipman, assistant coach; Don Lowe, athletic trainer.

EIGHTH PAN AMERICAN GAMES -- 1979

San Juan, Puerto Rico July 1-15, 1979

The 1979 Pan American team was one of the United States' youngest and most explosive squads ever. Behind the coaching of Indiana University's Bob Knight, the USA cruised to a 9-0 record and the gold medal, while averaging 100.8 ppg. It marked the first time that a United States team had averaged more than 100 ppg. in the Pan American Games.

The high-powered offense of the U.S. featured five players who finished the competition averaging in double figures. Led by 6-5 Indiana University junior Mike Woodson, who averaged 18.3 ppg., collegiate All-Americans 6-7 Michael Brooks and 6-2 Kyle Macy contributed 17.4 ppg. and 12.1 ppg., respectively, while Mike O'Koren and Ronnie Lester also averaged in double figures. The USA's talent-laced roster also featured Minnesota junior Kevin McHale and recent high school graduates Ralph Sampson and Isiah Thomas, who would all go on to stardom in the NBA.

Defeating the Virgin Islands 136-88, the USA was led by Woodson's 24 points, while O'Koren and Brooks each tossed in 21 points and Lester added 20. Knight's cagers handed Cuba an 85-53 setback as Brooks scored 16 points on 7-of-9 shooting from the field, while Lester accounted for 14 points and Sampson added 10 points.

Brazil proved a much tougher opponent, but behind a balanced scoring attack that featured five players scoring in double figures,

including 19 from Brooks and 17 from Macy, the U.S. recorded an 82-78 victory. McHale's 17 points and seven rebounds helped lift the U.S. over Panama 88-83, and Macy's 17 points pushed the Americans to a 97-76 win over Canada. Woodson tallied a high of 30 points in the USA's 99-73 win over Argentina, then recorded 29-point showings in wins against Cuba and Brazil.

The United States clinched its seventh gold medal in eight attempts with a 113-94 victory over host Puerto Rico. Facing an outstanding team from Puerto Rico that had also compiled a perfect 8-0 mark prior to the Pan Am final, the U.S. relied on its balanced but high-powered offense for the win. Brooks led the USA team in its win over Puerto Rico compiling 27 points and 13 rebounds, while Indiana standout Woodson and future Hoosier great Thomas added 23 and 21 points, respectively.

The winning of the gold medal did not take place without controversy. The first incident was the ejection of coach Knight from the opening game against the Virgin Islands, a contest that the U.S. went on to win 136-88. Knight also later had a run-in with a policeman at a practice session. Another occurrence took place during the second USA-Cuba contest as Macy suffered a broken jaw after being punched by Tomas Herrara of Cuba. Macy missed the final two USA games, while Herrara was only ejected from the game.

	1979	9 US	SA M	EN'S	PAN	AMERICAN GAMES	S ROSTER
NAME		POS	HGT	WGT	AGE	SCHOOL	HOMETOWN
Michael Brooks		F	6-7	220	20	LaSalle University	Philadelphia, PA
Sam Clancy		F	6-6	235	21	University of Pittsburgh	Pittsburgh, PA
John Duren		G	6-3	195	20	Georgetown University	Washington, DC
Ronnie Lester		G	6-2	170	20	University of Iowa	Chicago, IL
Kyle Macy		G	6-2	175	22	University of Kentucky	Peru, IN
Kevin McHale		C	6-10	220	21	University of Minnesota	Hibbing, MN
Mike O'Koren		F	6-8	205	21	University of North Carolina	Jersey City, NJ
Ralph Sampson		C	7-3	205	19	Harrisonburg High School	Harrisonburg, VA
Isiah Thomas		G	6-1	178	18	St. Joseph's High School	Chicago, IL
Ray Tolbert		F	6-9	220	20	Indiana University	Anderson, IN
Danny Vranes		F	6-7	195	20	University of Utah	Salt Lake City, UT
Mike Woodson		F	6-5	195	21	Indiana University	Indianapolis, IN

HEAD COACH: Bob Knight, Indiana University

ASSISTANT COACH: Mike Krzyzewski, U.S. Military Academy

MANAGER: Fred Taylor, Ohio State University

ATHLETIC TRAINER: Bob Moore, San Diego State University

1979 USA RESULTS (9-0) 1979 PAN AMERICAN GAMES FINAL STANDINGS **USA** 136 Virgin Islands 1. United States (9-0) 88 7. Panama (2-0) **USA** 85 Cuba 53 2. Puerto Rico (8-1) 8. Mexico (1-1)* **USA** 82 Brazil 78 3. Brazil (4-5)* 9. Dominican Republic (1-1)* 88 Panama 83 4. Cuba (4-5)* 10. Virgin Islands (0-2) **USA** 5. Canada (4-5)* **USA** 97 Canada 76 99 6. Argentina (3-6) **USA** Argentina 73 **USA** 101 Cuba 83 **USA** 106 Brazil 88 Puerto Rico **USA** 113 *Final standings determined by point differential between tied teams.

	G	FGM-FGA	PCT	FTM-FTA	PCT	REB/AVG	PTS/AVG	AST
Mike Woodson	9	65-111	.586	35- 38	.921	14/ 1.6	165/ 18.3	10
Michael Brooks	9	60- 91	.659	37- 50	.740	55/ 6.1	157/ 17.4	9
Kyle Macy	7	37- 59	.627	11- 12	.917	12/ 1.7	85/ 12.1	9
Mike O'Koren	9	41- 70	.586	22- 27	.815	32/ 3.6	104/ 11.6	24
Ronnie Lester	9	38- 80	.475	20- 24	.833	10/ 1.1	96/ 10.7	23
Kevin McHale	9	38- 64	.594	11- 16	.688	40/ 4.4	87/ 9.7	2
Isiah Thomas	9	33- 55	.600	17- 19	.895	6/ 0.7	83/ 9.2	24
Danny Vranes	9	15- 34	.441	8- 11	.727	22/ 2.4	38/ 4.2	8
Sam Clancy	7	10- 18	.556	5- 7	.714	23/ 3.3	25/ 3.6	2
John Duren	8	10- 20	.500	4- 6	.667	6/ 0.8	24/ 3.0	7
Ray Tolbert	8	11- 18	.611	1- 2	.500	13/ 1.6	23/ 2.9	2
Ralph Sampson	8	8- 17	.471	4- 7	.571	10/ 1.3	20/ 2.5	1
USA TOTALS	9	366-637	.575	175-219	.799	243/ 27.0	907/100.8	121
OPP. TOTALS	9	266-584	.455	184-283	.650	183/ 20.3	716/ 79.6	75



1979 USA MEN'S PAN AMERICAN GAMES TEAM

Seated (L-R): Michael Brooks; Mike Woodson; John Duren; Isiah Thomas; Kyle Macy; Mike O'Koren; Ronnie Lester.

Standing (L-R): Bob Knight, head coach; Mike Krzyzewski, assistant coach; Danny Vranes; Ray Tolbert; Kevin McHale; Ralph Sampson; Dick Miller; Sam Clancy; Fred Taylor, manager; Bob Moore, athletic trainer.

SEVENTH PAN AMERICAN GAMES -- 1975

Mexico City, Mexico October 12-26, 1975

The USA team that traveled to Mexico City in 1975 was looking to rebound the U.S. from its disappointing performance four years earlier when the USA failed to advance to the medal round despite a 2-1 preliminary record. This time the tournament setup had been altered, and for the first time in Pan American Games competition a round-robin format was used.

The 1975 USA group, coached by Marv Harshman of the University of Washington, relied on a balanced offensive attack that averaged 98.8 ppg. without an offensive "star," while compiling a perfect record of 9-0 and capturing the gold medal.

Future NCAA All-Americans Otis Birdsong and Ernie Grunfeld, headed the USA's balanced offensive attack, averaging 14.4 ppg. and 12.2 ppg., respectively, while little known and future NBA All-Star Robert Parish, Norm Cook and Johnny Davis also averaged double figures for the gold-medal USA team. Parish and Leon Douglas finished as the USA's leading rebounders.

Behind balanced scoring that saw all 12 USA players score, including 24 points from Cook, the U.S. opened the '75 Games with a 103-62 win over Argentina. Meeting host Mexico and playing in front of 15,000 at the Sports Palace, the USA whipped Mexico 99-70 as Birdsong scored 18 to lead the U.S.

Although Puerto Rico would earn the silver medal in 1975, it

proved no match for the U.S. as the Americans cruised to an 85-53 win behind Bridsong's 18 points. Limiting Venezuela to 10 first half points, the U.S. led 43-10 at halftime and sailed to an easy 97-32 win as Birdson and Douglas tossed in 15 and 14 points each. Playing its fifth game in six days, the USA continued to roll as Grunfield and Cook each recorded 12 points, and the U.S. posted an 87-62 win over defending gold medalist Brazil.

With the U.S. backcourt of Davis and Birdsong accounting for 19 and 18 points, respectively, the U.S. recorded a hard fought 84-73 victory over Canada. Cuba gave the U.S. its toughest test of the Games, but Parish dominated the inside in the USA's 84-78 victory. Parish, who scored 19 points and hauled down eight rebounds, limited Cuba's Pedro Chappe, who had been outstanding in Cuba's upset of the USA in 1971, to just 12 points and two rebounds.

Closing strong, the Virgin Islands were crushed 137-70 as Bruce Parkinson led the way with 25 points, and nine U.S. players scored in double digits. Behind 17 points from 7-1 Wayne "Tree" Rollins, the U.S. finished with a 113-55 victory over the Bahamas, in a game in which all 11 available U.S. men scored and seven reached double digits.

NAME	POS	HGT	WGT	AGE	SCHOOL	HOMETOWN
Otis Birdsong	G	6-4	190	19	University of Houston	Winter Haven, FL
Phil Bond	G	6-2	175	21	University of Louisville	Louisville, KY
Norm Cook	F	6-9	210	20	University of Kansas	Lincoln, IL
Johnny Davis	G	6-3	173	19	University of Dayton	Detroit, MI
Leon Douglas	F	6-10	230	21	University of Alabama	Leighton, AL
Ernie Grunfeld	F	6-5	215	20	University of Tennessee	Forest Hills, NY
Joe Hassett	G	6-5	180	20	Providence College	Providence, RI
Tom LaGarde	F	6-10	225	20	University of North Carolina	New York, NY
Robert Parish	C	7-1	230	22	Centenary College	Shreveport, LA
Bruce Parkinson	G	6-2	180	21	Purdue University	Yorktown, IN
Rick Robey	C	6-10	230	19	University of Kentucky	New Orleans, LA
Wayne Rollins	C	7-1	235	20	Clemson University	Cordelle, GA

HEAD COACH: Marv Harshman, University of Washington **ASSISTANT COACH:** Jud Heathcote, Michigan State University

MANAGER: Duane Woltzen, Lakeland College

Bahamas

ATHLETIC TRAINER: Bob Beeten, Idaho State University

1975	USA	RESU	ILTS	(9-0)

1975 PAN AMERICAN GAMES FINAL STANDINGS

USA	103	Argentina	62	1.	United States (9-0)	7.	Argentina (3-6)
USA	99	Mexico	70	2.	Puerto Rico (7-2)*	8.	Venezuela (2-7)*
USA	85	Puerto Rico	53	3.	Brazil (7-2)*	9.	Bahamas (2-7)*
USA	97	Venezuela	32	4.	Mexico (5-4)*	10.	Virgin Islands (0-9)
USA	87	Brazil	62	5.	Cuba (5-4)*		
USA	84	Canada	73	6.	Canada (5-4)*		
USA	84	Cuba	78				
USA	137	Virgin Islands	70				

55

USA

^{*}Final standings determined by results between tied teams

	G	FGM-FGA	PCT	FTM-FTA	PCT	REB/AVG	PTS/AVG	AST
Otis Birdsong	8	51- 88	.580	13- 17	.765	1/ 0.1	115/ 14.4	2
Ernie Grunfeld	9	44- 75	.587	22- 30	.733	15/ 1.7	110/ 12.2	7
Robert Parish	9	43- 83	.518	16- 23	.696	36/ 4.0	102/ 11.3	2
Norm Cook	9	38- 83	.458	21- 29	.724	25/ 2.8	97/ 10.8	7
Johnny Davis	9	44- 91	.484	8- 12	.667	2/ 0.2	96/ 10.7	8
Bruce Parkinson	9	28- 47	.596	13- 16	.813	2/ 0.2	69/ 7.7	4
Leon Douglas	9	26- 61	.426	14- 27	.519	29/ 3.2	66/ 7.3	5
Joe Hassett	9	27- 52	.519	7- 8	.875	0/ 0.0	61/ 6.8	6
Wayne Rollins	9	27- 49	.551	6- 10	.600	18/ 2.0	60/ 6.7	1
Phil Bond	9	18- 44	.409	5- 6	.833	3/ 0.3	41/ 4.6	8
Tom LaGarde	9	17- 34	.500	7- 8	.875	16/ 1.8	41/ 4.6	2
Rick Robey	9	11- 26	.423	9- 16	.563	8/ 0.9	31/ 3.4	0
USA TOTALS	9	374-733	.510	141-202	.698	155/17.2	889/ 98.8	52
OPP. TOTALS	9	228-587	.389	111-169	.651	84/ 9.3	555/ 61.7	11



1975 USA MEN'S PAN AMERICAN GAMES TEAM

Kneeling (L-R): Bob Beeten, athletic trainer; Duane Woltzen, manager; Marv Harshman, head coach; Jud Heathcote, assistant coach. Standing (L-R): Bruce Parkinson; Johnny Davis; Joe Hassett; Norm Cook; Rick Robey; Leon Douglas; Wayne Rollins; Robert Parish; Tom LaGarde; Ernie Grunfeld; Otis Birdsong; Phil Bond.

SIXTH PAN AMERICAN GAMES -- 1971

Cali, Colombia July 25 - August 8, 1971

Cali, Colombia, was the site of the 1971 Pan American Games, and the Games proved to be an event that the United States would soon wish to forget. Despite a record of 2-1 in the preliminary round, the USA did not advance to the medal round and, for the first time in Pan American history, did not win the gold medal.

The 1971 Pan American Games basketball competition were marked by several controversies. The first controversy regarded the seeding of the teams by the organizing committee. Relying on three preliminary groups (two consisting of four teams, one consisting of five teams), the top two finishers of each preliminary group were to advance on to the medal round.

The four strongest teams heading into the competition were conceded to be Brazil, Cuba, Puerto Rico and the United States. But Brazil, Cuba and the United States were all placed in the same preliminary group. The three teams finished the preliminary round with identical records of 2-1, however, the USA was eliminated on the basis of margins of victory.

Adding further controversy was the knowledge that the only way Brazil and Cuba could advance over the U.S. was if Brazil defeated Cuba by five points in the final preliminary-round game. That's exactly what happened as Brazil won 73-68,

although Brazil had an 11-point lead with 1:50 remaining in the game.

Carrying a 24-game win streak into the 1971 Pan American Games competition, the United States' squad, despite having six players score in double figures, dropped its opening game to Cuba, 73-69. 6-7 Pedro Chappe, a 10-year veteran of the Cuban team, led his squad to the upset with 25 points.

The USA followed that loss with an 81-79 overtime win against Brazil, Brazil's only loss of the competition. 6-9 future NBA legend Bob McAdoo provided the U.S. with the winning margin, hitting a field goal with 15 seconds left in overtime. The USA's winning cause was further assisted by the USA's 15-of-19 shooting from the foul line.

Closing out its preliminary group play with a 128-48 thumping of Surinam, the USA, Brazil and Cuba all finished the preliminary rounds with identical 2-1 win-loss records. Relying on the point differentials between the tied teams (Brazil, Cuba, USA), the U.S. failed to advance on to the medal round. And so, for the first time in the history of the Pan American Games, a team other than the United States returned home with the gold medal as Brazil claimed the title with a narrow 73-71 defeat of Puerto Rico in the finals.

	197	1 US	SA M	EN'S	PAN	AMERICAN GAMES	ROSTER
NAME		POS	HGT	WGT	AGE	SCHOOL	HOMETOWN
Don Buse		G	6-4	190	20	University of Evansville	Holland, IN
Jim Chones		C	6-11	225	21	Marquette University	Racine, WI
Kenny Davis		G	6-1	170	22	Georgetown College	Paint Lick, KY
Jim Forbes		F	6-7	200	19	University of Texas-El Paso	El Paso, TX
Bob Ford		F	6-7	230	21	Purdue University	Evansville, IN
Dwight Jones		F	6-10	210	19	University of Houston	Houston, TX
Bob McAdoo		F	6-9	210	19	University of North Carolina	Greensboro, NC
Brian Taylor		G	6-3	185	20	Princeton University	Edison, NJ
Chuck Terry		F	6-6	210	20	Long Beach State University	Lakewood, CA
Paul Westphal		G	6-4	180	20	University of Southern California	Pine, AR
Henry Wilmore		G	6-3	175	20	University of Michigan	New York, NY
Luke Witte		C	7-0	245	20	Ohio State University	Alliance, OH

HEAD COACH: Jim Gudger, East Texas State University **ASSISTANT COACH:** John Bach, Penn State University **MANAGER:** J. Herbert Mols, Amherst, New York

ATHLETIC TRAINER: Byron Bird, Oklahoma State University

1971 USA RESULTS (2-1)

Cuba	73	USA	69	1.	Brazil (7-1)*	NA United States (2-1)*
USA	81	Brazil	79 (OT)	2.	Puerto Rico (7-1)	NA Canada (2-2)
USA	128	Suriname	48	3.	Cuba (5-3)*	NA Peru (1-2)
				4.	Mexico (4-4)	NA Colombia (1-3)
				5.	Argentina (5-4)	NA Haiti (0-3)
				6.	Panama (3-6)	NA Surinam (0-3)
						NA Virgin Islands (0-4)

Preliminary group final standings were determined by point differential in games between tied teams.

	\mathbf{G}	FGM-FGA	PCT	FTM-FTA	PCT	PTS/AVG
Brian Taylor	3	14- 39	.359	12- 16	.750	40/ 13.3
Dwight Jones	3	12- 22	.545	12- 16	.750	36/ 12.0
Jim Chones	3	14- 34	.412	6- 7	.857	34/ 11.3
Paul Westphal	3	14- 24	.583	2- 2	1.000	30/ 10.0
Chuck Terry	3	13- 24	.542	2- 4	.500	28/ 9.3
Henry Wilmore	3	11- 23	.478	2- 2	1.000	24/ 8.0
Bob Ford	2	10- 15	.667	2- 2	1.000	22/ 11.0
Bob McAdoo	2	11- 24	.458	0- 2	.000	22/ 11.0
Don Buse	1	7- 9	.778	0- 0		14/ 14.0
Luke Witte	2	5- 10	.500	0- 0		10/ 5.0
Kenny Davis	3	4- 14	.286	2- 4	.500	10/ 3.3
Jim Forbes	2	3- 9	.333	2- 2	1.000	8/ 4.0
USA TOTALS	3	118-247	.478	42- 57	.737	278/ 92.7
OPP. TOTALS	3					200/ 66.7



1971 USA MEN'S PAN AMERICAN GAMES TEAM

Front Row (L-R): John Bach, assistant coach; Byron Bird, athletic trainer; J. Herbert Mols, manager; Jim Gudger, head coach. Middle Row (L-R): Henry Wilmore; Brian Taylor; Don Buse; Paul Westphal; Kenny Davis.

Back Row (L-R): Chuck Terry; Dwight Jones; Jim Chones; Luke Witte; Bob McAdoo; Jim Forbes; Bob Ford.

FIFTH PAN AMERICAN GAMES -- 1967

Winnipeg, Canada July 24 - August 6, 1967

The United States' 131-43 opening victory over Colombia was an early indication of just how powerful this team would be.

The USA swept through the preliminary and medal rounds to capture the '67 Games gold medal with an unblemished record of 9-0. Winning its nine games by an average margin of victory of 43.6 points, the U.S. extended its Pan American Games winning streak to 24 straight games.

The United States' squad, which was coached by Hal Fischer who had guided the 1951 USA Pan American Games team to its gold medal finish, was led by the all-around play of two-time Louisville All-American (1968, 1967) and future NBA all-star Wes Unseld. Unseld's 11.6 ppg. average (third on the team), along with his rebounding and passing helped lead the USA to its gold medal finish.

However, Unseld was not the only future NBA standout to contribute heavily to the 1967 squad. 6-3 Jo Jo White, who would go on to star on the 1968 USA Olympic team and in the NBA, and Darel Carrier of Western Kentucky University also were key factors as they topped the USA in scoring with averages of 13.9 ppg. and 12.0 ppg., respectively.

The Americans dominated their preliminary round opponents, easily winning all four games by a dominating margin of victory that was over 55 points per contest.

Opening the preliminary round with an 131-43 thumping of Colombia, the U.S. squad finished the preliminary round with three additional impressive one-sided victories. Pounding Peru 93-37, the U.S. ran roughshould over Panama 122-73, and closed out the preliminary round with an 80-52 decision over Puerto Rico.

The medal round proved almost as easy as the U.S. sailed past its competition to claim the gold. Leading Cuba by just four points at half, 40-36, behind the play of Carrier, the U.S. broke the game open in the second half and went on to claim a 91-71 win, with Carrier accounting for 32 points. Panama was handed a 90-44 setback by the U.S. contingent, and with five U.S. players scoring in double figures, the U.S. easily discarded of Puerto Rico for the second time, 89-53.

Argentina was unable to slow the U.S. in a 106-55 loss, and the U.S. locked up the gold medal by defeating Mexico 93-74.

196	7 US	SA M	EN'S	PAN	AMERICAN GAMES	ROSTER
NAME	POS	HGT	WGT	AGE	AFFILIATION / SCHOOL	HOMETOWN
Raymond Carey	F	6-7	205	24	Phillips 66ers / Missouri	Cameron, MO
Darel Carrier	G	6-3	185	26	Phillips 66ers / Western Kentucky	Bristow, KY
John Clawson	G	6-4	200	22	U.S. Armed Forces / Michigan	Naperville, IL
Lloyd (Sonny) Dove	F	6-7	188	21	St. John's University	Springfield Gardens, NY
Calvin Fowler	G	6-1	170	26	Akron Goodyears / St. Francis	Akron, OH
Henry Logan	C/F	6-0	185	21	Western Carolina	Ashville, NC
Kendall Rhine	C	6-11	220	24	Phillips 66ers / Rice	Dupo, IL
Michael Silliman	F	6-6	230	22	U.S. Military Academy	Louisville, KY
Steve Sullivan	G	6-8	200	22	Georgetown University	East Orange, NJ
Wes Unseld	C	6-8	240	21	University of Louisville	Louisville, KY
Joseph (Jo Jo) White	G	6-3	190	20	University of Kansas	St. Louis, MO
Jim Williams	C	6-8	210	23	Chicago Jamaco Saints / Temple	Norristown, PA

HEAD COACH: Hal Fischer, U. S. Army (San Francisco, Calif.) **ASSISTANT COACH:** John Kundla, University of Minnesota **MANAGER:** Charles Bloedorn, Akron Goodyears (OH)

1967 USA RESULTS (9-0)

USA	131	Colombia	43	1. United States (5-0) 7. Brazil (2-0)				
USA	93	Peru	37	2. Mexico (4-1) 8. Peru (1-1)				
USA	122	Panama	73	3. Panama (2-3)* 9. Canada (0-2)				
USA	80	Puerto Rico	52	4. Cuba (2-3)* 10. #Colombia				
FINAL R	ROUND			5. Puerto Rico (1-4)*				
USA	91	Cuba	71	6. Argentina (1-4)*				
USA	90	Panama	44					
USA	89	Puerto Rico	53	*Final standings determined by results between tied teams				
USA	106	Argentina	55	#Colombia did not advance into the Consolation Round.				
USA	93	Mexico	74	NOTE: Team records reflect results from Final Round or Consolation Round games ly.				

	G	FGM-FGA	PCT FTM-FTA PCT	PTS/AVG
Joseph White	9	59-	7-	125/ 13.9
Darel Carrier	9	45-	18-	108/ 12.0
Wes Unseld	9	42-	20-	104/ 11.6
Henry Logan	9	36-	17-	89/ 9.9
Mike Silliman	9	34-	21-	89/ 9.9
Calvin Fowler	9	30-	14-	74/ 8.2
Jim Williams	9	32-	8-	72/ 8.0
Lloyd Dove	9	31-	6-	68/ 7.6
Raymond Carey	9	30-	2-	62/ 6.9
Kendall Rhine	9	17-	15-	49/ 5.4
John Clawson	9	16-	10-	42/ 4.7
Steve Sullivan	9	5-	3-	13/ 1.4
USA TOTALS	9	377-	141-	895/ 99.4
OPP. TOTALS	9	206-	90-	502/ 55.8



1967 USA MEN'S PAN AMERICAN GAMES TEAM

Standing (L-R): Charles Bloedorn, manager; John Kundla, assistant coach; Raymond Carey; Lloyd Dove; Jim Williams; Kendall Rhine; Wes Unseld; Steve Sullivan; Hal Fischer, head coach.

Middle Row (L-R): J. Smith, athletic trainer; Michael Silliman; Darel Carrier; Joseph White; John Clawson; Calvin Fowler; Henry Logan.

Sitting Row (L-R): Scotty Paules; Wayne Fischer, student manager.

FOURTH PAN AMERICAN GAMES -- 1963

Sao Paulo, Brazil April 20 - May 5, 1963

The United States entered the 1963 Pan American Games in Sao Paulo, Brazil, with the goal of winning the USA's fourth gold medal in as many tries. Winning six games by an average margin of almost 30 points, the USA successfully defended its championship, captured the gold medal and extended its Pan American Games winning streak to 15 consecutive games. But, as had been the case in each of the previous Pan American Games, the USA's gold medal did not come easily.

Head coach Garland Pinholster of Oglethorpe (GA) University guided the squad to one impressive win after another. The closest contest for the American cagers in their six games was a 12-point victory over Brazil.

Opening against Puerto Rico, 6-8 Ohio State junior all-American Gary Bradds scored a team high 17 points, and 6-10 future NBA all-star Willis Reed tossed in 15 points as the U.S. handled Puerto Rico 93-65.

Behind a 14-point effort from Bradds and 12 points from both Melvin Peterson and Jerry Shipp, the U.S. ran by Canada 80-47. Shipp and 6-4 Edgar Smallwood accounted for 18 and 14 points, respectively, as the Americans overwhelmed Peru 104-56. A balanced scoring effort that saw every USA player score was key in the USA's 65-52 win over Uruguay, and Mexico was little problem as Shipp and Lucious Jackson each scored 18

points to pace the U.S. to its 96-54 win.

Facing host Brazil in the final, it was reported that an estimated 30,000 fans jammed the 18,500 capacity stadium for the gold medal game. Leading by five points at half, 36-31, the U.S. team pulled away in the third quarter and went on to record a 78-66 victory. Shipp led the USA with a game high 22 points, however, it was the smallest member of the U.S. squad, 5-8 Vincent Ernst of Providence College, who was credited for paving the way for the U.S. victory over Brazil. Scoring a total of 24 points in the USA's first five games, Ernst accounted for 12 points in the final and was credited with numerous assists and steals, while limiting Brazil's two-time Olympian Wlamir Marques to just six points in the first three quarters of play.

However, the game was not without controversy. Following a scuffle between a Brazilian and USA player late in the game, the crowd proceeded to litter the floor with oranges, paper, ice cream cones and other debris delaying the game's conclusion.

The 6-6 Shipp and 6-6 Donald Kojis led the gold medal winners averaging 15.0 ppg. and 11.5 ppg., respectively, while 6-8 Bradds, 6-3 Melvin Gibson and Reed rounded out the USA balanced offensive attack. Unfortunately, Walter Torrence was forced to return to the United States after playing in the first three games of the tournament because of a death in the family.

1963 USA MEN'S PAN AMERICAN GAMES ROSTER								
NAME	POS	HGT	WGT	AGE	AFFILIATION / SCHOOL	HOMETOWN		
Bunk Adams	G	6-3	205	23	U.S. Armed Forces / Ohio	Toledo, OH		
Gary Bradds	C	6-8	208	22	Ohio State University	Jamestown, OH		
Vincent Ernst	G	5-8	165	21	Providence College	Jersey City, NJ		
Melvin Gibson	G	6-3	180	22	Western Carolina University	Rockingham, NC		
Lucious Jackson	C	6-9	230	22	Pan American University	Beaumont, TX		
Donald Kojis	F	6-6	200	24	Phillips 66ers / Marquette	West Allis, WI		
Cleveland McKinney	G	6-3	190	21	U.S. Armed Forces / McClymond H.S.	Oakland, CA		
Melvin Peterson	F	6-5	190	25	U.S. Armed Forces / Wheaton	Wallace, MI		
Willis Reed	C	6-10	245	20	Grambling State University	Bernice, LA		
Jerry Shipp	F	6-6	165	28	Phillips 66ers / SE Oklahoma State	Blue, OK		
Edgar Smallwood	F	6-4	190	25	U.S. Armed Forces / Evansville	Louisville, KY		
Walter Torrence	G	6-2	180	26	U.S. Armed Forces / UCLA	Sacramento, CA		

HEAD COACH: Garland Pinholster, Oglethorpe University **ASSISTANT COACH:** Henry Vaughn, Akron Goodyears (OH)

MANAGER: Robert Brown, West Virginia University


1963 USA RESULTS (6-0)

		• •		
USA	93	Puerto Rico	65	
USA	80	Canada	47	
USA	104	Peru	56	
USA	65	Uruguay	52	
USA	96	Mexico	54	
USA	78	Brazil	66	

- 1. United States (6-0)
- 2. Brazil (5-1)
- 3. Puerto Rico (4-2)
- 4. Uruguay (2-4)*
- 5. Peru (2-4)*
- 6. Canada (1-5)*
- 7. Mexico (1-5)*

^{*}Final standings determined by results between tied teams.

	G	FGM-FGA	PCT FTM-FTA	PCT	PTS/AVG
Jerry Shipp	6	42-	6- 8	.750	90/ 15.0
Donald Kojis	6	27-	15- 25	.600	69/ 11.5
Gary Bradds	6	19-	16- 22	.727	54/ 9.0
Melvin Gibson	6	18-	15- 21	.714	51/ 8.5
Willis Reed	6	20-	11- 16	.688	51/ 8.5
Melvin Peterson	6	17-	8- 12	.667	42/ 7.0
Lucious Jackson	6	19-	3- 10	.300	41/ 6.8
Vincent Ernst	6	14-	8- 10	.800	36/ 6.0
Walter Torrence	3	5-	8- 11	.727	18/ 6.0
Edgar Smallwood	6	13-	6- 6	1.000	32/ 5.3
Cleveland McKinney	6	12-	0- 0		24/ 4.0
Bunk Adams	6	1-	6- 13	.462	8/ 1.3
USA TOTALS	6	207-	102-154	.662	516/ 86.0
OPP. TOTALS	6	132-	76-117	.650	340/ 56.7



1963 USA MEN'S PAN AMERICAN GAMES TEAM

Front Row (L-R): Garland Pinholster, head coach; Robert Brown, manager; Henry Vaughn, assistant coach.

Middle Row (L-R): Bunk Adams; Vincent Ernst; Melvin Gibson; Cleveland McKinney; Melvin Peterson; Edgar Smallwood.

Back Row (L-R): Lucious Jackson; Jerry Shipp; Willis Reed; Gary Bradds; Donald Kojis.

Not Pictured: Walter Torrence.

THIRD PAN AMERICAN GAMES -- 1959

Chicago, Illinois, USA August 27 - September 7, 1959

Held in Chicago, Illinois, 1959 marked the first time that the Pan American Games were held in the USA. Coach Fred Schaus of West Virginia and his 14-member squad marched through the competition with a perfect 6-0 record to capture the USA's third consecutive Pan American Games basketball gold.

For the first time in Pan American Games competition, the USA team was selected in the same manner as the 1956 U.S. Olympic team was. Two all-star teams, one of college players selected by a special committee at the end of the NCAA Tournament and a service squad chosen after the inter-service tournament, plus the first two teams in the National AAU Tournament, met in a three night round-robin tournament.

The college all-stars topped the competition with a 3-0 record and were followed by the AAU Phillips 66ers (2-1), Wichita Vickers (1-2) and the Armed Forces (0-3). The two AAU teams had been further strengthened by the addition of players from other AAU teams that competed in the AAU Tournament. From the tryout, five collegians were selected, three players from the U.S. Armed Forces and six players from AAU teams were named to the 1959 U.S. Pan American Games roster. Schaus, who directed the College All-Stars, was named head coach and Warren Womble of the AAU Peoria Caterpillars, who had served as head coach of the 1952 USA Olympic team, served as Schaus' assistant.

Led by then standout collegians and future NBA legends Oscar Robertson and Jerry West, the closest any team came to the United States was 14 points when Brazil fell to the U.S. men 93-79 in the final contest. Boasting a high powered offense, the USA team also featured a solid defense which limited four of its six opponents to fewer than 58 points. The U.S. squad won their six games by an average of 39.5 points.

Opening against Canada, Robertson scored 21 points and West added 15 more as the U.S. earned a 93-73 victory. A balanced offensive attack that saw 13 of 14 USA players score lifted the Americans past Puerto Rico 89-57. Cuba was no problem as the U.S., behind 19 points from Daniel Swartz, sailed to a 114-46 win. El Salvador fell 101-42 to the USA squad as Burdette Haldorson led the U.S. with 14 points. Mexico was next to fall as Jack Adams tossed in 15 points in the USA's 101-57 win.

In its closest encounter, a 93-79 victory, the U.S. broke open its contest with Brazil early, commanding a 11-4 lead after just four minutes, a 27-11 advantage after 10 minutes and a 51-35 lead at halftime. The "Big O" (Robertson) led the U.S. with 29 points and played just three quarters, while George BonSalle added 19 points, and West and Gary Thompson each scored 11.

The 6-5 Robertson, a three-time college All-American at Cincinnati (1958-60) led the team in scoring, averaging 16.5 ppg., while the 6-3 West, a two-time college All-American at West Virginia (1959-60), averaged 11.3 ppg. Swartz also averaged in double figures for the USA, at 10.2 ppg.

1959 USA MEN'S PAN AMERICAN GAMES ROSTER								
NAME	POS	HGT	WGT	AGE	AFFILIATION / SCHOOL	HOMETOWN		
Jack Adams	G	6-4	184	24	U.S. Armed Forces / E. Kentucky	London, KY		
George BonSalle	C	6-8	225	24	Phillips 66ers / Illinois	Chicago, IL		
Robert Boozer	C	6-8	220	21	Kansas State University	Omaha, NE		
Richard Boushka	F	6-5	220	25	Wichita Vickers / St. Louis	St. Louis, MO		
Leo Byrd	G	6-1	170	21	Marshall University	Huntington, WV		
William Evans	G	6-1	170		Phillips 66ers / Kentucky	Berea, KY		
Donald Goldstein	F	6-5	185	22	University of Louisville	New York, NY		
Burdette Haldorson	F	6-8	207	25	Phillips 66ers / Colorado	Austin, MN		
Robert Jeangerard	F	6-3	197	26	U.S. Armed Forces / Colorado	Wilmette, IL		
Oscar Robertson	F	6-5	197	20	Cincinnati University	Indianapolis, IN		
Adrian Smith	G	6-0	175	22	U.S. Armed Forces / Kentucky	Farmington, KY		
Daniel Swartz	F	6-4	190	24	Wichita Vickers / Morehead State	Owingsville, KY		
Gary Thompson	G	5-10	160	23	Chicago Jamaco Saints / Iowa State	Roland, IA		
Jerry West	G	6-3	175	20	West Virginia University	Cabin Creek, WV		

HEAD COACH: Fred Schaus, West Virginia University

ASSISTANT COACH: Warren Womble, Peoria Caterpillars (IL)

MANAGER: William Dye, University of Washington

1959 USA RESULTS (6-0) 1959 PAN AMERICAN GAMES FINAL STANDINGS

USA	93	Canada	73	1.	United States (6-0)
USA	89	Puerto Rico	57	2.	Puerto Rico (4-2)*
USA	114	Cuba	46	3.	Brazil (4-2)*
USA	101	El Salvador	42	4.	Mexico (4-2)*
USA	101	Mexico	57	5.	Canada (2-4)
USA	93	Brazil	79	6.	Cuba (1-5)
				7.	El Salvador (0-6)

^{*}Final standings determined by point differential between tied teams.

	G	FGM-FGA	PCT	FTM-FTA	PCT	PTS/AVG
Oscar Robertson	6	38- 66	.576	23- 33	.697	99/ 16.5
Jerry West	6	25- 59	.424	18- 26	.692	68/ 11.3
Daniel Swartz	6	22- 47	.468	17- 22	.773	61/ 10.2
George BonSalle	6	20- 43	.465	12- 15	.800	52/ 8.7
Jack Adams	6	19- 36	.528	13- 19	.684	51/ 8.5
Burdette Haldorson	6	18- 47	.383	14- 20	.700	50/ 8.3
Robert Boozer	6	20- 43	.465	6- 15	.400	46/ 7.7
Gary Thompson	6	18- 38	.474	7- 9	.778	43/ 7.2
Richard Boushka	5	12- 28	.429	9- 15	.600	33/ 6.6
Adrian Smith	5	12- 17	.706	7- 8	.875	31/ 6.2
William Evans	5	10- 18	.556	3- 9	.333	23/ 4.6
Robert Jeangerard	4	7- 17	.412	3- 4	.750	17/ 4.3
Leo Byrd	4	4- 9	.444	2- 4	.500	10/ 2.5
Donald Goldstein	4	3- 20	.150	1- 3	.333	7/ 1.8
USA TOTALS	6	228-488	.467	135-202	.668	591/ 98.5
OPP. TOTALS	6	132-417	.317	90-146	.616	354/ 59.0



1959 USA MEN'S PAN AMERICAN GAMES TEAM

Kneeling (L-R): William Evans; Adrian Smith; Leo Byrd; Robert Jeangerard; Richard Boushka; Jerry West; Gary Thompson. Standing (L-R): Warren Womble, assistant coach; William Dye, Manager; Jack Adams; Oscar Robertson; Donald Goldstein; Burdette Haldorson; George BonSalle; Robert Boozer; Daniel Swartz; Fred Schaus, head coach; Thomas Farrell.

SECOND PAN AMERICAN GAMES -- 1955

Mexico City, Mexico March 12-26, 1955

After capturing the gold medal in the inaugural Pan American Games, the United States entered the 1955 Games at Mexico City, Mexico, eager to repeat. Although the USA suffered its first defeat in Pan American competition, the team regrouped and won its final three games to capture the 1955 gold medal.

As was the case in 1951, selection of the 1955 USA Pan American Games basketball team was again no easy task. Originally, the U.S. Olympic Committee announced that the 1955 Pan American Games team would consist of five AAU players, four college players and five players from the Armed Forces.

But because of the game's March competition dates, college student-athletes could not compete. Instead, the U.S. Olympic Committee decided that the 1955 team would consist of seven players from the AAU and seven players from the U.S. Armed Forces. The 1954 AAU champion Peoria Caterpillars were unavailable because they were representing the USA at the 1955 World Championship, so the 1954 AAU runner-up Grihalva Buicks of San Diego, Calif., were chosen. A camp featuring 20 of the Armed Forces' top players was held at Wright-Patterson Air Force Base (OH) to determine the Armed Forces' seven players.

A series of games between the Grihalva Buicks and the Armed Forces took place in San Diego to determine who would serve as head coach. Lt. Norman Pilgrim was selected as the head coach after his armed forces team claimed two wins over the AAU team, and AAU coach Fon Johnson was named the assistant.

Opening the round-robin competition facing Brazil, the U.S. led 30-27 at half and broke the game wide open in the second half and went on to claim a 78-49 win as Melvin Kelley and Donald Byrd paced the U.S. with 14 and 13 points each. Facing Argentina next, the USA squad fell behind early and at half trailed 29-23. Argentina expanded its lead to as many as 12 midway in the third quarter, but the U.S. rallied and took a one-point lead with about a minute to play. However, three consecutive turnovers doomed the U.S. to its first loss, 54-53. Byrd led the U.S. with 19 points, while Robert Williams added 14.

The U.S. regrouped to claim convincing wins in its final three games. Behind Robert Kenney's 17 points and 15 points from John Hoverder, the U.S. easily disposed of host Mexico 85-55. Cuba proved no problem either, and the Americans won 84-56 as Williams poured in 24 points to lead the way. The USA's final game was another lopsided victory as the U.S. captured a 72-29 win over Venezuela. Williams scored 16 points, and 12 of the USA's 14 players scored.

Thanks to Brazil's 61-57 win over Argentina, the United States, Brazil and Argentina all finished with identical records of 4-1 and in a three-way tie for first. The final medal standings were determined on the point spread between the three teams in their games against each other. Relying on this system, the United States was declared the winner of the gold medal with a plus 28, while Argentina, with a minus three, earned the silver and Brazil, minus 25, was awarded the bronze.

	1955	5 US	A M	EN'S	PAN	AMERICAN GAMES F	ROSTER
NAME		POS	HGT	WGT	AGE	AFFILIATION/SCHOOL	HOMETOWN
Donald Byrd		G	6-3	170		U.S. Armed Forces / Central H.S.	Cleveland, OH
Ron Faulkner		C/F	6-5	215		Grihalva Buicks / Pepperdine	Anaheim, CA
James Hoverder		F	6-6	185	24	Grihalva Buicks / Cent. Mo. State	Kansas City, MO
Melvin Kelley		G	6-0	170	21	U.S. Armed Forces / Kansas	McClune, KS
Robert Kenney		G	6-2	185	20	U.S. Armed Forces / Kansas	Winfield, KS
Robert LeBuhn		F	6-4	205		Grihalva Buicks / Northwestern	Davenport, IA
Kenneth Leslie		F	6-2		29	Grihalva Buicks / San Diego	San Francisco, CA
Locke Olson		F	6-6	185	29	Grihalva Buicks / Pomona College	Upland, CA
James Paxson		F	6-6	198	22	U.S. Armed Forces / Dayton	Springfield, OH
James Poole		G	6-0	175	22	Grihalva Buicks / San Diego State	Long Beach, CA
Paul Rundell		G	6-3	170	26	Grihalva Buicks / San Diego State	Lakewood, OH
Cecil Silas		F	6-6	180	22	U.S. Armed Forces / Georgia Tech	Miami, FL
Alva Wilfong		F	6-2	185		U.S. Armed Forces / Memphis State	Puxico, MO
Robert Williams		F	6-6	230	24	U.S. Armed Forces / Florida A&M	•

HEAD COACH: Lt. Norman Pilgrim, U. S. Armed Forces (Sheppard Air Force Base)

ASSISTANT COACH: Fon Johnson, Grihalva Buicks (San Diego, Calif.)

MANAGER: Maj. Roy Johnson, U.S. Air Force

1955 USA RESULTS (4-1)

USA	78	Brazil	49
Argentina	54	USA	53
USA	85	Mexico	55
USA	84	Cuba	56
USA	72	Venezuela	29

- 1. United States (4-1)*
- 2. Argentina (4-1)*
- 3. Brazil (4-1)*
- 4. Mexico (2-3)
- 5. Cuba (1-4)
- 6. Venezuela (0-5)

^{*}Final standings determined by point differential between tied teams.

	G	FGM-FGA	PCT	FTM-FTA	PCT	PTS/AVG
Robert Williams	5	24-		22- 34	.647	70/ 14.0
Robert Kenney	5	27-		8- 17	.471	62/ 12.4
Donald Byrd	5	20-		8- 11	.727	48/ 9.6
James Hoverder	5	17-		9- 12	.750	43/ 8.6
Alva Wilfong	5	14-		8- 15	.533	36/ 7.2
Melvin Kelley	5	12-		10- 14	.714	34/ 6.8
Cecil Silas	4	8-		4- 6	.667	20/ 5.0
Ron Faulkner	5	10-		3- 5	.600	23/ 4.6
James Paxson	5	3-		10- 14	.714	16/ 3.2
Kenneth Leslie	4	5-		2- 8	.250	12/ 3.0
Paul Rundell	2	0-		3- 3	1.000	3/ 1.5
Locke Olson	3	2-		0- 2	.000	4/ 1.3
James Poole	3	0-		1- 3	.333	1/ 0.3
Robert LeBuhn	1	0-		0- 0		0/ 0.0
USA TOTALS	5	142-		88-144	.611	372/ 74.4
OPP. TOTALS	5	87-		69-139	.496	243/ 48.6



1955 USA MEN'S PAN AMERICAN GAMES TEAM

Front Row (L-R): James Acton; Robert Kenney; James Poole; Robert LeBuhn; Kenneth Leslie; Alva Wilfong; Fon Johnson, assistant coach; Lt. Norman Pilgrim, head coach.

Middle Row (L-R): Harry Henshal; Ron Faulkner; James Hoverder; Lou Wilke, AAU; James Paxson; Robert Williams; Cecil Silas. Back Row (L-R): Marty Broussard; Melvin Kelley; Paul Rundell; Locke Olson; Donald Byrd; Maj. Roy Johnson, manager.

FIRST PAN AMERICAN GAMES -- 1951

Buenos Aires, Argentina February 25 - March 8, 1951

As an international power, the United States was the favorite to win the gold medal at the first Pan American Games, held in 1951 in Buenos Aires, Argentina. Behind the expertise of co-coaches Hal Fischer of the AAU Blue 'n Gold (Oakland, Calif.) and John Longfellow of Indiana State, the USA proved everyone right as it rolled to a 6-0 record and the inaugural Pan American gold medal.

Selection of the U.S. team may have been the USA's biggest hurdle. With competition slated for February - March, many college student-athletes could not participate because of classes. Because the Games' dates were announced too late for tryouts, the Olympic Basketball Committee decided to select two coachmanagers and a team of 14 with seven from the NCAA and seven from the AAU. The committee's first choice to represent the NCAA was the 1950 NCAA tournament champion (NYCC), with the runner-up a second choice. Third choice was the winner of the 1950 NIT Tournament (NYCC), and the winner of the NAIB Tournament was the fourth alternative. After NYCC and Bradley turned down the offer to participate, NAIB champ, Indiana State, accepted. The Phillips Oilers, winners of the national AAU tournament in Denver in 1950, also declined, so the AAU's runner-up team, Blue 'n Gold, agreed to go along

with their coach Hal Fischer.

The U.S. team relied on strong rebounding and the fast-break to power its offense and played aggressive man-to-man defense. After defeating its first five opponents rather easily, the average margin of victory in the first five games was more than 25 points, and the United States faced host Argentina in the final.

Played at 1 a.m., more than 25,000 fans packed Luna Park Arena, and it was reported thousands more waited outside. The gold medal game appeared to be a run-away as the USA team jetted out to a 26-8 lead. But foul trouble began to slow the Americans, and by the half the U.S. lead had dwindled to 29-23. Four of the USA's top players fouled out early in the second half (Barksdale, Faszholz, Powell and Leslie), and with just four minutes left, the U.S. held a narrow 50-48 lead. Turning to the stall, the USA escaped with a 57-51 win to capture the first men's basketball gold medal of the Pan American Games.

The United States' inaugural Pan American Games team was led by the scoring of Blue 'n Gold team members Donald Barksdale and Charles O'Neill. Barksdale poured in 22.5 ppg., while O'Neill added 10.7 ppg. To this day, Barksdale remains the only USA player to average more than 20 ppg. in the Pan American Games.

195	51 US	SA M	EN'S	PAN	AMERICAN GAMES R	OSTER
NAME	POS	HGT	WGT	AGE	AFFILIATION/SCHOOL	HOMETOWN
Roger Adkins	G	6-0	168	20	Indiana State University	Martinsville, IN
Richard Atha	G	6-2	185	19	Indiana State University	Otterbein, IN
Richard Babcock	G	6-2	169	28	Indiana State University	Evansville, IN
Donald Barksdale	C	6-6	201	26	Oakland Blue 'n Gold / UCLA	Oakland, CA
Richard Faszholz	G	6-5	210	27	Oakland Blue 'n Gold	Berkeley, CA
Robert Gilbert	F	6-5	192	21	Indiana State University	Terre Haute, IN
Thomas Kern	G	5-8	150	20	Indiana State University	Elkhart, IN
Eugene Lambdin	G	5-11	169	19	Indiana State University	Elkhart, IN
Kenneth Leslie	F	6-2	170	25	Oakland Blue 'n Gold / San Diego	San Francisco, CA
Edward Longfellow	G	5-10	151	23	Indiana State University	Elkhart, IN
Clifford Murray	G	6-2	167	19	Indiana State University	Elkhart, IN
Charles O'Neill	G	6-3	180	19	Oakland Blue 'n Gold / Arkansas Tech	San Francisco, CA
James Powell	F	6-5	190	19	Oakland Blue 'n Gold	San Francisco, CA
Neil Turner	F	6-4	180	20	Oakland Blue 'n Gold / W. Kentucky	San Francisco, CA

CO-HEAD COACH: Hal Fischer, Oakland Blue 'n Gold (CA) **CO-HEAD COACH:** John Longfellow, Indiana State University

1951 USA RESULTS (6-0)

1951 PAN AMERICAN GAMES FINAL STANDINGS

USA	74	Ecuador	52	1.	United States (5-0)	6.	Panama (1-4)*
USA	77	Cuba	59	2.	Argentina (4-1)	7.	Paraguay (2-1)*
USA	90	Panama	55	3.	Cuba (2-3)*	8.	Mexico (2-1)*
USA	69	Chile	50	4.	Brazil (2-3)*	9.	Ecuador (2-1)*
USA	74	Brazil	42	5.	Chile (1-4)*	10.	Colombia (0-3)
USA	57	Argentina	51				

^{*}Final standings determined by point differential between tied teams.

NOTE: Records reflect results from final round or consolation round games only.

	G	FGA-FGM	PCT	FTM-FTA	PCT	REB/AVG	PTS/AVG
Donald Barksdale	6						135/ 22.5
Charles O'Neill	6						64/ 10.7
James Powell	6						51/ 8.5
Kenneth Leslie	6						44/ 7.3
Robert Gilbert	6						32/ 5.3
Edward Longfellow	6						32/ 5.3
Richard Atha	6						26/ 4.3
Richard Faszholz	6						15/ 2.5
Neil Turner	3						7/ 2.3
Richard Babcock	6						12/ 2.0
Clifford Murray	6						12/ 2.0
Roger Adkins	5						9/ 1.8
Thomas Kern	3						2/ 0.7
Eugene Lambdin	2						0.0
USA TOTALS	6	•		•		•	441/ 73.5
OPP. TOTALS	6						309/ 51.5



1951 USA MEN'S PAN AMERICAN GAMES TEAM

Kneeling (L-R): Neil Turner; Thomas Kern; Edward Longfellow; Eugene Lambdin; Kenneth Leslie; Roger Adkins; Richard Babcock. Standing (L-R): Hal Fischer, co-head coach; Charles O'Neill; Richard Atha; James Powell; Donald Barksdale; Robert Gilbert; Richard Faszholz; Clifford Murray; John Longfellow, co-head coach.

Men's Pan American Games Summary Of Finishes

	GOLD	SILVER	BRONZE
United States	8	3	1
Brazil	4	2	5
Argentina	1	2	0
Puerto Rico	1	4	3
Mexico	0	2	1
Dominican Republic	0	1	0
Cuba	0	0	3
Panama	0	0	1

Men's Pan American Games Year-By-Year Final Standings

	1951	1955	1959	1963	1967	1971	1975	1979	1983	1987	1991	1995	1999	2003
1.	USA	USA	USA	USA	USA	BRA	USA	USA	USA	BRA	PUR	ARG	BRA	BRA
2.	ARG	ARG	PUR	BRA	MEX	PUR	PUR	PUR	BRA	USA	MEX	USA	USA	DOM
3.	CUB	BRA	BRA	PUR	PAN	CUB	BRA	BRA	MEX	PUR	USA	BRA	PUR	PUR
4.	BRA	MEX	MEX	URU	CUB	MEX	MEX	CUB	CAN	MEX	CUB	URU	ARG	USA
5.	CHI	CUB	CAN	PER	PUR	ARG	CUB	CAN	ARG	CAN	BRA	MEX	CAN	MEX
6.	PAN	VEN	CUB	CAN	ARG	PAN	CAN	ARG	PUR	PAN	VEN	PUR	DOM	ARG
7.	PAR		ELS	MEX	BRA	*USA	ARG	PAN	CUB	URU	ARG		CUB	CAN
8.	MEX				PER	*CAN	VEN	MEX	VEN	VEN	URU		URU	URU
9.	ECU				CAN	*PER	BAH	DOM	DOM	ARG	BAH			
10.	COL				COL	*COL	VIR	VIR		VIR	CAN			
11.						*HAI								
12.						*SUR								
13.						*VIR								

^{*}Teams did not advance to medal round

LEGEND: ARG-Argentina; BAH-Bahamas; BRA-Brazil; CAN-Canada; CHI-Chile; COL-Colombia; CUB-Cuba; DOM-Dominican Republic; ECU-Ecuador; ELS-El Salvador; HAI-Haiti; MEX-Mexico; PAN-Panama; PAR-Paraguay; PER-Peru; PUR-Puerto Rico; SUR-Surinam; URU-Uruguay; USA-United States of America; VEN-Venezuela; VIR-Virgin Islands.

	Men's Pan	American Games Head	Coaches
YEAR	SITE	USA HEAD COACH	FINAL RECORD / MEDAL
2003	Santa Domingo, Dominican Rep.	Tom Izzo, Michigan State University	2-3 / Fourth Place
1999	Winnipeg, Canada	Mo McHone, Sioux Falls Skyforce (SD)	4-1 / Silver Medal
1995	Mar del Plata, Argentina	Mike Thibault, Omaha Racers (NE)	4-3 / Silver Medal
1991	Havana, Cuba	Gene Keady, Purdue University (IN)	6-1 / Bronze Medal
1987	Indianapolis, Indiana, USA	Denny Crum, University of Louisville (KY)	6-1 / Silver Medal
1983	Caracas, Venezuela	Jack Hartman, Kansas State University	8-0 / Gold Medal
1979	San Juan, Puerto Rico	Bob Knight, Indiana University	9-0 / Gold Medal
1975	Mexico City, Mexico	Mary Harshman, University of Washington	9-0 / Gold Medal
1971	Cali, Colombia	Jim Gudger, East Texas State University	2-1 / NA
1967	Winnipeg, Canada	Hal Fischer, U. S. Army (CA)	9-0 / Gold Medal
1963	Sao Paulo, Brazil	Garland Pinholster, Oglethorpe University (GA)	6-0 / Gold Medal
1959	Chicago, Illinois, USA	Fred Schaus, West Virginia University	6-0 / Gold Medal
1955	Mexico City, Mexico	Lt. Norman Pilgrim, U. S. Armed Forces	4-1 / Gold Medal
1951	Buenos Aires, Argentina	*Hal Fischer, Oakland Blue 'n Gold (CA)	6-0 / Gold Medal
	-	*John Longfellow, Indiana State University	
*Hal Fi	scher and John Longfellow served as co	-head coaches of the 1951 USA Pan American Games m	en's basketball team.

Men's Pan American Games Assistant Coaches

NAME	YEAR	AFFILIATION
Randy Ayers	1991	Ohio State University
John Bach	1971	Penn State University (PA)
Bob Chipman	1991	Washburn University (KS)
	1983	Washburn University (KS)
Jud Heathcote	1987	Michigan State University
	1975	Michigan State University
Fon Johnson	1955	Grihalva Buicks (CA)
Jerry Jones	1987	University of Louisville (KY)
Mike Krzyzewski	1979	U. S. Military Academy (NY)
John Kundla	1967	University of Minnesota
Don Monson	1991	University of Oregon
Dan Panaggio	1999	Quad City Thunder
John Pariseau	1995	Brewster Heights (WA)
Lorenzo Romar	2003	University of Washington
Sharm Scheuerman	1995	Athletes In Action
Keith Smart	1999	Fort Wayne Fury (IN)
Quin Snyder	2003	University of Missouri
Henry Vaughn	1963	Akron Goodyears (OH)
Warren Womble	1959	Peoria Caterpillars (IL)

Men's Pan American Games Managers

NAME	YEAR	AFFILIATION
Charles Bloedorn	1967	Akron Goodyears (OH)
Robert Brown	1963	West Virginia University
William Dye	1959	University of Washington
Maj. Roy Johnson	1955	U. S. Air Force
Lon Kruger	1983	Pan American University (TX)
J. Herbert Mols	1971	Amherst, New York
Fred Taylor	1979	Ohio State University
Duane Woltzen	1975	Lakeland College (WI)

USA Men's All-Time Pan American Games Results (Won 81, Lost 11)

		(Woll 81, Lost 11)		
	Argentina (9-3)	1	Cuba (10-1)	1	Suriname (1-0)
80- 79	2003	89- 48	1999	128- 48	1971
84- 76	1999	93- 74	1991		
86- 90	1995	92- 88	1991		Uruguay (5-0)
67- 68	1995	101- 83	1979	74- 72	2003
87- 81	1991	85- 53	1979	104- 96*	1995
85- 58	1987	84- 78	1975	114- 68	1991
88- 68	1983	69- 73	1971	105- 81	1987
99- 73	1979	91- 71	1967	65- 52	1963
103- 62	1975	114- 46	1959		
106- 55	1967	84- 56	1955		Venezuela (5-0)
53- 54	1955	77- 59	1951	91- 66	1991
57- 51	1951			109- 74	1987
		Dom	inican Republic (1-0)	78- 65	1983
	Bahamas (2-0)	95- 83	1999	97- 32	1975
116- 58	1991			72- 29	1955
113- 55	1975		Ecuador (1-0)	12- 29	1933
		74- 52	1951	,,	ivein Islands (2.0)
	Brazil (12-4)				irgin Islands (2-0)
80- 92	2003		El Salvador (1-0)	136- 88	1979
78- 95	1999	101- 42	1959	137- 70	1975
73- 71	1999	101 12	1737		
89- 85	1995		Mexico (9-0)	***	
98-101	1995	104- 80	1995	*Overtime	!
115-120	1987	104- 80	1987		
87- 79	1983	81- 68	1983		
72- 69	1983				
106- 88	1979	74- 63 99- 70	1983 1975		
82- 78	1979	93- 74	1967		
87- 62	1975	96- 54			
81- 79*			1963		
78- 66	1963	101- 57	1959		
93- 79	1959	85- 55	1955		
78- 49	1955		Danama (F. 0)		
74- 42	1951	01 (2	Panama (5-0)		
,	1,01	91- 63	1987		
	Canada (5-0)	88- 83	1979		
111- 97	1983	90- 44	1967		
97- 76	1979	122- 73	1967		
84- 73	1975	90- 55	1951		
80- 47	1963		D (2.0)		
93- 73	1959		Peru (2-0)		
75 15	1939	93- 37	1967		
	Chile (1-0)	104- 56	1963		
69- 50	1951	1 .	(0.0)		
07- 30	1731		Puerto Rico (9-3)		
	Colombia (1-0)	70- 76	2003		
121 42		85- 86	2003		
131- 43	1967	97- 78	1995		
		68- 73	1991		
		80- 75	1987		
		101- 85	1983		
		113- 94	1979		
		85- 53	1975		
		89- 53	1967		
		80- 52	1967		
		93- 65	1963		
		89- 57	1959		
		ı		ı	

USA Men's All-Time Pan American Games Alphabetical Roster

		A	Calvin Fowler	1967	Akron Goodyears St. Francis
Bunk Adams	1963	U. S. Armed Forces/Ohio	0.000		G
Jack Adams	1959	U. S. Armed Forces/	Dean Garrett	1987	Indiana
		Eastern Kentucky	Sean Gay	1995	Omaha Racers/Texas Tech
Roger Adkins	1951	Indiana State	Melvin Gibson	1963	Western Carolina
Willie Anderson	1987	Georgia	Robert Gilbert	1951	Indiana State
Richard Atha	1951	Indiana State	Donald Goldstein	1959	Louisville
		В	Ben Gordon	2003	Connecticut
Richard Babcock	1951	Indiana State	Ernie Grunfeld	1975	Tennessee
Damon Bailey	1999	Fort Wayne Fury/Indiana			Н
Donald Barksdale	1951	Oakland Blue 'n Gold/UCLA	Burdette Haldorson	1959	Phillips 66ers/Colorado
Andre Barrett	2003	Seton Hall	Joe Hassett	1975	Providence College
Anthony Bennett	1991	Wisconsin-Green Bay	Michael Hawkins	1999	Rockford Lighning/Xavier
Ricky Berry	1987	San Jose State	Chuck Hayes	2003	Kentucky
Otis Birdsong	1975	Houston	Chris Hill	2003	Michigan State
James Blackwell	1999	LaCrosse Bobcats/Dartmouth	Grant Hill	1991	Duke
Phil Bond	1975	Louisville	Thomas Hill	1991	Duke
George BonSalle	1959	Phillips 66ers/Illinois	Kermit Holmes	1999	Quad City Thunder/Oklahoma
Robert Boozer	1959	Kansas State	Byron Houston	1999	Quad City Thunder/
Richard Boushka	1959	Wichita Vickers/St. Louis	T TT 1	1055	Oklahoma State
Gary Bradds	1963	Ohio State	James Hoverder	1955	Grihalva Buicks/
Michael Brooks	1979	LaSalle			Central Missouri State
Donald Byrd	1955	U. S. Armed Forces/ Central H. S.	Inner Indean	1001	J Ohio State
Don Buse	1971	Evansville	James Jackson Lucious Jackson	1991 1963	Ohio State Pan American
	1971	Marshall	Luke Jackson	2003	
Leo Byrd	1939	C	Dave Jamerson	1995	Oregon Ohio University
Michael Cage	1983	San Diego State	Robert Jeangerard	1993	U. S. Armed Forces/Colorado
Raymond Carey	1965	Phillips 66ers/Missouri	Arthur Johnson	2003	Missouri
Darel Carrier	1967	Phillips 66ers/	Dwight Jones	1971	Houston
Darci Carrier	1907	Western Kentucky	Michael Jordan	1983	North Carolina
Rex Chapman	1987	Kentucky	Whenaer Jordan	1705	K
Josh Childress	2003	Stanford	Adam Keefe	1991	Stanford
Jim Chones	1971	Marquette	Melvin Kelley	1955	U. S. Armed Forces/Kansas
Sam Clancy	1979	Pittsburgh	Robert Kenney	1955	U. S. Armed Forces/Kansas
John Clawson	1967	U. S. Armed Forces/Michigan	Thomas Kern	1951	Indiana State
Norm Cook	1975	Kansas	Donald Kojis	1963	Phillips 66ers/Marquette
		D	.		L
Brian Davis	1995	Pittsburgh Piranhas/Duke	Tom LaGarde	1975	North Carolina
Johnny Davis	1975	Dayton	Christian Laettner	1991	Duke
Kenny Davis	1971	Georgetown College	Eugene Lambdin	1951	Indiana State
Terry Dehere	1991	Seton Hall	Jerome Lane	1987	Pittsburgh
Fennis Dembo	1987	Wyoming	Robert LeBuhn	1955	Grihalva Buicks/
Ike Diogu	2003	Arizona State			Northwestern
Leon Douglas	1975	Alabama	Jeff Lebo	1987	North Carolina
Lloyd Dove	1967	St. John's	Kenneth Leslie	1955,	Grihalva Buicks/San Deigo
John Duren	1979	Georgetown		1951	Oakland Blue 'n Gold/
		E			San Diego
Pervis Ellison	1987	Louisville	Ronnie Lester	1979	Iowa
Vincent Ernst	1963	Providence College	Larry Lewis	1995	Rapid City Thrillers/
William Evans	1959	Phillips 66ers/Kentucky			Morehouse
		F	Todd Lindeman	1999	Connecticut Pride/Indiana
Richard Faszholz	1951	Oakland Blue 'n Gold	Henry Logan	1967	Western Carolina
Ron Faulkner	1955	Grihalva Buicks/Pepperdine	Edward Longfellow	1951	Indiana State
Jim Forbes	1971	Texas-El Paso			
Bob Ford	1971	Purdue			

		М	Michael Silliman	1967	U. S. Military Academy
Kyle Macy	1979	Kentucky	Charlie Sitton	1983	Oregon State
Danny Manning	1987	Kansas	Edgar Smallwood	1963	U. S. Armed Forces/
Erik Martin	1995	Yakima Sun Kings/Cincinnati			Evansville
James Martin	1999	Connecticut Pride/Clark	Keith Smart	1987	Indiana
James Master	1983	Kentucky	Adrian Smith	1959	U. S. Armed Forces/
Bob McAdoo	1971	North Carolina			Kentucky
Kevin McHale	1979	Minnesota	Doug Smith	1999	Quad City Thunder/Missouri
Cleveland McKinne	y 1963	U. S. Armed Forces/	Matt Steigenga	1999	Rockford Lightning/
		McClymond H .S.			Michigan State
Dick Miller	1979	Toledo	Blake Stepp	2003	Gonzaga
Eric Montross	1991	North Carolina	Greg Stokes	1983	Iowa
Mikki Moore	1999	Fort Wayne Fury/Nebraska	Steve Sullivan	1967	Georgetown
Brandon Mouton	2003	Texas	Daniel Swartz	1959	Wichita Vickers/Morehead St.
Chris Mullin	1983	St. John's			T
Clifford Murray	1951	Indiana State	Brian Taylor	1971	Princeton
Tracy Murray	1991	UCLA	Chuck Terry	1971	Long Beach State
		0	Carl Thomas	1999	Fort Wayne Fury/
Emeka Okafor	2003	Connecticut		1995	Grand Rapids Mackers/
Locke Olson	1955	Grihalva Buicks/	T : 1 701	1050	Eastern Michigan
) ('I OIT	1050	Pomona College	Isiah Thomas	1979	St. Joseph's H. S.
Mike O'Koren	1979	North Carolina	Wayman Tisdale	1983	Oklahoma
Charles O'Neill	1951	Oakland Blue 'n Gold/	Gary Thompson	1959	Chicago Jamaco Saints/
		Arkansas Tech	D T 11 /	1070	Iowa State
C 44 D - 111-		P Maria Antara Nata Dama	Ray Tolbert	1979	Indiana
Scott Paddock	1995	Mexico Aztecas/Notre Dame	Walter Torrence	1963	U. S. Armed Forces/UCLA
Robert Parish	1975	Centenary College	Neil Turner	1951	Oakland Blue 'n Gold /
Bruce Parkinson	1975 2003	Purdue			Western Kentucky
Rickey Paulding		Missouri	Was Unsald	1067	U Laviavilla
James Paxson	1955 1991	U. S. Armed Forces/Dayton	Wes Unseld	1967	Louisville V
Mike Peplowski Sam Perkins	1991	Michigan State North Carolina	Danny Vranes	1979	Utah
Melvin Peterson	1963	U. S. Armed Forces/	Daility vialles	19/9	W
MCM 1 CC 5011	1703	Wheaton College	Clarence Weathersp	oon 1991	Southern Mississippi
Ed Pinckney	1983	Villanova	Kelsey Weems	1995	Rockford Lightning/
James Poole			Reisey Weelins	1775	Rockford Digitaling
Junies I doic	1955	(rinalva Bilicks/			North Carolina State
	1955	Grihalva Buicks/ San Diego State	lerry West	1959	North Carolina State West Virginia
James Powell		San Diego State	Jerry West Paul Westphal	1959 1971	West Virginia
James Powell Mark Price	1951	San Diego State Oakland Blue 'n Gold	Paul Westphal	1971	West Virginia Southern California
James Powell Mark Price	1951 1983	San Diego State Oakland Blue 'n Gold Georgia Tech	Paul Westphal Chuckie White	1971 1995	West Virginia Southern California Chicago Rockers/Purdue
Mark Price	1951 1983	San Diego State Oakland Blue 'n Gold Georgia Tech R	Paul Westphal Chuckie White Joseph White	1971 1995 1967	West Virginia Southern California
Mark Price Willis Reed	1951 1983	San Diego State Oakland Blue 'n Gold Georgia Tech R Grambling State	Paul Westphal Chuckie White	1971 1995	West Virginia Southern California Chicago Rockers/Purdue Kansas U. S. Armed Forces/
Mark Price	1951 1983 1963	San Diego State Oakland Blue 'n Gold Georgia Tech R Grambling State Texas-El Paso	Paul Westphal Chuckie White Joseph White	1971 1995 1967	West Virginia Southern California Chicago Rockers/Purdue Kansas U. S. Armed Forces/ Memphis State
Mark Price Willis Reed Fred Reynolds	1951 1983 1963 1983	San Diego State Oakland Blue 'n Gold Georgia Tech R Grambling State	Paul Westphal Chuckie White Joseph White Alva Wilfong	1971 1995 1967 1955	West Virginia Southern California Chicago Rockers/Purdue Kansas U. S. Armed Forces/ Memphis State Chicago Jamaco Saints/
Mark Price Willis Reed Fred Reynolds Kendall Rhine	1951 1983 1963 1983 1967	San Diego State Oakland Blue 'n Gold Georgia Tech R Grambling State Texas-El Paso Phillips 66ers/Rice	Paul Westphal Chuckie White Joseph White Alva Wilfong	1971 1995 1967 1955	West Virginia Southern California Chicago Rockers/Purdue Kansas U. S. Armed Forces/ Memphis State
Mark Price Willis Reed Fred Reynolds Kendall Rhine Jerome Richardson	1951 1983 1963 1983 1967 1987	San Diego State Oakland Blue 'n Gold Georgia Tech R Grambling State Texas-El Paso Phillips 66ers/Rice UCLA	Paul Westphal Chuckie White Joseph White Alva Wilfong Jim Williams	1971 1995 1967 1955	West Virginia Southern California Chicago Rockers/Purdue Kansas U. S. Armed Forces/ Memphis State Chicago Jamaco Saints/ Temple
Mark Price Willis Reed Fred Reynolds Kendall Rhine Jerome Richardson Oscar Robertson	1951 1983 1963 1983 1967 1987 1959	San Diego State Oakland Blue 'n Gold Georgia Tech R Grambling State Texas-El Paso Phillips 66ers/Rice UCLA Cincinnati	Paul Westphal Chuckie White Joseph White Alva Wilfong Jim Williams	1971 1995 1967 1955	West Virginia Southern California Chicago Rockers/Purdue Kansas U. S. Armed Forces/ Memphis State Chicago Jamaco Saints/ Temple Sioux Falls Skyforce/
Mark Price Willis Reed Fred Reynolds Kendall Rhine Jerome Richardson Oscar Robertson Rick Robey	1951 1983 1963 1983 1967 1987 1959 1975	San Diego State Oakland Blue 'n Gold Georgia Tech R Grambling State Texas-El Paso Phillips 66ers/Rice UCLA Cincinnati Kentucky	Paul Westphal Chuckie White Joseph White Alva Wilfong Jim Williams Mike Williams	1971 1995 1967 1955 1967 1995	West Virginia Southern California Chicago Rockers/Purdue Kansas U. S. Armed Forces/ Memphis State Chicago Jamaco Saints/ Temple Sioux Falls Skyforce/ Bradley
Mark Price Willis Reed Fred Reynolds Kendall Rhine Jerome Richardson Oscar Robertson Rick Robey David Robinson	1951 1983 1963 1983 1967 1987 1959 1975	San Diego State Oakland Blue 'n Gold Georgia Tech R Grambling State Texas-El Paso Phillips 66ers/Rice UCLA Cincinnati Kentucky U. S. Naval Academy	Paul Westphal Chuckie White Joseph White Alva Wilfong Jim Williams Mike Williams	1971 1995 1967 1955 1967 1995	West Virginia Southern California Chicago Rockers/Purdue Kansas U. S. Armed Forces/ Memphis State Chicago Jamaco Saints/ Temple Sioux Falls Skyforce/ Bradley U. S. Armed Forces/
Mark Price Willis Reed Fred Reynolds Kendall Rhine Jerome Richardson Oscar Robertson Rick Robey David Robinson	1951 1983 1963 1983 1967 1987 1959 1975	San Diego State Oakland Blue 'n Gold Georgia Tech R Grambling State Texas-El Paso Phillips 66ers/Rice UCLA Cincinnati Kentucky U. S. Naval Academy Shreveport Crawdads/	Paul Westphal Chuckie White Joseph White Alva Wilfong Jim Williams Mike Williams Robert Williams	1971 1995 1967 1955 1967 1995	West Virginia Southern California Chicago Rockers/Purdue Kansas U. S. Armed Forces/ Memphis State Chicago Jamaco Saints/ Temple Sioux Falls Skyforce/ Bradley U. S. Armed Forces/ lorida A&M
Mark Price Willis Reed Fred Reynolds Kendall Rhine Jerome Richardson Oscar Robertson Rick Robey David Robinson Rumeal Robinson	1951 1983 1963 1983 1967 1987 1959 1975 1987 1995	San Diego State Oakland Blue 'n Gold Georgia Tech R Grambling State Texas-El Paso Phillips 66ers/Rice UCLA Cincinnati Kentucky U. S. Naval Academy Shreveport Crawdads/ Michigan	Paul Westphal Chuckie White Joseph White Alva Wilfong Jim Williams Mike Williams Robert Williams	1971 1995 1967 1955 1967 1995	West Virginia Southern California Chicago Rockers/Purdue Kansas U. S. Armed Forces/ Memphis State Chicago Jamaco Saints/ Temple Sioux Falls Skyforce/ Bradley U. S. Armed Forces/ lorida A&M Quad City Thunder/
Mark Price Willis Reed Fred Reynolds Kendall Rhine Jerome Richardson Oscar Robertson Rick Robey David Robinson Rumeal Robinson Wayne Rollins	1951 1983 1963 1983 1967 1987 1959 1975 1987 1995	San Diego State Oakland Blue 'n Gold Georgia Tech R Grambling State Texas-El Paso Phillips 66ers/Rice UCLA Cincinnati Kentucky U. S. Naval Academy Shreveport Crawdads/ Michigan Clemson Grihalva Buicks/ San Diego State	Paul Westphal Chuckie White Joseph White Alva Wilfong Jim Williams Mike Williams Robert Williams Travis Williams Walt Williams Henry Wilmore	1971 1995 1967 1955 1967 1995 1995 1999 1991 1971	West Virginia Southern California Chicago Rockers/Purdue Kansas U. S. Armed Forces/ Memphis State Chicago Jamaco Saints/ Temple Sioux Falls Skyforce/ Bradley U. S. Armed Forces/ lorida A&M Quad City Thunder/ South Carolina State Maryland Michigan
Mark Price Willis Reed Fred Reynolds Kendall Rhine Jerome Richardson Oscar Robertson Rick Robey David Robinson Rumeal Robinson Wayne Rollins	1951 1983 1963 1983 1967 1987 1959 1975 1987 1995	San Diego State Oakland Blue 'n Gold Georgia Tech R Grambling State Texas-El Paso Phillips 66ers/Rice UCLA Cincinnati Kentucky U. S. Naval Academy Shreveport Crawdads/ Michigan Clemson Grihalva Buicks/	Paul Westphal Chuckie White Joseph White Alva Wilfong Jim Williams Mike Williams Robert Williams Travis Williams Walt Williams Henry Wilmore Luke Witte	1971 1995 1967 1955 1967 1995 1995 1999 1991 1971 1971	West Virginia Southern California Chicago Rockers/Purdue Kansas U. S. Armed Forces/ Memphis State Chicago Jamaco Saints/ Temple Sioux Falls Skyforce/ Bradley U. S. Armed Forces/ lorida A&M Quad City Thunder/ South Carolina State Maryland Michigan Ohio State
Mark Price Willis Reed Fred Reynolds Kendall Rhine Jerome Richardson Oscar Robertson Rick Robey David Robinson Rumeal Robinson Wayne Rollins Paul Rundell Ralph Sampson	1951 1983 1963 1983 1967 1987 1959 1975 1987 1995	San Diego State Oakland Blue 'n Gold Georgia Tech R Grambling State Texas-El Paso Phillips 66ers/Rice UCLA Cincinnati Kentucky U. S. Naval Academy Shreveport Crawdads/ Michigan Clemson Grihalva Buicks/ San Diego State S Harrisonburg H. S.	Paul Westphal Chuckie White Joseph White Alva Wilfong Jim Williams Mike Williams Robert Williams Travis Williams Walt Williams Henry Wilmore Luke Witte Leon Wood	1971 1995 1967 1955 1967 1995 1995 1999 1991 1971 1971 1983	West Virginia Southern California Chicago Rockers/Purdue Kansas U. S. Armed Forces/ Memphis State Chicago Jamaco Saints/ Temple Sioux Falls Skyforce/ Bradley U. S. Armed Forces/ lorida A&M Quad City Thunder/ South Carolina State Maryland Michigan Ohio State California State Fullerton
Mark Price Willis Reed Fred Reynolds Kendall Rhine Jerome Richardson Oscar Robertson Rick Robey David Robinson Rumeal Robinson Wayne Rollins Paul Rundell	1951 1983 1963 1983 1967 1987 1959 1975 1987 1995	San Diego State Oakland Blue 'n Gold Georgia Tech R Grambling State Texas-El Paso Phillips 66ers/Rice UCLA Cincinnati Kentucky U. S. Naval Academy Shreveport Crawdads/ Michigan Clemson Grihalva Buicks/ San Diego State S Harrisonburg H. S. Phillips 66ers/	Paul Westphal Chuckie White Joseph White Alva Wilfong Jim Williams Mike Williams Robert Williams Travis Williams Walt Williams Henry Wilmore Luke Witte Leon Wood Mike Woodson	1971 1995 1967 1955 1967 1995 1995 1999 1991 1971 1971 1983 1979	West Virginia Southern California Chicago Rockers/Purdue Kansas U. S. Armed Forces/ Memphis State Chicago Jamaco Saints/ Temple Sioux Falls Skyforce/ Bradley U. S. Armed Forces/ lorida A&M Quad City Thunder/ South Carolina State Maryland Michigan Ohio State California State Fullerton Indiana
Mark Price Willis Reed Fred Reynolds Kendall Rhine Jerome Richardson Oscar Robertson Rick Robey David Robinson Rumeal Robinson Wayne Rollins Paul Rundell Ralph Sampson Jerry Shipp	1951 1983 1963 1983 1967 1987 1959 1975 1987 1995 1975 1975	San Diego State Oakland Blue 'n Gold Georgia Tech R Grambling State Texas-El Paso Phillips 66ers/Rice UCLA Cincinnati Kentucky U. S. Naval Academy Shreveport Crawdads/ Michigan Clemson Grihalva Buicks/ San Diego State S Harrisonburg H. S. Phillips 66ers/ Southeastern Oklahoma State	Paul Westphal Chuckie White Joseph White Alva Wilfong Jim Williams Mike Williams Robert Williams Travis Williams Walt Williams Henry Wilmore Luke Witte Leon Wood	1971 1995 1967 1955 1967 1995 1995 1999 1991 1971 1971 1983	West Virginia Southern California Chicago Rockers/Purdue Kansas U. S. Armed Forces/ Memphis State Chicago Jamaco Saints/ Temple Sioux Falls Skyforce/ Bradley U. S. Armed Forces/ lorida A&M Quad City Thunder/ South Carolina State Maryland Michigan Ohio State California State Fullerton
Mark Price Willis Reed Fred Reynolds Kendall Rhine Jerome Richardson Oscar Robertson Rick Robey David Robinson Rumeal Robinson Wayne Rollins Paul Rundell Ralph Sampson	1951 1983 1963 1983 1967 1987 1959 1975 1987 1995	San Diego State Oakland Blue 'n Gold Georgia Tech R Grambling State Texas-El Paso Phillips 66ers/Rice UCLA Cincinnati Kentucky U. S. Naval Academy Shreveport Crawdads/ Michigan Clemson Grihalva Buicks/ San Diego State S Harrisonburg H. S. Phillips 66ers/ Southeastern Oklahoma State U. S. Armed Forces/	Paul Westphal Chuckie White Joseph White Alva Wilfong Jim Williams Mike Williams Robert Williams Travis Williams Walt Williams Henry Wilmore Luke Witte Leon Wood Mike Woodson	1971 1995 1967 1955 1967 1995 1995 1999 1991 1971 1971 1983 1979	West Virginia Southern California Chicago Rockers/Purdue Kansas U. S. Armed Forces/ Memphis State Chicago Jamaco Saints/ Temple Sioux Falls Skyforce/ Bradley U. S. Armed Forces/ lorida A&M Quad City Thunder/ South Carolina State Maryland Michigan Ohio State California State Fullerton Indiana
Mark Price Willis Reed Fred Reynolds Kendall Rhine Jerome Richardson Oscar Robertson Rick Robey David Robinson Rumeal Robinson Wayne Rollins Paul Rundell Ralph Sampson Jerry Shipp	1951 1983 1963 1983 1967 1987 1959 1975 1987 1995 1975 1975	San Diego State Oakland Blue 'n Gold Georgia Tech R Grambling State Texas-El Paso Phillips 66ers/Rice UCLA Cincinnati Kentucky U. S. Naval Academy Shreveport Crawdads/ Michigan Clemson Grihalva Buicks/ San Diego State S Harrisonburg H. S. Phillips 66ers/ Southeastern Oklahoma State	Paul Westphal Chuckie White Joseph White Alva Wilfong Jim Williams Mike Williams Robert Williams Travis Williams Walt Williams Henry Wilmore Luke Witte Leon Wood Mike Woodson	1971 1995 1967 1955 1967 1995 1995 1999 1991 1971 1971 1983 1979	West Virginia Southern California Chicago Rockers/Purdue Kansas U. S. Armed Forces/ Memphis State Chicago Jamaco Saints/ Temple Sioux Falls Skyforce/ Bradley U. S. Armed Forces/ lorida A&M Quad City Thunder/ South Carolina State Maryland Michigan Ohio State California State Fullerton Indiana

USA Men's All-Time Pan American Games Roster University / CBA / AAU Affiliations

Akron Goodyears (OH)

Calvin Fowler (1967)

Alabama

Leon Douglas (1975)

Arizona State

Ike Diogu (2003)

Arkansas Tech

Charles O'Neill (1951)

Bradley (IL)

Mike Williams (1995)

California State Fullerton

Leon Wood (1983)

Centenary (LA)

Robert Parish (1975)

Central H. S. (OH)

Donald Byrd (1955)

Central Missouri State

James Hoverder (1955)

Chicago Jamaco Saints (IL)

Gary Thompson (1959)

Jim Williams (1967)

Chicago Rockers (IL)

Chuckie White (1995)

Cincinnati (OH)

Oscar Robertson (1959)

Erik Martin (1995)

Clark (IA)

James Martin (1999)

Clemson (SC)

Wayne Rollins (1975)

Colorado

Burdette Haldorson (1959)

Robert Jeangerard (1959)

Connecticut

Ben Gordon (2003)

Emeka Okafor (2003)

Connecticut Pride

Todd Lindeman (1999)

James Martin (1999)

Dartmouth (NH)

James Blackwell (1999)

Dayton (OH)

Johnny Davis (1975)

James Paxson (1955)

Duke (NC)

Brian Davis (1995)

Grant Hill (1991)

Thomas Hill (1991)

Thomas Tim (1991)

Christian Laettner (1991)

Eastern Kentucky

Jack Adams (1959)

Eastern Michigan

Carl Thomas (1995 and 1999)

Evansville (IN)

Don Buse (1971)

Edgar Smallwood (1963)

Fairfield (CT)

A.J. Wynder (1995)

Florida A & M

Robert Williams (1955)

Fort Wayne Fury (IN)

Damon Bailey (1999)

Mikki Moore (1999)

Carl Thomas (1999)

Georgetown (DC)

John Duren (1979)

Steve Sullivan (1967)

Georgetown College (KY)

Kenny Davis (1971)

Georgia

Willie Anderson (1987)

Georgia Tech

Mark Price (1983)

Cecil Silas (1955)

Gonzaga (WA)

Blake Stepp (2003)

Grambling State (LA)

Willis Reed (1963)

Grand Rapids Mackers (MI)

Carl Thomas (1995)

Grihalva Buicks (CA)

Ron Faulkner (1955)

James Hoverder (1955)

Robert LeBuhn (1955)

Kenneth Leslie (1955)

Locke Olson (1955)

James Poole (1955)

Paul Rundell (1955)

Harrisonburg H. S. (VA)

Ralph Sampson (1979)

Houston

Otis Birdsong (1975)

Dwight Jones (1971)

Illinois

George BonSalle (1959)

Indiana

Damon Bailey (1999)

Dean Garrett (1987)

Todd Lindeman (1999)

Keith Smart (1987)

Ray Tolbert (1979)

Mike Woodson (1979)

Indiana State

Roger Adkins (1951)

Richard Atha (1951)

Richard Babcock (1951)

Robert Gilbert (1951)

Thomas Kern (1951)

Eugene Lambdin (1951)

Edward Longfellow (1951)

Clifford Murray (1951)

Iowa

Ronnie Lester (1979)

Greg Stokes (1983)

Iowa State

Gary Thompson (1959)

Kansas

Norm Cook (1975)

Melvin Kelley (1955)

Robert Kenney (1955) Danny Manning (1987)

Joseph White (1967)

Kansas State

Robert Boozer (1959)

Kentucky

Rex Chapman (1987)

William Evans (1959) Chuck Hayes (2003)

Kyle Macy (1979)

James Master (1983)

Rick Robey (1975)

Adrian Smith (1959)

LaCrosse Bobcats (WI)

James Blackwell (1999)

LaSalle (PA)

Michael Brooks (1979)

Long Beach State (CA)

Chuck Terry (1971)

Louisville (KY)

Phil Bond (1975)

Pervis Ellison (1987)

Donald Goldstein (1959)

Wes Unseld (1967)

Marshall (WV)

Leo Byrd (1959)

Marquette (WI)

Jim Chones (1971)

Donald Kojis (1963)

Maryland

Walt Williams (1991)

McClymond H. S. (CA)

Cleveland McKinney (1963)

Memphis State (TN)

Alva Wilfong (1955)

Mexico Aztecas

Scott Paddock (1995)

Michigan

John Clawson (1967)

Rumeal Robinson (1995) Henry Wilmore (1971)

Michigan State

Chris Hill (2003)

Mike Peplowski (1991)

Matt Steigenga (1999)

Continued on page 36

Minnesota

Kevin McHale (1979)

Missouri

Raymond Carey (1967)

Arthur Johnson (2003)

Rickey Paulding (2003)

Doug Smith (1999)

Morehead State (KY)

Daniel Swartz (1959)

Morehouse (GA)

Larry Lewis (1995)

Nebraska

Mikki Moore (1999)

North Carolina

Michael Jordan (1983)

Tom LaGarde (1975)

Jeff Lebo (1987)

Bob McAdoo (1971)

Eric Montross (1991)

Mike O'Koren (1979)

Sam Perkins (1983)

North Carolina State

Kelsey Weems (1995)

Northwestern (IL)

Robert LeBuhn (1955)

Notre Dame (IN)

Scott Paddock (1995)

Oakland Blue 'n Gold (CA)

Donald Barksdale (1951)

Richard Faszholz (1951)

Kenneth Leslie (1951)

Charles O'Neill (1951)

James Powell (1951)

Neil Turner (1951)

Ohio

Bunk Adams (1963)

Dave Jamerson (1995)

Ohio State

Gary Bradds (1963)

James Jackson (1991)

Luke Witte (1971)

Oklahoma

Kermit Holmes (1999)

Wayman Tisdale (1983)

Oklahoma State

Byron Houston (1999)

Omaha Racers (NE)

Sean Gay (1995)

Oregon

Luke Jackson (2003)

Oregon State

Charlie Sitton (1983)

Pan American (TX)

Lucious Jackson (1963)

Pepperdine (CA)

Ron Faulkner (1955)

90

Phillips 66ers (OK)

George BonSalle (1959)

Raymond Carey (1967)

Darel Carrier (1967)

William Evans (1959)

Burdette Haldorson (1959)

Donald Kojis (1963)

Kendall Rhine (1967)

Jerry Shipp (1963)

Pittsburgh (PA)

Sam Clancy (1979)

Jerome Lane (1987)

Pittsburgh Piranhas (PA)

Brian Davis(1995)

Pomona College (CA)

Locke Olson (1955)

Princeton (NJ)

Brian Taylor (1971)

Providence (RI)

Vincent Ernst (1963)

Joe Hassett (1975)

Purdue (IN)

Bob Ford (1971)

Bruce Parkinson (1975)

Chuckie White (1995)

Quad City Thunder(IL)

Kermit Holmes (1999)

Byron Houston (1999)

Doug Smith (1999)

Travis Williams (1999)

Rapid City Thrillers (SD)

Larry Lewis (1995)

Rice (TX)

Kendall Rhine (1967)

Rockford Lightning (IL)

Michael Hawkins (1999)

Matt Steigenga (1999)

Kelsey Weems (1995)

St. Francis (PA)

Calvin Fowler (1967)

St. John's (NY)

Lloyd Dove (1967)

Chris Mullin (1983)

St. Joseph's H. S. (IL)

Isiah Thomas (1979)

St. Louis (MO)

Richard Boushka (1959)

San Diego

Kenneth Leslie (1955, 1951)

San Diego State (CA)

Michael Cage (1983)

James Poole (1955)

Paul Rundell (1955)

San Jose State (CA)

Ricky Berry (1987)

Seton Hall (NJ)

Andre Barrett (2003)

Terry Dehere (1991)

Shreveport Crawdads (LA)

Rumeal Robinson (1995)

Sioux Falls Skyforce (SD)

Mike Williams (1995)

South Carolina State

Travis Williams (1999)

Southeast Oklahoma State

Jerry Shipp (1963)

Southern California

Paul Westphal (1971)

Southern Mississippi

Clarence Weatherspoon (1991)

Stanford (CA)

Josh Childress (2003)

Adam Keefe (1991)

Temple (PA)

Jim Williams (1967)

Tennessee

Ernie Grunfeld (1975)

Toledo (OH)

Dick Miller (1979)

Texas

Brandon Mouton (2003)

Texas El-Paso

Jim Forbes (1971)

Fred Reynolds (1983)

Texas Tech

Sean Gay (1995)

Tri-City Chinook (WA)

A.J. Wynder (1995)

UCLA

Donald Barksdale (1951)

Tracy Murray (1991)

Jerome Richardson (1987)

Walter Torrence (1963)

U.S. Armed Forces

Bunk Adams (1963)

Jack Adams (1959)

Donald Byrd (1955)

John Clawson (1967)

Robert Jeangerard (1959) Melvin Kelley (1955)

Robert Kenney (1955)

Cleveland McKinney (1963)

James Paxson (1955)

Melvin Peterson (1963)

Cecil Silas (1955)

Edgar Smallwood (1963) Adrian Smith (1959)

Walter Torrence (1963)

Alva Wilfong (1955) Robert Williams (1955)

U.S. Military Academy (NY)

U.S. Naval Academy (MD)

Michael Silliman (1967)

David Robinson (1987)

Utah Danny Vranes (1979)

Continued on page 37

Villanova (PA)

Ed Pinckney (1983)

West Virginia

Jerry West (1959)

Western Kentucky

Darel Carrier (1967)

Neil Turner (1951)

Western Carolina (NC)

Melvin Gibson (1963)

Henry Logan (1967)

Wheaton College (IL)

Melvin Peterson (1963)

Wichita Vickers (KS)

Richard Boushka (1959)

Daniel Swartz (1959)

Wisconsin-Green Bay

Anthony Bennett (1991)

Wyoming

Fennis Dembo (1987)

Xavier (OH)

Michael Hawkins (1999)

Yakima Sun Kings (WA)

Erik Martin (1995)

USA Individual Competition Records -- Pan American Games

MOST POINTS:

Mike Woodson	165 (18.3)	
Michael Brooks		
Michael Jordon	138 (17.3)	
Donald Barksdale	135 (22.5)	
Joesph White	125 (13.9)	

*MOST REBOUNDS:

Chuckie White	77 (11.0)	1995
David Robinson	63 (9.0)	1987
Sam Perkins	57 (7.1)	1983
Pervis Ellison		
Michael Brooks	55 (6.1)	1979

^{*}Rebounds have been kept as an official statistic since the 1975 Pan American Games.

*HIGHEST FIELD GOAL PERCENTAGE:

Erik Martin	.758 (25- 33)	.1995
Adam Keefe		
Emeka Okafor	.683 (28- 41)	.2003
James Jackson	.678 (40- 59)	.1991
Michael Brooks	.659 (60- 91)	.1979

^{*}Field goals attempted were not kept for the 1967, 1963, 1959, 1955, and 1951 Pan American Games.

*HIGHEST 3-POINT FIELD GOAL PERCENTAGE:

(
A.J. Wynder	615 (8-12)	1995
Andre Barrett		
Carl Thomas	475 (19-40)	1995
Michael Hawkins	444 (12-27)	1999
Carl Thomas	440 (11-25)	1999

^{*3-}Point field goals have been an official statistic since the 1987 Pan American Games.

*HIGHEST FREE THROW PERCENTAGE:

(minimum of one attempt a go	ame)
Doug Smith	.1.000 (6- 6) 1999
Edgar Smallwood	.1.000 (6- 6) 1963
Andre Barrett	.1.000 (5- 5)2003
Clarence Weatherspoon	958 (23-24) 1991
Mike Woodson	921 (35-38) 1979

^{*}Free throws attempted were not kept for the 1967, and 1951 Pan American Games.

*MOST ASSISTS:

Jerome Richardson	37 (5.3)	.1987
Isiah Thomas	24 (2.7)	.1979
Mike O'Koren	24 (2.7)	.1979
Michael Hawkins	23 (4.6)	.1999
Anthony Bennett	23 (3.3)	.1991
Rex Chapman	23 (3.3)	.1987

^{*}Assists were not kept for the 1983, 1971, 1967, 1963, 1959, 1955, and 1951 Pan American Games.

*MOST BLOCKED SHOTS:

David Robinson	15 (2.1)	1987
Clarence Weatherspoon.	12 (1.7)	1991
Pervis Ellison	12 (1.7)	1987
Erik Martin	10 (1.4)	1995
Dean Garrett	10 (1.4)	1987

^{*}Blocked shots have been kept as an official statistic since the 1987 Pan American Games.

*MOST STEALS:

Walt Williams	17 (2.4)	1991
	15 (2.1)	
Grant Hill	14 (2.0)	1991
Jerome Richardson	14 (2.0)	1987

^{*}Steals have been kept as an official statistic since the 1987 Pan American Games.

USA Team Competition Records -- Pan American Games

MOST POINTS:			907	in 1	1979
MOST POINTS AVERAGED:			100.8	in 1	1979
MOST FGM:	`	•	games)		
MOST FGA:	`	•	games)		
HIGHEST FIELD GOAL PERCENT	FAGE	:	.575%	in 1	1979
MOST 3PM:			51	in 1	1995
MOST 3PA:			132	in I	1995
HIGHEST 3-POINT PERCENTAGE	E :		.386%	in I	1995

MOST FTM:	175 (9 games) in 1979
	151 (7 games) in 1991
MOST FTA:	219 (9 games) in 1979
	202 (6 games) in 1959
HIGHEST FREE THROW PERCE	NTAGE: .799% in 1979
MOST REBOUNDS:	339 (7 games) in 1987
HIGHEST REBOUND AVERAGE:	48.4 in 1987
MOST ASSISTS:	164 in 1987
MOST BLOCKED SHOTS:	52 in 1987
MOST STEALS:	110 in 1991

USA Individual Game Reco	rds Pan American Games
MOST POINTS:	MOST FTM:
32, Darel Carrier vs. Cuba	11, Michael Brooks vs. Puerto Rico
30, Michael Woodson vs. Argentina	11, Michael Brooks (6. Factor Ideo
29, Wayman Tisdale vs. Canada	MOST FTA:
29, Michael Woodson vs. Cuba	16, Michael Brooks vs. Puerto Rico
29, Michael Woodson vs. Brazil	
29, Oscar Robertson vs. Brazil9/06/59	HIGHEST FREE THROW PERCENTAGE:
27, Michael Jordan vs. Brazil	1.000 (9-9), Mark Price vs. Canada
27, Michael Brooks vs. Purto Rico	
26, Michael Brooks vs. Brazil	*MOST REBOUNDS:
25, Bruce Parkinson vs. Virgin Islands	21, Chuckie White vs. Uruguay
MOST FGM:	*Rebounds have been kept as an official statistic since the 1975
13, Michael Woodson vs. Argentina	Pan American Games.
MOST FGA:	*MOST ASSISTS:
22, Michael Woodson vs. Argentina	8, Danny Manning vs. Uruguay
HIGHEST FIELD GOAL PERCENT	*Assists were not kept for the 1983, 1971, 1967, 1963, 1959, 1955, and 1951 Pan American Games.
1.000 (5-5), Clarence Weatherspoon vs. Bahamas 8/09/91	
1.000 (5-5), Adam Keefe vs. Argentina8/06/91	*MOST BLOCKED SHOTS:
1.000 (5-5), Danny Manning vs. Uruguay8/16/87	4, David Robinson vs. Venezuela
*Field goals attempted were not kept for the 1967, 1963, 1959,	4, David Robinson vs. Puerto Rico
1955, and 1951 Pan American Games.	*Blocked shots have been kept as an official statistic since the
*MOST 3PM:	1987 Pan American Games.
5, Carl Thomas vs. Uruguay	*MOST STEALS:
5, Carl Thomas vs. Oruguay	4, Grant Hill vs. Puerto Rico
e, cuit monus vs. rueno rueo	4, Anthony Bennett vs. Bahamas
*MOST 3PA:	4, Terry Dehere vs. Bahamas
10, Carl Thomas vs. Uruguay	4, Walt Williams vs. Bahamas
*HIGHEST 3-POINT FIELD GOAL PERCENTAGE:	4, Anthony Bennett vs. Venezuela
1.000 (2-2), Carl Thomas vs. Brazil	*Steals have been kept as an official statistic since the 1987
1.000 (2-2), Carl Thomas vs. Brazil	Pan American Games.
1.000 (2-2), A.J. wylidel vs. Oruguay	
*3-Point field goals have been an official statistic since the 1987 Pan American Games.	
USA Team Game Records	s Pan American Games

John James Records 1 am / micrican Cames				
MOST POINTS:	137 vs. Virgin Islands, 10/23/75	MOST FTM:	35 vs. Canada, 8/23/83	
MOST REBOUNDS:	54 vs. Puerto Rico, 3/21/95	MOST FTA:	43 vs. Brazil, 9/06/59	
MOST FGM:	60 vs. Virgin Islands, 10/23/75		43 vs. Puerto Rico, 8/26/59	
MOST FGA:	120 vs. Virgin Islands, 10/23/75	HIGHEST FREE THROV	V PERCENTAGE: % (14-14) vs. Puerto Rico, 8/15/91	
	DAL PERCENTAGE: . 62% (49-74) vs. Virgin Islands, 7/12/79	MOST ASSISTS:	30 vs. Uruguay, 8/16/87	
MOST 3PM:	13 vs. Uruguay, 3/22/95	MOST BLOCKED SHOT	S: 14 vs. Venezuela, 8/13/87	
MOST 3PA:	30 vs. Uruguay, 3/22/95	MOST STEALS:	28 vs. Bahamas, 8/09/91	
HIGHEST 3-POINT I	PERCENTAGE: .533% (8-13) vs. Mexico, 3/23/95			

USA Individual Career Records -- Pan American Games

MOST POINTS:

Mike Woodson	165 (18.3)	1979
Michael Brooks	157 (17.4)	1979
Carl Thomas	138 (11.5)	1999, 1995
Michael Jordon	138 (17.3)	1983
Donald Barksdale	135 (22.5)	1951
Joesph White	125 (13.9)	1967
Wayman Tisdale	124 (15.5)	1983
Otis Birdsong	115 (14.4)	1975
Ernie Grunfield	110 (12.2)	1975
Darel Carrier	108 (12.0)	1967

*MOST REBOUNDS:

Chuckie White	77 (11.0)	1995
David Robinson	63 (9.0)	
Sam Perkins	57 (7.1)	
Pervis Ellison	55 (7.9)	
Michael Brooks	55 (6.1)	
Scott Paddock	48 (6.9)	
Wayman Tisdale	47 (5.9)	
Clarence Weatherspoon	44 (6.3)	
Christian Laettner	42 (6.0)	
Danny Manning	41 (5.9)	
1		

^{*}Rebounds have been kept as an official statistic since the 1975 Pan American Games.

*HIGHEST FIELD GOAL PERCENTAGE:

Don Buse	778 (7- 9)	1971
Erik Martin		
Adam Keefe	706 (24- 34)	1991
Emeka Okafor	683 (28-41)	2003
James Jackson	678 (40- 59)	1991
Bob Ford	667 (10- 15)	1971
Michael Brooks	659 (60- 91)	1979
Clarence Weatherspoon	647 (22- 34)	1991
A.J. Wynder	611 (22- 36)	1995
Isiah Thomas	600 (33- 55)	1979
Bruce Parkinson	596 (28- 47)	1975
1		

^{*}Field goals attempted were not kept for the 1967, 1963, 1959, 1955, and 1951 Pan American Games.

*HIGHEST 3-PT FIELD GOAL PERCENTAGE:

	(minimum	of oi	ne atten	int a	game)
ı	11111111111111111	OI OI	ie allem	ipi u	zumei

A.J. Wynder	615 (8-12)	.1995
Andre Barrett	538 (7-13)	.2003
Carl Thomas	462 (30-65)	.1999,
1995		
Michael Hawkins	444 (12-27)	.1999
Dave Jamerson	389 (7-18)	.1995
Sean Gay	360 (9-25)	.1995
Walt Williams	350 (7-20)	.1991
Rex Chapman	348 (8-23)	.1987
Terry Dehere	333 (7-21)	.1991
James Jackson	333 (3- 9)	.1991
I		

^{*3-}Point field goals have been an official statistic since the 1987 Pan American Games.

*HIGHEST FREE THROW PERCENTAGE:

(minimum of one made a game):

Doug Smith	1.000 (6- 6)1999
Edgar Smallwood	1.000 (6- 6)1963
Andre Barrett	1.000 (5- 5)2003
Clarence Weatherspoon	958 (23-24)1991
Mike Woodson	921 (35-38)1979
Christian Laettner	917 (44-48)1991
Kyle Macy	917 (11-12)1979
Michael Hawkins	900 (9-10)1999
Isiah Thomas	895 (17-19)1979
Adrian Smith	875 (7- 8)

^{*}Free throws attempted were not kept for the 1967, and 1951 Pan American Games.

*MOST ASSISTS:

Jerome Richardson	37 (5.3)	1987
Isiah Thomas	24 (2.7)	1979
Mike O'Koren	24 (2.7)	1979
Michael Hawkins	23 (4.6)	1999
Anthony Bennett	23 (3.3)	1991
Rex Chapman	23 (3.3)	1987
Ronnie Lester	23 (2.6)	1979
Grant Hill	21 (3.0)	1991
Danny Manning	18 (2.6)	1987
A.J. Wynder	17 (2.8)	1995

^{*}Assists were not kept for the 1983, 1971, 1967, 1963, 1959, 1955, and 1951 Pan American Games.

*MOST BLOCKED SHOTS:

David Robinson	15 (2.1)	
Clarence Weatherspoon	12 (1.7)	
Pervis Ellison	12 (1.7)	
Erik Martin	10 (1.4)	1995
Dean Garrett	10 (1.4)	
Emeka Okafor	7 (1.4)	
Mikki Moore	6 (1.2)	
Christian Laettner	5 (0.7)	
Danny Manning	5 (0.7)	

^{*}Blocked shots have been kept as an official statistic since the 1987 Pan American Games.

*MOST STEALS:

Walt Williams	17 (2.4)	1991
Anthony Bennett	15 (2.1)	
Grant Hill	14 (2.0)	
Jerome Richardson	14 (2.0)	1987
Terry Dehere	11 (1.6)	
James Jackson	11 (2.2)	
Christian Laettner		
Clarence Weatherspoon	9 (1.3)	
David Robinson		

^{*}Steals have been kept as an official statistic since the 1987 Pan American Games.