

TABLE OF CONTENTS

2006 OREGON SCHEDULE

2000 OREGON SCHEDOLE		
Sept. 2	*STANFORD	Eugene
Sept. 9	at Fresno State	Fresno, CA
Sept. 16	OKLAHOMA	Eugene
Sept. 30	*at Arizona State	Tempe, AZ
Oct. 7	*at California	Berkeley, CA
Oct. 14	*UCLA	Eugene
Oct. 21	*at Washington State	Pullman, WA
Oct. 28	PORTLAND STATE	Eugene
Nov. 4	*WASHINGTON	Eugene
Nov. 11	*at USC	Los Angeles
Nov. 18	*ARIZONA	Eugene
* Pacific-10 C	onference Games	

2005 OREGON RESULTS (10-2)

Sept. 1	at Houston	W, 38-24
Sept. 10	MONTANA	W, 47-14
Sept. 17	FRESNO STATE	W, 37-34
Sept. 24	*USC	L, 13-45
Oct. 1	*at Stanford	W, 44-20
Oct. 8	*at Arizona State	W, 31-17
Oct. 15	*WASHINGTON	W, 45-21
Oct. 22	*at Arizona	W, 28-21
Nov. 5	*CALIFORNIA	W, 27-20ot
Nov. 12	*at Washington State	W, 34-31
Nov. 19	*OREGON STATE	W,56-14
Dec. 29	^Oklahoma	L, 14-17
* Pacific-10 Conference Games		
^2005 Holid	ay Bowl	
	•	

Credits Editors

David Williford, Allison Ross

Photographers

Steve Dykes, Eric Evans, John Giustina, Oscar Palmquist, Geoff Thurner, Skyview Aerials

Contributors

Allison Ross, Andy McNamara, Greg Walker, Josh O'Toole, Geoff Thurner, Aaron Grossman, Ross Concillio, Aubrie Corey, Brie Bridegum

Printing

University of Oregon Printing Services, ©2006 ATH 0706-E10005

Etc.: The 2006 Football Guide is a publication of the University of Oregon Department of Intercollegiate Athletics. Additional photos by Chris Pietsch, Sally McAleer and Drew Hallowell. Cover design by Andy McNamara. Special thanks to Penny Eberlein, Cliff Jenks, Dar Walen and Marlene Larsen at UO Printing Services. Cover laminated by IP/Koke.

How to Buy: Copies of this media guide may be purchased for \$18 (\$5 shipping and handling excluded) at the ticket office or by calling 1-800-WEBFOOT. Please make your check payable to: UO Athletics Dept.

Funds: This publication was made possible through donations to the University of Oregon Duck Athletic Fund. For more information on this support organization, contact the Duck Athletic Fund, Len Casanova Athletic Center, 2727 Leo Harris Parkway, Eugene, OR 97401, or call (541) 346-5433.

Note: The University of Oregon is an equal-opportunity, affirmative-action institution committed to cultural diversity and compliance with the Americans with Disabilities Act. Accommodations for people with disabilities will be provided if requested. TTY Phone-(541) 346-5418.











Preview Qu

Quick Facts	2
Media Information	3
Season Outlook	6
News & Notes	.10
Rosters	.12
Depth Charts	.14
Roster Analysis	.16

Player Profiles

Agyeman	15
Bair	16
Chung	18
DePalo	20
Faaeteete	23
Garrett	25
Haberly	26
Jackson	28
Kause	29
Leaf	32
Martinez	34
Nelson	36
Paysinger	37
Reed	38
Sanders	39
Teague	42
Unger	45
Vincent	46
Ward	46
Others to Watch	48
Fall Newcomers	50

Coaching Staff

Head Coach Mike Bellotti....57 Assistant Coaches......62 Support Staff......71 Treatment Staff74

2005 Review

Season Review......76 2005 Statistics78 Individual Game-by-Game....80 Season Highs81 Individual Honors82 2005 Starters83 Game Summaries84

Oregon Football

University Profile......96 Academics......98 Players in the Pros......100 Super Bowl Ducks...... 103 The UO Experience 106 Moshofsky Center...... 108 Casanova Center 109 City of Eugene 110 State of Oregon 112











Autzen Stadium

Autzen Background	114
Stadium Records	115
Autzen Attendance	116
Top 10 Crowds	116
Attendance Marks	118
Annual Attendance	118

Pacific-10

Pac-10 Profile	.120
Pac-10 Statistics	.121
All-Conference Teams	124
Pac-10 Bowls	125

Opponents

Stanford/Fresno State 1	128
Oklahoma/Arizona State 1	129
California/UCLA 1	130
Wash. St./Portland St 1	131
Washington/USC1	132
Arizona/Oregon State 1	133
Opponents Series	134
All-Time Series1	136

History

Instory
All-Time Leaders138
School Records144
Team Records146
The Last Time147
Annual Leaders149
1,000-Yard Rushers 154
100-Yard Rushers156
100-Yard Receivers 159
Honor Roll162
All-Americans168
NFL Draft History 169
Coaching Ledger 170
UO Assistant Coaches 171
National Rankings172
Year-By-Year Results 173
Ducks of the Past180
All-Time Lettermen185

Bowl Tradition

Bowl Appearances 190

Administration

President Frohnmayer	200
Athletics Dir. Bill Moos	201
Athletics Administration	202
ESPN Plus	203
Athletics Support Staff	204
Composite Schedule	208





QUICK FACTS



General Information

Location	Eugene, Ore.
Founded	
Enrollment	
Nickname	Ducks
Colors	Green and Yellow
Stadium (Capacity)	Autzen (54,000)
Playing Surface	FieldTurf
Conference	
First Football Season	
All-Time Record	
President	Dave Frohnmayer
Faculty Representative	James O'Fallon
Website	www.GoDucks.com

Department of Athletics (541) 346-4481

Director of Athletics	Bill Moos
Sr. Associate AD/Sr. Women's Administrator	Reneé Baumgartner
Associate AD/Compliance & Academic Services	Gary Gray
Associate AD/Business & Finance/CFO	Tom Larson
Associate AD/Development/DAF Exec. Director	Mike Marlow
Associate AD/Internal Operations	Steve McBride
Associate AD/Special Assistant to the Dir	Herb Yamanaka
Assistant AD/Operations & Events	Bob Beals
Assistant AD/Compliance	Bill Clever
Assistant AD/Student Services	Karen Nelson
Assistant AD/Media Services	David Williford

Football Staff (541) 346-3825

Head Coach	Mike Bellotti (UC Davis '73)
Record at Oregon	

Assistant Coaches

Neal Zoumboukos, asst. head coach/tight ends (UC Davis '68)
Nick Aliotti, defensive coordinator (UC Davis '76)
Gary Crowton, offensive coordinator/quarterbacks (BYU '83)
Gary Campbell, running backs (UCLA '73)
Robin Pflugrad, wide receivers (Portland State '80)
Steve Greatwood, offensive line (Oregon '80)
Michael Gray, defensive line (Oregon '84)
John Neal, secondary (BYU '80)
Don Pellum, linebackers (Oregon '85)
Asst. AD/Dir. of FB OperationsJeff Hawkins (Bridgewater State '89)
Asst. Director of FB OperationsJeff Eberhart (Oregon '97)
Graduate AssistantsLuke Butkus (Illinois '01)
Eddy Morrissey (Plymouth State '93)
Strength & Conditioning CoachJim Radcliffe (Pacific '80)
Asst. Strength & Cond. CoachGeoff Ginther (Miami [Ohio] '84)
Asst. Strength & Cond. CoachJeremy Pick (Greenville College '92)
Coor., Athletic Medicine Dr. Robert Crist (Indiana '61)
Assoc. Dir., Athletic Medicine/FootballKevin Steil (Chico State '89)
Assoc. Dir., Athletic Medicine Kim Terrell (Oregon '81)
Team Physician Dr. Ken Singer (M.I.T. '61)
Equipment ManagerPat Conrad (Oregon)
Asst. Equipment ManagerBrett Moyer (Oregon '05)
Video CoordinatorSteve Pohl (Georgetown College '92)
Asst. Video Coordinator Joel Smith (Oregon '04)
Secretaries Colleen Morgan
Darlene Barton

2006 ROAD HEADQUARTERS

Sept. 9 at Fresno State

Piccadilly Inn 4961 North Cedar Fresno, CA 93726 T: (559) 224-4200

Sept. 30 at Arizona State

Marriot -- Phoenix Airport 1101 North 44th Street Phoenix, AZ 85008 T: (602) 273-7373

Oct. 7 at California

Marriot -- Walnut Creek 2355 North Main Street Walnut Creek, CA 94596 T: (925) 934-2000

Oct. 21 at Washington State

University Inn -- Moscow, ID 1616 Pullmun Road Moscow, ID 83843 T: (800) 325-8765

Nov. 11 at USC

Wilshire Grand 930 Wilshire Blvd. Los Angeles, CA 90017 T: (213) 688-7777

Football Facts

2005 Record	
2005 Pac-10 Record/Finish	
Returning Lettermen	
Lettermen Breakdown	
Lettermen Lost	

Returning 2005 Offensive Starters (7):

WR Cameron Colvin (6-2, 205, Jr.), WR James Finley (6-2, 204, Sr.), C Enoka Lucas (6-3, 296, Jr.), OG Palauni Ma Sun (6-6, 335, Sr.), OT Geoff Schwartz (6-7, 340, Jr.), OG Josh Tschirgi (6-4, 311, Jr.), OT Max Unger (6-5, 296, So.).

Offensive Starters Lost (4):

QB Kellen Clemens, TE Tim Day, RB Terrence Whitehead, WR Demetrius Williams.

Returning 2005 Defensive Starters (6):

ROV Patrick Chung (5-11, 205, So.), LB Brent Haberly (6-0, 228, Sr.), FS J.D. Nelson (5-11, 219, Sr.), LB Blair Phillips (6-2, 246, Sr.), DE Darius Sanders (6-5, 269, Sr.), DT Matt Toeaina (6-3, 301, Sr.).

Defensive Starters Lost (5):

CB Aaron Gipson, DE Devan Long, DT Haloti Ngata, CB Justin Phinisee, OLB Anthony Trucks,

Returning Kickers (2):

P Matt Dragich (6-1, 213, Sr.), PK Paul Martinez (6-2, 210, Sr.).



MEDIA INFORMATION

(541) 346-7074

Office of Media Services T: (541) 346-5488 F: (541) 346-5449





David Williford Assistant AD/Media Services Football Contact

Direct: (541) 346-2251 Home: (541) 729-6801 E-mail: diw@uoregon.edu



Allison Ross

Assistant Director Softball/Football Contact

Direct: (541) 346-0962 Home: (541) 520-8161 E-mail: aross@uoregon.edu



Andy McNamara Assistant Director/Publications W Volleyball/W Basketball

Direct: (541) 346-2253 Home: TBA E-mail: mcnamara@uoregon.edu



Geoff Thurner Assistant Director M+W Track/W Golf

Greg Walker

Assistant Director

Direct: (541) 346-2252

Home: (541) 954-8775 E-mail: gswalker@uoregon.edu

Direct: (541) 346-2250 Home: (541) 343-0129 E-mail: gthurner@uoregon.edu

WSoccer/Men's Basketball/MGolf





Josh O'Toole Intern Wrestling/M&W Tennis/Lacrosse

Direct: (541) 346-5532 Home: (541) 9535705 E-mail: jotoole@.uoregon.edu

CREDENTIALS

Requests for press box and photo credentials for all games at Autzen Stadium must be made as far in advance as possible to the Director of Media Services. When time permits, credentials will be mailed. Otherwise, credentials will be left at Will Call, located at the ticket booth near the South Gate. Defined priority for receiving credentials will be as follows: (1) Representatives of outlets requiring daily deadlines, commercial television stations, OSN affiliate radio stations, nationally circulated publications and outlets who regularly the visiting team; (2) Area weekly and periodical publications, radio stations not affiliated with the OSN and additional campus outlets. Outlets that regularly cover the Ducks will receive a higher priority possible. Visiting representatives also are encouraged to inform their local SID of pending coverage. Only outlets producing audited circulation or audience totals will be granted working credentials.

PARKING

A limited number of parking passes will be made available through the Oregon Media Services Office. Access to parking (Lots 8 and 9) may be obtained via Leo Harris Parkway directly south of the stadium press box.

TELEPHONES

Oregon will have telephones in the press box for use with third-party, collect or credit card calls only. Outlets are encouraged to order their own phones for transmitting stories or filing reports if covering Oregon on a regular basis or if tight deadlines become an issue. Contact University Telecommunications (541-346-1017) for all telephone service.

LOCKER ROOMS

Autzen Stadium Press Box Oregon's locker room is located in the Casanova Center, west of Autzen Stadium. The visitor's locker room is located underneath the west end of Autzen Stadium.

PHOTOGRAPHERS

Credentialed personnel working the sidelines must obey the NCAA rules pertaining to sideline boundaries. Photographers are to be no closer than six feet to the playing field and must be outside the 25-yard lines at each end of the field. Photographers are not allowed inside the team boxes. Photo passes must be worn in an easily visible manner by all photographers in all weather conditions. A work area to send digital photos is located underneath the stands in the east end zone. Television videographers wishing to setup tripods in the Casanova Center Press Room prior to the game for the post-game press conference must do so two-and-a-half hours before kickoff.

DIRECTIONS

From Mahlon Sweet Field (Eugene Airport, about 20 minutes) - Turn left after leaving the airport to the first stop light (Airport Road), then turn right on Highway 99W. Proceed southbound (right) on Highway 99W to Beltline. Follow Beltline east to Delta Highway and turn right. Follow Delta Highway for several miles and bear to the left as it converts to I-105. Exit Country Club Road/Autzen Stadium and go right at end of the ramp. Follow Country Club Road to the first intersection and turn right on MLK Blvd. Autzen Stadium is less than a half mile on the right, located behind the Casanova and Moshofsky buildings.

From Portland International Airport (about two hours north of Eugene) - From the terminal, take I-205 south to I-5 south to Eugene. Take Eugene exit 194B and follow I-105 approximately one mile to the first exit (Coburg Road). Go straight through the stop light (steering slightly to the left) and turn left at the first stop light (Country Club Road). Turn right at the second stop light (MLK Blvd.) and Autzen Stadium, the Casanova Center and the Moshofsky Sports Center are located less than a half mile on the right side of the road.



RADIO/T.U. NETWORK









Jay Allen

The Football Broadcast Team

Veteran Oregon sportscaster Jerry Allen, now in his 20th year as the Ducks' popular radio play-by-play voice, is joined by radio analyst Mike Jorgensen for his 17th season.

In addition to Oregon Sports Network programming, Jerry Allen can be heard each weekday morning on KUGN 590 in Eugene.

A former Oregon quarterback, Mike Jorgensen continues to be actively involved in the Ducks football program.

Jay Allen begins his first season as sideline analyst for the radio network.



Joe Giansante

Anthony Newman

OSN Football Television Network

All Oregon football games will be televised tape delayed over the Oregon Sports Network, spearheaded by Eugene's KEZI (9) in the southern Willamette Valley, KDRV-TV (12) in Medford, KDKF-TV (31) in Klamath Falls as well as all of the Comcast (14) cable affiliates throughout the state of Oregon.

KEZI Sports Director Joe Giansante

handles the play-by-play duties for Oregon Sports Network TV programming, while former Oregon defensive back and 13-year NFL veteran Anthony Newman returns for a fourth year as an analyst for the TV network.





OSN Football Radio Network

The Oregon Sports Network begins its 18th season of operation, continuing to broadcast all University of Oregon football, men's and



women's basketball contests and coaches shows exclusively along its state-wide

affiliate network.

Since its inception in 1987, as a means to promote all activities within the athletic department, the Oregon Sports Network has been known as one of the nation's pioneer in-house radio and television

networks on the collegiate scene. This network airs over 90 radio and television broadcasts per year.

The cornerstones of the Oregon Sports Network are KUGN 590 in Eugene/Springfield and KXL 750

in Portland. KUGN has been the Eugene broadcast partner for the last nine years, while KXL has been part of the network since its inception.

2006 Oregon Sports Network

Market Astoria Bend Brookings Burns Coos Bay/North Bend	Station KAST-AM KBND-AM KURY-AM KZZR-AM KHSN-AM	Frequency 1370 1110 910 1230 1230
Corvallis/Albany Eugene	KGAL-AM KUGN-AM	1580 590
Florence	KCST-FM	106.9
Grants Pass	KAJO-AM	1270
Hood River	KIHR-AM	1340
John Day	KJDY-AM	1400
Klamath Falls	KFLS-AM	1450
Lakeview	KQIK-AM	1230
Las Vegas, Nev.	KLAV-AM	1230
Lincoln City	KBCH-AM	1400
Medford	KCMX-AM	880
Newport/Toledo	KPPT-AM	1230
Pendleton	KTIX-AM	1240
Portland	KXL-AM	750
Roseburg	KQEN-AM	1240
Salem	KYKN-AM	1430
Tillamook	KTIL-FM	104.1







Taking the Next Step

Despite the loss of key playmakers, Oregon feels it has replacements on hand to reload its attack.

The reason is obvious. Controlling the obvious isn't.

Oregon improved it's record to 10-2 in 2005 after finishing with its first losing season in the Bellotti Era - 5-6 - in 2004. The reason: other than losing its starting quarterback for the final third of the season, last year's Ducks remained relatively healthy. The principle cast was no different, the playmakers just remained on the field to make plays.

"We kept our playmakers healthy," head coach Mike Bellotti understated. "Two years ago, we lived down the stretch without (WR) Demetrius Williams and without (TE) Tim Day. Losing two of our three playmakers really hampered our offense.

"Also, we finished poorly on defense. This past year, we kept our playmakers healthy, with the exception of Kellen Clemens. We were able to finish strong on defense."

Some of those playmakers have since departed. Clemens, Day, Williams, Aaron Gipson, Devan Long, Haloti Ngata, Justin Phinisee, Anthony Trucks and Terrence Whitehead represented only 39 percent of the starting 24 specialists. Yet their contributions signified 64 percent of last year's total offense, half of the program's top six tacklers, almost half of its 32 recovered turnovers and the immeasurable respect of their teammates.

With few exceptions, the work ethic has been handed down by the veterans and absorbed by those waiting in the wings in previous years. Mike Bellotti begins his 12th season confident that the talent exists to continue the momentum that literally came within inches of knocking off an Oklahoma team that some have placed atop the national rankings heading into the fall. The intangibles aren't as easy to judge.

The Ducks return seven starters from an offense ranked third in the Pacific-10 Conference in passing a year ago (304.5 avg.) as well as fourth in scoring (34.5 avg.) -- both second-best in school history. The league's fourth-best total offense (438.8 avg.) was third all time in Oregon annals.

Even after the Ducks lost Clemens as their quarterback in the eighth game of the year, they still managed to average 387 total yards and 32.8 points in their final four games.

Oregon led the Pac-10 in total defense (357.7 avg.) for the first time in 47 years, with six of those starters returning. Two of the most important statistics found it second in the country in interceptions (23) and tied for seventh in the nation in takeaways (32).

Fifty lettermen return from a team that posted its most dramatic single-season turnaround in almost eight decades (1927-28). It will be up to a different nucleus of talent to duplicate that success, headed by an experienced class of 19 returning seniors and 15 juniors. But it is a challenge the Ducks appear eager and ready to face, just as long as the lessons from the past aren't forgotten.

Offense

All five of last year's starters in the offensive line return from a unit that cut the number of quarterbacks sacks allowed in half (20) from 2004 (41), as well as six of its top nine receivers and a pair of battle tested quarterbacks.

"We will be faster as a team but we still have to prove we can perform," Bellotti said. "At tailback we feel like Jonathan Stewart and Jeremiah Johnson are ready to take over for Terrence. We feel at quarterback that Dennis Dixon and Brady Leaf have already proven they can take over for Kellen. The one question I have about our offensive football team is who is going to take over for Demetrius."

The Ducks utilized its dual-quarterback system to near-perfection following Clemens' injury. Dixon started the remaining four games, Leaf finished two of the four, and Oregon closed the year winning three of its last four outings.

Dixon finished the season completing 69-104 passes (66.3%) for 777 yards, six touchdowns and three interceptions, with his accuracy bettering Clemens' single-season school-record 64 percent. Leaf's final stats read 48-82 (58.5%) for 467 yards, three scores.


"It gave invaluable experience and opportunity to Dennis and Brady," Bellotti emphasized. "They took advantage of those opportunities. Because of that, we're going to be better this year for them getting those reps in those pressure, real-game situations that we could never simulate in practice."

The strength of the offense should lie up front, with the quintet of returning linemen led by senior center Enoka Lucas (6-4, 299). The two-year starter earned second-team all-conference accolades a year ago and has been mentioned among the Outland Trophy hopefuls prior to the season, which is awarded to the nation's top interior lineman.

Senior guard Palauni Ma Sun (6-6, 335), juniors Josh Tschirgi (6-4, 311) and Geoff Schwartz (6-7, 340), and sophomore tackle Max Unger (6-5, 296) also return. Returning sophomores Jacob Hucko (6-7, 307) and Mark Lewis (6-4, 292) are among those who add depth, as well as JC transfers Pat So'oalo (6-5, 355) and Fenuki Tupou (6-6,

322), if not challenge for starting nods.

Senior James Finley stands as the Ducks top returning receiver after catching 57 passes for 571 yards and two TDs, while Cameron Colvin (22-332-3), Jaison Williams (15-245-3), Garren Strong (13-105-0), Kyle Weatherspoon (12-131-1) and Brian Paysinger (6-70-0) all return significant experience to an an offense that often employs three or more wide receivers at one time.



Cameron Colvin

Newcomer Derrick Jones and senior Jordan Kent (3-114-1) both provide the speed that Oregon has lacked the past few years.

Senior tight end Dante Rosario is set to make a greater contribution in 2006, with the converted fullback grabbing 15 catches for 168 yards and two touchdowns last season. He accumulated 10 scoring receptions the past three years.

"Dante is a playmaker and we need to find ways to utilize him," Bellotti said.

Senior Dan Kause and underclassmen Ryan Keeling, Brandon Bair and Ed Dickson will all provide depth there and at H-back.

Sophomore running backs Jonathan Stewart and Jeremiah Johnson combined for 357 yards and eight TDs rushing last season, but provide the power and electricity that make coaches feel they can replace a 1,000-yard rusher. Stewart finished third on the team in scoring with nine touchdowns as a true freshman.

Senior Chris Vincent returns to running back to provide experienced depth following a one-year hiatus at linebacker.

Defense

Much of Oregon's defensive scheme revolved around the presence of tackle Haloti Ngata. Now that the 12th pick in the NFL draft has departed, the Ducks will have to rely more on a team concept to achieve the same results.

"On the defensive line, we're going to lean very heavily on Matt Toeaina and Darius Sanders," Bellotti said. "The pressure will be on a group of young tackles for someone to step up.


"We also need somebody now to step up at cornerback. The obvious choices are Jackie Bates and Walter Thurmond. Jameel Dowling

and Matthew Harper give us immediate competition at both corner and safety positions."

Toeaina posted 30 tackles a year ago and will anchor the line at either tackle or end, depending on where there is the greatest need. Sanders tied for third on the team with nine tackles for loss among his 17 stops after beginning to fulfill the promise last season that coaches had waited for.

Junior David Faaeteete and sophomore Cole Linehan hopefully offered glimpses of things to come in the fourth quarter of last year's Holiday Bowl and will help man the interior of the defensive line, along with sophomore Ra'Shon Harris and junior transfer Jeremy Gibbs.

Senior Victor Felipe as well as sophomores Nick Reed and Michael Speed return to help bolster the defensive end slots, while transfers Michah Howeth and Dexter Manley were imported to strengthen the posts.



Patrick Chung

Returning starters Brent Haberly and Blair Phillips head the linebacking corp, with Haberly accumulating 63 tackles as a 12-game starter and Phillips recording 33 of his 45 tackles in his final five appearances.

Junior A.J. Tuitele acquired 31 of his 37 tackles in the first four games last year before injuries interrupted his progress and could be a force at either the weakside or strongside linebacker outposts. Junior Kwame Agyeman and sophomore Jerome Boyd will try to fill the void at the latter position left by Trucks as the Ducks' leading tackler.

The safety positions promise to be one of the team's strengths with the return of 12-game starters J.D. Nelson at free safety and Patrick Chung at rover. Nelson serves at the heart of the defense after recording 64 tackles in 2005 as a second-year starter. The second-team all-conference pick is deemed as one to watch for consideration for the Bronko Nagurski Trophy as the nation's top defender.

Chung stands as Oregon's top returning tackler (91) as a redshirt freshman and could be shifted to cornerback, although coaches would prefer to leave him in the middle to maximize his playmaking skills.

Junior Ryan DePalo and redshirt freshman Jairus Byrd add to the strength up the middle, with Harper forcing his way into the picture with his Oregon debut last spring.

The play at cornerback could determine the success of the defense, with the Ducks needing to replace a pair of seasoned veterans.

Bates stands as the only tested cornerback returning to the fold after earning five of his seven career starts two years ago. He gathered 30 tackles and one interception in 2005. Redshirt freshmen Willie Glasper, Terrell Ward and Thurmond begin the fall with the most experience among the rest of the field, but Dowling will compete for playing time after joining the Ducks last spring.

"We need to determine how good of a coverage team we are -- can our corners cover one-on-one," Bellotti explained. "If we have

> confidence in our corners, we will be able to do certain things on defense. How good can our four-man pass rush be? If we can mount a four-man pass rush, we can do a lot more with our linebackers in terms of coverage."

Special Teams

Senior placekicker Paul Martinez etched his name in the NCAA, Pac-10 and school record books while leading Oregon in scoring (83 points) last year. He led the country in field goals made per game (2.11 avg.), connecting on 19 of 24 tries, yet missed all of spring practice with a leg injury. Sophomore Matt Evensen was successful on four-of-nine three pointers and all 13 PATs during a three-game stretch in Martinez's absence.

Senior punters Matt Dragich and Aaron Knowles look to improve that facet of Oregon's game with a year of experience under their belts, with Dragich averaging 38.9 yards per kick and Knowles 40.0.

The kickoff return game couldn't be in better shape with Stewart last

year's national leader (33.7 avg.) and Johnson sporting a 22.9-yard average. But a void will need to be filled at punter returner as Phinisee departed with his accumulated 13.1-yard two-year average and two touchdowns.

Schedule

There's little doubt the journey has been made tougher with the addition of a ninth Pac-10 challenge, as well as a visit by Oklahoma and a road test to Fresno State awaiting in the non-conference. Five of Oregon's six post-season opponents from 2005 face the Ducks during the first half of the season as they also play at Arizona State, California, Washington State, USC and Oregon State.

DEAN OF THE PAC-10 . . . Not only does 12th-year Oregon coach Mike Bellotti resume his role as the longest-tenured football mentor in the conference, he stands as one of its most successful. Surpassed only by USC in overall wins in the Pacific-10 Conference during his Oregon tenure (90-42), he is among an elite collection of all-time conference coaches who have won 50 or more league games during their illustrious careers in the league now known as the Pac-10. Only 13 conference brethren have ever achieved that milestone as he is tied with his predecessor at Oregon -- Rich Brooks -- for ninth on the Pac-10's all-time list of league coaching victories (56-32). That record places him 15th on the league's career winning percentage list in Pac-10 games (.636).

CLIMBING THE LADDER . . . Mike Bellotti is soon to become the winningest football coach in the history of the University of Oregon. After surpassing the legendary Len Casanova into second on the school's all-time win column early last year, his 90 overall victories in Eugene begins 2006 only one victory shy of Rich Brooks' school record of 91 wins (1977-94). Only Hugo Bezdek (.727%—1906, 1913-17) has accumulated a better winning percentage than Bellotti's .682 percent (90-42) among his peers who have coached the Ducks a minimum of three seasons.

ASSISTANT DEAN...No head coach or assistant has presided at his present institution as long as Oregon assistant head coach Neal Zoumboukos. The 39-year collegiate veteran is in his 27th year with the Ducks and has tutored the offensive line for all but two seasons. Last year marked only the second time he had overseen a different position, as he again will supervise the tight ends for a second year in a row. The only other time Zoumboukos tutored the tight ends was 1994 when the Ducks concluded the season in the Rose Bowl.

POST-SEASON RUN...Only twice in Mike Bellotti's 11-year Oregon tenure has he not guided the Ducks to a postseason berth. To take that one step further, only nine schools in the country (and none in the Pac-10) have played in more bowls than Oregon's 13 appearances since 1989. While the Ducks had accumulated only six bowl bids prior to the run that has witnessed them playing in 13 bowls in 17 years from 1989 through 2005.

NATIONAL LEADERS For the first time in school history, Oregon had three players lead the country in their respective statistical categories a year ago, and two of them return in 2006. Cornerback Aaron Gipson led the nation in interceptions (7), placekicker Paul Martinez paced all Division I kickers in field goals made per game (2.11 avg.), while running back Jonathan Stewart was the national leader in kickoff returns (33.67-yard average). Only Gipson does not return for the coming year. Both Martinez's and Stewart's feats went relatively unnoticed as injuries earlier in the year prevented both players from being included among the NCAA statistical leaders until after postseason play due to a lack a minimum games played or attempts.

RETURNING HONOREES . . . Five Oregon returnees came away from last season receiving honors for their play and are expected to be among the team's leaders for the coming year. In addition, two of them have been projected as players to watch in connection with a pair of major national awards for the coming year. Senior center Enoka Lucas has been listed as a candidate for the Outland Trophy, awarded to the nation's best offensive or defensive interior lineman. In addition, senior free safety J.D. Nelson has been mentioned in conjunction with the Bronko Nagurski Trophy as college football's best defensive player. Below is a list of Oregon's 2005 honorees returning.

Patrick Chung

- Freshman All-America first team (The Sporting News, Rivals.com)
- Pac-10 Defensive Freshman of the Year (The Sporting News)

Enoka Lucas

Pac-10 Conference second team

J. D. Nelson

Pac-10 Conference second team

Jonathan Stewart

• Freshman All-Conference first team (The Sporting News)

Max Unger

- Freshman All-America first team (College Football News.com, Rivals.com)
- Freshman All-Conference first team
 (The Sporting News)

THREE-GAME SERIES... When Oregon and Oklahoma agreed to a home-andhome series prior to 2004, little did anyone know it would evolve into a three-game set. The Sooners won the first regularlyscheduled meeting in Norman two years ago, 31-7, as well as last season's Holiday Bowl matchup in San Diego, 17-14. The two teams who had not faced one another since 1975 will meet for the first time ever in Eugene Sept. 16, with Oregon looking for its first win in the series in seven tries.

TOP DEFENSE . . . While it has been Oregon's offense which has often grabbed the headlines in recent years, the Ducks' defense was the one which rose to the forefront from a statistical standpoint. Allowing opponents 357.7 yards per game, Oregon led the Pacific-10 Conference in total defense in 2005. It also finished second in the league in passing efficiency defense as well as third in scoring defense (23.2 avg.). Although Oregon had posted better defensive numbers three times during the Bellotti Era, it marked the first time the Ducks have paced the conference in total defense since doing so for three consecutive years from 1956-58.

COLLEGE GRADUATES ... Two members of this year's senior class already have earned their undergraduate degrees following the conclusion of spring term while four others are on pace to complete degree requirements by the end of the summer. Wide receiver Jordan Kent received his degree in business administration and center Enoka Lucas has completed degree requirements in political science. In addition, free safety J.D. Nelson (political science), defensive lineman Matt Toeaina (political science) and running back Chris Vincent (sociology) are expected to complete degree requirements by the time the regular season opens Sept. 2. Add to that mix linebacker Brent Haberly and rover Parris Moore, who are expected to complete undergraduate requirements by the end of fall term, and it comes to seven of 21 current players in their final year of eligibility who have completed degree requirements in less than five years.

WORKHORSE... Two Oregon seniors have not missed a single game in the past three years, and a third has only missed one. J.D. Nelson and Dante Rosario have both played in all 36 games since the start of the 2003 season, with Rosario having done so as a true freshman. Defensive tackle Matt Toeaina missed only one game his sophomore season to begin the 2006 campaign playing in 35 games. But the distinction as the Ducks' most experienced player heading into his final year belongs to Nelson, with the Mountain View, Calif., free safety owning a team-high 23 starting assignments as well as taking part in 1,986 plays the past three seasons. Rosario has participated in 1,679 snaps as a fullback, H-back, tight end and special teams standout.

MEDIA AVAILABILITY ... Beginning the week of Aug. 29, Mike Bellotti will be available to all media via a weekly teleconference on Tuesday mornings at 11:00 (PT). Please notify the Oregon Media Services Office (541-346-5488) by the end of the day Monday if you wish to participate on any given week.

QUARTERBACK SHUFFLE . . . For the record, head coach Mike Bellotti has stated that Oregon does not have a quarterback controversy. Dennis Dixon begins the season as the starting guarterback while Brady Leaf is his backup. However, that does not mean that both quarterbacks aren't likely to play in each game. Dixon started all four games following the season-ending injury to Kellen Clemens while Leaf also came off the bench in each. In fact it was the latter signal caller who was in the game during the deciding moments of two of the final four contests as well as the Arizona game where Clemens was knocked out of action. A comparison in numbers shows that statistics are comparable in the eight games that Clemens played compared to when he didn't. Clemens averaged 23.1 completions in 36.1 attempts for an average of 300.8 yards per game and 2.4 touchdowns. In the final four games the combination of Dixon and Leaf averaged 23.5 completions in 37.3 attempts for 257.3 yards and two touchdowns. Oregon's success with multiple quarterbacks is not unprecidented under Bellotti as he successfully utilized Tony Graziani and Ryan Perry-Smith in 1996, Jason Maas and Akili Smith in 1997, A.J. Feeley and Joey Harrington in 1999, and Kellen Clemens and Jason Fife in 2003.

ALOHA . . . It's conceivable that fourfifths of the Ducks' offensive line could be manned by natives of Hawai'i, with a trio from the Islands combining to open 35 of 36 opportunies a year ago. Senior Enoka Lucas (Honolulu), senior guard Palauni Ma Sun and sophomore Max Unger (Honaunau) were a fixture in the lineup after the season opener, with only Ma Sun not opening every game among the threesome. Add to that mix junior college transfer Pat So'oalo (Kaneohe), who will compete for playing time at guard, and there could be a quartet of offensive linemen originating outside of the lower 48 states. A fifth component, junior transfer Fenuki Tupou, is of Tongan descendant but has never lived outside of California himself after being born in Sacramento.

MULTI-SPORT ATHLETE . . . Senior wide receiver Jordan Kent already has accomplished something that few Division I athletes have during the modern era. Lettering in football, men's basketball and track & field in 2005-06, Kent not became the University of Oregon's first male athlete to letter in three or more different sports during the same year since World War II, he became the first major college athlete in the country to do so in four years. A survey of Division I sports information directors revealed that the last Division I athlete to letter in three or more separate sports during the same school year was North Texas' Adrian Awasom, who lettered in football, basketball and track during the 2001-02 year. Prior to that, you have to go back to 1987-88, when Deion Sanders lettered in football, baseball and track at Florida State. The elite fraternity also includes Auburn's Bo Jackson (1982-83 - football, baseball, track), Tennessee's Ron Widby (1965-66 - football, basketball, golf), Washington State's Dale Ford (1963-64 - football, basketball, baseball), and Navy's Roger Staubach (1962-63 - football, basketball, baseball). Two of the nation's most well-known athletes of all time actually earned letters in four sports in the same year -- Syracuse's Jim Brown did so in football,

basketball, track and lacrosse in 1956-57, while UCLA's Jackie Robinson lettered in football, basketball, track and baseball in 1940-41.

OFFENSIVE EFFICIENCY... There is no doubt that Oregon's revamped offense from last year proved to be a resounding success. The spread option offense resulted in the Ducks posting their second-best scoring average in school history (34.5 avg.), trailing only their 39.4-point average from 1998. Last year's total offense average of 438.8 yards per game has been bettered only by the 482.9-yard average from '98 as well as 449.0 yards per game during Mike Bellotti's second year as Oregon's head coach in 1996.

SUCCESS STORIES... Two of the Ducks' projected starters heading into fall camp began their collegiate careers without the benefit of athletic scholarships. Senior linebacker Brent Haberly opened all 12 games a year ago after initiating his Oregon tenure as a walk-on in 2002, and has since been added to the scholarship rolls. Redshirt freshman cornerback Terrell Ward joined the roster for the start of fall camp last season and has quickly made an impression. He too has been rewarded after concluding last spring atop the depth chart at right cornerback. **2006 SCHEDULE**... The first complete round-robin conference schedule in 29 years, as well as the first Eugene visit by Oklahoma and the Ducks' return to Fresno State for the first time since 1996, highlights Oregon's 2006 schedule. Among the 12 opponents, six advanced to the post-season a year ago, with Oregon to face five of them in the first six games of the year. Four foes finished the season ranked among the nation's top-25 (2. USC; 13./16. UCLA; 22. Oklahoma; 25. California).

NATIONAL SPOTLIGHT ... Six of Oregon's 12 games have been chosen for national network television appearances prior to the start of the season. Games against Stanford (Sept. 2), Oklahoma (Sept. 16) and at California (Sept. 7) will be televised by ABC Sports, contests at USC (Nov. 11) and Oregon State (Nov. 24) will air on Fox Sports Net, while the Sept. 9 outing at Fresno State will appear on ESPN2.

RECORD TICKET SALES ... Oregon has established a record for season-ticket sales for the ninth year in a row and has suspended season sales prior to the start of the year for the eighth straight time. The Ducks already have exceeded 42,600 tickets sold on a season basis, with the supply of seats for three of the four league games against UCLA, Washington and Arizona, as well as non-conference opponent Oklahoma, also exhausted. The Ducks head into their 2006 home opener vs. Stanford boasting a string of 42 consecutive home sellouts. Last season, Oregon averaged a school-record 58,434 fans in a stadium with a seating capacity of 54,000. The attendance average has exceeded the seating capacity in each of the past eight seasons.

FASHION STATEMENTS...Oregon officially unveiled its lastest uniforms this summer that will include four different color of jerseys and pants as well as three different game helmets. The Ducks actually provided a sneak peek at the new look in last year's regular-season finale when it broke out black jerseys and pants against Oregon State. That will go along with its green, yellow and white set that also includes those same color of helmets. The ensembles can be mixed to provide 48 different uniform combinations.

ROSTER



Alphabetical

A.P.							
No.	Name	Pos.	Ht.	Wt.	DOB	ClExp.	Hometown (High School/Last School)
30	Agyeman, Kwame	SS	5-11	205	10/26/85	Jr2L	Itasca, IL (Lake Park)
5	Alston, Jr. Remene	RB	5-8	190	10/ 3/87	FrHS	Greensboro, NC (Page)
40	Bacon, John	LB	6-3	235	7/30/85	SoSQ*	Golden, CO (Lakewood)
88	Bair, Brandon	TE	6-7	235	11/24/84	FrHS	St. Anthony, ID (South Fremont)
8	Bates, Jackie	CB	5-10	180	10/12/86	Jr2L	Benicia, CA (De La Salle)
40	Bellotti, Luke	PK	5-9	165	3/16/85	JrSQ*	Eugene, OR (Sheldon)
14	Bennett, Kyle	QB	6-4	200	6/ 5/85	SoSQ	Portland, OR (David Douglas)
13	Boyd, Jerome	SS	6-2	211	5/26/86	So1L*	Los Angeles, CA (Dorsey)
27	Brown, Andiel	RB	5-10	198	9/19/84	JrSQ*	Portland, OR (Cleveland)
32	Byrd, Jairus	ROV	5-11	208	10/ 7/86	FrRS*	Clayton, MO (Clayton)
87	Cavaille, Rory	WR	6-3	206	5/22/87	FrRS*	Shelton, WA (Shelton)
15	Chung, Patrick	ROV	5-11	205	8/19/87	So1L*	Rancho Cucamonga, CA (Rancho Cucamonga)
3	Colvin, Cameron	WR	6-2	205	3/ 5/86	Jr2L	Pittsburg, CA (De La Salle)
7	Costa, Nathan	QB	6-1	198	5/15/88	FrHS	Hilmar, CA (Hilmar)
23	Crenshaw, Andre	RB	5-10	188	12/31/87	FrHS	Lancaster, CA (Antelope Valley)
67	Cullen, Sean	C/OG	6-3	290	11/20/84	JrSQ*	Janesville, WI (Craig)
93	Dahlen, Nicholas	WR	6-1	190	11/24/86	FrRS*	Palos Verdes Estates, CA (Palos Verdes)
9	DePalo, Ryan	FS	6-1	199	3/23/85	Jr2L*	Beaverton, OR (Southridge)
83	Dickson, Ed	HB	6-5	230	7/25/87	FrRS*	Bellflower, CA (Bellflower)
89	DiVincenzo, Michael	DE	6-2	217	3/22/87	FrRS*	Granada, CA (Notre Dame)
10	Dixon, Dennis	QB	6-4	196	1/11/85	Jr2L	San Leandro, CA (San Leandro)
31	Dowling, Jameel	CB	6-2	184	12/29/84	JrTR	Tacoma, WA (Mt. Tahoma/Butte College)
14	Dragich, Matt	P	6-1	213	4/15/85	Sr1L	San Pedro, CA (San Pedro/El Camino College)
53	Elshire, Erik	LB	6-0	225	6/12/86	SoSQ*	Bend, OR (Summit)
85	Evensen, Matt	PK	6-1	191	11/16/85	So1L*	Portland, OR (Franklin)
90	Faaeteete, David	DT	6-2	307	3/10/86	Jr2L	Medford, OR (North Medford)
56	Filipe, Victor	DE	6-2	290	1/ 2/83	Sr2L	Salt Lake City, UT (Highland)
18	Finley, James	WR	6-2	204	3/21/84	Sr1L	Los Angeles, CA (Manual Arts/Compton CC)
23	Flint, Morgan	PK	5-8	160	10/24/86	FrRS*	Bend, OR (Bend)
25	Garrett, Kevin	LB	5-11	215	10/24/87	FrRS*	Carson, CA (Narbonne)
99	Gibbs, Jeremy	DT	6-2	280	7/ 3/85	JrTR	Stillwater, OK (Stillwater/NE Oklahoma A&M)
17	Glasper, Willie	CB	5-11	175	5/ 5/86	FrRS*	Pittsburg, CA (De La Salle)
42	Haberly, Brent	LB	6-0	228	3/22/84	Sr1L*	Cottage Grove, OR (Cottage Grove)
20	Harper, Matthew	FS	6-0	177	11/26/84	JrTR	Union City, CA (Logan/City College of San Francisco)
8	Harris, Antwaun	WR	6-0	195	1/19/86	SoTR*	Garland, TX (South Garland/BYU)
91	Harris, Ra'Shon	DT	6-5	305	8/26/86	So1L*	Pittsburg, CA (Pittsburg)
54	Holmes, Jordan	OL	6-4	276	5/16/88	FrHS	Yuba City, CA (Yuba City)
92	Howeth, Micah	DE	6-3	252	11/30/85	JrTR	Dallas, TX (W.T. White/NE Oklahoma A&M)
78	Hucko, Jacob	OT	6-7	307	4/ 5/85	So1L*	Buena Park, CA (Cerritos)
27	Jackson, Titus	FS	6-0	196	10/18/86	FrRS*	Pomona, CA (Diamond Ranch)
24	Johnson, Jeremiah	RB	5-9	213	2/15/87	So1L	Los Angeles, CA (Dorsey)
41	Johnson, Marvin	DB	5-10	188	4/28/88	FrHS	Compton, CA (Dominguez)
6	Jones, Derrick	WR	6-1	180	1/23/86	FrHS	Gardena, CA (Long Beach Poly)
88	Kaiser, C.E.	OL	6-4	259	11/ 2/87	FrHS	Veradale, WA (Central Valley
82	Kause, Dan	HB	6-4	252	10/ 3/84	Sr3L	Villa Park, CA (Servite)
81	Keeling, Ryan	TE	6-5	247	3/ 1/86	So1L*	Springfield, OR (Thurston)
12	Kempt, Cody	QB	6-2	193	6/23/87	FrHS	Beaverton, OR (Westview)
51	Kendall, Jeff	C	6-3	280	1/ 1/86	So1L*	Colorado Springs, CO (Air Academy)
2	Kent, Jordan	WR	6-5	210	7/24/84	Sr1L*	Eugene, OR (Churchill)
98	Knowles, Aaron	P	6-0	182	1/ 04/84	Sr1L*	Springfield, OR (Springfield/College of the Siskiyous)
38	Larkin, Matt	HB	6-2	220	9/ 6/85	SoSQ*	Boise, ID (Capital)
80	Larson, Drew	WR	6-2	212	8/ 1/83	SrSQ*	Pendleton, OR (Pendleton)
16	Leaf, Brady	QB	6-5	231	12/30/84	Jr2L*	Great Falls, MT (C.M. Russell)
71	Lewis, Mark	C/OT	6-4	292	7/17/85	So1L*	Arroyo Grande, CA (Arroyo Grande)
97	Linehan, Cole	DT	6-4	295	6/18/85	So1L*	Banks, OR (Banks)
55	Lucas, Enoka	C	6-4	299	4/29/84	Sr3L*	Honolulu, HI (Kamehameha)
93	Manley II, Dexter	DE	6-2	266	2/ 4/85	JrTR*	Fayetteville, GA (Fayette County/Santa Monica College)
36	Martinez, Paul	PK	6-2	210	2/16/85	Sr2L	Danville, CA (San Ramon Valley)
77	Ma Sun Jr., Palauni	OG	6-6	335	12/21/85	Sr1L	Laie, HI (Kahuku/Fresno City College)
86	Mattice, Ryan	WR	6-3	200	6/16/83	SoTR*	Colorado Springs, CO (Liberty/Dixie State College)





PREVIEW

No.	Name	Pos.	Ht.	Wt.	DOB	CIExp.	Hometown (High School/Last School)
29	Moore, Parris	ROV	6-0	190	8/14/84	Sr2L*	Santa Ana, CA (Fountain Valley)
38	Mulvanny, Chris	LB	6-0	226	1/ 1/85	SrSQ	Pleasant Hill, CA (De La Salle/Diablo Valley College)
28	Nelson, J.D.	FS	5-11	219	8/ 5/84	Sr3L*	Mountain View, CA (Mountain View)
19	Paysinger, Brian	WR	6-2	208	10/13/85	Jr2L*	Long Beach, CA (Wilson)
35	Paysinger, Spencer	ATH	6-3	210	6/28/88	FrHS	Los Angeles, CA (Beverly Hills)
7	Peppars, Chad	DB	5-10	178	8/28/88	FrHS	Los Angeles, CA (Loyola)
33	Phillips, Blair	LB	6-2	246	3/ 5/84	Sr1L	Alexandria, LA (Bolton/Mississippi Gulf Coast CC)
48	Pope, Jon	SS	6-1	223	6/ 1/83	Sr2L*	Selma, OR (Illinois Valley/Reedley College)
49	Reed, Nick	DE	6-3	259	9/ 1/87	So1L	Trabuco Canyon, CA (Mission Viejo)
11	Roper, Justin	QB	6-6	195	7/28/87	FrHS	Buford, GA (Buford)
44	Rosario, Dante	TE	6-4	250	10/25/84	Sr3L	Dayton, OR (Dayton)
95	Sanders, Darius	DE	6-5	269	9/25/83	Sr2L	Los Angeles, CA (Lynwood)
75	Schwartz, Geoff	OT	6-7	340	7/11/86	Jr2L	Los Angeles, CA (Palisades Charter)
66	So'oalo, Pat	OL	6-5	355	6/21/85	JrTR*	Kaneohe, HI (Kailua/Fresno City College)
43	Speed, Michael	DE	6-4	254	5/ 5/86	So1L*	Los Angeles, Calif. (University)
84	Steimer, Eric	LS	6-0	226	5/ 6/85	Jr1L*	Bend, OR (Bend)
28	Stewart, Jonathan	RB	5-11	234	3/21/87	So1L	Lacey, WA (Timberline)
1	Strong, Garren	WR	6-3	200	12/ 4/84	Jr2L*	Cupertino, CA (Homestead)
63	Teague, Jon	OG	6-2	293	5/16/86	So1L*	Portland, OR (David Douglas)
87	Thomas-Dotson, Josh	LB	6-3	220	9/30/84	Jr1L*	Florence, OR (Siuslaw)
69	Thran, Bo	OL	6-5	272	11/17/87	FrHS	Gresham, OR (Barlow)
6	Thurmond III, Walter	CB	6-0	175	8/12/87	FrRS*	West Covina, CA (West Covina)
45	Toeaina, Matt	DT/DE	6-3	301	10/ 9/84	Sr3L*	Pago Pago, American Samoa (Samoana)
50	Toeaina, Simi	DT	6-4	308	5/16/87	FrRS*	Afono, American Samoa (Samoana)
61	Tschirgi, Josh	OG	6-4	311	3/15/85	Jr2L*	Vancouver, WA (Skyview)
34	Tuitele, A.J.	lb	5-11	213	9/ 9/84	Jr2L*	Wilmington, CA (Banning)
57	Tupou, Fenuki	Ol	6-6	322	5/ 2/85	JrTR	Elverta, CA (Center/Sierra College)
47	Turner, Jason	Lb	6-2	221	10/12/84	Jr1L	La Crescenta, CA (St. Francis/West LA College)
60	Unger, Max	Ot	6-5	296	4/14/86	So1L*	Honaunau, Hawaii (Hawaii Preparatory Academy)
22	Vincent, Chris	Rb	6-1	230	9/ 3/81	Sr3L*	Philadelphia, PA (Neshaminy/LSU)
2	Ward, Terrell	CB	5-10	189	12/12/86	FrRS*	Antioch, CA (De La Salle)
26	Weatherspoon, Kyle	WR	6-1	204	6/17/85	Sr3L	Long Beach, CA (Lynwood)
4	Williams, Jaison	WR	6-5	243	4/14/86	So1L*	Inglewood, CA (Culver City)

* Utilized redshirt year

Numerical

No.	Name	Pos.
1	Garren Strong	
2	Jordan Kent	
2	Terrell Ward	CB
3	Cameron Colvin	WR
4	Jaison Williams	WR
5	Remene Alston Jr	RB
6	Derrick Jones	WR
6	Walter Thurmond III	CB
7	Nathan Costa	QB
7	Chad Peppars	DB
8	Jackie Bates	CB
8	Antwaun Harris	WR
9	Ryan DePalo	FS
10	Dennis Dixon	QB
11	Justin Roper	QB
12	Cody Kempf	QB
13	Jerome Boyd	
14	Matt Dragich	
14	Kyle Bennett	QB
15	Patrick Chung	
16	Brady Leaf	
17	Willie Glasper	
18	James Finley	
19	Brian Paysinger	

No.	Name	
20	Matthew Harper	
22	Chris Vincent	
23	Andre Crenshaw	
23	Morgan Flint	PK
24	Jeremiah Johnson	RB
25	Kevin Garrett	LB
26	Kyle Weatherspoon	WR
27	Titus Jackson	FS
27	Andiel Brown	RB
28	J.D. Nelson	
28	Jonathan Stewart	RB
29	Parris Moore	ROV
30	Kwame Agyeman	SS
31	Jameel Dowling	CB
32	Jairus Byrd	
33	Blair Phillips	
34	A.J. Tuitele	
35	Spencer Paysinger	SS
36	Paul Martinez	
38	Chris Mulvanny	LB
38	Matt Larkin	
40	John Bacon	
40	Luke Bellotti	

No.	Name	Pos.
41	Marvin Johnson	DB
42	Brent Haberly	
43	Michael Speed	
44	Dante Rosario	
45	Matt Toeaina	DT/DE
47	Jason Turner	LB
48	Jon Pope	SS
49	Nick Reed	
50	Simi Toeaina	DT
51	Jeff Kendall	C
53	Erik Elshire	LB
54	Jordan Holmes	OL
55	Enoka Lucas	C
56	Victor Filipe	DE
57	Fenuki Tupou	OT
60	Max Unger	OT
61	Josh Tschirgi	OG
63	Jon Teague	OG
66	Pat So'oalo	OG
67	Sean Cullen	C/OG
68	C.E. Kaiser	OL
69	Bo Thran	OL
71	Mark Lewis	OT

No.	Name	Pos.
75	Geoff Schwartz	OT
77	Pulauni Ma Sun	OG
78	Jacob Hucko	OT
80	Drew Larson	WR
81	Ryan Keeling	TE
82	Dan Kause	HB
83	Ed Dickson	HB
84	Eric Steimer	LS
85	Matt Evensen	
86	Ryan Mattice	WR
87	Josh Thomas-Dotson	LB
87	Rory Cavaille	WR
88	Brandon Bair	TE
89	Michael DiVincenzo	DE
90	David Faaeteete	DT
91	Ra'Shon Harris	DT
92	Micah Howeth	DE
93	Dexter Manley II	DE
93	Nicholas Dahlen	WR
95	Darius Sanders	DE
97	Cole Linehan	DT
98	Aaron Knowles	P
99	Jeremy Gibbs	DT

FALL DEPTH CHART



2006 Offense

Games Started (2005/Career/Consecutive) in Parenthesis

Wide Receiver

- 3 CAMERON COLVIN (12/13/12), 6-2, 205, Jr.-2L
- 4 Jaison Williams (1/1/0), 6-5, 243, So.-1L
- 6 Derrick Jones, 6-1, 186, Fr.-HS

Left Tackle

60 MAX UNGER (12/12/12), 6-5, 296, So.-1L

57 Fenuki Tupou, 6-6, 322, Jr.-TR

Left Guard

61 JOSH TSCHIRGI (11/11/10), 6-4, 311, Jr.-2L

- 66 Pat So'oalo, 6-5, 355, Jr.-TR
- 63 Jon Teague, 6-2, 293, So.-1L

Center

55 ENOKA LUCAS (20/20/13), 6-4, 299, Sr.-3L
71 Mark Lewis, 6-4, 292, So.-1L
51 Jeff Kendall, 6-3, 280, So.-1L

Right Guard

77 PALAUNI MA SUN (11/11/11), 6-6, 335, Sr.-1L

67 Sean Cullen, 6-3, 290, Jr.-SQ

Right Tackle

75 GEOFF SCHWARTZ (12/12/12), 6-7, 359, Jr.-2L 78 Jacob Hucko, 6-7, 307, So.-1L

Tight End

- 44 Dante Rosario (0/13-FB/0), 6-4, 250, Sr.-3L
- 81 Ryan Keeling, 6-5, 247, So.-1L
- 88 Brandon Bair, 6-7, 240, Fr.-HS

Quarterback

- 10 Dennis Dixon (4/4/4), 6-4, 196, Jr.-2L
- 16 Brady Leaf, 6-5, 231, Jr.-2L
- 14 Kyle Bennett, 6-4, 220, So.-SQ

Tailback

- 28 Jonathan Stewart (1/1/0), 5-11, 234, So.-1L
- 24 Jeremiah Johnson, 5-9, 213, So.-1L
- 22 Chris Vincent (0/2/0), 6-1, 230, Sr.-3L
- 27 Andiel Brown, 5-10, 198, Jr.-SQ



Dennis Dixon

Wide Receiver

- 18 JAMES FINLEY (10/10/4), 6-2, 204, Sr.-1L
- or 1 Garren Strong (1/1/0), 6-3, 200, Jr.-2L
 - 26 Kyle Weatherspoon (2/2/0), 6-1, 204, Sr.-3L
 - 80 Drew Larson, 6-2, 212, Sr.-SQ

OR

H-Back

- 82 Dan Kause (0/1/0), 6-4, 252, Sr.-3L
- 83 Ed Dickson, 6-5, 230, Fr.-RS
- 38 Matt Larkin, 6-2, 220, So.-SQ

Wide Receiver

- 19 Brian Paysinger, 6-2, 208, Jr.-2L
- 2 Jordan Kent, 6-5, 210, Sr.-1L
- 87 Rory Cavaille, 6-3, 206, Fr.-RS
- 93 Nicholas Dahlen, 6-1, 190, Fr.-RS

Returning Starters in CAPS



FALL DEPTH CHART

2006 Defense

Games Started (2005/Career/Consecutive) in Parenthesis

Left End

- 95 DARIUS SANDERS (5/5/4), 6-5, 269, Sr.-2L
- 43 Michael Speed, 6-4, 254, So.-1L
- 92 Micah Howeth, 6-3, 252, Jr.-TR
- 89 Michael DiVincenzo, 6-2, 217, Fr.-RS.

Left Tackle

- 97 Cole Linehan (2/2/0), 6-4, 295, So.-1L
- 91 Ra'Shon Harris, 6-5, 305, So.-1L
- 50 Simi Toeaina, 6-4, 308, Fr.-RS

Right Tackle

- 45 MATT TOEAINA (12/14/12), 6-3, 301, Sr.-3L
- 90 David Faaeteete, 6-2, 307, Jr.-2L
- 99 Jeremy Gibbs, 6-2, 280, Jr.-TR

Right End

- 56 Victor Filipe (5/5/0), 6-2, 290, Sr.-2L
- 93 Dexter Manley II, 6-2, 260, Jr.-TR
- 49 Nick Reed, 6-3, 259, So.-1L

Will Linebacker

- 42 BRENT HABERLY (12/12/12), 6-0, 228, Sr.-1L
- 34 A.J. Tuitele (4/6/0), 5-11, 213, Jr.-2L
- 25 Kevin Garrett, 5-11, 215, Fr.-RS
- 38 Chris Mulvanny, 6-0, 226, Sr.-SQ

Mike Linebacker

- 33 BLAIR PHILLIPS (8/8/8), 6-2, 246, Sr.-1L
- 40 John Bacon, 6-3, 235, So.-SQ
- 47 Jason Turner, 6-2, 221, Jr.-1L
- 53 Erik Elshire, 6-0, 225, So.-SQ

Strong Safety

- 30 Kwame Agyeman, 5-11, 205, Jr.-2L
- 13 Jerome Boyd, 6-2, 211, So.-1L
- 48 Jon Pope, 6-1, 223, Sr.-2L

Left Cornerback

- 8 Jackie Bates (2/7/0), 5-10, 180, Jr.-2L
- 31 Jameel Dowling, 6-2, 184, Jr.-TR

Rover

- 15 PATRICK CHUNG (12/12/12), 5-11, 205, So.-1L
- 32 Jairus Byrd, 5-11, 208, Fr.-RS
- 20 Matthew Harper, 6-0, 177, Jr.-TR
- 29 Parris Moore, 6-0, 190, Sr.-2L

Free Safety

- 28 J.D. NELSON (23/23/23), 5-11, 219, Sr.-3L
- 9 Ryan DePalo, 6-1, 199, Jr.-2L
- 27 Titus Jackson, 6-0, 196, Fr.-RS

Right Cornerback

- 2 Terrell Ward, 5-10, 189, Fr.-RS
- 17 Willie Glasper, 5-11, 175, Fr.-RS
- 6 Walter Thurmond III, 6-0, 175, Fr.-RS

Placekicker

- 36 PAUL MARTINEZ (9/23/4), 6-2, 210, Sr.-2L
- 85 Matt Evensen (3/3/0), 6-1, 191, So.-1L
- 23 Morgan Flint, 5-8, 160, Fr.-RS

Punter

- 14 MATT DRAGICH (7/7/4), 6-1, 213, Sr.-1L
- 98 Aaron Knowles (5/5/0), 6-0, 182, Sr.-1L

Pronunciation Guide

Kwame Agyeman..... KWAH -mee AH-jah-mahn Cole Linehan LEN-a-han Remene Alston RIM-en-ee Enoka Lucas..... E-NOKE-a Palauni Ma Sun Paul-OW-nee Ma SOON Andiel Brown......Ann-dee-EL Ryan Mattice...... Mah-TICE Jairus ByrdJER-us Dante Rosario.....Roe-SAR-eeoo Rory Cavaille Cav-ELL Nicholas Dahlen......DOLL-en Pat So'oalo So-ah-AHL-oo Michael Divencenzo...... Di-ven-CENN-zoe Eric Steimer......STIE-mur Matt Toeaina Toe-AAN-a David Faaeteete......Fah-ah-TEHT-aa Victor Filipe Fah-LEEP-aa Simi Toeaina.....SEM-ee Toe-AAN-a Josh Tschirgi..... CHUR-gee Brent Haberly..... HAB-ur-lee Ra'Shon Harris.....Rah-SHOHN A.J. Tuitele..... TOO-ah-TELL-ee Tupou Fenuki...... TOO-pue Fen-UU-kee Dan Kause..... COWSE

ROSTER ANALYSIS



LETTERMEN RETURNING (50)

Offense (24)

CAMERON COLVIN, WR ** Dennis Dixon, QB ** JAMES FINLEY, WR * Jacob Hucko, OT ' Jeremiah Johnson, RB * Dan Kause, TE *** Ryan Keeling, TE * Jeff Kendall, C * Jordan Kent, WR * Brady Leaf, QB * Mark Lewis, C/OT * ENOKA LUCAS, C *** PALAUNI MA SUN Jr., OG * Brian Paysinger, WR ** Dante Rosario, TE *** GEOFF SCHWARTZ, OT ** Jonathan Stewart, RB ' Garren Strong, WR ** Jon Teague, OG * JOSH TSCHIRGI, OG ** MAX UNGER, OT * Chris Vincent, RB *** Kyle Weatherspoon, WR *** Jaison Williams, WR *

Specialists (5)

MATT DRAGICH, P * Matt Evensen, PK * Aaron Knowles, P * PAUL MARTINEZ, PK ** ERIC STEIMER, LS *

LETTERMEN LOST (17)

Offense (7)

KELLEN CLEMENS, QB *** TIM DAY, TE **** Shawn Flanagan, OT ** Terrell Jackson, RB * Ian Reynoso, C/OG *** TERRENCE WHITEHEAD, RB **** DEMETRIUS WILLIAMS, WR ****

Specialist (0)

Defense (21)

Defense (10)

Justin Andrews, LB ***

Nate LiaBraaten, DE ***

DEVAN LONG, DE ****

HALOTI NGATA, DT ***

JUSTIN PHINISEE, CB ****

Ryan Phipps, LB * (2004)

Demetrius Spates, ROV ***

Rodney Woods, CB **

ANTHONY TRUCKS, SS ****

AARON GIPSON, CB ****

Kwame Agyeman, SS ** Jackie Bates, CB ** Jerome Boyd, SS * PATRICK CHUNG, ROV * Ryan DePalo, FS ** David Faaeteete, DT ** Victor Filipe, DE ** **BRENT HABERLY, LB *** Ra'Shon Harris, DT * Cole Linehan, DT * Parris Moore, ROV ** J.D. NELSON, FS *** **BLAIR PHILLIPS, LB *** Jon Pope, SS ** Nick Reed, DE * DARIUS SANDERS, DE ** Michael Speed, DE Josh Thomas-Dotson, LB * (2004) MATT TOEAINA, DT/DE *** A.J. Tuitele, LB/SS ** Jason Turner, LB *

2005 REDSHIRTS (12)

Offense (3)

Rory Cavaille, WR Nicholas Dahlen, WR Ed Dickson, TE

Specialists (1) Morgan Flint, PK

RETURNING NON-LETTERMEN (9)

Offense (5)

Kyle Bennett, QB Andiel Brown, RB Sean Cullen, C/OG Matt Larkin, HB Drew Larson, WR

Specialists (1) Luke Bellotti, PK

SPRING NEWCOMERS (6)

Offense (4)

Brandon Bair, TE Derrick Jones, WR Pat So'oalo, OG Fenuki Tupou, OT

HIGH SCHOOL NEWCOMERS (11)

Offense (8)

Remene Alston Jr., RB Nathan Costa, QB Andre Crenshaw, RB Jordan Holmes, OL C.E. Kaiser, OL Cody Kempt, QB Justin Roper, QB Bo Thran, OL

JUNIOR COLLEGE NEWCOMERS (5)

Offense (2)

Antwaun Harris, WR Ryan Mattice, WR

Defense (8)

Jairus Byrd, ROV Michael DiVincenzo, DE Kevin Garrett, LB Willie Glasper, CB Titus Jackson, FS Walter Thurmond III, CB Simi Toeaina, DT Terrell Ward, CB

Defense (3)

John Bacon, LB Erik Elshire, LB Chris Mulvanny, LB

Defense (2)

Jameel Dowling, CB Matthew Harper, ROV

Defense (3)

Defense (3)

Jeremy Gibbs, DT Micah Howeth, DE

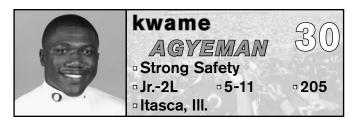
Dexter Manley II, DE

Marvin Johnson, DB Spencer Paysinger, SS Chad Peppars, DB

Starters in CAPS

*Letters won





PERSONAL — Born Kwame Kusi Agyeman on Oct. 26, 1985 in Atlanta, Ga. Parent: Juaben Agyeman. F amily: One brother, one sister. High School (Coach): Lake Park (Andy Livingston) 2004. Major: Pre-Business Administration.

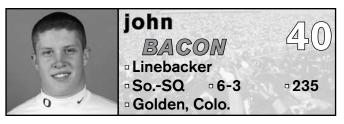
HIGH SCHOOL — The first-team all-state selection (Illinois High School Football Coaches Association) proved to be a major force behind the Lancers' No. 14 season-ending state ranking his final year. A three-year starter and two-time Upstate Eight Conference honoree, accumulating 97 tackles his senior year in addition to 12 pass deflections and two interceptions. Also blocked six punts as a senior and was vital to the school advancing to the state 8A semifinals with a 10-3 record in 2003. The hard-hitting defender accrued all-state honorable mention attention as a junior after leading the team with 90 tackles, 11 tackles for loss and nine pass deflections.

OREGON — After afforded the luxury of grasping the system the last two years and observing what it takes to be successful, coaches feel he has positioned himself to make an impact. Enjoyed a solid spring showing while demonstrating a good knowledge of team's defensive concepts as well as opposing offenses' strategies. Provides the flexility of playing both on the perimeter or inside, although spent the majority of last spring concentrating at the outside linebacker post. Possesses great instincts that allowed him to improve his anticipation to swarm to the football faster and make plays he wasn't capable of in the past. Impressed coaches enough in the early going as a true freshman to forgo a redshirt season before emerging as a solid reserve behind an all-conference standout. Last season's development hampered by missed time during the '05 spring, however accomplished the needed improvement this off-season to thrust himself in the middle of competition for a starting berth.

2005 — Earned starting debut vs. USC while making appearances in all 12 games, accumulating collegiate-best 69 snaps against the Trojans. Tallied career-high three tackles in regular-season finale vs. Oregon State and added two unassisted stops vs. Washington.

2004 — Worked his way onto the field for five games, including four of the final six contests, recording his lone tackle in his final appearance against UCLA. Experienced his most extensive action in collegiate debut vs. Idaho, taking part in eight downs.

Defense	UT	AT	TT	LOSS	QBX	FR	CF	INT	BU
2004 (Fr.)	1	0	1	0-0	0	0	0	0-0	0
2005 (So.)	7	5	12	0-0	0	0	0	0-0	0
Career	8	5	13	0-0	0	0	0	0-0	0



PERSONAL — Born John Hawkins Bacon on July 30, 1985 in Denver, Colo. Parents: Richard and Beth Bacon. Family: One brother. High School (Coach): Lakewood (Mark Robinson) 2004. Major: Pre-Business Administration. Redshirt: 2004.

HIGH SCHOOL — The all-Colorado honoree (Denver Post) and second-team 4A all-state choice (Rocky Mountain News) led the Tigers with 103 tackles (65 unassisted) his senior year. Included was a single-game personal high 14 stops in a 37-17 victory over Littleton as he accumulated double digits in tackles in six of his last seven outings, including 12 takedowns in each of his his final two prep appearances. The first-team all-Mountain Plains Conference selection tallied two interceptions and one quarterback sack for a team which completed 2003 with 6-4 slate.

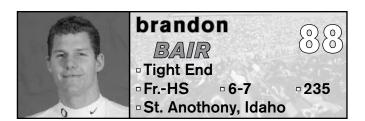
OREGON — After experiencing one of the better springs among his linebacker counterparts, has positioned himself for major contributions should he continue his progress. Deemed one of his outpost's most improved due to commendable work ethic, improving in every aspect of his play. Bettered his speed and agility during the '06 off-season, enabling him to make plays he was unable to make in the past. Tested as program's second-strongest linebacker in the clean (308 lbs.) and squat (445 llbs.) categories as well as posting position's third-fastest 40 clocking (4.76). Credited with four tackles in team's Spring Game. Provides solid depth at the Will linebacker position as he awaits his first collegiate tackle.

2005 — Encountered first collegiate action in first two games of the season vs. Houston and Montana, stepping onto the field for eight plays each. Completed freshman year making four appearances.

2004 — Made the most of his time during redshirt season, drawing weekly defensive scout team honors for aiding preparations in victories against Idaho and Washington State in addition to earning scout team special teams mention prior to the Arizona and California contests.







PERSONAL — Born Brandon Jake Bair on Nov. 24, 1984 in Rexburg, Idaho. Parents: Terry Bair and Brenda Miller. Family: Two brothers, one sister. High School (Coach): South Fremont (Cris Tucker) 2003. Major: Undeclared.

HIGH SCHOOL — The 2002 first-team all-state defensive honoree (*Idaho Statesman*) accumulated 32 tackles and two quarterback sacks in addition to grabbing 20 catches for 260 yards and three touchdowns as a tight end as a senior in 2002. In addition to characterized as a great run blocker, also made it into the end zone on four 2-point conversions. The 2001 first-team all-conference offensive and defensive choice added 17 catches for 197 yards and three TDs as well as 40 tackles, 11 sacks and one blocked punt as a junior.

OREGON — Originally signing a letter-of-intent in 2003 before embarking on a two-year church mission, enrolled in classes in time to participate in 2006 spring drills. Took some time to shake off the cobwebs yet displayed flashes of the athleticism that attracted college coaches as a prep senior. Benefits from his size as a big target to throw to, runs solid routes and possesses good hands. Could develop into a complete tight end from the line of scrimmage or as an H-back playing in space. Needs to improve his speed and strength following two years of inactivity, yet preception persists that he could be worth the wait.





HIGH SCHOOL — The PrepStar and SuperPrep All-American received votes for Best in the West inclusion by the Long Beach Press-Telegram despite being limited to only three games his senior year due to a foot injury. Was ranked among the top 25 defensive backs in the country by SuperPrep magazine as well as the 21st-best prep prospect in the state after converting from safety to cornerback in 2003. The two-year defensive starter for a program ranked No. 1 in the country for his last three years (151-game winning streak) also averaged 6.5 yards per carry in brief running back stint before suffering physical setback. Accumulated second-team all-state honors as a junior, averaging 10.1 yards per carry (747 yards) and scoring 15 touchdowns.

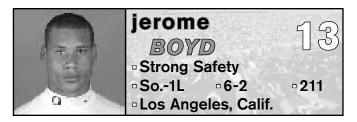
OREGON — As program's most experienced cornerback (seven career starts), coaches hopeful that now is the time he assumes the leadership role he is capable. Possesses the ability to become a premier defensive back in the conference as well as be as good as any of his predecessors in recent memory. Increased his intensity and focus in the spring and needs to be a dominating force for the secondary to be successful in 2006. Is the type of player who could have benefitted down the road from redshirting his first year, yet possessed too much talent to sit on the bench as a true freshman in '04. Clocked team's fastest electronic 40 time during the spring (4.46) in addition to squad's third-best vertical jump (34 inches). One of program's better cover cornerbacks and is a good openfield tackler. Only Rashad Bauman (1997-01) has completed a faster 40 time among school's all-time defensive backs than Bates' 4.31 in 2005 off-season. Tied for most tackles in the Spring Game with eight. Will begin fall drills as the starter at left cornerback

2005 — Presence may have been slightly overlooked by the casual observer compared to his first season due to the talents of team's starting cornerbacks but delivered when called upon in 10 appearances. Missed team's final two games of the regular season while recuperating from injuries. Filled in as a starter vs. Arizona State and Washington, logging 94 and 62 snaps, respectively. Oregon's fifth-leading tackler in the secondary equaled career-high five tackles against Montana and added tackles for losses vs. Houston, Stanford and the Grizzlies. Also nabbed career's second interception vs. the Cardinal in addition to returning a pair of kickoffs for 25 yards against Fresno State. Tied for fifth on the team with nine special teams tackles, leading the team's efforts against Houston and Montana.

2004 — Broke into the starting lineup for five of his nine appearances as a true freshman, finishing as the secondary's fourth-leading tackler. Posted collegiate-best five tackles vs. Stanford and UCLA in addition to recording tackle for loss against Washington State and intercepting one pass vs. Arizona. Experienced most extensive action against the Bruins (88 plays). Awarded team's top newcomer honor (Len Casanova Award) in addition to receiving third-team Freshman All-America plaudits.

Defense	UT	AT	TT	LOSS	QBX	FR	CF	INT	BU
2004 (Fr.)	23	6	29	1-4	0	0	0	1-0	4
2005 (So.)	21	9	30	3-5	0	0	0	1-0	4
Career	44	15	59	4-9	0	0	0	2-0	8





PERSONAL — Born Jerome Anthony Boyd II on May 26, 1986 in Los Angeles. Parents: Jerome Boyd and Ruth Murdock. Family: One sister. High School (Coach): Dorsey (Ralph Caldwell) 2004. Major: Undeclared. Redshirt: 2004.

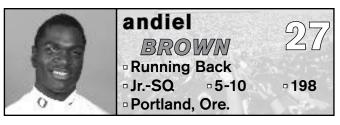
HIGH SCHOOL — The *PrepStar* All-American was rated among the top 40 prep prospects in California by *SuperPrep* magazine as well as one of the best 10 defensive backs. Also endorsed as the sixth-best high school safety in the country by *Rivals.com*. Garnered first-team all-Coliseum League accolades and votes on the *Long Beach Press-Telegram's* Best in the West elite listing after accumulating 115 tackles his senior season. Earned first-team allstate, all-city and all-area acclaim for the Dons, who claimed the 2003 league championship with a 12-1 ledger.

OREGON — Came into program as a raw talent and emerged as one of the most pleasant surprises of the spring. Converted from free safety to linebacker, which may be more conducive to his physical attributes. Encountered great improvement during off-season conditioning workouts and able to convert progress onto the field in the spring as the position's most improved. Added approximately 17 lbs. to his frame since his redshirt freshman year and bettered squat (395 lbs.) and bench press pinnacles (355 lbs.) by 75 and 40 pounds, respectively, while improving electronic 40 speed to 4.55 as program's fastest linebacker on record. Has made the greatest improvement in his game with his open-field tackling. Already establishing himself as a valuable special teams component, could find himself in the midst of the battle for a starting role at outside linebacker should he continue the same level of growth and maturity over the summer.

2005 — Posted seven tackles on special teams in 12 appearances, participating in 17 plays vs. Montana and 14 against Oregon State. Accumulated three of his stops at Stanford and two vs. Washington.

2004 — Cited as defensive scout team player of the week for aiding preparations leading into games vs. Indiana, Washington State and Stanford during redshirt season.

Defense									
2005 (Fr.)	5	2	7	0-0	0	0	0	0-0	0



PERSONAL — Born Andiel Teshua Brown on Sept. 19, 1984 in Los Angeles. Parents: Roosevelt and Andrea Brown. Family: Three brothers, four sisters. High School (Coach): Cleveland (Ted Pasche) 2003. Major: Music. Redshirt: 2003.

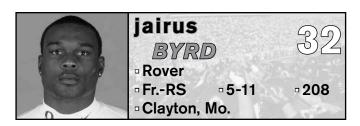
HIGH SCHOOL — The school's 2003 Athlete-of-the-Year nominee finished his career as a second-team all-Interscholastic League running back before finishing second in 100-meter dash at the district track meet and 12th at state (11.16).

OREGON — There is a lot to be said about the determination of a walk-on at a high-profile position who has remained undaunted as he heads into his fourth year in the program. Yet he has maintained the proper attitude to succeed, with an increased presence potentially looming as a result of his hard work. Possessing the ability to play a prominant role at the Division I level, he provides quality depth at the running back position and could likely emerge into a special teams mainstay. Clocked with the position's second-fastest electronic 40 time during winter testing (4.74), he runs the ball well in the open field and maintains good vision. Rushed for 30 yards on six carries in the 2006 spring finale.

2005 — Took part in four games, including four snaps against Montana and Oregon State, while accumulating a 53-yard kickoff return vs. Montana and running back one punt for 11 yards at Houston. Also tallied one yard rushing on season's lone carry from scrimmage against the Grizzlies. Applauded as special teams offensive player of the week for aiding preparations in consecutive games vs. Washington, Arizona, California and Washington State.

2004 — Made his way onto the field for two games, accumulating 47 yards rushing against Idaho in addition to catching one pass for 22 yards. Also returned one kickoff 5 yards at Oregon State. Cited for scout team play following games at Washington State (offense), Oklahoma and Stanford (special teams).





PERSONAL — Born Jairus Keelon Byrd on Oct. 7, 1986. Parents: Gill Sr. and Marilyn Byrd. Family: One brother. High School (Coach): Clayton (Mike Musick) 2005. Major: Undeclared. Redshirt: 2005

HIGH SCHOOL - To merely hint that the Missouri 4A offensive player of the year played a large role in leading the Greyhounds to the 2004 state championship would be a gross understatement. He willed the school to a 13-1 ledger as a quarterback, safety, wide receiver and on special teams to aid the march to the Suburban East Conference title. Ranking fourth in the state in scoring (158 points), he rushed for 1,480 yards (7th in the state) while averaging 8.76 yards per carry and scoring 26 touchdowns his senior season. In addition, he passed for another 1,038 yards (65-128) and 13 scores. Also was afforded first-team all-state accolades on defense as his team's second-leading tackler posted 71 stops (60 unassisted) along with seven interceptions (5th in the state), three quarterback sacks and two fumble recoveries. Completed the package with six catches for 125 yards (20.8 avg.), 10 kickoff returns (30.1 avg.), 15 returned punts (13.3 avg.) in addition to punting the football 18 times for a 37.6-yard clip. After moving from Wisconsin prior to his junior year, he ran for 1,700 yards and 19 touchdowns in 2003 as a quarterback in addition to snagging five interceptions as a defensive back. The son of former NFL defensive back standout Gill Byrd also possesses the tools of a standout baseball prospect.

OREGON — A veteran secondary a year ago tempered the temptation for coaches to bypass his redshirt year. Yet size and athleticism elicits excitement for what lies ahead. Utilizes speed, aggression and intelligence to provide traits as an outstanding cover defender who could become an impact player from the moment he steps onto the field. Experience at the collegiate level stands as his lone barrier in determining how quickly he has a chance to display his talents. Injuries the latter part of spring drills hampered his progress just as he was beginning to display flashes of his potential. Possesses the talent to play any position in the secondary as well as outside linebacker but expected to begin the fall as a reserve rover. Posted four tackles in the spring game in addition to recovering one fumble and returning an interception 52 yards. Tied for secondary's second-best clean lift (308 lbs.) following winter conditioning.

2005 — Named Ducks' scout team defensive player of the week while aiding preparations vs. Arizona State before receiving offensive honors for the Washington game the following week during his redshirt year.



PERSONAL — Born Patrick Christopher Chung on Aug. 19, 1987 in Kingston, Jamaica. Parents: Ronald Chung and Sophia George-Chung. Family: Four brothers, three sisters. High School (Coach): Rancho Cucamonga (Chris VanDuyk) 2004. Major: Political Science. Redshirt: 2004.

HIGH SCHOOL — The two-time first-team all-Baseline League pick rated among top 90 prospects in California by *SuperPrep* magazine after helping lead the Cougars to a 7-4 record his senior year. Excelled at wide receiver and free safety in 2003 to rank as his team's second-leading tackler and receiving runner-up, recording 74 tackles, nine receptions for 209 yards and two TDs. Posted eight or more tackles five times, including a season-high 12 vs. Alta Loma. Also contributed two interceptions, forced two fumbles and recovered two others.

OREGON — Few players have made the immediate impact at such an early stage of their careers, drawing freshman All-America raves on several fronts. Exceeded expectations as a first-year mainstay and has set the bar higher for every year to come. Maintains the drive to continually improve along with incredible skills and toughness. Utilizes speed and outstanding feel for the game to emerge as a solid cover defender as well as a great tackler. His ability to accelerate to the ball separates himself from average defensive backs. Possesses the flexibility to start at any one of four slots in the secondary, yet coaches prefer to leave him at rover in order to take greatest advantage of his knack as a playmaker. Next step of development dependant on the mastering of the mental aspect of his game. Missed all of '06 spring drills while recuperating from off-season shoulder surgery. Clocked as program's second-fastest player (4.56 40) following his redshirt freshman year and peaked with a 297-lb. bench press.

2005 — Oregon's second-leading tackler and top returnee not only garnered honorable mention all-Pacific-10 Conference acclaim as a rookie, he also earned first-team Freshman All-America reviews by The Sporting News and Rivals.com. Picked as the league's Defensive Freshman of the Year (The Sporting News), he led the team in tackles against Washington (11) and Washington State (9) while being credited in double figures on four occasions. Included were 12 stops in post-season play vs. Oklahoma. Yet no performance was better than equalling his collegiate-best 12 tackles vs. USC as he was named squad's special teams player-of-the-week. Repeated the weekly honor vs. the Huskies, and earned team's top defensive acclaim at Arizona State. Intercepted passes against Washington and Arizona, and had a second theft vs. the Wildcats nullified due to a penalty. Also forced a fumble in Tucson. Credited with a teamhigh 17 of his tackles on punt and kickoff coverage units. Following the year, was the recipient of the school's Len Casanova Award as the program's top newcomer.

2004 — Garnered scout team defensive player-of-the-week accolades for aiding preparations heading into Oklahoma game, as well as special teams plaudits vs. Arizona and UCLA.

Defense									
2005 (So.)	58	33	91	1.5-3	0	0	1	2-38	3





PERSONAL — Born Cameron John Colvin on March 5, 1986 in Pittsburg, Calif. Parents: John and Veronica Colvin. Family: One sister. High School (Coach): De La Salle (Bob Ladouceur) 2004. Major: Undeclared.

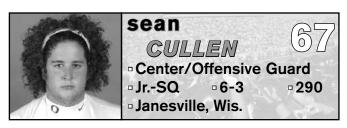
HIGH SCHOOL - One of Oregon's most decorated signees in several years, the *SuperPrep* Elite 50 pick ranked by the magazine as one of California's top prep prospect as well as the nation's second-best receiver by Rivals.com. The five-star standout was the top vote-getter and consensus No. 1 college recruit in the West among the Long Beach Press-Telegram's Best in the West elite as well as the top choice on the Contra Costa Times' Cream of the Crop list. Also rated as the best skill position recruit in the Western United States by the Orange County Register. Led the Big Valley League with 28 catches for 423 yards and six touchdowns despite playing in only seven of 13 games, with the program averaging only 13 pass attempts per game. Included was a season-high six receptions 120 yards and two TDs in CIF championship game vs. Pittsburg. Added six grabs against Evangel Christian (La.) and in the first meeting against Pittsburg, converting three of them into the end zone in the latter appearance. Pulled down 14 receptions for 405 yards and four scores as a prep junior. Characterized as an explosive athlete with an unmatched understanding of the game, as well as possessing the speed to separate himself from defenders to complement his ability to run crisp routes. Has demonstrated the toughness to go over the middle to make the tough catch as well as the elusiveness to avoid defenders. Took part in January's U.S. Army all-star game. Was vital in the Spartans' success to extend the nation's longest winning streak to 151 straight games and a thirdstraight prep national championship (USA Today).

OREGON — Possesses the natural ability to fill the void as program's go-to receiver, yet sometimes coaches are hardest on those with the most untapped potential. Has demonstrated flashes of proficiency of catching the ball in traffic and possesses the football speed to break away from defenders. Also exhibits good pad level and doesn't shy away from his role as a blocker. Yet a lack of consistency remains as one of few hurdles to overcome in his quest to reach the next level. Spring injury hampered his progress, thus continued hard work over the summer will key his development. One of his greatest attributes remains his awareness of any deficiencies and his desire to overcome them. Often applauded for his attitude and work ethic in the past, the time is ripe for him to assume a leadership role. Topped players at his position with a 320-lb. bench press (personal 15-lb. PR) during '06 winter testing after surpassing position's previous all-time best with 445-lb. squat in 2005.

2005 — The 12-game starter finished as team's fifth-leading receiver while trailing only the departed Terrence Whitehead and Demetrius Williams in scoring catches. Grabbed passes in nine appearances, including a season-high four receptions vs. Houston and Washington, although shutout in his final two outings. Accumulated a single-game best 63 yards against the Huskies in his third of three efforts greater than 50 yards. Added a fourth touchdown on a 23-yard scoring run at Washington State for his first rushing TD as a collegian, carrying the ball six times for 23 yards. Accumulated a career-high 70 snaps vs. the Cougars.

2004 — Completed first collegiate year sixth on the team in receiving while earning one starting nod at California. Turned in breakout game against Washington, posting collegiate-bests of six catches for 45 yards and two touchdowns. Also posted one catch for 52 yards vs. UCLA.

Receiving	G	REC	YDS	AVG	RPG	TD	Long
2004 (Fr.)	11	14	191	13.6	1.3	2	52 vs. UCLA
2005 (So.)	12	22	332	15.1	1.8	3	54 vs. ARIZ
Career	23	36	523	14.5	1.6	5	



PERSONAL — Born Sean Michael Cullen on Nov. 20, 1984 in Janesville, Wis. Parents: David and Kathleen Cullen. Family: Two brothers, one sister. High School (Coach): Craig (Bill O'Leary) 2003. Major: Pre-Business Administration. Redshirt: 2003.

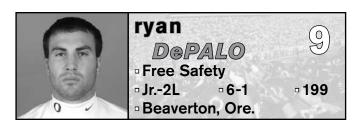
HIGH SCHOOL — Earned first-team all-Big 8 Conference honors as an offensive and defensive lineman, earning two letters in the sport in addition to being a hockey defender.

OREGON — Benefits from the versatility of playing either guard or center, providing coaches with the confidence that he can accurately deliver the long snap to the quarterback on a consistent basis. Relies on solid work ethic and intelligence, and has improved his technique in the run game as well as protecting the passer. Has improved his strength and possesses a toughness that enables him to contend for playing time as well as a spot on the team's travel roster.

2005 — Game experience limited to 10 plays vs. Montana and four against Oregon State, yet recognized for contributions in win over Arizona State by his selection as scout team offensive player of the week.

2004 — Made his collegiate debut taking two snaps vs. Idaho before experiencing three plays against Arizona.





PERSONAL — Born Ryan Michael DePalo on March 23, 1985 in White Plains, N.Y. Parent: Marcia Kafentzig. Family: Two brothers, one sister. High School (Coach): Southridge 2003. Major: Pre-Business Administration. Redshirt: 2003.

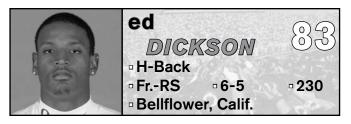
HIGH SCHOOL — Earned third-team all league honors in basketball as a senior. Was a two-way starter on the football field, playing both wide receiver and free safety. Also lettered two years in track and two years in baseball.

OREGON — Few players have taken advantage of their opportunity to the extent of the former walk-on, who was described by his position coach as one of the most improved he has ever worked with. Has combined a tremendous work ethic with a deep self-belief to raise his level of play to the point where defense experienced little decline as he subbed for injured two-year starter in the spring. Has benefitted from added repetitions each of the past two off-seasons when others were less than full strength. Toughness epitomized by role as one of program's most prolific special teams performers each of his past two years. Has grabbed a firm hold as one of the secondary's first players off the bench. Remains as squad's strongest defensive back, improving unit-best lifts to 313-lb. power clean (school's 4th all time among defensive backs) and 330-lb. bench press. Posted seven tackles and broke up pair of passes in annual Spring Game.

2005 — Stepped up his game to the point of finishing second on the team in special teams tackles (16) in addition to experiencing valuable time from the line of scrimmage in a reserve role. Shared the lead in special teams tackles in four of 12 appearances, while posting personal-best four stops vs. Montana and Oregon State. Also broke up one pass attempt at Arizona State.

2004 — Accumulated 11 of his 12 tackles in 11 special teams appearances as the unit's second-most productive performer. Posted three stops vs. Idaho and Arizona in addition to pacing kicking units vs. Indiana, Washington and the Wildcats.

Defense	UT	AT	TT	LOSS	QBX	FR	CF	INT	BU
2004 (Fr.)	10	2	12	0	0	0	0	0-0	0
2005 (So.)	12	5	17	0	0	0	0	0-0	1
Career	22	7	29	0	0	0	0	0-0	1 1



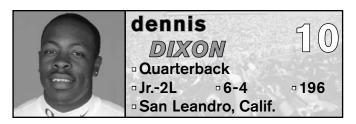
PERSONAL — Born Edward James Dickson on July 25, 1987 in Inglewood, Calif. Parent: Rena Dickson. Family: Two sisters. High School (Coach): Bellflower (Brian Mustang) 2005. Major: Undeclared. Redshirt: 2005.

HIGH SCHOOL — The SuperPrep All-American was ranked as the nation's No. 6 prep tight end prospect, as well as the top player at his position in the Western United States and California's 11th overall recruit. The four-year starter led the Buccaneers in receiving and quarterback sacks, recording 28 catches for six touchdowns and over 400 yards his senior year to earn Southeast/South Coast Lineman-of-the-Year plaudits from the L.A. Times. His 54 tackles (28 unassisted) included 10 QB sacks, as he also blocked one field goal and punted the football 11 times (five inside the 20-yard line) for a 45.4-yard average. Included among his totals were five receptions for 72 yards in the 2004 season opener vs. Pacifica and three catches (two TDs) for 90 yards against Norwalk. In addition, was credited with four quarterback sacks vs. Cerritos and averaged 46.8 yards on four punts against Gahr. The first-team all-Suburban League selection on both sides of the football not only was chosen all-CIF Southern Section Southeast/South Coast tight end and region Lineman of the Year, he was named Best in the West honorable mention tight end/linebacker by the Long Beach Press-Telegram.

OREGON — Brings tremendous athleticism to the position as evidenced by playing a lot of wide receiver on last fall's scout team and even tried at defensive end during bowl preparations. His toughness became apparent from the outset while possessing excellent hands and great spead as evidenced by the position's-best 4.82 electronic clocking in the 40 during off-season testing. Still learning the intricacies as a line-of-scrimmage player and needs to refine his route running but maintains all the skills to vertically stretch the defense. Could begin his collegiate indoctrination as a special teams contributor this fall. Caught one pass for 35 yards in the Spring Game.

2005 — Earned scout team's offensive-player-of-the-week distinctions on five separate occasions during his redshirt campaign, aiding preparations in wins over Montana, Stanford, Arizona and Washington State, as well as prior to the USC game.





PERSONAL — Born Dennis Lee Dixon Jr. on Jan. 11, 1985 in Oakland, Calif. Parent: Dennis Dixon Sr. Family: One sister. High School (Coach): Leandro (Danny Calcagno) 2003. Major: Sociology.

HIGH SCHOOL — Possesses all-around intangibles reminiscent of new age of athletic quarterbacks who are threats as both a passer and a runner. The *Parade* All-American attracted more votes (8) on the *Long Beach Press-Telegram's* Best in the West list than any other quarterback after throwing for 2,736 yards and 30 touchdowns his senior season, leading team to wins in 11 of its last 12 games. Completed 164 of 268 passes (61.2%) in 2002 to complete his varsity career, passing for 5,951 yards and 79 scoring strikes. The three-year starter helped guide the Pirates to a 36-3 record. Ranked 94th on ESPN's list of top 100 college prospects in the country regardless of position as the 12th-best quarterback. Ranked as a tremendous baseball prospect as the outfielder was chosen in the 20th round of the 2003 Amateur Baseball Draft by Cincinnati.


OREGON — Coaches were confident of his abilities heading into the 2005 season and his play the latter half of the season demonstrated why. While his athletic prowess was never in question, his skills as a complete quarterback stepped to the forefront his sophomore season. Is a very intelligent football player who improves with every practice, and made great strides in the spring in his decision making, particularly in the running game. Possesses a good arm and a quick release, yet his quickness and ability to avoid would-be tacklers looms as his trait that can cause opposing defenses real problems. Needs to continue to work on his mechanics as a passer in order to improve his accuracy and delivery of the ball with more authority. Gained approximately 10 pounds since his sophomore season to improve his durability. Eclipsed Akili Smith's eight-year-old 40-yard dash record for the best time ever among quarterbacks with a clocking of 4.49 during 2005 winter workouts. Benefits from the best lower-body strength among teammates at his position with a 325-lb. squat. Has demonstrated increased confidence in his own abilities since enrolling at Oregon during the '04 winter term. Completed 14 of 25 passes for 114 yards and one touchdown in the '06 spring finale.

2005 — Following a less than auspicious debut as the team's top quarterback in relief of an injured Kellen Clemens, he emerged to help the Ducks to wins in each of his first three collegiate starts. Experience limited to only 57 plays through the first seven games while playing in only six plays or less in four of them. Combined to complete 13 of 15 passes for 92 yards in consecutive relief appearances vs. USC and Stanford and completed his first scoring pass as a collegian in the second game of the year vs. Montana. But his role certainly changed in the third quarter at Arizona with the loss of Oregon's starter. Yet his coming-out party wasn't a memorable one as he lasted only four snaps before a concussion sent him to the sidelines for the rest of the night. Progressively improved with each of his four opening assignments, capped by completing 12 of 17 passes for 204 yards and three touchdowns in the finale vs. Oregon State. Yet his defining moment could have been

his 73-yard drive the previous week at Washington State that led to a game-winning field goal with only one second remaining on the clock. In the process, he completed all four aerials on the 14-play drive and one crucial third-down conversion, in addition to picking up 16 yards on three carries to earn his team's offensive playerof-the-week accolades. Combined to complete 43 of 65 passes (66.2%) for 540 yards and five TDs (1 interception) as a regularseason starter, in addition to running for 72 of his 138 yards during the same span. Jumped out the gate in his first two series of the post-season to complete five of his first eight passes for 56 yards, in addition to another 16 yards on the ground, to help stake Oregon to a 7-3 first-quarter advantage vs. Oklahoma. Finished that game completing 11 of 19 passes for 107 yards. Ended the year as team's fifth-leading rusher with 143 yards on 49 carries, including 43 yards (7.2-yd. avg.) in Pullman, Wash. Awarded academic all-conference honorable mention honors following the season.

2004 — Played in six of 11 games, including 29 snaps against ldaho, which only wetted the appetite for greater things to come. Completed six of 15 passes for 73 yards in addition to carrying the football 10 times for 40 yards, but still awaiting his first touchdown. The majority of his productivity occurred against Idaho as Dixon was successful on five of eight passes for 71 yards. Included was a 22-yard completion to Andiel Brown. Tallied a single-game rushing best of 18 yard against Oregon State.

Passing G	ATT	СМР	INT	РСТ	YDS	TD	YPG	Long
2004 (Fr.) 6	15	6	0	40.0	73	0	12.2	22
2005 (So.)11	104	69	З	66.3	777	6	70.6	68
Career 17	119	75	3	63.0	850	6	50.0	68







PERSONAL — Born Jameel R. Dowling on Dec. 29, 1984 in Tacoma, Wash. Parents: Richard Dowling and Wendy Bennett. Family: Two brothers, three sisters. High School (Coach): Mount Tahoma (Leon Hatch) 2003. Junior College (Coach): Butte College (Craig Rigsbee) 2005. Major: Sociology.

JUNIOR COLLEGE - The California Community College Football Coaches Association first-team all-Region I defensive back accumulated six interceptions (103 yards) and one touchdown in nine games in 2005 to tie for ninth in the state while alternating between cornerback and safety. Accumulated 69 tackles last fall as well as seven pass deflections, one fumble recovery and one forced fumble. Posted 22 tackles and four picks in his final two games at safety for the Roadrunners as a sophomore to garner all-Golden Valley Conference acclaim for the second year in a row. Played a major factor for a team that finished 12th in the state in total defense (282.2 avg.) his sophomore season. Wasted little time adapting from the high school level, earning all-conference honors as a safety his initial junior college campaign. Epitomized his play as a freshman vs. College of the Redwoods, blocking one punt and returning it for a touchdown, recovering a later fumble and intercepting one pass.

OREGON — Certainly benefitted from his presence during spring drills as he struggled at times with the transition from the junior college ranks, but now aware of where he needs to improve heading into fall camp. Off-season remains the key to his 2006 contribution as he is working to improve his grasp of team's defense as well as increased speed of the game. Yet remains a fearless competitor who brings a physical mentality to the game, and displays a knack for making plays. Is sure to be an asset on special teams with the potential to quickly climb the depth chart from the line of scrimmage. Begins his indoctrination at the Division I level at cornerback although future may find him best suited at safety somewhere down the line. Shared the team lead with eight tackles in the spring finale in addition to breaking up two passes.



PERSONAL — Born Matthew Rockwell Dragich on April 15, 1985 in San Pedro, Calif. Parents: Nick III and Barbara Dragich. Family: Two sisters. High School (Coach): San Pedro (Mike Walsh) 2003. Junior College: El Camino 2004. Major: Political Science.

JUNIOR COLLEGE/HIGH SCHOOL — Ranked 15th among California junior college punters as a sophomore, averaging 39.7 yards per kick (1,864 yards/47 punts), after exhibiting a 42.3-yard average in 2003. Leg strength and proficiency epitomized by his showing in national kicking camp, besting the field with 45.3-yard punting average as well as hang time of 4.20 seconds. Contributed to Warriors' 8-2 regular-season record and second place in the National Division of the Mission Conference before averaging 46.8 yards on four punts vs. Canyon in the Western State Bowl. Also played in the defensive secondary as a freshman at El Camino after doubling as a prep safety/cornerback and punter for San Pedro HS in 2002.

OREGON — Consistency was his biggest adjustment but once he adapted to his surroundings and program's directional punting philosophy, improvement followed suit. Possesses a very good leg and good athleticism yet just as important, he's performed well at the college level. Hang time his initial spring was solid while inconsistencies worked themselves out with more repetitions and becoming comfortable at the next level. Added occasional kickoff chores to his resume in his first season.

2005 — Displayed improvement in his final four games compared with his first three outings after settling for a reserve punting role in team's middle five contests. Averaged 41.2 yards on 22 punts vs. California, Washington State, Oregon State and Oklahoma after averaging 33.4 yards on 10 kicks to start the year. Included were long boots of 56 yards against the Cougars and Sooners. Saved his best for last by averging 45.1 yards on eight punts in the Holiday Bowl, twice pinning OU inside its own 20-yard line. Performance enhanced in the season finale by his 20-yard run for a first down. Also shared the kickoff duties with a pair of teammates, averaging 58.8 yards per boot in two games.

Punting	NO	YDS	AVG	ΤВ	FC	120	Long
2005 (Jr.)	32	1246	38.9	0	7	8	Long 56 vs. WSU, OU





PERSONAL — Born Matthew Lewis Evensen on Nov. 16, 1985 in Portland, Ore. Parents: Clint and Marian Evensen. Family: One brother. High School (Coach): Franklin (Tom McCarthy) 2004. Major: Environmental Studies.

HIGH SCHOOL — The three-sport letterman earned first-team all-Portland Interscholastic League honors in both soccer and football, boasting a prep-best 53-yard field goal for the 2001 PIL champions. The Multnomah Athletic Club Scholar/Athlete also played safety for the Quakers in addition to receiving all-conference track & field honors as a long jumper and sprinter.

OREGON — Patience finally paid off for the walk-on as a powerful leg caught the eye of the coaches and resulted in him sharing time as the Ducks' kickoff specialist. Waited in the wings until injuries also opened the door for him to display his talents as a placements specialist, yet consistency remains his only deterrent to claiming the latter role on a full-time basis. Converted all three PAT attempts and a 20-yard field goal in the 2006 Spring Game.

2005 — Averaged 55.7 yards on a team-high 62 kickoffs while driving the ball into the end zone 13 times for touchbacks in 11 games. Made the most of his limited placement opportunities in three contests, converting three of five field goals at Arizona State to earn Pac-10's weekly special teams accolades. Included was a collegiate-best 51-yard three-pointer against the Sun Devils with his only misses in that game coming from 47 and 55 yards. However, was unsuccessful on all three tries two weeks later at Arizona.

Kicking	XP-XPA	FG-FGA	1-19	20-29	30-39	40-49	50+
Kicking 2005 (So.)	13-13	4-9	0-0	0-0	1-2	2-5	1-2



PERSONAL — Born Petelo Tauita Faaeteete on March 10, 1986 in Western Samoa. Parent: Pele Faaeteete. Family: Two brothers, one sister. High School (Coach): North Medford (Thom Becker) 2004. Major: Political Science.

HIGH SCHOOL — The SuperPrep All-American and PrepStar Dream Team recipient not only was rated by some as the best prep prospect in Oregon as a senior but also the top defensive tackle recruit west of the Rocky Mountains (13th in the country by Rivals. com. The fact that a defensive lineman could elicit the state's defensive player-of-the-year accolades (The Oregonian) is enough to suggest that his talents exceed the norm, as well as the attention received from the Tacoma News Tribune (Northwest Nuggets) and the Long Beach Press-Telegram (Best in the West honorable mention). Accumulated 100 tackles his senior season in addition to 25 tackles for loss and 10 1/2 guarterback sacks for the Black Tornados, who advanced to the state championship game and finished with a 12-2 ledger. The Western Samoa native and 2003 first-team allstate pick (The Oregonian) on offense (guard) and defense (tackle) garnered most valuable lineman honors at 2003 Nike Camp. Corralled third-team all-state defensive honors as a junior while helping lead North Medford High School to three trips to the state playoffs.

OREGON — Got his feet wet in a reserve role as a true freshman, yet found it hard to get on the field as much as he would have liked last year due to the presence of a pair of starting tackles who were hard to remove from the lineup. Positioned himself for the future with his best career performance in the 2005 season finale vs. Oklahoma. A sore knee hampered his development last spring and slowed his progress in the off-season but is expected to be full strength by the start of fall camp. Possesses tremendous lowerbody strength as one of Ducks' strongest players, with his 585-lb. squat ranking tops on the team and equalling fourth-best among program's all-time defensive linemen. Also shares position's second-best power clean (308 lbs.) and third-best bench press (375 lbs.). The tough-nosed competitor is very explosive for his size and an extremely hard worker who constantly aims to give supreme effort. Needs better use of his hands and can improve his change of direction. Will open fall camp with the starting nod at right tackle but will have to take up where he left off last year in order to hold back competition.

2005 — Stepped onto the field for 10 games, including 32 snaps against USC and 18 plays vs. Oregon State. Yet 12 reps in the fourth quarter of the Holiday Bowl were probably his most productive of the entire year, recording two tackles and one for loss against Oklahoma. Posted one tackle against the Trojans as well as returned a fumble 3 yards in the regular-season finale against Oregon State.

2004 — Made appearances in eight games while finishing the year with four unassisted tackles among his seven stops. Added 3.5 tackles for loss and one quarterback sack. Accumulated single-game best two tackles against Idaho and Oregon State.

Defense	UT	AT	тт	LOSS	QBX	FR	CF	INT	BU
2004 (Fr.)	4	3	7	3.5-4	1-1	0	0	0-0	0
2005 (So.)	3	0	3	2.0-5	0-0	1	0	0-0	0
Career	7	3	10	5.5-9	1-1	0	0	0-0	0





PERSONAL — Born Victor Dejon Filipe on Jan. 2, 1983 in Provo, Utah. Parents: John and Tino Filipe. Family: One brother, two sisters. High School (Coach): Highland (Larry Wilson) 2001. Major: Political Science.

HIGH SCHOOL — The two-time all-state honoree anchored a 2000 defense that led the Rams to the finals of the 4A state championship while allowing less than seven points per game his senior year before embarking on a two-year Mormon mission. Recorded 24 quarterback sacks his final year, including six in one game. Voted team captain for both the football and basketball teams in addition to earning a place on the school's academic honor roll all four years (3.8 gpa) and twice earning the region's academic sports leadership award.

OREGON — Made use of the 2005 spring to catapult himself into position for a starting role his junior season. Encountered a solid fall camp and started the season strong. Kept battling all year to his credit yet development leveled off toward the end of the year. Returns as one of the team's most experienced defensive linemen and utilizes his quickness to disrupt the offense. Time spent in the weight room starting to pay dividends for one of the program's fastest linemen, but still needs to get stronger. Also learning to use his hands to his advantage. Injuries delayed his progress in the past but able to demonstrate what he can do when healthy. Summer workouts remain key to getting a good start in the fall and expected to push for a starting nod, however will be a vital component to the defense's success as a starter or key reserve.

2005 — Worked his way into the starting lineup in five of the first eight games before coming off the bench in each of his final three appearances. Posted two tackles each against Stanford (both unassisted) and Washington (one assist) in 10 outings. Stepped onto the field for 60 plays at Arizona State and 59 against Montana and Washington. Also added one quarterback sack against the Grizzlies and credited with one quarterback hurry.

2004 — Posted first tackles of his career, including two at Oklahoma among his four takedowns. Also credited with a quarterback sack vs. Idaho as well as another tackle for loss in Norman, Okla. Took part in 25 plays in consecutive weeks against the Sooners and Idaho.

Defense	UT	AT	тт	LOSS	QBX	FR	CF	INT	BU
2003 (Fr.)	0	0	0	0-0	0-0	0	0	0-0	0
2004 (So.)	2	2	4	2-8	1-3	0	0	0-0	0
2005 (Jr.)	4	1	5	1-9	1-9	0	0	0-0	0
Career	6	3	9	3-17	2-12	0	0	0-0	0



PERSONAL — Born James Erick Finley on March 21, 1984 in Inglewood, Calif. Parents: James Sr. and Valerie Finley. Family: Two sisters. High School (Coach): Manual Arts (Glenn Bell) 2002. Junior College: Compton 2004. Major: Political Science.

JUNIOR COLLEGE/HIGH SCHOOL - Originally signing a letter of intent with Oregon in 2003, was ranked among the nation's top 10 junior college wide receivers following the 2004 season by SuperPrep as well as 32nd in the country among JC prospects encompassing all positions. Yet College Football News tabbed him nationally as the sixth-best junior college receiver and 15th-best overall recruit. Ranked seventh in California in receptions per game as a sophomore (6.4 avg.) and 11th in yards per game (100.8 avg.), hauling in seven touchdowns to go along with his 64 catches and 1,008 receiving yards. Tarters finished third in the California Community College Football Conference in passing offense (333.4 avg.) and ninth in total offense (439.3 avg.) despite posting a 4-6 record in 2004. Ranked among the nation's top 20 prep receivers following 2001 graduation from Manual Arts High School and the third-best player at his position on the West Coast by SuperPrep magazine. Completed his senior year with 83 receptions for more than 1,400 yards and 14 touchdowns to become one of three wide receivers to be named to the Long Beach Press-Telegram's Best-in-the-West contingent as well as the Tacoma News Tribune's Western One-Hundred. His 131 receptions for 2,477 yards and 28 TDs during his final two prep campaigns did not include his six catches for 122 yards and two scores in the post-season California-Florida high school all-star game.

OREGON — Few receivers exhibit the toughness of team's returning statistical leader, which has earned him respect from coaches and teammates alike. Utilizes excellent hands and is willing to go after the football over the middle and worry about the consequences later. Exudes an infectious enthusiasm on those around him and uses his size to his advantage by shielding defenders from the ball. Improved speed evidenced by shaving .06 off last year's electronic 40 time (4.75) as Ducks' third-fastest receiver. While primarily utilized as squad's inside receiver a year ago, could increase his productivity by being able to play inside or outside. Could benefit from getting in and out of breaks a little quicker and needs to take advantage of every practice to reach his full potential. Caught three passes for 13 yards in last spring's finale. Enhanced his position last season by arriving to school in time for the start of spring practice.

2005 — Didn't take long to make his presence felt, setting a school record for most catches by an Oregon newcomer playing in his first game at Houston. The 10-game starter and Ducks' second-leading receiver caught a season-high 10 passes for 95 yards against the Cougars but didn't approach that output again until six games later, snagging seven receptions for 67 yards vs. Washington. Also accumulated 67 receiving yards at Washington State (6 catches) and against Oklahoma (9 catches) in the Holiday Bowl. Despite catching a pass for a two-point coversion at Arizona State, didn't break into the end zone for a touchdown until the ninth game of the year vs. California. Yet he couldn't have picked a better time to share his team's offensive player-of-the-week acclaim as his 4-yard catch in overtime proved to be the game winner. Returned the following week to snag an 8-yard scoring toss in Pullman, Wash, with none of the squad's other receivers more productive (24 catches, 221 yards) than the honorable mention all-conference pick over the course of its final four contests.

Receiving	G	REC	YDS	AVG	RPG	TD	Long
2005 (Jr.)	12	57	571	10.0	4.75	2	30 vs. STAN





PERSONAL — Born Kevin Desean Garrett on Oct. 24, 1987 in Harbor City, Calif. Parents: Earnest and Deborah Garrett. Family: One brother, one sister. High School (Coach): Narbonne (Manuel Douglas) 2005. Major: Undeclared. Redshirt: 2005.

HIGH SCHOOL — Despite his impeccable credentials, the most impresive aspect about the all-South Bay/Westside Region linebacker and *L.A. Times* regional back of the year may be his instincts that always find him around the football. Gauchos built their defense around the fourth-best safety in the state who was rated 49th overall among California's prep prospects. Garnered 133 tackles his senior season while adding 30 tackles for loss, four quarterback sacks and returned one of his four fumble recoveries for a touchdown. Narbonne finished the year with a 10-3 mark while falling to Birmingham in the L.A. City Sectional semifinals. In 2003, he was credited with 109 tackles, 42 tackles for loss, 13 QB sacks and four interceptions.

OREGON — Coaches have high hopes for his future based on last fall, however a wrist injury during the winter hampered his off-season improvement and slowed his development in the spring. Displayed flashes of his potential during spring drills, relying on good quickness and solid football instincts. Possesses a burst of speed which allows himself to get into position to make plays, yet inconsistencies and a need for a better grasp of the defense provided obstacles in his bid to break into the rotation on a regular basis. The summer will be crucial in defining his role for the coming season as it is hoped he will be ready to impress coaches from the outset of fall camp. Was credited with a pair of tackles in the Spring Game.

2005 — Cited as scout team's defensive player of the week for aiding preparations in wins at Arizona and Washington State as a redshirt freshman.



PERSONAL — Born Willie Ray Glasper on May 5, 1986 in Walnut Creek, Calif. Parents: Willie and Joyce Glasper. Family: One sister. High School (Coach): De La Salle (Bob Ladouceur) 2004. Major: Undeclared. Redshirt: 2005.

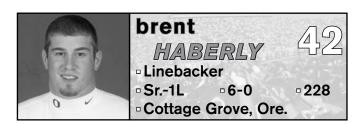
HIGH SCHOOL - Accumulating Parade, SuperPrep and Prepstar All-America accolades, the unanimous No. 1 prep cornerback candidate in the West (SuperPrep) was rated as the sixth-best cornerback in the nation (*TheInsiders.com*). Finished 12th in the Long Beach Press-Telegram's Best in the West balloting while the twotime Contra Costa Times first-team all-area recipient was fifth on the publication's 2003 Cream of the Crop ledger. California's ninthranked prep prospect averaged 7.2 yards per carry (775 yards) and scored 14 touchdowns on the ground his senior season in addition to grabbing 14 catches for 224 yards and two scores. Also passed for one TD to lead the Spartans to their 12th straight undefeated season (13-0). Included were 120 yards rushing (8.6 avg.) and three touchdowns vs. Palma. Ranked third in the Bay Valley League in rushing and seventh in the area in scoring (102 points) for the national powerhouse which led the area in scoring (40.8 ppg), rushing (287.5 avg.) and total offense (403.6 avg.). Yet was probably at his best on the defensive side of the ball despite his modest 2003 numbers precipitated by a sterling junior campaign. Credited with 16 tackles, two interceptions and a pair of fumble recoveries after intercepting eight passes as a junior. Elusiveness was showcased by his team-leading 14.3 punt return as well as his 22.5-yard kickoff return averages.

OREGON — Has displayed tremendous physical skills which results in ability as a great cover cornerback. Relies on instincts to place himself in position to make plays yet could utilize a better air of confidence needed to be successful at his position. Begins fall camp in the mix to secure a starting role but needs to be prepared to tackle the challenge head on. When he masters the art of finishing plays, could evolve into a player to be reckoned with. Joining the program in time for the 2005 winter term, he grasped the defense well during his initial spring and maintained the attitude that is conducive to improving with every practice. Tied for third among defensive backs in vertical jump (31 inches) and tested third with a 310-lb. bench press during the winter.

2005 — Earned scout team defensive player-of-the-week accolades for aiding team's preparations in win over Fresno State during redshirt campaign.







PERSONAL — Born Brent Richard Haberly on March 22, 1984 in Roseburg, Ore. Parents: Rick and Sue Haberly. Family: One brother. High School (Coach): Cottage Grove (Bob Heckman) 2002. Major: Sociology. Redshirt: 2002.

HIGH SCHOOL — Earned first-team all-Sky-Em League running back and linebacker honors as a senior and first-team all-conference accolades on offense his junior campaign. Garnered third-team all-state (*The Oregonian*) for defensive play his senior season as team's player of the year.

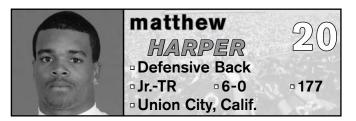
OREGON — Evolved from the underdog to team leader in a span of only one year, with the former walk-on defying all the odds to develop into a 12-game starter. Certainly not the biggest, strongest or fastest linebacker but few players in college football may have an understanding of the game to the extent of this self-made player. Began the 2005 spring atop the depth chart at Mike linebacker due in large part because he had been in the program the longest, yet the skeptics had not counted on him to start the season opener. Provides tremendous leadership on and off the field and refuses to be outworked. Provides the flexibility of being able to play any one of three linebacker positions. Maintains ability to not only carry out his own assignments but puts his teammates in position to make plays. The lone concern is that an off-season ankle/foot injury prevented from participating in winter conditioning workouts or any of spring drills. Not only did his absence prevent his physical improvement, the hope persists that he will in condition to tackle the fall at the pace he left off last year. Remained involved in the spring by helping tutor less experienced linebacker candidates. Must be in great shape and at full strength for the start of fall practice to compensate for teammates' superior athleticism.

2005 — With the odds not necessarily in his favor, he not only survived but thrived at a position that is key for the success of the entire defense. So great was his improvement that he was chosen the recipient of the Clarke Trophy as the team's most improved player. Starting the first four games of the year at Mike linebacker, his contributions and recognition of the oppositions' defense were so valuable, he was shifted to Will linebacker when teammates' injuries necessitated his move. Squad's fifth-leading tackler posted a single-game best nine stops in the regular-season finale vs. Oregon State, and added five tackles vs. Oklahoma in post-season play. Yet no moment shone any brighter than his play at Arizona as he not only recorded a trio of tackles for losses of 10 yards but scooped up a fumble and ran 34 yards for the winning score. For his efforts, was named program's Defensive Player of the Game.

2004 — Posted three tackles in five appearances primarily as a special teams reserve, recording two tackles vs. Idaho and a third against Arizona. Was credited with one stop from the line of scrimmage in 16 snaps against the Vandals.

2003 — Stepped onto the field against Arizona and Minnesota, posting lone tackle of the year in the post-season vs. the Gophers. Cited as team's scout team defensive player of the week in aiding preparations prior to Nevada game.

Defense	UT	AT	тт	LOSS	QBX	FR	CF	INT	BU
2003 (Fr.)	1	0	1	0-0	0-0	0	0	0-0	0
2004 (So.)	2	1	3	0-0	0- 0	0	0	0-0	0
2005 (Jr.)	38	25	63	5.5-16	0.5-4	1	0	1-0	5
Career	41	26	67	5.5-16	0.5-4	1	0	1-0	5



PERSONAL — Born Matthew Alexander Harper on Nov. 26, 1984 in Secaucus, N.J. Parents: Willie and Roxane Harper. Family: Six brothers, two sisters. High School (Coach): Logan (Neal Fromson) 2003. Junior College (Coach): City College of San Francisco (George Rush) 2006. Major: Political Science.

JUNIOR COLLEGE/HIGH SCHOOL - The honorable mention All-American (J.C. Grid-Wire) was ranked among nation's top 100 JC transfers by Rivals.com. Posted 95 tackles and seven interceptions (110 yds) a year ago to tie for fourth in the state in interceptions and garner first-team all-NorCal Conference and California Community College Football Coaches Association all-Region I attention. Also gathered one quarterback sack, one fumble recovery and forced three fumbles in 2005 to help the Rams finish with a 10-2 ledger following a 41-38 setback to Grossmont for the California state title. Team finished sixth in the final J.C. Grid-Wire poll. His speed played a significant role in school finishing third in the state in total defense (235.0 avg.) as a sophomore. Logged 90 tackles, three interceptions and a pair of forced fumbles in 2004 to earn his first all-NorCal Conference certificate. Also claimed firstteam all-league honors as a prep senior, recording 60 tackles and four interceptions. Son of two-time Nebraska All-America defensive end (1970-71) and 11-year NFL veteran (San Franciso).

OREGON — No one word better describes the athletic defensive back from his brief spring indoctrination than "playmaker." Was afforded little time prior to spring drills to become familiar with the system yet responded with flying colors. Displayed tremendous hands and is a sure tackler, yet perhaps one of his biggest assets is his knowledge of the game. Spent the majority of his time in the spring at free safety -- posting five tackles, two interceptions (22 yards in returns) and broke up one pass in the Spring Game -- and possesses the type talent that could force coaches to move him to other positions in order to get him on the field.





PERSONAL — Born Ra'Shon Lamar Harris on Aug. 6, 1986 in Pensicola, Fla. Parents: Ray Harris Jr. and Yvetta Williams. Family: Two brothers. High School (Coach): Pittsburg (Sly Hunter) 2004. Major: Undeclared. Redshirt: 2004.

HIGH SCHOOL — Rated among the top 50 prep prospects in California by *SuperPrep* magazine as well as one of the best 11 defensive linemen in the state. The two-time all-Bay Valley League defender possessed the proficiency to force opponents to devise game plans around him. The two-time all-area honoree (*Contra Costa Times*) and *Tacoma News Tribune* Western 100 pick led the league in quarterback sacks (5) in addition to forcing one fumble and recovering another. Completed his prep career with 15 quarterback sacks.

OREGON — Played sparingly last fall as a redshirt freshman yet no defensive lineman made a bigger jump in the spring. Great offseason workouts has thrown him into the mix at tackle this fall as his improvement was leaps and bounds towards his potential. Demonstrated signs of becoming a dominant factor if he can continue his consistency from last spring. Better understands his need to keep pad level low in order to gain leverage under offensive linemen. Possesses a strong lower body, as evidenced by 475-lb. bench press and line's second-best bench press (395 lbs.). Mobility also one of his strengths, with his size making it hard for opponents to control him one-on-one. Has displayed the focus necessary to become a force at a relatively young age.

2005 — Stepped onto the field for all 12 games, yet 10 snaps against California and Oklahoma were his only two in double figures. Still looking for his first collegiate tackle after posting two in the 2006 Spring Game. Was named scout team's defensive player of the week for aiding preparations vs. Washington.

2004 — Recognized as scout team's defensive player of the week for aiding preparations heading into game with UCLA.



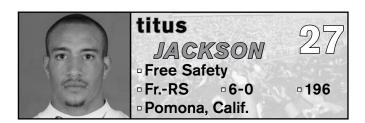
PERSONAL — Born Jacob Charles Hucko on April 5, 1985 in Anaheim, Calif. Parents: Greg and Ardell Hucko. Family: Three brothers. High School (Coach): Cerritos (Dusan Andich) 2004. Major: General Science. Redshirt: 2004.

HIGH SCHOOL — The *SuperPrep* and *PrepStar* All-American was rated among the top 40 offensive linemen in the country (*SuperPrep*) as well as the nation's 16th-best guard (*Rivals.com*) for a program that ranked fourth in the Suburban League in scoring (29.6 avg.) and 34th in the Los Angeles Southern City Section in rushing (150.8 avg.). Garnered all-state, all-CIF Division VI and league MVP acclaim as a junior. The *Tacoma News Tribune* Western One-hundred honoree also cited for strong showing at NorCal Nike Camp.

OREGON — After coming on strong the latter quarter a year ago, coaches hopeful that he will start 2006 where he left off last season. If he is able to regain that form early, will put himself in position for extensive playing time during the coming year, if not challenge for a starting berth. Possesses excellent feet and balance, and needs to utilize his athleticism to a greater extent. Increased consistency also will come his way once he gains more experience, and still could benefit more from added strength and aggression. Ranked third among offensive line counterparts during winter testing with 365-lb. bench press.

2005 — Made his collegiate debut with 11 snaps against Montana, finishing his redshirt freshman campaign playing in four games. Included were 36 plays vs. Oregon State.





PERSONAL — Born Titus Clinton Jackson on Oct. 18, 1986 in Pullman, Wash. Parents: Titus G. Jackson and Lori Brazell. Family: Two sisters. High School (Coach): Diamond Ranch (Tom Leach) 2005. Major: Undeclared. Redshirt: 2005.

HIGH SCHOOL — Earned all-San Gabriel Valley Region honors (*L.A. Times*) and all-CIF Southern Section second-team applause as a defensive back for the 2004 Mt. Baldy League champions. The safety posted 95 tackles and two interceptions for a program that finished the year with a 9-3-1 record, as well as 25 receptions for 450 yards and four touchdowns as a wide receiver. Finished with five catches on three separate occasions and ended in double-digits in tackles in six of nine regular-season appearances. Defensive play highlighted by his 13 tackles vs. Colony. The all-around stalwart capped his play for the Panthers carrying the football three times for 120 yards and one TD, recovering one fumble and returning an interception 35 yards. Led the Inland Empire with seven interceptions as a junior.

OREGON — Working hard to adapt to the next level of competition while continually seeking to gain a grasp of the system. Yet possesses a tenacity and determination that will result in his talent blossoming in the near future. Attracted attention during the spring from his play on special teams and will likely become a major contributor this fall in that arena. Needs to continue his improvement during the off-season and display his progress early in fall camp and is considered a major asset for years to come.

2005 — Earned program's scout team defensive player-of-theweek acclaim and special teams scout merit in consecutive weeks for aiding preparations against Stanford and Arizona State, respectively, during his redshirt season.



PERSONAL — Born Jeremiah Alex Johnson on Feb. 15, 1987 in Los Angeles. Parent: Sabrina Pumphrey. Family: One brother, one sister. High School (Coach): Dorsey (Paul Knox) 2005. Major: Undeclared.

HIGH SCHOOL — Accumulated 1,615 yards (8.9 avg.) and 18 touchdowns rushing as a senior despite splitting time at running back. Also added nine receptions for 149 yards and two scores for the Coliseum League champions. Ran for 100 yards or more in six of seven appearances, including 173 rushing yards and 64 yards receiving against San Pedro. The conference's scoring leader (120 points) and third-leading rusher also tallied seven TDs in back-to-back wins over San Pedro and Sylmar. The 2004 Oregon Football Camp MVP paced the Dons to a 12-2 record his final year.

OREGON — Injuries to others in the backfield thwarted the goal to redshirt the underrated recruit during the fifth game of his first year, with his performance validating his promise. Characterized as possibly the team's best all-around returnee, utilizing good speed and an elusive style to avoid would-be tacklers in the open field along with great hands to complement his talents as a receiver. Also possesses the intelligence to play within his limitations as well as understanding his role as an above average pass blocker. Solid upper-body strength epitomized by 286-lb. power clean and 315-lb. bench press during winter testing. Spring Game totals included 45 yards rushing on 11 carries, 79 receiving yards on five catches, one punt return for seven yards and three yards from one kickoff return.

2005 — His tale of two seasons included six scout team player-ofthe-week commendations in the first four weeks before his redshirt status was lifted. Stepped onto the field for each of the final eight games to finish as team's fourth-leading rusher and seventh in the Pac-10 in kickoff returns (22.9 avg.). Accumulated a season-high 63 yards and one touchdown on 11 carries in his collegiate debut at Stanford (25 snaps), while adding 139 all-purpose yards (114 kickoff return) at Washington State. Also completed the year with four receptions for 30 yards, including a crucial 19-yard catch vs. Oklahoma late in the fourth quarter in the Holiday Bowl.

Rushing 2005 (Fr.)							Long 28 vs. UW
Kick Return 2005 (Fr.)	ns	NO 13	 DS 198	AVG 22.9		.ong 35 vs.	UW





PERSONAL — Born Derrick Ray Jones on Jan. 23, 1986 in Lynwood, Calif. Parents: Michael and Crecie Jones. Family: One brother, one sister. High School (Coach): Long Beach Poly (Raul Lara) 2004. Major: Undeclared.

HIGH SCHOOL - The 2004 prep graduate was considered among the fastest high school football players in the country and was able to parlay his national-class track speed onto the football field. Attracted near-unanimous All-America acclaim from the likes of *SuperPrep* and *PrepStar* following his senior season, as well as Best in the West first-team accolades (Long Beach Press-Telegram), Western One-Hundred (Tacoma News Tribune), Fab 15 first-team (Orange County Register), all-Southeast/South Coast (L.A. Times) and Dream Team (Long Beach Press-Telegram) tributes. Hauled in 49 catches for 930 yards (19.0 avg.) and scored 11 touchdowns in 2003, including three scores returning kickoffs and punts. Led the Jackrabbits to the CIF Division I championship contest his final prep campaign. His junior year was just as impressive, converting 39 receptions into 1,479 yards (37.9 avg.) and 16 TDs (not including five additional scores coming via kickoff returns). Also enjoyed success on the track, with the state sprint champion claiming the 200-meter title at the 2004 California state meet (21.10) in addition to running legs on the victorious 4x400 and second-place 4x100 relay quartets. Won both the 100 and 200 meters at the 2004 CIF Division I meet and boasts personal bests of 10.44 and 20.97, respectively, in the two events.

OREGON - Collegiate experience at Oregon limited to fewer than 15 spring practices, yet able to demonstrate flashes of greatness following a two-year layoff. Coaches cognizant of his inexperience and inactivity, and hope to avoid the temptation to throw him into the fire before he is ready. Is blessed with the speed to run past Division I defenders, yet benefits from his background in the game at lower levels. Is very intelligent in terms of his knowledge of the game and explosiveness complements his enthusiasm and confidence. Needs improvement in all phases, specifically his technique and underneath routes, as that could further enhance the effects of his speed. Will need to mature in a hurry in order to become a factor early in the season, with the summer crucial to his development. Also competed on school's track team once spring football drills were completed, running the third leg on the 4x100 relay that won its first Pac-10 title ever (39.74) and finished seventh in the NCAA meet (39.48).



PERSONAL — Born Daniel Ryan Kause on Oct. 3, 1984 in Orange, Calif. Parents: Dennis and Jennifer Kause. Family: Three sisters. High School (Coach): Servite (Larry Toner) 2003. Major: Political Science.

HIGH SCHOOL — Overcame a thumb injury which sidelined him most of his junior year to come on strong as a prep senior, grabbing 20 catches for 331 yards and one touchdown. The Serra League standout also created a presence as a blocker for the Friars, who averaged better than 190 yards per game on the ground and finished the season with a 7-4 mark. Selected to play in the state's Al Malaikah Shrine all-star game. The three-year football letterman (tight end, linebacker and defensive end) also averaged 28 points a game as a junior on the basketball court.

OREGON — Injuries have been his biggest obstacle each of his last two seasons and have hampered his improvement at the line of scrimmage. Still seeking to regain his productivity from his freshman year and coaches are confident he possesses the tools to do so. Showcases the ability of an excellent receiver, with the current offense catering to his potential at the H-back position. Created the impression in past springs that he may be ready to bloom prior to being derailed once the fall rolls around. Must remain healthy in order to recapture the momentum he has benefitted from in the past, with off-season work in the weight room vital to his opportunity to make an impact. Caught one pass for 10 yards in the Spring Game.

2005 — A knee injury contributed to his absence in all but two of eight conference contests, making it difficult to get into the flow of the game. Caught passes against Montana (12 yards) and Arizona, taking part in 18 snaps in each.

2004 — Saw action in nine games, with his lone reception occurring vs. UCLA. Experienced the bulk of his playing time when Oregon's starter was sidelined due to injuries, taking part in 27 snaps against UCLA and 21 at California.

2003 — Opportunity came knocking for this first-year player when injuries sidelined the Ducks' more experienced tight ends early in the season. Played in all 13 games and got the starting nod vs. Utah in which he had his first career reception, a 10-yard gain for an Oregon first down. Went on to pick up a reception in each of the next two contests (Arizona State, Stanford). May have made freshman mistakes, but progressed as the season went on, playing extensively in Oregon's final eight games of the season. Noted for his effort on special teams in the Washington game.

Receiving	G	REC	YDS	AVG	RPG	TD	Long
2003 (Fr.)	13	3	31	10.3	0.25	0	14 vs. ASU
2004 (So.)	9	1	6	6.0	0.12	0	6 vs. UCLA
2005 (Jr.)	6	2	19	9.5	0.33	0	12 vs. MONT
Career	28	6	56	9.3	0.21	0	





PERSONAL — Born Ryan David Keeling on March 1, 1986 in Eugene, Ore. Parents: David and Tracy Keeling. Family: Two sisters. High School (Coach): Thurston (Justin Stark) 2004. Major: Undeclared. Redshirt: 2004.

HIGH SCHOOL — Rated the seventh-best prep prospect in the state (*SuperPrep*), the honorable mention all-state (*The Oregonian*) selection on both offense (tight end) and defense (linebacker) concluded his prep career by claiming all-league accolades each of his last three seasons. Also ranked 27th on Rivals.com's list of the nation's top tight end recruits. Caught 26 passes for 367 yards and six touchdowns for the Colts his senior year en route to earning first-team all-Midwestern League plaudits on both sides of the football. Carried the ball 18 times for 105 yards in addition to completing 10 of 23 passes for 164 yards. Tallied 14 receptions for 232 yards as a junior to add second-team all-league attributes on the gridiron to his first-team all-conference honors on the basket-ball court. Ranked sixth in the league in scoring on the hardwood with 13.9-point average.

OREGON — A knee injury his initial fall didn't make his transition to the next level any easier. But coaches' optimism rewarded last year when his work paid dividends towards improvement. Holds the potential to develop into a strong line-of-scrimmage blocker, yet his work in the weight room and improved technique will determine how quickly that occurs. Needs to remain healthy and gain more consistency if he is to continue making progress up the depth chart. Caught one pass for 11 yards in the 2006 Spring Game.

2005 — Worked his way onto the field for 10 games, catching two passes for 10 yards, before injuries forced him out of the year's last two outings. Stepped onto the field for 26 snaps at Arizona State and 23 at Stanford. Also proved to be a valuable commodity as a special teams asset. Was on the receiving end of a 6-yard pass against Fresno State and made a 4-yard catch at Arizona State.

2004 — Earned citation as scout team offensive player of the week for preparations leading up to win at Stanford.

Receiving	G	REC	YDS	AVG	RPG	TD	Long
2005 (Fr.)	10	2	10	5.0	.20	0	6 vs. FSU



PERSONAL — Born Jeffrey Melvin Kendall on Jan. 1, 1986 in San Jose, Calif. Parents: Richard and Linda Kendall. Family: One brother. High School (Coach): Air Academy (Brian Sherman) 2004. Major: Undeclared. Redshirt: 2004.

HIGH SCHOOL — The *PrepStar* honorable mention All-American was rated among Colorado's top 10 prep prospects by *Rivals.com* while paving the way for a 2003 squad that averaged 233 yards total offense. Earned 4A second-team all-state accolades following a senior season in which he assisted the Kadets to a 6-4 ledger, and was a two-time first-team all-Foothills Conference honoree.

OREGON — Injuries have been his greatest deterrent to increased contributions as he has battled through thumb and wrist ailments through the majority of his first two years. Has positioned himself for strong contention as backup center behind established starter, yet consistency has suffered due to interruptions in availability and development. Is a very athletic and intelligent competitor yet needs to acquire more strength, which was tough to do his first year due to a broken thumb. However, equalled the offensive line's fastest electronic time in the 40 (5.41). All he lacks is experience, which will come through additional repetitions. Provides the additional flexability of being able to play center and tackle well.

2005 — Spent the majority of the year becoming accustomed to the rigors of play in the Pac-10 while playing behind an all-conference center. Stepped onto the field for five of the first seven games, including 12 snaps at Stanford, before ailments over the course of school's final five opportunities limited his participation to only eight plays in the regular-season finale vs. Oregon State.

2004 — Earned mention as scout team's offensive player of the week for aiding preparations prior to the win over Washington.



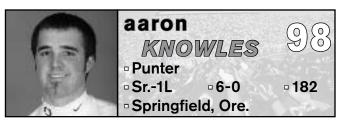


PERSONAL — Born Jordan Russell Kent July 24, 1984, in Dhaharan, Saudi Arabia. Parents: Ernie and Dianna Kent. Family: One brother, one sister. High School: Churchill 2002. Major: Graduated with Business Administration degree in Spring 2006. Father is Oregon's head basketball coach.

HIGH SCHOOL — An 11-time individual and team state champion in basketball and track, contributed to state team titles in both sports as a junior before repeating track crown his final year. The first-team all-state pick averaged 18 points on the hardwood while leading Lancers to a 20-4 record his senior season. On the track, became the state's first four-event individual champion in the same year by winning state 4A titles in the long jump, 100, 200 and 400 meters in 2002. The two-time state track athlete of the year completed his prep career winning three state 400 championships and two 200 and long jump gold medals, setting state records in each of the latter two events. As a junior, bettered 41-year-old state meet long jump record (25-1 1/4) previously held by Mel Renfro (24-1 1/4, 1960).

OREGON — If it wasn't enough that he had the nerve to step onto the football field for the first time in 2005 without ever having played the game, he succeeded in becoming the first male Division I athlete to letter in three or more sports in the same year (football, basketball and track) since 2001-02. Parlays pure athletic ability and blazing speed that few defensive backs can match, with the only thing lacking being experience. Improved immensely throughout first spring of gridiron tutoring in 2006 as he relied on intelligence and disciplines from other sports to eagerly grasp anything to make him better. Film study during the off-season will be crucial to his learning the game. The four-time NCAA track & field All-American and 2003 200-meter regional winner ran the opening leg on school's 2005 third-place NCAA 4x400 relay and anchored school-record 4x100 relay that placed sixth. Owns collegiate bests of 10.41 (100), 20.82w (200), 46.95 (400) and 24-9 3/4 (long jump). Selected as an academic all-conference honoree on six occasions.

2005 — With only three weeks of football practice under his belt, stepped onto the field in the season opener at Houston for 11 snaps. Caught his first pass (41 yards) ever the following week vs. Montana and his first touchdown (68 yards) at Washington State. Completed inaugural football season with three catches for 114 yards (38.0 avg.) and one score. Played in eight games, with his most extensive action coming against the Grizzlies (18 plays). The Pac-10's academic all-conference honorable mention football choice also was named to the league's second-team all-academic basketball squad for the second straight year. Was selected as the basketball team's top defender, with the 15-game starter averaging 3.0 points and 4.4 rebounds per game. On the track, he anchored the 4x100 relay to its first Pac-10 title ever in the event in 2006.



PERSONAL — Born Aaron Craig Knowles on Jan. 4, 1984 in Springfield, Ore. Parents: Dean and Lisa Knowles. Family: One brother. High School (Coach): Springfield (Matt Binkerd) 2002. Junior College: College of the Siskiyous 2004. Major: Sociology. Redshirt: 2004.

HIGH SCHOOL — Completed 85 of 201 passes for 1,1117 yards and nine touchdowns his senior year to earn honorable mention all-Midwestern League plaudits at quarterback and second-team all-conference accolades as a punter. Ranked third in the league in passing yards and completions for the Millers in 2001 after he threw for 190 yards (11-35) as a part-time starter as a junior.

OREGON — The walk-on demonstrated a tremendous leg during the spring of 2005, which acted as a springboard to get onto the field as a junior. Brings great competition to the table and played a role in the improvement of team's punting game.

2005 — Oregon's punter of record in five games, leading team with 40.0 average. Averaged 43.5 yards on two kicks at Arizona State as well as 40 yards or better in two other games. Half of his punts were not returned and among the seven that were, opponents did so at a 9.1-yard clip. Planted one boot inside the 20 against USC in addition to booming his longest punt of the year (52 yards) vs. the Trojans. Averaged 38.3 yards on his final six punters (no returns) vs. Washington and Arizona before relingishing duties during squad's last four games . Named to the Pac-10's academic all-conference second team.

Punting	NO	YDS	AVG	тв	FC	120	Long
2005 (Jr.)	14	560	40.0	1	6	1	52 vs. USC







PERSONAL — Born Brady Andrew Leaf on Dec. 30, 1984 in Great Falls, Mont. Parents: John and Marcia Leaf. Family: Two brothers. High School (Coach): C.M. Russell (Jack Johnson) 2003. Major: Political Science. Redshirt: 2003.

HIGH SCHOOL — Attracted first-team all-state acclaim and was a member of the *Great Falls Tribune's* 2002 Super-State team while leading teammates to an 11-2 record and Class AA runner-up finish. Completed 237 of 411 passes for a school-record 3,430 yards and 30 touchdowns his senior season, paced by school's single-game best 374 yards. The Western One-Hundred (*Tacoma News Tribune*) pick added nine TDs on the ground. Started five games as a junior for the state champions, throwing for 1,194 yards and 12 scores. The 2002 Eastern Conference offensive MVP capped high school career completing 313 of 558 passes (56.1%). The strong-armed thrower also placed second in the state javelin championships as a sophomore before finishing third in spring of 2002.

OREGON — The epitome of solid work ethic, regardless of place on the depth chart, who worked his way into position to be ready when called on. Beginning his sophomore season third on a depth chart behind a third-year all-conference caliber starter, it would have been easy to go through the motions and look ahead to the next year. But when opportunity knocked, Brady was ready and now finds himself sharing time with team's acknowledged starter. Possesses the size that none of Oregon's other quarterbacks can boast of, which serves as an advantage when surveying the field. Maintains a poise that is unmatched and allows him to remain in control and stand tall in the pocket, as exemplified in Ducks' overtime win over California, and has gained confidence with each snap he has taken. Is a very intelligent student of the game and maintains the intangible of being at his best when the game is on the line. Has developed into a very good intermediate passer who can strongarm the football toward the sideline. Has overcome the perception of a lack of mobility by proving to make very good decisions on the move. Turned some heads by accumulating 17 completions in 25 attempts for 213 yards and one touchdown in the 2005 Spring Game. Worked to improve his accuracy and guickness during the off-season, and possesses the strongest upper body among teammates at his position. Improved his power clean maximum to 264 lbs. Completed 19 of 34 passes for 285 yards and one touchdown in last spring's finale but suffered from three interceptons.


2005 — Even when Oregon's starting quarterback went down at Arizona, few envisioned the role the team's regular holder for placements would play. Four plays later and a second quarterback injury brought Leaf to the forefront, where he thrived with flying colors. Although he may have completed only five of 10 passes for 53 yards, his composure in a crucial situation heightened his own confidence as well as that from those around him. With adequate preparation under his belt, he combined to complete 26 of 41 passes (63.4%) for 246 yards and two touchdowns in his final three regular-season appearances. Fell inches shy of leading Oregon to a storied comeback over Oklahoma in the Holiday Bowl

despite posting career-best statistical pinnacles. Was successful on 14 of 24 pass attempts for 136 yards and one touchdown, with 11 of his completions (18 attempts) and 118 yards occurring in the final 7 minutes. Yet it was his last pass which couldn't elude the outstretched fingertips of a Sooner linebacker that prevented him from receiving the credit that he deserved. Completed 12 passes for 99 yards at Washington State, but it was his performance in the waning moments the previous week vs. California that won him a place in the hearts of Oregon partisans. Quarterbacked program's overtime drive that ended with a 4-yard scoring pass to James Finley to secure the win over the Bears, completing seven of his final nine pass attempts for 67 yards.

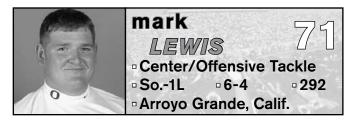
2004 — Played in Oregon's final nine games primarily as a holder for placements. Earned scout team offensive player of the week recognition for aiding preparations heading into the season opener against Indiana.

2003 — Was noted for his offensive preparations leading up to three games — Arizona, California and Oregon State — during his redshirt season.

Passing G	ATT	СМР	INT	РСТ	YDS	TD	YPG	Long
2004 (Fr.) 9	0	0	0	0.0	0	0	0.0	0
2005 (So.)12	82	48	З	58.5	467	3	38.9	37
Career 21	82	48	3	58.5	467	3	22.2	37





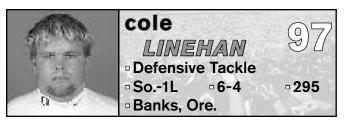


PERSONAL — Born Mark Gregory Lewis on July 17, 1985 in Pasadena, Calif. Parents: Bruce and Kathy Lewis. Family: One sister. High School (Coach): Arroyo Grande (Jon Huss) 2004. Major: Sociology. Redshirt: 2004.

HIGH SCHOOL — The 2003 PrepStar all-region standout and first-team all-Pac-5 League lineman proved to be major component in the success of Eagles' run-oriented offense. Possesses excellent athletic skills and mobility which allowed him to also see playing time at tight end and fullback for the squad which finished year with a 9-2 record. Hauled in 14 receptions for 151 yards his senior season as a second-team all-county standout (*San Luis Obispo Telegram-Tribune*), including three catches for 24 yards in the '03 season opener vs. Hueneme. The USA Track & Field All-American was a two-time top-10 finisher in the shot put at the Junior National Championships, and claimed the state prep title as a senior (63-5 1/2). His PR (64-0 1/4) in the prelims ranked 10th nationally among preps in 2004.

OREGON — Demonstrated encouraging signs as a true freshman that he might be able to provide some immediate depth in the offensive line, but progress was slowed when he missed all of 2005 spring with a stress fracture in his foot. Although his contributions last year warrented earning a letter, it really wasn't until last spring when his ability rose to the forefront. Spending the majority of his second year in the program at left tackle, he drew considerable attention at center during off-season workouts. Made significant strides at center to the point coaches are comfortable with him providing depth at either slot. Improved his technique and increased physical style of play, with those around him excited about his future. Improved his best back squat mark by 30 lbs. over last year to lead all offensive linemen at 535 lbs. Also qualified for the 2006 Pac-10 Track & Field Championships in the shot put with a season best 55-2 3/4.

2005 — Collegiate experience limited to 11 plays vs. Montana, eight against Oregon State and two vs. Washington.



PERSONAL — Born Cole Windsor Linehan on June 18, 1985 in Portland, Ore. Parent: Liz Linehan. Family: Two brothers. High School (Coach): Banks (Ben Buchanan) 2004. Major: Undeclared. Redshirt: 2004.

HIGH SCHOOL — The *SuperPrep* All-American was ranked among the top 60 defensive linemen in the country as well as the fourth-best prep prospect in Oregon (*SuperPrep*) for a program that finished his senior year with an 8-1 record. The two-time firstteam all-state (*The Oregonian*) standout was credited with 90 tackles and two fumble recoveries for the 2003 Cowapa League champions after accumulating 125 takedowns (30 unassisted), 15 tackles for loss and 10 quarterback sacks as a junior. Named to the *Tacoma News Tribune*'s Western One-Hundred list in addition to receiving honorable mention among the newspaper's Northwest Nuggets elite. Doubled as a track & field standout as he finished second in his final 3A state shot put championships.

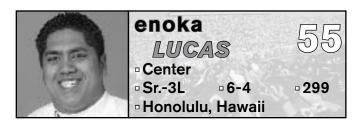
OREGON - Hard work during the 2005 off-season paid dividends a year ago as he filled a valuable reserve role in the defensive line. His performance in the finale vs. Oklahoma served as a huge asset to his own confidence as well as his coaches as he now knows what it takes to be successful on every down. Possesses the drive to keep getting better and the intensity that won't allow him to settle for second-best. Really understands the game of football and maintains a maturity uncommon to players of his relative inexperience. Has demonstrated an ability as a playmaker and coaches impressed with an attitude that constantly pushes him to succeed. Inserted into the rotation early based on knowing his assignments but play now will be dictated more on results. Needs to strengthen his upper body and not overly impressive by stopwatch standards yet compensates with an anticipation and uncanny sense of being in the midst of the action. Possesses a relentless drive that is conducive to becoming an excellent pass rusher.

2005 — Took part in 11 games and drew starting assignments against Fresno State (69 plays) and USC (67), recording two tackles each against Houston and Oregon State. Credited with tackles for loss vs. Montana and the Beavers (24-yard loss) in addition to returning an interception 14 yards as well as forcing a fumble in the season finale. Yet no performance was more impressive than his 21 plays in the Holiday Bowl as he posted two assists and played a key role in limiting the Sooners to only 42 yards of total offense in the fourth quarter. In the classroom, earned Pac-10 academic all-conference honorable mention accolades.

2004 — Rewarded for his efforts in assisting preparations the week prior to the Washington game, was named the scout team's defensive player of the week.

Defense	UT	AT	ΤT	LOSS QBX	FR	CF	INT	BU
2005 (Fr.)	3	7	10	2.0-25 1.0-24	0	1	1-14	0





PERSONAL — Born Enoka Coen Lucas on April 29, 1984 in Honolulu. Parents: Gabby and Corinthia Lucas. Family: One brother, one sister. High School (Coach): Kamehameha (Bill Sousa) 2002. Major: Political Science. Redshirt: 2002.

HIGH SCHOOL — Received honorable mention all-region honors from *PrepStar* magazine and named to the *Tacoma News Tribune's* Western One-Hundred list. The Warriors' first-team all-state offensive guard (*Hono-lulu Advertiser*) provided much of the running room for the Interscholastic League Offensive Player of the Year, who paced the conference in rushing and scoring. Fits in the mold of previous Oregon offensive line recruits, possessing quick feet and sound technique that enhances skills as both a pass and run blocker.

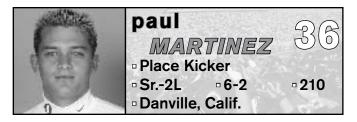
OREGON — The two-year starter and second-team all-Pac-10 Conference choice returned in 2005 as lone starter from 2004, and was thrust into a position of leadership along the offensive line with the departure of four seniors. Added responsibility worked to elevate his own expectations, as he now finds himself a nominee for the Outland Trophy as the nation's top interior lineman. Lived up to the challenges, holding down the starting position almost flawlessly as a sophomore despite hampered with a broken thumb. Injury was the only thing preventing him from starting every game over the past two years and his performance now is expected to exceed all-league levels during every practice and every game. Possesses a command of the offense as well as assignments for every offensive line position, and became a more physical player over the last year. Utilizes his strength and toughness while equalling the school's top bench press mark by an offensive lineman ever (455 lbs.) during winter testing. Also shares program's top current power clean pinnacle at his position (341 lbs.). Biggest improvement has occurred in his footwork in the running game as he has learned to remain more balanced. Also his pass protection skills have improved immensely. His versatility has been enhanced by being able to play either center or guard, although his development probably aided by him staying at one outpost. Due to his hard work, already has emerged as one of the league's best at his craft.

2005 — Started all 12 games at such a high level that he was voted to the Pac-10's second-team all-conference unit as well as named the Ducks' most outstanding offensive lineman (Ed Moshofsky Award). It was not uncommon for him to never leave the field when the offense possessed the football and in certain special teams situations, taking part in more than 80 snaps on nine occasions, including 99 repetitions at Arizona State and 97 at Houston. Was a major factor in program improving from 41 QB sacks allowed (10th in Pac-10) in 2004 to 20 (3rd) a year ago. Honored as program's sole offensive player-of-the-week recipient for his play against Montana and part of the entire offensive front quintet that was applauded for its work with the weekly citation against Arizona State.

2004 — Only a broken right thumb against Stanford could slow the eightgame starter as he opened the first seven games at center before making his final three appearances at right guard. Returned to start the season finale at Oregon State at the latter post. Boasted the unit's top rating in the Ducks' win over Arizona in addition to grading very well at Oklahoma and vs. Idaho. Played 109 snaps in the victory at Washington State.

2003 — Although he played behind a veteran senior starter, was able to step onto the field in seven contests as a freshman, including a season-high 25 snaps vs. Arizona. Was able to continue to hone his skills while preparing to take over the starting center position as a sophomore.

2002 — Earned scout team offensive player of the week honors for helping with preparations leading up to victories over Portland State and Stanford during his redshirt season.



PERSONAL — Born Paul Edward Martinez on Feb. 16, 1985 in Walnut Creek, Calif. Parents: Paul and Mary Martinez. Family: One sister. High School (Coach): San Ramon Valley (Dave Kravitz) 2003. Major: Pre-Business Administration.

HIGH SCHOOL — Ranked as the second-best kicking prospect (109th overall athlete) in the Far West by *SuperPrep* and among the top 15 punters in the country (*TheInsiders.com*), demonstrated equal proficiency in art of punting as well as placekicking. The two-time first-team East Bay Athletic League pick and three-year starter connected on 12 of 15 field goals his senior year, including a 50-yard effort, and accumulated 90 points his final prep season. Also accorded Cream of the Crop and first-team all-area accolades by the *Contra Costa Times* as well as first-team all-Bay Area by the *San Francisco Chronicle*. The Western One-Hundred (*Tacoma News Tribune*) honoree was voted the Wolves' specialist MVP each of his final two years.

OREGON — The fact that Oregon turned to its former punter to handle the majority of its field goal and PAT responsibilities was not as odd as it may have appeared. After all, he was lauded as the team's best placement specialist by year's end in 2004 despite the fact the school's career scoring leader continued in that role. Placekicking chores were actually his forte prior to arriving on the collegiate scene, and he wasted little time proving it once the '05 season started. The nation's field goal leader established school, Pac-10 and NCAA records in his first two weeks of his new responsibilities, with only a thigh injury preventing further Oregon records from falling. Struggled in the 2005 spring due in part to a groin injury but coaches looked for continued improvement as he is able to concentrate on only one specialty and became acclimated to the role on a regular basis. Missed all of last spring due to a severe quad strain, but expected to be 100 percent by start of fall camp. Served as team's starting punter as a true freshman before relinquishing that role as a sophomore.

2005 - Wasted little time making his presense felt, equalling a school record for field goals made (5) and attempted (6) in the season opener before breaking Pac-10 and tying NCAA standards the following week. Connected on all six three pointers vs. Montana, including five in the first half (equalling a NCAA mark). His 2.11 field goals made per game led the country and he finished fourth in the Pac-10 in scoring (9.22 ppg) behind only USC's LenDale White, UCLA's Maurice Drew and WSU's Jerome Harrison. Only a threegame absense due to a leg injury prevented him from sitting atop the national field goal leaders earlier and deprived him of national attention since he wasn't listed among nation's stat leaders until the season's end. Connected on a career-long 51-yard FG in the season opener at Houston -- succeeding on eight of nine attempts of 40 yards or more -- and hit the game-winning 19-yarder with 1 second remaining at Washington State. Stands fifth on school's single-season list of made field goals (19) as well as one-season accuracy (.791), and closing in on career Top-10 (10th is 23 FG) after only one year. Became Oregon's second player ever to receive conference player-of-the-week accolades three times in one season (vs. Houston, Montana and Washington State). The Ducks'



scoring leader (81 points) misfired on two of his first three PAT attempts of the year before succeeding on his final 15 tries. Was also utilized as a kickoff specialist in three games, accumulating a team-best 59.3 average on 11 boots.

2004 — Punted twice for 41 yards in the season opener vs. Indiana before serving as insurance the remainder of the year for both placements and punting. Also converted lone PAT try against Idaho.

2003 — The rigors of Pac-10 play and the hostility of the road may have factored into the first-year punter's development, but as time progressed proved he could rise to any challenge. Averaged 37.0 yards per punt on 72 kicks and went on to place 19 punts inside the 20-yard line, including pinning Michigan inside its own 20 on three occasions. Averaged 40.8 yards per punt against the Wolverines, including a career-long 66 yarder as the Ducks continually held favorable field position. Placed three kicks within the 10-yard line against Nevada and averaged 38.6 yards per kick. Noted for his play against Utah when he completed a pass on a fake punt that garnered an Oregon first down and eventually led to a touchdown. Benefitted from playing immediately and steadily progressed throughout the season. Was named to the Pac-10's first-team all-freshman unit by The Sporting News.

Kicking	XP-XPA	FG-FGA	1-19	20-29	30-39	40-49	50+
2003 (Fr.)	0-0	0-0	0-0	0-0	0-0	0-0	0-0
2004 (So.)	1-1	0-0	0-0	0-0	0-0	0-0	0-0
2005 (Jr.)	26-30	19-24	1-1	6-7	4-7	7-8	1-1
Career	27-31	19-24	1-1	6-7	4-7	7-8	1-1



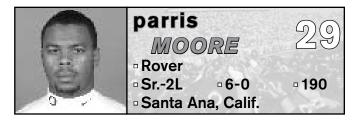
PERSONAL — Born Palauni M. Ma Sun Jr. on Dec. 21, 1985 in Pago Pago, Samoa. Parents: Palauni Sr. and Ilaisa Ma Sun. Family: Two brothers, three sisters. High School: Laie 2003. Junior College (Coach): Fresno City (Tony Caviglia) 2005. Major: Political Science.

JUNIOR COLLEGE — The two-year starter was chosen to *Super-Prep* magazine's JUCO 100 as one of the nation's top-10 ranked junior college linemen. Also picked as *JC Grid-Wire* first-team All-America after providing key to Rams' 8-3 contingent that finished 19th in California Community College Football Conference in rushing (181.0 avg.) and 24th in total offense (373.6 avg.). Named to All-California Region II first team as a sophomore for Valley Conference tri-champions who ranked fifth in the state prior to a season-ending 42-21 loss to eventual state champion.

OREGON — Given that the rate of transition for some junior college athletes is uncertain, the JC transfer exceeded expectations from the start. Grasped the system quickly before exiting his first spring sitting atop the depth chart at left guard, and then adapted to the right side early during the 2005 fall. Made great strides overall in his strength level from a year ago, ranking fourth among team's offensive linemen in his bench press maximum (345 lbs.) His understanding of the offense greatly improved since his 2005 spring debut and he has comprehended the difference in speed at which the game is played at the Division I level. Takes great pride in finishing his blocks and works to get downfield to put a second defender on his back. Coaches look for greater progression with improved technique yet he possesses the right attitude to be

a successful offensive lineman at the major college level. Uses his size to his advantage yet hopes are he can improve his speed and quickness during the off-season. Developed as an immediate asset and holds the potential as an all-conference caliber performer his second time around.

2005 — After quickly coming off the bench in the season opener at Houston, was difficult to get off the field in his subsequent 11 starting assignments. Opened the second week at left guard before shifted to the right side of the line for the remaining nine weeks. Took part in 93 snaps at Arizona State and dipped below 60 plays on only two occasions. Part of the fivesome who were all honored with team's offensive-player-of-the-week accolades. Also recipient for award for most pancake blocks following conclusion of the regular season.



PERSONAL — Born Parris Edward Moore on Aug. 14, 1984 in Tustin, Calif. Parents: Parris Moore and Pacentia Dunning. Family: One sister. High School (Coach): Fountain Valley (Eric Johnson) 2002. Major: Political Science. Redshirt: 2002.

HIGH SCHOOL — The all-league pick lauded as one of the top 100 prep prospects in the Far West region by *SuperPrep* magazine, accumulating 70 unassisted tackles and five tackles for loss his senior year. Also deflected four passes and posted one interception on the defensive side of the ball in addition to rushing for 610 yards and five touchdowns on offense.

OREGON — While it may have taken a little longer than anticipated, has finally began to eliminate some of his mistakes that hampered his progress in the past. Spring injuries to some of those ahead of him on the depth chart allowed him to gain more repetitions, which accelerated his grasp of the defense. Benefitted from an added confidence and discipline during the off-season to keep him in the mix and improve a consistency that was missing in previous seasons. Provides quality depth at the rover position as well as vying to become a factor on special teams. Second among defensive backs in vertical leap (31.5") as well as bench press (320 lbs.) during winter testing. Also third-fastest 40 time in the secondary (4.65). The early portion of fall camp will be vital in determining his precise role in a secondary not lacking for candidates.

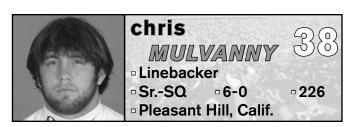
2005 — Recorded one assist on special teams while making appearances in all 12 games, including a season-high 10 snaps vs. Montana.

2004 — Credited with one assisted tackle vs. Idaho while making appearances in all 11 games. Took part in 12 snaps vs. Washington State and Oregon State plus 10 against Indiana.

2003 — Play was limited while he continued to learn the intricacies of the scheme. Eventually made his way onto the field in the Sun Bowl against Minnesota, finishing with one tackle.

2002 — Was recognized for his special team scout preparation leading up the Idaho and UCLA games and was the defensive scout team player of the week prior to USC game.



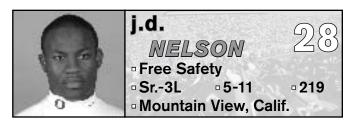


PERSONAL — Born Christopher G. Mulvanny on Jan. 1, 1985 in Walnut Creek, Calif. Parent: Leslie Mulvanny. One brother, one sister. High School (Coach): De La Salle (Bob Ladouceur) 2003. Junior College (Coach): Diablo Valley (Ralph Depew) 2005. Major: Psychology.

JUNIOR COLLEGE — The two-year standout was accorded firstteam all-Golden Gate Conference acclaim as a JC freshman before earning all-California Region II first-team honors a year ago. Rated among the top 120 junior college prospects in the country by *College Football News* in 2004, accumulated 28 quarterback sacks as a linebacker and defensive end the last two seasons for the Vikings.

OREGON — Displayed impressive toughness as well as a strong work ethic while continuing to make the transition to the Division I level. Improved his understanding of the defense during his second spring, which has put himself in position to make the play, yet in need of completing the final step and making the tackle. Now that he has acquired a taste of the next level, it is hoped his progression can result into more playing time. Improved all facets of strength testing during '06 off-season, sharing linebackers' second-best power clean mark (308 lbs.) and possessing third-best squat pinnacle (440 lbs.). Posted two tackles in last spring's final scrimmage, including one for loss of one yard. It's imperative that he jumps out to a fast start in the fall if he's to become a factor in early-season rotation.

2005 — Experience limited to season's first two games, stepping onto the field for 10 plays in the season opener at Houston and recording his lone tackle vs. Montana.



PERSONAL — Born Jordan Darrin Nelson on Aug. 5, 1984 in Burnsville, Minn. Parents: Darrin and H. Camilla Nelson. Family: One brother. High School (Coach): Mountain View (Dan Navarro) 2002. Major: Political Science. Redshirt: 2002.

HIGH SCHOOL — Team's offensive MVP rushed for better than 1,200 yards and 15 touchdowns in addition to accumulating over 300 yards in receptions his senior year. Also nabbed two interceptions from his defensive outpost. Received El Camino back of the year accolades in addition to being named to the Midwest Peninsula all-star team.

OREGON — The heart and soul of Oregon's defense has steaily improved with little fanfare, yet few players play the game with more heart or desire than this all-conference free safety who stands unsurpassed in the Pac-10. The two-year starter and Bronko Nagurski Trophy nominee looms as team's most experienced defender with 23 consecutive starts and has posted more career tackles than any of his teammates. Thrives on extreme intelligence, anticipation and a great feel for the game, which makes him a perfect fit for his position. Possesses outstanding quickness and is a sure tackler who plays with an attitude, which leaves a mark on would-be ball carriers. Missed all of spring drills heading into his final collegiate campaign while recovering from off-season knee surgery, but his passion for the game and work ethic will force him to make up for lost time. Tested with the squad's second-best vertical jump (34.5") during the '05 winter workouts, when he also paced the secondary with a 455-lb. squat.

2005 - The talented standout assumed the responsibility of directing the defense in such a manner that often went unnoticed by the casual observer. Yet those who know the game were impressed by his consistency as well as his attention to details. He didn't rely on a flamboyant personality to draw attention to himself, but instead brought with him a blue-collar work ethic that seldomed was surpassed. The 12-game starter earned second-team all-conference acclaim as Oregon's fourth-leading tackler twice finished in double figures in tackles. Led the Ducks with a career-high 13 stops vs. USC and 11 against Fresno State in consecutive weeks, in addition to forcing a fumble at Washington State and intercepting one pass in the Holiday Bowl against Oklahoma. Attracted team's defensive player-of-the-week honors for his play against the Bulldogs. Also tied for second on the team with five passes broken up. Already a bonafide standout on defense, added three of his tackles on special teams. Took part in a season-high 90 plays at Washington State as he logged 80 snaps or more in nine of 12 appearances.

2004 — Oregon's second-leading tackler and top returnee opened all 11 games, posting a career-best 10 tackles vs. Indiana and UCLA. Returned his first intercepton as a collegian 49 yards at Oregon State, and added a forced fumble to his eight tackles at Oklahoma. Consistency speaks for itself as he only led the team in tackles on two occasions yet seldomed encountered a bad game. Was applauded for his effort in a one-point loss at California, where he was named Oregon's defensive player of the week.

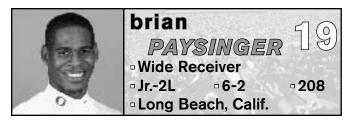
2003 — Like many players before him, took the opportunity to showcase his skills on special teams and became one of the Ducks' most consistent and valuable players on the unit. Had six of his 15 total tackles on special teams, including four at Arizona. Noted for his play on kickoff return coverage on four separate occasions, including earning the special teams game ball for his performance vs. the Wildcats. Also mentioned for his effort vs. Stanford when he tackled the Cardinal returner inside the 20-yard line. Accumulated a single-game high six tackles at Arizona State.

2002 — Earned defensive scout team honors for his preparations leading up to the Arizona State game, and was also recognized for his special teams play prior to the USC game during his redshirt year.

Defense	UT	AT	ΤТ	LOSS	QBX	FR	CF	INT	BU
2003 (Fr.)	9	6	15	0-0	0	0	1	0-0	1
2004 (So.)	39	27	66	4-12	1-4	0	1	1-49	4
2005 (Jr.)	36	28	64	00	0-0	0	0	1-0	5
Career	84	61	145	4-12	1-4	0	2	2-49	10

PLAYER PROFILES





PERSONAL — Born Brian C. Paysinger on Oct. 13, 1985 in Long Beach, Calif. Parents: Earl and Miguel Paysinger. Family: One brother. High School (Coach): Wilson (L. Mohr) 2003. Major: Pre-Education. Redshirt: 2003.

HIGH SCHOOL — The first-team Dream Team (*Long Beach Press-Telegram*) receiver and all-Moore League pick provides a physical presence despite his untapped potential. Made the most of his opportunities in a run-oriented offense, catching 58 passes for 1,004 yards and 10 touchdowns as he was a Mr. Football State Player-of-the-Year nominee by *Cal-Hi Sports*.


OREGON — Has accomplished tremendous strides since 2005 spring, now needs to put everything together in game situations once he gets that chance. Needs to utilize speed as squad's fastest returning receiver, with 4.52 electronic 40 clocking team's second-fastest from 2006 off-season while 2005 4.34 hand time ranks fourth among school's all-time receivers. Also topped his position's counterparts last winter with a 33.5-inch vertical leap as well as 455-lb. squat, and tested second among receivers with 319-lb. power-clean lift. Exhibits confidence in his game yet status will leap forward once he masters art of short-term memory -- not allowing the results of the previous play to interfere with the outcome of the next one. Another summer of hard work will key his refinement in all areas, specifically the running of crisper pass routes. Found himself in strong contention for a starting berth at the conclusion of spring drills.

2005 — Stepped onto the field for the final nine games after recovery from a knee injury, catching two passes against both Stanford and Arizona State. Hauled in his longest reception of his career (22 yards) vs. Washington in addition to an 18-yard catch vs. Oklahoma in the Holiday Bowl. Added two carries for 13 yards, including his first touchdown as a collegian on a 5-yard run against Washington. Took part in 32 snaps vs. the Cardinal and 29 against Oregon State in his most extensive playing time to date.

2004 — Accumulated all of season's receiving statistics in 13 snaps against Idaho. Also got onto the field for 12 plays in the season finale at Oregon State while making brief appearances in Ducks' last six contests.

2003 — Was noted as the team's offensive scout of the week for preparations leading up to the Stanford game during his redshirt season.

Receiving	G	REC	YDS	AVG	RPG	TD	Long
2004 (Fr.)	8	2	27	13.5	.25	0	16 vs. UI
2005 (So.)	10	6	70	11.7	.60	0	22 vs UW
Career	18	8	97	12.1	.44		



PERSONAL — Born Blair Fields Phillips on March 5, 1984 in Oakland, Calif. Parents: Larry and Natalie Phillips. Family: Two brothers. High School (Coach): Bolton (Brownie Parmley) 2002. Junior College (Coach): Mississippi Gulf Coast (Steve Campbell) 2005. Major: Political Science.

JUNIOR COLLEGE/HIGH SCHOOL — Recorded 109 tackles his sophomore season for a program that posted its first winning ledger (5-4) in five seasons, just missing its first state playoffs berth in 18 years. Also credited with nine passes broken up, six quarterback sacks and one interception for the Bulldogs. The all-state, all-South and pre-season All-America selection served as team captain in 2004 before finishing the year as the school's defensive MVP. The three-time prep all-district pick was afforded all-state as well as district MVP acclaim as a high school senior.

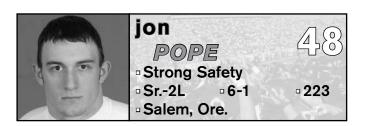
OREGON — By last season's end, had progressed as one of the defense's stalwarts. Yet off-season knee surgery cut into winter conditioning and slowed his improvement during spring drills. Naturally gifted ability elicits excitement from his coaches as feeling persists that he possesses all-league potential when he is able to rely on his instincts and just play the game. Combines outstanding size and speed that allows him to get to the football in a hurry, now only needs to improve his mental understanding of the defense to become a complete defensive standout. Thrives in a physical setting, testing as the program's fifth-strongest linebacker ever with a 405-lb. bench press. Counted on to work hard during the summer to hasten his decision-making skills and get off to a fast start in the fall. Contributed five tackles and one quarterback sack in the Spring Game.

2005 — Played in no more than 15 plays in two of the first three games before being thrust into the starting lineup at the will linebacker for week five at Stanford. The result was his emergence as Oregon's seventh-leading tackler after accumulating only three stops through the team's first four games. Concluded the year with 10 tackles in the regular-season finale vs. Oregon State and nine two weeks earlier vs. California, before finishing with six stops vs. Oklahoma in the post-season. Tallied all nine of his tackles for losses in his final five appearances, including three tackles behind the line of scrimmage against the Beavers. Returned his one-handed-interception nine yards at Arizona State and picked off his second aerial against California.

Defense	UT	AT	TT	LOSS QBX	FR	CF	INT	BU
2005 (Jr.)	29	16	45	9.0-27 3.0-20	0	0	2-9	2

PLAYER PROFILES





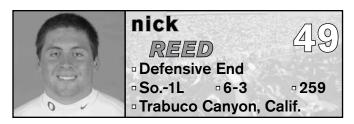
PERSONAL — Born Jonathan Ambrose Pope on June 1, 1983 in Bend, Ore. Parents: Jim and Julie Pope. Family: Three brothers. High School (Coach): Illinois Valley (Bob Thornhill) 2002. Major: Pre-Business Administration.

HIGH SCHOOL — The four-sport athlete earned three letters in both football and baseball among his nine monograms. Playing both offense and defense on the gridiron, the 2002 state wrestling champion (215 pounds) contributed to team title before finish eighth in national competition.

OREGON — Originally walking on in time for 2004 spring drills, has displayed determination prompting coaches to try finding ways to get him on the field more often. First emerged during '04 fall as a stalwart on special teams due to speed and savy before level of play improved the following spring to force a look at the line of scrimmage. Possesses all the physical tools to play at the Division I level. Biggest asset is his strength, combining to lift more weight in three phases last winter than any current player in the program (1,344 lbs.). Eclipsed school record among players at his position in power clean (374 lbs.) while testing second in the squat in '04 (560 lbs.) and third all time in bench press (420 lbs.). Also demonstrates team's second-best vertical jump (35 inches). Must continue to improve his grasp of the defense over the summer as well as regain his intensity from two years ago in order to be a bigger actor from the line of scrimmage, yet has proven to be a valuable special teams asset. Added five tackles in the final spring scrimmage.

2005 — Returned to the team in midseason to record lone tackle vs. California in six appearances.

2004 — Worked his way into 10 games as a regular on multiple special teams, accumulating two of his four tackles vs. UCLA.



PERSONAL — Born Nicholas Matthew Reed on Sept. 1, 1987 in Oakland, Calif. Parents: Pat McLoughlin and Kathy Reed. Family: Two sisters. High School (Coach): Trabuco Canyon (Bob Johnson) 2005. Major: Undeclared.

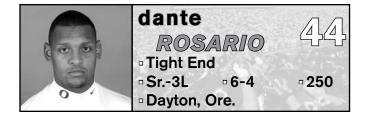
HIGH SCHOOL — Proved to be one of the major cogs behind the success of a team that not only claimed the state's CIF Southern Section Divison II championship but finished 2004 ranked third in the country by USA Today. Credited with 65 tackles, 10 quarterback sacks (third in the league) and two fumble recoveries as a senior to earn all-Orange County Region by the L.A. Times and defensive player-of-the-year accolades by the Orange County Register. Enjoyed seven tackles, three OB takedowns and one fumble recovery in a 14-7 win over Mater Dei. Also honored as first-team all-CIF Southern Section, CIF Southern Section Division II co-defensive player of the year, South Coast League defensive MVP

and received votes on the *Long Beach Press-Telegram* Best in the West balloting. Spearheaded Diablos' defense which posted an unblemished 14-0 record and Division II title.

OREGON — Came into fall camp ready to play as a true freshman and took advantage of the situation to provide depth at defensive end. Compensated for a lack of size with technique and drive to hold his own at the line of scrimmage. Predominance of playing time resulted from nickel and dime packages as he utilized quickness and athleticism coming off the edge. Hope exists that he can develop into an every down player as a sophomore. Characterized as an overachiever that will out work his teammates and opponents to get himself on the field and make plays. Maintains the ability to run well and change directions. Also can flourish on special teams. Needs to improve his strength in order to expand his role but made great strides as a true freshman.

2005 — Experienced playing time in all 12 games, led by 25 snaps at Arizona. Finished the year with all five of his tackles unassisted, including two stops vs. Montana as well as solo tackles in each of his last two games of the regular season. In addition, posted a quarterback sack at Stanford as well as tackles for loss vs. Montana and Oregon State. Also blocked a punt at Arizona that led to an Oregon score.

Defense	UT	AT	тт	LOSS	QBX	FR	CF	INT	BU
2005 (Fr.)	5	0	5	3.0-13	1.0-8	0	0	0-0	0



PERSONAL — Born Dante Santiago Rosario on Oct. 25, 1984 in Beaverton, Ore. Parent: Pedro Rosario. Family: Two brothers, two sisters. High School (Coach): Dayton (Dewey Sullivan) 2003. Major: Political Science.

HIGH SCHOOL - The 2002 Oregon 2A state defensive player of the year earned first-team all-state honors on both offense and defense in 2002 while leading the Pirates to the state title. Ranked as the No. 6 linebacker on the West Coast by SuperPrep after posting 144 tackles (75 unassisted) and three quarterback sacks as a free safety/middle linebacker to go along with 1,238 yards rushing in 2002. The West Valley League standout also scored 27 offensive touchdowns in addition to returning three of five interceptions into the end zone and two punts for TDs. Paced his team to a 56-6 victory over Jefferson early his senior year, turning two of his three carries at running back into touchdowns in addition to returning a punt 52 yards for another score and dominating play on defense. The natural athlete ran for over 1,000 yards as a sophomore in only his second season of organized football while the four-year letterman also excelled in basketball for the school's two-time defending state champions.

OREGON — Only a tremendous athlete could have made the transition from fullback to the line of scrimmage as effortlessly as the standout who has been instrumental in program's offensive success since playing in all 13 games as a true freshman. And only last year's return of team's all-conference tight end prevented Rosario from making a bigger splash in 2005 at his new position. Now that he won't have to split time with an incumbent, great things are expected from a talent described by a 38-year coaching veteran as the finest athlete he has ever coached. Originally recruited as a linebacker, he brings great leadership and toughness to the pro-



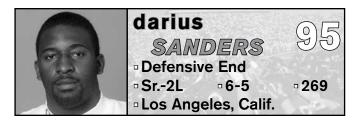
gram, with his athleticism epitomized by his 12 career touchdowns and 14 special teams tackles. Has always been an accomplished receiver, possessing great hands and developing a knack for finding the open seam in the secondary, but improved significantly as a blocker at the point of attack as last year wore on. Also blessed with quick feet and solid change of direction bursts. Despite his value from either the line of scrimmage or at H-back, again will be counted on to be a mainstay on the majority of special teams.

2005 — His adaptation to a new position and role weren't difficult due to his natural abilities and attitude. His versatility was demonstrated by his 13-yard reception at Washington State while equalling the team's most special teams tackles (2) in the same game. Played in all 12 games, including 74 snaps at Arizona State, while catching passes in 10 of them. Snagged a season-best three catches vs. Montana while hauling in scoring receptions at Houston and Stanford. Eleven of his 15 receptions resulted in either first downs or touchdowns. Finished third on the team in special teams tackles (11), including three in the regular-season finale vs. Oregon State. Also recovered a fumble vs. USC.

2004 — Made the most of the limited opportunities he touched the football, scoring a team-high eight touchdowns in 35 chances. Rushed for 29 yards and one score on 10 tries, yet proved to be a more dangerous threat as a receiver out of the backfield. Caught a career-high seven passes for 64 yards and one TD at Oklahoma while making five receptions for 60 yards and two touchdowns against Indiana. Posted unassisted tackles at Washington State, Arizona and California. Chosen team's offensive player of the week for play in opener against Indiana.

2003 — The fact that his athletic background was grounded on a smaller school level only made the extent of his immediate contribution that much more gratifying. Carried the ball 17 times — the most by an Oregon fullback in seven seasons — and picked up his first career touchdown vs. Stanford. Rushed six times for 29 yards vs. California and picked up his second career touchdown when he caught a 15-yard pass and powered his way into the end zone vs. Oregon State. Ended the season on a high note vs. Minnesota in the Sun Bowl with three catches for 36 yards and a score. Was awarded team's Len Casanova Award as its top newcomer.

Receiving	G	REC	YDS	AVG	RPG	TD	LONG
2003 (Fr.)	13	12	131	10.9	.92	2	21 vs. UU
2004 (So.)	11	25	278	11.1	2.27	6	38 vs. CAL
2005 (Jr.)	12	15	168	11.2	1.25	2	18 vs. STAN
Career	36	52	577	11.1	1.24	10	



PERSONAL — Born Darius Robert Sanders on Sept. 25, 1983 in Los Angeles. Parents: Robert and Shavonne Sanders. Family: One brother, one sister. High School (Coach): Compton Centennial (Jeff Jenkins) 2002. Major: Political Science. Redshirt: 2002.

HIGH SCHOOL — Accomplished tremendous strides in his only year of exposure to the game, receiving first-team all-San Gabriel Valley League honors on the football field after accumulating his previous athletic exploits on the basketball court. Recorded 25 catches for 412 yards and six touchdowns as a tight end and wide receiver, and totaled 63 tackles (25 unassisted) in 10 games from his defensive end outpost. Included among his stats were 15 tack-

les for losses and 10.5 quarterback sacks, in addition to recovering three fumbles and prying six other fumbles loose.

OREGON - It's difficult to pinpoint what may motivate one individual compared to another but when the light goes on, it can become gratifying. Such was the case with one of the team's most athletic defensive linemen. Coaches have been waiting for Sanders' potential to become more immediate and felt that may have reached fruitition the previous spring. Strong 2005 season proved that to be the case. Renewed work ethic and focus helped fuel his on-field success as well off the field, with the partial qualifier getting his academics in order to regain final year of eligibility. Started last year slowing but once he gained momentum, improved consistency and production followed. As he mastered a grasp of the defense, his reactions became second nature and he was able to utilize his natural talent. Runs well and is a tough competitor who has displayed signs of leading by example. Began his collegiate career at tight end before being converted to the defensive line during the spring of 2003. Improved motivation resulted in a 60-lb. squat improvement (455 lbs.) as well as an 80-lb. leap in his bench press max (375 lbs.) from the previous year during winter testing. Also clocked as the team's fastest lineman with a 4.94 electronic 40 time.

2005 — Improved his intensity level to the point that the former reserve broke into the starting lineup in his last four games and seven outings overall. Stepped onto the field on 11 occasions and participated in more than 70 snaps four times, including 83 plays at Washington State. Posted almost three times as many tackles a year ago than his previous two years combined, led by his four stops against Montana and California. Tied for third on the team in tackles for loss, including all three of his tackles against the Grizzilies. Also picked off a pass at Washington State to help fuel his team's third-quarter touchdown and earn him Oregon's defensive player-of-the-week honors.

2004 — Played sparingly as a reserve, recording lone tackle vs. Arizona. Logged 24 plays at Oklahoma

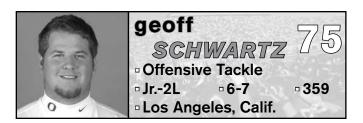
2003 — Quickly learned a new position and was able to step onto the field in four games. Was able to bide his time behind a talented veteran line and has better prepared himself for a future role. Finished the year recording five tackles, including one tackle for a six-yard loss vs. Washington State among his collegiate-best three stops against the Cougars.

2002 — Did not play in any games as a freshman as he continued to make adjustment to the next level. He concluded spring drills with one tackle in Spring Game.

Defense	UT	AT	TT	LOSS	QBX	FR	CF	INT	BU
2003 (Fr.)	4	1	5	1-6	0.0-0	0	0	0-0	0
2004 (So.)	1	0	1	0-0	0.0-0	0	0	0-0	0
2005 (Jr.)	10	7	17	9-44	2.5-21	0	0	1-3	1
Career	15	8	23	10-50	2.5-21	0	0	1-3	1

PLAYER PROFILES





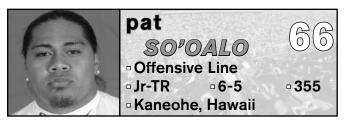
PERSONAL — Born Geoffrey Isaiah Schwartz on July 11, 1986 in Los Angeles. Parents: Lee Schwartz and Olivia Goodkin. Family: One brother. High School (Coach): Palisades Charter (Jason Blatt) 2004. Major: Undeclared.

HIGH SCHOOL — Rated among the top 75 prep prospects in the state (*SuperPrep*) as well as California's fifth-best offensive line recruit by Tom Lemming, earning first-team all-city and firstteam all-Westside honors by the *L.A. Times.* Advanced to 36th on *Rivals.com* list of the nation's premier offensive tackle prospects after not taking up the sport until the ninth grade, and included among the *Tacoma News Tribune's* Western One-hundred selections. Possessed outstanding versatility as both a run blocker and protecting the passer, recording 65 pancake blocks for an offense that averaged 250 yards per game on the ground in addition to not allowing a quarterback sack his junior or senior season. Defensively, credited with 10 tackles for loss and two quarterback sacks among his 55 stops, in addition to deflecting three passes and recovering one fumble.

OREGON — Sometimes players need to be nudged before they realize how good they can be. Evolved into a pleasant surprise in 2005, now big things are expected of him. Few individuals his size possess the athleticism or move as well as he does. Possesses all the physical tools in addition to high degree of intelligence. Has worked very hard in the weight room, as evidenced by tying for second among team's offensive linemen for maximum back squat (505 lbs.). If he chooses to step out of his comfort zone and push himself to a higher limit, there could be few defenders who could handle him. Coaches would like to see more explosiveness from him this season and he's cognizant of his need to maintain a proper diet, yet potential exists for him to become a dominant factor in the Pac-10 this year.

2005 — His brief indoctrination at the Division I level the previous year paved the way for him to step up his play a couple of notches as he became one of Oregon's more consistent stalwarts in the trenches. Started all 12 games at right tackle and became a key to the success of school's revamped offense. Took part in 80 snaps or more on six occasions, including 100 plays at Arizona State. Allowed only three quarterback sacks all year as offense allowed third-fewest sacks in the league (20) compared to a year ago (41). Individually recognized for his performance against Oregon State as he was singled out as team's co-offensive player of the week, while the starting offensive line received the team's weekly offensive plaudits for their play against Arizona State. Also on the receiving end of a two-point conversion pass in the end zone vs. Montana.

2004 — Made appearances in four games as a true freshman, registering 20 snaps in his collegiate debut at Washington State before returning the following week for 27 plays against Arizona. Played extremely well at Washington State and vs. Arizona before concluding first year with 12 fourth-quarter downs at Oregon State.



PERSONAL — Born Patamo Elvis So'oalo on June 21, 1985 in Waimanalo, Hawaii. Parents: Puipui and Ramona Tu'uga. Family: One brother, one sister. High School (Coach): Kailua (Darren Johnson) 2003. Junior College (Coach): Fresno City (Tony Caviglia) 2005. Major: Undeclared.

JUNIOR COLLEGE/HIGH SCHOOL — Originally signing a letterof-intent at Oregon out of high school during the winter of 2003, the twoyear junior college starter played a major role on the Rams' 8-3 contingent which finished 19th in the California Community College Football Conference in rushing (181.0 avg.) and 24th in total offense (373.6 avg.) in 2004. Did not miss a game for the Valley Conference tri-champions who ranked fifth in the state prior to a season-ending loss to eventual state champion City College of San Francisco. Helped clear the way for school's 1,400yard rusher in 2004 after Fresno City posted a 9-2 slate in 2003. As a prep standout, one of the Island's best offensive linemen was afforded first-team all-state and O'ahu Interscholastic Association East Red Conference allleague accolades in 2002 after being rated among the top 30 tight ends in the country prior to his final season. Ranked as the fifth-best college prospect in Hawaii by the Honolulu Star Bulletin after assisting Surfriders to the conference title.

OREGON — Enrolled at Oregon at the start of the winter term and benefitted from participating in spring drills. Coaches extremely excited about his untapped potential while realizing the intricacies of offensive line play can often take some players longer to adapt to. Had yet to fully grasp the offense at the conclusion of spring practice and still making the transition to the next level. Off-season conditioning workouts also could key how soon he is able to step into the rotation, yet his upside could make the wait well worth it once he matures. Expected to provide depth at offensive guard until he is ready to challenge for something greater.



PERSONAL — Born Michael Terrell Speed on May 5, 1986 in Rolling Fork, Miss. Parents: Thomas Portis and Cindy Speed. Family: One brother, one sister. High School (Coach): University (E.C. Robinson) 2004. Major: Pre-Business Administration. Redshirt: 2004.

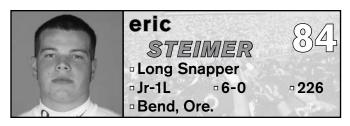
HIGH SCHOOL — Led the Wildcats with 10 quarterback sacks and was third on the team in tackles, acquiring first-team all-city accolades while assisting the school to the L.A. City Championship his senior season. Team advanced to the second round of the playoffs before culminating the year with a 22-7 setback to Locke High School, finishing with a 7-4-1 ledger. Paved the way for the league's second and third-leading rusher as an offensive tackle as well as a 1,000-yard passer for a unit which ended last year second in the league in scoring (20.3 avg.) while averaging 198.4 yards of total offense. The 2002 first-team all-Western League stalwart also doubled as a track & field combatant, specializing in the 400 meters and shot put.



OREGON — Another example of possessing all the tools necessary to be successful but unable to put it all together until last spring. Was experiencing a very productive spring before a thumb injury prematurely concluded his off-season drills. Demonstrated flashes of being able to take the next step forward based on his physical gifts and tremendous football savvy. Utilizes his ability to run as well as change directions to make great strides since the conclusion of the 2005 season. Could improve his strength but natural ability makes him an asset on special teams at the very least.

2005 — Made appearances in seven games, including nine plays at Arizona State. Awarded scout team player-of-the-week accolades four times in three separate weeks, including both defensive and special teams honors in the same week prior to the Montana game.

2004 — Honored as scout team's defensive player of the week for preparations leading up to the Arizona State game.



PERSONAL — Born Eric Reid Steimer on May 6, 1985 in Portland, Ore. Parents: Todd and Cindy Steimer. Family: One brother. High School (Coach): Bend (Craig Walker) 2003. Major: Business Administration. Redshirt: 2003.

HIGH SCHOOL — The two-year letterman in football (tight end) and baseball (OF) at Bend High School was a two-time all-league choice during his career and a four-year scholar athlete. Led the team in receptions as a junior, but had his best career performance against Hood River his senior season (4 catches, 79 yards, 1 TD). Despite only playing two plays on the defensive side of the ball, had one interception and a sack. Scholastic All-Conference player all four years of high school in both baseball and football.

OREGON — The walk-on specialist headed off the challenges of scholarship athletes all last year to retain the majority of the team's short and long-snap responsibilities, replacing a four-year starter at that craft.

2005 — Handled the long snap and placement duties in all 12 games, including 16 plays vs. California and 14 in the Holiday Bowl against Oklahoma. Also recorded one assisted tackle against both the Golden Bears and Sooners, and shared the Ducks' special teams player-of-the-week honors at Washington State.



PERSONAL — Born Jonathan Creon Stewart on March 21, 1987 in Fort Lewis, Wash. Parent: Lora Faison. Family: One brother. High School (Coach): Timberline (Kevin Young) 2005. Major: Undeclared.

HIGH SCHOOL - Few prospects in the Northwest have attracted the attention to the magnitude of Washington's all-time rushing leader but fewer have ever packaged the speed and power together that led ESPN. com to consider him the No. 2 prep recruit in the country. The Seattle Times went so far as to rank him as the state's fifth-greatest running back of all time. (Ironically, former Oregon great Bobby Moore -- i.e. Ahmad Rashad -- was ranked No. 4.) Accumulated 7,755 yards rushing and 95 touchdowns in a career that witnessed him eclipse the 1,000-yard barrier in each of his four high school seasons. Rushed for 2,301 yards and 32 scores his final year -- averaging 11.3 yards per carry -- in addition to returning one of three punts 91 yards into the end zone. Was placed atop the nation's list of running back recruits on Parade magazine's All-America team, Student Sports Hot 100 list as well as PrepStar's Top 100 Dream Team, and was one of five finalists for the Walter Payton Trophy (nation's top prep player). The Washington Class 3A offensive co-player of the year (WashingtonPrep.com) and state Gatorade Player-of-the-Year recipient also was named to the 2004 All-USA high school football team by USA Today, the Long Beach Press-Telegram's Best in the West first team, the 2005 Northwest Nuggets by The Tacoma News Tribune and as an EA Sports All-American. Playing in the 2005 U.S. Army All-American Bowl, was named The News Tribune's 2004-05 High School Male Athlete of the Year. Accumulated single-game bests of 422 yards rushing (vs. Centralia) and nine touchdowns. Rushed for 2,609 yards and 36 TDs as a junior to garner first-team all-state accolades by the Seattle Times and Tacoma News Tribune, as well as state 3A player-of-the-year praise by the former news organization. Gained 1,575 yards on the ground in 2002 before breaking his left ankle, but did not miss a game since. Placed second in the 2005 state track 100-meter championships (11.17) in addition to anchoring school's 4x100-meter relay to a state title.

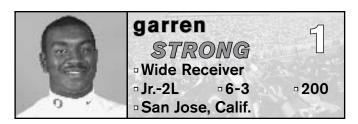
OREGON - Big things were expected from one of program's highest profile recruits in recent years and he didn't disappoint, leading the country in kickoff returns as a true freshman (33.7 avg.). Seldom has the program benefitted from a talent at such an early age as he combines the best of size, speed and tremendous strength. Not only did he surpass school record for top power clean by a running back, his 385 lbs. during winter testing was bettered only by pair of program's former defensive linemen now in the NFL (Haloti Ngata, Igor Olshansky). Also bested career positional bench press record (410 lbs.) while 38.5 vertical leap stands second all time. His 4.34 40 hand time ranks as school's fourth-fastest all-time among running backs. Has displayed exceptional intelligence to complement his natural talent, possessing knack to avoid tacklers in the open field, game-breaking speed as well as the power that makes him hard to bring down from the first hit, sometimes to a fault. Maintains the uncanny balance to fall forward when finally brought down. Also benefits from dependable hands as a receiver and utilizes great strength to develop into a very good pass blocker. Yet perhaps his greatest asset is a drive to settle for nothing but the very best. Led all rushers with 74 yards and one touchdown in the 2006 Spring Game.

2005 — Wasted little time in displaying his talents as Oregon's third-leading rusher, accumulating a season-high 47 yards in his collegiate debut as a reserve behind team's three-year starter. Included was a 33-yard effort in which he carried would-be tacklers the final 25 yards. Returned the following week to return the opening kickoff 83 yards for a score against Montana before suffering an ankle injury that would force him to the sidelines for the next two weeks and delay a return to form for several more. Added his second kickoff return for a touchdown vs. Oregon State (97 yards) -- equalling the fourth-longest in school history -- to become the program's first ever to return more than one kickoff to the end zone in one season. The squad's third-leading scorer (54 points) added seven receptions for 45 yards and one TD to complete his inaugural collegiate campaign with an 8.8-yard allpurpose average and nine touchdowns despite touching the football only 72 times. Encountered his top afternoon with a single-game best 189 all-purpose yards vs. Oregon State, including 152 yards on three kickoff returns, to be honored as the Pac-10's Special Teams Player of the Week. Also afforded a spot on the league's all-freshman team by The Sporting News.

Rushing 2005 (Fr.) 1					Long 33 at UH
Kick Return 2005 (Fr.)	NO 12	-		ong 7 vs. O	SU

PLAYER PROFILES





PERSONAL — Born Garren William Strong on Dec. 4, 1984 in Racine, Wis. Parents: Terence Strong and Terri Wray. Family: One brother, one sister. High School (Coach): Homestead (Charlie Bostic) 2003. Major: Business Administration. Redshirt: 2003.

HIGH SCHOOL — Possesses a combination of speed and size that makes him enticing at the next level as one of California's top 16 prep receivers. Responded with 33 catches for 558 yards and eight scoring receptions over the course of his last 13 games in which Homestead posted a 10-3 record. Also contributed a pair of scores on two punt returns his senior year.

OREGON — While health-related distractions have thwarted his progress in the past, he demonstrated vast improvement in his consistency last spring just by being able to play each day. Brings a very strong mental grasp of the offense and has displayed good leadership skills along with his physical talents. Would enhance his position by adding the flexibility of being able to play multiple receiver slots within program's offensive scheme. Ranked third in vertical jump (30 inches) during off-season conditioning testing and could benefit from increased strength. Led all wide receivers with five catches for 73 yards in the annual Spring Game, including a 31-yard scoring grab in the 2006 exhibition. If he is able to play through some the physical ailments that have plagued him in the past, could find himself in contention for a starting berth.

2005 — Team's fifth-leading wide receiver (in terms of receptions) snagged passes in seven of his 10 regular-season appearances yet was held without a catch in his final three opportunities. Totals included a collegiate-best four catches for 23 yards in his lone starting assignment at Arizona. Stepped onto the field for 31 snaps at Stanford after taking part in 28 plays against USC. Got off to a good start, accumulating seven of his receptions for 68 yards in his first four games before struggling to find his rhythm the latter portion of the year. Broke into the scoring column on the receiving end of a successful two-point conversion pass at Houston. Also rushed for 3 yards on his lone carry of the year vs. Oklahoma and was unsuccessful on pass attempts against the Sooners and Fresno State.

2004 — Worked his way onto the field for all 11 games, finishing the year fourth in receptions among the team's wide receivers. Snagged three catches for 35 yards against UCLA in addition to grabbing a trio of passes for 26 yards in his collegiate debut vs. Indiana. Also carried the football once for five yards against Idaho and attempted one unsuccessful pass vs. Washington.

2003 — Earned team's offensive scout team player of the week on two occasions (Arizona State, Washington State) during his redshirt season.

Receiving	G	REC	YDS	AVG	RPG	TD	Long
2004 (Fr.)	11	12	109	9.1	1.1	0	17 vs. UCLA
2005 (So.)	11	13	105	8.1	1.2	0	19 at HOU
Career	22	25	214	8.6	1.1	0	



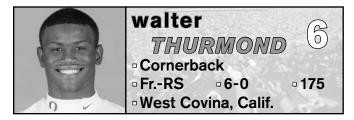
PERSONAL — Born Boyd Jon Cooper Teague Jr., on May 16, 1986 in Portland, Ore. Parents: Jon and Colleen Teague. Family: Two brothers. High School (Coach): David Douglas (Dan Wood) 2004. Major: Undeclared. Redshirt: 2004.

HIGH SCHOOL — The two-time first-team Mt. Hood Conference on both offense and defense was named the league's defensive player of the year his senior season. Also accorded second-team all-state honors (*The Oregonian*) on defense and third-team all-star status on offense for teams that claimed the conference championship in 2001 and '03. The school's salutatorian and conference's football scholar/athlete lineman award recipient also finished second in the conference's wrestling championships (heavyweight) to help pace team to the 2004 league crown.

OREGON — The walk-on first turned heads during 2005 spring drills to the point coaches considered him for more than token playing time. Possesses a good understanding of the offensive scheme and utilizes good technique while continuing to work hard in the weight room. Maintains a sense of balance as a pass blocker and improved the physical nature of his game. Improved his power clean best by 22 lbs. since a year ago to rank third among team's offensive line (330 lbs.). Also only three linemen improved their 20-yard shuttle clocking more than his .17 of a second.

2005 — Worked his way into the lineup on four occasions, including 12 snaps at Stanford. and 10 vs. Montana.

2004 — Recognized for aiding preparations as scout team's offensive player of the week leading up to the Arizona State game.



PERSONAL — Born Walter Riley Thurmond III on Aug. 12, 1987 in Hollywood, Calif. Parents: Walter Thurmond Jr. and Kassie Carney. Family: One brother. High School (Coach): West Covina (Mike Maggione) 2005. Major: Pre-Business Administration. Redshirt: 2005.

HIGH SCHOOL — Considered one of the state's fastest players, helped lead Bulldogs to CIF Southern Section Division VII championship and a 11-2-1 record with the deciding 19-8 victory over South Hills. Recorded 29 receptions for 730 yards and seven touchdowns his senior season in addition to rushing for over 400 yards and two more scores. Added 85 tackles and five interceptions to earn all-San Gabriel Valley Region honors on offense and region back-of-the-year acclaim by the *L.A. Times*. Also recieved all-CIF Southern Section second team plaudits as a wide receiver in 2004 after attracting first-team all-San Antonio League, all-CIF and all-Valley attention following his 2003 campaign. Junior year highlighted by 40 catches for 757 yards and eight touchdowns, as well as 69 tackles (48 unassisted) and four interceptions.



OREGON — Demonstrated ability to compete for a starting cornerback slot early during spring drills before a foot injury slowed his progress the latter half of off-season workouts. Heads into the fall as one of the keys to making the pieces fit in the secondary in the search for replacing two departed starters. Coaches hopeful he can make the impact as a redshirt freshman at a level comparable to Patrick Chung as a redshirt freshman rover a year ago. Possesses the courage and mentality necessary to be successful on the perimeter and tracks the deep ball well. Still in need of developing more strength to complement outstanding change of direction and secondary's second-fastest 40 time (4.59). Athletic ability epitomized by him doubling as a member of Ducks' track team in 2006, posting a season-best 14.29 in the 110 hurdles.

2005 — Singled out for outstanding scout team play on six occasions during redshirt year, including weekly accolades on both defense and special teams leading up to games against Montana and Stanford.



PERSONAL — Born Mataifale Aigafaimeaso'o Toeaina on Oct. 9, 1982 in San Francisco. Parents: Rev. Albert and Ramona Toeaina. Family: One brother, two sisters. High School (Coach): Samoana (Moamoa Vaeao) 2002. Major: Political Science. Redshirt: 2002.

HIGH SCHOOL — The two-year starter not only garnered American Samoa High School Athletic Association MVP honors as an outside linebacker his final year but was bestowed with the league's scholar-athlete award as well. School compiled a 9-3 ledger while dropping the season finale in the league championships. Finished his career with 105 total tackles (65 solo), 14 sacks, four fumble recoveries, 11 tackles for loss and one fumble recovery for a touchdown.

OREGON — A valuable commodity who can play either inside or outside along the defensive line, spent the majority of his time at tackle in 2005 where he earned 10 of his 12 starts. Overshadowed by two of his higher profile teammates a year ago but is now prepared to step into the limelight. Unquestionably the leader of the defensive line and one of team's spokesmen. Spent the majority of spring practice at defensive end but the position he plays will be dictated as much by the play of those around him. Is very consistent how he practices and prepares for a game and understands the intensity needed to be successful at this level. Assumes ownership and pride with not only how well he plays but the level of performance of the entire defensive line. Is driven to have a senior year to remember and capable of playing at an all-conference level. Possesses the ability to quickly shed blocks by utilizing his hands to gain leverage over his opponents, and seldom gets knocked off his feet. Has paid his dues in the weight room over the years, with his 368-lb. power clean pinnacle bettered only by a pair of NFL linemen among Oregon's all-time defenders in the trenches, and his 455-lb. bench press from 2005 ranking fourth among the school's all-time players at his position. Also complements his strength as program's second-fastest current lineman (5.06 electronic 40). Originally recruited to Oregon as a fullback, displaying tremendous athletic ability.

2005 — The 12 game starter spent the majority of his time at tackle after starting on the perimeter vs. Fresno State and USC due to injuries. Oregon's third-leading tackler among its down line-

men (11th overall) posted stops in each of his appearances, including a collegiate-best seven tackles in the opener at Houston. Also recorded 1.5 tackles for loss in outings against the Cougars and Arizona. Added a quartet of quarterback hurries to his four passes broken up. Exceeded 90 snaps on four occasions, including a trio of consecutive appearances vs. Arizona (96), California (97) and Washington State (91).

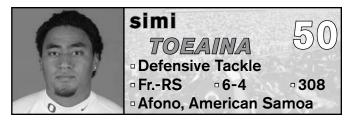
PLAYER PROFILES

2004 — Credited with six unassisted tackles among his 10 stops while recovering three fumbles and posting 1.5 quarterback sacks. Tallied a collegiate-high three tackles in the season-opener vs. Indiana and contributed two at Oregon State. Returned a recovered fumble eight yards in his first of two starting assignments of the year at Oklahoma and added recoveries against Washington and UCLA. Took part in a career-high 54 snaps against the Hoosiers and 51 the following week in Norman, Okla.

2003 — Despite the defensive line's depth, made the most of each opportunity and played in all 13 games as a freshman. Had at least one tackle in all but five contests, highlighted by a season-high two solo tackles vs. Washington State.

2002 — Was team's defensive scout team player of the week for preparations leading up to victories over UCLA and Stanford during his redshirt season.

Defense	UT	AT	TT	LOSS	QBX	FR	CF	INT	BU
2003 (Fr.)	7	3	10	2-2	0.0-0	0	0	0-0	0
2004 (So.)	6	4	10	2-15	1.5-14	0	1	0-0	0
2005 (Jr.)	14	16	30	6-26	3.0-19	0	0	0-0	4
Career	27	23	50	10-43	4.5-33	0	1	0-0	4



PERSONAL — Born Demetrius Simi Toeaina on April 16, 1987 in San Francisco. Parents: Rev. Albert and Ramona Toeaina. Family: One brother, two sisters. High School (Coach): Samoana (Simon Mageo) 2005. Major: Undeclared. Redshirt: 2005.

HIGH SCHOOL — Honored as American Samoa Athletic Sports League's three-time defensive player of the year in both football and basketball, leading latter team to the Island championship while posting four points and 18 rebounds in the final contest. Completed his last football campaign with 65 tackles, 15 hurries, nine quarterback sacks and four fumble recoveries in addition to doubling as a starter along the offensive line. Competed in the American Samoa-Hawaii all-star game, contributing two quarterback sacks among his 10 stops. Program finished 2004 with a 5-4 record and a first-round loss in the playoffs, failing to advance to the championships for the first time in nine years.

OREGON — Is expected to return to the defensive side of the ball this fall where he was originally recruited to play after spending most of last fall and the spring on the offensive line. Is explosive from the line of scrimmage but needs work on his fundementals and technique after being able to dominate his opponents at the previous level on sheer strength. Is still a raw talent who maintains many of the intangibles of his older brother. Possesses the proper attitude and work ethic conducive to rapid improvement.

PLAYER PROFILES





PERSONAL — Born Josh Warren Tschirgi on March 15, 1985 in Port Angeles, Wash. Parents: Chris and Debbie Tschirgi. Family: One brother. High School (Coach): Skyview (Dave Armstrong) 2003. Major: Political Science. Redshirt: 2003.

HIGH SCHOOL — One of the top-20 ranked offensive linemen on the West Coast (PacWest Football) displayed the qualities that would make him a good fit in the Ducks' system at offensive guard or center, with solid footwork conducive to his utilization around the perimeter. Emerged as a dominating run blocker and credited with 45 pancake blocks as a prep junior.

OREGON — Hard work finally paid dividends as he has benefitted from an attitude that refuses to back down. An ankle sprain in the spring of 2005 slowed his development but he made the most of an opportunity last fall when a projected starter was lost for the season during pre-season camp. As a result, refused to be dislodged from the starting lineup after the second game of last season. Is the type of player who may not always measure up to others in comparison of talent but always gives everything he has and all he does is help you win. Displays an air of toughness and continued to impress coaches last spring with an instinct of how to attack defenses and control his opponent across the line of scrimmage. Is a solid workhorse who possesses a very good knowledge of the offense. Improved his power clean peak by 22 lbs. during winter testing compared to a year ago and his back squat 15 lbs. (485).

2005 — Thrived in his debut as a starter at Houston and proceeded to open nine more games at left guard, seeing action in all 12 contests. Experienced his most extensive action to date by taking 76 snaps at Arizona State and 68 vs. Oklahoma. Part of the quintet in the trenches that all shared the team's offensive player-of-theweek accolades for their play against the Sun Devils.

2004 — Made appearances in seven games, including 42 snaps vs. Idaho and 12 plays in his collegiate debut at Oklahoma. Praised for his efforts against the Sooners, Vandals and Arizona.

2003 — Earned offensive scout team player of the week honors for his preparations prior to the Mississippi State game during his redshirt season.



PERSONAL — Born Laveai Afa Tuitele on Sept. 9, 1984 in Long Beach, Calif. Parents: Afa and Vai Tuitele. Family: Two brothers, two sisters. High School (Coach): Banning (Ed Lalau) 2003. Major: Undeclared. Redshirt: 2003.

HIGH SCHOOL - Brings a physical element to the game and acquired the reputation as an aggressive player defending the run. Yet that's not to insinuate he lacked skills as a pass defender. Possessed innate football instincts, ranking as the seventh-best defensive back on the West Coast by SuperPrep and the No. 3 safety (PacWest Football), garnering two votes on the Long Beach Press-Telegram's Best in the West listing. Accumulated nine interceptions his senior year while credited with six guarterback sacks among his 41.5 tackles. Also added three fumble recoveries in addition to a trio of forced fumbles as a free safety in addition to carrying the ball 110 times for 814 yards (7.4 avg.) and eight touchdowns. Rushed for 1,245 yards and 13 TDs as a junior all-state nominee after bursting on the scene for 1,400 yards on the ground in only nine games his sophomore season. The all-state team Special Mention standout was one of 16 defensive backs named to the California Hot 100 worksheet (Cal-Hi Sports) in addition to emerging among the top 25 defensive backs in the country.

OREGON — Program's most instinctive linebacker and natural playmaker relies as much on his mental mastering of the game as his physical attributes to constantly position himself to be in the right place at the right time. Utilizes anticipation and command of the defense to shed blockers from all directions and runs well to the ball. Enjoyed most consistent spring among all his linebacker counterparts and earned the highest grades at his position in three of last fall's first four games before injuries knocked him out of the lineup. Adds the luxury of being equally proficient at either the Will or Sam linebacker outposts and likely to hold an edge of breaking into the starting lineup at one of the two positions. Teammates' spring injuries forced him to spend most of his time on the defense's weak side but played both posts extensively last year when healthy. Improved his strength during the off-season, raising bench press best by 65 lbs. (360), but still could benefit by being a step faster.

2005 — Solidified his position as the starting Will linebacker through the first four games before a knee injury prior to the Stanford game interrupted his progress. Shared honors as the Ducks' second-leading tackler (29 tackles) through that span, equalling a collegiate-best 11 tackles vs. Fresno State to earn Pac-10 defensive player-of-the-week accolades. Also posted 11 tackles in season opener at Houston to receive Ducks' weekly defensive acclaim. Returned from a four-week absence to accumulate six stops in his final four appearances while sharing time at his former outpost. Finished the year 10th on the team in tackles

2004 — Paced tacklers among all non-starters at linebacker while breaking into starting lineup vs. Idaho and Arizona State. Recorded more than half of his takedowns (6) against Vandals while posting his lone quarterback sack at Stanford.

2003 — Earned the squad's scout team special teams player of the week honors for preparations leading up to Arizona game while utilizing his redshirt season.

Defense	UT	AT	TT	LOSS	QBX	FR	CF	INT	BU
2004 (Fr.)	8	3	11	1-9	1-9	0	0	0-0	0
2005 (So.)	21	16	37	2-3	0-0	0	0	0-0	1
Career	29	19	48	3-12	1-9	0	0	0-0	1





PERSONAL — Born Fenuki A. Tupou on May 2, 1985 in Sacramento, Calif. Parents: Tevita and Mele Kulu Tupou. Family: Four brothers, one sister. High School (Coach): Center (Jon Gallagher) 2003. Junior College (Coach): Sierra (Jeff Tisdel) 2006. Major: Undeclared.

JUNIOR COLLEGE — The honorable mention All-American (*J.C. Grid-Wire*) ranked 34th in the country among junior college recruits by *Rivals. com.* Helped pave the way for the Wolverines to finish the regular season 12th in the state in total offense (430.7 avg.). The two-time all-Mid Empire Conference pick proved to be a dominant force along the offensive line at tackle yet possesses the athleticism to play either tackle or guard in Oregon's offense which places a premium on strength up the middle. Developed into a key component for a program that extended its winning streak to 37 games before dropping a late-season contest to Feather River College. Yet Sierra still finished 25th nationally in the final *J.C. Grid-Wire* poll with a 9-2 record following a 35-24 win over Butte in the Holiday Bowl.

OREGON — Benefitted from his participation in spring drills after enrolling at Oregon at the start of the winter term. As is often the case with JC transfers, making the transition to the next level can be their most difficult adjustment in terms of work ethic and the speed of the game. Yet possesses the potential to become the most athletic of all of Oregon's offensive linemen and is blessed with unbelieveable feet and balance for a player of his size. Will need to improve his strength levels before fulfilling the promise in which he is capable but his talent elicits excitement from his coaches. Ranked third among offensive linemen with a 24-inch vertical jump during winter testing and second in the bench press (385 lbs.) while equalling the fastest electronic 40 clocking (5.41) among position's counterparts.



PERSONAL — Born Jason Lee Turner on Oct. 12, 1984 in Glendale, Calif. Parents: Glen and Barbara Turner. Family: Two sisters. High School (Coach): St. Francis (Jim Bonds) 2003. Junior College (Coach): West Los Angeles College (Darryl Holmes) 2005. Major: Sociology.

JUNIOR COLLEGE/HIGH SCHOOL — The first-team all-Western State Conference honoree was credited with 130 tackles, three quarterback sacks and one interception in his lone season with the Oilers after starting out at the University of New Mexico. Voted team defensive MVP following his lone season at West L.A. College. Honored as a second-team all-state middle linebacker as a prep senior for the Golden Knights, recording 130 tackles along with eight QB sacks and a pair of interceptions. Picked as a two-time league defensive player of the year (L.A. Daily News) and first-team all-CIF Division III choice.

OREGON — Benefits from a prototype linebacker mentality in that few players are any tougher or relish the physical style of play required to be successful at his position any more than the pure competitor. Doesn't unnecessarily draw attention to his exploits yet possesses a great passion for the game and just makes plays. Injuries during the '05 spring hampered his transition from the junior college ranks last fall as he seldom was able to hit full stride. His familiarity with the defense stepped up his learning curve last spring

yet still needs to gain a better grasp of the overall defensive system in order to properly position other players around him. Possesses good upper-body strength (375-lb. bench press), yet improved speed would better facilitate his chances to challenge for a role in the line-of-scrimmage rotation. Posted a pair of tackles in the Spring Game.

2005 — Appeared on special teams in all 12 games, stepping onto the field for 10 plays vs. Montana. Earned Pac-10 academic all-conference honorable mention for is work in the classroom.



PERSONAL — Born Maxwell McCandless Unger on April 14, 1986 in Kailua-Kona, Hawaii. Parents: Keith and Cynda Unger. Family: One sister. High School (Coach): Hawaii Preparatory Academy (Tom Goodspeed) 2004. Major: Undeclared. Redshirt: 2004.

HIGH SCHOOL — Ranked among nation's top 50 offensive guards by *Rivals.com* despite playing organized football only since the ninth grade. The 2002 second-team all-state offensive honoree (*Honolulu Star-Bulletin*) was a first-team all-Big Island Interscholastic Federation pick on both sides of the line of scrimmage. Recorded close to 100 pancake blocks as a junior for the 2002 BIIF champions (8-2 record). Possesses the physical tools to play a number of positions along the offensive front, with his development enhanced due to improved speed and quickness.

OREGON — Entered last fall camp with a determination and work ethic that refused to be denied and he wasn't, possessing all the attributes to evolve into the program's next great offensive lineman should his progress continue. Combines athleticism with an intelligence and demeanor to approach all-conference levels during the coming year after developing into one of the line's most improved last season. Prides himself in being a tough competitor who utilizes his aggression to his benefit and is very mobile. Needs to continue to improve his strength levels as well as his understanding of the Oregon offense. Equalled the offensive line's best power clean (341 lbs.) and maxed out with a 495-lb. squat. Also finished with the unit's second-fastest 20-yard shuttle clocking (4.41). Boasts of the abilities that would lead him to be able to play any position along the offensive line and worked extensively at center last spring in attempt to shore up the position's depth. Heads into fall camp with a firm grasp on the starting left tackle slot.

2005 — It's not easy for a redshirt freshman to step in and protect the blind side of a quarterback but Unger did so admirably for 12 consecutive starts and did it well. Was a major reason why Oregon rose from last in the Pac-10 in OB sacks allowed in 2004 (41) to third in 2005 (20). Took part in 80 snaps or more in 10 of 12 appearances at left tackle, including 100 plays at Arizona State, to receive the team's Ironman Award following the season as the player who played the most snaps. Was part of the starting offensive line that was awarded the program's weekly offensive player-of-the-game acclaim for their performances at Arizona State. His performance didn't go unnoticed from those on the outside as well as he not only earned Pac-10 Conference honorable mention accolades from the league's coaches but was selected a first-team Freshman All-American on more than one front. The freshman all-conference first-team pick (The Sporting News) also benefitted from all his hard work off the field, receiving league academic honorable mention acclaim in the classroom.

2004 — Honored as the scout team's offensive player of the week for play prior to the Indiana game during his redshirt year.

PLAYER PROFILES





PERSONAL — Born Christopher Adam Vincent on Sept. 3, 1981 in Philadelphia, Pa. Parents: Malvin Vincent and Angelica Wilson. High School (Coach): Neshaminy (Mark Schmidt) 2001. Major: Sociology. Redshirt: 2002.

HIGH SCHOOL/BEFORE OREGON — The *Bucks County Courier Times* first-team all-area offensive standout rushed for 1,245 yards and 16 touchdowns (6.1 avg.) his senior year at Neshaminy (Pa.) High School in 1999, accumulating six 100-yard games and one 200-yard contest. He completed the prep circuit rushing for 458 yards and two touchdowns at Valley Forge (Pa.) Military Academy in 2000. The all-league running back and *Trentonian (N.J.) Times* all-area honoree was voted to play in the allcounty all-star game in 2000 as one of the top athletes in the state of Pennsylvania. Originally signed with Louisiana State and participated in spring and fall workouts in 2002 before transferring to Oregon in October.

OREGON — Is projected to return to a running back post this fall following a one-year hiatus after initiating a switch to linebacker during the 2005 spring drills. Is an extremely intelligent football player who is hoped to benefit from gaining a knowledge of the detense's perspective. Complements great vision and an understanding of the game with an added toughness and improved speed, as evidenced by shaving .10 seconds off his previous electronic 40 best (4.54). Can improve his chances for extensive playing time by retaining the same defensive intensity on the offensive side of the ball. Needs to utilize his size to his advantage to evolve from a finesse back into a power runner.

2005 — Season spent in a reserve role in his first year at linebacker and continued to be a valuable asset on special teams. Finished fourth in tackles (10) on the kick coverage units where he also recovered a fumble at Stanford, and accumulated 13 tackles overall. Made appearances in all 12 games (season-high 24 snaps vs. Montana), recording a career-high five stops against Fresno State.

2004 — Carried the football four times for 25 yards against Idaho and Arizona, but made his mark as a special teams standout. Applauded for work on kick units as team's Special Teams Player of the Week following wins over the Vandals and Stanford, posting four of his seven tackles vs. Idaho. Also added two stops against Washington in addition to recovering one fumble.

2003 — Was part of Oregon's multiple-back concept for a majority of the season. Earned the starting nod at Arizona and vs. No. 3 Michigan. Had his best outing against the Wildcats, rushing for 77 yards on 21 carries to lead all rushers. Combined with two other running backs to rush for over a 100 yards in opener at Mississippi State, finishing the game with 49 yards on seven carries. An ankle injury set his progress back a bit, but did manage to play in 10 of 13 contests. Put up his career-long run (23 yards) vs. Mississippi State.

2002 — Sat out the season to comply with transfer requirements and was team's offensive scout team player of the week for preparations leading up to a victory over UCLA.

Rushing	G	ATT	YG	YL	NET	AVG	YPG	TD	Long
2003 (Fr.)	9	56	182	19	163	2.9	18.1	0	23 at MSU
2004 (So.)	10	4	25	0	25	6.3	2.5	0	11 vs. Ida.
2005 (Jr.)	13			Ľ	Defense	е			
Career	32	60	207	19	188	3.1	5.9	0	



PERSONAL — Born Terrell Ray Ward on Dec. 12, 1986 in San Francisco. Parents: Terrell and LaNeita Ward. Family: One brother, one sister. High School (Coach): De La Salle (Bob Ladouceur) 2005. Major: Undeclared. Redshirt: 2005.

OREGON — Occasionally a player will slip through the cracks in the recruiting process and Ducks feel fortunate to attract a talent of the former walk-on. A very physical player who steadily improved as the spring wore on to the point when injuries thinned the ranks at cornerback, he was ready to step in with the No. 1 defense. Once given the opportunity, was able to more than hold his own and caught coaches' attention during bowl workouts. Lacks the experience and fundemental foundation of some of those he's competing with for playing time yet demonstrated the work ethic and potential that warrented earning a scholarship for the fall. Possesses tremendous lower-body strength, leading all defensive backs with a 450-lb. squat during off-season testing, and tied for third with 31" vertical leap. Tied for top defensive honors in the Spring Game with eight tackles, including one for a loss of 14 yards.

2005 — Honored as scout team's defensive player-of-the-week for his part in Ducks' preparations vs. USC as well as weekly defensive and special teams acclaim prior to game against California during his redshirt year.



PERSONAL — Born Kyle Marvelle Weatherspoon on June 17, 1985 in Lynwood, Calif. Parent: Esther Jolla. Family: Four brothers, one sister. High School (Coach): Lynwood (Jeff Jenkins) 2003. Major: Ethnic Studies.

HIGH SCHOOL — Transferred from Paramount High School for his senior year before it was determined he would be ineligible to play in any games due to transfer regulations. Yet drive and desire for improvement kept him on the practice field all year. As a junior at his former school, was credited with 28 receptions for 523 yards and seven touchdowns while operating in a run-oriented offense. Was named the *Long Beach Press Telegram's* Boys Area Athlete of the Week after catching seven passes for 196 yards and one score in a 13-11 loss to Downey High School.

OREGON — No receiver has been in the program longer, which has resulted in possessing the flexibility to play multiple positions on the field. Benefitted from experience in the 2006 spring game as absences by others allowed him to display his versatility. Among the team's best with the football in his hands as his speed allows him to turn the corner on short pass routes. Also has demonstrated quickness to make would-be tacklers miss as well as deceiving strength to break tackles. Lower pad level would facilitate improve-



ment as a blocker and allow him to run through defenders. Tested fourth among receivers last winter in the power clean lift (275 lbs.) and in the electronic 40 (4.79), and led his counterparts in the 20yard shuttle (3.86). Could also be a valuable asset on special teams. Missed valuable practice time each of his first two springs due to injuries that has slowed development, yet took advantage of the opportunity to be the only one of three wide receiver candidates to see playing time as true freshmen.

2005 — Added to the depth among the wide receivers at a position where there was an abundance of talent, playing in all 12 games. Enjoyed his most productive year to date, taking part in 34 snaps against Montana and 31 vs. USC. Caught three passes against the Grizzlies while scoring his first collegiate touchdown. Also carried the football twice for 19 yards.

2004 — Was a candidate to redshirt early in the year due in part an injured off-season, yet became needed as the season wore on and responded to the call. In fact broke into the starting lineup vs. UCLA. Caught passes in each of the final three games of the season after not playing in Oregon's first three outings. Turned reception into 15-yard gain at California in addition to being credited with single tackle vs. Washington.

2003 — A combination of injuries and departures meant an early opportunity for the freshman who took part in game action for the first time in two years. Stepped onto the field in 11 of 13 games and started his first contest vs. Arizona State. Constantly provided a spark for Oregon's offense, including aiding the Ducks' lagging offense at Washington when he caught three passes for 53 yards. Included was a career-long 32-yard catch against the Huskies. Yet no catch was any bigger than a 15-yard grab of a deflected pass vs. California that sustained a scoring drive in the come-from-behind win.

Receiving	G	REC	YDS	AVG	RPG	TD	Long
2003 (Fr.)	11	7	109	15.6	0.6	0	32 vs. UW
2004 (So.)	8	3	32	10.7	0.4	0	15 vs. CAL
2005 (Jr.)	12	12	131	10.9	1.0	1	39 vs. UM
Career	31	22	272	12.4	0.7	1	



PERSONAL — Born Jaison Tyrell Williams on April 14, 1986 in West Los Angeles, Calif. Parent: Theresa Adams. Family: One brother, two sisters. High School (Coach): Culver City (Tom Faulter) 2004. Major: Pre-Business Administration. Redshirt: 2004.

HIGH SCHOOL — The *SuperPrep* All-American was ranked among the best 30 receivers in the country, as well as the top 22 prep prospects in the state (SuperPrep), while assisting the Centaurs to a 9-2-1 record his senior season. The all-CIF Division X selection also elicited attention from the *Long Beach Press-Telegram* (Best in the West votes) as well as the *Tacoma News Tribune* (Western One-Hundred). Ranked fourth in the Pioneer League in receptions, grabbing 22 catches for 488 yards (22.2 avg.) and four touchdowns in 2003. Included were five passes for 35 yards vs. St. Bernard and two receptions for 105 yards against South Torrance. Also converted 12 carries into 211 yards on the ground and five more scores. Contributed 34 tackles on defense, including a teamhigh seven quarterback sacks.

OREGON - Seldom has Oregon benefitted from a receiver with the combination of size and speed as he provides talent to be a dominant force. Began to fulfill potential a year ago and continued development in the spring as one of team's most improved receivers. Possesses strong hands as well as the ability to fight for his right for the football. Has gained respect of coaches and teammates from a willingness to play through injuries and give everything he has. Has developed the ability to go up and grab the ball in a crowd as well as be a threat in the vertical passing game. Due to his size, understands the need to lower his pad level to improve as a blocker and receiver, and is continuing to work to improve on getting in and out of breaks quicker. Also improving his consistency, which sometimes contributed to making the spectacular catch while struggling with the easier ones in the past. Improved power clean best by more than 20 lbs. over course of one year to establish record by a wide receiver (341 lbs.). Also equalled all-time best with 455-lb. squat while electronically timed as team's second-fastest receiver (4.68) in the 40. Four catches for 62 yards in the 2006 spring finale included a 33-yard scoring catch.

AYER PROFILES

2005 — Few players made as much improvement from one year to the next as he justified the patience those around him have displayed. While his consistency may have waned at times, he demonstrated a flair for the dramatic. Oregon's sixth-leading receiver caught five passes for 55 yards against Washington, with his 75 yards on a pair of receptions vs. Oregon State including a 66-yard scoring strike. Caught his first collegiate touchdown pass at Stanford and followed that up two weeks later with a score against the Huskies. Caught passes in six of his 12 appearances, including three receptions for 52 yards in his lone start of the year at Washington State, with 11 of his catches occurring in the last half of the season.

2004 — Honored as scout team's offensive player of the week in aiding preparations prior to Idaho and California games.

Receiving	G	REC	YDS	AVG	RPG	TD	Long
2005 (Fr.)	12	15	245	16.3	1.25	3	66 vs. OSU

OTHERS TO WATCH







#40 • Luke Bellotti • PK 5-9 • 165 • Jr.-SQ*



#14 • Kyle Bennett • QB 6-4 • 200 • So.-SQ



#87 • Rory Cavaille • WR 6-3 • 206 • Fr.-RS*



#93 • Nicholas Dahlen • WR 6-1 • 190 • Fr.-RS*



#89 • Michael DiVincenzo • DE 6-2 • 217 • Fr.-RS*



#53 • Erik Elshire • LB 6-0 • 225 • So.-SQ*



#23 • Morgan Flint • PK 5-8 • 160 • Fr.-RS*



#38 • Matt Larkin • HB 6-2 • 220 • So.-SQ*



#80 • Drew Larson • WR 6-2 • 212 • Sr.-SQ*

*Utilized Redshirt Year



#87 • Josh Thomas-Dotson • SS 6-3 • 220 • Jr.-1L*



OREGON

NEWCOMERS



TRANSFERS

JEREMY GIBBS, Defensive Line Jr., 6-2, 280, Stillwater, Okla. (Northeastern Oklahoma A&M)

PERSONAL — Born Jeremy Shawn Gibbs on July 3, 1985 in Stillwater, Okla. Parents: Jimmy Gibbs and Karen Washington. Family: One brother, one sister. High School (Coach): Stillwater (Kirk Fridrich), 2004. Junior College (Northeastern Oklahoma A&M (Rob Green), 2006.

JUNIOR COLLEGE/HIGH SCHOOL — Chosen a first-team National Junior College Athletic Association All-American after accumulating 91 tackles (42 unassisted) a year ago, including seven quarterback sacks (61 yards) and an additional six tackles for loss (21 yards). Rated as the nation's 45th-best junior college prospect by Rivals.com, the first-team all-Southwest Junior College Football Conference honoree also deflected two passes for a team that finished sixth in the country in the final National Junior College Athletic Association poll. The Golden Norsemen capped their 9-3 campaign in 2005 with a 21-19 win over Mississippi Gulf Coast CC in the Dalton Defenders Bowl. Broke into the junior college ranks in 2004 with 23 tackles (10 solo) and five tackles for loss (21 yards) to go along with his one quarterback sack, one pass deflection and one interception. The three-year starter at Stillwater High School completed his prep career with 60 tackles and six sacks his senior season.

ANTWAUN HARRIS, Wide Receiver So., 6-0, 195, Garland, Texas (Brigham Young)

JUNIOR COLLEGE/HIGH SCHOOL - Accounted for 17 receptions for 149 yards and no touchdowns in his lone season at BYU as a true freshman in 2004, highlighted by four catches for 38 yards vs. Colorado State. Also carried the ball twice for eight yards against the Rams for his only rushing attempts as a collegian. Possesses tremendous athletic ability as was recruited at the Division I level following only one year of high school football experience. The football and basketball prep letterman caught 38 passes for 820 yards and 11 touchdowns his senior year to lead all class 5A receivers en route to Garland News honorable mention acclaim. Played a big role in assisting Colonels to a 9-3 record and a District 11 title in 2003 while receiving the team's Most Athletic and Offensive Player of the Year honors. Competed in the following summer's Dallas-Fort Worth all-star game, catching three passes for 97 yards which included the winning scoring catch with 41 seconds remaining to play. Also an all-district point guard for the school's basketball team, helping lead South Garland to the bi-district championship and a regional tournament berth.

MICAH HOWETH, Defensive Line Jr., 6-3, 252, Dallas, Texas (Northeastern Oklahoma A&M)

PERSONAL — Born Micah Nehemiah Lee Howeth on Nov. 30, 1985 in Dallas, Texas. Parent: Deneice Howeth. Family: No brothers or sisters. High School (Coach): W.T. White, 2004. Junior College (Coach): Northeastern Oklahoma A&M (Rob Green), 2006.

JUNIOR COLLEGE/HIGH SCHOOL — Earned honorable mention all-Southwest Junior College Football Conference accolades last fall despite being hampered the latter half of his sophomore season with injuries. Still managed to accumulate 58 tackles (27 unassisted) as he aided the Golden Norsemen to a 9-3 record following their 21-19 win over Mississippi Gulf Coast CC in the Dalton Defenders Bowl. Team finished 17th in the final J.C. Grid-Wire poll. As a JC freshman, he started six games while finishing the year with 43 tackles (20 unassisted), including a trio of guarterback sacks (12 yards) in addition to seven tackles for loss (20 yards). Originally signing a letter-of-intent at Oregon out of high school in 2004, he was ranked among the top 100 prep prospects from the state of Texas (*SuperPrep*) following his 2003 season. The three-time all-district honoree and 2001 District Newcomer of the Year posted 17 tackles for loss his final prep campaign among his 103 takedowns, and added eight forced fumbles. The 2003 team captain and defensive MVP chosen first-team all-district his senior year for a team that finished the year with a 5-5 ledger. Accumulated 110 tackles (56 unassisted) as a junior in addition to contributing 22 stops behind the line of scrimmage, three forced fumbles and two fumble recoveries, to garner second-team all-district kudos.

DEXTER MANLEY II, Defensive Line Jr., 6-2, 266, Fayetteville, Ga. (Santa Monica College)

PERSONAL — Born Dexter K. Manley on Feb. 4, 1985 in Fairfax, Va. Parents: Dexter and Glinda Manley. Family: One sister. High School: Fayette City, 2003. Junior College (Coach): Santa Monica (Robert Taylor), 2006.

JUNIOR COLLEGE/HIGH SCHOOL — Ranked among nation's top 85 junior college players by Rivals.com, he possesses outstanding athleticism and mobility for an individual his size. Utilizes his 4.5 speed in the 40 to offer potential as an extraordinary pass rusher. The honorable mention All-American (*J.C. Grid-Wire*) registered 11 quarterback sacks for the Corsairs despite missing three games a year ago. Also celebrated as a first-team California Community College Football Coaches Association all-Region III pick as well as all-South Division Western State Conference honoree. Enhancing his potential is the fact he only has two years of football experience under his belt as he concentrated on basketball throughout his high school tenure. The prep team MVP and co-captain led the team in scoring (22 avg.) and rebounding (10 avg.) his senior year in addition to being named school's defensive player of the year.

RYAN MATTICE, Wide Receiver

Jr., 6-3, 200, Colorado Springs, Colo. (Dixie State College)

JUNIOR COLLEGE/HIGH SCHOOL — Earned second team all-Western States Football League honors as a tight end his lone season at the St. George, Utah, junior college. Led the Rebels in receiving a year ago, accumulating 29 catches for 433 yards and two touchdowns in 11 games to pace team to a 9-3 record and a No. 11 national ranking. Included was a season-high five receptions for 99 yards vs. Garden City (Kan.) CC. The 2002 prep graduate embarked on a two-year religious mission after quarterbacking Liberty (Colo.) High School to a 10-2 record and a berth in the state quarterfinals his senior year, with the first-team Class 3A, Southern League and second-team all-area honoree completing 129-237 passes for 2,001 yards and 26 touchdowns.

HIGH SCHOOL

REMENE ALSTON Jr., Running Back 5-8, 190, Greensboro, N.C. (Page HS)

PERSONAL — Born Remene Danay Alston Jr. on Oct. 3, 1987 in Greensboro, N.C. Parents: Remene and Pamela Alston. Family: Three brothers, one sister. High School (Coach): Page (Bob Via), 2006.

HIGH SCHOOL — The *PrepStar* all-region choice is ranked among the top 20 prep running back recruits in the country by rivals.com. Clocked with a 40 time of 4.4, also is considered among the top 22 recruits out of North Carolina. The Metro Conference 4A state offensive player of the year rushed for 2,133 yards and 24 touch-



NEWCOMERS

downs his senior year, in addition to returning a pair of punts for scores. Included was a 92-yard punt return for a TD for the Pirates, who finished 2005 with a 5-6 ledger and a first-round state playoff appearance. The speedster proved to be the source for much of his team's success last fall after Page High School suffered through an 0-10 slate in 2004. Be it a coincidence or not, Alston's play was limited his junior year due to a knee injury. Yet he rebounded to complete his prep career as the No. 5 all-time rusher in school history, racking up 4,057 yards (6.6 per carry average) and 32 touchdowns. The three-time all-conference selection was named to last fall's all-area team by the (Greensboro) *News & Record.* He began his high school career by rushing for 902 yards and four touchdowns on only 144 carries (6.3 avg.) as a sophomore in 2003.

NATHAN COSTA, Quarterback 6-1, 198, Hilmar, Calif. (Hilmar HS)

PERSONAL — Born Nathaniel William Costa on May 15, 1988 in Turlock, Calif. Parents John and Shawn Costa. Family: Two brothers, one sister. High School (Coach): Hilmar (Frank Margues), 2006. **HIGH SCHOOL** — The *PrepStar* all-region selection was rated among the nation's top 19 quarterbacks in the nation by Rivals. com, displaying a versatility as a dual-threat standout. Led the Trans Valley League in rushing as well as finishing second in passing and scoring (108), completing 161 of 276 passes (58 percent) for 2,252 yards and 15 touchdowns as a senior while picking up an additional 1,709 yards (8.1 avg.) and 18 TDs on the ground. Tallied a season-best 265 yards running with the football vs. Escalon en route to 496 yards of total offense. Included were scoring runs of 56 and 58 yards in addition to completing 20 of 27 passes. Also credited with 329 passing yards against Bret Harte in addition to rushing for four scores against Amador. The Central Valley player of the year led his team to the conference championship in 2005 as the Yellowjackets posted a 12-1 ledger last fall. A three-time all-state honoree and two-time league MVP, he passed for 2,249 yards and 23 TDs as a junior in addition to running for 662 yards and six TDs.

ANDRE CRENSHAW, Running Back 5-10, 188, Lancaster, Calif. (Antelope Valley HS)

PERSONAL — Born Andre Nevale Crenshaw on Dec. 31, 1987 in Panorama City, Calif. Parents: Andre and Mary Crenshaw. Family: One sister. High School (Coach): Antelope Valley (Jon Fleming), 2006. **HIGH SCHOOL** — Accumulated 1,226 yards (6.7 avg.) and 13 touchdowns on 182 carries his senior year to earn PrepStar all-region plaudits. Eclipsed 100 yards rushing in five outings a year ago, led by 197 yards against Silverado. Defensively, added 44 tackles (33 unassisted), recovered two fumbles and intercepted two passes (82 yards in returns), returning one for a 42-yard score. The Golden League's second-leading rusher and scorer (90 points) paced the Antelopes to an 8-4 ledger last fall as well as a conference co-championship before they were eliminated from CIF Division III playoffs in the second round. Enjoying a season-high 279 yards rushing against Oakland Tech as a junior, he also picked off a pair of passes during the 2004 season.

JORDAN HOLMES, Offensive Line 6-4, 276, Yuba City, Calif. (Yuba City HS)

PERSONAL — Born Jordan David Holmes on May 16, 1988 in Yuba City, Calif. Parents: Mike and Gail Holmes. Family: One brother, one sister. High School (Coach): Yuba City (Brian Brown, Chris Yonge), 2006.

HIGH SCHOOL — The *PrepStar* all-region choice has excelled as a two-way standout for the Honkers, who struggled with a 3-7 record his senior year. Tabbed as his team's "go-to guy" as evi-

denced by teammates voting him Yuba City's most valuable player each of his last two years. Selected first-team all Sac-Metro on offense following his final year after earning second-team honors as a junior, and received all-area player-of-the-year honors following 2005 campaign. The three-time all-Metro League pick failed to allow a quarterback sack in his three years at offensive tackle despite starting every game on both offense and defense during that span, in addition to being hailed as league's offensive line co-MVP his final prep campaign. The two-time team captain also served as team's long snapper through his prep tenure. Accumulated five QB takedowns, 11 tackles for loss and deflected three passes defensively last fall while the offense sported a balanced attack (1,562 yards rushing, 1,467 yards passing). Was credited with 56 tackles, eight quarterback sacks and two fumble recoveries in 2004. Also excelled as a standout wrestler as the two-time league heavyweight champion as well as the 2006 Northwest sub-section winner finished sixth in the CIF state tournament. The all-area wrestler of the year capped his senior year with a 37-4 record (34 pins).

MARVIN JOHNSON, Defensive Back 5-10, 188, Compton, Calif. (Dominguez HS)

PERSONAL — Born Marvin Johnson Jr. on April 28, 1988 in Long Beach, Calif. Parent: Shelavante Moore. Family: One brother, one sister. High School (Coach): Dominguez (Willie Donerson), 2006. **HIGH SCHOOL** — Listed among California's top 100 players by Rivals.com as well as the 26th-rated safety prospect in the nation. Garnered San Gabriel League MVP recognition as the all-state and all-CIF recipient was awarded "Dream Team" player-of-the-year plaudits by the Long Beach Press-Telegram. Rushed for 1,016 yards and 18 touchdowns as a quarterback his senior year while passing for 1,250 yards (54-96), two interceptions and 19 more scores. Defensively, accumulated better than 90 tackles while intercepting five passes. Epitomizing his natural talents, he completed a 91-yard pass against Downey and as well as a 92-yard run against Warren in a game in which he accumulated 250 yards and three touchdowns on the ground. The finalist for state player-of-the-year honors led the Dons to the CIF Division III championship with a 13-1 ledger and a No. 5 state ranking as they won their final 12 games of the year. The San Gabriel Valley league champions outscored opponents, 612-159. Johnson competed in the CaliFlorida all-star game.

C.E. KAISER, Offensive Line 6-4, 259, Veradale, Wash. (Central Valley HS)

PERSONAL — Born Clarence Eugene Kaiser on Nov. 2, 1987 in Grand Forks, British Columbia. Parents: Mike and Teresa Kaiser. Family: One brother, two sisters. High School (Coach): Central Valley (Rick Giampetrie), 2006.

HIGH SCHOOL — The *PrepStar* all-region choice and honorable mention all-state standout is ranked among the top 25 prep prospects in Washington by Rivals.com. Anchored the Bears' offensive line his senior year and paved the way for a pair of running backs that accumulated over 1,800 yards in a run-oriented offensive attack. Received much of the credit for program's 237.5-yard rushing average which included 477 yards on the ground vs. Rogers and 349 yards against Cheney. Received first-team all-Greater Spokane League honors on offense in 2005 after earning the kudos on defense his junior year. Possessed the strength and savvy to disrupt the oppositions' offensive attack as a defender in 2004. The Bears finished the year with an 8-3 mark and tied for fourth in the Greater Spokane League, with a season-ending setback to Southridge halting a seven-game winning streak after getting the year off to a 1-2 start. Was chosen to take part in the state's East-West all-star game in Everett, Wash., in July. Also displayed his talents as a dual-sport athlete, advancing to the state's regional level in the discus and shot put, as well as serving as senior class president.

newcomers



CODY KEMPT, Quarterback 6-2, 193, Beaverton, Ore. (Westview HS)

PERSONAL — Born Cody Justin Kempt on June 23, 1987 in Bozeman, Mont. Parents: Mychal and Marlene Kempt. Family: Two brothers. High School (Coach): Westview (Jon Evans), 2006.

HIGH SCHOOL — The *PrepStar* All-American was ranked among the top seven quarterbacks on the West Coast by the publication as well as the fifth-best recruit in Oregon by Rivals.com. He completed 55 percent of his passes his senior year for close to 1,800 yards and 23 scores to earn honorable mention all-state accolades (*The Oregonian*). Also rushed for another 400 yards and five TDs. Passed for 1,617 yards and 16 touchdowns as a junior in 2004 in addition to running for another 492 yards and six more scores. Defensively, was credited with three quarterback sacks, two caused fumbles and one interception in 2004 to earn second-team all-Metro League acclaim. The Wildcats lost in opening round of state playoffs to Tualatin to finish with a 7-3 record.

SPENCER PAYSINGER, Strong Safety 6-3, 210, Los Angeles, Calif. (Beverly Hills HS)

PERSONAL — Born Spencer Colin Christopher Paysinger on June 28, 1988 in Los Angeles. Parents: Donald and Autumn Paysinger. Family: Two brothers. High School (Coach): Beverly Hills (Carter Paysinger), 2006.

HIGH SCHOOL — Credited with a team-high 54 catches for an Ocean League-leading 1,093 yards (20.2 avg.) and 10 touchdowns, with a 78-yard reception representing his longest. Included was a season-high seven catches for 112 yards in the 2005 opener vs. Diamond Bar while accumulating 128 receiving yards vs. Atascadero. Also nabbed a pair of interceptions on defense to go along with his 87 tackles (53 unassisted) as the Normans' third-leading tackler added 2.5 quarterback sacks, one forced fumble and one fumble recovery. Contributed a season-best 12 tackles against Torrance as the 2005 conference champions wound up going unbeaten through the regular season (9-1-2), with the only loss occurring to Rio Mesa in the playoffs. Following his final season, was afforded first-team all-CIF Division IV praise as well as unanimous league MVP honors. Enjoyed a solid junior season, grabbing 52 receptions for 873 yards and 10 touchdowns, to be bestowed allleague tributes.

CHAD PEPPARS, Defensive Back 5-10, 178, Los Angeles, Calif. (Loyola HS)

PERSONAL — Born Chad Cameron Peppars on Aug. 28, 1988 in Chicago, Ill. Parents: Gordon and Julie Peppars. Family: One brother. High School (Coach): Loyola (Jeff Kearin), 2006.

HIGH SCHOOL — Team's rushing leader and first-team all-Serra League tailback accumulated 1,093 yards in addition to hauling in 21 receptions for 207 yards. Included in his totals were season highs of 145 yards on the ground against both Santa Margarita and Servite. The Cubs' third-leading scorer combined to provide 78 points, including three touchdowns vs. La Quinta, as he helped lead his team to the CIF Division I title. Yet possesses the reputation as one of state's top cover cornerbacks for a program that finished 2005 winning its last five games. Loyola finished the year in a tie for third in the conference with a 10-4 ledger, yet knocked off league co-champion Mater Dei in the third round of the state playoffs to end last fall ranked 17th in the state. Nike Camp shuttle clocking of 3.90 seconds in '05 summer ranked among the best prep times in the country.

JUSTIN ROPER, Quarterback 6-6, 195, Buford, Ga. (Buford HS)

PERSONAL — Born Justin Parks Roper on July 28, 1987 in Douglassville, Ga. Parents: Brad and Donna Roper. Family: Two sisters. High School (Coach): Buford (Jess Simpson), 2006.

HIGH SCHOOL - Utilizes the size to be able to look over the defensive line while displaying a solid arm and good accuracy. The PrepStar all-region pick ranked among the top 75 prep prospects in Georgia and one of the top 28 quarterbacks in the nation following last year's 12-1 record and a 8-AA league championship. Completed 58 percent of his passes for 1,423 yards and 18 touchdowns as a senior despite operating within the confines of a run-oriented system. Threw for over 1,500 yards and 10 scores in 2004 while suffering only three interceptions to lead team to state runner-up finish. The Wolves accumulated a 25-3 record over his final two prep years, with Roper serving a role in a program that has set the Georgia high school record for consecutive wins (47). The team captain helped lead program to region titles his junior and senior seasons in addition to earning Gwinnett County pre-season accolades prior to his final prep campaign. Also served as a guard on the school's basketball team that has fashioned a 16-5 record, sporting per-game averages of 7.3 points, 5.8 rebounds and 2.2 steals. The four-sport letterman also finished third in the state high jump as a junior, posting a school record of 6-6, and was clocked in 1:04 in the 100-meter breastroke on the school's swim team.

BO THRAN, Offensive Line 6-5, 272, Gresham, Ore. (Barlow HS)

PERSONAL - Born William Bo Thran on Nov. 17, 1987 in Portland, Ore. Parents: Brian and Donna Thran. Family: Two brothers. High School (Coach): Sam Barlow (Terry Summerfield), 2006. HIGH SCHOOL - The first-team all-state honoree on both offense and defense (The Oregonian) ranked as the fourth-best recruit in the state by Rivals.com as well as earned PrepStar allregion accolades. Proved to be a steadying influence for the twotime Mt. Hood Conference champions, who finished 2005 with an 11-1 record and unbeaten in league play. His hard work did not go unrewarded as he garnered first-team all-conference honors his junior and senior seasons for a team that averaged 305 of its 395 yards of total offense on the ground. The Bruins' lone 2005 loss occurred to eventual state champion Jesuit in the second round of the playoffs. The three-sport letterman also earned all-league honors in basketball and baseball as a junior while repeating honors on the basketball court in 2006. Proved to be key factor in prep teams claiming no fewer than five conference crowns during his tenure.



UO HEAD COACHES

Coach	Years	Won	Lost	Tied	Pct.
Cal Young/J.A. Church	1894	1	2	1	.375
Percy Benson	1895	4	0	0	1.000
J.F. Frick	1896	2	1	0	.667
Joe Smith	1897	1	1	0	.500
Frank Simpson	1898-99	6	3	1	.650
Lawrence Kaarsberg	1900	3	3	1	.500
Warren Smith	1901, 1903	7	6	2	.533
Marion Dolph	1902	3	1	3	.643
R.S. Smith	1904, 1925	6	8	1	.433
Bruce Short	1905	4	2	2	.625
Hugo Bezdek	1906, 1913-17	30	10	4	.727
Gordon B. Frost	1907	5	1	0	.833
Robert Forbes	1908-09	8	4	0	.667
Bill Warner	1910-11	7	3	0	.700
Louis Pinkham	1912	3	4	0	.429
Shy Huntington	1918-23	26	12	6	.659
Joe Maddock	1924	4	3	2	.556
John McEwan	1926-29	20	13	2	.600
C.W. Spears	1930-31	13	4	2	.737
Prink Callison	1932-37	33	23	2	.586
Tex Oliver	1938-41, 1945-46	23	28	3	.454
John Warren	1942	2	6	0	.250
No Football Team	1943-44				
Jim Aiken	1947-50	21	20	0	.512
Len Casanova	1951-66	82	73	8	.528
Jerry Frei	1967-71	22	29	2	.434
Dick Enright	1972-73	6	16	0	.273
Don Reid	1974-76	9	24	0	.273
Rich Brooks	1977-94	91	109	4	.456
Mike Bellotti	1995-present	90	42	0	.682
Totals	110 Years	532	451	46	.539




OREGON



C.A. "Shy" Huntington remains as one of the few to both play (1917) and coach (1920) the same school in the Rose Bowl.

Jim Aiken snapped the Ducks' longest post-season drought ever—29 years when he guided Oregon to the 1949 Cotton Bowl.



Oregon's winningest football coach of all time, Rich Brooks accumulated a 39-32-0 record (.549) over his final six years with the Ducks.





Hugo Bezdek became the first coach to lead three different teams to the Rose Bowl-Oregon, 1917; Mare Island, 1918; Penn State, 1923.



C.W. Spears still owns Oregon's best winning percentage among coaches who guided football teams more than one year.





HEAD COACH



Oregon has produced 33 NFL Draft picks during Mike Bellotti's tenure as head coach.

OREGON.





When Mike Bellotti was elevated to head football coach at the University of Oregon on Feb. 13, 1995, few people could have envisioned the impact the former UC Davis honors student would have on a university, as well as a community, which was coming off its first conference championship in 37 years. In the 11 seasons that followed, all he accomplished would be the navigation of a program through its most successful era in school history.

Standing on the verge of becoming the Ducks' winningest football coach of all time, Bellotti has guided Oregon to the No. 2 ranking in the country and a Fiesta Bowl win following the 2001 season, led the school to nine bowl appearances in his 11 years at the helm, tallied eight or more wins in a single season seven times, accumulated the second-most victories (90) of any program in the Pac-10 during his tenure and has overseen a team that has finished among the nation's Top-20 four times in the past seven seasons.

None of his 29 Oregon predecessors can match his timetable for success as well as few in the Pacific-10 Conference. The "dean of the Pac-10" is tied for ninth all time in conference wins (56-32) while only four former league mentors (John Robinson, Don James, Terry Donahue and Larry Smith) were able to post more conference triumphs than Bellotti in their first 10 years in the Pac-10. His 90-42 ledger as the Ducks' head coach (111-67-2 overall) begins the 2006 campaign only one victory shy of Rich Brooks (1977-94) as the winningest football coach in school history, while his winning percentage of 68.2 percent trails only Hugo Bezdek (72.7%—1906, 1913-17) among Oregon's all-time mentors who coached the Ducks a minimum of three seasons.

Guiding the Ducks to an unprecedented seventh-consecutive bowl appearance in 2003, the Northern California native has played a vital role in assembling more than 24 percent (129 wins) of the University's all-time triumphs (532) since assuming the role as the school's offensive coordinator prior to the 1989 season. In addition, only six active Division I coaches in the country have guided their current schools to more postseason appearances than Bellotti has at Oregon while he ranks 16th on the list of winningest active Division I-A coaches in the country.

In 2001, Bellotti coached the Ducks to their first-ever 11-win season as Oregon crushed Colorado, 38-16, in the Fiesta Bowl to finish with an all-time high national ranking of second in the Associated Press and USA Today/ESPN Coaches polls. For his efforts, Bellotti was one of seven finalists for the Paul "Bear" Bryant College Football Coach of the Year Award. Victories in the Fiesta Bowl, Holiday Bowl, Sun Bowl and Las Vegas Bowl have established him as the school's only mentor to coach the Ducks to four postseason wins. Oregon's 10-2 mark in 2000 gave the University its first 10-win season in its history, and

Bellotti File

Born: Robert Michael Bellotti on Dec. 21, 1950, in Sacramento, Calif. Personal: Three children: Luke (3-16-85), Keri (10-29-86) and Sean (3-31-94)

Education: M.S. in Physical Education, Cal State-Hayward, 1982; B.A. in Physical Education, UC Davis, 1973; Ygnacio Valley (Concord, Calif.) High School, 1969

Playing Experience: Selected as MVP of UC Davis freshman team at tight end and also played wide receiver on varsity that year. Started at tight end as a sophomore and junior, then earned second-team all-Far Western Conference honors at wide receiver as senior. Competed in football, basketball and baseball at Ygnacio Valley High School and served as captain of football and baseball teams

Coaching Career - 34th Year: Head coach, Oregon, 1995-present; Offensive coordinator, Oregon, 1989-94; Head coach, Chico State, 1984-88; Offensive coordinator, Cal State-Hayward, 1980-83; Offensive coordinator, Weber State, 1979; Offensive coordinator, Cal State-Hayward, 1977-78; JV head coach, varsity receivers, & JV baseball coach, UC-Davis, 1975-76; JV offensive coordinator, UC-Davis, 1974; JV assistant, receivers, UC-Davis, 1973

Special Projects: Member, Board of Trustees American Football Coaches Association (2003-present); National Football Foundation and College Hall of Fame (1984-95); American Football Coaches Association Rules Committee (1985-87); AFCA Division II All-America Selection Committee (1988); AFCA Division I All-America Selection Committee; AFCA Summer Manual Committee Committee; AFCA Summer Manual Committee

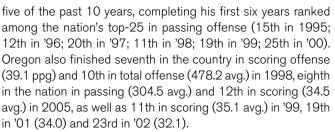
seventh- and ninth-place rankings in the year-end AP and USA Today/ESPN Coaches polls. Last year's 10 wins matched the program's second-best ledger ever and its greatest single-season turnaround in 77 years.

The former California State Chico head coach wasted little time leaving his mark on an Oregon program which snapped a 25-year postseason drought in his first season as an assistant in Eugene, with the Ducks surpassing all previous team scoring records in 1989. But not even his initial six-year association with the university, which resulted in the establishment or equivalency of no less than 40 team and individual single-game and season UO records, could prepare Oregon for what was to follow.

Assuming control over a program which had just won its first undisputed Pacific-10 Conference title in school history and received its first Rose Bowl invitation in four decades, it would have been easier to take a moment to reflect on past accomplishments while breaking in a pair of coordinators new to the program. What resulted was a second-consecutive New Year's Day appearance for the first time in school history as the Ducks equaled the previous season's effort with a nine-win season in 1995. Simply put, no first-year coach in the history of Oregon football had ever won as many games (9-3). No other Oregon coach has equalled the number of single-season school-record victories (9) and then raised the bar to 10 and 11 wins. No other football coach has ever posted winning records in his first nine years of his Oregon tenure. It's obvious that Robert Michael Bellotti has Oregon football well in hand.

The Ducks have averaged better than 400 yards total offense in eight of the past 11 seasons. In addition, Bellotti's teams ranked in the top 25 in the country in three major offensive categories

HEAD COACH



Oregon has scored 30 or more points 100 times during Bellotti's tenure (eight of 12 games in 2005) and his offenses have accumulated close to 79,000 yards (78,901)—the most productive period of its length in school history. Bellotti's teams also have averaged 418.1 yards (3,763) and 27.6 points (248) during their last nine bowl appearances. In addition, only nine quarterbacks have thrown for more than 8,000 yards and pitched for more than 60 touchdowns in Pacific-10 Conference history. Bellotti has coached two of them.


Bellotti has led the school to nine bowl appearances in his 11 years at the helm, tallied eight or more wins in a single season seven times, accumulated the secondmost victories (90) of any program in the Pac-10 during his tenure.

Bellotti's contingents also have gained the reputation for getting better as the season wears on, with the school accumulating a record of 25-10 in regular-season games after Oct. 31.

Yet throughout all the winning and record-setting, the one quality which remains constant for the 55-year-old offensive architect is poise. As a result of the infectious composure filtering down from the top, the Ducks have prevailed in 41 of the 50 games decided by a touchdown or less in Bellotti's

COACHES MIKE BELLOTTI HAS DEFEATED 1995-PRESENT

Barry Alvarez (Wisconsin), Charlie Bailey (Texas-El Paso), Dave Baldwin (San Jose State), Gary Barnett (Colorado), Art Briles (Houston), Mack Brown (Texas), Tom Cable (Idaho), Lloyd Carr (Michigan), Pete Carroll (USC), Fisher DeBerry (Air Force), Mike Dennehy (Utah State), Bill Doba (Washington State), Terry Donohue (UCLA), Karl Dorrell (UCLA), Dennis Erickson (Oregon State), Keith Gilbertson (California, Washington), Paul Hackett (USC), Mike Hankwitz (Arizona), Bobby Hauck (Montana), Walt Harris (Stanford), Pat Hill (Fresno State), Tom Holmoe (California), Nick Holt (Idaho), Dirk Koetter (Arizona State), Jim Lambright (Washington), Sonny Lubick (Colorado State), John Mackovic (Arizona), Steve Mariucci (California), Glen Mason (Minnesota), Ron McBride (Utah), Rick Neuheisel (Washington), Jerry Pettibone (Oregon State), Mike Price (Washington State), Mike Riley (Oregon State), Nick Saban (Michigan State), Chuck Shelton (Pacific), Jackie Sherrill (Mississippi State), Bruce Snyder (Arizona State), Mike Stoops (Arizona), Jim Sweeney (Fresno State), Buddy Teevens (Stanford), Jeff Tedford (California), Lou Tepper (Illinois), Buddy Teevens (Stanford), Jeff Tisdale (Nevada), Bob Toledo (UCLA), Dick Tomey (Arizona), Chris Tormey (Nevada), Tim Walsh (Portland State), Tyrone Willingham (Stanford, Washington)



OREGOD

The Bellotti family (clockwise from left): Sean. Luke. Keri and Mike.

first 132 Oregon head coaching assignments. Serving on the Board of Trustees for the American Football Coaches Association, his passions run much deeper than just the game of football. He sponsors an annual golf tournament, the Mike Bellotti Golf Classic—which raised a record \$98,000 in 2003 in its ninth year.

In addition, he donated \$25,000 to the university's library system in 2002 to kick off the establishment of the Bellotti Family Fund. He carries with him experience as a head coach in one of the nation's most difficult situations -- a Division II football program that granted no scholarships. In five years at Chico State, the Wildcats finished second in the Northern California Conference four straight years, competing against the tradition-steeped national power UC Davis. That was a task made no easier by the fact that he played for the Aggies and is a graduate of the school.

The opportunity to be judged in the Pacific-10 Conference has showcased his coaching ability. In the 1995 Rose Bowl with more people watching the Ducks than at any time in the school's heritage, Oregon gained more yards than the highly publicized offense of Penn State that had emphatically led the nation in total offense in 1994 and boasted three first-round NFL draft selections. Oregon, led by the game's co-MVP Danny O'Neil, set or tied 15 Rose Bowl records and the Ducks finished the day with 501 yards in total offense. Its sophisticated game plan kept the unbeaten Nittany Lions off balance all afternoon.

Born in Sacramento, Calif., he became the eighth head coach at Oregon since World War II almost six years to the day after assuming the role as the University's offensive coordinator in 1989. He was the fourth offensive coordinator under Rich Brooks and easily the most productive. The Ducks gained more than 4,000 yards in total offense three times in Bellotti's tenure as coordinator, averaging 4,044 yards per year and posting a 39-32-0 record during his six-year assistant coaching stint.

It's to the head coach's credit too, that the 1995 offense averaged more than 400 yards of offensive firepower for the first time since Bellotti's first season as coordinator in 1989.

HEAD COACH



What They're Saying About Mike Bellotti and the Ducks

"He made the dramatic move of burning down his own offense, the trademark offense he'd used at Oregon since 1989, and that had produced so many school records and three Pac-10 titles. It was, in retrospect, a crystal-clear message that things were going to change at Oregon following the 2004 season."

- Ron Bellamy, Eugene Register-Guard

"While many coaches who aren't terribly smart think they know everything, Bellotti actually is smart but remains open minded and willing to grow. Consider: One of the best offensive minds in the country was willing to re-write his playbook. And it worked. The uniforms? Garish, yes, but they also say something substantive about Bellotti. They say: 'Here's a guy who's not afraid to take chances and to listen to young people instead of allowing grumpy, know-it-all fans and reporters to hold sway."

- Ted Miller, Seattle PI

"The Ducks have a history of plugging in another quarterback and watching the system work."

- Bob Clark, The Sporting News

"The offense is cool and the guys on defense aren't afraid to get their Nikes dirty."

— Lindy's

"Mike Bellotti is the best coach no one knows about." — Dennis Dodd, *CBS SportsLine.com*

"Oregon coach Mike Bellotti is considered one of the best X-and-O men in the country."

- Bob Cunningham, thehuddle.com

"Part of Bellotti's talent is that he hires good assistants and let's them coach. Bellotti has the confidence to give coordinators real responsibility."

- Brian Meehan, Oregonian


"Oregon is the program that changed the whole feel of the Pac-10 in the '90s. The Ducks blazed the way for the Washington States and Stanfords and everybody else, showing that not only the big three of USC, UCLA and Washington can become league champs and bowl game regulars...perhaps most significantly, they put the rest of the league on notice by ramping up its facilities (building the first indoor practice facility), forcing others to try to keep pace."

- Anthony Gimino, Lindy's

"If you look at all the offensive coordinators over the years that have come through Eugene, it all started with Mike Bellotti. He has an aggressive nature with the play calling, which I appreciate." — Kirk Herbstreit, ESPN Analyst

Year-by-Year Head Coaching Record

Year So	:hool	Overal	I Confer	ence Finish
1984 Cł	nico State	4-5-1	2-3-1	T4th
1985 Cł	nico State	4-4-1	3-1-1	2nd
1986 Cł	nico State	7-3-0	4-1-0	2nd
1987 Cł	nico State	3-6-0	3-2-0	2nd
1988 Cł	nico State	3-7-0	3-2-0	2nd
Chico Sta	te Record	21-25-2	15-9-2	
1995 Or	egon	9-3-0	6-2-0	Зrd
1996 Or	egon	6-5-0	3-5-0	T5th
1997 Or	egon	7-5-0	3-5-0	T7th
1998 Or	egon	8-4-0	5-3-0	T3rd
1999 Or	egon	9-3-0	6-2-0	T2nd
2000 Or	egon	10-2-0	7-1-0	T1st
2001 Or	egon	11-1-0	7-1-0	1st
2002 Or	egon	7-6-0	3-5-0	8th
2003 Or	egon	8-5-0	5-3-0	T3rd
2004 Or	egon	5-6-0	4-4-0	T5th
2005 Or	egon	10-2-0	7-1-0	2nd
Oregon R	ecord	90-42-0	56-32-0	
Career To	tals	111-67-2	66-41-2	



COACHES

*inactive



PAC-10 COACHES BY WINS, ALL GAMES 1995-present Coach, Team (Years) W н Т Mike Bellotti, Oregon (11) 42 90 0 Pete Carroll, USC (5) 54 10 0 *Bob Toledo, UCLA (7) 50 32 0 *Mike Price, Washington State (8) 47 0 48 45 Ty Willingham, Stanford (7)/Wash. (1) 46 1 26 0 *Bruce Snyder, Arizona State (6) 43 *Dick Tomey, Arizona (6) 41 29 0 Dirk Koetter, Arizona State (5) 28 0 33 Jeff Tedford, California (4) 33 17 0 *Rick Neuheisel, Washington (4) 33 16 0 *Dennis Erickson, Oregon State (4) 31 17 0 *Jim Lambright, Washington (4) 30 17 1 Mike Riley, Öregon State (5) 28 30 0 Karl Dorrell, UCLA (3) 22 15 0 *John Robinson, USC (3) 21 13 1 Bill Doba, Washington State (3) 19 16 0 *Paul Hackett, USC (3) 18 0 19 0 *Tom Holmoe, California (3) 16 39 *Buddy Teevens, Stanford (3) 10 13 0 0 *Keith Gilbertson, Cal. (1)/Wash. (2) 10 24 0 *John Mackovic, Arizona (2) 9 14 *Terry Donohue, UCLA (1) 7 5 0 0 Mike Stoops, Arizona (2) 6 16 *Steve Mariucci, California (1) 6 6 0 0 *Jerry Pettibone, Oregon State (2) З 19 *Mike Hankwitz, Arizona (1) 2 10 0

PAC-10 COACHES BY WINS, CONFERENCE


1995-present						
Coach, Team (Years)	W	L	Т			
Mike Bellotti, Oregon (11)	56	32	0			
Pete Carroll, USC (4)	40	5	0			
Ty Willingham, Stanford (7)/Wash. (1)	33	31	0			
*Bob Toledo, UCLA (7)	32	24	0			
*Bruce Snyder, Arizona State (6)	30	18	0			
*Mike Price, Washington State (8)	28	36	0			
*Dick Tomey, Arizona (6)	24	24	0			
*Rick Neuheisel, Washington (4)	23	9	0			
*Jim Lambright, Washington (4)	22	9	1			
Jeff Tedford, California (4)	20	12	0			
*Dennis Erickson, Oregon State (4)	18	14	0			
Dirk Koetter, Arizona State (5)	17	23	0			
Mike Riley, Oregon State (5)	14	26	0			
Karl Dorrell, UCLA (3)	14	10	0			
*John Robinson, USC (3)	13	10	1			
*Paul Hackett, USC (3)	10	14	0			
Bill Doba, Washington State (3)	10	14	0			
*Tom Holmoe, California (3)	8	26	0			
*Keith Gilbertson, Cal. (1)/Wash. (2)	7	18	0			
*Buddy Teevens, Stanford (3)	5	19	0			
*Terry Donohue, UCLA (1)	4	4	0			
Mike Stoops, Arizona (2)	4	12	0			
*Steve Mariucci, California (1)	3	5	0			
*John Mackovic, Arizona (2)	3	13	0			
*Keith Gilbertson, California (1)	2	6	0			
*Jerry Pettibone, Oregon State (2)	1	15	0			
*Mike Hankwitz, Arizona (1)	1	7	0			
*inactive						

His influence proved to be even more successful in 1998 as the Ducks' 5,795 yards and 59 scores eclipsed the school's standards for total offense and touchdowns for the third time in as many years.

During his Oregon tenure, Bellotti has been influential in the development of four Pacific-10 all-conference quarterbacks—Bill Musgrave in 1990, O'Neil in 1994 (who completed his career

as the Rose Bowl co-MVP), Akili Smith in 1998 (Oregon's first Pac-10 offensive player of the year in league history) and Joey Harrington in 2001 (Pac-10 offensive player of the year and a Heisman Trophy finalist). In addition, his system has been conducive to two quarterbacks each passing for over 1,000 yards in the same season on three separate occasions (1996, 1997 and 1999) — a feat that had never been accomplished in school history prior to Bellotti's arrival. While the faces have changed, Bellotti's system has been responsible for Oregon ranking among the nation's top-20 in passing offense seven of the last 13 years under nine different quarterbacks as well as five different coordinators. Oregon led the Pacific-10 Conference in scoring his initial year as offensive coordinator in 1989 as well as atop the league in passing in his first year as head coach. Following Oregon's 1989 Independence Bowl trip, Bellotti coached the North offense in the Blue-Gray all-star classic in Montgomery, Ala., on Christmas Day. It was an honor that was duplicated in December 1996 when he was chosen to head the North's defense. He was an assistant coach in the East-West Shine Game in January 1999 and head coach of the West squad for the 2002 game. He also was selected as head coach of the West squad in the 2005 Hula Bowl.

Bellotti's indoctrination as a head coach took place in five



HEAD COACH



seasons at Chico State (1984-88), where he posted a 21-25-2 overall record and a 15-9-2 mark in the Northern California Athletic Conference. He was selected as the league's coach of the year in 1986 when the Wildcats ranked nationally in total offense and finished 7-3-0 with a No. 10 national rating.


A native of Concord, Calif., Bellotti was a 1973 graduate of UC Davis as an honors student majoring in physical education with a combined minor in math and chemistry. He was a second-team all-Far West Conference tight end as a junior and at

Bellotti is tied for ninth all time in conference wins (56-32) while only four former league mentors (John Robinson, Don James, Terry Donahue and Larry Smith) were able to post more conference triumphs than Bellotti in their first 10 years in the Pac-10.

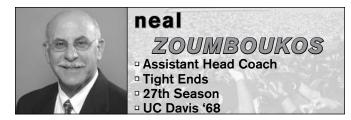
wide receiver as a senior. He also began his coaching career at Davis as head coach of the JV and receivers coach in addition to coaching the JV baseball squad.

After four years, he moved to Cal State-Hayward as offensive coordinator for two seasons before a one-year stint in the same capacity at Weber State. He returned to Hayward the next year and obtained his master's degree in physical education during a four-year stay before being selected head coach at Chico State in 1984.

Bellotti (12-21-50) has three children; Luke (3-16-85), Keri (10-29-86) and Sean (3-31-94). His oldest son, Luke, is a walkon junior kicker for the Ducks.



CAREER HEAD COACHING RECORD VS. ALL OPPONENTS							
Team	W	L	Т	Team	w	L	т
Air Force	1	0	0	Montana	1	0	0
Arizona	10	1	0	Nevada	4	Õ	Õ
Arizona State	5	6	0	Oklahoma	0	2	Õ
British Columbia	2	0	0	Oregon State	7	4	Õ
California	7	1	0	Pacific	1	0	Õ
California Davis	0	5	0	Portland State	1	Õ	Õ
California Santa Barbara	0	1	0	St. Mary's	3	2	Õ
Cal Poly	0	2	0	San Diego	1	0	Õ
Cal State Hayward	3	1	1	San Francisco State	4	0	1
Cal State Sacramento	1	4	0	San Jose State	1	0	0
Colorado	1	2	0	Santa Clara	1	4	0
Colorado State	1	0	0	Sonoma State	4	1	0
Eastern Washington	0	1	0	Stanford	5	4	0
Emporia State	0	1	0	Texas	1	0	0
Fresno State	4	0	0	Texas-El Paso	2	0	0
Humboldt State	4	1	0	UCLA	5	5	0
Idaho	3	0	0	USC	4	4	0
Idaho State	0	2	0	Utah	3	1	0
Illinois	1	0	0	Utah State	1	0	0
Indiana	0	1	0	Wake Forest	0	1	0
Michigan	1	0	0	Washington	6	4	0
Michigan State	1	1	0	Washington State	7	4	0
Minnesota	1	1	0	Wisconsin	1	1	0
Mississippi State	2	0	0				



Epitomizing the stability of the university's football program is 27th-year Oregon assistant Neal Zoumboukos, with the team's associate head coach beginning his second straight year coaching the tight ends while overseeing the Ducks' special teams play.

Now is in his 39th year overall in the collegiate coaching ranks, the dean of the Pacific-10 Conference assistants spent all but one of his first 25 years on the Oregon staff tutoring its offensive line. His flexibility was no better demonstrated by playing a role in the development of NFL lineman Adam Snyder,, who was chosen as the Pac-10's top offensive lineman in 2004, as well as honing the skills of tight end Josh Wilcox, who established the school's one-game record for most receptions by a tight end (11) in the 1995 Rose Bowl.


Zoumboukos has encountered a great deal of success as an on-the-field technician as well as a recruiter. Under his watchful eye in 2000 and 2001, his unit paved the way for Oregon's eighth and ninth 1,000-yard rushers in Maurice Morris and Onterrio Smith. In 2002, the line helped Smith join Morris as the only Ducks to rush for 1,000 yards in back-to-back seasons. In 2003, the Duck line helped anchor an offense that ranked second in the conference in red zone scoring (85.7 percent). In 2004, the offensive line helped running back Terrence Whitehead rush for 1,144 yards, good for second in the Pac-10. As a team, Oregon rushed for over 140 yards per game eight of the previous nine seasons in addition to leading the Pac-10 in fewest quarterback sacks allowed in 2001, 2000 and 1999 before lending his expertise elsewhere.

In 2001, his pupils were responsible for aiding the program's best running attack since 1980, with the Ducks' 196.5 yards per game ranking 25th in the country. In 2002, the Ducks again ranked second in the conference in rushing (147.3 avg.) and featured yet another Pac-10 first-team selection in Smith, while center Dan Weaver was awarded second-team honors.

The 60-year-old Zoumboukos has instilled a work ethic that has benefitted his pupils long after their football careers have ended. He possesses a passion that has prompted many of his former players to follow in their mentor's footsteps into the coaching profession.



Standing (L-R): Dylan (grandson), Derek (son), Dana (daughter-in-law), Peter (son), Amy (daughter-in-law), Amanda (granddaughter), Lance (son). Sitting: Neal, Yvonne and Samantha (granddaughter) Zoumboukos



OREGOD

Zoumboukos was charged with additional duties as administrative assistant in 1983. He was further elevated to assistant head coach during the spring of 1990, and also assumed many department administrative tasks during former head coach Rich Brooks' two-year stint as athletics director (1992-94).

A graduate of UC Davis, Zoumboukos coached in two different stretches at his alma mater for eight seasons. Following a three-year stint at San Francisco, he returned to Davis where the Mustangs won seven straight Far West Conference championships and were ranked No. 1 in Division II in 1977.

Zoumboukos File

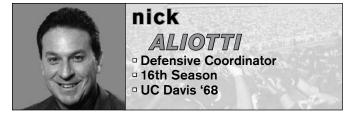
Born: May 13, 1946, in San Francisco, Calif.

Personal: Wife, Yvonne, and three sons: Derek (8-9-64), Lance (3-21-70) and Peter (5-25-84)

Education: M.A. in Physical Education, San Francisco State, 1972; B.A. in History, UC Davis, 1968; St. Ignatius (San Francisco, Calif.) High School, 1964

Coaching Career - 39th Year: Assist. Head Coach/Tight Ends, Oregon (1994; 2005-pres.); Assist. Head Coach/Offensive Line, Oregon (1995-2004); Assist. Head Coach/Offensive Line, Oregon (1990-93); Offensive Line, Oregon (1980-89); Offensive Line, Oregon State (1979); Offensive Line, UC Davis (1975-78); Offensive Backs/Tight Ends, UC Davis (1974); Assist. Offensive Line, UC Davis (1972-73); Offensive Coordinator/Running Backs/Quarterbacks, San Francisco (1971); Defensive Coordinator/Secondary, San Francisco (1969-70); Linebackers, UC Davis (1968)





Now in his third stint with the Ducks, Nick Aliotti continues to mentor the Oregon defense with a familiarly aggressive, and always innovative flair.

Credited with orchestrating the "Gang Green" defense that helped propel Oregon to the Rose Bowl following the 1994 season, Aliotti is one of the school's most popular assistants in recent memory. Returning to the position prior to the 1999 season where he enjoyed hisgreatest success, the energetic Aliotti is in his 16th overall campaign with the Ducks in addition to his one season heading the defense at UCLA and three years in the NFL.

Despite failing to attract the attention that surrounded the '94 conference championship campaign, last season's defensive coaching effort may have been one of his best. Oregon led the conference in total defense (357.7 avg.) for the first time since 1958, and in passing defense (223.8) for the second time in six seasons. The Ducks also allowed their fewest points per game (23.2 avg.) in four years and ranked 10th in the country in turnover margin, thanks in part to 23 interceptions (Oregon's since 1968) -- the second-most in the country in 2005.

Employing a philosophy of focusing on opponents' running game, he helped Oregon rank 16th nationally against the run (107.1 avg.) in 2003. In 2004, the Ducks remained strong against the run, ranking 27th nationally (122.9 avg.). During the Ducks' Fiesta Bowl season of 2001, Oregon limited teams to 115.3 avg. against the run -- its best since its 1994 Rose Bowl year -- while ranking second in the league. For his efforts that season, Aliotti was rewarded by being an AFLAC National Assistant Coach-of-the-Year recipient. In his first season in his current stint in Eugene in 2000, the Ducks led the Pac-10 in passing defense and stood second in scoring defense.

Under his guidance, Oregon's defense has held five of its opponents at 100 yards or less per game rushing in five of the last six years and four foes to the century mark last season. However, few performances may have been more impressive than limiting No. 3 Michigan to a paltry -3 rushing yards in the 31-27 upset of the Wolverines in 2003. Another equally impressive performance included limiting the ground attack of Colorado to just 49 yards in the 2002 Fiesta Bowl triumph. In 2004, the Ducks' defense stood tall against Stanford, holding the Cardinal to -8 yards rushing in a 16-13 Oregon victory in Palo Alto, Calif.

The 52-year-old's additional career highlights include taking a



Nicole, Nick, Kathryn and Michael Aliotti



unit ranked eighth in the Pac-10 in defense in the first year of his previous Oregon tenure in 1993 and molding it into one that ranked among the nation's top-20 defending the run (12th, 112.4 ypg avg.), pass (14th) and in scoring defense (20th, 17.7 avg.). He also helped design defenses which finished among the top 20 nationally in one of four major defensive categories on 10 occasions.

During his 15 years on the Oregon staff, Alliotti has coached 21 defensive players selected in the NFL draft, including 2004 draftees, second round defensive tackles Igor Olshansky and Junior Siavii and sixth-round pick, free safety Keith Lewis.

After his departure following the school's first outright Pac-10 title ever and its first Rose Bowl appearance in 37 years, the Northern California native served as a defensive assistant and special teams coach with the St. Louis Rams from 1995-97 before returning to the collegiate ranks in 1998.

As a player, Aliotti was a three-year letterman as a running back at UC Davis, earning freshman team MVP honors in 1972 and Far Western Conference accolades his senior season.

This marks his fourth tour of duty alongside Mike Bellotti, with the duo first coaching together at their alma mater in 1976, followed by four years at Chico State and the previous Oregon tenure (1989-94).

Aliotti File

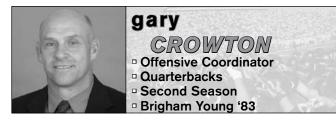
Born: May 29, 1954, in Walnut Creek, Calif.

Personal: Wife, Kathryn, son, Michael (3-11-82), and daughter, Nicole (5-24-86)

Education: B.S. in Physical Education, UC Davis, 1976; Pittsburg (Calif.) High School, 1972

Coaching Career - 31st Year: Defensive Coordinator, Oregon (1999- present); Defensive Coordinator/Secondary, UCLA (1998); Defensive Assistant/Special Teams, St. Louis Rams (1995-97); Defensive Coordinator/ Secondary, Oregon (1993-94); Outside Linebackers, Oregon (1988-92); Offensive Coordinator/Line, Chico State (1984-87); Running Backs, Oregon State (1980-83); Graduate Assistant, Oregon (1978-79); Running Backs, UC Davis (1976-77)





Gary Crowton wasted no time in making his presence felt on an Oregon offense in need of a transfusion as he played a major role in the transformation of an attack that finished his initial year in Eugene among the best in school history. Yet the results weren't much different than those accumulated in seven years as a head coach at the Division I level and seven previous seasons as a collegiate and NFL offensive coordinator.

Armed with the reputation of producing some of the most exciting and productive offenses in the country, the 48-year-old Orem, Utah, native assisted in elevating the Ducks among the top 20 in the country in passing (8th), scoring (12th) and total offense (18th), in addition to the refinement of quarterback Kellen Clemens to levels surpassed by few in the nation prior to his season-ending injury. Oregon's 304.5 passing yards and 34.5 points per game proved to be the second-best marks in school history, trailing only those posted in 1998.

Only four times was Oregon held under 30 points in 2005, with the Ducks managing to prevail on two of the occasions.

His talents ran far beyond his experience coaching one-back offensive schemes that excelled at putting pressure on the opposition. His quarterback development skills were most evident when he was forced to successfully prepare a tandem of relatively untested quarterbacks late in the season which resulted in Oregon winning four of its final five games.

For his efforts Crowton was one of six finalists for the Broyles Award, annually given to the top collegiate assistant football coach in the country.

Crowton arrived at Oregon in time for the 2005 spring drills after accumulating a 47-36 record in stints as a head coach at BYU (2001-04) and Louisiana Tech (1996-98), as well as two years as offensive coordinator with the Chicago Bears (1999-2000) in the National Football League.

In his first year guiding the Cougars, Crowton devised an aggressive attack which led the nation in total offense (542.9 avg.) and scoring (46.8 avg.), while BYU finished 2001 with a 12-2 record and a Mountain West Conference championship. For his efforts, he was named conference and district coach of the year. During his head-coaching tenure in Provo, the Cougars averaged better than 409 yards of total offense while tallying a 26-23 ledger.



Top: Toriana, Gary, Malen and Janessa; Middle: Quinn and Mikauli Bottom: Macloud

In 1999 with the Chicago Bears, his offense ranked third in the NFL in passing (258.5 avg.) and established a franchise record with 4,136 yards through the air, as well as eighth in the league in total offense (345.2 avg.).

In three seasons as head coach at Louisiana Tech, Crowton built an offenses that tallied 12,745 yards (374.9 per game avg.) and 115 touchdowns passing. In his final season, the



Bulldogs passed for a school-record 4,943 yards while leading the country in passing (432.1 avg.) and finishing second in total offense (542.0 avg.). Louisiana Tech also scored 50 or more points in eight of 12 games in 1998 while eclipsing 300 yards passing on 10 occasions.

In 1997, Louisiana Tech ranked third in the country in both passing (360.5 avg.) and total offense (496.0 avg.). He accumulated a record of 21-13 at the Ruston, La., school, including a 9-2 slate in 1997.

Crowton began his 24-year coaching career as a student assistant under LaVell Edwards in 1982 at BYU, where he earned his bachelor's degree in physical education in 1983. He proceeded to serve as secondary coach at Snow (Utah) Junior College in 1983 before becoming offensive coordinator at the school for the next three seasons. During his stint, he helped lead Snow to the National Junior College Athletic Association national championship in 1985.

He then served as passing game coordinator at Western Illinois for one year (1987), followed by offensive coordinator at New Hampshire (1988-90), quarterbacks coach at Boston College (1991-93), co-offensive coordinator at Georgia Tech (1994), and offensive coordinator at Louisiana Tech (1995). Crowton was elevated to head coach the following year.

Among the standouts he has tutored are Luke Staley, who was the recipient of the Doak Walker Award as the nation's top running back and led the nation in scoring at BYU in 2001; Troy Edwards, Louisiana Tech's 1998 Biletnikoff Award honoree as the top collegiate receiver in the country; Louisiana Tech quarterback Tim Rattay, who finished 10th in balloting for the Heisman Trophy in 1999; and Glenn Foley, who finished fifth in the Heisman Trophy voting in 1993.

The former all-league quarterback at Orem High School earned All-America acclaim at Snow Junior College before completing his football career as a quarterback, wide receiver and defensive back at Colorado State in 1978. He then ran track for one year at Idaho State before earning his degree at BYU.

Crowton File

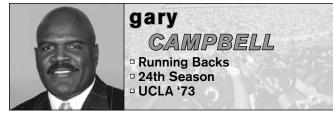
Born: June 14, 1957 in Provo, Utah

Personal: Wife, Maren, four daughters, Tara (6-27-88), Jenessa (1-7-91), Mikauli (4-28-96) and Toriana (4-14-00), and three sons, Dane (9-11-86), Quinn (4-29-94) and Macloud (2-15-02)

Education: B.S. in Physical Education, Brigham Young, 1983; Orem (Utah) High School, 1975

Coaching Career - 19th Year: Offensive Coordinator, Oregon, (2005-present); Head Coach, Brigham Young (2001-04); Offensive Coordinator, Chicago Bears (1999-00); Head Coach, Louisiana Tech (1996-98); Offerensive Coordinator, Louisiana Tech (1995); Co-Offensive Coordinator, Georgia Tech (1994); Quarterbacks, Boston College (1991-93); Offensive Coordinator, New Hampshire (1988-90); Passing Game Coordinator, Western Illinois (1987); Offensive Coordinator, Snow (Utah) Junior College (1984-86); Secondary, Snow Junior College (1983); Student Assistant, Brigham Young (1982).





If his players are a reflection on a coach, then Gary Campbell has logged an outstanding 23-year career working with Oregon's offensive backs. In the pass-happy Pacific-10 Conference, he has helped Oregon keep the alternative prominent in the Ducks' attack while priding himself in the expansion of his pupils' talents beyond just one dimension.

Among the school's ten 1,000-yard single-season rushers, Campbell has coached eight of them. Yet a pair of those running backs also tallied more than 50 receptions in one year.

No better example of that flexibility can be offered than Terrence Whitehead. In 2004, Whitehead rushed for 1,144 yards, good for second in the Pac-10. The following season, his talents as a receiver were utilized as an extension of the Ducks' running game as the program's second-leading rusher of all time caught 52 passes for 490 yards to compliment his 679 yards on the ground. He became only the second player in school history to accumumulate 100 or more yards rushing and receiving in the same game.

In 2003, despite not producing a 1,000-yard rusher, the Ducks still managed to finish fourth in the Pac-10 in rush offense.

Since 1997, Oregon running backs have produced 48 100-yard rushing performances.

In addition to his responsibilities coaching Oregon's running backs, Campbell was in charge of the team's kickoff return game which led the Pac-10 (9th in the country) as well as featured the nation's top individual kickoff returner in Jonathan Stewart (33.67 avg.).

Campbell's tutelage helped Onterrio Smith (2001, '02), Maurice Morris (2000, '01) and Reuben Droughns (1999) become the seventh, eighth and ninth 1,000-yard rushers in Oregon history -- the first time the Ducks ever boasted of consecutive 1,000-yard ground-gainers. Droughns and Smith were honored as his fourth and fifth, first-team all-conference pupils in 1995 and 2002. Morris, a second-round NFL pick in 2002, became the first back-to-back 1,000-yard rusher in school history, and Smith, another NFL draft choice, followed suit in 2001 and '02.

The Ennis, Texas, native's efforts have been extremely visible in the school's record books. Ten of the Ducks' top-11 single-season rushing totals have been recorded by Campbell proteges. Campbell's backs own Oregon's top four career rushing totals and eight of



Phillis McKinney, Janee, Alola, Bryan, Gary and Traci Campbell



its top-10. In addition, Smith set the school single-game rushing record under Campbell's watch, gaining 285 yards at Washington State in 2002.

A proponent of the importance of developing running backs' allaround game, he successfully tutored the school's first conference rushing champion in 26 years and single-season rushing leader Saladin McCullough. One of the Ducks' best tailbacks ever also established a school record by rushing for 15 TDs in only seven games in 1996 and equaled a Pac-10 record with five touchdowns in one outing. In 1995, Campbell brought the potentially outstanding career of senior tailback Ricky Whittle to fruition. Whittle crushed Oregon's one season all-purpose yardage record prior to McCullough bettering it, and became the program's first running back ever to haul in 50 passes.

In 1998, he honed the talents of Droughns into becoming the first player in school history to rush for better than 200 yards in more than one game in the same season before injuries halted his ascension as one of the nation's best.

A former starting fullback at UCLA, the 53-year-old Campbell came to Oregon in 1983 after one season at Pacific.

In addition to his playing days at UCLA in the early 1970s, where he scored two touchdowns in one of Oregon's biggest victories ever (1970, 41-40), he was a graduate assistant for the Bruins in 1976-78.

Since coming to Oregon, Campbell has furthered the careers of countless talents, including former 11-year NFL veteran Derek Loville. Tony Cherry and Loville were both Pacific-10 Conference rushing runners-up during their collegiate career, while McCullough and Droughns averaged better than 100 yards per game during their collegiate tenures.

Campbell File

Born: Feb. 15, 1951, in Ennis, Texas

Personal: Wife, Alola, three daughters, Phillis McKinney (1-3-67), Traci (2-1-83) and Janee (10-25-87), and one son, Bryan (6-18-84)

Education: B.A. in Sociology, UCLA, 1973; Ennis High School, 1969

Coaching Career - 31st Year: Running Backs, Oregon (1983- present); Running Backs, Pacific (1982); Running Backs, Howard (1981); Running Backs, Southern University (1979-80); Graduate Assistant, UCLA (1976-78)





Robin Pflugrad begins his first season coaching the Ducks' wide receivers after spending the past five years mentoring the tight ends and serving as recruiting coordinator at Washington State.

The 47-year-old Eugene native, who was elevated to the Cougars' assistant head coaching position in 2003, brings with him 26 years of coaching experience -- 25 of those at the collegiate level -- as well as 11 seasons of experience in the Pacific-10 Conference under his belt. The 1976 North Eugene High School graduate returns to his hometown in a professional capacity for the first time since 1981 but is enjoying his first association with the University of Oregon.

While at Washington State, Pflugrad was responsible for coordinating the recruiting efforts of its 2004 class which was considered its most decorated in school history. Among his many successful pupils was the Pacific-10 Conference's second-team all-league tight end from a year ago, Troy Bienemann. During his tenure, the Cougars paced the league in passing offense in 2001.


Throughout his career, he has played a role in the development of seven quarterbacks or receivers who have claimed All-America acclaim, 27 all-conference honorees, 152 academic all-conference student-athletes and 12 academic All-Americans. He coached with two schools (Arizona State in 1996; Washington State in 2002) that represented the Pac-10 in the Rose Bowl.

He began his coaching career as a graduate assistant at Portland State in 1980 before spending one year as a receivers and secondary coach at South Eugene High School in 1981. Pflugrad returned to Portland State for a four year-stint in 1982, first as a part-time assistant coach and director of football promotions and later as a full-time assistant working with wide receivers and tight ends.

From there he migrated to the University of Montana (1986-94) to work with the quarterbacks, running backs and wide receivers, and was promoted to assistant head coach in 1991. Among his standouts was Dave Dickenson, who won the Walter Payton Award (given to the most outstanding player in NCAA Division I-AA), broke 25 school records and three national marks, and came close to helping the Grizzlies beat the Ducks in Eugene in 1993. (Oregon won, 35-30.)

He helped lay much of the foundation for the 1994 Montana team which claimed the NCAA I-AA national championship.

Pflugrad moved to Arizona State (1995-2000) as recruiting coordinator and receivers coach, tutoring the likes of two-time first-



Marlene, Aaron, Amanda and Robin

team all-conference standouts Keith Poole and Todd Heap, as well as the school's single-season receiving leader, Shaun McDonald. The Sun Devils led the Pac-10 in rushing offense in 1996 and '97; total offense and scoring in 1996; and passing offense in 2000.

He spent the spring of 2001 as offensive coordinator and assistant head coach at Northern Arizona before receiving his opportunity at Washington State prior to the 2001 season.

The 1980 Portland State graduate in business administration earned All-America honors as a wide receiver and team captain as a senior in 1979.



Pflugrad File

Born: November 29, 1958 in Portland, Ore.

Personal: Wife, Marlene, one son Aaron; one daughter, Amanda

Education: B.A. in Business Administration, Portland State, 1980

Coaching Career - 26th year: Wide Receivers, Oregon (2006present); Assistant Head Coach/Tight Ends/Recruiting Coordinator, Washington State (2001-2005); Assistant Head Coach/Offensive Coordinator, Northern Arizona (2001); Wide Receivers/Recruiting Coordinator, Arizona State (1995-2000); Assistant Head Coach/Quarterbacks/Wide Receivers, University of Montana (1991-1994); Wide Receivers/Running Backs, University of Montana (1986-1990); Director of Football Operations, Portland State (1982); Wide Receivers/Tight Ends, Portland State (1983-1985); Wide Receivers, South Eugene High School (1981); Graduate Assistant, Portland State (1980)





The return of Michael Gray to his alma mater as defensive line coach in 2005 helped instill an aggressive demeanor and toughness to a unit which gave up fewer touchdowns on the ground than any other school in the Pacific-10 Conference and tied for 18th in the country in fewest rushing touchdowns allowed.

The Ducks' former two-year starting defensive lineman benefitted from a group of experienced returnees yet added his own touch to a contingent which included tackle Haloti Ngata becoming the school's first consensus All-American in 43 years.

The 14th-year veteran in the collegiate and professional coaching ranks came to Oregon following two years as defensive line coach at the University of Kentucky, where he served a second coaching stint under his former college mentor Rich Brooks. The 46-year-old Gray has encountered tremendous success in 10 years of coaching at the Division I level, including seven seasons of experience in the Pac-10 Conference. Over the last eight campaigns, the Baltimore, Md., native has been responsible for the development of six first-team all-conference standouts, as well as one league defensive player-ofthe-year, in addition to assisting with the structuring of units which twice ranked among the top 15 in the country in rushing defense since 2000.

He enjoyed a bulk of his notoriety in six seasons as defensive line coach at Oregon State (1997-2002) when the school went to three bowl games in his final four seasons there. In 2000, Oregon State led the Pac-10 in total defense (314.4 avg.) and scoring defense (18.5 avg.), while ranking second against the run (93.1 avg.). On a national scale, the defense finished 20th, 19th and 13th, respectively, with the Beavers capping their 11-1 record with a 41-9 Fiesta Bowl rout over Notre Dame.

In 2002, he assisted units that ranked second in the league in total defense (11th nationally) and scoring defense (t27th), as well as third in rushing defense (9th).

A year ago, Oregon led the Pac-10 in total defense (357.7 avg.) and pass defense (223.8 avg.) while finishing third in scoring defense (23.2) and fourth against the run (133.9 avg.). Ngata led the Pac-10 in tackles among interior linemen (61) as well as was named team MVP.

At Kentucky, Gray played a role in the overall improvement of the defense in 2003 over the previous year, with Sweet Pea Burns earning first-team all-Southeastern Conference accolades while leading the league in tackles for loss, and Lamar Mills' selection



Susan, Parker and Michael Gray



as a first-team Freshman All-American. In 2004, Ricky Abren was named a second-team Freshman All-American.

Gray broke into the coaching ranks as an assistant for two years with British Columbia of the Canadian Football League (1993-94), where he was associated with winning a Grey Cup championship in 1994, before migrating to Weber State (1995) and the St. Louis Rams (1996) of the National Football League.

Gray first joined the Ducks in 1981 as a junior college All-American from West Hills (Calif.) College before graduating from Oregon with a bachelor's degree in Recreation and Park Management in 1984. Following his first season, he was the recipient of the Len Casanova Award as the program's top newcomer. He completed his Oregon career (1981-82) recording 78 tackles and recovering two fumbles.

He continued his playing career as a two-time all-conference pick during eight years in the CFL with British Columbia (1985-86) and Winnipeg (1987-92). Along the way, Gray played for teams that won three Grey Cup Championships (British Columbia in 1985; Winnipeg in 1988, 1990) in addition to being named the league's Most Outstanding Rookie in 1985 and Grey Cup Defensive Player of the Game in '88.

Gray File

Born: February 11, 1960 in Baltimore, Md.

Personal: Wife, Susan, one son, Parker (12-27-92)

Education: B.A. in Recreation and Park Management, Oregon, 1984

Coaching Career - 14th Year: Defensive Line, Oregon (2005-present); Defensive Line, Kentucky (2003-04); Defensive Line, Oregon State (1997-02); St. Louis Rams (1996-1997); Weber State (1994-1995); Assistant Coach, British Columbia Lions (CFL), (1993-94)



Steve Greatwood embraced his return to coaching the Ducks' offense line a year ago -- a position he previously held for 13 of his first 25 years in the profession -- as he begins his 22nd season on the staff of his alma mater. The Eugene native returned to Oregon as its defensive line coach prior to the 2000 season following a five-year hiatus, two of which he spent coaching in the NFL.

The 47-year-old Greatwood was an integral part of Oregon's coaching staff for the first 15 seasons of his career that concluded with a berth in the 1995 Rose Bowl, and concentrated his efforts on the offensive line from 1982-94. That included the last six years of his previous tenure with the Ducks working with then-offensive coordinator Mike Bellotti.

His impact on the offensive line paid immediate dividends as he molded a relatively inexperienced group that included only two returning starters into one that was forced to quickly adapt to a new offensive scheme. The result was an offense which improved from 10th to third in the Pacific-10 Conference in quarterback sacks allowed last season (20) as well as ranked among the top 20 in the country in three of four major offensive categories.

Two of Greatwood's offensive linemen were recipients of allleague accolades a year ago, with center Enoka Lucas attracting second-team honors and redshirt freshman Max Unger honorable mention acclaim as well as Freshman All-America kudos.

While overseeing the defensive line in 2004, the Ducks held their opponents to 122.1 yards per game on the ground -- the fifth consecutive season under Greatwood the UO defensive line has helped hold its opponents under 125 yards per game rushing.

In 2003, the Duck defensive line helped post a 16th national ranking against the run (107.1 ypg.), highlighted by three all-league defensive linemen (Junior Siavii, Igor Olshansky and Devan Long). Both Olshansky and Siavii were drafted in the second round of the 2004 NFL draft.


Oregon's rushing defense ranked first in the conference in 2000 (118.2 avg.) and second in 2001 (115.3 avg.), while the 2002 unit allowed 118.2 yards per game to rank 25th nationally, thanks to all-conference picks Haloti Ngata and Olshansky.



Emmy, Sheri, Kallie, Steve and Tessa Greatwood

Greatwood's defensive lines have held opponents to negative rushing yards on four occasions in the five seasons, including -3 net yards by No. 3 Michigan in 2003, and limited a Colorado team that came into the 2002 Fiesta Bowl ranked eighth in the country in rushing (228.5 avg.) to only 49 yards.

Following the 1994 season and Oregon's Pacific-10 Conference championship,



OREGOD

Greatwood departed with former Ducks' head coach Rich Brooks to coach the offensive line and tight ends with the St. Louis Rams. He rejoined the collegiate ranks in 1997 at Maryland before returning to the West Coast the following year and heading the offensive line at USC. During his stay with the Trojans, Oregon's former three-year starting offensive guard aided in the development of two-time allconference lineman and All-American Travis Claridge — a secondround NFL draft pick.

In addition to his various coaching duties along the offensive line, Greatwood spent all but one year of his previous stint as a fulltime Oregon assistant also tutoring the team's tight ends. Included among his more decorated pupils were team MVP and all-conference tight end Doug Herman (1984), the Ducks' receiving leader Bobby DeBisschop (1986), as well as tight ends Jeff Thomason and Willy Tate, both who encountered stints in the NFL.

Under his guidance, Oregon enjoyed its greatest success running the football within an 18-year span, with the 160.7-yard average and 20 TDs in 1988 representing an eight-year pinnacle. The Ducks ascended to third in the Pac-10 in rushing in 1989 (14th in the country in scoring), with the program surpassing no fewer than 21 team and individual records. He also assisted in molding the front line which aided the school's career rushing leader.

The former Churchill High School standout completed his playing career with an appearance in the Hula Bowl in 1980 and was the recipient of the Bob Officer Award, given to the Oregon player who makes a major contribution to the success of the program despite physical adversity. Greatwood later signed as a free agent with the San Francisco 49ers before initiating his coaching career as the Ducks' defensive graduate assistant for two years.

Greatwood File

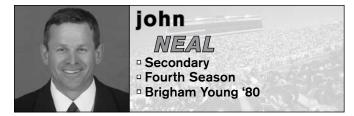
Born: Aug. 15, 1958, in Eugene, Ore.

Personal: Wife, Sheri, and three daughters: Kallie (7-13-83) and twins Tessa and Emmy (12-11-87)

Education: B.S. in Sociology, Oregon, 1980; Churchill (Eugene, Ore.) High School, 1976

Coaching Career - 27th Year: Offensive Line, Oregon (2005-present); Defensive Line, Oregon (2000-04); Offensive Line, USC (1998-99); Offensive Line, Maryland (1997); Offensive Line, St. Louis Rams (1996); Tight Ends, St. Louis Rams (1995); Offensive Line, Oregon (1994); Offensive Line/Tight Ends, Oregon (1982-93); Graduate Assistant, Oregon (1980-81)





John Neal, who has accumulated 22 years of experience tutoring defensive secondaries in the Pacific-10, Southeastern, Conference USA and Western Athletic conferences, enters his fourth season with Oregon, with the Ducks displaying major improvements every season.

The personable Mountain View, Calif., native has fostered an aggressive mentality amongst his players at every place he as coached that is conducive to his defenders focusing on the football as much as opponents' receivers. The result has been the building of secondaries that have been among the nation's leaders in interceptions.

Oregon finished 2005 second in the country with 23 interceptions, marking the program's most thefts in 37 years, as well as the Pacific-10 Conference's runner-up in pass efficiency defense (26th nationally). He played a major role in the Ducks leading the league in total defense for the first time since 1958 as well as pass defense.

He has been credited with much of the development of his players as well, with three of last year's secondary earning all-conference honors. Cornerback Justin Phinisee was named to the Pac-10's first-team all-conference unit, second-team recipient Aaron Gipson also was a second-team All-America recipient after leading the nation in interceptions (7), while redshirt freshman Patrick Chung was tabbed as the league's defensive freshman of the year by The Sporting News.

In Neal's first two seasons at Oregon, its pass defense improved from a 291.2 avg. in 2002 to 216.8 avg. in 2004. Another vast improvement was the team's pass efficiency defense, ranking 46th (120.7, 2003) and 57th (121.8, 2004) nationally after landing at 102nd (140.8) in 2002.

Prior to arriving at Oregon during the spring of 2003, the 49year-old Neal spent eight seasons coaching the defensive backs at Alabama- Birmingham. He served as defensive coordinator his last two seasons at UAB, where the Blazers ranked fifth in the country in total defense in 2001 (265.9 avg.). UAB was also among the national defensive leaders in 2000, ranking ninth in the country in scoring defense and 11th in total defense.

In 1999, the Blazers were third nationally in interceptions (19), while the 1997 squad was ninth nationally in pass efficiency defense. Three UAB defensive backs from those teams are currently playing in the NFL: second-team All-American Rodregis Brooks (Indianapolis), Izell Reese (Denver) and Dainon Sidney (Tennessee).

Helping UAB upgrade from the NCAA Division I-AA level to full I-A status in Conference USA, Neal assisted in building the Blaz-



Back Row: Jon, Casey Front Row: Jan, Caitlin, Christin



ers' program in many ways aside from his work in the secondary. He volunteered to be the team's recruiting coordinator, a position he held for six years. He also assumed duties with UAB's special teams, instructing punters, the punt return team and kick return team at some point during his eight-year tenure. The Blazers blocked nine punts, returning five for touchdowns, during a two-year span from 1999-2000.

Before moving to UAB in 1995, Neal served as secondary coach at Mississippi from 1992-94. His 1993 squad led the nation in total defense (234.5 avg.) and ranked third against the pass while allowing the fewest touchdown passes in the country (5). The Rebels finished sixth nationally in pass defense while leading the SEC in 1994.

Neal sandwiched a pair of stints as defensive coordinator at Pacific (1990-91) and East Tennessee State (1986) around a threeyear tenure as defensive backs coach at Oregon State (1987-89). The Beavers ranked second in the Pac-10 in pass defense in 1987 (183.3 avg.).

The 1980 graduate of Brigham Young was a two-year letterman for the Cougars in 1978-79, earning all-WAC honors at defensive back as a senior. He transferred to BYU after playing two seasons at Foothill Junior College (Los Altos Hills, Calif.).

He broke into the coaching profession as a graduate assistant at his alma mater in the spring of 1980 before moving to New Mexico to coach the Lobos' junior varsity team that fall. Neal was elevated to full-time assistant coach at New Mexico in 1981, where he coached linebackers and defensive backs through the 1985 campaign. The Lobos led the WAC in defense in 1982 and 1983 and finished the 1982 campaign with a 10-1 record.

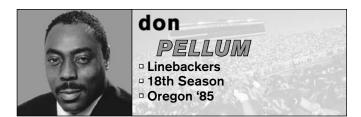
Neal File

Born: December 18, 1956, in Los Altos, Calif.

Personal: Wife, Jan, one son, Casey (11-24-78), and two daughters, Caitlin (9-12-85) and Christin (12-22-81)

Education: M.A.in Education Administration, Mississippi, 1995; B.S. in Physical Education, Brigham Young, 1980; Foothill (Los Altos Hills) Junior College, 1976; Los Altos High School, 1975

Coaching Career - 27th Year: Secondary, Oregon (2003-present); Defensive Coordinator/Secondary, Alabama-Birmingham (2001-2002); Secondary/Recruiting Coordinator, Alabama-Birmingham (1995-2000); Secondary, Mississippi (1992-94); Defensive Coordinator/ Secondary, Pacific (1990-91); Secondary, Oregon State (1987- 89); Defensive Coordinator, East Tennessee State (1986); Defensive Backs/Linebackers, New Mexico (1981-85); Graduate Assistant, New Mexico (1980); Graduate Assistant, BYU (1980)



Few coaches have been as successful developing unproven talent as 16th-year Oregon assistant Don Pellum, who also continues to coordinate much of the program's recruiting efforts.

Completing his playing career with the Ducks in 1984, the former starting linebacker continued his association with his alma mater in 1985 as a graduate assistant coach. Since then, his tenure has covered a number of responsibilities, including recruiting coordinator as well as coaching Oregon's linebackers, safeties and defensive line. He has remained at Oregon ever since, with the exception of a one-year stint as defensive line coach, strength coach and academic coordinator at Willamette University in 1987 and three years heading up the recruiting efforts at the University of California (1990-92).

Pellum has developed a knack for bringing out the best from his players while concerning himself with their development aside from football as well. His players have led Oregon's defense in quarterback sacks eight of the last 13 years, including 26 of the Ducks' 38 sacks in 1999 by the defensive front four. Duck fans also fondly remember an inexperienced group prior to the 1994 campaign that keyed back-to-back New Year's Day bowl appearances following the 1994 and '95 campaigns.

Yet few of his accomplishments could be any more rewarding than a year ago when he transformed a unit which included only one returnee with any significant line-of-scrimmage experience at the major college level. What resulted was one that helped Oregon lead the Pacific-10 Conference in total defense and pass defense, in addition to finishing third in scoring defense. While his trio of 2005 starters began last season accumulating only 89 tackles during their Oregon careers, they tallied 207 between them last year alone.

Included was second-team all-conference outside linebacker



Marla, Ronnie and Don Pellum



OREGOD

Anthony Trucks, who led the team with 99 tackles en route to pacing the Pac- 10 in quarterback sacks (11, tied for 8th in the nation), tackles for loss (15.5) and forced fumbles (5, tied for 7th nationally). In all, he has been credited with much of the development for 17 Pac-10 all-league honorees in the last 13 seasons, including 2002 NFL draft choice Wesly Mallard.

One of Oregon's most popular former players, Pellum returned to coaching on a full-time basis in 1993 following six years as a recruiting coordinator in the Pac-10.

Pellum was responsible with assembling outstanding recruiting classes while at Oregon and California, and has been responsible for directing some of the Ducks' best recruiting efforts in school history since his return. His recruiting efforts help land him on the list among the nation's top 25 recruiters by Rivals.com after the Ducks were named the No. 12 recruiting class in the country.

The 44-year-old Banning, Calif., native was a graduate assistant at Oregon for two years while completing an advanced degree in telecommunications and film, coaching the tight ends, and assembling the scout teams. He also has completed some work toward his Ph.D.

Pellum File

Born: Jan. 26, 1962, in Palm Springs, Calif.

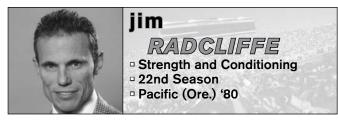
Personal: Wife, Marla, one son Ronnie (1-25-89)

Education: M.A. in Telecommunications and Film, Oregon, 1986; Double B.A. in Telecommunications and Film/Rhetoric and Communications; Minor in Sociology, Oregon, 1985; Banning (Calif.) High School, 1980

Coaching Career - 22nd Year: Linebackers, Oregon (2000-present); Defensive Line, Oregon (1999); Linebackers, Oregon (1997-98); Safeties, Oregon (1996); Outside Linebackers, Oregon (1993-95); Assistant Athletics Director/Student Services, California (1992); Recruiting Coordinator, California (1990-92); Recruiting Coordinator, Oregon (1987-89); Defensive Line/Academic Coordinator, Willamette University (1987), Graduate Assistant, Oregon (1985-86)

SUPPORT STAFF





Jim Radcliffe, Oregon's head strength and conditioning coach for the last 19 seasons, plays a significant role in the Ducks' football program as the designer of the year-round development calendar.

Radcliffe, who guided the receivers during much of the 1999 fall camp, furnishes the student-athletes with a wide variety of exercise through weight training and lifting systems, and is a noted authority in the field of exercises dealing with the improvement of speed and quickness.

The 48-year-old native of McCloud, Calif., became assistant strength coach at Oregon in 1985, a position he held for two years before assuming the duties of head coach in that area.

Radcliffe taught and coached a variety of sports and was the athletic trainer for four years at Aloha High School from 1980-83.

He then did graduate study at Colorado and worked in private business prior to joining the Ducks' staff. Graduating from Pacific (Ore.) in Forest Grove, he played four seasons at defensive back and was captain of the special teams. Radcliffe earned his Master's in biomechanics from Oregon in 1992.

Radcliffe is active in national organizations surrounding his profession and is certified by the United States Weightlifting Federation. He also has written books, been published in numerous professional journals and produced videos on plyometrics, one of the most effective exercise techniques.



Janice and Jim Radcliffe



Radcliffe File

Born: Feb. 10, 1958, in McCloud, Calif.

Personal: Wife, Janice

Education: M.S. in Biomechanics, Oregon, 1992. B.S. in Physical Education and Health, Pacific (Ore.), 1980; McCloud High School, 1976

Coaching Career - 26th Year: Head Strength and Conditioning, Oregon (1987-present); Assistant Strength and Conditioning, Oregon (1985-86); Coach/Athletic Trainer, Aloha High School (1980-83)

SUPPORT STAFF





Jeff Hawkins is in his sixth season as Oregon's director of football operations. Hawkins, 52, served in a similar position under Mike Bellotti at Chico State from 1985-87. He also had stints as an assistant coach and recruiting coordinator at Dartmouth (1987-91) and Tulane (1992-95).

Originally from Kingston, Mass., Hawkins spent three years in the Army following his 1972 graduation from Silver Lake High School where his teammates included current college head coaches Buddy Teevens (Stanford) and Tim Murphy (Harvard). After completing his tour and receiving an honorable discharge, Hawkins attended Bridgewater State, where he started all four years on the defensive line and was named co-captain his senior year.

After earning his bachelor's degree in physical education from Bridgewater State, he spent the five years in the front office of the NFL's New England Patriots before joining Bellotti at Chico State.

Prior to coming to Oregon, he lived in New Orleans for 10 years where he worked at Tulane and later served as director of special projects for the Sugar Bowl (1996-01) and vice president of the Special Olympics Louisiana for four years. He regularly worked game-day assignments with Tulane and the New Orleans Saints.

Jeff and his wife Amy live in Eugene and had their first child, daughter Gabrielle, in August 2003.



Jeff Eberhart begins his first season as the assistant director of football operations, but is in his eighth year working within the University of Oregon athletic department. Eberhart, 38, most recently served as the program's football secretary since 2001.

In his new role, Eberhart deals primarily with the external operations, including the organization of all unofficial and official recruiting visits as well as maintaining the Ducks' video library.

Prior to working in the football office, Eberhart served as the secretary for the track, soccer, softball, men's and women's tennis and women's golf program's in 2000. He began his career in the sports information office in 1998 where he was a student worker before becoming a full-time intern in 1999.

A native of Mill Valley, Calif., Eberhart graduated from Tamalpias High School in 1986. He played both basketball and baseball in high school. Upon graduation, he attended the University of Oregon and received a degree in both journalism and English.

Eberhart and his wife Michelle reside in Eugene and have three children, Matthew (9-25-88), Treyla (4-23-90) and Tasha (8-8-93).



Jeff, Gabrielle and Amy



Michelle and Jeff

SUPPORT STAFF





Kyle Wiest enters his first season as the assistant director of football operations after spending four years as an intern in a similar role. Wiest recently completed his masters degree in Education at the University of Oregon after receiving his BA in mathematics in 2004.

Since 2001, Wiest has assisted the director of football operations with the creation and maintenance of a database used to coordinate team travel, including lodging, transportation and per diem distribution. Wiest also serves as the Assistant Camp director for the UO football camp and is instrumental in maintaining a variety of web sites for several UO camps and clinics.



Former University of Illinois offensive lineman Luke Butkus enters his second season as a graduate assistant football coach at the University of Oregon.

The 26-year-old Illinois native, who is the nephew of NFL Hallof-Fame linebacker Dick Butkus, joined the Ducks' offensive staff as a replacement for Aleki Pascua, who concluded his three-year graduate assistant appointment at the end of the 2004 season.

Butkus was a three-year starting center and two-time all-Big Ten Conference honoree at Illinois before earning his undergraduate degree in speech communications in 2001.

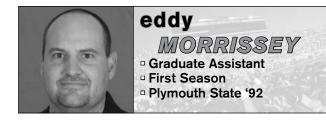


Geoff Ginther continues his association with the University in his 19th year with the Ducks as assistant strength and conditioning coach. He works with all of Oregon's student-athletes, including overseeing the volleyball and women's basketball teams.

A member of the National Strength and Conditioning Association, Ginther received his undergraduate degree in physical education from Miami (Ohio) in 1984 and a Master of Science degree from Purdue in 1986.

Ginther came to Oregon after serving four years at Purdue as assistant strength-conditioning coach. He also worked as an assistant football and strength coach at Talawanda High School in Oxford, Ohio, for five years.

An avid outdoorsman, the three-sport high school athlete competed in powerlifting and rugby in college and entered marathons and triathlons during the 1980s for enjoyment.



First-year graduate assistant Eddy Morrissey arrives at Oregon after spending the past two seasons as the running backs coach and the recruiting coordinator at the University of Massachusetts. While at UMass, Morrissey coached a two-time first-team all-conference running back and its recruiting class was ranked No. 2 in the country in 2004.

Prior to his time at UMass, Morrissey coached at Northeastern from 1999-2003, working with the running backs in 1999 before switching to the wide receivers from 2000-2003.

From 1997-1999, he coached at Brown University, coaching the defensive backs in 1997 and the running backs in 1998 and 1999. Brown won the Ivy League in 1999. Morrissey also served as the special teams coordinator from 1998-1999.

Following his graduation from Plymouth State College in 1992, he remained as a student assistant in 1993. Morrissey, a quarterback in college, then became a graduate assistant at Springfield College from 1994-1996.



Jeremy Pick enters his 10th year as an assistant strength and conditioning coach at the University of Oregon. In addition to his football duties, Pick also works with the Duck softball, wrestling and volleyball teams.

Prior to his arrival at Oregon, Pick (6-11-69) served as assistant wrestling, football and strength and conditioning coach at Carbondale High School in Illinois.

Upon earning his masters degree in Exercise Physiology in 1994 from Southern Illinois University at Carbondale, Pick became the head wrestling coach at Anna-Jonesboror High School in Anna, Illinois. Pick earned his bachelor degree in 1992 from Greenville College in Illinois where he played linebacker on the football team. He wrestled, played football, ran track and played baseball while in high school.

Pick and his wife Rita have been married eight years. The couple resides in Eugene.

SUPPORT STAFF





The appearance of Oregon's athletic teams are the efforts of Pat Conrad, the Ducks' equipment manager who is one of the integral parts of the Ducks' football operation.

Conrad, in his 23rd year at Oregon, supervises an equipment staff that includes three assistants, 11 student managers for various sports and six student workers at the Casanova Center and McArthur Court, who are concerned with providing comfort and safety for Oregon's student-athletes during practice and competition.

He is a native of Melcher, Iowa, and attended Ellsworth Community College in his home state. He returned to school seven years later and began with Oregon's football program as a student manager in 1978, majoring in environmental geography.

Conrad was named equipment manager for the entire department in 1981 and now works with numerous coaches in consultation with their needs, including implementation of the Ducks' corporate contract with Nike.

Pat (10-31-50) and wife Jacqueline have two sons, Sean (8-12-83) and Jason (5-23-85).



Steve Pohl is in his 11th season as Oregon's director of video services after serving in the same capacity as a graduate assistant at the University of Illinois for the previous three years.

The Cincinnati, Ohio, native assists the football program with its video evaluation from practices and games in addition to coordinating video projects for recruiting, motivational and instructional tapes and other electronic needs within the department.

Pohl served as the Collegiate Sports Video Association president from 2002-2006 and was the 2003 and 2006 Savvy Award Recipient for most inspirational video.

Pohl (9-17-70) began his video production career while an undergraduate student at Georgetown College, working as a sports producer at Fox Sports from 1988-92. After obtaining his B.S. degree in communications in 1992, he continued his studies in elementary education at Illinois, earning his master's degree in 1996.

He and his wife, the former Dani Cagle, were married in July of 2005 and have a son, Grant Herring (6-14-96).



Now in his 14th year with the department, Kevin Steil has been promoted to associate director for athetic medicine as he continues in his eighth season working with the program.

Formerly the trainer for men's basketball and men's track and cross country for three years (1995-1998), Steil worked with Oregon wrestling and tennis and assisted with football his first three years.

The Martinez, Calif., native graduated from Chico State in 1989 with a degree in physical education. He did post-graduate work at Oklahoma State where he earned his master of science in exercise science in 1992. While in Stillwater, Okla., he was a graduate assistant, working with football and wrestling.

Steil worked one year with the Ather Sports Injury Clinic in Castro Valley, Calif., in 1992-93, and served one year as the head athletic trainer at Canada Junior College in Redwood City, Calif., in 1989-90. He also worked with USA Wrestling's national team in 1989-90 and toured Europe for the World Cup and Goodwill Games. A certified member of the National Athletic Trainers Association (NATA), he and his wife Janet have two children: John (Jack) Victor (11-10-98) and Lindsey Ann (4-30-01).



Kim Terrell returned to her alma mater in 2003 following an eight-year stint as Director of Sports Medicine at Northeastern University in Boston.

Terrell was hired by the Ducks in October 2003 and will assist Kevin Steil with the UO's athletic medicine department.

At Northeastern, she oversaw the sports medicine program, and supervised a five-person athletic training staff.

She is on her second tour of duty with the Ducks, as she was an assistant athletic trainer from 1988 to 1995 before moving east.

Terrell earned her bachelor's (1981) and master's (1983) degrees from Oregon in exercise and movement science. After graduation, she took a job as the director of athletic training at The Sport Medicine Clinic in Seattle from 1983 to 1985. She then was hired as an athletic trainer at Sports Injuries and Running Clinic from 1985 to 1988 before returning to Oregon.

Terrell is a member of the National Athletic Trainers Association and a past member of the NATA's Board of Certification.





SEASON REVIEW

OREGON

BALANCED ARSENAL RETURNS DUCKS TO SUCCESS IN 2005

Many may have wondered what to expect from a team that returned in 2005 after suffering its first losing season under an 11th-year head coach who had never missed the postseason. Not only did Head Coach Mike Bellotti and the 2005 Ducks return to postseason, they silenced the critics with their third-ever 10-win season, finishing the year 10-2 en route to a Holiday Bowl berth and a second-place Pac-10 finish behind two-time national champion USC.

Along the way, the offense put up record-setting numbers and finished in the top 10 in the nation in passing offense (304.5). The Ducks' 34.5 points per game was 12th in the nation as first year offensive coordinator Gary Crowton brought a new style of offense and it proved to suit the players and fans alike as he was a Broyles Award finalist, which recognizes the nation's top assistant coach. Crowton tutored senior quarterback Kellen Clemens through the Ducks' first eight games and Clemens was quickly assaulting the record books before suffering a season-ending injury at Arizona. Despite the setback, Crowton quickly went back to work and helped guide two sophomore quarterbacks to three consecutive wins to close out the regular season.

But it was a true team effort this season. When the offense needed it most, the defense rose to the challenge, scoring a game-winning touchdown and making critical stops in an overtime win vs. California. Every member of the Duck defense seemed to make his mark as cornerback Aaron Gipson led the nation in interceptions and defensive end Haloti Ngata became Oregon's first consensus All-American since 1962 while also garnering the Pac-10's Defensive Player of the Year honor. Linebacker Anthony Trucks finished the season eighth in the nation in sacks and defensive end Devan Long became the school's all-time leader in tackles for loss. As a unit, Oregon finished second in the nation in interceptions (23) and led the conference in total defense.

And just when it would seem that the offense and defense had reached the brink, Oregon's special teams provided sparks that made the 10-win season a balanced effort on all parts. Tailback Jonathan Stewart emerged from the Holiday Bowl as the nation's leader in kickoff returns and he made his mark in the Oregon records, returning kickoffs of 83 and 97 yards for touchdowns. And cornerback Justin Phinisee not only earned first-team all-conference honors for his play on defense, he also returned a 69-yard punt for a touchdown -- the second of his career. And placekicker Paul Martinez was a three-time Pac-10 player of the week honoree while also setting a new school and Pac-10 tying record with six field goals made vs. Montana.

In all, the list of individual honors was long this season, but the message was clear — Oregon returned to its winning ways by combining all parts and playing as a team.

Concerns about another season-opening surprise faded in the second half as the Oregon defense allowed only three points in the final three quarters in a 38-24 win at Houston. Clemens threw for 348 yards and two touchdowns and rushed for a career-best and team-leading 72 yards on 12 carries. In his first game as the starting placekicker, converted punter Paul Martinez tied a then-school record with five field goals, including a 51-yarder. The Houston offense clicked early with 21 first quarter points, including a pair of \pm 60-yard scoring strikes, but the Oregon spread offense gained traction in the second half and eventually went on a 24-0 scoring run en route to 554 total yards.

In week two, Martinez earned Pac-10 Special Teams Player of the Week honors for the second straight game thanks to a school record six field goals that was only one shy of the Pac-10 record. The new look Duck passing game continued to confound defenses as nine receivers caught passes, led by senior wide receiver Demetrius Williams who had five catches for 93 yards and a touchdown. However, only 87 of UO's 426 total yards came on the ground, and starting tailback Terrence Whitehead ended with only 36 yards on 18 carries. Stewart opened the home season with an 83-yard touchdown return on the opening kickoff. Martinez hit field goals of 26 and 40 yards on the next two possessions to make it 12-0, but the Grizzlies briefly interrupted the Duck momentum in the second quarter. First, they stopped Whitehead on a 4th-and-1 at the Montana 4, then on the next Oregon drive recovered a fumble on a botched backfield pass by Clemens.

On the next play, Grizzly quarterback Jason Washington hit receiver Jon Talmage for a 23-yard TD score. From then on it was all Oregon as UO scored 35 straight points. Defensively, Oregon limited Montana to just



Anthony Trucks and Haloti Ngata

seven first downs and 144 total yards.

The Ducks finished their non-conference slate unbeaten with a 37-34 victory at home to snap No. 23 Fresno State's seven-game winning streak and also end a Bulldog run of three straight wins over Pac-10 foes. Whitehead enjoyed a breakthrough game and scored the deciding touch-down with 4:16 left when he turned a routine backfield pass into a 42-yard touchdown pass play that gave Oregon a 37-27 lead. However, Fresno State rallied under senior quarterback Paul Pinegar who narrowed the score to 37-34 with 1:50 left on a 14-yard touchdown pass to Matt Rivera. In the first quarter, the Bulldogs jumped out to a 17-0 lead thanks to 200 yards total offense on their opening three drives, but the Ducks turned to their no-huddle offense and answered with 156 total yards, including 96 yards on 20 carries and five catches for 60 yards, and two key scores.

Returning national champion USC spotted the Ducks a 13-0 first quarter lead, then reeled off 45 straight points and scored on seven straight drives en route to a 45-13 win in front of an ABC-TV audience. Senior quarterback Matt Leinart led the No.1-ranked Trojans with 315 passing yards and three touchdowns as USC notched its 25th straight victory – a school and Pac-10 record – but only second over the Ducks in their last six meetings dating back to 1998.

Bellotti enjoyed his 50th Pac-10 win behind the aerial exploits of Clemens who racked up 393 yards passing and three touchdowns in less than three quarters of work. However, the senior quarterback's interception-less string was stopped at 162 straight passes in the first quarter by a Michael Okwo pick, and stood as the second-longest in UO history behind his 178-long string in 2004. The Duck ground game was without an injured Whitehead who had posted +100-yard days vs. the Cardinal in his three prior outings, but still received a hat trick of scores from backup freshman tailback Jonathan Stewart who had a pair of 1-yard scores and an 11-yard pass. UO receiver Demetrius Williams became the school's all-time leader in 100-yard receiving games (9), thanks to his 168 yards on six catches.

No. 25 Oregon spotted a 10-0 first-quarter lead to No. 17 Arizona State, but rallied with 24 straight points to snap a three-game losing streak to the Sun Devils. Back-up kicker Matt Evensen helped the Ducks claw their way back into the game with his first three career field goals, including a 51-yard conversion as the second quarter ended that made up for a blocked 55-yard field goal on the opening drive. The back-up kicker also connected on a 42-yarder in the third quarter that helped net Pac-10 Special Teams Player of the Week honors. Tailback Terrence Whitehead's 122 yards on 21 carries led to his first +100-yard rushing game of the season, and he also paced UO receivers with nine catches for 100 yards to become

SEASON REVIEW




the second player in school history to rush and receive for +100 yards in the same game – and first since Bobby Moore in 1970. Overall, the Duck rushing attack outgained the Sun Devils by a 234-53 edge to secure the team's first win at Tempe since 2000, and first road win over a top-25 team since a 21-20 win at UCLA in 2001.

The following week, the Ducks made short work of the Huskies as Clemens threw for four touchdowns to lead the Ducks to a 45-21win. Clemens completed an Autzen Stadium record 36 passes with no interceptions and broke the former completion mark (33) held by Fresno State's Paul Pinegar and BYU's Ty Detmer. Clemens connected with 12 different receivers and his 425 passing yards stood as the 10th highest total in UO history and only 12 yards shy of his all-time best that came at Washington State in 2004.

Everything changed in week eight when Oregon headed to Tucson to face a pesky Arizona squad. The Ducks survived a scare in the desert but lost Clemens in the process with a broken ankle on a third guarter sack. In his absence, the Oregon defense came to the rescue as first-year starter and linebacker Brent Haberly recovered a Mike Bell fumble in the fourth quarter and returned it 34 yards for a touchdown with 12:14 remaining. The Wildcats found new life in the second quarter when back-up quarterback Willie Tuitama replaced ineffective starter Richard Kovalcheck and directed Arizona to two touchdowns before the halftime, including a 50-yard scamper by running back Mike Bell with 4:52 on the clock before halftime. Oregon then lost backup Dennis Dixon to injury and turned to third-string Brady Leaf at quarterback. After Haberly's fumble return, the Oregon offense was still unable to put the game away, as Leaf was intercepted with 9:48 remaining by Antoine Cason who returned the ball 27 yards to the Duck 33. However, an offensive interference call on the next play by B.J. Dennard on UO's Jackie Bates forced them back to the Oregon 47-yard line, and the Ducks recovered on downs four plays later.

From then on, it was a quarterback combo as Dixon and Leaf would guide the Duck offense. In the Ducks' first overtime game since 2000, Leaf found wide receiver James Finley in the middle of the end zone in the extra stanza as No. 15 Oregon defeated No. 23 California, 28-21. Whitehead complemented the offense with his second + 100-yard rushing game of the season – a key play-calling component on a windy, rainy day. The Bears had a chance to win in regulation, but kicker Tom Schneider missed a rushed, 53-yard field goal attempt at the end of regulation. California had started the drive on their own 13-yard line with 2:00 remaining and quickly marched to the Oregon 33, but the Duck defense forced them backwards 14 yards on the next plays. That same defense came up big again in the overtime when it limited Cal to two yards in its four plays from the 25-yard line.



Terrence Whitehead



Brent Haberly

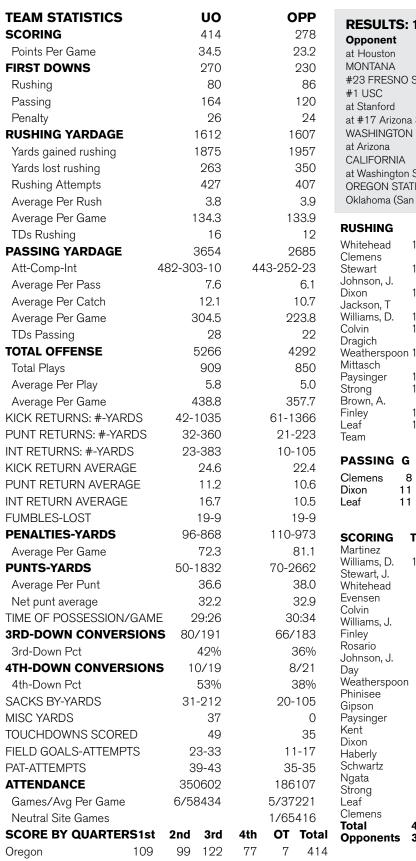
In Oregon's second to last conference game, it was Martinez who led Oregon to victory, making a 19-yard field goal with one second left to give No. 11 Oregon a 34-31 victory over Washington State who remained winless in the Pac-10 after a 3-0 non-conference start. In the third quarter, the Ducks scored three straight touchdowns to jump out to a 31-21 lead, and regained momentum after WSU quarterback Alex Brink ended the first half with a 40-yard heave into the right corner of the end zone to Jason Hill. The Cougars came back again in the fourth quarter with two scores to tie the game before Martinez's late heroics and suffered their fifth defeat in six Pac-10 games where they had led or had been tied in the third or fourth quarter. Duck quarterbacks Dennis Dixon and Brady Leaf combined for 296 yards passing and two TDs as Oregon rolled up 444 yards of offense against the conference's lowest-ranked defense.

The Ducks wrapped up the season in fine fashion, posting the most points of either team in the 109th edition of the Civil War. Freshman Jonathan Stewart accounted for two touchdowns, including a 97-yard kickoff return - and fourth-longest in school history - to up the Duck lead to 35-7 in the opening ticks of the third quarter. The UO passing attack was also on par as its 18 pass completions punctuated a season mark of 278 completions that broke the former school record from 1995 (260). Demetrius Williams caught his 10th touchdown catch of the year to tie a school record, and became the seventh 1,000-yard receiver in school history and fifth in 11 years. Senior cornerback Aaron Gipson opened his final home game with a 60-yard interception return for a touchdown less than three minutes into the game. He added another in the second quarter for his seventh of the season - the fifth-most in school history - and his per game average (.64) led the nation. The win gave Oregon its seventh straight victory and its second-ever 10-win regular season, and extinguished the bowl hopes of the Beavers who ended the season 5-6.

The Civil War victory assured the Ducks of a Holiday Bowl berth vs. Oklahoma — the second meeting in as many seasons for the two teams. Although the Ducks came up just short, Leaf nearly led the Ducks to a fourth-quarter come-from-behind victory, Oklahoma's Clint Ingram made a leaping interception at the 10-yard line with 33 seconds left to preserve the Sooners' 17-14 upset of the Ducks. Leaf had thrown a 3-yard touchdown pass to tight end Tim Day with 3:30 left to pull the Ducks to 17-14.

Oregon's defense held, and Leaf began another drive at his 22 with 3:04 to play. He threw a 38-yard pass to Terrence Whitehead, who made it to the Oklahoma 34. On third-and-14 from the 39, Leaf rolled right, was flushed back to the left and dodged a tackler before side-arming a pass to Jeremiah Johnson for a 19-yard gain. Two plays later, Ingram got in front of Demetrius Williams for the interception.

2005 STATISTICS



RESULTS Opponent at Houston MONTANA #23 FRESNO #1 USC at Stanford at #17 Arizon WASHINGTO at Arizona CALIFORNIA at Washington OREGON STA Oklahoma (Sa) STA na Sta N n Stat ATE	TE te	S W, 3 W, 4 W, 3 L, 1 W, 4 W, 3 W, 4 W, 2 W, 27-2 W, 3 W, 5	Core 8-24 7-14 7-34 3-45 4-20 11-17 5-21 28-21	Cr 19 58 59 27 62 58 48 58 27 58	tral 0-1; owd ,981 ,169 ,201 ,129 ,690 ,789 ,269 ,052 ,309 ,595 ,525 ,416	(1 (2 (3) (3) (4) (5) (6) (7) (8) (9) (10)	0: 2nd Record -0, 0-0 -0, 0-0 -1, 0-1 -1, 1-1 -1, 2-1 -1, 3-1 -1, 4-1 -1, 5-1 -1, 6-1 -1, 7-1 -2, 7-1	1)))))))))))))
RUSHING Whitehead Clemens Stewart Johnson, J. Dixon Jackson, T Williams, D. Colvin Dragich Weatherspoor Mittasch Paysinger Strong Brown, A. Finley Leaf Team	G 11 8 10 8 11 7 12 12 12 2 10 11 4 12 2 10 11 4 12 2 10 11 2 12 2 10 11 2 10 10 11 12 12 12 10 10 10 10 10 10 10 10 10 10	ATT 156 69 53 24 49 27 9 6 1 2 2 2 1 1 3 14 8	GAIN 742 301 147 174 111 59 33 20 19 17 13 3 1 0 25 0	LOSS 63 73 22 0 31 4 1 10 0 0 0 0 0 0 0 0 2 44 13	NET 679 228 188 147 143 107 58 23 20 19 17 13 3 1 -2 -19 -13	AVG 4.4 3.3 6.1 2.9 4.0 6.4 3.8 20.0 9.5 8.5 6.5 3.0 1.0 -0.7 -1.4 -1.6	4 6 2 1 0 1	LG A 38 43 328 22 18 22 23 20 13 12 8 3 1 0 9 0	VG/G 61.7 28.5 14.6 18.4 13.0 15.3 4.8 1.9 2.5 1.6 8.5 1.3 0.3 0.2 -0.2 -1.6 -1.6
	8 15	FFIC 52.87	A-0 289-18	C-INT 35-4	PCT 64.0	YDS 2406			VG/G 300.8
		42.37 1.13	104-6 82-4		66.3 58.5	777 467		68 37	70.6 38.9
SCORING Martinez Williams, D. Stewart, J. Whitehead Evensen Colvin Williams, J. Finley Rosario Johnson, J. Day Weatherspoor Phinisee Gipson Paysinger Kent Dixon Haberly Schwartz Ngata Strong Leaf Clemens Total Opponents	11 9 8 0 4 3 2 2 2 2 2 1 1 1 1 1 1 0 0 0 0 0 0 0 0 0 0 0 0 0	FGs 9-24 0-0 0-0 4-9 0-0 0-0 0-0 0-0 0-0 0-0 0-0 0-0 0-0 0	Image: Nick 26-30 0-0 0-0 0-0 0-0 13-13 0-0 0-0 0-0 0-0 0-0 0-0 0-0 0-0 0-0 0-0 0-0 0-0 0-0 0-0 0-0 0-0 0-0 0-0 0-0 0-0 0-0 0-0 0-0 0-0 0-0 0-0 0-0 0-0 0-0 0-0 0-0 0-0 0-0 0-0 0-0 0-0 0-0 0-0 0-0 0-0 0-0 0-0 0-0 0-0 <	PAT RUSH 0-0 0-0 1-1 0-0 0-0 0-0 0-0 0-0	RCV 0 0 0 0 1 0 0 0 0 0 0 0 0 0 0 0 0 0 0		DXP 0 0 0 0 0 0 0 0 0 0 0 0 0 0 0 0 0 0 0	SAF 0 0 0 0 0 0 0 0 0 0 0 0 0 0 0 0 0 0 0	PTS 83 66 54 52 24 18 14 12 6 6 6 6 6 6 6 6 2 2 0 0 414 278

OREGON

68

65

83

62

0

282

Opponents

2005 STATISTICS



DEFENSE G UT Trucks 12 62 Chung 12 58 Phinisee 12 53 Nelson, J.D. 12 36 Haberly 12 38 Ngata 12 32 Phillips 11 29 Gipson 12 31 Long 10 23 Tuitele 8 21 Toeaina 12 14 Bates 10 21 Sanders, D. 12 10 Vincent 12 6 Agyeman 10 7 Woods 12 8 Linehan 10 3	2 37 99 15.5-78 11.0-6 3 91 1.5-3 13 66 1.0-1 3 28 64 . . . 3 25 63 5.5-16 0.5-2 2 29 61 9.0-37 3.0-2 11 42 3.5-10 . . 3 17 40 14.5-52 5.0-3 16 37 2.0-3 . . 4 16 30 6.0-26 3.0-1 9 30 3.0-5 . . 2 5 17 . . 9 30 3.0-5 . . 0 7 17 9.0-44 2.5-2 7 13 . . . 3 11 1.0-2 . .	$\begin{array}{cccccccccccccccccccccccccccccccccccc$	RECEIVING Williams, D. Finley Whitehead Day Colvin Williams, J. Rosario Strong Weatherspoon Jackson Stewart, J. Paysinger Johnson, J. Kent Kause Keeling Larson	G NO 12 59 12 57 11 52 12 25 12 22 12 15 12 15 12 15 11 13 12 12 7 8 10 6 8 4 8 3 6 2 9 2 3 1	YDSAVG105917.957110.04909.42158.633215.124516.316811.21058.113110.9374.6456.47011.7307.511438.0199.5105.01313.0	TD LONG 10 61 2 30 4 42 1 23 3 54 3 66 2 18 0 19 1 39 0 16 1 12 0 22 0 19 1 68 0 12 0 6 0 13	AVG/G 88.2 47.6 44.5 17.9 27.7 20.4 14.0 9.5 10.9 5.3 4.5 7.0 3.8 14.2 3.2 1.1 4.3
Andrews 12 3 Rosario 12 3 Faaeteete 8 4 Phipps 7 4 Andrews 10 5 Rosario 11 3 Boyd 11 5 Spates 7 3 Davis 8 3	3 5 8 . 3 4 7 . 4 3 7 3.5-4 1.0- 4 1 5 . . 5 . 5 . . 8 . 3 . . 6 2 7 . 8 4 7 1.0-1 8 3 6 .	· · · · · · · · · · · · · · · · · · ·	KICK RETURNS Johnson, J. Stewart, J. Davis, S. Brown, A. Jackson, T. Bates, J. Chung, P. Phinisee, J.	NO 13 12 7 2 2 2 2 2 2 2	YDS 298 404 146 53 38 25 34 37	AVG TD 22.9 0 33.7 2 20.9 0 26.5 0 19.0 0 12.5 0 17.0 0 18.5 0	LONG 35 97 31 53 21 17 19 21
Filipe114Reed115Dragich83Faaeteete103Whitehead113Johnson, J.82Reynoso81Paysinger10.Mulvanny21Clemens81	5 . 5 3.0-13 1.0-3 3 . 3 . 3 . 3 2.0-5 3 . 3 . 2 1 3 . . 1 . . . 1 . . . 1 . .		PUNT RETURNS Phinisee Davis Gipson Weatherspoon Reed Ngata Brown	NO 25 2 1 1 1 1 1	YDS 289 -4 7 0 27 30 11	AVG TD 11.6 1 -2.0 0 7.0 0 0.0 0 27.0 0 30.0 0 11.0 0	LONG 69 0 7 0 27 30 11
Colvin 12 . Pope 4 . Martinez 9 1 Leaf 12 1 Unger 12 . Team 8 .	. 1 1 . . 1 1 . . 1 1 .		INTERCEPTIONS Gipson Phinisee Woods Bates Linehan Sanders, D. Nelson Trucks	NO 7 4 3 1 1 1 1	YDS 117 206 2 0 14 -3 0 0	AVG TD 16.7 1 51.5 0 0.7 0 0.0 0 14.0 0 -3.0 0 0.0 0 0.0 0	LONG 60 86 2 0 14 0 0 0
— Interceptions; PD — Fumble recovery; FIELD GOALS (Go	 Passes defensed; QH - ; FF — Forced fumbles; BK <u>ood,</u> *Blocked) 	- Quarterback hurries; FR	PUNTINGNODragich32Knowles14FIELD GOALS	1246 560 FG-A 1-1			
@ HOUSTON22MONTANA26FRESNO ST41	<u>2, 39, 51,</u> 32, <u>29, 24</u> 6, <u>40, 38, 37, 42, 20</u> 1, 45	Evensen	Martinez Evensen ALL PURPOSE	19-24 1- 4-9 0- G RUSH	0 0-0 1	-7 7-8 1-1 -2 2-5 1-2 KOR IR FR	
USC <u>37</u> @ STAN <u>44</u> @ ASU WASH @ UA CAL 37 @ WSU <u>45</u> OSU No	<u>7, 37, 48</u> <u>4</u> , 24	*55, <u>42, 51, 42</u> , 47 <u>30</u> 40, 41, 36	Whitehead Williams, D. Stewart, J. Finley Phinisee Johnson, J. Colvin Williams, J.	$\begin{array}{cccccccccccccccccccccccccccccccccccc$	3 1059 0 3 45 0 2 571 0 0 0 289 7 30 0 3 332 0		1169106.3111793.163763.756947.453244.347559.435529.624520.4
L			TOTAL OFFENSE Clemens Dixon Whitehead Leaf	G G I 8 11 11 12	PLAYS RUSH 358 228 153 143 157 679 96 -19	3 2406 2 3 777 9 0	DTAL AVG/G 2634 329.2 920 83.6 679 61.7 448 37.3

2005 REVIEW

INDIVIDUAL GAME-BY-GAME



RECEIVING Co GAME NO-YD	lvin Finley S-TD NO-YDS-TD	Rosario NO-YDS-TD	Strong NO-YDS-TD	Weatherspoon NO-YDS-TD	Whitehead NO-YDS-TD	D. Williams NO-YDS-TD	J. Williams NO-YDS-TD
@ HOUSTON 4- 5	55-0 10-95-0	2-28- 1	2-19-0	0- 0- 0	2-11-0	9-133- 1	0- 0- 0
MONTANA 1-	4-1 3-37-0	3-27-0	DNP	3-49-1	2-25-0	5-93-1	15- 0
FRESNO ST. 3- !	55-1 3-24-0	2-14-0	1- 17- 0	2-28-0	5- 60- 1	8-95-2	0- 0- 0
USC 1-	6-0 4-45-0	1-11-0	2-24-0	1- 1- 0	4- 18- 0	5-83-1	0- 0- 0
@ STANFORD 2- 4	48-0 4-63-0	2-34-1	2- 8-0	1- 7-0	DNP	6-168- 0	3- 57- 1
@ ASU 0-	0-0 2-19-0	1- 8-0	0- 0- 0	2-23-0	9-100- 1	3-108- 1	0- 0- 0
WASHINGTON 4- 6	63-0 7-67-0	1-10-0	1- 8-0	0- 0- 0	7- 59- 1	5-92-2	5- 55- 1
@ ARIZONA 2- 6	62-1 0-0-0	0- 0- 0	4-23-0	0- 0- 0	3- 25- 0	5-123- 0	0- 0- 0
CALIFORNIA 2- 2	28-0 6-47-1	0- 0- 0	1- 6-0	0- 0- 0	8-72-0	3-46-1	1- 11- 0
@ WSU 3-	11-0 6-67-1	1-13-0	0- 0- 0	1- 10- 0	4- 17- 0	1- 9- 0	3- 52- 0
OSU 0-	0-0 3-40-0	1- 8- 0	0- 0- 0	2-13-0	2-20-1	5-82-1	2-75-1
OU 0-	0-0 9-67-0	1-15-0	0- 0- 0	0- 0- 0	6- 83- 0	4-27-0	0- 0- 0

RUSHING GAME	Clemens TC-YDS-TD	Dixon TC-YDS-TD	Jackson TC-YDS-TD	Johnson TC-YDS-TD	Stewart TC-YDS-TD	Whitehead TC-YDS-TD	PASSING Clemens GAME C- A- I YDSTD
@ HOUSTON	8-31-0	4-23-1	3-26-0	DNP	5-47-0	8-31-0	@HOU 30-47-03482
MONTANA	5- 7-0	5-16-0	5-12-0	DNP	2- 6- 0	18-36-0	MONT 24-40-0 275 2
FRESNO ST.	13- 58- 0	DNP	2- 7-0	DNP	DNP	20-96-1	FSU 28-38-03224
USC	9- 5-0	5-21-0	2-18-0	DNP	DNP	7-14-0	USC 15-30-0 168 1
@ STANFORD	33- 0	1- 5-0	11-29-0	11- 63- 1	5- 9-2	DNP	@STAN 22-29-1 393 3
@ ASU	9-47-0	1- 2-0	DNP	3-12-0	9-29-0	21-122- 1	@ASU 20-39-2 278 2
WASHINGTON	8-22-0	0- 0- 0	2-11-0	3- 38- 0	6-26-1	11- 44- 0	WASH 36-48-04254
@ ARIZONA	10-20-0	11- 0	DNP	0- 0- 0	2- 1- 1	14-45-0	@ARIZ 10-18-1 187 1
CALIFORNIA	INJURED	8-8-0	DNP	0- 0- 0	5-16-0	20-119- 1	CAL INJURED
@ WSU	INJURED	6-43-0	DNP	4- 19- 0	10-20-1	13-48-0	@WSU INJURED
OSU	INJURED	9-21-0	2- 4- 0	2-14-1	7-28-1	12-81-1	OSU INJURED
OU	INJURED	9- 5-0	DNP	1- 1- 0	2- 6- 0	12- 43- 0	OU INJURED

TEAM STAT	FISTICS				
GAME	SCORE	FIRST DOWNS	RUSHING TC-YDS-TD	PASSING C-A-I-YDS-TD	TOTAL OFFENSE TP-YDS-TD
Oregon	38	30	36 - 206 - 1	30 -49 - 1 - 348 - 2	85 - 554 - 3
@ Houston	24	19	26 - 100 - 1	24 -43 - 2 - 312 - 2	69 - 412 - 3
@ Oregon	47	21	38- 87-0	27 -48-0 -339 - 3	86 - 426 - 3
Montana	14	7	30- 31-0	16 -31-2 -113 - 2	61 - 144 - 2
@ Oregon	37	31	37 - 160 - 1	28 -39 -0 -332 - 4	76 - 492 - 5
Fresno State	34	25	28 - 112 - 1	33 -43 -1 -418 - 3	71 - 530 - 4
@ Oregon	13	16	29 - 65 - 0	21 -37 -1 -197 - 1	66 - 262 - 1
USC	45	31	42 - 278 - 3	23 -39 -1 -315 - 3	81 - 593 - 6
Oregon	44	25	35-132-3	30 -39 -1 -463 - 3	74 - 595 - 6
@ Stanford	20	17	27-64-0	16 -29 -2 -156 - 1	56 - 220 - 1
Oregon	31	23	47 - 234 - 1	20 -40 -2 -278 - 2	87 - 512 - 3
@ Arizona State	e 17	21	25 - 53 - 0	31 -56 -2 -277 - 2	81 - 330 - 2
@ Oregon	45	30	31-146-2	37 -50-0 -424 - 4	81 -570 - 6
Washington	21	15	35-121-1	15 -28-1 -117 - 2	63 -238 - 3
Oregon	28	10	15 - 240 - 1	15 -28 -2 -240 - 1	60 - 307 - 2
@ Arizona	21	19	37 - 212 - 1	22 -41 -2 -199 - 2	78 - 411 - 3
@ Oregon	27	19	37 - 143 - 1	24 -39 - 1 -232 - 2	76 - 375 - 3
California	20	14	39 - 213 - 2	10 -26 - 3 - 88 - 0	65 - 301 - 2
Oregon	34	23	37 - 148 - 2	28 -39 - 1 -296 - 2	76 - 444 - 4
@ WSU	31	25	37 - 172 - 1	22 -33 - 2 -283 - 3	70 - 455 - 4
@ Oregon	56	26	36-140-3	18 -30 -0 -262 - 3	66 - 402 - 6
Oregon State	14	18	41-119-1	23 -44 -4 -178 - 1	85 - 297 - 2

050 00		NJURE		
PASSIN GAME		Dix A– I		TD
@HOU	0-	2-1	0	0
MONT	1-	1-0	39	1
FSU	D	NP		
USC	6-	7-1	29	0
@STAN	7-	8-0	63	0
@ASU	0-	0-0	0	0
WASH	1-	2-0	-1	0
@ARIZ	0-	0-0	0	0
CAL	15-	26- 1	139	1
@WSU	16-	22- 0		1
OSU	12-	17-0	204	З
OU	11-	19- 0	107	0
PASSIN	G	Le	af	
GAME	C-	A- I	YDS	TD
@HOU	0-	0-0	0	0
MONT	2-	5-0	25	0
FSU	0-	0-0	0	0
USC	0-	0-0	0	0
@STAN	1-	2-0	7	0
@ASU	0-	0-0	0	0
WASH	0-	0-0	0	0

@ARIZ 5-10-1 53 0

@WSU 12-17-1 99 1

OSU 5-11-0 54 0

OU 14-24-1 136 1

9-13-0 93 1

CAL



SEASON HIGHS

INDIVIDUAL

Most carries – 21, Terrence Whitehead at Arizona State (122 yards) **Most yards rushing** – 122, Terrence Whitehead at Arizona State (21 attempts) ${f Most \, TD \, runs} - 2$, Jonathan Stewart at Stanford Longest run from scrimmage - 43, Kellen Clemens at Houston Most pass attempts – 48, Kellen Clemens vs. Washington (36 completions) Most pass completions - 36, Kellen Clemens vs. Washington (48 attempts) Most yards passing - 425, Kellen Clemens vs. Washington (36 completions, 48 attempts) Most TD passes – 4, Kellen Clemens vs. Fresno State, Washington Longest Pass - 68, Dennis Dixon at Washington State Most pass attempts without an interception - 162, Kellen Clemens vs. Hou, Mont, FSU, USC, Stan. Most receptions - 10, James Finley at Houston (95 yards) Most yards receiving - 168, Demetrius Williams at Stanford (6 receptions) Most TD receptions - 2, Demetrius Williams vs. Fresno State, Washington Longest reception - 68. Jordan Kent at Washington State **Most total offensive plays** - 59, Kellen Clemens at Houston (47 passing, 12 rushing) Most total offensive yards - 447, Kellen Clemens vs. Washington (425 passing, 22 rushing) Most all-purpose yards - 222, Terrence Whitehead at Arizona State (122 rushing, 100 receiving) Most field goals made - 6, Paul Martinez vs. Montana (6 attempts - made 26, 40, 38, 37, 42, 20) **Most field goals attempted** - 6, Paul Martinez at Houston (5 made), vs. Montana (6 made) Longest field goal - 51, Paul Martinez at Houston; Matt Evensen at Arizona State Most punts – 8, Matt Dragich vs. Oklahoma (361 yards, 45.1 avg., long of 56 yards) Best punting average - 45.1, Matt Dragich vs. Oklahoma (8 punts, 361 yards) Longest punt - 56, Matt Dragich at Washington State, vs. Oklahoma Most punt return vards - 91, Justin Phinisee at Arizona Longest punt return - 69, Justin Phinisee at Arizona Most kickoff return yards - 152, Jonathan Stewart vs. Oregon State Longest kickoff return - 97, Jonathan Stewart vs. Oregon State Most tackles - 14, Anthony Trucks vs. Oklahoma Most sacks - 3.0, Anthony Trucks at Arizona State Most Interceptions – 2, Aaron Gipson vs. Oregon State Most interception yards -- 86, Justin Phinisee at Stanford Longest interception return - 86, Justin Phinisee at Stanford

TEAM

Most rushing plays - 47 at Arizona State (234 yards) Most yards rushing - 234 at Arizona State (47 attempts) **Best per carry average** - 5.7 at Houston (36 attempts, 206 yards) Most TDs rushing - 3 at Stanford, vs. Oregon State **Most pass attempts** – 50 vs. Washington (37 completions) **Most pass completions** – 37 vs. Washington (50 attempts) **Most yards passing** – 463 at Stanford (30 completions, 39 attempts) **Best per attempt average** – 11.9 at Stanford (463 yards, 39 attempts) Most TDs passing - 4 vs. Fresno State, Washington Most plays, total offense - 87 at Arizona State (47 rushing, 40 passing) Most yards, total offense - 595 at Stanford (132 rushing, 463 passing) **Best per play average** - 8.0 at Stanford (595 yards) Most first downs - 31 vs. Fresno State Fewest interceptions - 0 against Montana, Fresno State, Washington, Oregon State Fewest fumbles - 0 against Houston, Fresno State, California Fewest fumbles lost — 0 against Houston, Fresno State, USC, California, Oregon State, Oklahoma Longest scoring drive (distance) - 95 yards vs. Fresno State (7 plays, 2:13) Longest scoring drive (time) - 5:26 at Washington State (11 plays, 72 yards) Shortest scoring drive (distance) - -4 yards at Stanford (4 plays, 1:11) **Shortest scoring drive (time)** – 0:06 at Arizona State (1 play, 1 yard)

DEFENSIVE BESTS (Opponents' Best)


Fewest first downs – 7, Montana (31, USC)
Fewest yards rushing – 31, Montana (278, USC)
Fewest rush attempts – 25, Arizona State (42, USC)
Fewest pass attempts – 26, California (56, Arizona State)
Fewest passes completed – 10, California (33, Fresno State)
Fewest passing yards – 88, California (418, Fresno State)
Fewest yards total offense – 144, Montana (593, USC)
Fewest total plays – 56, Stanford (85, Oregon State)
Most fumbles forced – 3, Arizona State, Arizona, California, Washington State (5, Arizona State)
Most fumbles recovered – 2, Arizona, (2, Fresno State, Washington, Washington State)



Jordan Kent



Justin Phinisee



Anthony Trucks

INDIVIDUAL HONORS



KELLEN CLEMENS

Pacific-10 Conference Honorable Mention Johnny Unitas Golden Arm Award finalist Honorable Mention All-America (Sports Illustrated) Wilford Gonyea Award (Team's most inspirational) Pacific-10 Conference Offensive Player of the Week (Houston)

PATRICK CHUNG

Pacific-10 Conference Honorable Mention Freshman All-America First Team (The Sporting News, Rivals.com) Freshman All-America Second Team (College Football News.com) Pacific-10 Conference Defensive Freshman of the Year (The Sporting News) Freshman All-Conference First Team (The Sporting News) Len Casanova Award (Team's top newcomer)

TIM DAY

Pacific-10 Conference Honorable Mention Bob Officer Award (Outstanding play despite physical adversity) Oregon Senior Academic & Attitude Award Pacific-10 Academic All-Conference Honorable Mention

DENNIS DIXON

Pacific-10 Academic All-Conference Honorable Mention

MATT EVENSEN

Pacific-10 Conference Special Teams Player of the Week (Arizona State)

JAMES FINLEY

Pacific-10 Conference Honorable Mention

AARON GIPSON

Pacific-10 Conference Second Team All-America Second Team (Walter Camp Football Foundation, Sports Illustrated) All-America Third Team (Associated Press)

BRENT HABERLY

Clarke Trophy (Team's most improved)

JORDAN KENT

Pacific-10 Academic All-Conference Honorable Mention

AARON KNOWLES

Pacific-10 Academic All-Conference Second Team

COLE LINEHAN

Pacific-10 Academic All-Conference Honorable Mention

DEVAN LONG

Pacific-10 Conference Honorable Mention Joe Schaffeld Trophy (Team's outstanding defensive lineman)

ENOKA LUCAS

Pacific-10 Conference Second-Team Ed Moshofsky Award (Team's outstanding offensive lineman)

PALAUNI MA SUN

Team's Most Pancake Blocks Award

PAUL MARTINEZ

Pacific-10 Conference Special Teams Player of the Week (Houston, Montana, Washington State)

HALOTI NGATA

Bronko Nagurski Trophy Finalist Outland Trophy Finalist All-America First Team (Football Writers Association of America, Walter Camp Football Foundation, Associated Press, Sports Illustrated, ESPN.com) Pacific-10 Conference Co-Defensive Player of the Year Morris Trophy (Pac-10's top defensive lineman) Pacific-10 Conference First Team Skeie's Award (Team's most outstanding player) Pacific-10 Conference Defensive Player of the Week (California)

J.D. NELSON

Pacific-10 Conference Second Team

JUSTIN PHINISEE

Pacific-10 Conference First Team Gordon E. Wllson Award (Team's outstanding special teams player)

GEOFF SCHWARTZ

All-America First Team (The Jewish Sports Review)

JONATHAN STEWART

Freshman All-Conference First Team (The Sporting News) Pacific-10 Conference Special Teams Player of the Week (Oregon State)

A.J. TUITELE

Pacific-10 Conference Defensive Player of the Week (Fresno State)

JASON TURNER

Pacific-10 Academic All-Conference Honorable Mention

ANTHONY TRUCKS

Pacific-10 Conference Second Team Pacific Life Holiday Bowl Defensive MVP Pacific-10 Conference Defensive Player of the Week (Arizona State)

MAX UNGER

Pacific-10 Conference Honorable Mention Freshman All-America First Team (College Football News.com, Rivals.com) Freshman All-America Second Team (The Sporting News) Freshman All-Conference First Team (The Sporting News) Ironman Award (Team's most playing time) Pacific-10 Academic All-Conference Honorable Mention

TERRENCE WHITEHEAD

Pacific-10 Conference Honorable Mention Duane Cargill Award (Player with most significant impact) ABC Chevrolet Player of the Game (California)

DEMETRIUS WILLIAMS

Pacific-10 Conference Second Team Biletnikoff Award finalist Duane Cargill Award (Player with most significant impact) ABC Chevrolet Player of the Game (USC)


2005 STARTERS



OFFEN	ISE					
	Wide	Left	Left	Right	Right	
Game	Receiver	Tackle	Guard	Center	Guard	Tackle
@HOU	D. Williams	Unger	Tschirgi	Lucas	Reynoso	Schwartz
MONT	D. Williams	Unger	Ma Sun	Lucas	Reynoso	Schwartz
FRES	D. Williams	Unger	Tschirgi	Lucas	Ma Sun	Schwartz
USC	D. Williams	Unger	Tschirgi	Lucas	Ma Sun	Schwartz
@STAN		Unger	Tschirgi	Lucas	Ma Sun	Schwartz
@ASU	D. Williams	Unger	Tschirgi	Lucas	Ma Sun	Schwartz
W UW	D. Williams	Unger	Tschirgi	Lucas	Ma Sun	Schwartz
@ARIZ	D. Williams	Unger	Tschirgi	Lucas	Ma Sun	Schwartz
CAL	D. Williams	Unger	Tschirgi	Lucas	Ma Sun	Schwartz
@WSU	D. Williams				Ma Sun	Schwartz
@WSU OSU		Unger	Tschirgi	Lucas	Ma Sun Ma Sun	
	D. Williams	Unger	Tschirgi	Lucas		Schwartz
OU	D. Williams	Unger	Tschirgi	Lucas	Ma Sun	Schwartz
	Tight			H-Back /	Wide	
Game	Tight End	Quarterback	Tailback	Wide Receiver	Receiver	
		Clemens				
@HOU MONT	Day	Clemens	Whitehead Stewart	Finley Whitehead	Colvin Colvin	
FRES	Day					
USC	Day	Clemens Clemens	Whitehead	Finley	Colvin	
	Day		Whitehead	Finley	Colvin	
@STAN	,	Clemens	Whitehead	Finley	Colvin	
@ASU	Weatherspoon	Clemens	Whitehead	Finley	Colvin	
	Day	Clemens	Whitehead	Finley	Colvin	
@ARIZ	Day	Clemens	Whitehead	Strong	Colvin	
CAL	Day	Dixon	Whitehead	Finley	Colvin	
@WSU	J. Williams	Dixon	Whitehead	Finley	Colvin	
OSU	Day	Dixon	Whitehead	Finley	Colvin	
OU	Day	Dixon	Whitehead	Finley	Colvin	
DEFEN	-		_	-		
	Left	Left	Right	Right	Will	Middle
Game	Left End	Tackle	Tackle	End	Linebacker	Linebacker
Game @HOU	Left End Long	Tackle Ngata	Tackle Toeaina	End Sanders	Linebacker Tuitele	Linebacker Haberly
Game @HOU MONT	Left End Long Sanders	Tackle Ngata Ngata	Tackle Toeaina Toeaina	End Sanders Filipe	Linebacker Tuitele Tuitele	Linebacker Haberly Haberly
Game @HOU MONT FRES	Left End Long Sanders Sanders	Tackle Ngata Ngata Ngata	Tackle Toeaina Toeaina Linehan	End Sanders Filipe Toeaina	Linebacker Tuitele Tuitele Tuitele	Linebacker Haberly Haberly Haberly
Game @HOU MONT FRES USC	Left End Long Sanders Sanders Long	Tackle Ngata Ngata Ngata Ngata	Tackle Toeaina Toeaina Linehan Linehan	End Sanders Filipe Toeaina Toeaina	Linebacker Tuitele Tuitele Tuitele Tuitele	Linebacker Haberly Haberly Haberly Haberly
Game @HOU MONT FRES USC @STAN	Left End Long Sanders Sanders Long Long	Tackle Ngata Ngata Ngata Ngata Ngata	Tackle Toeaina Toeaina Linehan Linehan Toeaina	End Sanders Filipe Toeaina Toeaina Filipe	Linebacker Tuitele Tuitele Tuitele Tuitele Haberly	Linebacker Haberly Haberly Haberly Haberly Phillips
Game @HOU MONT FRES USC @STAN @ASU	Left End Long Sanders Sanders Long Long Long	Tackle Ngata Ngata Ngata Ngata Ngata Ngata	Tackle Toeaina Toeaina Linehan Linehan Toeaina Toeaina	End Sanders Filipe Toeaina Toeaina Filipe Filipe	Linebacker Tuitele Tuitele Tuitele Tuitele Haberly Haberly	Linebacker Haberly Haberly Haberly Phillips Phillips
Game @HOU MONT FRES USC @STAN @ASU UW	Left End Long Sanders Sanders Long Long Long Long	Tackle Ngata Ngata Ngata Ngata Ngata Ngata Ngata	Tackle Toeaina Toeaina Linehan Linehan Toeaina Toeaina Toeaina	End Sanders Filipe Toeaina Toeaina Filipe Filipe Filipe Filipe	Linebacker Tuitele Tuitele Tuitele Tuitele Haberly Haberly Haberly	Linebacker Haberly Haberly Haberly Phillips Phillips Phillips Phillips
Game @HOU MONT FRES USC @STAN @ASU UW @ARIZ	Left End Long Sanders Sanders Long Long Long Long Long Long	Tackle Ngata Ngata Ngata Ngata Ngata Ngata Ngata Ngata	Tackle Toeaina Toeaina Linehan Toeaina Toeaina Toeaina Toeaina	End Sanders Filipe Toeaina Toeaina Filipe Filipe Filipe Filipe Filipe	Linebacker Tuitele Tuitele Tuitele Tuitele Haberly Haberly Haberly Haberly	Linebacker Haberly Haberly Haberly Phillips Phillips Phillips Phillips Phillips
Game @HOU MONT FRES USC @STAN @ASU UW @ARIZ CAL	Left End Long Sanders Sanders Long Long Long Long Long Long Long	Tackle Ngata Ngata Ngata Ngata Ngata Ngata Ngata Ngata Ngata	Tackle Toeaina Toeaina Linehan Toeaina Toeaina Toeaina Toeaina Toeaina	End Sanders Filipe Toeaina Toeaina Filipe Filipe Filipe Filipe Sanders	Linebacker Tuitele Tuitele Tuitele Tuitele Haberly Haberly Haberly Haberly Haberly	Linebacker Haberly Haberly Haberly Phillips Phillips Phillips Phillips Phillips Phillips
Game @HOU MONT FRES USC @STAN @ASU UW @ARIZ CAL @WSU	Left End Long Sanders Sanders Long Long Long Long Long Long Long Long	Tackle Ngata Ngata Ngata Ngata Ngata Ngata Ngata Ngata Ngata Ngata	Tackle Toeaina Linehan Linehan Toeaina Toeaina Toeaina Toeaina Toeaina Toeaina	End Sanders Filipe Toeaina Toeaina Filipe Filipe Filipe Filipe Sanders Sanders	Linebacker Tuitele Tuitele Tuitele Tuitele Haberly Haberly Haberly Haberly Haberly Haberly Haberly	Linebacker Haberly Haberly Haberly Phillips Phillips Phillips Phillips Phillips Phillips Phillips Phillips
Game @HOU MONT FRES USC @STAN @ASU UW @ARIZ CAL @WSU OSU	Left End Long Sanders Sanders Long Long Long Long Long Long Long Long	Tackle Ngata Ngata Ngata Ngata Ngata Ngata Ngata Ngata Ngata Ngata Ngata	Tackle Toeaina Toeaina Linehan Toeaina Toeaina Toeaina Toeaina Toeaina Toeaina Toeaina	End Sanders Filipe Toeaina Toeaina Filipe Filipe Filipe Filipe Sanders Sanders Sanders	Linebacker Tuitele Tuitele Tuitele Tuitele Haberly Haberly Haberly Haberly Haberly Haberly Haberly Haberly	Linebacker Haberly Haberly Haberly Phillips Phillips Phillips Phillips Phillips Phillips Phillips Phillips Phillips
Game @HOU MONT FRES USC @STAN @ASU UW @ARIZ CAL @WSU	Left End Long Sanders Sanders Long Long Long Long Long Long Long Long	Tackle Ngata Ngata Ngata Ngata Ngata Ngata Ngata Ngata Ngata Ngata	Tackle Toeaina Linehan Linehan Toeaina Toeaina Toeaina Toeaina Toeaina Toeaina	End Sanders Filipe Toeaina Toeaina Filipe Filipe Filipe Filipe Sanders Sanders	Linebacker Tuitele Tuitele Tuitele Tuitele Haberly Haberly Haberly Haberly Haberly Haberly Haberly	Linebacker Haberly Haberly Haberly Phillips Phillips Phillips Phillips Phillips Phillips Phillips Phillips
Game @HOU MONT FRES USC @STAN @ASU UW @ARIZ CAL @WSU OSU	Left End Long Sanders Sanders Long Long Long Long Long Long Long Long	Tackle Ngata Ngata Ngata Ngata Ngata Ngata Ngata Ngata Ngata Ngata Ngata	Tackle Toeaina Toeaina Linehan Toeaina Toeaina Toeaina Toeaina Toeaina Toeaina Toeaina	End Sanders Filipe Toeaina Toeaina Filipe Filipe Filipe Filipe Sanders Sanders Sanders	Linebacker Tuitele Tuitele Tuitele Tuitele Haberly Haberly Haberly Haberly Haberly Haberly Haberly Haberly	Linebacker Haberly Haberly Haberly Phillips Phillips Phillips Phillips Phillips Phillips Phillips Phillips Phillips
Game @HOU MONT FRES USC @STAN @ASU UW @ARIZ CAL @WSU OSU	Left End Long Sanders Sanders Long Long Long Long Long Long Long Long	Tackle Ngata Ngata Ngata Ngata Ngata Ngata Ngata Ngata Ngata Ngata Ngata	Tackle Toeaina Toeaina Linehan Toeaina Toeaina Toeaina Toeaina Toeaina Toeaina Toeaina	End Sanders Filipe Toeaina Toeaina Filipe Filipe Filipe Filipe Sanders Sanders Sanders Sanders	Linebacker Tuitele Tuitele Tuitele Haberly Haberly Haberly Haberly Haberly Haberly Haberly Haberly	Linebacker Haberly Haberly Haberly Phillips Phillips Phillips Phillips Phillips Phillips Phillips Phillips Phillips
Game @HOU MONT FRES USC @STAN @ASU UW @ARIZ CAL @WSU OSU OU	Left End Long Sanders Sanders Long Long Long Long Long Long Long Long	Tackle Ngata Ngata Ngata Ngata Ngata Ngata Ngata Ngata Ngata Ngata Ngata	Tackle Toeaina Toeaina Linehan Toeaina Toeaina Toeaina Toeaina Toeaina Toeaina	End Sanders Filipe Toeaina Toeaina Filipe Filipe Filipe Sanders Sanders Sanders Sanders	Linebacker Tuitele Tuitele Tuitele Haberly Haberly Haberly Haberly Haberly Haberly Haberly Haberly Haberly	Linebacker Haberly Haberly Haberly Phillips Phillips Phillips Phillips Phillips Phillips Phillips Phillips Phillips
Game @HOU MONT FRES USC @STAN @ASU UW @ARIZ CAL @WSU OSU OU	Left End Long Sanders Sanders Long Long Long Long Long Long Long Long	Tackle Ngata Ngata Ngata Ngata Ngata Ngata Ngata Ngata Ngata Ngata Ngata Ngata	Tackle Toeaina Toeaina Linehan Toeaina Toeaina Toeaina Toeaina Toeaina Toeaina Toeaina	End Sanders Filipe Toeaina Toeaina Filipe Filipe Filipe Sanders Sanders Sanders Sanders Sanders	Linebacker Tuitele Tuitele Tuitele Haberly Haberly Haberly Haberly Haberly Haberly Haberly Haberly Haberly Haberly	Linebacker Haberly Haberly Haberly Phillips Phillips Phillips Phillips Phillips Phillips Phillips Phillips Phillips
Game @HOU MONT FRES USC @STAN @ASU UW @ARIZ CAL @WSU OSU OU OU	Left End Long Sanders Sanders Long Long Long Long Long Long Long Long	Tackle Ngata Ngata Ngata Ngata Ngata Ngata Ngata Ngata Ngata Ngata Ngata Ngata Ngata Ngata Ngata Ngata Ngata Ngata Ngata Ngata Ngata Ngata Ngata Ngata Ngata Ngata Ngata Ngata Ngata Ngata Ngata Ngata Ngata Ngata Ngata Ngata Ngata Ngata Ngata Ngata Ngata Ngata Ngata Ngata Ngata Ngata Ngata Ngata Ngata Ngata Ngata Ngata Ngata Ngata Ngata Ngata Ngata Ngata Ngata Ngata Ngata Ngata Ngata Ngata Ngata Ngata Ngata Ngata Ngata Ngata Ngata Ngata Ngata Ngata Ngata Ngata Ngata Ngata Ngata Ngata Ngata Ngata Ngata Ngata Ngata Ngata Ngata Ngata Ngata Ngata Ngata Ngata Ngata Ngata Ngata Ngata Ngata Ngata Ngata Ngata Ngata Ngata Ngata Ngata Ngata Ngata Ngata Ngata	Tackle Toeaina Toeaina Linehan Toeaina Toeaina Toeaina Toeaina Toeaina Toeaina Toeaina	End Sanders Filipe Toeaina Toeaina Filipe Filipe Filipe Sanders Sanders Sanders Sanders Sanders Sanders	Linebacker Tuitele Tuitele Tuitele Haberly Haberly Haberly Haberly Haberly Haberly Haberly Haberly Haberly Haberly Haberly Haberly Haberly Haberly Haberly Haberly Haberly Haberly	Linebacker Haberly Haberly Haberly Phillips Phillips Phillips Phillips Phillips Phillips Phillips Phillips Phillips
Game @HOU MONT FRES USC @STAN @ASU UW @ARIZ CAL @WSU OSU OU OU	Left End Long Sanders Sanders Long Long Long Long Long Long Long Long	Tackle Ngata Ngata Ngata Ngata Ngata Ngata Ngata Ngata Ngata Ngata Ngata Ngata Sugata Ngata Ngata Ngata Ngata Ngata Ngata Ngata Ngata Ngata Ngata Ngata Ngata Ngata Ngata Ngata Ngata Ngata Ngata Ngata Ngata Ngata Ngata Ngata Ngata Ngata Ngata Ngata Ngata Ngata Ngata Ngata Ngata Ngata Ngata Ngata Ngata Ngata Ngata Ngata Ngata Ngata Ngata Ngata Ngata Ngata Ngata Ngata Ngata Ngata Ngata Ngata Ngata Ngata Ngata Ngata Ngata Ngata Ngata Ngata Ngata Ngata Ngata Ngata Ngata Ngata Ngata Ngata Ngata Ngata Ngata Ngata Ngata Ngata Ngata Ngata Ngata Ngata Ngata Ngata Ngata Ngata Ngata Ngata Ngata Ngata Ngata Ngata Ngata Ngata Ngata Ngata Ngata Ngata	Tackle Toeaina Toeaina Linehan Toeaina Toeaina Toeaina Toeaina Toeaina Toeaina Toeaina Toeaina	End Sanders Filipe Toeaina Toeaina Filipe Filipe Filipe Sanders Sanders Sanders Sanders Sanders Sanders Nalson Nelson	Linebacker Tuitele Tuitele Tuitele Tuitele Haberly Haberly Haberly Haberly Haberly Haberly Haberly Haberly Haberly Haberly Haberly Haberly Haberly Haberly Haberly Haberly Haberly Haberly Haberly Haberly Haberly Haberly Haberly Haberly Haberly Haberly Haberly Haberly Haberly Haberly Haberly Haberly Haberly Haberly Haberly Haberly Haberly Haberly Haberly Haberly Haberly Haberly Haberly Haberly Haberly Haberly Haberly Haberly Haberly Haberly Haberly Haberly Haberly Haberly Haberly Haberly Haberly Haberly Haberly Haberly Haberly Haberly Haberly Haberly Haberly Haberly Haberly Haberly Haberly Haberly Haberly Haberly Haberly Haberly Haberly Haberly Haberly Haberly Haberly Haberly Haberly	Linebacker Haberly Haberly Haberly Phillips Phillips Phillips Phillips Phillips Phillips Phillips Phillips Phillips
Game @HOU MONT FRES USC @STAN @ASU UW @ARIZ CAL @WSU OSU OU OU Game @HOU MONT FRES	Left End Long Sanders Sanders Long Long Long Long Long Long Long Long	Tackle Ngata Ngata Ngata Ngata Ngata Ngata Ngata Ngata Ngata Ngata Ngata Ngata Sugata Ngata Ngata Ngata Ngata Ngata Ngata Ngata Ngata Ngata Ngata Ngata Ngata Ngata Ngata Ngata Ngata Ngata Ngata Ngata Ngata Ngata Ngata Ngata Ngata Ngata Ngata Ngata Ngata Ngata Ngata Ngata Ngata Ngata Ngata Ngata Ngata Ngata Ngata Ngata Ngata Ngata Ngata Ngata Ngata Ngata Ngata Ngata Ngata Ngata Ngata Ngata Ngata Ngata Ngata Ngata Ngata Ngata Ngata Ngata Ngata Ngata Ngata Ngata Ngata Ngata Ngata Ngata Ngata Ngata Ngata Ngata Ngata Ngata Ngata Ngata Ngata Ngata Ngata Ngata Ngata Ngata Ngata Ngata Ngata Ngata Ngata Ngata Ngata Ngata Ngata Ngata	Tackle Toeaina Toeaina Linehan Toeaina Toeaina Toeaina Toeaina Toeaina Toeaina Toeaina Toeaina	End Sanders Filipe Toeaina Toeaina Filipe Filipe Filipe Sanders Sanders Sanders Sanders Sanders Sanders Melson Nelson Nelson	Linebacker Tuitele Tuitele Tuitele Tuitele Haberly Haberly Haberly Haberly Haberly Haberly Haberly Haberly Haberly Haberly Haberly Haberly Haberly Haberly Haberly Haberly Haberly Haberly Haberly Haberly Haberly Haberly Haberly Haberly Haberly Haberly Haberly Haberly Haberly Haberly Haberly Haberly Haberly Haberly Haberly Haberly Haberly Haberly Haberly Haberly Haberly Haberly Haberly Haberly Haberly Haberly Haberly Haberly Haberly Haberly Haberly Haberly Haberly Haberly Haberly Haberly Haberly Haberly Haberly Haberly Haberly Haberly Haberly Haberly Haberly Haberly Haberly Haberly Haberly Haberly Haberly Haberly Haberly Haberly Haberly Haberly Haberly Haberly Haberly Haberly Haberly Haberly Haberly Haberly Haberly Haberly Haberly Haberly Haberly Phinisee Phinisee Phinisee	Linebacker Haberly Haberly Haberly Phillips Phillips Phillips Phillips Phillips Phillips Phillips Phillips Phillips
Game @HOU MONT FRES USC @STAN @ASU UW @ARIZ CAL @WSU OSU OU OU Game @HOU MONT FRES USC	Left End Long Sanders Sanders Long Long Long Long Long Long Long Long	Tackle Ngata Ngata Ngata Ngata Ngata Ngata Ngata Ngata Ngata Ngata Ngata Ngata Ngata Sugata Ngata Ngata Ngata Ngata Ngata Ngata Ngata Ngata Ngata Ngata Ngata Ngata Ngata Ngata Ngata Ngata Ngata Ngata Ngata Ngata Ngata Ngata Ngata Ngata Ngata Ngata Ngata Ngata Ngata Ngata Ngata Ngata Ngata Ngata Ngata Ngata Ngata Ngata Ngata Ngata Ngata Ngata Ngata Ngata Ngata Ngata Ngata Ngata Ngata Ngata Ngata Ngata Ngata Ngata Ngata Ngata Ngata Ngata Ngata Ngata Ngata Ngata Ngata Ngata Ngata Ngata Ngata Ngata Ngata Ngata Ngata Ngata Ngata Ngata Ngata Ngata Ngata Ngata Ngata Ngata Ngata Ngata Ngata Ngata Ngata Ngata Ngata Ngata Ngata Ngata Ngata	Tackle Toeaina Toeaina Linehan Toeaina Toeaina Toeaina Toeaina Toeaina Toeaina Toeaina Toeaina Toeaina	End Sanders Filipe Toeaina Toeaina Filipe Filipe Filipe Sanders Sanders Sanders Sanders Sanders Sanders Melson Nelson Nelson Nelson	Linebacker Tuitele Tuitele Tuitele Haberly Haberly Haberly Haberly Haberly Haberly Haberly Haberly Haberly Haberly Haberly Haberly Haberly Haberly Haberly Haberly Haberly Haberly Haberly Haberly Haberly Haberly Haberly Haberly Haberly Haberly Haberly Haberly Haberly Haberly Haberly Haberly Haberly Haberly Haberly Haberly Haberly Haberly Haberly Haberly Haberly Haberly Haberly Haberly Haberly Haberly Haberly Haberly Haberly Haberly Haberly Haberly Haberly Haberly Haberly Haberly Haberly Haberly Haberly Haberly Haberly Haberly Haberly Haberly Haberly Haberly Haberly Haberly Haberly Haberly Haberly Haberly Haberly Haberly Haberly Haberly Haberly Haberly Haberly Haberly Haberly Haberly Haberly Haberly Haberly Haberly Haberly Haberly Haberly Phinisee Phinisee Phinisee Phinisee	Linebacker Haberly Haberly Haberly Phillips Phillips Phillips Phillips Phillips Phillips Phillips Phillips Phillips
Game @HOU MONT FRES USC @STAN @ASU UW @ARIZ CAL @WSU OSU OU OU Game @HOU MONT FRES USC @STAN	Left End Long Sanders Sanders Long Long Long Long Long Long Long Long	Tackle Ngata Ngata Ngata Ngata Ngata Ngata Ngata Ngata Ngata Ngata Ngata Ngata Ngata Supson Gipson Gipson Gipson Gipson Gipson	Tackle Toeaina Toeaina Linehan Toeaina Toeaina Toeaina Toeaina Toeaina Toeaina Toeaina Toeaina Toeaina	End Sanders Filipe Toeaina Toeaina Filipe Filipe Filipe Sanders Sanders Sanders Sanders Sanders Sanders Melson Nelson Nelson Nelson Nelson	Linebacker Tuitele Tuitele Tuitele Tuitele Haberly Haberly Haberly Haberly Haberly Haberly Haberly Haberly Haberly Haberly Haberly Haberly Haberly Haberly Haberly Haberly Haberly Haberly Haberly Haberly Haberly Haberly Haberly Haberly Haberly Haberly Haberly Haberly Haberly Haberly Haberly Haberly Haberly Haberly Haberly Haberly Haberly Haberly Haberly Haberly Haberly Haberly Haberly Haberly Haberly Haberly Haberly Haberly Haberly Haberly Haberly Haberly Haberly Haberly Haberly Haberly Haberly Haberly Haberly Haberly Haberly Haberly Haberly Haberly Haberly Haberly Haberly Haberly Haberly Haberly Haberly Haberly Haberly Haberly Haberly Haberly Haberly Haberly Haberly Haberly Haberly Haberly Haberly Haberly Haberly Haberly Haberly Phinisee Phinisee Phinisee Phinisee Phinisee Phinisee Phinisee	Linebacker Haberly Haberly Haberly Phillips Phillips Phillips Phillips Phillips Phillips Phillips Phillips Phillips
Game @HOU MONT FRES USC @STAN @ASU UW @ARIZ CAL @WSU OSU OU OU Game @HOU MONT FRES USC @STAN @ASU	Left End Long Sanders Sanders Long Long Long Long Long Long Long Long	Tackle Ngata Ngata Ngata Ngata Ngata Ngata Ngata Ngata Ngata Ngata Ngata Ngata Ngata Superior Gipson Gipson Gipson Gipson Gipson Gipson Gipson Gipson Gipson Gipson Gipson Gipson Gipson Gipson Gipson Gipson Gipson Gipson Gipson Gipson Gipson Gipson Gipson Gipson Gipson Gipson Gipson Gipson Gipson Gipson Gipson Gipson Gipson Gipson Gipson Gipson Gipson Gipson Gipson Gipson Gipson Gipson Gipson Gipson Gipson Gipson Gipson Gipson Gipson Gipson Gipson Gipson Gipson Gipson Gipson Gipson Gipson Gipson Gipson Gipson Gipson Gipson Gipson Gipson Gipson Gipson Gipson Gipson Gipson Gipson Gipson Gipson Gipson Gipson Gipson Gipson Gipson Gipson Gipson Gipson Gipson Gipson Gipson Gipson Gipson Gipson Gipson Gipson Gipson Gipson Gipson Gipson Gipson Gipson Gipson Gipson Gipson Gipson Gipson Gipson Gipson Gipson Gipson Gipson Gipson Gipson Gipson Gipson Gipson Gipson Gipson Gipson Gipson Gipson Gipson Gipson Gipson Gipson Gipson Gipson Gipson Gipson Gipson Gipson Gipson Gipson Gipson Gipson Gipson Gipson Gipson Gipson Gipson Gipson Gipson Gipson Gipson Gipson Gipson Gipson Gipson Gipson Gipson Gipson Gipson Gipson Gipson Gipson Gipson Gipson Gipson Gipson Gipson Gipson Gipson Gipson Gipson Gipson Gipson Gipson Gipson Gipson Gipson Gipson Gipson Gipson Gipson Gipson Gipson Gipson Gipson Gipson Gipson Gipson Gipson Gipson Gipson Gipson Gipson Gipson Gipson Gipson Gipson Gipson Gipson Gipson Gipson Gipson Gipson Gipson Gipson Gipson Gipson Gipson Gipson Gipson Gipson Gipson Gipson Gipson Gipson Gipson Gipson Gipson Gipson Gipson Gipson Gipson Gipson Gipson Gipson Gipson Gipson Gipson Gipson Gipson Gipson Gipson Gipson Gipson Gipson Gipson Gipson Gipson Gipson Gipson Gipson Gipson Gipson Gipson Gipson Gipson Gipson Gipson Gipson Gipson Gipson Gipson Gipson Gipson Gipson Gipson Gipson Gipson Gipson Gipson Gipson Gipson Gipson Gipson Gipson Gipson Gipson Gipson Gipson Gipson Gipson Gipson Gipson Gipson Gipson Gipson Gipson Gipson Gipson Gipson Gipson Gipson Gipson Gipson Gipson Gipson Gipson Gipson Gipson Gipson Gipson Gipson Gipson	Tackle Toeaina Toeaina Linehan Toeaina Toeaina Toeaina Toeaina Toeaina Toeaina Toeaina Toeaina Toeaina Toeaina	End Sanders Filipe Toeaina Toeaina Filipe Filipe Filipe Sanders Sanders Sanders Sanders Sanders Sanders Melson Nelson Nelson Nelson Nelson Nelson Nelson	Linebacker Tuitele Tuitele Tuitele Tuitele Haberly Haberly Haberly Haberly Haberly Haberly Haberly Haberly Haberly Haberly Haberly Haberly Haberly Haberly Haberly Haberly Haberly Haberly Haberly Haberly Haberly Haberly Haberly Haberly Haberly Haberly Haberly Haberly Haberly Haberly Haberly Haberly Haberly Haberly Haberly Haberly Haberly Haberly Haberly Haberly Haberly Haberly Haberly Haberly Haberly Haberly Haberly Haberly Haberly Haberly Haberly Haberly Haberly Haberly Haberly Haberly Haberly Haberly Haberly Haberly Haberly Haberly Haberly Haberly Haberly Haberly Haberly Haberly Haberly Haberly Haberly Haberly Haberly Haberly Haberly Haberly Haberly Haberly Haberly Haberly Haberly Haberly Haberly Haberly Haberly Haberly Haberly Haberly Haberly Hinisee Phinisee Phinisee Phinisee Phinisee Phinisee Phinisee Phinisee Phinisee	Linebacker Haberly Haberly Haberly Phillips Phillips Phillips Phillips Phillips Phillips Phillips Phillips Phillips
Game @HOU MONT FRES USC @STAN @ASU UW @ARIZ CAL @WSU OSU OU OU Game @HOU MONT FRES USC @STAN @ASU UW	Left End Long Sanders Sanders Long Long Long Long Long Long Long Long	Tackle Ngata Ngata Ngata Ngata Ngata Ngata Ngata Ngata Ngata Ngata Ngata Ngata Ngata Superior Gipson Gipson Gipson Gipson Gipson Gipson Bates Bates	Tackle Toeaina Toeaina Linehan Toeaina Toeaina Toeaina Toeaina Toeaina Toeaina Toeaina Toeaina Toeaina Seaina Toeaina Chung Chung Chung Chung Chung Chung Chung Chung Chung Chung Chung Chung Chung Chung Chung Chung Chung Chung Chung Chung Chung Chung Chung Chung Chung Chung Chung Chung Chung Chung Chung Chung Chung Chung Chung Chung Chung Chung Chung Chung Chung Chung Chung Chung Chung Chung Chung Chung Chung Chung Chung Chung Chung Chung Chung Chung Chung Chung Chung Chung Chung Chung Chung Chung Chung Chung Chung Chung Chung Chung Chung Chung Chung Chung Chung Chung Chung Chung Chung Chung Chung Chung Chung Chung Chung Chung Chung Chung Chung Chung Chung Chung Chung Chung Chung Chung Chung Chung Chung Chung Chung Chung Chung Chung Chung Chung Chung Chung Chung Chung Chung Chung Chung Chung Chung Chung Chung Chung Chung Chung Chung Chung Chung Chung Chung Chung Chung Chung Chung Chung Chung Chung Chung Chung Chung Chung Chung Chung Chung Chung Chung Chung Chung Chung Chung Chung Chung Chung Chung Chung Chung Chung Chung Chung Chung Chung Chung Chung Chung Chung Chung Chung Chung Chung Chung Chung Chung Chung Chung Chung Chung Chung Chung Chung Chung Chung Chung Chung Chung Chung Chung Chung Chung Chung Chung Chung Chung Chung Chung Chung Chung Chung Chung Chung Chung Chung Chung Chung Chung Chung Chung Chung Chung Chung Chung Chung Chung Chung Chung Chung Chung Chung Chung Chung Chung Chung Chung Chung Chung Chung Chung Chung Chung Chung Chung Chung Chung Chung Chung Chung Chung Chung Chung Chung Chung Chung Chung Chung Chung Chung Chung Chung Chung Chung Chung Chung Chung Chung Chung Chung Chung Chung Chung Chung Chung Chung Chung Chung Chung Chung Chung Chung Chung Chung Chung Chung Chung Chung Chung Chung Chung Chung Chung Chung Chung Chung Chung Chung Chung Chung Chung Chung Chung Chung Chung Chung Chung Chung Chung Chung Chung Chung Chung Chung Chung Chung Chung Chung Chung Chung Chung Chung Chung Chung Chung Chung Chung Chung Chung Chung Chung Chung Chung Chung Chung Chung Chung Chung Chung Chung Chung Ch	End Sanders Filipe Toeaina Toeaina Filipe Filipe Filipe Sanders Sanders Sanders Sanders Sanders Sanders Melson Nelson Nelson Nelson Nelson Nelson Nelson Nelson Nelson	Linebacker Tuitele Tuitele Tuitele Tuitele Haberly Haberly Haberly Haberly Haberly Haberly Haberly Haberly Haberly Haberly Haberly Haberly Haberly Haberly Haberly Haberly Haberly Haberly Haberly Haberly Haberly Haberly Haberly Haberly Haberly Haberly Haberly Haberly Haberly Haberly Haberly Haberly Haberly Haberly Haberly Haberly Haberly Haberly Haberly Haberly Haberly Haberly Haberly Haberly Haberly Haberly Haberly Haberly Haberly Haberly Haberly Haberly Haberly Haberly Haberly Haberly Haberly Haberly Haberly Haberly Haberly Haberly Haberly Haberly Haberly Haberly Haberly Haberly Haberly Haberly Haberly Haberly Haberly Haberly Haberly Haberly Haberly Haberly Haberly Haberly Haberly Haberly Haberly Haberly Haberly Haberly Haberly Haberly Hinisee Phinisee Phinisee Phinisee Phinisee Phinisee Phinisee Phinisee Phinisee Phinisee Phinisee Phinisee Phinisee Phinisee Phinisee Phinisee	Linebacker Haberly Haberly Haberly Phillips Phillips Phillips Phillips Phillips Phillips Phillips Phillips Phillips
Game @HOU MONT FRES USC @STAN @ASU UW @ARIZ CAL @WSU OSU OU OU Game @HOU MONT FRES USC @STAN @ASU UW @ARIZ	Left End Long Sanders Sanders Long Long Long Long Long Long Long Long	Tackle Ngata Ngata Ngata Ngata Ngata Ngata Ngata Ngata Ngata Ngata Ngata Ngata Ngata Ngata Seconse Gipson Gipson Gipson Gipson Gipson Gipson Gipson Gipson Gipson Gipson Gipson Gipson Gipson Gipson Gipson Gipson Gipson Gipson Gipson Gipson Gipson Gipson Gipson Gipson Gipson Gipson Gipson Gipson Gipson Gipson Gipson Gipson Gipson Gipson Gipson Gipson Gipson Gipson Gipson Gipson Gipson Gipson Gipson Gipson Gipson Gipson Gipson Gipson Gipson Gipson Gipson Gipson Gipson Gipson Gipson Gipson Gipson Gipson Gipson Gipson Gipson Gipson Gipson Gipson Gipson Gipson Gipson Gipson Gipson Gipson Gipson Gipson Gipson Gipson Gipson Gipson Gipson Gipson Gipson Gipson Gipson Gipson Gipson Gipson Gipson Gipson Gipson Gipson Gipson Gipson Gipson Gipson Gipson Gipson Gipson Gipson Gipson Gipson Gipson Gipson Gipson Gipson Gipson Gipson Gipson Gipson Gipson Gipson Gipson Gipson Gipson Gipson Gipson Gipson Gipson Gipson Gipson Gipson Gipson Gipson Gipson Gipson Gipson Gipson Gipson Gipson Gipson Gipson Gipson Gipson Gipson Gipson Gipson Gipson Gipson Gipson Gipson Gipson Gipson Gipson Gipson Gipson Gipson Gipson Gipson Gipson Gipson Gipson Gipson Gipson Gipson Gipson Gipson Gipson Gipson Gipson Gipson Gipson Gipson Gipson Gipson Gipson Gipson Gipson Gipson Gipson Gipson Gipson Gipson Gipson Gipson Gipson Gipson Gipson Gipson Gipson Gipson Gipson Gipson Gipson Gipson Gipson Gipson Gipson Gipson Gipson Gipson Gipson Gipson Gipson Gipson Gipson Gipson Gipson Gipson Gipson Gipson Gipson Gipson Gipson Gipson Gipson Gipson Gipson Gipson Gipson Gipson Gipson Gipson Gipson Gipson Gipson Gipson Gipson Gipson Gipson Gipson Gipson Gipson Gipson Gipson Gipson Gipson Gipson Gipson Gipson Gipson Gipson Gipson Gipson Gipson Gipson Gipson Gipson Gipson Gipson Gipson Gipson Gipson Gipson Gipson Gipson Gipson Gipson Gipson Gipson Gipson Gipson Gipson Gipson Gipson Gipson Gipson Gipson Gipson Gipson Gipson Gipson Gipson Gipson Gipson Gipson Gipson Gipson Gipson Gipson Gipson Gipson Gipson Gipson Gipson Gipson Gipson Gipson Gipson Gipson Gipson Gipson C	Tackle Toeaina Toeaina Linehan Toeaina Toeaina Toeaina Toeaina Toeaina Toeaina Toeaina Toeaina Toeaina Seaina Toeaina Chung Chung Chung Chung Chung Chung Chung Chung Chung Chung Chung Chung Chung Chung Chung Chung Chung Chung Chung Chung Chung Chung Chung Chung Chung Chung Chung Chung Chung Chung Chung Chung Chung Chung Chung Chung Chung Chung Chung Chung Chung Chung Chung Chung Chung Chung Chung Chung Chung Chung Chung Chung Chung Chung Chung Chung Chung Chung Chung Chung Chung Chung Chung Chung Chung Chung Chung Chung Chung Chung Chung Chung Chung Chung Chung Chung Chung Chung Chung Chung Chung Chung Chung Chung Chung Chung Chung Chung Chung Chung Chung Chung Chung Chung Chung Chung Chung Chung Chung Chung Chung Chung Chung Chung Chung Chung Chung Chung Chung Chung Chung Chung Chung Chung Chung Chung Chung Chung Chung Chung Chung Chung Chung Chung Chung Chung Chung Chung Chung Chung Chung Chung Chung Chung Chung Chung Chung Chung Chung Chung Chung Chung Chung Chung Chung Chung Chung Chung Chung Chung Chung Chung Chung Chung Chung Chung Chung Chung Chung Chung Chung Chung Chung Chung Chung Chung Chung Chung Chung Chung Chung Chung Chung Chung Chung Chung Chung Chung Chung Chung Chung Chung Chung Chung Chung Chung Chung Chung Chung Chung Chung Chung Chung Chung Chung Chung Chung Chung Chung Chung Chung Chung Chung Chung Chung Chung Chung Chung Chung Chung Chung Chung Chung Chung Chung Chung Chung Chung Chung Chung Chung Chung Chung Chung Chung Chung Chung Chung Chung Chung Chung Chung Chung Chung Chung Chung Chung Chung Chung Chung Chung Chung Chung Chung Chung Chung Chung Chung Chung Chung Chung Chung Chung Chung Chung Chung Chung Chung Chung Chung Chung Chung Chung Chung Chung Chung Chung Chung Chung Chung Chung Chung Chung Chung Chung Chung Chung Chung Chung Chung Chung Chung Chung Chung Chung Chung Chung Chung Chung Chung Chung Chung Chung Chung Chung Chung Chung Chung Chung Chung Chung Chung Chung Chung Chung Chung Chung Chung Chung Chung Chung Chung Chung Chung Chung Chung Chung Chung Chung Chung Chung Ch	End Sanders Filipe Toeaina Toeaina Filipe Filipe Filipe Sanders Sanders Sanders Sanders Free Safety Nelson Nelson Nelson Nelson Nelson Nelson Nelson Nelson Nelson Nelson Nelson	Linebacker Tuitele Tuitele Tuitele Tuitele Haberly Haberly Haberly Haberly Haberly Haberly Haberly Haberly Haberly Haberly Haberly Haberly Haberly Haberly Haberly Haberly Haberly Haberly Haberly Haberly Haberly Haberly Haberly Haberly Haberly Haberly Haberly Haberly Haberly Haberly Haberly Haberly Haberly Haberly Haberly Haberly Haberly Haberly Haberly Haberly Haberly Haberly Haberly Haberly Haberly Haberly Haberly Haberly Haberly Haberly Haberly Haberly Haberly Haberly Haberly Haberly Haberly Haberly Haberly Haberly Haberly Haberly Haberly Haberly Haberly Haberly Haberly Haberly Haberly Haberly Haberly Haberly Haberly Haberly Haberly Haberly Haberly Haberly Haberly Haberly Haberly Haberly Haberly Haberly Haberly Haberly Haberly Haberly Haberly Haberly Haberly Haberly Haberly Haberly Haberly Hinisee Phinisee Phinisee Phinisee Phinisee Phinisee Phinisee Phinisee Phinisee Phinisee Phinisee Phinisee Phinisee Phinisee Phinisee Phinisee Phinisee Phinisee Phinisee Phinisee Phinisee Phinisee	Linebacker Haberly Haberly Haberly Phillips Phillips Phillips Phillips Phillips Phillips Phillips Phillips Phillips
Game @HOU MONT FRES USC @STAN @ASU UW @ARIZ CAL @WSU OU OU OU OU OU OU OU OU OU OU OU OU OU	Left End Long Sanders Sanders Long Long Long Long Long Long Long Long	Tackle Ngata Ngata Ngata Ngata Ngata Ngata Ngata Ngata Ngata Ngata Ngata Ngata Ngata Ngata Seconse Gipson Gipson Gipson Gipson Gipson Gipson Gipson Gipson Gipson Gipson Gipson Gipson Gipson Gipson Gipson Gipson Gipson Gipson Gipson Gipson Gipson Gipson Gipson Gipson Gipson Gipson Gipson Gipson Gipson Gipson Gipson Gipson Gipson Gipson Gipson Gipson Gipson Gipson Gipson Gipson Gipson Gipson Gipson Gipson Gipson Gipson Gipson Gipson Gipson Gipson Gipson Gipson Gipson Gipson Gipson Gipson Gipson Gipson Gipson Gipson Gipson Gipson Gipson Gipson Gipson Gipson Gipson Gipson Gipson Gipson Gipson Gipson Gipson Gipson Gipson Gipson Gipson Gipson Gipson Gipson Gipson Gipson Gipson Gipson Gipson Gipson Gipson Gipson Gipson Gipson Gipson Gipson Gipson Gipson Gipson Gipson Gipson Gipson Gipson Gipson Gipson Gipson Gipson Gipson Gipson Gipson Gipson Gipson Gipson Gipson Gipson Gipson Gipson Gipson Gipson Gipson Gipson Gipson Gipson Gipson Gipson Gipson Gipson Gipson Gipson Gipson Gipson Gipson Gipson Gipson Gipson Gipson Gipson Gipson Gipson Gipson Gipson Gipson Gipson Gipson Gipson Gipson Gipson Gipson Gipson Gipson Gipson Gipson Gipson Gipson Gipson Gipson Gipson Gipson Gipson Gipson Gipson Gipson Gipson Gipson Gipson Gipson Gipson Gipson Gipson Gipson Gipson Gipson Gipson Gipson Gipson Gipson Gipson Gipson Gipson Gipson Gipson Gipson Gipson Gipson Gipson Gipson Gipson Gipson Gipson Gipson Gipson Gipson Gipson Gipson Gipson Gipson Gipson Gipson Gipson	Tackle Toeaina Toeaina Linehan Toeaina Toeaina Toeaina Toeaina Toeaina Toeaina Toeaina Toeaina Toeaina Toeaina Rover Chung Chung Chung Chung Chung Chung Chung Chung Chung Chung Chung Chung Chung Chung Chung Chung Chung Chung Chung Chung Chung Chung Chung Chung Chung Chung Chung Chung Chung Chung Chung Chung Chung Chung Chung Chung Chung Chung Chung Chung Chung Chung Chung Chung Chung Chung Chung Chung Chung Chung Chung Chung Chung Chung Chung Chung Chung Chung Chung Chung Chung Chung Chung Chung Chung Chung Chung Chung Chung Chung Chung Chung Chung Chung Chung Chung Chung Chung Chung Chung Chung Chung Chung Chung Chung Chung Chung Chung Chung Chung Chung Chung Chung Chung Chung Chung Chung Chung Chung Chung Chung Chung Chung Chung Chung Chung Chung Chung Chung Chung Chung Chung Chung Chung Chung Chung Chung Chung Chung Chung Chung Chung Chung Chung Chung Chung Chung Chung Chung Chung Chung Chung Chung Chung Chung Chung Chung Chung Chung Chung Chung Chung Chung Chung Chung Chung Chung Chung Chung Chung Chung Chung Chung Chung Chung Chung Chung Chung Chung Chung Chung Chung Chung Chung Chung Chung Chung Chung Chung Chung Chung Chung Chung Chung Chung Chung Chung Chung Chung Chung Chung Chung Chung Chung Chung Chung Chung Chung Chung Chung Chung Chung Chung Chung Chung Chung Chung Chung Chung Chung Chung Chung Chung Chung Chung Chung Chung Chung Chung Chung Chung Chung Chung Chung Chung Chung Chung Chung Chung Chung Chung Chung Chung Chung Chung Chung Chung Chung Chung Chung Chung Chung Chung Chung Chung Chung Chung Chung Chung Chung Chung Chung Chung Chung Chung Chung Chung Chung Chung Chung Chung Chung Chung Chung Chung Chung Chung Chung Chung Chung Chung Chung Chung Chung Chung Chung Chung Chung Chung Chung Chung Chung Chung Chung Chung Chung Chung Chung Chung Chung Chung Chung Chung Chung Chung Chung Chung Chung Chung Chung Chung Chung Chung Chung Chung Chung Chung Chung Chung Chung Chung Chung Chung Chung Chung Chung Chung Chung Chung Chung Chung Chung Chung Chung Chung Chung Chung Chung Chung Chung Chung Chu	End Sanders Filipe Toeaina Toeaina Filipe Filipe Filipe Sanders Sanders Sanders Sanders Sanders Melson Nelson Nelson Nelson Nelson Nelson Nelson Nelson Nelson Nelson Nelson Nelson Nelson Nelson Nelson Nelson Nelson Nelson Nelson Nelson Nelson Nelson Nelson Nelson Nelson Nelson Nelson	Linebacker Tuitele Tuitele Tuitele Tuitele Haberly Haberly Haberly Haberly Haberly Haberly Haberly Haberly Haberly Haberly Haberly Haberly Haberly Haberly Haberly Haberly Haberly Haberly Haberly Haberly Haberly Haberly Haberly Haberly Haberly Haberly Haberly Haberly Haberly Haberly Haberly Haberly Haberly Haberly Haberly Haberly Haberly Haberly Haberly Haberly Haberly Haberly Haberly Haberly Haberly Haberly Haberly Haberly Haberly Haberly Haberly Haberly Haberly Haberly Haberly Haberly Haberly Haberly Haberly Haberly Haberly Haberly Haberly Haberly Haberly Haberly Haberly Haberly Haberly Haberly Haberly Haberly Haberly Haberly Haberly Haberly Haberly Haberly Haberly Haberly Haberly Haberly Haberly Haberly Haberly Haberly Haberly Haberly Haberly Haberly Haberly Haberly Haberly Haberly Hinisee Phinisee Phinisee Phinisee Phinisee Phinisee Phinisee Phinisee Phinisee Phinisee Phinisee Phinisee Phinisee Phinisee Phinisee Phinisee Phinisee Phinisee Phinisee Phinisee Phinisee Phinisee Phinisee Phinisee Phinisee Phinisee Phinisee Phinisee Phinisee	Linebacker Haberly Haberly Haberly Phillips Phillips Phillips Phillips Phillips Phillips Phillips Phillips Phillips
Game @HOU MONT FRES USC @STAN @ASU UW @ARIZ CAL @WSU OU OU OU OU OU OU OU OU OU OU OU OU OU	Left End Long Sanders Sanders Long Long Long Long Long Long Long Long	Tackle Ngata Ngata Ngata Ngata Ngata Ngata Ngata Ngata Ngata Ngata Ngata Ngata Ngata Ngata Seconser Gipson Gipson Gipson Gipson Gipson Gipson Gipson Gipson Gipson Gipson Gipson Gipson Gipson Gipson Gipson Gipson Gipson Gipson Gipson Gipson Gipson Gipson Gipson Gipson Gipson Gipson Gipson Gipson Gipson Gipson Gipson Gipson	Tackle Toeaina Toeaina Linehan Toeaina Toeaina Toeaina Toeaina Toeaina Toeaina Toeaina Toeaina Toeaina Toeaina Chung Chung Chung Chung Chung Chung Chung Chung Chung Chung Chung Chung Chung Chung Chung Chung Chung Chung Chung Chung Chung Chung Chung Chung Chung Chung Chung Chung Chung Chung Chung Chung Chung Chung Chung Chung Chung Chung Chung Chung Chung Chung Chung Chung Chung Chung Chung Chung Chung Chung Chung Chung Chung Chung Chung Chung Chung Chung Chung Chung Chung Chung Chung Chung Chung Chung Chung Chung Chung Chung Chung Chung Chung Chung Chung Chung Chung Chung Chung Chung Chung Chung Chung Chung Chung Chung Chung Chung Chung Chung Chung Chung Chung Chung Chung Chung Chung Chung Chung Chung Chung Chung Chung Chung Chung Chung Chung Chung Chung Chung Chung Chung Chung Chung Chung Chung Chung Chung Chung Chung Chung Chung Chung Chung Chung Chung Chung Chung Chung Chung Chung Chung Chung Chung Chung Chung Chung Chung Chung Chung Chung Chung Chung Chung Chung Chung Chung Chung Chung Chung Chung Chung Chung Chung Chung Chung Chung Chung Chung Chung Chung Chung Chung Chung Chung Chung Chung Chung Chung Chung Chung Chung Chung Chung Chung Chung Chung Chung Chung Chung Chung Chung Chung Chung Chung Chung Chung Chung Chung Chung Chung Chung Chung Chung Chung Chung Chung Chung Chung Chung Chung Chung Chung Chung Chung Chung Chung Chung Chung Chung Chung Chung Chung Chung Chung Chung Chung Chung Chung Chung Chung Chung Chung Chung Chung Chung Chung Chung Chung Chung Chung Chung Chung Chung Chung Chung Chung Chung Chung Chung Chung Chung Chung Chung Chung Chung Chung Chung Chung Chung Chung Chung Chung Chung Chung Chung Chung Chung Chung Chung Chung Chung Chung Chung Chung Chung Chung Chung Chung Chung Chung Chung Chung Chung Chung Chung Chung Chung Chung Chung Chung Chung Chung Chung Chung Chung Chung Chung Chung Chung Chung Chung Chung Chung Chung Chung Chung Chung Chung Chung Chung Chung Chung Chung Chung Chung Chung Chung Chung Chung Chung Chung Chung Chung Chung Chung Chung Chung Chung Chung Chung Chung Chu	End Sanders Filipe Toeaina Toeaina Filipe Filipe Filipe Sanders Sanders Sanders Sanders Sanders Sanders Sanders Sanders Sanders Sanders Sanders Sanders Sanders Sanders Sanders Sanders Sanders Sanders Sanders Sanders Sanders Sanders Sanders Sanders Sanders Sanders Sanders Sanders Sanders Sanders Sanders Sanders Sanders Sanders Sanders Sanders Sanders Sanders Sanders Sanders Sanders Sanders Sanders Sanders Sanders Sanders Sanders Sanders Sanders Sanders Sanders Sanders Sanders Sanders Sanders Sanders Sanders Sanders Sanders Sanders Sanders Sanders Sanders Sanders Sanders Sanders Sanders Sanders Sanders Sanders Sanders Sanders Sanders Sanders Sanders Sanders Sanders Sanders Sanders Sanders Sanders Sanders Sanders Sanders Sanders Sanders Sanders Sanders Sanders Sanders Sanders Sanders Sanders Sanders Sanders Sanders Sanders Sanders Sanders Sanders Sanders Nelson Nelson Nelson Nelson Nelson Nelson Nelson Nelson Nelson Nelson Nelson Nelson Nelson Nelson Nelson Nelson Nelson Nelson Nelson Nelson Nelson Nelson Nelson Nelson Nelson Nelson Nelson Nelson Nelson Nelson Nelson	Linebacker Tuitele Tuitele Tuitele Tuitele Haberly Haberly Haberly Haberly Haberly Haberly Haberly Haberly Haberly Haberly Haberly Haberly Haberly Haberly Haberly Haberly Haberly Haberly Haberly Haberly Haberly Haberly Haberly Haberly Haberly Haberly Haberly Haberly Haberly Haberly Haberly Haberly Haberly Haberly Haberly Haberly Haberly Haberly Haberly Haberly Haberly Haberly Haberly Haberly Haberly Haberly Haberly Haberly Haberly Haberly Haberly Haberly Haberly Haberly Haberly Haberly Haberly Haberly Haberly Haberly Haberly Haberly Haberly Haberly Haberly Haberly Haberly Haberly Haberly Haberly Haberly Haberly Haberly Haberly Haberly Haberly Haberly Haberly Haberly Haberly Haberly Haberly Haberly Haberly Haberly Haberly Haberly Haberly Haberly Haberly Haberly Haberly Haberly Haberly Hinisee Phinisee Phinisee Phinisee Phinisee Phinisee Phinisee Phinisee Phinisee Phinisee Phinisee Phinisee Phinisee Phinisee Phinisee Phinisee Phinisee Phinisee Phinisee Phinisee Phinisee Phinisee Phinisee Phinisee Phinisee Phinisee Phinisee Phinisee Phinisee Phinisee Phinisee	Linebacker Haberly Haberly Haberly Phillips Phillips Phillips Phillips Phillips Phillips Phillips Phillips Phillips
Game @HOU MONT FRES USC @STAN @ASU UW @ARIZ CAL @WSU OU OU OU OU OU OU OU OU OU OU OU OU OU	Left End Long Sanders Sanders Long Long Long Long Long Long Long Long	Tackle Ngata Ngata Ngata Ngata Ngata Ngata Ngata Ngata Ngata Ngata Ngata Ngata Ngata Ngata Seconse Gipson Gipson Gipson Gipson Gipson Gipson Gipson Gipson Gipson Gipson Gipson Gipson Gipson Gipson Gipson Gipson Gipson Gipson Gipson Gipson Gipson Gipson Gipson Gipson Gipson Gipson Gipson Gipson Gipson Gipson Gipson Gipson Gipson Gipson Gipson Gipson Gipson Gipson Gipson Gipson Gipson Gipson Gipson Gipson Gipson Gipson Gipson Gipson Gipson Gipson Gipson Gipson Gipson Gipson Gipson Gipson Gipson Gipson Gipson Gipson Gipson Gipson Gipson Gipson Gipson Gipson Gipson Gipson Gipson Gipson Gipson Gipson Gipson Gipson Gipson Gipson Gipson Gipson Gipson Gipson Gipson Gipson Gipson Gipson Gipson Gipson Gipson Gipson Gipson Gipson Gipson Gipson Gipson Gipson Gipson Gipson Gipson Gipson Gipson Gipson Gipson Gipson Gipson Gipson Gipson Gipson Gipson Gipson Gipson Gipson Gipson Gipson Gipson Gipson Gipson Gipson Gipson Gipson Gipson Gipson Gipson Gipson Gipson Gipson Gipson Gipson Gipson Gipson Gipson Gipson Gipson Gipson Gipson Gipson Gipson Gipson Gipson Gipson Gipson Gipson Gipson Gipson Gipson Gipson Gipson Gipson Gipson Gipson Gipson Gipson Gipson Gipson Gipson Gipson Gipson Gipson Gipson Gipson Gipson Gipson Gipson Gipson Gipson Gipson Gipson Gipson Gipson Gipson Gipson Gipson Gipson Gipson Gipson Gipson Gipson Gipson Gipson Gipson Gipson Gipson Gipson Gipson Gipson Gipson Gipson Gipson Gipson Gipson Gipson Gipson Gipson Gipson Gipson Gipson Gipson	Tackle Toeaina Toeaina Linehan Toeaina Toeaina Toeaina Toeaina Toeaina Toeaina Toeaina Toeaina Toeaina Toeaina Rover Chung Chung Chung Chung Chung Chung Chung Chung Chung Chung Chung Chung Chung Chung Chung Chung Chung Chung Chung Chung Chung Chung Chung Chung Chung Chung Chung Chung Chung Chung Chung Chung Chung Chung Chung Chung Chung Chung Chung Chung Chung Chung Chung Chung Chung Chung Chung Chung Chung Chung Chung Chung Chung Chung Chung Chung Chung Chung Chung Chung Chung Chung Chung Chung Chung Chung Chung Chung Chung Chung Chung Chung Chung Chung Chung Chung Chung Chung Chung Chung Chung Chung Chung Chung Chung Chung Chung Chung Chung Chung Chung Chung Chung Chung Chung Chung Chung Chung Chung Chung Chung Chung Chung Chung Chung Chung Chung Chung Chung Chung Chung Chung Chung Chung Chung Chung Chung Chung Chung Chung Chung Chung Chung Chung Chung Chung Chung Chung Chung Chung Chung Chung Chung Chung Chung Chung Chung Chung Chung Chung Chung Chung Chung Chung Chung Chung Chung Chung Chung Chung Chung Chung Chung Chung Chung Chung Chung Chung Chung Chung Chung Chung Chung Chung Chung Chung Chung Chung Chung Chung Chung Chung Chung Chung Chung Chung Chung Chung Chung Chung Chung Chung Chung Chung Chung Chung Chung Chung Chung Chung Chung Chung Chung Chung Chung Chung Chung Chung Chung Chung Chung Chung Chung Chung Chung Chung Chung Chung Chung Chung Chung Chung Chung Chung Chung Chung Chung Chung Chung Chung Chung Chung Chung Chung Chung Chung Chung Chung Chung Chung Chung Chung Chung Chung Chung Chung Chung Chung Chung Chung Chung Chung Chung Chung Chung Chung Chung Chung Chung Chung Chung Chung Chung Chung Chung Chung Chung Chung Chung Chung Chung Chung Chung Chung Chung Chung Chung Chung Chung Chung Chung Chung Chung Chung Chung Chung Chung Chung Chung Chung Chung Chung Chung Chung Chung Chung Chung Chung Chung Chung Chung Chung Chung Chung Chung Chung Chung Chung Chung Chung Chung Chung Chung Chung Chung Chung Chung Chung Chung Chung Chung Chung Chung Chung Chung Chung Chung Chung Chung Chung Chung Chu	End Sanders Filipe Toeaina Toeaina Filipe Filipe Filipe Sanders Sanders Sanders Sanders Sanders Melson Nelson Nelson Nelson Nelson Nelson Nelson Nelson Nelson Nelson Nelson Nelson Nelson Nelson Nelson Nelson Nelson Nelson Nelson Nelson Nelson Nelson Nelson Nelson Nelson Nelson Nelson	Linebacker Tuitele Tuitele Tuitele Tuitele Haberly Haberly Haberly Haberly Haberly Haberly Haberly Haberly Haberly Haberly Haberly Haberly Haberly Haberly Haberly Haberly Haberly Haberly Haberly Haberly Haberly Haberly Haberly Haberly Haberly Haberly Haberly Haberly Haberly Haberly Haberly Haberly Haberly Haberly Haberly Haberly Haberly Haberly Haberly Haberly Haberly Haberly Haberly Haberly Haberly Haberly Haberly Haberly Haberly Haberly Haberly Haberly Haberly Haberly Haberly Haberly Haberly Haberly Haberly Haberly Haberly Haberly Haberly Haberly Haberly Haberly Haberly Haberly Haberly Haberly Haberly Haberly Haberly Haberly Haberly Haberly Haberly Haberly Haberly Haberly Haberly Haberly Haberly Haberly Haberly Haberly Haberly Haberly Haberly Haberly Haberly Haberly Haberly Haberly Hinisee Phinisee Phinisee Phinisee Phinisee Phinisee Phinisee Phinisee Phinisee Phinisee Phinisee Phinisee Phinisee Phinisee Phinisee Phinisee Phinisee Phinisee Phinisee Phinisee Phinisee Phinisee Phinisee Phinisee Phinisee Phinisee Phinisee Phinisee Phinisee	Linebacker Haberly Haberly Haberly Phillips Phillips Phillips Phillips Phillips Phillips Phillips Phillips Phillips

2005 REVIEW





GAME	#1	• SEPT. 1	
------	----	-----------	--

OREGON	
HOUSTON	

38

24

Houston, Texas (19,981) **Reliant Stadium** 88 degrees, sunny

HOUSTON- Concerns regarding a second consecutive season-opening upset faded in the second half as the Oregon defense allowed only three points in the final three quarters in a 38-24 win. Senior quarterback Kellen Clemens accounted for 420 yards of total offense to rally Oregon from a 14-6 first-quarter deficit

as it posted its 11th season-opening win in 13 years. In his first game as the starting placekicker, converted punter Paul Martinez tied a school record with five field goals, including a 51-yarder, to cut the margin to 21-17 at the half. The Houston offense clicked early with 21 first guarter points, including a pair of +60-yard scoring strikes, but the Oregon spread offense gained traction in the second half and eventually went on a 24-0 run en route to accumulating 554 total yards. By the second quarter, the Ducks' defenders also gained a foothold as they kept the Cougars out of the end zone for the rest of the night while allowing the home team only 197 yards in the final two quarters. Senior receiver Demetrius Williams eclipsed 100 receiving yards for the eighth time in his career and third straight in a season opener, while junior newcomer James Finley set a school record for most catches (10) in an Oregon debut. The Houston defense focused on stopping running back Terrence Whitehead who ended with only 31 yards on eight carries, although the ground game rallied with 146 second-half rushing yards to help put the game away. Linebacker Anthony Trucks paced Duck defenders with 11 tackles, while Aaron Gipson and Rodney Woods each added interceptions. Two days later, both Clemens and Martinez were honored as the Pac-10 Offensive and Special Teams Players of the Week.

Oregon	14	3	14	7	_	38
Houston	21	0	0	3	_	24


- ORE Paul Martinez 22 field goal, 9:42, 1st
- HOU ORE Anthony Evans 6 run, 8:05, 1st
- Martinez 39 field goal, 3:46, 1st
- HOU Donnie Avery 70 pass from Kevin Kolb (Ben Bell kick), 3:31, 1st ORE D. Williams 3 pass from K. Clemens (G. Strong pass from Clemens), 00:35, 1st
- HOU Anthony Alridge 62 pass from Kolb (Bell kick), 00:00, 1st
- Martinez 51 yd field goal, 11:41, 2nd ORE
- ORE Martinez 29 yd field goal, 12:55, 3rd
- Dennis Dixon 1 yd run, (Terrence Whitehead rush), 7:22, 3rd ORE _
- ORF
- Martinez 24 yd field goal, 2:07, 3rd
- ORE D. Rosario 14 yd pass from Clemens (Martinez kick), 13:16, 4th HOU T.J. Lawrence 43 yd field goal, 00:03, 4th

	ORE	HOU
First Downs	30	19
Rushes-Yards	36-206	26-100
Passes	30-49-1	24-43-2
Passing Yards	348	312
Total Offense	554	412
Punting	3-35.7	6-34.3
Fumbles-Lost	0-0	0-0
Penalties-Yards	12-105	12-106
Time of Possession	33:14	26:46

RUSHING: (ORE) Clemens 12-72, Stewart 5-47, Whitehead, 8-31, Jackson 3-26, Dixon 4-23, Williams 1-4, Colvin 3-3. (HOU) Battle 6-32, Marshall 2-31, Kolb 7-15, Evans 3-10, Alridge 1-8, Gilbert 4-8, Taylor 2-0, Briles 1-(minus 4).

PASSING: (ORE) Clemens 30-47-348-0, Dixon, 0-2--0-1. (HOU) Kolb 24-43-312-2.

RECEIVING: (ORE) Finley 10-95, Williams 9-133, Colvin 4-55, Rosario 2-28, Strong 2-19, Whitehead 2-11, Day 1-7. (HOU) Gilbert 5-30, Marshall 5-17, Avery 4-100, Alridge 3-103, Briles 3-19, McDaniel 2-12, McGilvray 1-16, Bassler, 1-15



GAME #2 • SEPT. 10

1	14
	47

Eugene, Ore. (58,169) Autzen Stadium 61 degrees, cloudy

MONTANA OREGON

EUGENE-Placekicker Paul Martinez tied Pac-10 and NCAA records with six field goals -- five in the first half -- to help provide head coach Mike Bellotti with his 82nd Oregon win and a place alongside Len Casanova as the Ducks' second-winning football coach in school history. The team's new-look passing game continued

to confound defenses as nine different receivers caught passes. However, only 87 of UO's 426 total yards came on the ground, and starting tailback Terrence Whitehead ended with only 36 yards on 18 carries. Freshman Jonathan Stewart opened the home season with an 83-yard touchdown return on the opening kickoff - Oregon's first since Kenny Washington pulled the feat vs. UCLA in 2003. Martinez hit field goals of 26 and 40 yards on the next two possessions to make it 12-0, before the Grizzlies briefly interrupted the Duck momentum in the second quarter. First, they stopped Whitehead on a 4th-and-1 at the Montana 4, then on the next Oregon drive recovered a fumble on a botched backfield pass by Clemens. On the next play, Montana guarterback Jason Washington hit receiver Jon Talmage for a 23-yard TD score. From then on it was all Oregon as it scored 35 straight points. Defensively, Oregon limited Montana to the fewest first downs by an opponent (7) in 16 years as well as 144 total yards. Linebacker Anthony Trucks paced the unit with nine tackles and one break-up, while Aaron Gipson and Rodney Woods added interceptions in the second and fourth quarters that led to a field goal and touchdown, respectively. Martinez's six field goals gave him 11 total after two games - two more than all of 2004 for Duck kickers -- as he was award conference Special Teams Player-of-the-Week honors for the second consecutive game.

Monta		0	7	0	7	—	14		
Orego	on	12	15	8	12	—	47		
 ORE – J. Stewart, 83 kickoff return (Paul Martinez kick), 14:47,1st ORE – Martinez, 26 field goal, 10:30, 1st ORE – Martinez 40 field goal, 5:55, 1st UM – Jon Talmage, 33 pass from J. Washington (D. Carpenter kick), 12:56, 2nd ORE – D. Williams 17 pass from K.n Clemens (Martinez kick blocked),11:09, 2nd ORE – Martinez 38 field goal, 9:29, 2nd ORE – Martinez 42 field goal, 4:53, 2nd ORE – C. Colvin, 4 pass from Clemens (Geoff Schwartz, pass), 1:21, 3rd ORE – Martinez 20 field goal, 10:33, 4th ORE – K. Weatherspoon, 39 pass from D. Dixon (M.Evensen, kick), 9:12, 4th UM – R. Schulte, 5 pass from C. Bergquist (Carpenter kick), 3:42, 4th 									
			UM		0	RE			
First Downs			7		0.0	21			
Rushes-	rards		30-31			-87			
Passes	Vanda		16-31-2		27-4				
Passing	taras		113	5		339			


Rushes futus	00 01	00 01
Passes	16-31-2	27-48-0
Passing Yards	113	339
Total Offense	144	426
Punting	8-32.4	2-39.5
Fumbles-Lost	1-1	3-2
Penalties-Yards	9-80	6-49
Time of Possession	30:38	29:22

RUSHING: (UM) Schulte 1-15, Hilliard 13-15, Bergquist 1-9, Waller 7-7, Green 1-2, Troxel 1- (minus 2), Washington 5-(minus 6), TEAM 1-(minus 9). (ORE) Whitehead 18-36, Dixon 5-16, Weatherspoon 1-13, Jackson 5-12, Clemens 5-7, Stewart 2-6, Brown 1-1, Leaf 1- (minus 4).

PASSING: (UM) Washington 10-23-85-2, Bergquist 6-7-28-0, Hilliard 0-1-0-0. (ORE): Clemens 24-40-275-0, Leaf 2-5-25-0, Dixon 1-1-39-0, Dragich 0-1-0-0.

RECEIVING: (UM) Talmage 3-50, Bagley 3-26, Waller 3-4, Hilliard 2-8, Schulte 2-8, Allen 1-9, Troxel 1-5, Ferriter 1-3. (ORE): Williams 5-93, Weatherspoon 3-49, Finley 3-37, Rosario 3-27, Day 3-26, Whitehead 2-25, Jackson 2-12, Kent, 1-41, Larson 1-13, Kause 1-12, Stewart 1-5, Colvin 1-4, Williams 1-(minus 5).





GAME #3 • SEPT. 17

FRESNO STATE	34
OREGON	37

Eugene, Ore. (58,201) Autzen Stadium 69 degrees, cloudy

EUGENE—The Ducks finished their nonconference slate unbeaten with a 37-34 victory at home to snap No. 23 Fresno State's seven-game winning streak. The win also ended the Bulldogs' run of three straight wins over Pac-10 foes. Senior tailback Terrence Whitehead enjoyed a

memorable day and scored the deciding touchdown with 4:16 left when he turned a routine backfield catch into a 42-yard touchdown run that provided Oregon with a 37-27 lead. However, Fresno State rallied under senior quarterback Paul Pinegar who narrowed the deficit to 37-34 with 1:50 left on a 14-yard touchdown pass to Matt Rivera. In the first guarter, the Bulldogs jumped out to a 17-0 lead, thanks to 200 yards total offense on their opening three drives, but the Ducks turned to their no-huddle offense and answered with three straight touchdowns to grab a 20-17 lead at the half. Whitehead ended with 156 total yards, including 96 yards on 20 carries and five catches for 60 yards, and two key scores. The senior running back keyed the team in the third quarter with 50 rushing yards when Fresno State added extra defensive backs to try and slow guarterback Kellen Clemens, who still passed for 332 yards and four touchdowns. UO senior cornerback Aaron Gipson pulled in the game's lone interception in the second quarter and returned it to the Oregon 41-yard line to set up the Ducks' third touchdown of the game. Free safety J.D. Nelson and linebacker A.J. Tuitele paced the UO defense in tackles (11), and Tuitele also had a tackle for loss to later claim Pac-10 Defensive Player-of-the-Week accolades. The win was Oregon's fourth straight over Fresno State, which often was its own worst enemy with 16 penalties for 155 yards.

-						
Oregon	0	20	10	7	_	37
Fresno State	10	7	10	7	_	34

- FS FS - Clint Stitser, 27 field goal, 12:09, 1st Wendell Mathis, 3 run, 4:25, 1st
- FS
- Mathis 20 pass from Paul Pinegar, (Stitser kick), 12:33, 2nd D. Williams, 23 pass from K. Clemens, (P. Martinez, kick failed), 10:38, 2nd _
- ORE
- ORE _ C. Colvin 46 pass from Clemens (Martinez kick), 6:42, 2nd
- ORE Williams, 12 pass from Clemens (Martinez kick), 3:45, 2nd
- Stitser 27 field goal, 11:35, 3rd FS
- ORE _ Terrence Whitehead, 20 run (Martinez kick), 8:18, 3rd
- _ ORE Martinez 45 field goal, 4:11, 3rd
- FS Paul Williams, 36 pass from Pinegar (Stitser kick), 00:17, 3rd
- Whitehead 42 pass from Clemens (Martinez kick), 4:16, 4th ORE
- FS Matt Rivera, 14 pass from Pinegar (Stitser kick), 1:50, 4th _

	FS	ORE
First Downs	25	31
Rushes-Yards	28-112	37-160
Passes	33-43-1	28-39-0
Passing Yards	418	332
Total Offense	530	492
Punting	5-31.2	5-29.6
Fumbles-Lost	0-0	0-0
Penalties-Yards	16-155	6-60
Time of Possession	32:16	27:44

RUSHING: (FS) Mathis 18-70, Pinegar 7-40, Sumlin 2-1. (ORE) Whitehead 20-96, Clemens 13-58, Jackson 2-7, D. Williams 1-1, TEAM 1-(minus-2).

PASSING: (FS) Pinegar 33-43-418-1 (ORE) Clemens 28-38-332-0, Strong 0-1-0-0

RECEIVING: (FS) Rivera 6-44, Williams 5-122, Mathis 5-35, Jamison 4-67, Jennings 4-16, Fernandez 3-38, McDonald 2-38, Fairman 1-24, Smith 1-16, Pascoe 1-12, Vercher 1-6. (ORE) Williams, D. 8-95, Colvin 3-55, Day 3-33, Finley 3-24, Weatherspoon 2-28, Rosario 2-14, Strong 1-17, Keeling 1-6.



GAME #4 • SEPT. 24

	45
Ν	13

Eugene, Ore. (59,121) Autzen Stadium 70 degrees, clear

USC

OREGO

EUGENE-Returning national champion USC spotted the Ducks a 13-0 first-quarter lead before reeling off 45 unanswered points and scoring on seven straight possessions in front of an ABC TV audience. Senior guarterback Matt Leinart led the No.1-ranked Trojans with

three touchdowns as USC notched its 25th straight victory - a school and Pac-10 record - but only the second over Oregon in its last six meetings. Leinart entered the game completing 75 percent of his passes, but didn't even connect on half of his attempts (12 of 25) in the first half. The 24th-ranked Ducks held onto a 13-10 advantage at intermission -- much to the delight of a then-record home crowd of 59,121 -- before the returning Heisman Trophy winning quarterback capped each of his team's trio of third-quarter drives in the end zone. Dwayne Jarrett caught scoring passes of 11 and 6 yards in the decisive period, with the USC offense consuming over 10 minutes of the third quarter, while running backs Reggie Bush and LenDale White each rushed for over 100 yards in their first of four such occasions during the '05 season. After the game, both teams ruminated over self-inflicted mistakes. The Ducks had touchdowns nullified due to penalties in the first and fourth quarters in addition to missing a 37-yard field goal to conclude their third drive of the game, while the Trojans were whistled for nine first-half penalties for 78 yards and turned the football over twice in the first 30 minutes.

US	SC		0	10	21	14	_	45	
Or	ego	on	10	3	0	0	—	13	
ORE	_	Paul Mart	inez, 37	field g	oal, 12:0'	7, 1st			
							Martine	ez kick)	, 8:24, 1st
ORE	—	Martinez 4	48 fielḋ g	goal, 9:	00, 2nd				
USC	_	R. Bush,	19 pass	from N	I. Leinart,	(M. D	anelo,	kick), 5	:08, 2nd

- Danelo 36 field goal 00:07, 2nd USC
- USC
- Dwayne Jarrett, 11 pass from Leinart (Danelo kick), 13:14, 3rd _
- USC LenDale White, 1 run (Danelo kick), 7:03, 3rd
- USC Jarrett 6 pass from Leinart (Danelo kick), 00:10, 3rd
- USC Bush 11 run (Danelo kick), 8:12, 4th
- White 2 run (Danelo kick), 4:01, 4th USC

	USC	ORE
First Downs	31	16
Rushes-Yards	42-278	29-65
Passes	23-39-1	21-37-1
Passing Yards	315	197
Total Offense	593	262
Punting	2-41.5	6-40.5
Fumbles-Lost	2-1	1-0
Penalties-Yards	11-86	7-68
Possession Time	32:40	27:20

RUSHING: (USC) Bush 20-122, White 15-111, Reed 4-32, Leinart 3-13. (ORE) Dixon 5-21, Jackson 2-18, Mittasch 2-17, Whitehead 7-14, Clemens 9-5, Finley 2-(minus 2), Team 1-(minus 2), Colvin 1-(minus 6).

PASSING: (USC) Leinart 23-39-315-1. (ORE) Clemens 15-30-168-0, Dixon 6-7-29-1.

RECEIVING: (USC) Jarrett 8-94, Smith 6-93, Bush 3-43, Byrd 3-32, Kirtman 1-21, McFoy 1-16, Hancock 1-16. (ORE) D. Williams 5-83, Finley 4-45, Whitehead 4-18, Strong 2-24, Jackson 2-(minus 1), Rosario 1-11, Day 1-10, Colvin 1-6, Weatherspoon 1-1.



CAME #5 . OCT 1 STANFORD FOOTBALL

	S	2
1	55	- 1
~	1-	PPA
1	A	
S	1 Parts	
Legends' Day	a series	N.
S		

GAIVIL	πJ	- 1	•••	•	

OREGON	44
STANFORD	20

Stanford, Calif. (27,690) Stanford Stadium 71 degrees, partly cloudy

STANFORD, Calif.—Oregon head coach Mike Bellotti enjoyed his 50th Pac-10 win behind the aerial exploits of Kellen Clemens who racked up his second-best single-game statistical outing and three touchdowns in less than three quarters of work. However, the senior quarterback's

string of 162 straight passes without an interception (second-longest in school history) was snapped in the first quarter by a Michael Okwo pick. The Ducks' ground game survived without an injured Terrence Whitehead, who had posted 100-yard rushing days vs. the Cardinal in his three prior outings. But Oregon received a hat trick of scores from back-up freshman running back Jonathan Stewart, who enjoyed a pair of 1-yard scoring runs and an 11-yard catch. Receiver Demetrius Williams became Oregon's all-time leader in 100-yard receiving games (9), thanks to his 168 yards on six catches. Stanford limped into the game after 20-17 loss to UC Davis two weeks before, but stepped up early and held the Duck offense on a 4th-and-1 on their first drive of the game at the Cardinal 20, then forced Clemens' lone interception on the next series. However, Oregon scored three straight touchdowns in the second quarter to take a 21-10 lead. In the second half, Stanford was held to 15 yards of total offense and advanced into UO territory only once in eight drives that ended with three turnovers and five punts. Late in the fourth quarter, Duck cornerback Justin Phinisee returned an interception 86 yards to the Stanford 10-yard line - Oregon's seventh-longest return ever. The defense also celebrated a blocked field goal by Haloti Ngata in the second quarter and benefitted from five quarterback sacks, including a pair by Devan Long.

Oregon	7	14	17	6	_	44	
Stanford	10	3	0	7	_	20	


ORE - STAN - ORE - ORE - STAN - ORE - ORE - ORE - ORE - ORE -		m K. Clemens (P. M from Trent Edwards m K. Clemens, (Ma om Clemens (Marti):06, 3rd ez kick), 8:25, 3rd z kick), 4:48, 3rd 3:29, 3rd un (Martinez kick),	nez kick), 4:41, 2nd 8:45, 4th
First Dov Rushes-)	vns	32 27-6	17 64

Rushes-Yards	35-132	27-64
Passes	30-31-1	16-29-2
Passing Yards	453	156
Total Offense	595	220
Passes	30-39-1	16-29-2
Punting	1-(minus 22)	6-37.3
Fumbles-Lost	1-1	1-1
Penalties-Yards	16-170	8-64
Time of Possession	31:01	28:59

RUSHING: (ORE) J. Johnson 11-63, Jackson 11-29, D. Williams 2-21, Stewart 5-9, Paysinger 1-8, Dixon 1-5, Leaf 1-0, Clemens 3-(minus 3). (STAN) Evans 12-62, Kimble 7-23, Frank 1-2, Ostrander 1-(minus 9), Edwards 6-(minus 14).

PASSING: (ORE) Clemens 22-29-393-1, Dixon 7-8-53-0, Leaf 1-2-7-0. (STAN) Edwards 16-28-156-2, Ostrander 0-1-0-0.

RECEIVING: (ORE) D. Williams 6-168, Finley 4-63, J. Williams 3-57, Day 3-21, Stewart 3-20, Colvin 2-48, Rosario 2-34, Jackson 2-23, Paysinger 2-14, Strong 2-8, Weatherspoon 1-7. (STAN) Bradford 7-110, Traverson 2-13, Frank 2-11, Evans 2-7, Kimble 2-5, Crochet 1-10.



GAME #6 • OCT. 8

OREGON	31
ARIZONA STATE	17

Tempe, Ariz. (62,789) Sun Devil Stadium 88 degrees, clear

TEMPE, Ariz.-No. 25 Oregon spotted 17th-ranked Arizona State a 10-0 firstquarter lead before rallying for 24 straight points of its own to snap a three-game losing streak to the Sun Devils. ASU enjoyed the early momentum, scoring first and then intercepting Duck quarterback Kellen Clemens on the next drive as Jamar

Williams' return to the Oregon eight-yard line led to an eventual field goal. However, back-up kicker Matt Evensen, subbing for an injured Paul Martinez, helped the Ducks claw their way back into the game with his first three career field goals, including a 51-yard conversion as the second quarter ended. Evensen also connected on a 42-yarder in the third quarter that helped net Pac-10 Special Teams Player-of-the-Week honors. Running back Terrence Whitehead become the second player in school history to rush and receive for 100 yards in the same game (the first since Bobby Moore in 1970) as he scored a pair of touchdowns for the second of three times in 2005. Overall, the Duck rushing attack outgained the Sun Devils by a 234-53 margin to secure the team's first win at Tempe since 2000, and first road win over a top-25 team since a 21-20 win at UCLA in 2001. The UO defense came up with four sacks and a pair of interceptions, and allowed only one score the final three quarters against a team that had averaged 44 points vs. Oregon in their three prior meetings. Linebacker Anthony Trucks earned Pac-10 Defensive Player of the Week honors for his 11 tackles, four tackles for loss, two forced fumbles and three sacks. Special teamer Nick Reed added a blocked punt in the third quarter that was recovered on the ASU 1-yard line and led to a Whitehead short TD plunge. The Sun Devils immediately responded with a six-play, 69-yard drive in 1:25 to cut their deficit to 24-17 with 6:08 left in the third quarter. The teams later traded interceptions by ASU's Zach Cantanese and Justin Phinisee, with the latter returning it 51 yards to the Sun Devils' 33. Even though the ensuing Duck drive halted at the Sun Devil 1-yard line, Oregon capitalized on the following series on a 34-yard pass from Clemens to Demetrius Williams for its final score.

Oregon	0	13	11	7	_	31	
Arizona State	10	0	7	0	_	17	

ASU — D. Hagan, 20 pass from S. Keller, (J. Ainsworth, kick), 07:41, 1st ASU — Ainsworth 34 field goal, 05:29, 1st

ORE - Matt Evensen, 42 field goal, 11:52, 2nd

ORE - T. Whitehead, 6 pass from K. Clemens, (Evensen kick), 9:32, 2nd

ORE - Evensen 51 field goal, 00:00, 2nd

ORE — Evensen 42 field goal, 11:48, 3rd

ASU — Whitehead 1 run (James Finley, pass from Clemens), 7:33, 3rd ASU — Zach Miller, 1 pass from Keller (Ainsworth kick), 6:08, 3rd

- ORE D. Williams, 34 pass from Clemens (Evensen kick), 11:27, 4th

	ORE	ASU
First Downs	23	21
Rushes-Yards	47-234	25-53
Passes	20-40-2	31-56-2
Passing Yards	278	277
Total Offense	512	330
Punting	3-37.7	8-41.2
Fumbles-Lost	5-1	3-0
Penalties-Yards	6-71	7-56
Time of Possession	30:51	29:09

RUSHING: (ORE) Whitehead 21-122, Clemens 9-47, Stewart 9-29, D. Williams 1-22, Johnson 3-12, Colvin 1-3, Dixon 1-2, TEAM 2-(minus 3). (ASU) Herring 10-25, Burgess 7-25, Richardson 2-10, Keller 6-(minus 13), Berg 0-6.

PASSING: (ORE) Clemens 20-39-278-2, Whitehead 0-1-0-0. (ASU) Keller 31-56-277-2.

RECEIVING: (ORE) Whitehead 9-100, D. Williams 3-108, Weatherspoon 2-23, Finley 2-19, Paysinger 2-16, Rosario 1-8, Keeling 1-4. (ASU) Burgess 11-52, Z. Miller 7-71, Hagan 4-46, Lewis 3-58, Richardson 3-24, Mutz 1-11, M. Miller 1-8, Burghgraef 1-7.

86 • 2006 Football Guide





GAME #	7 • C	CT.	15
--------	-------	-----	----

WASHINGTON	21
OREGON	45

Eugene, Ore. (58,269) Autzen Stadium 59 degrees, cloudy

EUGENE-In only three quarters of duty, quarterback Kellen Clemens threw for four touchdowns as No. 20 Oregon beat Washington, 45-21, for its second straight win over its Northwest rival. Clemens completed an Autzen Stadium record 36 passes -- breaking the former mark (33) shared by Fresno State's Paul Pinegar and

BYU's Ty Detmer. Clemens connected with 12 different receivers and his 425 passing yards stood as the 10th highest total in UO history and only 12 yards shy of his all-time best that came at Washington State in 2004. The Ducks fumbled on their first two plays of the game, while the Huskies jumped out to an early lead on Stanback's 26-yard scoring pass to receiver Anthony Russo. However, the remaining 57 minutes of play showed the Ducks continuing to gain confidence as it staked 38 straight points on the board with a third consecutive effort of over 500 yards of total offense. The third score in that string, an 11-yard pass to Terrence Whitehead, gave Clemens his 60th career touchdown pass and moved him into third all time on Oregon's career list ahead of Joey Harrington. On defense, Oregon limited Washington to 79 yards total offense in the first half, with Washington native Devan Long and linebacker Anthony Trucks coming away with 2 1/2 and 1 1/2 sacks, respectively. Freshman rover Patrick Chung added his first career interception and became the sixth different player to record a pick in the first seven games of the season. At halftime, Oregon's 40th straight sellout crowd celebrated the induction of the 1995 Rose Bowl team into the school Athletic Hall of Fame in front of a humbled Washington program that suffered its 11th consecutive loss against a Pac-10 Conference opponent.

Washington	7	0	0	14	_	21
Oregon	14	7	17	7	—	45

UW –	A. Russo, 26 pass from Isaiah Stanback, (E. Knud	son, kick), 12:08, 1st
ORE -	D. Williams, 1 pass from K. Clemens (M. Evens	sen, kick), 9:24, 1st
ORE -	Jaison Williams, 8 pass from Clemens (Evens	en kick), 00:23, 1st
ORE -	D. Williams 30 pass from Clemens (Evensen k	kick), 8:27, 2nd

ORE - T. Whitehead 11 pass from Clemens (Evensen kick), 11:59, 3rd

- ORE Evensen 30 field goal, 8:45, 3rd
- ORE Jonathan Stewart, 17 run (Evenson kick), 5:00, 3rd

Robert Lewis, 5 pass from Stanback (Knudson kick), 10:08, 4th UW _


- UW Ty Ericks, 1 run (Knudson kick), 4:50, 4th
- ORE - Brian Paysinger, 5 run (Evensen kick), 1:16, 4th

	UW	ORE
First Downs	15	30
Rushes-Yards	35-121	31-146
Passes	15-28-1	37-50-0
Passing Yards	117	424
Total Offense	238	570
Punting	7-44.9	2-40.0
Fumbles-Lost	0-0	2-2
Penalties-Yards	7-60	10-82
Time of Possession	29:37	30:23

RUSHING: (UW) Rankin 20-72, Stanback 11-44, James 3-4, Eriks 1-1. (ORE) Whitehead 11-44, Johnson 3-38, Stewart 6-26, Clemens 8-22, Jackson 2-11, Paysinger 1-5.

PASSING: (UW) Stanback 13-26-111-1, Durocher 2-2-6-0. (ORE) Clemens 36-48-425-0, Dixon 1-2-(minus 1)-0.

RECEIVING: (UW) Shackelford 6-39, Russo 3-50, Lewis 2-15, Chambers 1-7, Rankin 1-5, Sims 1-1, Eriks 1-0. (ORE) Finley 7-67, Whitehead 7-59, D. Williams 5-92, J. Williams 5-55, Colvin, 4-63, Day 2-27, Paysinger 1-22, Stewart 1-12, Rosario 1-10, Strong 1-8, Kent 1-5, Johnson 1-5, Jackson 1-(minus 1).



GAME #8 • OCT. 22

28

21

Tucson, Ariz. (48, 052) Arizona Stadium 85 degrees, clear

OREGON

ARIZONA

TUCSON, Ariz - Linebacker Brent Haberly scooped up a loose football and rumbled 34 yards the help 15th-ranked Oregon to its seventh consecutive win over the Wildcats. The Ducks survived a scare in the desert but lost its top two guarterbacks on consecutive possessions. Starting signal-caller Kellen Clemens suffered a broken ankle in the third quarter and was lost for the season after

entering the game ranked fourth in the country in total offense (346.7 avg.). In his absence, the Oregon defense came to the rescue as Haberly recovered a Mike Bell fumble in the fourth quarter and returned it for a touchdown with 12:14 remaining in the game. Clemens had staked the Ducks to a 21-0 first-quarter lead thanks to a trio of big plays, including a 57-yard strike from Clemens to Demetrius Williams. UO almost scored twice more in the first quarter, but Matt Evensen missed a 40yard field goal attempt, and Clemens was intercepted on the Arizona one-yard line by free safety Darrell Brooks. The Wildcats found new life in the second quarter when freshman quarterback Willie Tuitama replaced starter Richard Kovalcheck and directed Arizona to two touchdowns before the half, including a 50-yard scamper by running back Mike Bell with 4:52 before the intermission. Momentum continued to shift the home team's way in the third quarter as the Ducks first missed another 41-yard field goal before UA drew even, 21-21, on its next drive. Following injuries to Clemens and back-up Dennis Dixon, Oregon turned to Brady Leaf at quarterback. Despite his modest passing numbers, the sophomore signal-caller the manage to eat up almost eight minutes of the remaining 12:14 following the Ducks' last score. After Haberly's fumble return the next drive, the Oregon offense was still unable to put the game away, as Leaf was intercepted with 9:48 remaining by Antoine Cason who returned the ball 27 yards to the Duck 33. However, an offensive interference call on the next play by B.J. Dennard on UO's Jackie Bates forced them back to the Oregon 47-yard line, and the Ducks recovered on downs four plays later. Arizona's next drive was quashed by a Anthony Trucks-forced fumble after a 20-yard scamper by running back Mike Bell with 4:43 remaining at the Oregon 40-yard line. Leaf helped keep the Ducks' final 4-minute, 43-second drive alive with key third-down completions to Demetrius Williams (10 yards) and Terrence Whitehead (17 yards).

		-						
Ore	egon	21	0	0	7	_	28	
Ariz	zona	0	14	7	0	—	21	
ORE · ORE ·	 C. Colvin, Justin Pr Jonathar T. Bell, 1 	ninisee, 6 NStewart,	9 punt 4 run	: return (E (Evensen	vense i kick	n kick)), 2nd, (, 2:46, 1 00:54	st

ARIZ — Mike Bell, 50 run (Folk kick), 4:52, 2nd

ARIZ — Mike Thomas, 17 pass from Tuitama (Folk kick), 8:11, 3rd ORE — Brent Haberly, 34 fumble recovery (Evensen kick), 12:14, 4th

	ORE	ARIZ
First Downs	10	19
Rushes-Yards	32-67	37-212
Passes	15-28-2	22-41-2
Passing Yards	240	199
Total Offense	307	411
Punting	4-37.5	7-31.3
Fumbles-Lost	2-1	3-2
Penalties-Yards	9-68	9-61
Time of Possession	26:42	33:18

RUSHING: (ORE) Whitehead 14-45, Clemens 10-20, Williams, 2-6, Stewart 2-1, Dixon 1-(minus 1); TEAM 3-(minus 4). (ARIZ) M. Bell 20-158, Baugher 1-39, Harris 9-33, Tuitama 7-(minus 18).

PASSING: (ORE) Clemens 10-18-1-187, Leaf 5-10-1-53. (ARIZ) Tuitama 18-34-1-182, Kovalcheck, R. 4-7-1-17.

RECEIVING: (ORE) Williams 5-123, Strong 4-23, Whitehead 3-25, Colvin 2-62, Kause 1-7. (ARIZ) Thomas 8-66, Johnson 3-37, T. Bell 2-28, Dennard 2-20, Harris 2-13, Bell 2-2, Kilpatrick 1-16, Steptoe 1-11, Lopez 1-6.





G/	٩N	ΛE	#9	•	Ν	Ο	V.	5
----	----	----	----	---	---	---	----	---

CALIFORNIA	
DREGON	

20

27

Eugene, Ore. (58,309) Autzen Stadium 40 degrees, rainy

EUGENE-In the Ducks' first overtime game since 2000, quarterback Brady Leaf came off the bench to find wide receiver James Finley in the middle of the end zone in the extra stanza as No. 15 Oregon handed No. 23 California its seventh straight setback in Eugene. Playing their first full game since losing quarterback

Kellen Clemens for the season, Dennis Dixon played the entire first half in his starting debut before rotating with Leaf in the second half. Dixon capped his second drive of the day with a 23-yard scoring pass to Demetrius Williams and led the offense to a pair of field goals to provide Oregon with a 13-10 advantage early in the second half. One play following a California fumble led to a 18-yard Terrence Whitehead scoring run to give the Ducks a 20-10 cushion with 10:48 remaining in the third quarter. But a 45-yard field goal and a 52-yard Marshawn Lynch run found the score tied for the third time on the day, 20-20, with 49 seconds remaining in the third quarter. The Bears had a chance to win in regulation, but kicker Tom Schneider missed a rushed, 53-yard field goal attempt at the end of regulation. California had started the drive on their own 13-yard line with 2:00 remaining and quickly marched to the Oregon 33, but the Duck defense forced them backwards 11 yards on the next two plays. That same defense came up big again in the overtime when it limited Cal to two yards in its four plays from the 25-yard line. The Golden Bears' passing attack was held to 88 yards - 128 yards below their average (215.6) as backup quarterback Joe Ayoob was also intercepted three times. The Oregon defense added nine tackles for loss, two sacks and one fumble recovery, with junior tackle Haloti Ngata tabbed as the Pac-10 Defensive Player of the Week for his 11 tackles and two more pass break-ups.

California	7	3	10	0	0	- 20	
Oregon	7	3	10	0	7	— 27	

- ORE D. Williams, 23 pass from D. Dixon, (P. Martinez, kick), 5:54, 1st
- CAL Marshawn Lynch, 1 run (Tom Schneider, kick), 1:54, 1st
- ORE Martinez 29 field goal, 13:12, 2nd CAL Schneider 21 field goal, 4:03, 2nd ORE Martinez 49 field goal, 11:42, 3rd

- ORE Terrence Whitehead, 18 run (Martinez kick), 10:48, 3rd
- CAL Schneider 45 field goal, 3:31, 3rd
- Lynch 52 run (Schneider kick), 00:49, 3rd CAL
- ORE James Finley, 4 catch from Leaf (Martinez kick), 15:00, OT

	CAL	ORE
First Downs	14	19
Rushes-Yards	39-213	37-143
Passes	10-26-3	24-39-1
Passing Yards	88	232
Total Offense	301	375
Punting	4-42.0	8-32.6
Fumbles-Lost	3-1	0-0
Penalties-Yards	5-40	6-40
Time of Possession	30:07	29:53

RUSHING: (CAL) Lynch 25-189, Forsett 6-32, Ayoob 8-(minus 8). (ORE) Whitehead 20-119, Stewart 5-16. Dixon 8-8, Weatherspoon 1-6, Finley 1-0, Williams 1-(minus-1), Leaf 1-(minus 5).

PASSING: (CAL) Ayoob 10-26-88-3. (ORE) Dixon 15-26-139-1, Leaf 9-13-93-0.

RECEIVING: (CAL) Lynch 3-13, Jordan 2-25, Mandrino 2-22, Stevens 1-15, Hawkins 1-8, Forsett 1-5. (ORE) Whitehead 8-72, Finley 6-47, D. Williams 3-46, Day 3-22, Colvin 2-28, J. Williams 1-11, Strong 1-6.



GAME #10 • NOV. 12

OREGON 34 WASHINGTON STATE 31

Pullman, Wash. (27,905) Martin Stadium 36 degrees, cloudy

PULLMAN, Wash.-Junior placekicker Paul Martinez made a 19-yard field goal with one second left to give No. 11 Oregon the victory over Washington State. The Ducks scored three straight touchdowns in the third quarter to overcome an 11-point deficit before the Cougars regrouped to tie the game late in the fourth quarter. WSU,

which accounted for two fourth-quarter scores in a five-minute span before Martinez's late heroics, suffered their fifth defeat in six Pac-10 games where they had led or had been tied in the third or fourth quarter. Quarterbacks Dennis Dixon and Brady Leaf combined for 296 yards passing and two TDs as Oregon rolled up 444 yards of offense. This game it was Dixon's turn to lead the Ducks on their winning drive as he started the series on his own 25-yard line with 5:15 remaining. He completed all four pass attempts and added 16 yards on the ground during the 20-play drive that ate up most of the remaining time on the clock. For WSU, tailback Jerome Harrison netted a Pac-10 record 13th straight 100-yard rushing game. The second of Harrison's two touchdowns came on a pass from Eugene product Alex Brink. Coincidentally, another Eugenean accounted for the Ducks' last touchdown as three-sport star Jordan Kent hauled in a 68-yard touchdown bomb in the third quarter for UO's longest catch of the regular season, and his first career score. WSU receiver Jason Hill was the recipient of a 40-yard Hail Mary as the first half ended, with Washington State grabbing a 14-10 advantage at the intermission. Entering the game ranked second nationally in receiving yards per game (120.88), he broke his school record for TD catches in a season (13) on that play. The narrow victory marked the second year in a row that Oregon had squeaked out a three-point win in Pullman.

Oregon	З	7	21	3	_	34
Washington State	0	14	7	10	—	31

ORE - Paul Martinez, 45 field goal, 7:36, 1st

- WSU -Jerome Harrison, 28 run (Loren Langley, kick), 11:35, 2nd
- ORE Jonathan Stewart, 2 run (Martinez kick), 00:24, 2nd
- WSU -Jason Hill, 40 pass from Brink (Langley kick), 00:00, 2nd
- WSU Harrison, 34 pass from Alex Brink, (Langley kick), 12:51, 3rd
- ORE James Finley, 8 pass from Brady Leaf, (Leaf pass failed), 9:56, 3rd
- C. Colvin, 23 run (Terrence Whitehead, pass from Leaf), 8:52, 3rd ORF
- ORF Jordan Kent, 68 pass from Dennis Dixon, (Martinez kick), 4:19, 3rd
- WSU -Troy Bienemann, 3 pass from Brink (Langley kick), 5:15, 4th
- WSU Langley 45 field goal, 5:15, 4th ORE Martinez 19 field goal, 00:01, 4th


	ORE	WSU
First Downs	23	25
Rushes-Yards	37-148	37-172
Passes	28-39-1	22-33-2
Passing Yards	296	283
Total Offense	444	455
Punting	4-42.2	4-39.8
Fumbles-Lost	3-2	3-1
Penalties-Yards	8-80	8-95
Time of Possession	31:45	28:15

RUSHING: (ORE) Whitehead 13-48, Dixon 6-43, Colvin 1-23, Stewart 10-20, Johnson 4-19, Leaf 3-(minus 5) (WSU) Harrison 28-143, Brink 8-31, Woolridge 1-(minus 2).

PASSING: (ORE) Dixon 16-22-197-0, Leaf 12-17-99-1. (WSU) Brink 22-33-283-2

RECEIVING: (ORE) Finley 6-67, Day 5-44, Whitehead 4-17, J. Williams 3-52, Colvin 3-11, J. Johnson 2-6, Kent 1-68, Rosario 1-13, Weatherspoon 1-10, D. Williams 1-9, Stewart 1-(minus 1). (WSU) Harvey 5-86, Hill 5-81, Harrison 4-38, Bienemann 3-19, Boyd 2-19, Jordan 2-17, Prator 1-23.





GAME #11 • NOV. 19

OREGON STATE	14
OREGON	56

Eugene, Ore. (56,525) Autzen Stadium 40 degrees, heavy fog

EUGENE-A thick fog settled in the Willamette Valley for nearly a week but did little to slow an inspired No. 10 Oregon unit that posted the most points ever by either team in the 109th edition of the Civil War. Freshman Jonathan Stewart scored two touchdowns, including a 97-yard kickoff return to open the third quarter, as the

Ducks posted their 10th regular-season win for only the second time in school history. Momentum never waned from the Oregon sideline after senior Aaron Gipson stepped in front of a Ryan Gunderson pass and returned it 60 yards for a touchdown less than three minutes into the contest. The Ducks managed to accumulate 14 points in each quarter, building a 35-7 advantage following Stewart's second kickoff return for a score this season, before finishing the game with three more touchdowns. That return came on the heels of a one-yard touchdown run near the close of the first half for the year's third-leading score. The UO passing attack was also on par as its 18 pass completions punctuated a season mark of 278 completions that broke the former school record from 1995 (260). Senior receiver Demetrius Williams caught his 10th touchdown catch of the year to tie a school record, and became the seventh 1,000-yard receiver in school history and fifth in 11 years. Even though the OSU offense possessed the ball for 36:25, the Duck defense forced Gunderson into four interceptions, caused another fumble and added six tackles for loss. The win extended Ducks' advantage in the all-time series to 55-44-10 - a back-and-forth rivalry of late with the home team triumphant every year since 1997 - and avenged a 50-21 loss at Corvallis in '04. Two day later, Stewart was tabbed the Pac-10 Special Teams Player of the Week for his three kickoff returns for 152 yards.

Oregon State	0	7	7	0	_	14	
Oregon	14	14	14	14	_	56	

ORE	—	A. Gipson, 60 interception return (P.I Martinez, kick), 12:23, 1st
ORE	—	T. Whitehead, 14 pass from D. Dixon, (Martinez kick), 6:30, 1st
OSU	—	Yvenson Bernard, 2 run (Alexis Serna, kick), 14:58, 2nd
ORE	—	Whitehead 2 run (Martinez kick), 10:51, 2nd
ORE	—	Jonathan Stewart, 1 run (Martinez kick), 4:07, 2nd
ORE	—	Stewart 97 kickoff return (Martinez kick), 14:45, 3rd
OSU	—	J. Hawkins, 2 pass from R. Gunderson, (Serna kick), 6:46, 3rd
ORE	—	D. Williams, 6 pass from Dennis Dixon, (Martinez kick), 3:14, 3rd
ORE	—	Jaison Williams, 66 pass from Dixon (Martinez kick), 9:16, 4th
ORE	—	Jeremiah Johnson, 4 run (Martinez kick), 5:52, 4th

	OSU	ORE
First Downs	18	25
Rushes-Yards	41-119	36-140
Passes	23-44-4	18-30-0
Passing Yards	178	262
Total Offense	297	402
Punting	4-48.8	4-30.2
Fumbles-Lost	1-1	1-0
Penalties-Yards	8-100	7-60
Time of Possession	36:25	23:35

RUSHING: (OSU) Bernard 33-128, Jackson 2-7, Fuller 4-5, Patrick 4-5, Gunderson 2-(minus 2). (ORE) Whitehead 12-81, Stewart 7-28, Dixon 9-21, Johnson 2-14, Jackson 2-4, Team 1-(minus 2), Leaf 3-(minus 6).

PASSING: (OSU) Gunderson 22-43-175-4, Colt 1-1-3-0. (ORE) Dixon 12-17-204-0, Leaf 5-11-54, Bennett 1-2-0-4.

RECEIVING: (OSU) Hass 10-107, Wheat-Brown 6-48, Bernard 2-10, Haines 1-6, Vandiver 1-5, Stroughter 1-3, Hawkins 1-2, Jackson 1-(minus 3). (ORE) D. Williams 5-82, Finley 3-40, J. Williams 2-75, Whitehead 2-20, Weatherspoon 2-13, Day 1-11, Stewart 1-9, Rosario 1-8, Jackson 1-4.



Game #12 • DEC. 29

OREGON 14 **OKLAHOMA** 17

San Diego, Calif. (65,416) Qualcomm Stadium 58 degrees, overcast, cool

SAN DIEGO, Calif. - An Oklahoma interception deep in its own territory with just over 30 seconds left to play to put an end to an Oregon comeback and preserved the Sooners' Holiday Bowl win. Sophomore quarterback Brady Leaf came off the bench midway through the fourth quarter to rally the Ducks from a 17-7

deficit, completing a 3-yard touchdown pass to tight end Tim Day with 3:30 remaining in the game to pull Oregon within striking distance. Trailing by only three points, the Ducks' defense held the Big 12 Conference South Division runners-up to three plays and a punt while taking over control of the football on its own 22-yard line with 3:04 left on the clock. Completions of six and 37 yards to running back Terrence Whitehead and a 19-yard pass to freshman running back Jeremiah Johnson positioned Oregon with a chance for its first win over the Sooners in six tries. But rather than play for a game-tying field goal, Leaf's pass to Demetrius Williams inside the Oklahoma 10-yard line couldn't elude linebacker Clint Ingram's leap as Oregon fell short in the postseason for the third straight time. After struggling in two first-half drives and a third to start the second half, Leaf rebounded to complete 11 of 18 passes for 118 yards in the final 7:13 of the game. In addition, the Oregon defense, led by senior linebacker Anthony Trucks, held the Sooners to only 42 yards of total offense in the final quarter. Trucks completed his career with a gamehigh 14 tackles, along with one fumble recovery as well as a forced fumble, to be awarded the bowl's defensive player of the game. But it was a sluggish third guarter that put the Ducks in a bind as Oklahoma controlled the football for just over 10 minutes of the period and capped two of its four drives with touchdowns. Oregon opened the game strong as starting quarterback Dennis Dixon accounted for 72 of its 116 total yards from the game's first two drives, yet the Ducks could convert the prosperity into only seven points enroute to a 7-3 halftime advantage. Dixon completed eight of 12 passes for 89 yards in the opening 15 minutes.

Oregon	7	0	0	7	—	14
Oklahoma	3	0	14	0	—	17

- Garret Hartley 34 yd field goal, 1:59, 1st OU

ORE – D. Williams 5 yd run (Martinez, Paul kick), 5:06, 1st

OU – J.D. Runnels17 yd pass from Bomar, Rhett (G. Hartley kick), 2:07, 3rd OU – K. Jones 8 yd run (G. Hartley kick). 4:09. 3rd

K. Jones 8 yd run (G. Hartley kick), 4:09, 3rd

ORE - T. Day 3 yd pass from Leaf, Brady (P. Martinez kick), 3:43, 4th

	ORE	OU
First Downs	17	19
Rushes-Yards	32-84	40-132
Passes	44-25-1	30-17-1
Passing Yards	243	229
Total Offense	76-327	70-361
Punting	8-45.1	7-37.9
Fumbles-Lost	1-0	2-1
Penalties-Yards	3-15	10-70
Time of Possession	31:23	28:37

RUSHING: Oregon-Whitehead,T. 12-43; Dragich, Matt 1-20; Stewart,J. 2-6;Dixon,Dennis 9-5; Williams,D. 1-5; Strong,Garren 1-3; Leaf,Brady 5-1; Johnson, J. 1-1. Oklahoma-Peterson, Adria 23-84; Jones, Kejuan 7-30; Bomar, Rhett 9-14; Patrick, Allen 1-4.

PASSING: Oregon-Leaf, Brady 14-24-1-136; Dixon, Dennis 11-19-0-107; Strong, Garren 0-1-0-0. Oklahoma-Bomar, Rhett 17-30-1-229.

RECEIVING: Oregon-Finley, James 9-67; Whitehead, T. 6-83; Williams, D. 4-27; Day, Tim 3-14; Johnson, J. 1-19; Paysinger, Brian 1-18; Rosario, Dante 1-15. Oklahoma-Kelly, Malcolm 7-79; Iglesias, Juaqu 5-85; Johnson, Manuel 2-32; Runnels, J.D. 1-17; Peterson, Adria 1-8; Jones, Kejuan 1-8.



7, 7 2 OREGON





Lite State

IAAFⁱGrand Prix

O

IOSHOFSKY – PORTS CENTER ndoor practice facility

TRUNK

r UO Athletics

HAYWARD FIELD Home of UO Track and Field

ACILITIE

1.0

NATIONAL SPOTLIGHT






National Audience In its ninth national TV appearance of the 2001 season, Oregon's Fiesta Bowl win over Colorado drew a 11.7 overnight rating.

TV Exposure

The Ducks have appeared on national network television 44 times in 72 games over the past six seasons.

OREGON



COLLEGE FOOTBALL 2001 * A-ROD A-LONE X GAMES X-TRAVAGANZA

JOEY HARRINGTON OREGON

OREGON THE STARTS NO.1? THE HEISMAN?

WE'RE ALL OVER THE WILDEST RACES OF THE CENTL

THE HEISMAN

QBs SIMMS, HARRINGTON, KITTNER, DORSEY OR DANTZLER? VOLS DT JOHN HENDERSON? THE BEAVER WHO DOESN'T CARE: RB KEN SIMONTON?

NO. 1

KILLER CANES! * GATOR ATTACK! SOONERS, THE SEQUEL! * AIR TEXAS! OR...HOW 'BOUT THEM DUCKS! The Magazine espnmag.com 4.17 FALL 2001 53 99 115/54 99 CAN/FOR



The University of Oregon

ELEBRATING ITS 130TH ANNIVERSARY, the University of Oregon has welcomed six generations of outstanding leaders since opening in 1876. Today's students, like the nearly 155,000 alumni before them, have access to the most current knowledge in classes, as well as laboratories and seminars conducted by leading researchers.

Ranked fifteenth in the country among public universities and sixth among "rising" public universities, the university is regarded as one of the "best buys" in higher education for its high quality and affordability. Two UO graduates are Nobel Prize honorees, ten have received Pulitzer Prizes, and eighteen have been named Rhodes Scholars.

UO students select courses from departments and programs in the College of Arts and Sciences, six professional schools and colleges, and the Graduate School. More than 1,650 teaching and research faculty members and 1,300 graduate teaching and research assistants serve as mentors, colleagues, and friends to the more than 20,000 undergraduate and graduate students enrolled at the UO.

A group of Lane County farmers and merchants donated their crops and wares to erect Deady Hall, the first UO structure, and to pay professors' salaries. Railroad magnate Henry Villard contributed funds to complete it. The second building on campus was constructed with public funds and named in Villard's honor. Designated National Historic Landmarks by the federal government, both still grace the campus. Today, the university's physical plant consists of 337 structures on and off campus and is valued at more than \$465 million.

The 295-acre Eugene campus is the state's center of liberal arts and sciences education, as well as one of the nation's best teaching and research institutions. Professional schools in architecture, business, education, journalism and communication, law, and music and dance complete the broad range of course offerings, with a total of 268 comprehensive academic programs available.

University science departments are winning national attention in biomechanics, computers, genetics, lasers, neuroscience, and nanotechnology.

The Lundquist College of Business has developed a major emphasis in entrepreneurship and sports marketing, and the College of Education, one of the best such programs in the nation, is home to a



OREGOD

Distinguished Alumni

Ann Bancroft **Kelly Blair** Lee Bollinger **Terrell Brandon** Ann Curry **Dan Fouts Ron Fraedrick Dennis Gassner** Joey Harrington James Ivory Peter Jacobsen **David Jeremiah Ken Kesey Phil Knight Chris Miller** Ahmad Rashad **Charles Royer** Alberto Salazar

First woman to cross North and South poles 1996 Olympian, heptathlon President, Columbia University NBA All-Star, Minnesota Timberwolves NBC news anchor Former NFL all-pro guarterback Founder of Taco Time International Academy Award winner, best art direction NFL quarterback, Miami Dolphins Academy Award-winning film director Professional golfer Former vice chair, Joint Chiefs of Staff Award-winning author (deceased) CEO and co-founder, Nike Former NFL quarterback Former NFL all-pro, NBC sportscaster Former director, Harvard Institute of Politics Track and field American record-holder



nationally recognized Institute on Violence and Destructive Behavior.

Among the Graduate School's many institutes and research centers are the internationally recognized Institute of Molecular Biology, the Oregon Institute of Marine Biology on the southern Oregon coast, and the International Institute for Sport and Human Performance.

Even as the UO's academic and research programs grow, so does the university's representation of and commitment to diversity. Students of color constitute about 14 percent of the student body, and the university promotes increased diversity through such programs as the Office of Multicultural Academic Support, which provides academic and support services to minority students; the Associated Students of the University of Oregon Multicultural Center; and various initiatives, such as establishment of the Ethnic Studies Program. About 1,100 international students from eighty-one countries represent about 5 percent of the student body.

To learn more about the University of Oregon and how it is transforming lives, please visit **www.uoregon.edu.**



UO in Prestigious Company

The Association of American Universities (AAU) is an organization of research universities devoted to maintaining a strong system of academic research and education. It consists of sixty U.S. and two Canadian universities.

The primary purpose of the AAU is to provide a forum for the development and implementation of institutional and national policies promoting strong programs in academic research and scholarship and undergraduate, graduate, and professional education.

Member institutions and year of admission:

Brandeis University (1985) Brown University (1933) California Institute of Technology (1934) Carnegie Mellon University (1982) Case Western Reserve University (1969) Columbia University (1900) Cornell University (1900) Duke University (1938) Emory University (1995) Harvard University (1900) Indiana University (1909) Iowa State University (1958) The Johns Hopkins University (1900) Massachusetts Institute of Technology (1934) McGill University (1926) Michigan State University (1964) New York University (1950) Northwestern University (1917) The Ohio State University (1916) The Pennsylvania State University (1958) Princeton University (1900) Purdue University (1958) Rice University (1985) Rutgers, The State University of New Jersey (1989) Stanford University (1900) Stonybrook University-State University of New York (2001) Syracuse University (1966) Texas A&M University (2001) Tulane University (1958) The University of Arizona (1985) University at Buffalo-State University of New York (1989) University of California, Berkeley (1900) University of California, Davis (1996) University of California, Irvine (1996) University of California, Los Angeles (1974) University of California, San Diego (1982) University of California, Santa Barbara (1995) University of Chicago (1900) University of Colorado, Boulder (1966) University of Florida (1985) University of Illinois, Urbana-Champaign (1908) University of Iowa (1909) University of Kansas (1909) University of Maryland, College Park (1969) University of Michigan (1900) University of Minnesota, Twin Cities (1908) University of Missouri, Columbia (1908) University of Nebraska, Lincoln (1909) University of North Carolina, Chapel Hill (1922) University of Oregon (1969) University of Pennsylvania (1900) University of Pittsburgh (1974) University of Rochester (1941) University of Southern California (1969) The University of Texas, Austin (1929) University of Toronto (1926) University of Virginia (1904) University of Washington (1950) University of Wisconsin-Madison (1900) Vanderbilt University (1950) Washington University, St. Louis (1923) Yale University (1900)

ACADEMICS

he University's seven professional schools and colleges offer programs that provide training to meet specific career goals. However, all programs require a substantial number of liberal arts courses in order to obtain a well-balanced education in addition to the skills necessary to challenge specific projects.

College of Arts and Sciences

The College of Arts and Sciences house the state's only honors college, bringing together some of the most promising students and specially selected faculty members in a challenging academic program with carefully designed small classes and close advising.

Many of the college's departments enjoy national acclaim, including high rankings for the psychology curriculum and the forensics program. The National Science Foundation designated UO as one of the three original centers of excellence in Science.

The College also offers preparatory programs for the advanced study of engineering and law and health-related fields such as dentistry, medicine and pharmacology.

BACHELOR'S DEGREE PROGRAMS

	Gitterine
Anthropology	History
Asian Studies	Humanities
Biochemistry	International Studies
Biology	Italian
Chemistry	Judaic Studies
Chinese	Japanese
Classical Civilization	Latin
Classics	Linguistics
Comparative Literature	Mathematics
Computer Science	Medieval Studies
Economics	Philosophy
English	Physics
Environmental Science	Political Science
Environmental Studies	Psychology
Ethnic Studies	Religious Studies
Exercise and Movement Science	Romance Languages
French	Russian/E. European Studies
General Science	Sociology
Geography	Spanish
Geological Sciences	Theater Arts
German	Women's and Gender Studies
Greek	

SCHOOL OF ARCHITECTURE AND ALLIED ARTS

The School of Architecture and Allied Arts has one of the nation's strongest programs in energy-conscious design and housing research and an interior architecture programs regarded among the top three in the United States.

BACHELOR'S DEGREE PROGRAMS

Architecture Art History Ceramics Fibers Fine and Applied Arts Interior Architecture Landscape Architecture Metalsmithing/Jewelry Multimedia Design Painting Photography Planning and Public Policy Printmaking Sculpture Visual Design

Oregon Students and Professors Include:

2 Nobel Prize honorees9 Pulitzer Prize winners18 Rhodes Scholars

Lundquist College of Business

The Charles H. Lundquist College of Business undergraduate program ranks 40th among all public universities in the nation, and the Master's programs in business (MBA) rank in the top 10 percent of accredited programs in the U.S. BACHELOR'S AND MASTER'S

DEGREE PROGRAMS

Accounting Entreprenuership Finance Management Marketing Sports Marketing



COLLEGE OF EDUCATION

The College of Education offers primarily graduate-level training programs. Currently, educational studies and a fifth-year secondary school lincensee program are the only undergraduate majors. Its special education and graduate programs are nationally ranked, and a graduate program in athletic medicine and training is one of the most popular in the region.

BACHELOR'S DEGREE PROGRAMS

Family and Human Services Communication Disorders and Sciences Educational Foundations Integrated Teaching

SCHOOL OF JOURNALISM AND COMMUNICATION

One of only 80 universities nationwide whose journalism programs are recognized by the Accrediting Council on Education in Journalism and Mass Communications, Oregon is the only institution in the western United States

and one of seven in the country accredited in five professional media specializations.

BACHELOR'S DEGREE PROGRAMS

Advertising Communication Studies Electronic Media Production Magazine Journalism News-Editorial Journalism Public Relations

SCHOOL OF LAW

The School of Law has been a member of the Association of American Law Schools since 1919 and was approved by the American Bar Association in 1923. It has a three-year postgraduate program leading to a doctorate degree in jurisprudence.

SCHOOL OF MUSIC

The School of Music is the largest professional music school in the Pacific Northwest and one of the most significant in the western U.S. The school has more than 20 performing groups, ranging from a symphonic orchestra to a gospel choir.

BACHELOR'S DEGREE PROGRAMS Dance

Jazz Studies Music Composition Music Education Music Performance Music Education Music Performance





Academic Services

The athletics department addresses the primary objective of its student-athletes with the work of its academic support staff. The academic support team acts as a bridge between the student-athlete and campus resources, ensuring they are aware of and use the resources the University has to offer.

The function of the support team is to:

 $\mbox{-}\xspace$ Advise and assist student-athletes with $% \mbox{-}\xspace$ academic, pre-professional and career problems

• Organize and monitor a structured study hall. All first-year students are required to attend study sessions four nights each week

Trace academic progress using information on attendance and performance submitted in mid-term grade reports by faculty

Provide individual and group tutoring and other study sessions among students
with similar needs, assuring questions are answered properly

Assist with resumes and sharpening job interview skills

• Encourage students to approach its members with problems and questions. In addition to the academic support staff, the UO provides a variety of other resources that give students the personal attention needed, both inside and outside the classroom. Below are several programs that faculty and staff have developed to help new students succeed.

Early Orientation/Registration Program

The Office of Student Development coordinates the summer program that allows incoming students to register early for fall classes in a structured setting with advisers to help with the process. IntroDUCKtion even has a special full-day program for parents. It is designed to give the student an opportunity to obtain academic counseling at a time when advisers have more time for personal conferences. In addition, students can address their specific needs during that visit and also can become acquainted with the many services and features of the campus. The Office of Student Affairs also operates New Student Orientation, on-campus internships, parents' programs and honors and awards.

Freshman Seminars

Freshman Seminars courses offer new students an opportunity to learn in a personalized setting, to be challenged intellectually, to express their ideas freely, and to become better acquainted with faculty members and classmates. Only freshmen and first-term undergraduate transfer students can enroll in these seminars. Classes are limited to 20 students.

Freshman Interest Groups

Freshman Interest Groups are designed to allow incoming students complete university education requirements while focusing on an area of interest or possible major.

Students in each group share enrollment in three related courses. One of these classes will have a small enrollment to give a better opportunity to meet other students in the group. An experienced student serves as group leader and coordinates ongoing activities, such as study sessions and social events.

Office of Academic Advising/Student Services

The athletics department works closely with the academic advising office to face the challenges of college. Tasks such as choosing a major, planning course schedules and solving personal and academic problems are among those in which students can obtain assistance.

Students also can seek details on the National Student Exchange Program, which offers study opportunities at 174 institutions throughout the United States.

Academic Learning Services

The Center for Academic Learning Services has something to offer all students interested in improving their skills. Individual assistance is available in developing effective strategies for time and task management, textbook reading and note taking. The center also offers small classes in speed reading and preparing for graduate school admission tests such as the Graduate Record Examinations (GRE), Law School Admission Test (LSAT) and Graduate Management Admission Test (GMAT).

Office of Multicultural Affairs

Academic and other support services provided by the Office of Multicultural Affairs include orientation, cultural activities and other types of activities annually for current and prospective students and faculty. Among its other special services are a mentor program that pairs students with faculty members, special composition and mathematics courses and tutors in a number of areas.

UO in Prestigious Company

The Association of American Universities (AAU) is an organization of research universities devoted to maintaining a strong system of academic research and education. It consists of sixty U.S. and two Canadian universities.

The primary purpose of the AAU is to provide a forum for the development and implementation of institutional and national policies promoting strong programs in academic research and scholarship and undergraduate, graduate, and professional education.

Member institutions and year of admission:

Brandeis University (1985) Brown University (1933) California Institute of Technology (1934) Carnegie Mellon University (1982) Case Western Reserve University (1969) Columbia University (1900) Cornell University (1900) Duke University (1938) Emory University (1995) Harvard University (1900) Indiana University (1909) Iowa State University (1958) The Johns Hopkins University (1900) Massachusetts Institute of Technology (1934) McGill University (1926) Michigan State University (1964) New York University (1950) Northwestern University (1917) The Ohio State University (1916) The Pennsylvania State University (1958) Princeton University (1900) Purdue University (1958) Rice University (1985) Rutgers, The State University of New Jersey (1989) Stanford University (1900) Stonybrook University—State University of New York (2001) Syracuse University (1966) Texas A&M University (2001) Tulane University (1958) The University of Arizona (1985) University at Buffalo-State University of New York (1989) University of California, Berkeley (1900) University of California, Davis (1996) University of California, Irvine (1996) University of California, Los Angeles (1974) University of California, San Diego (1982) University of California, Santa Barbara (1995) University of Chicago (1900) University of Colorado, Boulder (1966) University of Florida (1985) University of Illinois, Urbana-Champaign (1908) University of Iowa (1909) University of Kansas (1909) University of Maryland, College Park (1969) University of Michigan (1900) University of Minnesota, Twin Cities (1908) University of Missouri, Columbia (1908) University of Nebraska, Lincoln (1909) University of North Carolina, Chapel Hill (1922) University of Oregon (1969) University of Pennsylvania (1900) University of Pittsburgh (1974) University of Rochester (1941) University of Southern California (1969) The University of Texas, Austin (1929) University of Toronto (1926) University of Virginia (1904) University of Washington (1950) University of Wisconsin-Madison (1900) Vanderbilt University (1950) Washington University, St. Louis (1923) Yale University (1900)



Former University of Oregon football players who have played in the National Football League, NFL Europe Canadian Football League, United States Football League and World League of American Football

DAN ARCHER—1966 Oakland Raiders

SAM ARCHER—1988 Sacramento Surge

LeFRANCIS ARNOLD—1973 Denver Broncos

DARRELL ASCHBACHER-1958 Philadelphia Eagles Saskatchewan Rough Riders

RICHARD ASHCOM-1942 Detroit Lions

JEREMY ASHER—1995 Washington Redskins

STEVE BAACK—1983 Detroit Lions

TROY BAILEY—1995 Scottish Claymores Amsterdam Admirals

LU BAIN—1963 Calgary Stampeders Detroit Lions Edmonton Eskimos

ROMEO BANDISON—1993 Cleveland Browns Washington Redskins Amsterdam Admirals

DERRICK BARNES—1997 New Orleans Saints

EMERY BARNES—1953 Green Bay Packers British Columbia Lions

LEW BARNES—1985 Chicago Bears Atlanta Falcons Kansas City Chiefs Frankfurt Galaxy

STEVE BARNETT-1962 Chicago Bears Washington Redskins

RASHAD BAUMAN—2001 Washington Redskins Cincinnatti Bengals

JACK BECKETT—1920 Buffalo All-Americans

BRUCE BEEKLEY—1978 Green Bay Packers Oakland Invaders

BOB BERRY—1964 Minnesota Vikings Atlanta Falcons

LATIN BERRY—1989 Los Angeles Rams Cleveland Browns

JOSH BIDWELL—1998 Green Bay Packers Tampa Bay Buccaneers

LYLE BIGBEE—1922 Milwaukee Badgers

J.J. BIRDEN-1988 Kansas City Chiefs Atlanta Falcons

DEL BJORK-1936 Chicago Bears TOM BLANCHARD—1970 New York Giants New Orleans Saints Tampa Bay Buccaneers CHUCK BRADLEY—1971

San Diego Chargers Chicago Bears MONTE BRETHAUER—1952

Baltimore Colts MATT BROCK—1988 Green Bay Packers

New York Jets REGGIE BROWN–1981 Atlanta Falcons Arizona Outlaws

STEVE BROWN–1982 Houston Oilers

LEN BURNETT—1960 Pittsburgh Steelers

ROSS CARTER SR.—1935 Chicago Cardinals

WENDELL CASON-1984 Atlanta Falcons

TIM CASEY—1965 Denver Broncos Chicago Bears

ERIC CASTLE-1992 San Diego Chargers

TONY CHERRY—1985 San Francisco 49ers British Columbia Lions Ottawa Rough Riders Calgary Stampeders GEORGE CHRISTENSEN—1930


Detroit Lions MARIO CLARK—1975 Buffalo Bills San Francisco 49ers

DENNIS CLAY—1982 Toronto Argonauts

KELLEN CLEMENS –2006 New York Jets

CHAD COTA—1994 Carolina Panthers New Orleans Saints Indianapolis Colts St. Louis Rams Buffalo Bills

VAL CULWELL—1942 New York Giants



JEFF CUMMINS—1992 Toronto Argonauts Hamiton Tiger-Cats BRUNO "BREE" CUPPOLETTI —1933

Chicago Cardinals Philadelphia Eagles

GEORGE DAMES-1968 Portland Storm

DICK DAUGHERTY—1950 Los Angeles Rams

TIM DAY—2006 Chicago Bears

TERRY DION—1979 Seattle Seahawks

JOHN DONNELL—1935 Brooklyn Dodgers

DALE DORNING-1987 Seattle Seahawks

QUINN DORSEY-2003 Chicago Bears

BILL DRAKE—1971 Los Angeles Rams

TOM DROUGAS—1971 Baltimore Colts Denver Broncos Kansas City Chiefs Miami Dolphins



REUBEN DROUGHNS—1999 Detroit Lions Denver Broncos Cleveland Browns

ALEX EAGLE—1934 Brooklyn Dodgers

BRAD ECKLUND—1948 New York Yanks Dallas Texans Baltimore Colts

ERIC EDWARDS — 1998 Amsterdam Admirals

CHUCK ELLIOTT-1946 New York Yanks Chicago Rockets San Francisco 49ers

NEIL ELSHIRE—1981 Minnesota Vikings

FRANK EMMONS-1939 Philadelphia Eagles JIM EVENSON—1967 Ottawa Roughriders British Columbia Lions TEDDY FARMER—1974 St. Louis Cardinals

A.J. FEELEY—2000 Philadelphia Eagles Miami Dolphins San Diego Chargers



JASON FIFE—2004 Las Vegas Gladiators New Orleans Saints

MICHAEL FLETCHER—1999 B.C. Lions Toronto Argonauts

RUSS FRANCIS—1973 New England Patriots San Francisco 49ers

DAN FOUTS-1972 San Diego Chargers

MIKE GAECHTER—1961 Dallas Cowboys New York Giants

ROY GAGNON—1934 Detroit Lions

DAN GARZA—1948 New York Yanks

LELAND GLASS—1971 Green Bay Packers

VINCE GOLDSMITH—1981 Saskatchewan Rough Riders Calgary Stampeders Toronto Argonauts Hamilton Tiger-Cats

TOM GRAHAM—1971 Denver Broncos Kansas City Chiefs San Diego Chargers Buffalo Bills

REGGIE GRANT—1977 New York Jets

MICHAEL GRAY–1982 British Columbia Lions Ottawa Roughriders Winnipeg Blue Bombers

DAVE GRAYSON—1960 Kansas City Chiefs Oakland Raiders

DUCKS IN THE PROS



DAMON GRIFFIN—1998 Cincinnati Bengals St. Louis Rams

DAVE GROSZ—1961 Montreal Alouettes Edmonton Eskimos Saskatchewan Roughriders

BOB GROTTKAU—1958 Detroit Lions Dallas Cowboys

KWANTE HAMPTON—1987 Atlanta Falcons

STEVE HARDIN—1994 Indianapolis Colts Rhein Fire B.C. Lions

TONY HARGAIN—1990 Kansas City Chiefs Los Angeles Rams

JOEY HARRINGTON—2001 Detroit Lions Miami Dolphins

RONNIE HARRIS—1992 New England Patriots Seattle Seahawks Atlanta Falcons

LEFTY HENDERICKSON—1967 British Columbia Lions

LACHLAN HERON—1966 British Columbia Lions

CLIFFORD HICKS—1986 Los Angeles Rams Buffalo Bills New York Jets San Francisco 49ers

BRYAN HINKLE—1980 Pittsburgh Steelers

SCOTT HOLMAN—1985 St. Louis Cardinals New York Jets

DICK HORNE—1940 San Francisco 49ers New York Giants

KEENAN HOWRY-2002 Minnesota Vikings Seattle Seahawks

BERNIE HUGHES-1933 Chicago Cardinals Chicago Bears

RON HUNT-1975 Cincinnati Bengals

BILL HURST-1975 Chicago Bears

JERRY INMAN-1965 Denver Broncos

DUKE IVERSON—1942 New York Giants New York Yanks

DICK JAMES-1955 Washington Redskins New York Giants PAT JOHNSON—1997 Baltimore Ravens Jacksonville Jaguars Washington Redskins Cincinnati Bengals Baltimore Ravens

STEVE JOHNSON—1982 Denver Gold Washington Redskins

ERNEST JONES—1993 St. Louis Rams New Orleans Saints Denver Broncos Carolina Panthers

RICK KANE—1977 Detroit Lions Washington Redskins

THOM KAUMEYER—1988 Seattle Seahawks New York Giants


JOHN KITZMILLER—1930 New York Giants

STAN KOSTKA—1935 Brooklyn Dodgers

SCOTT KOZAK—1988 Houston Oilers

MATT LaBOUNTY—1991 San Francisco 49ers Green Bay Packers Seattle Seahawks

JACK LEICHT-1947 Baltimore Colts



KEITH LEWIS — 2003 San Francisco 49ers

REGGIE LEWIS—1982 New Orleans Saints

WOODLEY LEWIS-1949 Los Angeles Rams Dallas Cowboys

JOE LILLARD—1932 Chicago Cardinals

DEVAN LONG — 2005 Carolina Panthers

DEREK LOVILLE—1989 Seattle Seahawks Los Angeles Rams San Francisco 49ers Denver Broncos St. Louis Rams SALADIN McCULLOUGH—1997 Calgary Stampeders Toronto Argonauts

JASON MAAS—1998 Edmonton Eskimos Hamilton TigerCats

WESLY MALLARD—2001 New York Giants New England Patriots Tampa Bay Buccaneers

RAY MAC LEOD—1952 Edmonton Eskimos Winnipeg Blue Bombers

GEORGE MARTIN—1974 New York Giants

PAT MATSON—1965 Denver Broncos Cincinnati Bengals Green Bay Packers

RILEY MATTSON—1960 Washington Redskins Chicago Bears

ANDY MAURER—1969 Atlanta Falcons Minnesota Vikings San Francisco 49ers Denver Broncos

MARCUS MAXWELL—2005 San Francisco 49ers



CURTIS MECHAM—1941 Brooklyn Dodgers

JOE MEERTEN—1989 Raleigh-Durham Skyhawks Frankfurt Galaxy

MIKE MIKULAK-1933 Chicago Cardinals

CHRIS MILLER—1986 Atlanta Falcons Los Angeles Rams St. Louis Rams Denver Broncos

ALEX MOLDEN—1995 New Orleans Saints San Diego Chargers Washington Redskins Detroit Lions

VERN MOORE—1937 Brooklyn Dodgers

WILLIAM MORGAN—1932 New York Giants JACK MORRIS—1957 Los Angeles Rams Pittsburgh Steelers Minnesota Vikings

MAURICE MORRIS—2001 Seattle Seahawks

RAYMOND MORSE—1934 Detroit Lions

GREG MOSER—1982 Los Angeles Express Houston Gamblers Memphis Showboats

BILL MUSGRAVE—1990 San Francisco 49ers Denver Broncos

SAM NEVILLS—1949 Winnipeg Blue Bombers



BOB NEWLAND—1970 New Orleans Saints HALOTI NGATA — 2005

Baltimore Ravens

ANTHONY NEWMAN—1987 Los Angeles Rams New Orleans Saints Oakland Raiders

TERRY OBEE—1989 Minnesota Vikings Seattle Seahawks Chicago Bears

HERMAN O'BERRY-1996 St. Louis Rams

CHRIS OLDHAM — 1989 Detroit Lions Arizona Cardinals Pittsburgh Steelers New Orleans Saints

HUGH OLDHAM—1965 Ottawa Raiders

IGOR OLSHANSKY San Diego Chargers

MUHAMMAD OLIVER—1991 Denver Broncos Miami Dolphins Washington Redskins

SAMIE PARKER—2003 Kansas City Chiefs

JACK PATERA—1954 Baltimore Colts Chicago Cardinals Dallas Cowboys

DUCKS IN THE PROS

JUSTIN PEELLE—2001 San Diego Chargers Miami Dolphins

RYAN PERRY-SMITH—1996 England Monarchs

DINO PHILYAW—1994 New England Patriots Carolina Panthers Scottish Claymores New Orleans Saints

JUSTIN PHINISEE—2005 Tampa Bay Bucaneers

AL PITCAITHLEY—1969 Edmonton Eskimos Ottawa Raiders

ROLLIN PUTZIER—1987 Pittsburgh Steelers San Francisco 49ers Montreal Machine London Monarchs

FRED QUILLAN—1977 San Francisco 49ers San Diego Chargers

DAN RALPH—1983 St. Louis Cardinals

AHMAD RASHAD—1971 St. Louis Cardinals Buffalo Bills Minnesota Vikings

HAL REEVE—1954 Edmonton Eskimos Calgary Stampeders

MEL RENFRO—1963 Dallas Cowboys

FLOYD RHEA—1942 Chicago Cardinals Brooklyn Dodgers Boston Yanks

ROCK RICHMOND-1981 San Antonio Gunslingers Pittsburgh Steelers

PAUL ROWE—1937 Calgary Stampeders

JACK RUST—1968 Saskatchewan Roughriders

DAVIS SANCHEZ-1998 Montreal Alouettes San Diego Chargers Calgary Stampeders Montreal Alouettes Edmonton Eskimos Montreal Alouettes

JUNIOR SIAVII Kansas City Chiefs



MIKE SIKORA—1951 Chicago Cardinals

PETER SIRMON—1999 Tennessee Titans

JIM SHANLEY—1957 Green Bay Packers GEORGE SHAW—1954 Baltimore Colts New York Giants Minnesota Vikings Denver Broncos

AKILI SMITH—1998 Cincinnati Bengals Green Bay Packers

BILL SMITH—1966 Pittsburgh Steelers

JIM SMITH—1967 Washington Redskins

ONTERRIO SMITH-2002 Minnesota Vikings Winnipeg Blue Bombers

STEVE SMITH—2001 Jacksonville Jaguars New Orleans Saints

RON SNIDOW—1962 Cleveland Browns

ADAM SNYDER -2005 San Francisco 49ers



GREG SPECHT—1971 St. Louis Cardinals BLAKE SPENCE—1997 New York Jets

Tampa Bay Buccaneers NICK STEITZ —2005 New England Patriots

TIM STOKES—1971 Los Angeles Rams Washington Redskins Green Bay Packers New York Giants

JACK STONE—1959 Dallas Texans Oakland Raiders

JEFF STOVER—1981 (Track) San Francisco 49ers

RON STOVER—1958 Toronto Argonauts

BILL SWAIN—1961 Los Angeles Rams New York Giants Minnesota Vikings Detroit Lions JIM STUART—1940 Washington Redskins

JERRY TARR—1960 Denver Broncos

WILLY TATE—1993 Kansas City Chiefs Tampa Bay Buccaneers Scottish Claymores

MARK TEMPLE—1933 Washington Redskins JEFF THOMASON — 1991

Cincinnati Bengals Green Bay Packers Philadelphia Eagles

TOMMY THOMPSON-1993 San Francisco 49ers

DAVE TOBEY—1965 Minnesota Vikings Denver Broncos British Columbia Lions

ANTHONY TRUCKS —2006 Tampa Bay Bucaneers

NORM VAN BROCKLIN—1948 Los Angeles Rams Philadelphia Eagles

MIKE WALTER—1982 Dallas Cowboys San Francisco 49ers

JED WEAVER—1998 Philadelphia Eagles Miami Dolphins San Francisco 49ers Denver Broncos New England Patriots

CLAXTON WELCH—1968 Dallas Cowboys New Orleans Saints New England Patriots

WILLIE WEST—1959 St. Louis Cardinals Buffalo Bills Denver Broncos Miami Dolphins

KENNY WHEATON—1996 Dallas Cowboys Toronto Argonauts

TERRENCE WHITEHEAD — 2005 Cincinatti Bengals

RICKY WHITTLE—1995 New Orleans Saints Saskatchewan Roughriders

PAUL WIGGINS—1996 Pittsburgh Steelers Washington Redskins Cleveland Browns Amsterdam Admirals

DAVE WILCOX—1963 San Francisco 49ers

JOHN WILCOX-1959 Philadelphia Eagles

JOSH WILCOX-1996 Amsterdam Admirals New Orleans Saints

DICK WILKINS—1948 Los Angeles Dons New York Giants Dallas Texans

JOHN WILLENER—1959 Denver Broncos

KEVIN WILLHITE—1986 Green Bay Packers

VINCE WILLIAMS—1981 San Francisco 49ers Portland Breakers

DEMETRIUS WILLIAMS — 2005 Baltimore Ravens

CHUCK WILLS—1976 Winnipeg Blue Bombers Saskatchewan Roughriders

JASON WILLIS — 2003 Seattle Seahawks Miami Dolphins

GEORGE WRIGHSTER—2002 Jacksonville Jaguars

DARRELL WRIGHT — 2005 Seattle Seahawks

BRETT YOUNG-1988 Ottawa Rough Riders

GARY ZIMMERMAN—1983 Los Angeles Express Minnesota Vikings Denver Broncos







Super Duck


Former Oregon tight end Jed Weaver became the Ducks' 26th alumnus to take part in the Super Bowl extravaganza. Weaver and the New England Patriots defeated the Philadelphia Eagles 24-21 in Super Bowl XXXIX.



Super Duck


Former Oregon receiver Pat Johnson became the Ducks' 25th alumnus to take part in the Super Bowl extravaganza. The Baltimore Ravens' 1998 second-round draft choice and starting wide receiver helped his team post a 34-7 win over the New York Giants in Super Bowl XXXV.

NFL HALL OF FAME




SUPER BOWL DUCKS







Dan Archer Oakland Raiders - 1968



Bob Berry Minnesota Vikings - 1974, 75, 77




Eric Castle San Diego Chargers - 1995




Mario Clark San Francisco 49ers - 1985




Russ Francis San Francisco 49ers - 1985



Dave Grayson Oakland Raiders - 1968




Tony Graziani Atlanta Falcons - 1999



Ronnie Harris Atlanta Falcons - 1999



Clifford Hicks Buffalo Bills - 1991, 92, 93



Ernest Jones Denver Broncos - 1998



Derek Loville San Francisco 49ers - 1995 Denver Broncos - 1998, 99



George Martin New York Giants - 1987

SUPER BOWL DUCKS







Andy Maurer Minnesota Vikings - 1975 Denver Broncos - 1978



Bill Musgrave San Francisco 49ers - 1994



Chris Oldham Buffalo Bills - 1992 Pittsburgh Steelers - 1996



Rollin Putzier San Francisco 49ers - 1990



Fred Quillan San Francisco 49ers - 1982, 85



Ahmad Rashad Minnesota Vikings - 1977




Mel Renfro Dallas Cowboys - 1971, 72, 76, 78



Jeff Stover San Francisco 49ers - 1985, 89




Jeff Thomason Green Bay Packers - 1997, 98 Philadelphia Eagles - 2005



Mike Walter San Francisco 49ers - 1985, 89, 90



Claxton Welch Dallas Cowboys - 1971, 72



Gary Zimmerman Denver Broncos - 1998

THE UO EXPERIENCE





LIVING QUARTERS

The level of performance in the classroom and on the athletic field is often assisted by living quarters conducive to study, rest and comfort.

All new student-athletes are required to live on campus. The University Inn is the finest dormitory at the university. Each large room has its own shower, desk and telephone and weekly room service is provided. Each floor also has a convenient laundry room.

There are study carrels on every floor and mandatory quiet hours are enforced. The sixth floor is designated as academic pursuit area with strict quiet hours at all times. Special lectures and seminars often are sponsored.

Three well-balanced meals are served daily and the kitchen staff is happy to save a hot meal or pack a lunch if given advance notice. A snack bar offers beverages and small food items each evening. A recreation room contains ping pong and billiard tables, video games and a stationary bike. A television with cable service is located in the lobby of each floor. Activities such as talent shows, bands and weekend outings afford residents the opportunity to meet other students.

An intra-dorm government, comprised of students and staff members, is organized into several committees that oversee dormitory life. All students are encouraged to participate in formulating policy and organizing activities.

ERB MEMORIAL UNION

Located at the heart of the campus, the Erb Memorial Union provides a multitude of services for students. There are four different eateries with menus ranging from deli sandwiches and hamburgers to lasagna.

Numerous activities are coordinated through EMU offices, including

all intramural and club sports including baseball and crew. Billiards, bowling, a video arcade, computer lounge, barber shop, an ice cream parlor and copy services are located on the lower level.

Services at the main desk include check cashing, bus and airline tickets, concert tickets and payment of telephone and electric bills as well as film developing and automated bank services. The EMU is another example of the commitment the university makes to its students.

STUDENT HEALTH CENTER

Basic medical and nursing care, treatment for sports-related injuries and limited physical therapy are available to all registered students at the Student Health Center.

Visits to the center's physicians are free of charge and laboratory and X-ray services are provided for a reasonable fee. The center also has a registered pharmacy and offers immunization clinics. The staff is composed of doctors, psychiatrists, nurses, nurse practitioners, lab technicians and other support personnel.



State of the art student recreation center.

THE UO EXPERIENCE





Oregon's state of the art locker room was completed in 2003 and boasts three 60" plasma panels that can be utilized for video or X-Box. The \$3.2 million project is internet friendly and each locker is equipped with an HVAC air-flow ventalation system.



ESPN PARTNERSHIP

The University of Oregon is one of six schools in the country to form an innovative marketing agreement with ESPN Regional Television designed to increase exposure for the entire Ducks athletics department.

In the third year of a five-year agreement, the subsidiary of Capital Cities/ABC, Inc., and the Walt Disney World Co. will focus on the growth of the athletics department's nationwide corporate sponsorship program, promotions and programming syndication.



MOSHOFSKY CENTER



The University of Oregon took another step towards generating facilities unsurpassed in the Pacific-10 Conference, if not the nation, with the formal dedication of the Ed Moshofsky Sports Center in August 1998.

The first indoor practice facility on the West Coast became a reality, thanks in large part to Ed and Elaine Moshofsky, with the groundbreaking taking place in March 1997.

Ed was a 1943 Oregon business graduate and three-year starter as an offensive and defensive lineman, before breaking into the lumber business. He started Moshofsky Enterprises in 1951 and became CEO of Fort Hill Lumber Company before retiring in 1990. His wife was a 1947 Oregon State graduate and former school teacher.

Formulating ideas for the ideal facility by visiting several similar models throughout the country, the 117,000 square-foot spectacle was constructed for about \$15 million, which also included two grass practice fields and one soccer competition field west of the Moshofsky and Casanova Centers.

The football practice fields have been named after Oregon graduate Pat Kilkenny, while the soccer field is named in honor of Randy and Susie Papé.



Spanning a height of 70 feet at its tallest point, the sparkling indoor facility includes a full-length artificial football surface, a synthetic four-lane 120-meter running track and the Duck Shop souvenir retail outlet. Not only is it the ideal solution for the University's football team to work out during inclement weather, but plays host to eight of the 16 intercollegiate sports.

An automated system of nets can be lowered within minutes to convert the structure into a batting cage for the women's softball

team or provide a driving range for the men's and women's golf teams.


But the school's student-athletes aren't the only ones to benefit from this unique facility. On days in which the Ducks' football team is playing next door in Autzen Stadium, the Moshofsky Sports Center is converted into one of the largest indoor tailgate gatherings in the country. The building can hold up to 5,000 football fans before and after each home game.

Two years after its dedication, an expansion of the modern facility was completed to include an athlete lounge, additional meeting and storage facilities, an auxiliary medical treatment center, as well as upgraded catering services.

Just Do It!

The University of Oregon is one of just a few schools that have an exclusive partnership with Nike to provide all intercollegiate athletic teams with practice clothing, shoes, warm-ups and game uniforms. Also, as part of Nike's marketing efforts, fans across the country can find authentic Oregon game and practice clothing in retail outlets nationwide.





CASANOUA CENTER



Named after Oregon's longtime football coach and athletic director, Len Casanova, the Casanova Center provides the football program with its largest improvement prior to the completion of the Moshofsky Sports Center.

Oregon also has improved its entire general operations with the housing of its entire staff on the second level of the facility since its opening during the summer of 1991.

Serving as the cornerstone of the 102,000 square foot facility is the expanded locker room for football and weight room accommodations for all sports. The cost of the two-story structure, which was formally dedicated on Sept. 27, 1991, exceeded \$12 million and the entire Autzen improvement project hit nearly \$18 million at its conclusion.

The completed locker room is almost four times the size of the previous facility. The project's lower level also includes a modern medical treatment area, practice accommodations for wrestling and equipment facilities for football and wrestling.

The upper floor contains offices for all of the department's coaches and administrators, conference rooms, audio/visual studios as well

as exhibit and exposition centers for UO.

The Pittman Room is furnished with kitchen facilities and is utilized during the season for training table where the football player can enjoy the evening meal before



departing the football complex.

The construction of sky boxes and the master skysuite atop the north rim of Autzen Stadium was a part of the beginning of the Autzen improvements. The three-tiered building was accompanied by a new press box constructed under the roof on the south side of the facility.

Ten corporate boxes, seating as many as 21 persons each, are leased for \$30,000 per year for three years, plus a two-year option. Individual seating in the 350-seat master skysuite is available at \$1,250 each.

The revenue from the sky boxes and master skysuite, projected to surpass \$800,000 per year, was utilized to finance the construction of the Casanova Center along with sale of covered sponsor seats and gift-in-kind and cash contributions.

LEN CASANOVA CENTER QUICK FACTS

Project: Athletic Center (weight room, locker room, department offices)

Mechanical: 102,000 square foot complex. Upper level: Athletic offices. Lower level: Weight room, locker rooms, equipment rooms, treatment center

Fiscal: \$12,000,000

Financing: Cash contributions, Gift-in-kind, Bond financing

Debt retirement (annual revenue): Sky boxes, sky suite leases (\$800,000), Sponsor seat sales (\$250,000). Total: \$1,000,000 **Architect:** The Amundson Associates

Contractors: John Hyland Construction, Eugene (Structural shell); Elliott-Jochimsen Construction, Salem (Locker room, weight room); John Hyland Construction, Eugene (Department offices, completion of first level)



CITY OF EUGENE

he second-largest city in Oregon, Eugene enjoys the cultural advantages of a major city, yet the relaxed and unique atmosphere of a quaint college town. The campus is located a short distance from the city center and is easily accessible by foot, pedal power or public transportation.

Appropriately, bike paths and jogging trails criss-cross the city, catering to students' preferred mode of getting around the city of about 150,000 people. With the Springfield community just east of Eugene, the metro population tops 200,000.

Community support for University of Oregon athletics, by far the most popular game in town, is unparalleled. The Ducks have set numerous attendance records in recent years and are averaging a remarkable 90 percent capacity rate over the last 10 seasons.

Its ideal location between sea level and ski level is an attraction. Natural amenities within the city include the Willamette River running through the heart of the city, and the two picturesque buttes, Skinner and Spencer, that frame the city at its northern and southern ends.

Winter sports are close at hand, and so are the miles of unspoiled beaches and many coastal lakes. Residents are drawn to Eugene by an excellent school system and progressive city government. Clean air and clean water are qualities that Eugeneans value.

Within Eugene are more than 70 parks and recreation facilities to provide open space and organized programs for all ages. Miles of bike paths, jogging trails, hiking trails, gardens, river walks and other outdoor opportunities enable citizens and visitors to take advantage of the area's natural assets.

The University of Oregon contributes immeasurably to the life of the city, bringing an endless schedule of major cultural, educational and sports activities to the area. There are also many indoor cultural, leisure, education and entertainment activities available year around.

For example, the nationally-acclaimed Hult Center for the Performing Arts is a \$22 million facility with two halls (2,500 and 500 seats) that enable Eugeneans to enjoy a broad spectrum of entertainment from opera to rock concerts.

Eugene's primary industry remains lumber and wood products. However, there is increasing diversification to other types of business and industry to create new jobs for a growing and vibrant population.









EUGENE BY THE NUMBERS

Top 10

-*Fodor's* Travel Publications picked the Willamette Valley as one of the 10 "Choice Destinations" in the world

- -Eugene's rank among college towns by Sports Illustrated
- -Eugene's rank as the best places to live by A&E.com

-Eugene's national rank by *Rolling Stone* among all college towns for its music scene, 2003

-Eugene's rank among U.S. cities for bicycling

Top 5

-Eugene's rank among college towns in the West by Sunset magazine

No. 1

-Oregon's overall ranking among the 50 states in 256 categories of environmental health as evaluated by The Green Index

2 to 1

-Per capita ratio of people in Eugene listed in Who's Who in America compared to the national average

175

-Number of parks in Lane County

STATE OF OREGON



ate of Oregon

Oregon is lofty snow-covered mountains and white, sandy beaches. It is fertile green valleys and plains. Oregon has the most up-to-date cities amid hamlets reminiscent of early frontier days. The state is raging rivers, trickling brooks, mountain lakes, dramatic deserts and the powerful Pacific Ocean.

If America is a land of immigrants, Oregon is the end of the rainbow for people who traveled west and found a land too beautiful and promising to leave. There's an overpowering presence of things green in Oregon. The grass is green. The valleys are green. The towering trees are green. Everything is fresh, alive, growing.

Then, too, there are the beaches. Miles of pure, white sand.

And the mountains ... Hood, Bachelor, the Three Sisters and more. You can ski the slopes and hike the trails. To some there's a bit of paradise in fishing a mountain-fed lake. In Oregon, some people gaze out their living room window to the majesty of a snowcapped peak.

Oregon's rivers share in the magnetism. There's the mighty Columbia, starting as a trickle in Canada and the building to one of the nation's most scenic waterways as it races to the ocean, defining the Oregon and Washington boundary.

The salmon-crowded Rogue River in southern Oregon draws its share of sportsmen, as well as sight-seers. For others, no river matches the McKenzie, which meets the scenic Willamette in Eugene on its meandering journey through Oregon's evergreen forests. To most resi-

dents, a large part of Oregon's magic stems from the fact that their jobs and

homes are right in the middle of nature's giant playground. Recreation is only a small stride from your doorstep. Recreation here isn't a weekend thing or 50 weeks of backbreaking work for two weeks of vacation half a world away. It's available seven days a week in Oregon.

The state's recreation pursuits are rewarding and educationally stimulating for University of Oregon students. In the Eugene area, the recreational diversity is almost limitless. There is snow skiing and backpacking in the nearby Cascade Mountains. Water skiing is just minutes away. White water float trips down rushing mountains steams are a common undertaking. Bike paths are everywhere, and there are almost 50,000 bikes in Eugene alone — equalling one bike for every two people. Dubbed Track City U.S.A., it's unquestionably the running capital of the world, and jogging trails abound.


Fishing is one of Oregon's most popular sports. The Pacific Ocean and deep-sea fishing for ocean salmon is an hour away. And, the

> rainbow trout greet anglers in the McKenzie every spring. Oregon is a fisherman's paradise, capable of measuring up to the wildest fish stories.

> On the ruggedly beautiful and uncrowded beaches of the Oregon Coast, beach campfires and nighttime hot dog roasts signal a pleasant good evening to splashing, Frisbee tossing and beach browsing of the day. There are oceanside crab feeds and beachcombing along Oregon's 400 miles of rugged shoreline. Private coves and inlets beg to be explored.

> Golf is played at a feverish pitch by young and old Oregonians alike. The state has more golf courses per capita than any other U.S. state.

> Every inch of the 400-mile coast line is publicly-owned. Oregonians live next to 227 state parks and 13 national forests.





72 OREGON

AUTZEN STADIUM



Oregon's Autzen Stadium, consistently ranked among the nation's top 10 venues to watch a college football game, saw record attendance figures for the sixth straight year.

Now in its 40th season, the facility, which originally was completed for a remarkable bargain of approximately \$2.5 million in 1967, underwent a \$90 million facelift prior to the 2002 season that not only added 12,000 seats and 32 luxury boxes to the stadium's south-side skyline, it improved the amenities that allow spectators to enjoy a better game-day experience in one of the loudest collegiate stadiums in the country. The renovation encompassed much-needed restroom and concession facilities, a 10,000-square foot entertainment center (Club at Autzen), widened walkway and concourse areas to better accommodate the increased capacity from 41,698 to 54,000 fans, as well as new ticket distribution centers and guest services windows to cater to the needs of its patrons.



The result was a record number of fans flocking to an athletic arena which has witnessed nearly five million fans walking through the turnstiles to watch Oregon football since 1987. Further emphasizing its popularity is the fact the Ducks have exceeded per-game seating capacity on a season basis 10 of the last 11 years and enter this season boasting of a school-record 42 consecutive sellouts.

The history of Autzen Stadium is rich. Former Athletic Director Leo Harris was successful in spearheading the drive to construct a modern and economical football theater to replace historic Hayward Field. Named in honor of Portland lumberman, sportsman and philanthropist Thomas J. Autzen, the stadium is situated on a 90-acre site adjacent to Eugene's Alton Baker Park. The site is immediately north of the Willamette River and is approximately one-quarter mile north of the main campus, easily accessible by a scenic footbridge.

Following Oregon's first outright Pacific-10 Conference championship in 1994, the athletic department named the playing surface of Autzen Stadium after its winningest football coach of all time, Rich Brooks.

Autzen's natural grass playing surface underwent its first facelift in 1969 with the installation of its first artificial turf. The surface was replaced in 1976 and a new covering of OmniTurf was installed before the 1984 campaign. The field was replaced with an OmniTurf surface prior to the 1991 season. In 2001, the

Pacific-10 Conference Attendance Percentage of Stadium Capacity (2005 Season)		
School (Capacity)	Avg.	% of Cap.
Oregon (54,000)	58,434	108.2%
USC (92,000)	90,812	98.7%
Oregon State (43,300)	42,190	97.4%
Arizona (56,002)	53,613	95.7%
California (67,537)	60,287	89.2%
Washington (72,500)	64,326	88.7%
Arizona State (71,706)	61,157	85.2%
Washington State (37,600)	31,109	82.7%
UCLA (91,500)	64,218	70.1%
Stanford (85,500)	43,550	50.9%

Ducks played on NexTurf before upgrading its surface to FieldTurf in 2002, which has polyethylene and polypropylene fibers designed to resist extreme temperature and weather conditions.

The skyline of Autzen Stadium also was first improved in 1981 with the addition of the Barker Stadium Club behind the east end zone. The facility provided the stadium with additional meeting space and functional surroundings for pregame activities prior to subsequent improvements.

One of the most significant improvements in the history of the athletics department was completed in time for the start of the 1988 season. The press box along the north rim of the stadium was relocated to the south side to make room for the \$2.3 million three-story skysuite complex. The project included the construction of 11 individual sky boxes along with a 460-seat master skysuite, with the revenue generated from the leases serving as the cornerstone for financing of the construction of the Len Casanova Athletic Center.

A \$4 million MegaVision four-color video display scoreboard was added to the skyline in 1998. Measuring 88 feet by 56 feet at its extreme points, the structure almost doubled the size of the previous scoreboard.

In the first game played at Autzen Stadium, nationally ranked Colorado defeated Oregon, 17-13, on Sept. 23, 1967, before a regional television audience. The program recorded its initial and only win in the first-year stadium that same season on Oct. 21 vs. Idaho, 31-6.

Since its opening, the Ducks have proceeded to accrue a home-field record 131-87-5 (.594), including a 45-9 (.907) ledger from the start of the 1997 season until now. Oregon established a new stadium record for consecutive victories with its 11th straight triumph coming by way of a thrilling triple-overtime win over USC in 1999, and extended that streak to a national-best of 23 wins in a row before Stanford curtailed the second-longest streak in conference history on Oct. 20, 2001 (49-42).

The program's 14 straight Pac-10 home wins during that tenure (1997-01) established a league record that was surpassed by USC (15, 2001-present) in 2004.

The Ducks went undefeated at Autzen Stadium for the first time ever with their 7-0 record in 1990 and since have duplicated the unbeaten feat in 1998, 1999 and 2000.

STADIUM RECORDS



INDIVIDUAL

(Oregon Best in Parenthesis if Not Record)

Most Yards Rushing—357, Rueben Mayes, Washington State, 10-27-84 (249, Bobby Moore vs. Utah, 9-18-71)

Most Rushing Attempts—41, Steve Broussard, Washington State, 10-7-89 (38, Reuben Droughns vs. Oregon State, 11-20-99; Bobby Moore vs. USC, 10-24-70)

- **Most Touchdowns Rushing**-5, Saladin McCullough vs. Arizona, 11-9-96
- Longest Run-85, Don Reynolds vs. Stanford, 10-21-72
- Most Pass Attempts—57, Ty Detmer, Brigham Young, 9-29-90 (55, Tony Graziani vs. Arizona State, 10-28-95)
- Most Pass Completions-36, Kellen Clemens vs. Washington, 10-15-05
- Best Completion Percentage—.882 (15-17), Kellen Clemens vs. Stanford, 10-25-03
- Most Yards Passing—536, Andrew Walter, Arizona State, 10-19-02 (443, Bill Musgrave vs. San Diego State, 9-8-90)
- Longest Pass—93, Carson Palmer Kareem Kelly, USC, 9-22-01 (90, Jason Maas Pat Johnson vs. Oregon State, 11-22-97)

Most Touchdowns Passing—6, Joey Harrington vs. Arizona State, 11-3-01

- Most Interceptions Thrown—5, Ty Detmer, Brigham Young, 9-29-90; Tom Tunnicliffe, Arizona, 11-20-82; Eric Olson vs. Colorado, 9-23-67
- Most Plays-67, John Hathoway, Idaho, 11-1-69 (59, Dan Fouts vs. Stanford, 9-26-70)
- Most Yards Total Offense—508, Andrew Walter, Arizona State, 10-19-02 (469, Bill Musgrave vs. San Diego State, 9-8-90)

Most Receptions—14, Reggie Williams, Washington, 11-16-02; Trevor Insley, Nevada, 9-18-99; Brad Muster, Stanford, 9-21-85 (11, Cristin McLemore vs. Stanford, 9-21-95; Cristin McLemore vs. Stanford,

- 11-13-93; Greg Bauer vs. Stanford, 11-13-76; Bob Newland vs. Air Force, 11-7-70)
- Most Yards Receiving-242, Tony Hartley vs. Washington, 11-7-98
- Most Touchdowns Receiving—4, Keenan Howry vs. Arizona State, 11-3-01
- Most Punt Returns—9, Harvey Winn vs. Arizona, 9-16-72
- Most Punt Return Yards—186, Keenan Howry vs. Stanford, 10-20-01
- Longest Punt Return—92, Thomas Henley, Stanford, 10-18-86 (87, Ronnie Harris vs. UNLV, 9-26-92)
- Most Kickoff Returns—9, Josh Moore, Idaho, 9-15-90 (7, Tony Cherry vs. Washington State, 10-27-84; Tony Cherry vs. Arizona State, 11-10-84)
 Most Kickoff Return Yards—240, Tony Cherry vs. Washington State,
- 10-27-84 Contraction Participation 240, 1019 Chemy Vis. Washington State
- Longest Kickoff Return-99, Jason Cooper vs. Nevada, 9-18-99

Best Punting Average—63.0, Josh Bidwell vs. Arizona State, 11-14-98

- Most Punts—12, Willie Lujan, Long Beach State, 9-10-88; Craig Schiller, Arizona, 11-20-82; Cameron Young, Texas Christian, 9-23-78 (11, Josh Bidwell vs. Arizona, 9-4-97; Henry Parks vs. Oregon State, 11-22-75; Alan Pitcaithley vs. UCLA, 11-15-69)
- Longest Punt— 80, Derek McLaughlin, Washington, 11-16-02 (76, Tommy Thompson vs. California, 11-7-92)

Most Field Goals Made—6, Paul Martinez vs. Montana, 9-10-05

- Most Field Goals Attempts—6, Paul Martinez vs. Montana, 9-10-05; Tommy Thompson vs. Arizona State, 10-3-92; Jim Breech, California, 10-11-75
- Longest Field Goal—56, Tommy Thompson vs. Washington, 10-17-92; Chris Sailor, UCLA, 10-17-97
- Most Interceptions—3, Steve Smith vs. USC, 9-22-01; Herman O'Berry vs. California, 11-7-92; Daryle Smith vs. BrighamYoung, 9-29-90; David Ortega, California, 10-31-87; Bob Green vs. San Jose State, 10-23-71
- Most Interception Yards—97, Kenny Wheaton vs. Washington, 10-22-94

Longest Interception—97, Kenny Wheaton vs. Washington, 10-22-94 Most Touchdowns—5, Saladin McCullough vs. Arizona, 11-9-96 Most Points Scored—30, Saladin McCullough vs. Arizona, 11-9-96

TEAM

(Oregon Best in Parenthesis if Not Record)

Most Points Scored—72 vs. Nevada, 9-18-99

- Fewest Points Allowed—0 vs. Stanford, 10-25-03; vs. Portland State, 9-21-02; vs. Stanford, 10-27-90; vs. Long Beach State, 9-10-88; by Oregon State, 11-21-87; by Oregon State, 11-19-83; vs. Pacific, 9-19-81; vs. Washington, 10-27-73
- Most Touchdowns—10 vs. Nevada, 9-18-99
- Most Rushing Attempts—91 by UCLA, 11-17-79 (76 vs. Oregon State, 11-24-79)
- Yards Rushing—524 by Washington State, 10-27-84 (399 vs. UNLV, 9-26-92)
- Fewest Yards Rushing-minus-47 by BYU, 9-27-90 (minus-2, vs. Washington, 10-22-83)
- Most Touchdowns Rushing—7 by UCLA, 11-8-75 (6 vs. Nevada, 9-18-99; vs. Arizona, 11-9-96; vs. Idaho, 9-15-90)
- Most Pass Attempts—58 vs. Washington State, 9-27-03; by Montana, 9-11-93; by Idaho, 11-1-69
- Most Pass Completions—37 vs. Washington, 10-15-05
- Most Yards Passing—559 by Arizona Štate, 10-19-02 (443 vs. San Diego State, 9-8-90)
- Fewest Yards Passing— -1 by Air Force, 10-20-79 (23 vs. San Jose State, 9-11-82)
- Most Touchdowns Passes—6 vs. Arizona State, 11-3-01; vs. Idaho, 11-1-69
- Most Interceptions Thrown-7 vs. Washington State, 9-27-03
- Most Plays—97 by UCLA, 11-17-79 (93 vs. Stanford, 9-23-95)
- Most Yards Total Offense—664 vs. Stanford, 9-26-98
- Fewest Yards Total Offense-97 vs. Washington, 10-8-77
- Most First Downs—33 vs. Colorado State, 9-14-96; vs. Utah State, 10-6-90; vs. Utah, 9-18-71
- First Downs Rushing—27 by UCLA, 11-8-75 (23 vs. Utah, 9-18-71)
- First Downs Passing—21 vs. Colorado State, 9-14-96; vs. Air Force, 11-7-70
- Most Punts—12 by Long Beach State, 9-10-88; by Arizona, 11-20-82; by Texas Christian, 9-23-78; vs. Oregon State, 11-22-75
- Most Yards Punting—557 by Michigan State, 9-20-80 (467 vs. Oregon State, 11-22-75)
- Most Punt Returns—9 vs. Arizona, 9-16-72
- Most Punt Return Yards-186 vs. Stanford, 10-20-01
- Most Kickoff Returns—10 vs. Washington State, 9-27-03; by Arizona State, 11-14-98

Most Kickoff Return Yards-280 vs. Washington State, 10-27-84

- Most Interceptions—7 by Washington State, 9-27-03 (6 vs. Washington, 10-27-73)
- Most Interception Yards—140 vs. Idaho State, 10-14-88
- Most Fumbles—11 by Washington, 10-25-69 (9 vs. Idaho, 11-1-69)
- Most Fumbles Lost—6 by USC, 10-28-72; vs. Washington State, 10-
- 14-72; by Washington, 10-25-69 Most Penalties—21 by
- USC, 9-25-99 (13 vs. Nevada, 9-18-99; vs. San Jose State, 9-19-98)
- Most Penalty Yards— 178 by USC, 9-25-99 (134 vs. Washington State, 10-3-70)

Keenan Howry holds the



stadium record for most TDs receiving (4).

AUTZEN ATTENDANCE



1967	
California	
Colorado*	
Utah	
Ohio State*	
Washington*	
Idaho*	
USC	
Washington State	
Stanford	
Oregon State*	
Total	
Average	
Home Total	
Home Average	

1371	
Nebraska	
Utah*	
Stanford	55,500
Texas	
USC	
Washington*	
San Jose State*	14,000
Washington State	
Air Force	
California*	18,500
Oregon State*	
Total	438,083
Average	
Home Total	
Home Average	

1971

Oklahoma	
San Jose State*	
Minnesota	
Washington	
California	
USC	
Lltob*	10500

1975

California	
USC	
Utah*	
Washington State	
UCLA*	
Stanford	
Oregon State*	
Total	
Average	
Home Total	
Home Average	

1968		
Colorado		
Stanford*		
Ohio State	70,191	
Washington		
Idaho*		
Utah*		
USC*		
Washington State*		
California		
Oregon State		
Total	351,305	
Average		
Home Total	115,750	
Home Average		

1972	
Missouri	
Arizona*	
Oklahoma	61,826
UCLA	
Washington	61,000
Washington State*	
Stanford*	
USC*	
California	
San Jose State*	
Oregon State	
Total	408,815
Average	
Home Total	140,200
Home Average	

1976

10/0		
Colorado State*		
USC*		
Utah		
Utah State*		
California		
Notre Dame		
Washington		
Washington State*		
UCLA		
Stanford*		
Oregon State		
Total		
Average		
Home Total	135,900	
Home Average		

1969	
Utah	
Stanford	
Washington State	
San Jose State*	
Air Force	
Washington*	
Idaho*	
Army*	
UCLA*	
Oregon State*	
Hawaii	
Total	
Average	
Home Total	
Home Average	

1973

Arizona State* 40,100
Air Force
Utah*
Michigan
California*
USC
Washington*
Washington State 19,800
UCLA*
Stanford
Oregon State*
Total
Average
Home Total
Home Average

1977

Georgia	45,000
Texas Christian	15,031
Wisconsin*	
Stanford	
Washington*	
USC	
Louisiana State	
Washington State	
UCLA*	
California*	15,000
Oregon State*	
Total	363,209
Average	
Home Total	129,341
Home Average	
-	

1970	
California*	
Illinois	
Stanford*	
Washington State*	
UCLA	
Idaho*	
USC*	
Washington	
Air Force*	
Army	
Oregon State	
Total	
Average	
Home Total	
Home Average	

1974

Nebraska	
Air Force*	
Utah	
Northwestern	30,481
California	
USC*	
Washington	52,500
Washington State*	
UCLA	
Stanford*	
Oregon State	32,156
Total	380,591
Average	
Home Total	96,000
Home Average	24,000

1978

Colorado	
USC*	
Texas Christian*	
Wisconsin	
California	
Brigham Young*	
Washington	
Washington State*	
UCLA	
Arizona*	
Oregon State*	
Total	408,660
Average	
Home Total	
Home Average	

Date 1-2-1995

1-1-1958

9-19-1987

9-10-1984

9-18-2004

10-6-1973

9-9-2000

11-10-2001

11-12-1949 9-27-1986

9-15-1879

9-14-1974

9-28-1985

10-17-1998

11-18-1961

Attendance

102,247 98,202

89,882

88,524

84,574

82,073

81,113

78,521

78,330

78,000

76,185 76,123

76,053

75,947

75,367

* Indicates Home Games

Au	tzen Stadium				-Time Venues
	Opponent	Attendance	Date		Opponent
1.	USC	+59,129	9-24-2005	1.	Penn State (Rose Bowl)
2.	Michigan	59,023	9-20-2003	2.	Ohio State (Rose Bowl)
З.	Oregon State	58,525	11-19-2005	З.	Ohio State (Columbus)
4.	UCLA	58,334	11-13-2004	4.	Ohio State (Columbus)
5.	California	58,309	11-5-2005	5.	Oklahoma (Norman)
6.	Washington	58,269	10-15-05	6.	Ohio State (Columbus)
7.	Arizona	58,237	10-16-2004	7.	Michigan (Ann Arbor)
8.	Arizona State	58,208	10-2-2004	8.	Wisconsin (Madison)
9.	Fresno State	58,201	9-17-2005	9.	UCLA (Los Angeles)
10.	Montana	58,169	9-10-2005	10.	California (Berkeley)
11.	Oregon State	58,102	11-22-2003	11.	Nebraska (Lincoln)
12.	Washington	58,101	10-30-2004	12.	Michigan State (East Lansing)
13.	Idaho	57,912	9-25-2004	13.	Nebraska (Lincoln)
14.	Stanford	57,627	10-25-2003	14.	Nebraska (Lincoln)
15.	Indiana	*57,550	9-11-2004	15.	UCLA (Los Angeles)
	+State of Oregon record	*Opening Day record			
All-time crowds in excess of 50,000 at Autzen: 26					

TOP CROWDS ALL-TIME

116 •	2006 Football Guide
-------	---------------------

AUTZEN ATTENDANCE

1979

Colorado	
Michigan State	
Washington*	
Purdue	
California*	
Arizona	
Air Force*	
Washington State	
Stanford	
UCLA*	
Oregon State*	
Total	
Average	
Home Total	
Home Average	

1983			
Pacific*			
Ohio State			
Houston*			
San Jose State			
California*			
Arizona			
Washington*			
Washington State			
UCLA*			
Stanford			
Oregon State*			
Total			
Average			
Home Total			
Home Average			

1987 Colorado..... .40,521 Ohio State Oregon State*..... 43,157 Average...... 45,658

1991	
Washington State*	
Texas Tech	
Utah	
USC*	
New Mexico State*	
California	
Washington	
Stanford*	
Arizona State	
UCLA	40,823
Oregon State*	
Total	
Average	43,550
Home Total	
Home Average	

* Indicates Home Games

1980	
Stanford*	
Kansas*	
Michigan State*	
Washington	
California	
USC*	
Nevada-Las Vegas*	
Washington State*	
UCLA	
Oregon State	
Arizona State	61,623
Total	430,106
Average	
Home Total	199,958
Home Average	

1984

1904			
23,044			
25,047			
40,500			
40,838			
29,581			
60,589			
24,874			
44,420			
23,262			
39,000			
379,661			
34,515			
154,314			
25,719			

1988

1 3 0 0		
Long Beach State*		
Washington State		
Stanford*		
San Diego State		
USC		
Idaho State*		
Washington*		
Arizona State*		
UCLA*		
Arizona		
Oregon State		
Hawaii		
Total	455,824	
Average		
Home Total		
Home Average		

1992

1552	
Hawaii*	32,650
Stanford	
Texas Tech*	
Nevada-Las Vegas*	
Arizona State*	
USC	
Washington*	
Washington State	
California*	
UCLA*	33,771
Oregon State	35,547
Wake Forest (Shreveport)	31,337
Total	
Average	34,917
Home Total	
HomeAverage	33,811

1981	
Fresno State	
Kansas	
Pacific*	
Washington*	40,695
Arizona State	63,935
Arizona*	
Air Force*	
UCLA*	
Washington State	
Stanford	
Oregon State*	
Total	364,260
Average	
Home Total	168,182
Home Average	

1985 Nebraska......75,947 San Diego State...... 15,432 San Jose State* 25,501

1989	
California*	
lowa	67,700
Stanford	
Arizona*	
Washington State*	
Washington	
Arizona State	
Long Beach State*	
Brigham Young	
UCLA	
Oregon State*	
Tulsa (Shreveport)	
Total	593,327
Average	
Home Total	197,916
Home Average	

1993

Colorado State	
Montana*	
Illinois	
California	
USC*	
Arizona State	
Washington	
Washington State*	
Arizona	
Stanford*	
Oregon State*	
Total	
Average	
Home Total	
Home Average	
9	

1982 Arizona State*..... ..23,127 San Jose State*......17,629 California......31,736 Notre Dame*......40,381

Washington State*	
Arizona [*]	
Oregon State	
Total	
Average	
Home Total	138,660
Home Average	

1986

1000		
San Jose State		
Colorado*		
Arizona*		
Nebraska		
USC		
Arizona State*		
Stanford*		
Washington		
California		
Washington State*		
Oregon State		
Total	414,123	
Average		
Home Total		
Home Average		

1990

San Diego State*	35,118
Idaho*	
Arizona	
Brigham Young*	
Utah State*	32,554
Washington	
Arizona State*	35,685
Stanford*	37,559
UCLA*	45,901
California	
Oregon State	
Colorado State (Anaheim)	41,450
Total	510,669
Average	
Home Total	261,476
Home Average	

1994

1334		
Portland State*		
Hawaii		
Utah*		
lowa*		
USC		
Washington State		
California*		
Washington*		
Arizona [*]		
Arizona State*		
Stanford		
Oregon State		
Penn State (Pasadena)	102,247	
Total	543,788	
Average		
Home Total	238,405	
Home Average		

JTZEN ATTENDANCE



1995	
Utah	
Illinois*	
UCLA	
Stanford*	45,237
Pacific*	
California	
Washington State*	
Arizona State*	
Washington	
Arizona	
Oregon State*	
Colorado (Dallas)	
Total	
Average	
Home Total	
Home Average	

1999

40,098
45,660
55,674
45,445
606,808

2003

Mississippi State	52,856
Nevada*	56,471
Arizona	40,462
Michigan*	59,023
Washington State*	
Utah	
Arizona State	
Stanford*	
Washington	
California*	
UCLA	
Oregon State*	
Minnesota (El Paso)	
Total	
Average	
Home Total	
Home Average	

2005

Houston	
Montana*	
Fresno State*	
USC*	
Stanford	
Arizona State	
Washington*	
Arizona	
California*	
Washington State	
Oregon State*	
Oklahoma*	
Total	602,125
Average	
Home Total	350,602
Home Average	

* Indicates Home Games

1996	
Fresno State	39,312
Nevada*	
Colorado State*	39,605
Washington State	30,124
Arizona State	54,618
UCLA*	45,779
Stanford	41,150
Washington*	
Arizona [*]	40,721
California*	
Oregon State	35,822
Total	452,796
Average	41,163
Home Total	251,770
Home Average	41,962

2000	
Nevada*	
Wisconsin	
ldaho*	
UCLA*	
Washington*	
USC	
Arizona*	
Arizona State	
Washington State	
California*	
Oregon State	
Texas (San Diego)	
Total	578,832
Average	
Home Total	
Home Average	

2004 Indiana*... ... 57,550 Oklahoma..... Arizona State*...... 58,208 Stanford.....

Total......603,950 Home Average 58,059

Arizona*	
Nevada	
Fresno State*	
Stanford	
Washington State*	
UCLA*	
Utah*	
USC	
Washington	
Arizona State	
Oregon State*	
Air Force (Las Vegas)	
Total	
Average	
Home Total	

1997

2001	
Home Average	41,213
Home Total	247,277

2001	
Wisconsin*	
Utah*	
USC*	
Utah State	
Arizona	
California	
Stanford*	
Washington State	
Arizona State*	
UCLA	
Oregon State*	
Colorado (Tempe)	
Total	
Average	
Home Total	
Home Average	
0	,

1998	
Michigan State*	43,634
Texas-El Paso	
San Jose State*	
Stanford*	43,948
Washington State	
UCLA	
USC*	45,807
Arizona	
Washington*	
Arizona State*	
Oregon State	
Colorado (Honolulu)	
Total	524,991
Average	
Home Total	
Home Average	

2002

20	02
Mississippi State*.	
Fresno State*	
ldaho*	
Portland State*	
Arizona	
UCLA	
Arizona State*	
USC*	
Stanford*	
Washington State	
Washington*	
Oregon State	
Wake Forest (Sea	ttle)
Total	
Average	
Home Averag	e

Attendance Marks

Most Attendance 10-Game Season (home and away)-355,823 in 1962 Most Attendance 11-Game Season (home and away)-603,950 in 2004 Most Attendance 12-Game Season (home and away)-606,808 in 1999 Most Attendance 13-Game Season (home and away)-716,390 in 2003 Best Average Season (home and away)-55,107 in 2003 Most Home Attendance Season (5 Games)-207,569 in 1991 Most Home Attendance Season (6 Games)-348,352 in 2004 Most Home Attendance Season (7 Games)-261,476 in 1990 Most Home Attendance Season (8 Games)-450,730 in 2002 Best Average Season (home)-58,059 in 2004 Most Attendance Game-102,247 vs. Penn State, 1995 Rose Bowl Most Attendance Game, Hayward Field-23,500 vs. Oregon State, 1949 Most Attendance Game, Multnomah Stadium-37,263 vs. Washington, 1959 Most Attendance Game, Autzen Stadium-59,023 vs. Michigan, 2003 Most Attendance Game, Autzen Stadium (pre-2002)-47,612 vs. Washington, 1992

Oregon's Annual Season Attendance

1947-193,600	1967-285,725	1987-502,237†
1948-350,600†	1968-351,305	1988-455,824@
1949-347,611	1969-319,192†	1989-593,327@
1950-199,377	1970-381,478†	1990-510,669@
1951-169,870	1971-438,083†	1991-479,055†
1952-168,916	1972-408,815†	1992-419,007@
1953-180,939	1973-410,809†	1993-447,208†
1954-232,179	1974-380,591†	1994-543,788#
1955-221,676	1975-344,703†	1995-555,411@
1956-247,749	1976-350,717†	1996-452,796†
1957-332,773†	1977-363,309†	1997-536,126@
1958-292,402	1978-408,660†	1998-524,991@
1959–204,783	1979-486,638†	1999-606,808@
1960-281,163†	1980-430,106†	2000-578,832@
1961-297,282	1981-364,260†	2001-570,207@
1962-355,723	1982-353,127†	2002-679,963#
1963-250,496†	1983-396,256†	2003-716,390#
1964-265,294	1984-379,661†	2004-603,950†
1965-238,813	1985-417,592†	2005-602,125@
1966–264,593	1986-414,123†	
tindicates 11 gam	ec.	
@indicates 12 gam		

#indicates 13 games







PACIFIC-10 CONFERENCE OFFICE 800 South Broadway, Suite 400 Walnut Creek, CA 94596 925-932-4411 · FAX 925-932-4601 http://www.pac-10.org

Tom Hansen, Commissioner Christine Hoyles, Assistant Commissioner Jim Muldoon, Assistant Commissioner Duane Lindberg, Assistant Commissioner Mike Matthews, Assistant Commissioner Ben Jay, Assistant Commissioner Ron Barker, Assistant Commissioner Chris Dawson, Assistant Commissioner David Hirsch, Assistant Public Relations Director Verle Sorgen, Coordinator of Football Officiating



Entering the 2006-07 season, the Pacific-10 Conference continues to uphold its tradition as the "Conference of Champions."® Pac-10 members have claimed an incredible 138 NCAA team titles over the past 16 seasons, for an average of more than eight championships per academic year.

of the Pac-10's success, as those 138 team

titles have come in 24 different men's and

Even more impressive is the breadth



Hansen

women's sports. The Pac-10 has led the nation in NCAA Championships 40 of the last 46 years and finished second five times. Spanning nearly a century of outstanding athletics achievement,

the Pac-10 has captured 351 NCAA titles (251 men's, 100 women's), far outdistancing the runner-up Big Ten Conference's 205 titles.

The Conference's reputation is further proven in the annual United States Sports Academy Directors' Cup competition, the prestigious award that honors the best overall collegiate athletics programs in the country. STANFORD continued its remarkable run in the 2005-06 season, winning its 12th consecutive Directors' Cup. In the 2005-06 competition, seven of the Top-25 Division I programs were Pac-10 members: No. 1 STANFORD, No. 2 UCLA, No. 6 CALIFORNIA, No. 9 USC, No. 10 ARIZONA, No. 13 ARIZONA STATE and No. 17 WASHINGTON. The Pac-10 landed six programs in the Top-15, three more than the second-place SEC (3).

The Pac-10 captured nine NCAA titles in 2005-06 to lead the nation. It should be noted that the Pac-10 total does not include CALIFORNIA's national championship in rugby or men's crew, as they are not counted as NCAA titles. The Pac-10 led the nation with the most NCAA titles in women's sports with six.

NCAA team champions from the Pac-10 in 2005-06 came from UCLA (men's volleyball and women's water polo), STANFORD (women's cross country and women's tennis), ARIZONA (softball), CALIFORNIA (women's rowing), USC (men's water polo), WASHINGTON (women's volleyball) and OREGON STATE (baseball). The Pac-10 also had runners-up in six NCAA Championship events: men's basketball (UCLA), women's soccer (UCLA), women's golf (USC), women's outdoor track and field (USC), men's swimming and diving (ARIZONA) and women's indoor track and field (STANFORD). The Trojans also competed in the BCS National Championship Game, but football is not recognized as an NCAA title. Overall, the Conference had 15 teams finish in the top three at NCAA Championship events.

Participation in the postseason was a common occurrence for the Conference in 2005-06. Of the 22 sports sponsored by the Pac-10, 18 witnessed at least half its teams participating in NCAA or other postseason action. The men sent 56 of a possible 92 teams into the postseason (60.8 percent), while the women sent 61 of a possible 100 teams (61.0 percent).

The Pac-10 experienced continued success in football as the league sent five teams to bowl games. USC claimed its fourth consecutive Pac-10 crown, capping its 12-1 season with a berth in the BCS National Championship game. Overall, the Pac-10 went 3-2 in postseason bowl games with ARIZONA STATE, CALIFORNIA, OREGON and UCLA also earning bowl appearances. USC tailback Reggie Bush won the Heisman Trophy, the third Trojan to win the award in four years. USC and OREGON found themselves ranked in the Top-15 in the nation at the conclusion of the season, finishing second and 12th, respectively (AP and USA Today).

The Pac-10 also showed its worth on the basketball court, as it sent four teams into the NCAA Men's Basketball Championship. UCLA advanced to the national championship game, falling just short to Florida in the finals. The Bruins captured both the Pac-10 regular season championship and the Pacific Life Pac-10 Tournament crown. On the women's side, six teams competed in the NCAA Tournament for the first time in Conference history. STANFORD reached the Elite Eight for the third straight year, while UCLA picked up its first-ever State Farm Pac-10 Tournament Trophy.

The Conference continued its dominance in softball as seven teams earned trips to NCAA regional play, the most out of any conference in the nation. ARIZONA claimed its seventh national title with a two-game sweep of Northwestern in the championship series. It marked the 18th









Barker



Stanford

Arizona State.....

Arizona.....

Oregon

California.....

Washington..... 4

.....6

.3



Hoyles

120 • 2006 Football Guide

Muldoon

Matthews

Jay

Dawson

Sorgen

national championship by a Pac-10 team since 1982. With a 15-5 Conference record, UCLA picked up the 2006 Pac-10 crown, while earning the overall No. 1 seed in the NCAA Division I Softball Championship. OREGON STATE claimed the 2006 NCAA Division I Baseball Championship, earning the school's first national title since a 1961 cross country championship. The Beavers became the first team in College World Series history to lose twice in Omaha and win the national title. In addition, OSU was the first truly Northern-based school to win the series since Ohio State in 1966.

The Conference also swept NCAA volleyball and water polo honors. WASHINGTON captured the women's volleyball title, while UCLA garnered the men's volleyball hardware. Water polo might as well have been labeled Conference play as USC defeated STANFORD to claim the national title on the men's side and UCLA took care of USC to capture the women's championship. Rowing proved to be another showcase of Pac-10 talent, as CALIFORNIA claimed both the NCAA women's title and the men solidified their title dreams with an IRA championship.

On the men's side, Pac-10 members have won 251 NCAA team championships, far ahead of the the 190 claimed by the runner-up Big Ten. Men's NCAA crowns have come at a phenomenal rate for the Pac-10 - 15 basketball titles by five schools (more than any other conference). 49 tennis titles, 45 outdoor track and field crowns, and 25 baseball titles. Pac-10 members have won 25 of the last 37 NCAA titles in volleyball, 32 of the last 47 in water polo, and 20 total swimming and diving national championships.

Individually, the Conference has produced an impressive number of NCAA men's individual champions as well, claiming 1,127 NCAA individual crowns.

On the women's side, the story is much the same. Since the NCAA began conducting women's championships 25 years ago, Pac-10 members have claimed at least four national titles in a single season on 17 occasions. Overall, the Pac-10 has captured 100 NCAA women's crowns, easily outdistancing the Southeastern Conference, which is second with 66. Pac-10 members have dominated a number of sports, winning 18 softball titles, 17 tennis crowns, 11 of the last 16 volleyball titles, 11 of the last 17 trophies in golf and eight in swimming and diving.

Pac-10 women athletes shine nationally on an individual basis as well, having captured an unmatched 464 NCAA individual titles, an average of more than 18 champions per season.

The roots of the Pacific-10 Conference go back nearly 90 years to December 15, 1915, when the Pacific Coast Conference (PCC) was founded at a meeting at the Oregon Hotel in Portland, Ore. Original membership consisted of four schools - the University of California at Berkeley, the University of Washington, the University of Oregon, and Oregon State College (now Oregon State University). All still are charter members of the Conference.

Pacific Coast Conference play began in 1916. One year later, Washington State College (now Washington State University), was accepted into the Conference, and Stanford University joined in 1918.

In 1922, the PCC expanded to eight teams with the admission of the University of Southern California and the University of Idaho. Montana joined the Conference in 1924, and in 1928, the PCC grew to 10 members with the addition of UCLA.

The Pacific Coast Conference competed as a 10-team league until 1950, with the exception of 1943-45, when World War II curtailed intercollegiate athletic competition to a minimum. In 1950, Montana resigned from the Conference and joined the Mountain States Conference. The PCC continued as a nine-team Conference through 1958.

In 1959, the PCC was dissolved and a new Conference was formed - the Athletic Association of Western Universities. Original AAWU membership consisted of California, Stanford, Southern California, UCLA, and Washington. Washington State became a member in 1962, while Oregon and Oregon State joined in 1964. In 1968, the name Pacific-8 Conference was adopted.

Ten years later, on July 1, 1978, the University of Arizona and Arizona State University were admitted and the Pacific-10 Conference became a reality. In 1986-87, the league took on a new look, expanding to include 10 women's sports.

Currently, the Pac-10 sponsors 11 men's sports and 11 women's sports. Additionally, the Conference is a member of the Mountain Pacific Sports Federation (MPSF) in four other men's sports and two other women's sports.

Edwin N. Atherton was named the Conference's first Commissioner in 1940. He has been succeeded by Victor O. Schmidt (1944), Thomas J. Hamilton (1959), Wiles Hallock (1971), and current Commissioner Thomas C. Hansen in 1983.

The Pacific-10 Conference offices are located 25 miles east of San Francisco in Walnut Creek, Calif.

ALL-TIME NCAA TITLES WON BY PAC-10 SCHOOLS Women

1.

2

З.

4.

5.

6.

8.

Men USC. .73 2 UCLA..... 70 З. Stanford......57 California......22 4. 5. Arizona State.....10 7. Arizona......5 8. 9.



CONFERENCE STATISTICS

TOTAL OFFENSEG1. Leinart, Matt USC (12)132. Brink, Alex WSU (19)113. Olson,Drew UCLA124. Moore, Matt OSU105. Carpenter, Rudy ASU96. Stanback,Isaiah WASH117. Edwards, Trent STAN118. Harrison,Jerome WSU119. Ayoob, Joe CAL1110. Bush, Reggie USC13	-	36 38 106 28 -48 3 100 29 -9 29 353 2 153 19 900 36	ISS I 815 890 198 711 273 136 934 0 707 0	PLAYS 482 413 428 416 270 364 352 308 312 202	385 299 315 261 226 248 208 190 176	1 6 0 1 4 9 7 0 5	YDS/G 296.2 272.4 262.5 261.1 251.6 226.3 189.7 172.7 160.5 133.8
PASSING EFFICIENCYA1. Carpenter, Rudy ASU (1)2. Olson,Drew UCLA (5)3. Leinart, Matt USC (8)4. Brink, Alex WSU5. Edwards, Trent STAN6. Stanback,Isaiah WASH7. Moore, Matt OSU8. Ayoob, Joe CAL	9 12 13 11 11 11 10 11	COMP 156 242 283 204 168 143 211 125	INT. 2 6 8 13 7 6 19 14	PCT 68.4 64.0 65.7 57.1 62.7 54.2 59.4 49.2	YDS 2273 3198 3815 2890 1934 2136 2711 1707	TD 17 34 28 24 17 9 11	RAT 175.0 161.6 157.7 140.0 139.0 128.8 123.1 114.1
RUSHING 1. Harrison, Jerome WSU (3) 2. Bush, Reggie USC (4) 3. Lynch, Marshawn CAL (7) 4. Bernard, Y. OSU (9) 5. White, LenDale USC 6. Bell, Mike ARIZ 7. Forsett, Justin CAL 8. Drew, Maurice UCLA 9. Herring, Keegan ASU 10. Whitehead, T. ORE	G 11 13 10 11 13 11 12 12 12 11	ATT 308 200 196 299 197 200 132 186 158 156	YDS 1900 1740 1246 1322 1302 955 995 914 870 675	0 0 6 1 2 2 9 4 0	VG 6.2 8.7 6.4 4.4 6.6 4.8 7.6 4.9 5.5 4.4	TD 16 16 10 13 24 5 6 13 6 4	TDS/G 172.7 133.8 124.6 120.1 100.2 86.5 83.2 76.2 72.5 61.7
RECEPTIONS 1. Hass, Mike OSU (2) 2. Jarrett, Dwayne USC (13) 3. Hagan, Derek ASU (22) 4. Hill, Jason WSU 5. Williams,D. ORE Burgess, Rudy ASU 7. Lewis,Marcedes UCLA 8. Finley,James ORE 9. Thomas, Mike ARIZ Whitehead,T. ORE	G 11 13 12 10 12 12 12 12 12 11 11	NO 90 91 77 62 59 59 58 57 52 52	YDS 1533 1274 1210 1099 1059 659 74 577 77 490	2 4 7 9 5 1 1 1	TD Y 6 16 8 13 10 4 10 2 5 4	 PC 63 61 59 80 61 49 40 30 75 42 	CPG 8.18 7.00 6.42 6.20 4.92 4.92 4.83 4.75 4.73 4.73
RECEIVING YARDS 1. Hass, Mike OSU (1) 2. Hill, Jason WSU (3) 3. Hagan, Derek ASU (10) 4. Jarrett, Dwayne USC (13) 5. Williams,D. ORE (27) 6. Smith, Steve USC 7. Thomas, Mike ARIZ 8. Lewis,Marcedes UCLA 9. Bradford, Mark STAN 10. McCullum, J. STAN	G 11 10 12 13 12 13 11 12 10 9	NO 90 62 77 91 59 60 52 58 37 36	YDS 1533 1097 1210 1274 1059 957 777 74 609 539	2 7 0 4 9 7 1 1 9	6 1 13 1 8 1 16 1 10 1 5 1 5 1 10 1 6 1	 PC 7.0 7.7 5.7 4.0 7.9 5.9 4.8 2.8 6.5 5.0 	YPG 139.3 109.7 100.8 98.0 88.2 73.6 70.1 61.8 60.9 59.9
ALL-PURPOSE YARDS 1. Bush, Reggie USC (1) 2. Harrison, Jerome WSU (3) 3. Lynch, Marshawn CAL (9) 4. Drew, Maurice UCLA (13) 5. Bernard, Y. OSU (16) 6. Hass, Mike OSU (22) 7. Richardson, T. ASU 8. Steptoe, S. ARIZ 9. Burgess, Rudy ASU 10. White, LenDale USC	G 13 11 10 12 11 11 11 10 12 13	RUSH 1740 1900 1246 914 1321 18 56 73 644 1302	REC 478 206 125 453 316 1532 495 493 655 219	PR 179 0 427 0 0 337 221 0 0	KOR 493 7 271 69 0 629 484 160 0	YDS 2890 2113 1642 1863 1637 1550 1517 1271 1459 1521	YPG 222.3 192.1 164.2 155.2 148.8 140.9 137.9 127.1 121.6 117.0
SCORING 1. White, LenDale USC (2) 2. Drew,Maurice UCLA (8) 3. Harrison,Jerome WSU (11) 4. Martinez,Paul ORE (12) 5. Serna, Alexis OSU (13) 6. Danelo, Mario USC (17) 7. Bush, Reggie USC (20) 8. Medlock,Justin UCLA 9. Hill, Jason WSU 10. Bernard, Y. OSU	G 13 12 11 9 11 13 13 11 10 11	TD 26 20 17 0 0 19 0 13 14	XPT 0 0 26 32 83 0 50 0 0 0	FG 0 0 19 23 11 0 13 0 0	PTS 156 120 102 83 101 116 114 89 78 84	PPG 12.0 10.0 9.3 9.2 9.2 8.9 8.8 8.1 7.8 7.6	

INTERCEPTIONS 1. Gipson, Aaron ORE (1) 2. Hughes, D. CAL (16) 3. Piscitelli, S. OSU Johnson, M. ARIZ	G 12 12 11	NO 7 5 4	YDS 117 159 74 45	TD 1 1 1	IPG 0.58 0.42 0.36 0.36	
5. Phinisee,Justin ORE Bing, Darnell USC 7. Cason,Antoine ARIZ Williams, Jamar ASU Harrison, B. STAN Teems, Alex WSU	12 12 11 11 11 11	4 3 3 3 3	206 119 40 22 0 0	0 1 0 0 0	0.33 0.33 0.27 0.27 0.27 0.27 0.27	
FIELD GOALS 1. Martinez, Paul, ORE (1) 2. Serna, Alexis, OSU (2) 3. Sgroi, Michael, STAN 4. Justin Medlock, UCLA 5. Evan Knudson, WASH 6. Mario Danelo, USC 7. Ainsworth, J. ASU 8. Nick Folk, ARIZ Tom Schneider, CAL 10. Nick Folk, ARIZ	G 9 11 11 11 13 12 11 12 11	FGM 19 23 15 13 11 11 9 8 9 7	FGA 24 28 23 17 15 12 11 13 16 11	PCT 79.2 82.1 65.2 76.5 73.3 91.7 81.8 61.5 56.2 63.6	AVG 2.11 2.09 1.36 1.18 1.00 0.85 0.75 0.73 0.75 0.64	
PUNTING 1. Folk, Nick ARIZ 2. Paulescu, Sam OSU (22) 3. Douglas, Sean WASH 4. Lonie, David CAL 5. Malone, Tom USC 6. Ottovegio, Jay STAN 7. Basler, Kyle WSU 8. Perez, Aaron UCLA	G 11 11 11 12 12 11 11 12	NO 22 56 51 61 32 67 50 54	YDS 983 2406 2175 2559 1335 2723 2029 2157	AVG 44.7 43.0 42.6 42.0 41.7 40.6 40.6 39.9		
KICKOFF RETURNS 1. Stewart, J. ORE (1) 2. Rushing, T.J. STAN (15) 3. Richardson, T. ASU (16) 4. Steptoe, S. ARIZ 5. Herron, Lamar OSU 6. Bursey, Lorenzo WSU 7. Johnson, J. ORE 8. Markey, Chris UCLA 9. Lewis, Roy WASH 10. Lynch, Marshawn CAL	G 10 11 11 10 11 10 13 12 10 10	NO 12 21 23 19 22 19 13 17 12 13	YDS 404 575 629 484 534 446 298 383 257 271	TD 2 2 0 0 0 0 0 0 0 0 0 0 0 0 0 0 0 0 0	AVG 33.7 27.4 27.3 25.5 24.3 23.5 22.9 22.5 21.4 20.8	
PUNT RETURNS 1. Drew, Maurice UCLA (1) 2. Richardson, T. ASU (7) 3. Mixon, Tim CAL (9) 4. Phinisee, Justin ORE (22) 5. Steptoe, S. ARIZ (24) 6. Bush, Reggie USC 7. Rushing, T.J. STAN 8. Stroughter, S. OSU	G 12 11 12 12 10 13 11	NO 15 22 24 25 20 18 14 26	YDS 427 337 357 289 221 179 128 170	TD 3 2 1 1 1 1 0 0	YPR 28.5 15.3 14.9 11.6 11.1 9.9 9.1 6.5	LONG 81 84 79 69 63 84 20 29
TACKLES 1. Bray, Trent OSU (16) 2. Benjamin, Evan WASH (24) 3. Robinson, Dale ASU 4. Ellison, Keith OSU 5. Catanese, Zach ASU 6. Brooks, Darrell ARIZ 7. Lobendahn, Joe WASH	G 11 12 11 12 11 12 11 9	UA 38 65 74 56 62 62	A T 78 44 41 43 45 31	OTAL 116 109 115 99 107	10.5 9.9 9.6 9.0 8.9	3.5 3.5 4.0 5.0 2.0
 Trucks, Anthony ORE Havner, Spencer UCLA Frampton, Eric WSU 	12 12 11	46 62 66 52	30 37 33 35	93 76 99 99 87	8.5 8.4 8.2 7.9	0.0 2.0 11.0 2.0 1.0
 Trucks, Anthony ORE Havner, Spencer UCLA 	12 12	62 66	30 37 33	76 99 99	8.4 8.2 7.9	2.0 11.0 2.0

(Numbers in Parenthesis is National Ranking)

University of Oregon • 121

CONFERENCE STATISTICS



RUSHING DEFENS 1. Oregon State (17 2. California (24) 3. USC 4. Oregon 5. Washington 6. WSU 7. Stanford 8. Arizona State 9. Arizona 10. UCLA		G 11 12 13 12 11 11 11 12 11		SH 885 28 44 19 44 33 93 40 520	11 14 16 16 15	07 77 89 16 57 21	AVG 3.1 3.3 3.8 3.9 3.8 3.8 4.0 4.4 4.6 5.4	1 1 1 1 1 2 2 2 1	D 3 5 7 2 4 4 3 0 8 9	YDS/G 108.0 119.2 130.5 133.9 143.4 153.5 156.0 179.8 183.7 232.8
PASSING DEFENS 1. Oregon 2. Arizona 3. USC 4. UCLA 5. California 6. Washington 7. Stanford 8. Arizona State 9. WSU 10. Oregon State	E G 12 11 13 12 12 12 11 11 12 11 11	ATT 443 341 452 411 454 379 388 413 413 383	CMP 252 200 270 244 254 253 236 246 245 202	INT 23 12 22 8 15 9 12 12 10 12	PC 56 58 59 59 55 66 60 59 59 52	.9 26 .7 24 .7 29 .4 28 .9 28 .8 30 .8 31 .6 34 .3 31	DS 85 76 95 24 84 33 45 68 80 86	AVG 6.1 7.3 6.6 6.9 6.4 8.0 8.1 8.4 7.7 8.6	TD 22 13 18 19 14 24 21 21 27 31	YDS/G 223.8 225.1 230.4 235.3 240.3 275.7 285.9 289.0 289.1 298.7
TOTAL DEFENSE 1. Oregon 2. California 3. USC 4. Oregon State 5. Arizona 6. Washington 7. Stanford 8. WSU 9. UCLA 10. Arizona State	G 1 12 12 13 11 11 11 11 11 12 12	RUSH 1607 1430 1697 1188 2021 1577 1716 1689 2793 2157	268 288 299 328 247 303 314 318 282	5 4 5 6 6 3 5 0 4	LYS 850 882 896 768 781 798 821 857 931 906	YDS 4292 4314 4692 4474 4495 4610 4865 5615 5625		G .0 .9 .2 .8 .8 .8 .8 .9 .7 .0 .2	TD 34 29 35 44 31 38 44 41 48 41	YDS/G 357.7 359.5 360.9 406.7 408.8 419.1 441.9 442.6 468.1 468.8
SCORING DEF. 1. California 2. USC 3. Oregon 4. Arizona 5. Arizona State 6. Stanford Washington 8. WSU 9. Oregon State 10. UCLA	G 12 13 12 11 12 11 11 11 11 11	TD 31 38 35 36 44 46 41 44 48 53	XP 2) 27 34 35 35 43 37 37 39 44 48	(PD) 1 1 1 2 0 2 0 1	XP 0 0 0 0 0 0 0 0 0 0	FG 13 11 11 16 6 18 13 11 14	SAF 0 0 2 1 1 1 0 0 0 0	2 2 2 3 3 3 3 3 3 3 3	FS 54 97 78 90 59 37 37 46 65	AVG 21.2 22.8 23.2 26.4 29.9 30.6 30.6 31.5 33.2 34.2
FIRST DOWNS 1. USC 2. Arizona State 3. Oregon 4. UCLA 5. Washington State 6. California 7. Oregon State 8. Arizona 9. Stanford 10. Washington	2		G 13 12 12 12 11 12 11 11 11 11	RUSI 17 9 8 10 10 13 7 6 6	3 3 5 5 5 1 8 6	PASS 179 201 164 136 132 97 153 109 116 104	PEN 24 19 26 23 19 19 19 27 19 27	-)))))	TAL 376 313 270 262 256 251 243 214 201 192	
PUNT RETURNS 1. UCLA (1) 2. California (5) 3. Arizona State (8) 4. Washington State 5. Oregon 6. Arizona 7. USC 8. Oregon State 9. Stanford 10. Washington	2		G 12 12 12 11 12 11 13 11 11	RET 19 28 26 27 32 21 22 31 27 18		YDS 475 438 389 314 360 227 190 232 178 110	TD 3 2 2 1 1 1 1 0 1 0	2 1 1 1 1	VG 5.0 5.0 1.6 1.2 0.8 8.6 7.5 6.6 6.1	
THIRD-DOWN CON 1. Arizona (21) 2. Oregon 3. USC 4. California 5. Oregon State 6. UCLA 7. Arizona State 8. Washington State 9. Washington 10. Stanford		SION	DEFEN	ISE		G 11 12 13 12 11 12 12 11 11	CONV 52 66 65 74 61 72 68 71 68 71 69 78		ATT 154 183 178 201 157 182 170 174 155 172	PCT 33.8 36.1 36.5 36.8 38.9 39.6 40.0 40.8 44.5 45.3

(Numbers in Parenthesis is National Ranking)



PENALTIES 1. Stanford 2. Washington 3. California 4. UCLA 5. Arizona 6. USC 7. WSU 8. Oregon 9. Oregon State 10. Arizona State		G 11 12 12 11 13 11 12 11 12	NO 56 68 69 76 73 92 74 96 98 114	YDS 443 556 620 624 581 812 699 868 868 982	Α	VG/G 40.3 50.5 51.7 52.0 52.8 62.5 63.5 72.3 78.9 81.8	
FIELD GOALS 1. USC 2. Oregon State 3. Arizona State 4. UCLA 5. Washington 6. Oregon 7. Stanford 8. WSU Arizona 10. California		G 13 11 12 12 11 12 11 11 11 11	FG 11 23 9 13 11 23 15 14 7 9	ATT 12 28 11 17 15 33 23 22 11 16	PCT .917 .821 .818 .765 .733 .697 .652 .636 .636 .636 .562		
PUNTING G 1. WSU (17) 11 2. Stanford (21) 11 3. Oregon State (22) 11 4. Arizona 11 5. UCLA 12 6. California 12 7. Washington 11 8. Oregon 12 9. Arizona 12 10. USC 13	NO. Y 51 67 58 61 54 61 53 50 58 33	ARDS 2073 2723 2411 2741 2157 2559 2187 1832 2146 1373	AVG 40.6 41.6 44.9 39.9 42.0 41.3 36.6 37.0 41.6	RE 13 200 344 15 22 27 22 28 37	7 2.7 3 2.0 8 3.6 3 5.6 6 2.9 0 5.2 9 5.3 3 4.5 7 4.9	AVG 3 7 5 10 4 7 6 1 5 2	NET/P 36.8 36.6 36.3 36.0 35.6 34.4 33.7 31.8 30.3 29.1
OB SACKS 1. WSU (12) 2. Stanford (20) California USC 5. Oregon 6. Washington UCLA 8. Arizona 9. Arizona State Oregon State	1 1 1 1 1 1 1 1 1 1	G 1 2 3 2 1 2 1 2 1 2 1	SA	CKS 34 32 32 31 25 25 24 22 22	YA	RDS 169 212 198 193 212 159 139 126 147 159	
OB SACKS ALLOWED 1. Washington State 2. USC (18) 3. Oregon 4. Arizona 5. California 6. UCLA 7. Washington 8. Oregon State 9. Arizona State 10. Stanford	1 1 1 1 1 1 1 1 1	G 1 3 2 1 2 2 1 1 2 2 1 1 2 1	SA	18 18 20 21 23 26 27 32 36 42	YA	RDS 113 106 105 141 119 132 153 226 222 298	
TURNOVER MARGIN GAINE			LOS				
G FU 1. USC (2) 13 2. Oregon (10) 12 3. ASU (23) 12 4. UCLA 12 5. Stanford 11 6. Washington 11 7. WSU 11 8. California 12 9. Arizona 11 10. OSU 11	JM INT 16 22 9 23 15 12 14 8 9 12 8 9 9 10 6 15 7 12 10 12	38 32 27 22 21 17 19 21 21 21 21 21 21	FUM 7 9 10 9 12 11 10 12 13	INT 10 10 11 6 8 8 13 17 16 23	TOT 17 19 20 16 17 20 24 27 28 36	MAR +21 +13 +7 +6 +4 -3 -5 -6 -9 -14	PER/G 1.62 1.08 0.58 0.50 0.36 -0.27 -0.45 -0.50 -0.82 -1.27
TIME OF POSSESSIO1. Oregon State (4)2. USC3. Stanford4. Arizona State5. California6. Oregon7. Arizona8. UCLA9. Washington10. Washington State	1 1 1 1 1 1 1 1 1	G 1 2 2 2 2 1 2 1 1	36 40 33 35 35 35 32 34 30	TAL 0:18 2:46 0:13 7:57 4:30 3:13 3:19 5:16 5:39 4:20	AV 3 3 2 2 2 2 2 2 2 2 2 2 2 2 2 2 2 2 2	G./G 2:45 0:58 0:01 9:49 9:32 9:26 9:23 8:46 7:47 7:40	

CONFERENCE STATISTICS

2005 TOP SINGLE-GAME INDIVIDUALS

RUSHING 294 260 260	Reggie Bush, USC vs. Fresno State (11/19/05) Jerome Harrison, WSU vs. UCLA (10/15/05) Reggie Bush, USC vs. UCLA (12/3/05)
RUSHING TDS 4 3	LenDale White USC vs. Arizona (10/8/05) Eight Tied
PASSING YDS 531 510	Alex Brink, Washington State at. Oregon State (10/1/05) Drew Olson, UCLA vs. Arizona State (11/12/05)
RECEPTIONS 11	Eight Tied
RECEIVING YARD 240 200	S Jason Hill, Washington State at California (10/22/05) Dwayne Jarrett, USC vs. Washington State (10/29/05)
RECEIVING TDS	Five tied
TOTAL OFFENSE 515 501	Alex Brink, Washington State at Oregon State (10/1/05) Drew Olson, UCLA vs. Arizona State (11/12/05)
2005 T	OP ONE-GAME TEAM OUTINGS
POINTS 70 66	USC vs. Arkansas (9/17/05) USC vs. UCLA (12/3/05)
RUSHING 430 373	USC vs. UCLA (12/3/05) USC at Arizona State (10/1/05)
PASSING 531 510	Washington State at. Oregon State (10/1/05) UCLA vs. Arizona State (11/12/05)
TOTAL OFFENSE 773 745	Arizona State vs. Northwestern (9/17/05) USC vs. Washington State (10/29/05)
200	95 PAC-10 LONGEST PLAYS
RUSHING 80 76	Jerome Harrison, Washington State vs. Idaho (9/1/05) Reggie Bush, USC vs. Arkansas (9/17/05)
PASS 91 80	Drew Olson, UCLA vs. Arizona State (11/12/05) Alex Brink, Washington State at California (10/22/05)
KICK RETURN 97 93	Jonathan Stewart, Oregon vs. Montana (9/11/05) T.J. Rushing, Stanford at Navy (9/10/05)
PUNT RETURN 87 76	Michael Bumpus, Washington State at Nevada (9/9/05) T. Richardson, Arizona State vs. USC (10/1/05)
PASSING 531 510 TOTAL OFFENSE 773 745 200 RUSHING 80 76 PASS 91 80 KICK RETURN 97 93 PUNT RETURN 87	 Washington State at. Oregon State (10/1/05) UCLA vs. Arizona State (11/12/05) Arizona State vs. Northwestern (9/17/05) USC vs. Washington State (10/29/05) D5 PAC-10 LONGEST PLAYS Jerome Harrison, Washington State vs. Idaho (9/1/05) Reggie Bush, USC vs. Arkansas (9/17/05) Drew Olson, UCLA vs. Arizona State (11/12/05) Alex Brink, Washington State at California (10/22/05) Jonathan Stewart, Oregon vs. Montana (9/11/05) T.J. Rushing, Stanford at Navy (9/10/05) Michael Bumpus, Washington State at Nevada (9/9/05)



2005 ALL-CONFERENCE TEAM

Offense

First Team OB Matt Leinart, Sr., USC RB Reggie Bush, Jr., USC RB Jerome Harrison, Sr., WR Mike Hass, Sr., Oregon State WR Derek Hagan, Sr., Arizona State WR Dwayne Jarrett, So., USC TE Marcedes Lewis, Sr., UCLA OL Ryan Kalil, Jr., USC OL Taitusi Lutui, Sr., USC OL Taitusi Lutui, Sr., USC OL Marvin Philip, Sr., California OL Sam Baker, So., USC OL Ryan O'Callaghan, Sr., California

Defense First Team

DL Frostee Rucker, Sr., USC DL Frostee Rucker, Sr., USC DL Haloti Ngata, Jr., Oregon DL Brandon Mebane, Jr., California DL Lawrence Jackson, So., USC LB Keith Ellison, Sr., Oregon State LB Dale Robinson, Sr., Arizona State LB Trent Bray, Sr., Oregon State LB Spencer Havner, Sr., UCLA CB Justin Phinisee, Sr., Oregon CB Daymeion Hughes, Jr., California S Darnell Bing, Jr., USC S Darrell Brooks, Sr., Arizona S Donnie McCleskey, Sr., California

Specialists First Team

PK Alexis Serna, So., Oregon State P Sam Paulescu, Sr., Oregon State KOR Terry Richardson, Jr., Arizona State PR Maurice Drew, Jr., UCLA ST Timi Wusu, Sr., Stanford ST Byron Storer, Jr., California

Second Team OB Drew Olson, Sr. UCLA RB LenDale White, Jr. USC RB Maurice Drew, Jr. UCLA WR Jason Hill, Jr., Washington State

- WR Demetrius Williams, Sr., Oregon TE Troy Bienemann, Sr., WSU OL Nick Mihlhauser, Sr., WSU OL Enoka Lucas, Jr., Oregon OL Fred Matua, Jr., USC
- OL Grayling Love, Grad., Arizona State
- OL Aaron Merz, Sr., California

Second Team

DL Copeland Bryan, Sr., Arizona DL Mkristo Bruce, Jr., WSU DL Sir Henry Anderson, Sr., Oregon State DL Nu'u Tafisi, Jr., California LB Anthony Trucks, Sr., Oregon LB Desmond Bishop, Jr., California LB Joe Lobendahn, Sr., Washington CB Aaron Gipson, Sr., Oregon CB Antoine Cason, So., Arizona S Scott Ware, Sr., USC S J.D. Nelson, Jr., Oregon

Second Team

PK Justin Medlock, Jr., UCLA P Danny Baugher, Sr., Arizona KOR T.J. Rushing, Sr., Stanford PR Reggie Bush, Jr., USC ST Derrick Doggett, So., Oregon State

Oregon Honorable Mention: ROV Patrick Chung, Fr.; OB Kellen Clemens, Sr.; TE Tim Day, Sr.; WR James Finley, Jr.; DE Devan Long, Sr.; OT Max Unger, Fr.; TB Terrence Whitehead, Sr.

Offensive Player of the Year: Reggie Bush, TB, Jr., USC Pat Tillman Co-Defensive Players of the Year: Haloti Ngata, DT, Jr., Oregon Dale Robinson, MLB, Sr., Arizona State Co-Freshmen of the Year: Jeremy Perry, OG, Oregon State Michael Thomas, WR, Arizona Co-Coaches of the Year: Pete Carroll, USC; Karl Dorrell, UCLA

2005 ALL-ACADEMIC TEAM

Offense

ſeam				
Name	School	Yr.	GPA	Major
Alex Brink	WSU	So.	3.56	Sports Management
Ty Eriks	Washington	Sr.	3.73	Neurobiology
Brandon Hancock	USC	Jr.	3.89	Communication
Cody Ellis	Washington	So.	3.68	Sociology
Moey Mutz	ASU	Grad.	3.05	Kinesiology
Troy Bienemann	WSU	Sr.	3.73	Comm./Finance
Jason Burke	ASU	Jr.	3.90	Business Finance
Chris Joseph	UCLA	So.	4.00	Undeclared
Grayling Love	ASU	Grad.	3.46	Business Finance
Brent Newhouse	Stanford	Jr.	3.74	Economics
Josiah Vinson	Stanford	Sr.	3.49	English
	Name Alex Brink Ty Eriks Brandon Hancock Cody Ellis Moey Mutz Troy Bienemann Jason Burke Chris Joseph Grayling Love Brent Newhouse	NameSchoolAlex BrinkWSUTy EriksWashingtonBrandon HancockUSCCody EllisWashingtonMoey MutzASUTroy BienemannWSUJason BurkeASUChris JosephUCLAGrayling LoveASUBrent NewhouseStanford	NameSchoolYr.Alex BrinkWSUSo.Ty EriksWashingtonSr.Brandon HancockUSCJr.Cody EllisWashingtonSo.Moey MutzASUGrad.Troy BienemannWSUSr.Jason BurkeASUJr.Chris JosephUCLASo.Grayling LoveASUGrad.Brent NewhouseStanfordJr.	NameSchoolYr.GPAAlex BrinkWSUSo.3.56Ty EriksWashingtonSr.3.73Brandon HancockUSCJr.3.89Cody EllisWashingtonSo.3.68Moey MutzASUGrad.3.05Troy BienemannWSUSr.3.73Jason BurkeASUJr.3.90Chris JosephUCLASo.4.00Grayling LoveASUGrad.3.46Brent NewhouseStanfordJr.3.74

Defense


First 1	leam				
Pos.	Name	School	Yr.	GPA	Major
DL	Chris Horn	Stanford	Jr.	3.32	Undeclared
DL	Kenneth Lombard	UCLA	RFr.	3.56	Undeclared
DL	Matt McClernan	Stanford	Sr.	3.43	Anthropology
DL	Babatunde Oshinowo	Stanford	Sr.	3.13	Electrical Engineering
LB	Andy Darkins	OSU	So.	3.83	History
LB	Ryan Foltz	California	Grad.	3.59	Education/Business
LB	Kevin Schimmelmann	Stanford	Sr.	3.47	Sociology/Economics
DB	Darrell Brooks	Arizona	Grad.	3.00	Public Administration
DB	Keenan Lewis	OSU	RFr.	3.07	Undeclared
DB	Brandon Ting	USC	Jr.	3.76	Am. Stud. and Eth.
DB	Ryan Ting	USC	Jr.	3.90	Am. Stud. and Eth.

Specialists First Team							
PK	Name	School	Yr.	GPA	Major		
	Jesse Ainsworth	ASU	Jr.	3.58	Justice Studies		
	David Lonie	California	Sr.	3.19	American Studies		

Oregon Second Team: Aaron Knowles, Jr., P Oregon Honorable Mention: ROV Patrick Chung, Fr.; QB Kellen Clemens, Sr.; TE Tim Day, Sr.; WR James Finley, Jr.; DE Devan Long, Sr.; OT Max Unger, Fr.; TB Terrence Whitehead, Sr.

2005 PACIFIC-10 CONFERENCE STANDINGS

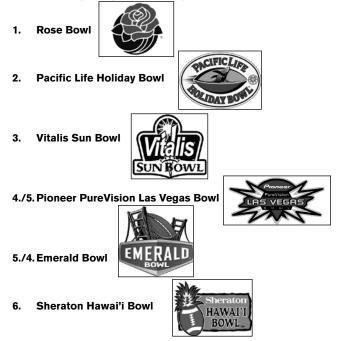
	С	All Games								
	w	L	Pts	Орр	Pct	w	L	Pts	Орр	Pct
1.USC	8	0	383	149	1.000	12	1	638	297	.923
2. Oregon	7	1	278	189	.875	10	2	414	268	.833
3. UCĽA	6	2	271	306	.750	10	2	469	410	.833
4. California	4	4	243	190	.500	8	4	295	254	.667
Arizona State	4	4	251	247	.500	7	5	442	359	.583
Stanford	4	4	180	241	.500	5	6	269	237	.455
7. Oregon State	3	5	195	261	.375	5	6	293	365	.455
8. Arizona	2	6	173	220	.250	3	8	252	290	.273
9. Washington State	1	7	227	292	.125	4	7	368	346	.364
Washington	1	7	169	275	.125	2	9	237	337	.182



Haloti Ngata 2005 Co-Defensive Player of the Year

SELECTION PROCEDURE

The Pac-10 has arrangements with six bowl partners. The lineup is led by the Rose Bowl, which is the destination for the Pac-10 champion, unless said champion is ranked No. 1 or No. 2 in the final Bowl Championship Series rankings. If that were the case, the Pac-10 champion would play in the BCS National Championship Game, which this year will be played in Arizona following the Tostitos Fiesta Bowl. Regardless of the disposition of the Pac-10 champion, a second Pac-10 team may be selected for an at-large berth in the Bowl Championship Series in any given year.



ROSE BOWL SELECTION PROCEDURES

If a Conference team is ranked No. 1 or No. 2 in the Bowl Championship Series (BCS) ranking system, it shall participate in the National Championship Game, which this year is the Rose Bowl. If that is not the case, the following procedures will determine the Pacific-10 Tostitos Fiesta Bowl representative. That representative shall be the Conference's team with the best won-lost percentage record in Conference games. If, however, records in Conference games of two or more members are identical, determination of the BCS bowl representative shall be as follows:

A. Two-Team Tie

If the tied teams played one another, the winner of that game shall be the Tostitos Fiesta Bowl representative.

If they did not play one another, then each team's record against the team occupying the highest position in the final regular season standings that each team has played shall be compared, with the procedure continuing down through the standings until one team gains an advantage.

If the teams remain tied after comparing their records throughout the standings, the team with the highest ranking in the final BCS standing shall be the Tostitos Fiesta Bowl representative.

If a tie remains, the team most recently earning Rose Bowl or Bowl Championship Series automatic selection shall be eliminated.

B. Multiple-Team Ties

When three or more teams are tied in Conference play, if one has defeated all others, it shall be the Tostitos Fiesta Bowl representative. If that is not the case, a team defeated by all other tied teams shall be eliminated and the apporpriate two-team or multiple-team selection procedures will be utilized.

If more than two teams are still tied, each team's record against the team occupying the position in the final regular season standings that each team has played shall be compared, with the procedure continuting.

2006-	-07 BOWL	SCHEDULE			
Tue.	Dec. 19	San Diego County Credit Union Poinsettia Bowl	Mountain West vs. At-Large	ESPN 2	5:00 p.m.
Wed.	Dec. 20	GMAC Bowl (Mobile, AL)	C-USA vs. MAC /WAC	ESPN	5:00 p.m.
Thu.	Dec. 21	Pioneer Pure Vision Las Vegas Bowl	Mountain West vs. Pac-10	ESPN	5:00 p.m.
Fri.	Dec. 22	New Orleans Bowl	Sun Belt vs. C-USA	ESPN 2	5:00 p.m.
Sat.	Dec. 23	Birmingham Bowl (AL)	Big East vs. C-USA	ESPN 2	10:00 a.m.
		New Mexico Bowl (Albuquerque)	WAC vs. Mountain West	ESPN	1:30 p.m.
		Fort Worth Bowl (TX)	C-USA vs. Mountain West	ESPN	5:00 p.m.
Sun.	Dec. 24	Sheraton Hawaii Bowl (Honolulu)	Pac-10 vs. WAC	ESPN	5:00 p.m.
Tue.	Dec. 26	Motor City Bowl (Detroit)	MAC vs. Big Ten	ESPN	4:30 p.m.
Wed.	Dec. 27	Emerald Bowl (San Francisco)	Pac-10 vs. ACC	ESPN	5:00 p.m.
Thu.	Dec. 28	Independence (Shreveport, LA)	Big 12 vs. SEC	ESPN	1:30 p.m.
		Pacific Life Holiday Bowl (San Diego)	Pac-10 vs. Big 12	ESPN	5:00 p.m.
Fri.	Dec. 29	Gaylord Hotels Music City Bowl (Nashville, TN)	SEC vs. ACC	ESPN	10:00 a.m.
		Vitalis Sun Bowl (El Paso)	Pac-10 vs. Big 12/Big East/Notre Dame	CBS	11:00 a.m.
		AutoZone Liberty Bowl (Memphis, TN)	C-USA vs. SEC	ESPN	1:30 p.m.
		Insight Bowl (Tempe, AZ)	Big Ten vs. Big 12	NFL	4:30 p.m.
		Champs Sports (Orlando, FL)	ACC vs. Big 10	ESPN	5:00 p.m.
Sat.	Dec. 30	Meineke Car Care Bowl (Charlotte, NC)	ACC vs. Big East/Navy	ESPN	10:00 a.m.
		Mastercard Alamo (San Antonio, Texas)	Big Ten vs. Big 12	ESPN	1:30 p.m.
		Chick-fil-A Peach Bowl (Atlanta)	ACC vs. SEC	ESPN	5:00 p.m.
Sun.	Dec. 31	MPC Computers Bowl (Boise, ID)	ACC vs. WAC	ESPN	4:30 p.m.
Mon.	Jan. 1	Outback Bowl (Tampa, FL)	Big Ten vs. SEC	ESPN	8:00 a.m.
		AT&T Cotton Bowl Classic (Dallas)	Big 12 vs. SEC	FOX	8:30 a.m.
		Toyota Gator Bowl (Jacksonville, FL)	ACC vs. Big 12/Big East/Notre Dame	CBS	10:00 a.m.
		Capital One Bowl (Orlando, FL)	SEC vs. Big Ten	ABC	10:00 a.m.
		Rose Bowl presented by Citi (Pasadena, CA)	BCS (Pac-10) vs. BCS (Big 10)	ABC	2:00 p.m.
-		Tostitos Fiesta Bowl (Tempe, AZ)	BCS (Big 12) vs. BCS (At-Large)	FOX	5:30 p.m.
Tues.	Jan. 2	FedEx Orange Bowl (Miami)	BCS (ACC) vs. BCS (At-Large)	FOX	5:00 p.m.
Wed.	Jan. 3	Allstate Sugar Bowl (New Orleans)	BCS (SEC) vs. BCS (At-Large)	FOX	5:00 p.m.
Sat.	Jan. 6	International Bowl (Toronto, Canada)	Big East vs. MAC	ESPN 2	9 :00 a.m.
Mon.	Jan. 8	BCS National Championship (Phoenix, AZ)	BCS #1 vs. BCS #2	FOX	5:00 p.m.
	-				

TU APPEARANCES



Date		Opponent (Outcome)	Network (Coverage)	Date	
2005	S1	@Houston (W, 38-24)	ESPN2 (National)	1995	S9
	S17	Fresno State (W, 37-34)	Turner (National)		S16 S23
	S24 08	USC (L, 45-13) @Arizona State (W, 31-17)	ABC (Regional) FOX (National)		014
	N5	California (W, 27-20, ot)	ABC (Regional)		021
	N12	@WSU (W, 34-31)	FOX (National)		N11
	N19	Oregon State (W, 56-14)	FOX (National)		N18
	D29	^Oklahoma (L, 17-14)	ESPN (National)		J1
2004	S18	@Oklahoma (L, 31-7)	ABC (Regional)	1994	01
	02 N6	Arizona State (L, 28-13) @California (L, 28-27)	TBS (National) ABC (Regional)		022 029
	N13	UCLA (L, 34-26)	ABC (Regional)		N12
	N20	@Oregon State (L,50-21)	FOX (National)		N19
2003	A30	@Mississippi St. (W, 42-34)	ESPN2 (National)		J2
	S13	@Arizona (W, 48-10)	TBS (National)	1993	09
	S20	Michigan (W, 31-27)	ABC (Regional)		N20
	S27	WSU (L, 55-16)	ABC (Regional)	1992	S12
	03	@Utah (L, 17-13)	ESPN2 (National)		010 017
	O11 N1	@Arizona State (L, 59-14) @Washington (L, 42-10)	ABC (Regional) TBS (National)		D31
	N8	California (W, 21-17)	TBS (National)	1991	S7
	D31	Minnesota (L, 31-30)	CBS (National)		S28
2002	A31	Mississippi State (W, 36-13)			012
	S7	Fresno State (W, 28-24)	FOX (National)		N16
	05	@Arizona (W, 31-14)	FOX (National)	1990	S29
	012	@UCLA (W, 31-30)	ABC (Regional)		020
	026 N9	USC (L, 44-33) @WSU (L, 32-21)	ABC (Regional)	1989	D29 S9
	N16	Washington (L, 42-14)	ABC (Regional) ABC (Regional)	1909	S30
	D30	^^Wake Forest (L, 38-17)			07
2001	S1	Wisconsin (W, 31-28)	ABC (Regional)		021
	S22	USC (W, 24-22)	FOX (National)		D16
	06	@Arizona (W, 63-28)	FOX (National)	1988	N5
	022	Stanford (L, 49-42)	ABC (Regional)	1985	A21
	027 N2	@WSU (W, 24-17)	ABC (Regional)	1984	013 N3
	N3 N10	Arizona State (W, 42-24) @UCLA (W, 21-20)	FOX (National) ABC (Regional)	1980	N1
	D1	Oregon State (W, 17-14)	ABC (National)	1977	01
	J1	^^Colorado (W, 38-16)	ABC (National)	1974	S21
2000	S9	@Wisconsin (L, 27-23)	ABC (Regional)	1973	S23
	S23	UCLA (W, 29-10)	FOX (National)		N10
	S30	Washington (W, 23-16)	ABC (Regional)	1971	S25
	014	@USC (W, 28-17)	ABC (Regional)	1967	S23
	021 028	Arizona (W, 14-10) @ ASU (W, 56-55, 2ot)	FOX (National) ABC (Regional)	1965 1963	O30 O19
	N18	@Oregon State (L, 23-13)	ABC (Regional)	1900	D3
	D29	^Texas (W, 35-30)	ESPN (National)	1962	020
1999	S2	@Michigan State (L, 27-20)	ESPN (National)	1960	D17
	S25	USC (W, 33-30, 3ot)	FOX (National)	1958	J1
	02	@Washington (L, 34-20)	FOX (National)	1955	08
	09	@UCLA (L, 34-29)	FOX (National)	1954	016
	023 N6	@Arizona (W, 44-41) Washington State (W, 52-10)	FOX (National)	1953	S19
	N20	Oregon State (W, 25-14)	FOX (National)		
	D31	++Minnesota (W, 24-20)	CBS (National)	2005	PAC-10 TE
1998	S5	Michigan State (W,48-14)	ABC (Regional)		10 Conference
	017	@UCLA (L, 41-38)	ABC (Regional)		joined by TBS
	024	USC (W, 17-13)	FOX (Regional)		ve coverage of F
	031	@Arizona (L, 38-3)	FOX (Regional)		over the air, while
	N7 NO 1	Washington (W, 27-22) @Oregon State (L, 44-41)	ABC (Regional)	audienc	e. In addition, TI
	N21 D25	*Colorado (L, 51-43)	FOX (National) ABC (National)		e, giving the Pa
1997	S4	Arizona (W, 16-9)	FOX (National)		ames involving F
	S27	@Stanford (L, 58-49)	FOX (National)		addition to the
	05	UCLA (L, 39-31)	FX (Cable)	umes m	ay present gam
	025	@USC (L, 24-22)	FOX (National)		
	N15	@ASU (L, 52-31)	FOX (Regional)		
4000	D20	**Air Force (W, 41-13)	ESPN2 (National)		
1996	S21	@WSU (L, 55-44) @Arizona State (L_48-97)	ABC (Regional)		TBC)
	S28 O5	@Arizona State (L, 48-27) UCLA (L, 41-22)	FOX (National) FOX (National)		SPORTS
	026	Washington (L, 33-14)	ABC (Regional)		
	N16	California (W, 40-23)	FOX (National)		
		· · · ·	-		

	Opponent	Network
	(Outcome)	(Coverage)
9	Illinois (W, 34-31)	Prime (Cable)
516	@UCLA (W, 38-31)	ABC (Regional)
523	Stanford (L, 28-21)	Prime (Cable)
014	@California (W, 52-30)	Prime (Cable)
021	Washington State (W, 26-7)	Prime (Cable)
J11	@Arizona (W, 17-13)	ABC (Regional)
118	Oregon State (W, 12-10)	Prime (Cable)
1	***Colorado (L, 38-6)	CBS (National)
)1	@USC (W, 22-7)	Prime (Cable)
)22	Washington (W, 31-20)	ABC (Regional)
)29	Arizona (W, 10-9)	ABC (Regional)
112	@Stanford (W, 55-21)	Prime (Cable)
119	@Oregon State (W, 17-13)	ABC (Regional)
2	****Penn State (L, 38-20)	ABC (National)
)9	USC (L, 24-13)	Prime (Cable)
120	Oregon State (L, 15-12)	Prime (Cable)
512	@Stanford (L, 21-7)	ABC (Regional)
010	@USC (L, 32-10)	Prime (Cable)
017	Washington (L, 24-3)	Prime (Cable)
031	*****Wake Forest (L, 39-35)	ESPN (National)
57	Washington State (W, 40-14)	
528	USC (L, 30-14)	ESPN (National)
012	@California (L, 45-7)	ABC (Regional)
116	@UCLA (L, 16-7)	ABC (Regional)
529	Brigham Young (W, 32-16)	ABC (Regional)
020	Arizona State (W, 27-7)	Prime (Cable)
029	+Colorado State (L, 32-31)	Mizlou (Regional)
<u>59</u>	California (W, 35-19)	Prime (Cable)
30	Arizona (W, 16-10)	Prime (Cable)
)7	0	Prime (Cable)
)21	@Arizona State (W, 27-7)	Prime (Cable)
)16 15	*****Tulsa (W, 27-24)	Mizlou (Regional)
N5	UCLA (L, 16-6)	ABC (Regional)
121	@WSU (W, 42-39)	WTBS (Cable)
)13 3	USC (L, 19-9) @UCLA (L, 41-12)	Metrosports (Cable)
13	WSU (W, 20-10)	Metrosports (Cable)
)1	@Stanford (L, 20-10)	ABC (Regional) ABC (Regional)
521	Air Force (W, 27-23)	ABC (Regional)
523	@Air Force (L, 24-17)	ABC (Regional)
V10	UCLA (L, 27-7)	ABC (Regional)
\$25	@Stanford (L, 38-17)	ABC (Regional)
523	Colorado (L, 17-13)	ABC (Regional)
)30	Idaho (W, 17-14)	NBC (Regional)
)19	@Arizona (W, 28-12)	CBS (Regional)
)3	++So. Methodist (W, 21-14)	NBC (Regional)
)20	@Air Force (W, 35-20)	CBS (Regional)
)17	+++Penn State (L, 41-12)	NBC (National)
1	****Ohio State (L, 10-7)	NBC (National)
)8	Colorado (L, 13-6)	NBC (Regional)
) 16	#USC (L, 24-14)	ABC (National)
519	@Nebraska (L, 20-12)	NBC (National)
	(2, 20, 2)	


2005 PAC-10 TELEVISION AGREEMENTS

Pacific-10 Conference television partners ABC Sports and FOX Sports Net will be joined by TBS Superstation for the fourth year in a row to provide extensive coverage of Pac-10 football in 2004. ABC will televise 14 Pac-10 games over the air, while Fox Sports Net will air 12 contests to a national cable audience. In addition, TBS Superstation will air six games to its national cable audience, giving the Pac-10 a total of 18 games on national cable. Additional away games involving Pac-10 teams will be televised by ESPN, ESPN2 and NBC. In addition to the Conference television packages, individual schools at times may present games on local over-the-air or cable entities.













1 Stanford

September 2, 12:30 p.m. (PDT) Autzen Stadium (Eugene, Ore.)

Location: Stanford, Calif. President: Dr. John Hennessy Nickname: Cardinal Stadium: Stanford (85,500) Field Surface: Natural Grass Conference: Pacific-10 Enrollment: 13,075 Colors: Cardinal & White Offense: Multiple Defense: 3-4 2005 Record: 5-6 League Record/Finish: 4-4, t-4th Final 2005 Rank: None Lettermen Returning/Lost: 46-19 First Football Season: 1891 Last Bowl Appearance: 2001 (Seattle)

Athletics Director: Bob Bowlsby (650-723-4596)

Media Relations Office Telephone: 650-723-4418 Senior Assistant Athletic Director: Gary Migdol (home: 408-243-4322) Mailing Address: Arrillaga Family Sports Center, Stanford, CA 94305-6150 E-Mail: gmigdol@stanford.edu Fax: 650-725-2957 Press Box Phone: 650-723-4418

Head Coach: Walt Harris (Pacific, ⁶8) Football Office Telephone: 650-723-4511 Best Time to Call Weekdays: 9-10 a.m. (PST) Record at Stanford: 5-6 (1 year) Career Head Coaching Record: 68-74 (12 years) Record vs. Oregon: 0-1





Walt Harris

Trent Edwards

Assistant Coaches, Offense: Tom Freeman (line), Buzz Preston (running backs), Doug Sams (line/tackles), Tucker Waugh (receivers).

Assistant Coaches, Defense: A. J. Christoff (coordinator/secondary), Jason Hammerschmidt (outside linebackers), Darrell Patterson (inside linebackers), Dave Tipton (line).

Top Returning Rushers: 1. Jason Evans 72-268 (1td), 2. Anthony Kimble 66-264 (2td). Top Returning Passer: 1. Trent Edwards 168-268-1934-7 (17td). Top Returning Receiver: Mark Bradford 37-609. (6td). Top Returning Scorer: 2. Mark Bradford 6-0-0-36.

Offensive Starters Returning (10): FL Mark Bradford, RT John Cochran, RT Jeff Edwards, QB Trent Edwards, RG Alex Fletcher, FB Nick Frank, RB Anthony Kimble, C Tim Mattran, TE Matt Traverso, LT Allen Smith, LG Josiah Vinson.

Defensive Starters Returning (6): SS Brandon Harrison, FS Trevor Hooper, NT Gustav Rydstedt, CB Nick Sanchez, ILB Mike Silva, OLB Udeme Udofia. Specialists Returning (1): P Jay Ottovegio.

2006 Schedule	2005 Results (5-6)
Sept. 2 @OREGON	Stanford 41, @Navy 38
Sept. 9 @San Jose State	UC Davis 20, @Stanford 17
Sept. 16 Navy	Oregon 44, @Stanford 20
Sept. 23 WASHINGTON STATE	Stanford 24, @Washington State 21
Sept. 30 @UCLA	Stanford 20, @Arizona 16
Oct. 7 @Notre Dame	@Stanford 45, Arizona State 35
Oct. 14 ARIZONA	@UCLA 30, Stanford 27
Oct. 21 @ARIZONA STATE	@USC 51, Stanford 21
Nov. 4 USC	Stanford 20, @Oregon State 17
Nov. 11 @WASHINGTON	California 27, @Stanford 3
Nov. 18 OREGON STATE	Notre Dame 38, @Stanford 31
Dec. 2 @CALIFORNIA	

Series Record: Stanford leads, 43-25-1



2 Fresno State

September 9, 7 p.m. (PDT) Bulldog Stadium (Fresno, Calif.)

Location: Fresno, Calif. President: Dr. John D. Wielty Nickname: Bulldogs Stadium: Bulldog (41,031) Field Surface: Natural Grass Conference: Western Athletic Enrollment: 20,389 Colors: Bulldog Red & Blue Offense: Multiple Defense: 4-3 2005 Record: 8-5 League Record/Finish: 6-2/t-2nd Final 2005 Rank: None Lettermen Returning/Lost: 49/16 First Football Season: 1921 Last Bowl Appearance: 2005 (Liberty)

Athletics Director: Thomas Boeh 559-278-2643

Media Relations Office Telephone: 559-278-2509 Director: Steve Weakland (home: 559-437-0523) Mailing Address: 5305 Campus Drive, North Gym Room 153, Fresno, CA 93740 E-Mail: sweaklan@csufresno.com Fax: 559-278-4689 Press Box Phone: 559-278-5951

Head Coach: Pat Hill (UC Riverside, '73) Football Office Telephone: 559-278-3015 Best Time to Call Weekdays: 11 a.m. (PST) Record at Fresno State: 72-43 (9 years) Career Head Coaching Record: Same Record vs. Oregon: 0-3





Pat Hill

Marcus McCauley

Assistant Coaches, Offense: John Baxter (asst. hc/receivers/spec. teams), Steve Hagan (coordinator), Tim Simons (tight ends), Derek Frazier (line), Tim Skipper (backs). Assistant Coaches, Defense: Dan Brown (coordinator), Kerry Locklin (line), Tom Mason (linebackers), Randy Stewart (secondary).

Top Returning Rushers: 4. Paul Williams 9-83 (0td), 6. Shannon Dorsey 9-33 (0td). Top Returning Passer: 2. Tom Brandstater 6-13-49-1 (1td). Top Returning Receiver: 1. Joe Fernandez 46-561 (8td). Top Returning Scorer: 2. Clint Stitser 0-10-29-59.

Offensive Starters Returning (8): LG Ryan Wendell, C Kyle Young, RG Cole Popovich, RT Chris Denman, FB Roshon Vercher, WR Joe Fernandez, WR Paul Williams, TE Bear Pascoe.

Defensive Starters Returning (8): DE Tyler Clutts, NT Louis Leonard, DE Marlon Brisco, OLB Marcus Riley, MLB Dwayne Andrews, OLB Alan Goodwin, CB Marcus McCauley, SS Josh Sherley.

Specialists Returning (2): P Mike Lingua, PK/P Kyle Zimmerman.

2006	Sch	edule	2005 Results (8-5)
Sept.	1	NEVADA	@Fresno State 55, @Weber State 17
Sept.	9	Oregon	@Oregon 37, Fresno State 34
Sept.	16	@Washington	@Fresno State 44, Toledo 14
Sept.	30	Colorado State	Fresno State 37, @New Mexico State 7
Oct.	7	@UTAH STATE	@Fresno State 53, Utah State 21
Oct.	14	HAWAI'I	Fresno State 40, @Idaho 10
Oct.	21	@LSU	Fresno State 27, @Hawai'i 13
Nov.	1	@BOISE STATE	@Fresno State 45, San Jose State 7
Nov.	11	NEW MEXICO STATE	@Fresno State 27, Boise State 7
Nov.	18	IDAHO	@USC 50, Fresno State 42
Nov.	24	@LOUISIANA TECH	@Nevada 38, Fresno State 35
Dec.	2	SAN JOSE STATE	Louisiana Tech 40, @Fresno State 28
			Tulsa 31, Fresno State 24
			(Liberty Bowl)

Series Record: Oregon leads, 4-2-0



3 Oklahoma September 16, 12:30 p.m. (PDT) Autzen Stadium (Eugene, Ore.)

Location: Norman, Okla. President: David L. Boren Nickname: Sooners Stadium: Memorial Stadium Field Surface: Natural Grass Conference: Big 12 Enrollment: 31,400 Colors: Crimson & Cream

Offense: Multiple Defense: Multiple 2005 Record: 8-4 League Record/Finish: 6-2/ T-2nd Final 2005 Rank: 22 Lettermen Returning/Lost: 64/12 First Football Season: 1895 Last Bowl Appearance: 2006 (Holiday)

Athletics Director: Joe Castiglione

Media Relations Office Telephone: (405) 325-8231

Director: Kenny Mossman Mailing Address: 180 W Brooks, Norman, OK, 73019 E-Mail: kmossman@ou.edu Fax: (405) 325-7623 Press Box Phone: (405) 325-3116

Head Coach: Bob Stoops (lowa, '83) Football Office Telephone: (405) 325-2345 Best Time to Call Weekdays: Mon.-Wed. Mornings Record at Oklahoma: 75-16 (7 years) Career Head Coaching Record: Same Record vs. Oregon: 2-0





Bob Stoops

Rhett Bomar

Assistant Coaches, Offense: Kevin Wilson (coordinator/tight ends/fullbacks), Cale Gundy (backs), Kevin Sumlin (co-coordinator/backs), Josh Heupel (quarterbacks), James Patton (line).

Assistant Coaches, Defense: Brent Venables (assoc. head coach/coordinator/ linebackers), Bobby Jack Wright (asst. head coach/co-coordinator/secondary), Jackie Shipp (line), Chris Wilson (ends).

Top Returning Rushers: 1. Adrian Peterson 221-1207 (14td), 3. Jacob Gutierrez 48-262 (2td), Rhett Bomar 89-393 (4td). Top Returning Passer: 1. Rhett Bomar 308-167-10 (10td). Top Returning Scorer: 1. Adrian Peterson 14-0-0-84.

Offensive Starters Returning (11): QB Rhett Bomar, OL Branndon Braxton, OL Jon Cooper, TE Joe Jon Finley, RB Jacob Gutierrez, WR Juaquin Iglesias, WR Malcolm Kelly, Del J.D. Quinn, OL Chris Messner, RB Adrian Peterson, QB/WR Paul Thompson.Defensive Starters Returning (11): DE C.J. Ah You, LB Rufus Alexander, DB Lewis Baker, DT Cory Bennett, DB Nic Harris, LB Zach Latimer, DT Carl Pendleton, DB Reggie Smith, DE Calvin Thibodeaux, DB Darien Williams, CB D.J. Wolfe. Specialists Returning (1): K Garrett Hartley.

2006 Sch	redule	2005 Results (8-4)
Sept. 2	UAB	TCU 17, Oklahoma 10
Sept. 9	Washington	Oklahoma 31, Tulsa 15
Sept. 16	@Oregon	@UCLA 41, Oklahoma 24
Oct. 23	Middle Tennessee	Oklahoma 43, Kansas State 21
Oct. 7	@TEXAS	@Texas 45, Oklahoma 12
Oct. 14	IOWA STATE	Oklahoma 19, @Kansas 3
Oct. 21	COLORADO	Oklahoma 37, Baylor 30 (2ot)
Nov. 28	@MISSOURI	Oklahoma 31, @Nebraska 24
Nov. 4	@TEXAS A&M	Oklahoma 36, Texas A&M 30
Nov. 11	TEXAS TECH	@Texas Tech 23, Oklahoma 21
Nov. 18	@BAYLOR	Oklahoma 42, Oklahoma State 14
Dec. 25	OKLAHOMA STATE	Oklahoma 17, Oregon 14
		(Pacific Life Holiday Bowl)

Series Record: Oklahoma leads, 6-0-0



4 Arizona State

September 30, 7 p.m. (PDT) Sun Devil Stadium (Tempe, Ariz.)

Location: Tempe, Ariz. President: Dr. Michael Crow Nickname: Sun Devils Stadium: Sun Devil (71,706) Field Surface: Natural Grass Conference: Pacific-10 Enrollment: 51,612 Colors: Maroon & Gold

Offense: Multiple Defense: Multiple 2005 Record: 7-5 League Record/Finish: 4-4/ T-4th Final 2005 Rank: NA Lettermen Returning/Lost: 51/19 First Football Season: 1897 Last Bowl Appearance: 2005 (Insight)

Vice President of University Athletics: Lisa Love

Media Relations Office Telephone: 480-965-6592 Director: Mark Brand (home: 480-759-9514) Mailing Address: Carson Center, Room 131, Tempe, AZ 85287-2505 E-Mail: mbrand@asu.edu Fax: 480-965-5408 Press Box Phone: 480-965-6207

Head Coach: Dirk Koetter (Idaho State '81) Football Office Telephone: 480-965-5053 Best Time to Call Weekdays: Mon.-Wed., Mornings Record at ASU: 33-28 (5 years) Career Head Coaching Record: 59-38 (8 years) Record vs. Oregon: 4-1





Dirk Koetter

Assistant Coaches, Offense: Tom Osborne (asst. hc/tight ends/spec. teams), Brent Myers (backs/line), Roy Wittke (coordinator/quarterbacks), Darryl Jackson (receivers), John Wrenn (backs).

Assistant Coaches, Defense: Bill Miller (coordinator/linebackers), Dan Fidler (safeties), Al Simmons (cornerbacks), Grady Stretz (line).

Top Returning Rushers: 1. Keegan Herring 158-870 (6td), 2. Rudy Burgess 145-644 (6td). Top Returning Passer: 1. Sam Keller 155-264-9 (20td), 2. Rudy Carpenter 156-228-2 (17td). Top Returning Receivers: 2. Rudy Burgess 59-655 (4td), 3. Zach Miller 38-476 (4td). Top Returning Scorers: 1. Jesse Ainsworth 0-9-53-80, 2. Rudy Burgess 10-0-0-60.

Offensive Starters Returning (10): LT Brandon Rodd, LG Leo Talavou, C Mike Pollak, RG Robert Gustavis, RT Andrew Carnahan, TE Zach Miller, HB Brent Miller, QB Sam Keller, TB Keegan Herring, WR Rudy Burgess.

Defensive Starters Returning (5): DT Jordan Hill, DE Kellen Mills, LB Robert James, S Josh Barrett, S Zach Catanese

DODE Desults (7 E)

Specialists Returning (1): PK/P Jesse Ainsworth.

2006 Schedule

2006	эсп	eaule	2005 Results (7-5)
Aug.	31	Northern Arizona	@Arizona State 63, Temple 16
Sept.	9	Nevada	LSU 35, Arizona State 31
Sept.	16	@Colorado	@Arizona State 52, Northwestern 21
Sep.	23	@CALIFORNIA	Arizona State 42, @Oregon State 24
Sep.	30	OREGON	USC 38, Arizona State 28
Oct.	14	@USC	Oregon 31, @Arizona State 17
Oct.	21	STANFORD	@Stanford 45, Arizona State 35
Oct.	28	@WASHINGTON	@Arizona State 44, Washington 20
Nov.	4	@OREGON STATE	Arizona State 27, @Washington State 24
Nov.	11	WASHINGTON STATE	@UCLA 45, Arizona State 35
Nov.	18	UCLA	@Arizona State 23, Arizona 20
Nov.	25	@ARIZONA	Arizona State 45, Rutgers 40
			(Insight Bowl)

Series Record: Arizona State leads, 16-10-0





5 California

October 7, 5:00 p.m. (PDT) Memorial Stadium (Berkeley, Calif.)

Location: Berkeley, Calif. Chancellor: Dr. Robert J. Birgeneau Defense: 4-3 Nickname: Golden Bears Stadium: Memorial (67,537) Field Surface: Momentum Turf Conference: Pacific-10 Enrollment: 33,000 Colors: Blue & Gold

Offense: Multiple 2005 Record: 8-4 League Record/Finish: 4-4/4th Final 2005 Rank: N/A Lettermen Returning/Lost: 53/20 First Football Season: 1882 Last Bowl Appearance: 2005 (Las Vegas)

Athletics Director: Sandy Barbour (510-642-3839)

Media Relations Office Telephone: 510-642-5363 Director: Kevin Klintworth (home: 510-334-6409) Mailing Address: Haas Pavilion, 3rd Floor, Berkeley, CA 94720 E-Mail: klintworth@berkeley.edu Fax: 510-643-7778 Press Box Phone: 510-642-3098

Head Coach: Jeff Tedford (Fresno State '83) Football Office Telephone: 510-642-3851 Best Time to Weekdays: Contact SID Record at Cal: 33-17 (4 years) Career Head Coaching Record: Same Record vs. Oregon: 1-2



Jeff Tedford

Marshawn Lynch

Assistant Coaches, Offense: Mike Dunbar (coordinator/quarterbacks), Pete Alamar (tight ends/spec. teams), Kon Gould (backs), Dan Ferrigno (receivers), Jim Michalczik (line). Assistant Coaches, Defense: Bob Gregory (coordinator), Ken Delgado (line), Bob Foster (linebackers), R. Todd Littlejohn (secondary).

Top Returning Rushers: 1. Marshawn Lynch 196-1246 (10td), 2. Justin Forsett 132-999-6 (6td). **Top Returning Passer**: 1. Joe Ayoob 125-254-1707-14 (15td). **Top Returning Receivers**: 1. DeSean Jackson 38-601 (7td), 2. Robert Jordan 34-455 (4td). Top Returning Scorers: 1. Tom Schneider 0-9-50-77, 2. Marshawn Lynch 10-0-0-60.

Offensive Starters Returning (7): QB Nate Longshore, WR Robert Jordan, WR DeSean Jackson, TE Craig Stevens, RB Marshawn Lynch, T Scott Smith, G Erik Robertson. Defensive Starters Returning (8): DE Philip Mbakogu, DT/DE Abu Ma'afala, DT Brandon Mebane, DE Nu'u Tafisi, LB Desmond Bishop, LB Anthony Felder, CB Daymeion Hughes, CB Tim Mixon. Specialists Returning (1): PK Tom Schneider.

2005 Results (8-4) 2006 Schedule Sept. 2 @Tennesee California 56, @Air Force 14 9 Minnesota Sept. @California 41, New Mexico State 14 Sept. 16 Portland State @California 49, Oregon State 7 Sept. 23 ARIZONA STATE @USC 23, California 17 Sept. 30 @OREGON STATE @California 45, UCLA 28 7 OREGON California 28, @Arizona 0 Oct. Oct. 14 @WASHINGTON STATE @California 27, Arizona State 0 21 WASHINGTON @Oregon 27, California 20 (ot) Oct. 4 UCLA California 42, @Washington 12 Nov. 11 @ARIZONA @California 41, Stanford 6 Nov. 18 @USC California 26, @Southern Miss. 16 Nov.

Series Record: California leads, 36-30-2

Texas Tech 45, California 31

(Pacific Life Holiday Bowl)



6 UCLA

October 15, 12:30 p.m. (PDT) Autzen Stadium (Eugene, Ore.)

Location: Los Angeles Calif. Chancellor: TBD Nickname: Bruins Stadium: Rose Bowl Field Surface: Natural Grass Conference: Pac-10 Enrollment: 34.000 Colors: Blue & Gold

Offense: Multiple Defense: 4-3 2005 Record: 10-2 League Record/Finish: 6-2/3rd Final 2005 Rank: 16th (AP)/13th (USA Today) Lettermen Returning/Lost: 48/15 First Football Season: 1919 Last Bowl Appearance: 2005 (Sun)

Athletics Director: Daniel Guerrero (310 825-8699)

Media Relations Office Telephone: 310-206-6831 Director: Marc Dellins Mailing Address: Morgan Center, 325 Westwood Plaza, Los Angeles, CA 90095 E-Mail: mdellins@athletics.ucla.com Fax: 310-825-8664 Press Box Phone: 626-397-4210

Head Coach: Karl Dorrell (UCLA '87) Football Office Telephone: 310-825-8699 Best Time to Call Weekdays: 1:00-2:00 Tue.-Thurs. Record at UCLA: 22-15 (3 years) Career Head Coaching Record: Same Record vs. Oregon: 1-1





Karl Dorrell

Shannon Tevaga

@San Diego State 21

Washington State 41 (ot)

Assistant Coaches, Offense: Dino Barbers (backs), Jim Coletto (asst. head coach/line), D.J. McCarthy (receivers), Jim Svoboda (coordinator/quarterbacks), John Wristen (tight ends/special teams)

Assistant Coaches, Defense: Chuck Bullough (linebackers), Gary DeLoach (safeties), Todd Howard (line), DeWayne Walker (coordinator/secondary)

Top Returning Rushers: 2. Chris Markey 110-561 (3td), 3. Kahlil Bell 52-310 (3td). Top Returning Passer: 3. Ben Olson 2-4-11-0 (0td). Top Returning Receivers: 2. Joe Cowan 35-469 (3td), 3. Marcus Everett 32-390 (2td). Top Returning Scorers: 2. Justin Medlock 0-13-50-89.

Offensive Starters Returning (5): OG Shannon Tevaga, WR Joe Cowan, WR Marcus Everett, FB Michael Pitre, OT Brian Abraham. Defensive Starters Returning (7): DE Justin Hickman, CB Trey Brown, DT Brigham Harwell, DT Chase Moline, LB John Hale, S Dennis Keyes, DE William Snead. Specialists Returning (2): P Aaron Perez, K Justin Medlock.

2006	Sch	edule	2005 Results (10-2)
Sept.	2	Utah	UCLA 44, @San Diego State 2
Sept.	9	Rice	@UCLA 63, Rice 21
Sept.	23	@WASHINGTON	@UCLA 41, Oklahoma 24
Sept.	30	STANFORD	@UCLA 21, Washington 17
Oct.	7	ARIZONA	@UCLA 47, California 40
Oct.	14	@OREGON	UCLA 44, Washington State 4
Oct.	21	@NOTRE DAME	@UCLA 51, Oregon State 28
Oct.	28	WASHINGTON STATE	UCLA 30, @Stanford 27 (ot)
Nov.	4	@CALIFORNIA	@Arizona 52, UCLA 14
Nov.	11	OREGON STATE	@UCLA 45, Arizona State 35
Nov.	18	@ARIZONA STATE	@USC 66, UCLA 19
Dec.	2	USC	UCLA 50, Northwestern 38
			(Vitalis Sun Bowl)

Series Record: UCLA leads, 38-21-0

2 STANFORD

Dec.



7 Washington State October 21, 2 p.m. (PDT) Martin Stadium (Pullman, Wash.)

Location: Pullman, Wash. President: V. Lane Rawlins Nickname: Cougars Stadium: Martin (37,600) Field Surface: FieldTurf Conference: Pacific-10 Enrollment: 23,300 Colors: Crimson & Gray

Offense: Multiple Defense: 4-3-4 2005 Record: 4-7 League Record/Finish: 1-7 (9th) Final 2005 Ranking: None Lettermen Returning/Lost: 49/20 First Football Season: 1894 Last Bowl Appearance: 2003 (Holiday)

Athletics Director: Jim Sterk (509-335-0200)

Media Relations Office Telephone: 509-335-COUG (2684) Director: Rod Commons (home: 509-332-8309) Mailing Address: Bohler Addition 195, Pullman, WA 99164-1602 E-Mail: rodco@wsu.edu Fax: 509-335-5197 Press Box Phone: 509-335-COUG (2684)

Head Coach: Bill Doba (Ball State '62) Football Office Telephone: 509-335-0250 Best Time to Call Weekdays: Tuesday Teleconference 1 p.m. Record at Washington State: 19-16 (3 Years) Career Head Coaching Record: Same Record vs. Oregon: 1-2





Bill Doba

Jason Hill

Assistant Coaches, Offense: Mike Levenseller (coordinator/wide receivers), Gregg Peterson (tight ends), Timm Rosenbach (quarterbacks), Kelly Skipper (backs), George Yarno (line)

Assistant Coaches, Defense: Robb Akey (coordinator/line), Leon Burtnett (linebackers), Ken Greene (backs), Mike Walker (line).

Top Returning Rushers: 2. DeMaundray Woolridge 52-323 (2 TD). Top Returning Passers: 1. Alex Brink 205-358-2891-13 (24 TD). Top Returning Receivers: 1. Jason Hill 62-1097 (13 TD). Top Returning Scorers: 2. Loren Langley 0-14-38-80.

Offensive Starters Returning (7): WR Jason Hill, RB Michael Bumpus, OL Bobby Byrd, QB Alex Brink, WR Chris Jordan, WR Brandon Gibson, OL Sean Connor, OL Charles Harris.

Defensive Starters Returning (7): DE Mkristo Bruce, DT Fevaea'l Ahmu, DT Aaron Johnson, LB Scott Davis, LB Steve Dildine, SS Eric Frampton, FS Hussain Abdullah. Specialists Returning (1): K Loren Langley.

2006 Schedule	2005 Results (4-7)
Sept. 2 @Auburn	@Washington State 38, Idaho 26
Sept. 9 Idaho	Washington State 55, @Nevada 21
Sept. 16 Baylor (@ Seattle)	Washington State 48, Grambling State 7
Sept. 23 @STANFORD	@Oregon State 44, Washington State 33
Sept. 30 USC	Stanford 24, @Washington State 21
Oct. 7 @OREGON STATE	UCLA 44, @Washington State 41 (ot)
Oct. 14 CALIFORNIA	@California 41, Washington State 38
Oct. 21 OREGON	@USC 55, Washington State 13
Oct. 28 @UCLA	Arizona State 27, @Washington State 24
Nov. 4 ARIZONA	Oregon 34, @Washington State 31
Nov. 11 @ARIZONA STATE	Washington State 26, Washington 22
Nov. 18 WASHINGTON	

Series Record: Tied, 38-38-7



8 Portland State

October 28, 12:30 p.m. (PDT) Autzen Stadium (Eugene, Ore.)

Location: Portland, Ore. President: Daniel Bernstine Nickname: Vikings Stadium: PGE Park (20,000) Field Surface: NexTurf Conference: Big Sky Enrollment: 25,011 Colors: Green, White & Silver Offense: Pro Set Defense: 4-3 2005 Record: 6-5 League Record/Finish: 4-3 (4th) Final 2005 Rank: None Lettermen Returning/Lost: 43/18 First Football Season: 1947 Last Bowl Appearance: None

OPPONENTS

Athletics Director: Terry Mariani (503 725-2500)

Media Relations Office Telephone: 503-725-5602 Director: Mike Lund Mailing Address: P.O. Box 751, Portland, OR 97207 E-Mail: lundm@pdx.edu Fax: 503-725-5610 Press Box Phone: 503-294-2942

Head Coach: Tim Walsh (UC-Riverside, '77) Football Office Telephone: 503-725-5625 Best Time to Call Weekdays: Contact SID Record at Portland State: 83-64 (13 years) Career Head Coaching Record: 110-78 (17 years) Record vs. Oregon: 0-2





Tim Walsh

Dominic Dixon

Assistant Coaches, Offense: Jeff Hoover (coordinator/tight ends), Jim Craft (quarterbacks/ spec. teams), Eric Reid (line), Steve Broussard (receivers), Frank Geske (backs). Assistant Coaches, Defense: Greg Lupfer (coordinator/linebackers), Josh Fetter (ends), Saga Tuitele (tackles), Ryan Wells (safeties), Nick Chenault (cornerbacks).

Top Returning Rusher: 5. Kelena Ho'okano 22-69 (1td). Top Returning Passer: 1. Sawyer Smith 149-272-1709-9 (14td). Top Returning Receiver: 2. Brendan Ferrigno 27-410 (4td). Top Returning Scorers: 2. Eric Azorr 0-7-38-59.

Offensive Starters Returning (6): LT Steve Blatchley, LG Brennan Carvalho, C Derek Duff, RG Peter St. John, WR Brendan Ferrigno, QB Sawyer Smith. Defensive Starters Returning (6): CB Dominic Dixon, CB Odell Jackson, DT Matthis Gehring, DT Casey Tyler, DE Cole Smith, FS Jordan Senn. Specialists Returning (2): SR K Eric Azorr, SR P Andrew Levers

2006 Schedule

2006	Sch	edule	2005 Results (6-5)
Sept.	2	@New Mexico	@Oregon State 41, I
Sept.	9	NORTHERN COLORADO	Portland State 14, @
Sept.	16	@California	@Portland State 28,
Sept.	23	@WEBER STATE	@Portland State 41, N
Sept.	30	MONTANA	@Eastern Washingtor
Oct.	7	@MONTANA STATE	@Boise State 21, Po
Oct.	14	IDAHO STATE	@Portland State 44,
Oct.	21	EASTERN WASHINGTON	@Portland State 45,
Oct.	28	@Oregon	@Montana 37, Portla
Nov.	4	@NORTHERN ARIZONA	@Idaho State 36, Po
Nov.	11	@SACRAMENTO STATE	@Portland State 39,

41, Portland State 14 14, @UC Davis 12 e 28, Sacramento State 12 41, Northern Colorado 17

ington 42, Portland State 24 1, Portland State 14 e 44, Montana State 41 e 45, Northern Arizona 0 Portland State 16 6, Portland State 34 @Portland State 39, Weber State 14

Series Record: Oregon leads, 2-0-0



9 Washington Nov. 4, 12:30 p.m. (PST) Autzen Stadium (Eugene, Ore.)

Location: Seattle, Wash. President: Mark Emmert Nickname: Huskies Stadium: Husky (72,500) Field Surface: FieldTurf Conference: Pacific-10 Enrollment: 42,000 Colors: Purple & Gold

Offense: Multiple Defense: 4-3 2005 Record: 2-9 League Record/Finish: 1-7 (t-9th) Final 2005 Rank: None Lettermen Returning/Lost: 37/31 First Football Season: 1889 Last Bowl Appearance: 2002 (Sun)

Athletics Director: Todd Turner (206-543-2212)

Media Relations Office Telephone: 206-543-2230 Associate AD, Communications: Richard Kilwien (At home, 408-795-8158) Football Contact: Jeff Bechthold (home: 206-271-4665) Mailing Address: 3910 Montlake Boulevard N.E., Seattle, WA 98195 E-Mail: bechtold@u.washington.edu; Fax: 206-543-5000 Press Box Phone: 206-543-2230

Head Coach: Tyrone Willingham (Michigan State '77) Football Office Telephone: 206-543-2223 Best Time to Call Weekdays: Monday, Noon Record at Washington: 2-9 (1 year) Career Head Coaching Record: 67-60-1 (11 years) Record vs. Oregon: 3-3





Tyrone Willingham

Isaiah Stanback

Assistant Coaches, Offense: Tim Lappano (coorddinator/quarterbacks), Mike Denbrock (line), Trent Miles (backs), Bob Simmons (tight ends/special teams), Eric Yarber (receivers).

Assistant Coaches, Defense: Kent Baer (coordinator), Randy Hart (line), Chris Tomey (linebackers), J.D. Williams (secondary).

Top Returning Rushers: 2. Louis Rankin 104-485 (1td), 3. Isaiah Stanback 100-353 (5 TD). Top Returning Passer: 1. Isaiah Stanback 143-264-2136-6 (9td). Top Returning Receivers: 1. Sonny Shackleford 41-592 (2td), 5. Johnnie Kirton 14-152 (1td). Top Returning Scorers: 2. James Sims 6-0-0-36.

Offensive Starters Returning (6): OG Stanley Daniels, TE Robert Lewis, TB Louis Rankin, WR Anthony Russo, WR Sonny Shackleford, QB Isaiah Stanback. Defensive Starters Returning (8): DT Wilson Afoa, CB Matt Fountaine. FS Dashon Goldstein, DE Greyson Gunheim, CB Roy Lewis, DT Donny Mateaki, SS C.J. Wallace, LB Scott White.

Specialists Returning (1): P Sean Douglas.

2006 Schedule	2005 Results (2-9)
Sept. 2 San Jose State	Air Force 20, Washington 17
Sept. 9 at Oklahoma	California 56, @Washington 17
Sept. 16 Fresno State	@Washington 36, Idaho 6
Sep. 23 UCLA	Notre Dame 36, @Washington 17
Sep. 30 @ARIZONA	@UCLA 21, Washington 17
Oct. 7 @USC	@Oregon 45, Washington 21
Oct. 14 OREGON STATE	USC 51, @Washington 24
Oct. 21 @CALIFORNIA	@Arizona State 44, Washington 20
Oct. 28 ARIZONA STATE	Oregon State 18, @Washington 10
Nov. 4 @OREGON	Washington 38, @Arizona 14
Nov. 11 STANFORD	Washington State 26, @Washington 22
Nov. 18 @WASHINGTON STATE	-

Series Record: Washington leads, 58-35-5



10 USC

November 11, 7:15 p.m. (PST) Los Angeles Coliseum (Los Angeles, Calif.)

Location: Los Angeles, Calif. President: Dr. Steven B. Sample Nickname: Trojans Stadium: L.A. Memorial (92,000) Field Surface: Natural Grass Conference: Pacific-10 Enrollment: 32,000 Colors: Cardinal & Gold

Offense: Multiple Defense: 4-3 2005 Record: 12-1 League Record/Finish: 8-0/1st Final 2005 Rank: 2 Lettermen Returning/Lost: 56/24 First Football Season: 1888 Last Bowl Appearance: 2005 (Rose Bowl)

Athletics Director: Mike Garrett (213-740-3843)

Media Relations Office Telephone: 213-740-8480 Director: Tim Tessalone (home: 310-540-7052) Mailing Address: HER-103, University Park, Los Angeles, CA 90089-0601 E-Mail: tessalon@usc.edu Fax: 213-740-7584 Press Box Phone: 213-741-1341 or 213-747-7111

Head Coach: Pete Carroll (Pacific '73) Football Office Telephone: 213-740-4204 Best Time to Call Weekdays: Mon.-Wed., Mornings Record at USC: 54-10 (5 years) Career Head Coaching Record: 54-10 (5 years) Record vs. Oregon: 2-1





Pete Carroll

Assistant Coaches, Offense: Brennan Carroll (tight ends), Lane Kiffin (coord./ wide recievers), Todd McNair (running backs), Pat Ruel (line), Steve Sarkisian (asst. hc/quarterbacks).

Assistant Coaches, Defense: Nick Holt (coord./line), Ken Norton, Jr. (linebackers), Rocky Seto (secondary), David Watson(line). Sam Anno (spec. teams/defensive grad. asst.).

Top Returning Rushers: 1. Desmond Reed 19-137 (1td), 2. Michael Coleman 20-95 (1td). Top Returning Passer: 1. John David Booty 42-27-327-2 (3td). Top Returning Receivers: 1. Dwayne Jarrett 91-1274 (16td), 2. Steve Smith 60-957 (5td). Top Returning Scorers: 1. Mario Danelo 0-83-11-116, 2. Dwayne Jarrett 16-0-0-96.

Offensive Starters Returning (4): WR Dwayne Jarrett, WR Steve Smith, T Sam Baker, C Ryan Kalil.

Defensive Starters Returning (6): DE Lawrence Jackson, LB Oscar Lua, LB Keith Rivers, S/CB Josh Pinkard, T Sedrick Ellis, LB Thomas Williams. Specialists Returning (1): PK Mario Danelo.

2005 Results (13-0)

2006 Schedule S

2000	000	cuuic	2000 1(0501(0 0)
Sept.	2	@Arkansas	USC 63, @Hawaii 17
Sept.	16	Nebraska	@USC 70, Arkansas 17
Sept.	23	@ARIZONA	USC 45, @Oregon 13
Sept.	30	@WASHINGTON STATE	USC 38, @Arizona State 28
Oct.	7	WASHINGTON	@USC 42, Arizona 21
Oct.	14	ARIZONA STATE	USC 34, @ Notre Dame 31
Oct.	28	@OREGON STATE	USC 51, @Washington 24
Nov.	4	@STANFORD	@USC 55, Washington State 13
Nov.	11	OREGON	@USC 51, Stanford 21
Nov.	18	CALIFORNIA	USC 35, @California 10
Nov.	25	Notre Dame	@USC 50, Fresno State 42
Dec.	2	@UCLA	@USC 66, UCLA 19
			Texas 41, USC 38
			(Rose Bowl)

Series Record: USC leads. 35-15-2





Location: Tucson, Ariz. President: Dr. Robert Shelton Nickname: Wildcats Stadium: Arizona Stadium (56,002) Field Surface: Bermuda Tiff Conference: Pacific-10 Enrollment: 37,000 Colors: Cardinal & Navy Offense: Multiple Pro Defense: Multiple 4-3 2005 Record: 3-8 League Record/Finish: 2-6 Final 2005 Rank: None Lettermen Returning/Lost: 43/17 First Football Season: 1899 Last Bowl Appearance: 1998 (Holiday)

Athletics Director: Jim Livengood (520-621-4622)

Media Relations Office Telephone: 520-621-4163) Director: Tom Duddleston (home: 520-881-1203) Mailing Address: 106 McKale Center, Tucson, AZ 85721 E-Mail: tduddles@u.arizona.edu Fax: 520-621-2681 Press Box Phone: 520-621-2801/2803

Head Coach: Mike Stoops (Iowa '86) Football Office Telephone: 520-621-4917 Best Time to Call Weekdays: Wed.-Thurs., 1-2 p.m. Record at Arizona: 6-16 (2 years) Career Head Coaching Record: Same Record vs. Oregon: 0-2





Mike Stoops

Antoine Cason

Assistant Coaches, Offense: Mike Canales (coordinator/quarterbacks), Dana Dimel (tight ends), Kasey Dunn (running backs), Charlie Williams (receivers), Eric Wolford (line). Assistant Coaches, Defense: Mark Stoops (coordinator/secondary), Tim Kish (linebackers), Joe Robinson (special teams/ends), Mike Tuiasosopo (line).

Top Returning Rusher: Chris Henry 34-119 (0td). Top Returning Passer: Willie Tuitama 142-82-1105-5 (9td). Top Returning Receivers: 1. Mike Thomas 52-771(5td), 2. Syndric Steptoe 37-493 (1td), 3. Anthony Johnson 32-419 (3td), 4. Brad Wood 27-304 (6td). Top Returning Scorers: 1. Nick Folk 0-8-18-42, 2. Mike Bell 5-0-0-30.

Offensive Starters Returning (7): QB Willie Tuitama, WR Syndric Steptoe, OT Peter Graniello, OT Tanner Bell, TE Brad Wood, WR Anthony Johnson, C Erick Levitre. Defensive Starters Returning (9): CB Antoine Cason, SS Michael Johnson, CB Wilrey Fontenot, LB Ronnie Palmer, LB Spencer Larsen, LB Dane Krogstad, DE Johnathan Turner, DT Yaniv Barnett, DT Lionel Dotson. Specialists Returning (2): PK/P Nick Folk, KOR/PR Syndric Steptoe.

2006 Schedule 2005 Results (3-8) Sept. 2 BYU Sept. 9 @LSU @Utah 27, Arizona 4 @Arizona 31, Northern Arizona 12 Sept. 16 Stephen F. Austin Purdue 31, @Arizona 24 Spet. 23 USC @California 28, Arizona 0 Sept. 30 WASHINGTON @USC 42, Arizona 21 7 @UCLA Stanford 20, @Arizona 16 Oct. Oct. 14 @STANFORD Oregon 28, @Arizona 21 Oct. 21 OREGON STATE Arizona 29, @Oregon State 27 4 @WASHINGTON STATE @Arizona 52, UCLA 14 Nov. 11 CALIFORNIA Washington 38, @Arizona 14 Nov. 18 @OREGON @Arizona State 23, Arizona 20 Nov. Nov. 25 ARIZONA STATE

Series Record: Oregon leads, 19-12-0



12 Oregon State

November 24, 12:30 p.m. (PST) Reser Stadium (Corvallis, Ore.)

Location: Corvallis, Ore. President: Dr. Edward Ray Nickname: Beavers Stadium: Reser Stadium (43,300) Field Surface: Fieldturf Conference: Pacific-10 Enrollment: 19,000 Colors: Orange & Black Offense: Multiple Defense: Multiple 2005 Record: 5-6 League Record/Finish: 3-4/t-3rd Final 2005 Rank: None Lettermen Returning/Lost: 51/13 First Football Season: 1893 Last Bowl Appearance: 2004 (Insight)

OPPONENTS

Athletics Director: Bob De Carolis (541-737-2547)

Media Relations Office Telephone: 541-737-3720 Director: Steve Fenk (home: 541-230-0627) Mailing Address: Gill Coliseum 103, Oregon State Univ., Corvallis, OR 97331 E-Mail: steve.fenk@oregonstate.edu Fax: 541-737-3072 Press Box Phone: 541-737-2410/2795

Head Coach: Mike Riley (Alabama '74) Football Office Telephone: 541-737-2614 Best Time to Call Weekdays: Tues.-Thurs., 11 a.m.-Noon Record at Oregon State: 28-30 (4 Years) Career Head Coaching Record: Same Record vs. Oregon: 2-3





Mike Riley

Assistant Coaches, Offense: Danny Langsdorf (coordinator/quarterbacks), Jim Gilstrap (backs), Lee Hull (receivers), Mike Cavanaugh (line). Assistant Coaches, Defense: Mark Banker (coordinator/safeties), Nigel Burton (secondary),

Greg Newhouse (linebackers), Joe Seumalo, (defensive line); Bruce Read (spec. teams).

Top Returning Rusher: 1. Yvenson Bernard 299-1380 (13td). Top Returning Passers: 1. Matt Moore 355-211-2711-19 (11td). Top Returning Receivers: 1. Anthony Wheat-Brown 40-400 (3td). Top Returning Scorers: 1. Alexis Serna 0-23-32-101, Yvenson Bernard 14-0-0-84.

Offensive Starters Returning (9):SL Anthony Wheat-Brown, LT Adam Koets, LG Jeremy Perry, C Kyle DeVan, RG Roy Schuening, RT Josh Linehan, QB Matt Moore, TB Yvenson Bernard.

Defensive Starters Returning (7): LE Joe Lemna, RE Jeff Van Orsow, MB Andy Darkins, LC Keenan Lewis, SS Sabby Piscitelli, PS Al Afalava, RC Brandon Hughes. Specialists Returning (1): PK Alexis Serna.

0005 Decults (5.0)

2006 Schedule

2006	Sch	edule	2005 Results (5-6)
Aug.	31	Eastern Washington	@Oregon State 41, Portland State 14
Sept.	7	@Boise State	@Oregon State 30, Boise State 27
Sept.	23	Idaho	@Lousiville 63, Oregon State 27
Sept.	30	CALIFORNIA	Arizona State 42, @Oregon State 24
Oct.	7	WASHINGTON STATE	@Oregon State 44, Washington State 33
Oct.	14	@WASHINGTON	Oregon State 23, @California20
Oct.	21	@ARIZONA	@UCLA 51, Oregon State 28
Oct.	28	USC	Arizona 29, @Oregon State 27
Nov.	4	ARIZONA STATE	Oregon State 18, @Washington 10
Nov.	11	@UCLA	Stanford 20, @Oregon State 17
Nov.	18	@STANFORD	@Oregon 56, Oregon State 14
Nov.	25	OREGON	
Dec.	2	@Hawaii	

Series Record: Oregon leads, 55-44-10

OPPONENT SERIES



STANFORD

Stanford leads, 43-25-1 Ducks, 44-20 (Stanford) 2005 Ducks, 16-13 (Stanford) 2004 Ducks, 35-0 (Eugene) 2003 2002 Ducks, 41-14 (Eugene) Cardinal, 49-42 (Eugene) 2001 1998 Ducks, 63-28 (Eugene) 1997 Cardinal, 58-49 (Stanford) Cardinal, 27-24 (Stanford)* 1996 Cardinal, 28-21 (Eugene) 1995 1994 Ducks, 55-21 (Stanford) Cardinal, 38-34 (Eugene) 1993 1992 Cardinal, 21-7 (Stanford) 1991 Cardinal, 33-13 (Eugene) 1990 Ducks, 31-0 (Eugene) Cardinal, 18-17 (Stanford) 1989 Ducks, 7-3 (Eugene) 1988 1987 Cardinal, 13-10 (Stanford) Cardinal, 41-7 (Eugene) 1986 1985 Ducks, 45-28 (Eugene) 1983 Ducks, 16-7 (Stanford) Cardinal, 42-3 (Stanford) 1981 Cardinal, 35-25 (Eugene) 1980 Ducks, 16-7 (Stanford) 1979 1977 Cardinal, 20-10 (Stanford) 1976 Cardinal, 28-17 (Eugene) 1975 Cardinal, 33-30 (Stanford) Cardinal, 17-0 (Eugene) Cardinal, 24-7 (Stanford) 1974 1973 1972 Ducks, 15-13 (Eugene) Cardinal, 38-17 (Stanford) 1971 1970 Cardinal, 33-10 (Eugene) 1969 Cardinal, 28-0 (Stanford) 1968 Cardinal, 28-12 (Stanford) Cardinal, 17-14 (Stanford) 1967 Ducks, 7-3 (Portland) 1966 Cardinal, 17-14 (Stanford) 1965 Cardinal, 10-8 (Portland) 1964 1963 Ducks, 36-7 (Stanford) 1962 Ducks, 28-14 (Portland) Ducks, 19-7 (Stanford) 1961 Ducks, 27-6 (Portland) 1960 Ducks, 28-27 (Stanford) 1959 Ducks, 12-0 (Portland) 1958 1957 Ducks, 27-26 (Portland) Cardinal, 21-7 (Eugene) Cardinal, 44-7 (Stanford) Cardinal, 18-13 (Portland) 1956 1955 1954 1953 Cardinal, 7-0 (Stanford) Ducks, 21-20 (Stanford) 1952 1951 Cardinal, 27-20 (Portland) 1948 Ducks, 20-12 (Stanford) Ducks, 21-6 (Stanford) 1947 Cardinal, 19-15 (Stanford) 1941 Cardinal, 13-0 (Stanford) 1940 1939 Ducks, 10-0 (Portland) 1938 Cardinal, 27-16 (Stanford) 1937 Ducks, 7-6 (Eugene) Tie, 7-7 (Stanford) 1936 Cardinal, 33-7 (Stanford) 1929 Cardinal, 26-12 (Eugene) 1928 1927 Cardinal, 19-0 (Stanford) Cardinal, 29-12 (Eugene) 1926 1925 Cardinal, 35-13 (Stanford) 1924 Cardinal, 28-13 (Stanford) Cardinal, 14-3 (Eugene) 1923 1920 Cardinal, 10-0 (Stanford) Cardinal, 10-4 (Stanford) 1905 1904 Cardinal 35-0 (Stanford) Cardinal, 34-0 (Stanford) 1900 Record at Eugene: 8-13 Record at Autzen: 7-9 Record at Portland: 5-3 Record at Stanford: 12-27-1 FRESNO STATE Oregon leads, 4-2-0 2005 Ducks, 37-34 (Eugene) Ducks, 28-24 (Eugene) 2002

OKI AHOMA

• •••							
Oklaho	ma leads, 6-0-0						
2005	Sooners, 17-14 (San Diego)						
2004	Sooners, 31-7 (Norman)						
1975	Sooners, 62-7 (Norman)						
1972	Sooners, 68-3 (Norman)						
1966	Sooners, 17-0 (Norman)						
1958	Sooners, 6-0 (Norman)						
Record	at Eugene: 0-0-0						
Record	at Norman: 0-5-0						
Record	at San Diego: 0-1-0						
ARIZONA STATE							
	•••••						
Arizona State leads, 16-10-0							

2005 Ducks, 31-17 (Tempe) Sun Devils, 28-13 (Eugene) 2004 Sun Devils, 59-14 (Tempe) 2003 Sun Devils, 45-42 (Eugene) 2002 Ducks, 42-24 (Eugene) 2001 2000 Ducks, 56-55 (Tempe)* Ducks, 20-17 (Eugene) Ducks, 51-19 (Eugene) 1999 1998 Sun Devils, 52-31 (Tempe) Sun Devils, 48-27 (Tempe) 1997 1996 Sun Devils, 35-24 (Eugene) 1995 Ducks, 34-10 (Eugene) 1994 Ducks, 45-36 (Tempe) 1993 1992 Ducks, 30-20 (Eugene) Sun Devils, 24-21 (Tempe) Ducks, 27-7 (Eugene) 1991 1990 Ducks, 27-7 (Tempe) 1989 Sun Devils, 21-20 (Eugene) Sun Devils, 37-13 (Tempe) 1988 1987 Sun Devils, 37-17 (Eugene) 1986 Sun Devils, 44-10 (Eugene) 1984 1982 Sun Devils, 34-3 (Eugene) 1981 Sun Devils, 24-0 (Tempe) 1980 Sun Devils, 42-38 (Tempe) Sun Devils, 26-20 (Eugene) 1973 Sun Devils, 14-10 (Tempe) 1966

Record at Eugene: 6-8-0 Record at Autzen: 6-8-0 Record at Tempe: 4-8-0

CALIFORNIA

California leads, 36-30-2 Ducks, 27-20 (Eugene)* 2005 2004 Bears, 28-27 (Berkeley) Ducks, 27-17 (Eugene) 2003 Ducks, 48-7 (Berkeley) 2001 Ducks, 25-17 (Eugene) 2000 1999 Ducks, 24-19 (Berkeley) 1996 Ducks, 40-23 (Eugene) Ducks, 52-30 (Berkeley) Ducks, 23-7 (Eugene) 1995 1994 Bears, 42-41 (Berkeley) 1993 Ducks, 37-17 (Eugene) 1992 Bears, 45-7 (Berkeley) 1991 Bears, 28-3 (Berkeley) 1990 Ducks, 35-19 (Eugene) 1989 1987 Bears, 20-6 (Eugene) 1986 Ducks, 27-9 (Berkeley) Bears, 27-24 (Eugene) 1985 Ducks, 21-14 (Berkeley) 1984 Ducks, 24-17 (Eugene) 1983 1982 Bears, 10-7 (Berkeley) Bears, 31-6 (Berkeley) 1980 Ducks, 19-14 (Eugene) 1979 1978 Bears, 21-18 (Berkeley) 1977 Bears, 48-16 (Eugene) Bears, 27-10 (Berkeley) Bears, 34-7 (Eugene) 1976 1975 Bears, 40-10 (Berkeley) 1974 1973 Ducks, 41-10 (Eugene) 1972 Bears, 31-12 (Berkeley) 1971 Bears, 17-10 (Eugene) 1970 Ducks, 31-24 (Portland) 1968 Bears, 36-8 (Berkeley) 1967 Bears, 21-13 (Berkeley) Bears, 24-0 (Portland) 1965 Ducks, 20-0 (Berkeley) 1960 1959 Ducks, 20-18 (Portland) 1958 Bears, 23-6 (Berkeley) Ducks, 24-6 (Eugene) 1957 1956 Ducks, 28-6 (Berkeley) 1955 Ducks, 21-0 (Portland)

Ducks, 33-27 (Berkeley) Tie, 0-0 (Berkeley) 1953 Bears, 41-7 (Portland) 1952 Bears, 28-26 (Berkeley) 1951 Bears, 28-7 (Portland) 1950 1949 Bears, 41-14 (Berkeley) 1946 Ducks, 14-13 (Berkeley) 1945 Ducks, 20-13 (Berkeley) Bears, 20-7 (Berkeley) Ducks, 19-7 (Portland) Bears, 14-6 (Berkeley) 1942 1941 1940 1939 Ducks, 6-0 (Berkeley) Bears, 20-0 (Berkeley) 1938 1937 Bears, 26-0 (Portland) 1936 Bears, 28-0 (Berkeley) Bears, 6-0 (Portland) Bears, 13-0 (Berkeley) 1935 1928 Bears, 16-0 (Portland) 1927 Ducks, 21-13 (Berkeley) 1926 1925 Bears, 28-0 (Portland) Bears, 39-0 (Berkeley) 1921 1918 Bears, 6-0 (Berkeley) 1917 Ducks, 21-0 (Eugene) 1916 Ducks, 34-14 (Berkeley) 1905 Tie, 0-0 (Berkeley) Bears, 12-0 (Berkeley) 1904 1900 Ducks, 2-0 (Berkeley) 1899 Bears, 12-0 (Berkelev) Record at Eugene: 12-5 Record at Autzen: 9-5 Record at Portland: 4-7 Record at Berkeley: 14-24-2

UCLA

1954

UCLA leads, 38-21-0 Bruins, 34-26 (Eugene) 2004 2003 Ducks, 31-13 (Pasadena) Ducks, 31-30 (Pasadena) 2002 2001 Ducks, 21-20 (Pasadena) 2000 Ducks, 29-10 (Eugene) 1999 Bruins, 34-29 (Pasadena) 1998 Bruins, 41-38 (Pasadena)* 1997 Bruins, 39-31 (Eugene) Bruins, 41-22 (Eugene) 1996 1995 Ducks, 38-31 (Pasadena) 1992 Bruins, 9-6 (Eugene) 1991 Bruins, 16-7 (Pasadena) Ducks, 28-24 (Eugene) 1990 1989 Ducks, 38-20 (Pasadena) 1988 Bruins, 16-6 (Eugene) 1987 Bruins, 41-10 (Pasadena) Ducks, 20-18 (Pasadena) 1984 Bruins, 24-13 (Eugene) 1983 Bruins, 40-12 (Pasadena) 1982 Bruins, 28-11 (Eugene) 1981 1980 Ducks, 20-14 (Los Angeles) 1979 Bruins, 35-0 (Eugene) 1978 Bruins, 23-21 (Los Angeles) Bruins, 21-3 (Eugene) 1977 1976 Bruins, 46-0 (Los Angeles) Bruins, 50-17 (Eugene) 1975 1974 Bruins, 21-0 (Los Angeles) 1973 Bruins, 27-7 (Eugene) 1972 Bruins, 65-20 (Los Angeles) 1970 Ducks, 41-40 (Los Angeles) Bruins, 13-10 (Eugene) Bruins, 7-3 (Los Angeles) 1969 1958 1957 Ducks, 21-0 (Portland) 1956 Bruins, 6-0 (Los Angeles) 1954 Bruins, 41-0 (Los Angeles) 1953 Bruins, 12-0 (Eugene) 1952 Bruins, 13-6 (Los Angeles) Bruins, 41-0 (Los Angeles) 1951 1950 Bruins, 28-0 (Los Angeles) 1949 Bruins, 35-27 (Los Angeles) Ducks, 26-7 (Los Angeles) 1948 1947 Bruins, 24-7 (Los Angeles) 1946 Bruins, 14-0 (Portland) Bruins, 12-0 (Los Angeles) Ducks, 14-7 (Eugene) Bruins, 14-8 (Los Angeles) 1945 1942 1941 1940 Ducks, 18-0 (Eugene) Bruins, 16-6 (Los Angeles) 1939 1938 Ducks, 14-12 (Eugene) 1937 Bruins, 26-13 (Los Angeles) 1936 Bruins, 7-0 (Portland) Bruins, 33-6 (Los Angeles) 1935 1934 Ducks, 26-3 (Portland)

Ducks, 7-0 (Los Angeles) 1933 Bruins, 12-7 (Portland) 1932 Ducks, 13-6 (Los Angeles) 1931 Ducks, 7-0 (Eugene) 1930 Ducks, 27-0 (Eugene) 1929 1928 Ducks, 26-6 (Los Angeles) Record at Eugene: 5-14 Record at Autzen: 2-12 Record at Portland: 4-3 Record at Pasadena: 6-5 Record at Los Angeles: 6-17

WASHINGTON STATE

Oregon leads, 39-37-7 Ducks, 34-31 (Pullman) 2005 Ducks, 41-38 (Pullman) 2004 Cougars, 55-16 (Eugene) 2003 Cougars, 32-21 (Pullman) 2002 2001 Ducks, 24-17 (Pullman) Ducks, 27-24 (Pullman)* 2000 Ducks, 52-10 (Eugene) 1999 Ducks, 51-29 (Pullman) 1998 1997 Cougars, 24-13 (Eugene) Cougars, 55-44 (Pullman) 1996 Ducks, 26-7 (Eugene) 1995 Cougars, 21-7 (Pullman) 1994 1993 Ducks, 46-23 (Eugene) 1992 Ducks, 34-17 (Pullman) 1991 Ducks, 40-14 (Eugene) Cougars, 51-38 (Eugene) 1989 Ducks, 43-28 (Pullman) 1988 1987 Ducks, 31-17 (Pullman) Ducks, 27-17 (Eugene) 1986 1985 Ducks, 42-39 (Pullman) 1984 Cougars, 50-41 (Eugene) 1983 Cougars, 24-7 (Pullman) 1982 Cougars, 10-3 (Eugene) Cougars, 39-7 (Pullman) 1981 1980 Ducks, 20-10 (Eugene) 1979 Ducks, 37-26 (Pullman)# 1978 Ducks, 31-7 (Eugene)# 1977 Cougars, 56-20 (Pullman) 1976 Cougars, 23-22 (Eugene) 1975 Ducks, 26-14 (Pullman) Cougars, 21-16 (Eugene) Cougars, 21-14 (Pullman) 1974 1973 Cougars, 31-14 (Eugene) 1972 1971 Cougars, 31-21 (Spokane) Ducks, 28-13 (Eugene) 1970 Ducks, 25-24 (Pullman) 1969 1968 Ducks, 27-13 (Eugene) 1967 Ducks, 17-13 (Pullman) Cougars, 14-13 (Eugene) 1966 Cougars, 27-7 (Pullman) 1965 Tie, 21-21 (Eugene) Ducks, 21-7 (Pullman) 1964 1963 1962 Ducks, 28-10 (Eugene) Cougars, 22-21 (Pullman) 1961 1960 Ducks, 21-12 (Eugene) Ducks, 7-6 (Pullman) 1959 1959 Ducks, 14-6 (Eugene) 1958 Cougars, 6-0 (Eugene) Ducks, 14-13 (Pullman) 1957 1956 Tie, 7-7 (Eugene) 1955 Ducks, 35-0 (Pullman) 1954 Ducks, 26-14 (Eugene) Cougars, 7-0 (Pullman) 1953 1952 Cougars, 19-6 (Eugene) 1951 Cougars, 41-6 (Pullman) 1950 Cougars, 21-13 (Eugene) Ducks. 21-0 (Pullman) 1949 Ducks, 33-7 (Eugene) 1948 1947 Ducks, 12-6 (Pullman) 1946 Tie, 0-0 (Eugene) 1945 Cougars, 20-13 (Pullman) 1945 Ducks, 26-13 (Eugene) 1942 Cougars, 7-0 (Pullman) Cougars, 13-0 (Eugene) Tie, 6-6 (Pullman) 1941 1940 1939 Ducks, 38-0 (Eugene) Ducks, 10-2 (Pullman) 1938 1937 Ducks, 10-6 (Portland) 1936 Cougars, 3-0 (Eugene) Cougars, 7-0 (Pullman) 1926 1924 Tie, 7-7 (Portland) 1923 Cougars, 13-7 (Pullman) Ducks, 13-0 (Eugene) Tie, 7-7 (Pullman) 1922 1921

Record at Eugene: 3-1-0

Record at Autzen: 3-1-0

Record at Fresno: 1-1-0

Ducks, 43-40 (Eugene)*

Ducks, 30-27 (Fresno)*

Bulldogs, 10-4 (Eugene)

Bulldogs, 23-16 (Fresno)

1997

1996

1982

1981

* overtime

OPPONENT SERIES

Cougars, 7-0 (Portland) 1919 Cougars, 26-3 (Pullman) 1917 Ducks, 12-3 (Portland) 1916 Cougars, 28-3 (Pullman) 1915 Ducks, 7-0 (Pullman) 1914 1912 Cougars, 7-0 (Eugene) 1911 Ducks, 6-0 (Pullman) 1903 Tie, 0-0 (Eugene) Cougars, 16-0 (Pullman) 1901 Record at Eugene: 17-15-4# Record at Autzen: 9-8 Record at Portland: 2-1-1 Record at Pullman: 22-18-2# Record at Spokane: 0-1 #Games later forfeited

PORTLAND STATE

Oregon leads, 2-0-0 Ducks, 41-0 (Eugene) 2002 1994 Ducks, 58-16 (Eugene) Record at Eugene: 2-0-0 Record at Autzen: 2-0-0

WASHINGTON

Washington leads, 58-35-5 Ducks, 45-21 (Eugene) 2005 2004 Ducks, 31-6 (Eugene) Huskies, 42-10 (Seattle) 2003 2002 Huskies, 42-14 (Eugene) 2000 Ducks, 23-16 (Eugene) 1999 Huskies, 34-20 (Seattle) Ducks, 27-22 (Eugene) 1998 Ducks, 31-28 (Seattle) 1997 Huskies, 33-14 (Eugene) 1996 Ducks, 24-22 (Seattle) 1995 1994 Ducks, 31-20 (Eugene) Huskies, 21-6 (Seattle) 1993 1992 Huskies, 24-3 (Eugene) 1991 Huskies, 29-7 (Seattle) 1990 Huskies, 38-17 (Seattle) Huskies, 20-14 (Seattle) Ducks, 17-14 (Eugene) 1989 1988 Ducks, 29-22 (Eugene) 1987 1986 Huskies, 38-3 (Seattle) Huskies, 19-13 (Eugene) 1985 1984 Huskies, 17-10 (Seattle) 1983 Huskies, 32-3 (Eugene) Huskies, 37-21 (Seattle) 1982 Huskies, 17-3 (Eugene) 1981 1980 Ducks, 34-10 (Seattle) 1979 Huskies, 21-17 (Eugene) 1978 Huskies, 20-14 (Seattle) 1977 Huskies, 54-0 (Eugene) 1976 Huskies, 14-7 (Seattle) 1975 Huskies, 27-17 (Eugene) 1974 Huskies, 66-0 (Seattle) Ducks, 58-0 (Eugene) 1973 1972 Huskies 23-17 (Seattle) Ducks, 23-21 (Eugene) 1971 Huskies, 25-23 (Seattle) 1970 Ducks, 22-7 (Eugene) 1969 Ducks, 3-0 (Seattle) 1968 1967 Huskies, 26-0 (Eugene) 1966 Huskies, 10-7 (Seattle) Huskies, 24-20 (Portland) 1965 Ducks, 7-0 (Seattle) 1964 Huskies, 26-19 (Portland) 1963 Tie, 21-21 (Seattle) 1962 Ducks, 7-6 (Portland) 1961 Huskies, 7-6 (Seattle) 1960 1959 Huskies, 13-12 (Portland) 1958 Huskies, 6-0 (Seattle) Huskies, 13-6 (Portland) 1957 Huskies, 20-7 (Seattle) 1956 Huskies, 19-7 (Portland) 1955 Ducks, 26-7 (Seattle) 1954 1953 Huskies, 14-6 (Portland) Huskies, 49-0 (Seattle) 1952 1951 Huskies, 63-6 (Portland) 1950 Huskies, 27-12 (Seattle) 1949 Huskies, 28-27 (Portland) Ducks, 13-7 (Seattle) 1948 Ducks, 6-0 (Portland) 1947 1946 Huskies, 16-0 (Seattle) Huskies, 7-0 (Portland) 1945 1945 Huskies, 20-6 (Seattle) 1942 Huskies, 15-7 (Portland)

Ducks, 19-16 (Seattle) Huskies, 10-0 (Portland) Huskies, 20-13 (Seattle) 1940 1939 Ducks, 3-0 (Portland) 1938 Huskies, 14-0 (Seattle) 1937 1936 Huskies, 7-0 (Portland) 1935 Ducks, 7-6 (Seattle) 1934 Huskies, 16-6 (Portland) 1933 Ducks, 6-0 (Seattle) Tie, 0-0 (Portland) 1932 Ducks, 13-0 (Seattle) 1931 1930 Ducks, 7-0 (Portland) Ducks, 14-0 (Seattle) 1929 1928 Ducks, 27-0 (Seattle) 1927 Huskies, 7-0 (Seattle) 1926 Huskies, 23-9 (Eugene) Huskies, 15-14 (Seattle) Ducks, 7-3 (Seattle) 1925 1924 Huskies, 26-7 (Seattle) 1923 Tie, 3-3 (Seattle) 1922 Ducks, 17-0 (Seattle) 1920 Ducks, 34-13 (Seattle) 1919 1918 Ducks, 7-0 (Seattle) 1916 Tie, 0-0 (Seattle) 1914 Huskies, 10-0 (Seattle) Huskies, 10-7 (Seattle) 1913 1912 Huskies, 30-14 (Seattle) 1911 Huskies, 29-3 (Seattle) 1909 Huskies, 20-6 (Seattle) 1908 Huskies, 15-0 (Seattle) 1907 Ducks, 6-0 (Seattle) 1906 Ducks, 16-6 (Seattle) 1905 Tie, 12-12 (Seattle) Ducks, 18-0 (Seattle) 1904 1903 Huskies 6-5 (Seattle) Ducks, 43-0 (Seattle) 1900 Record at Eugene: 10-11 Record at Autzen: 10-10 Record at Portland: 4-14-1

USC

Record at Seattle: 21-33-4

1941

USC leads. 35-15-2 Trojans, 45-13 (Eugene) 2005 2002 Trojans, 44-33 (Eugene) Ducks, 24-22 (Eugene) 2001 Ducks, 28-17 (Los Angeles) Ducks, 33-30 (Eugene)*** 2000 1999 1998 Ducks, 17-13 (Eugene) Trojans, 24-22 (Los Angeles) Ducks, 22-7 (Los Angeles) 1997 1994 Trojans, 24-13 (Eugene) 1993 Trojans, 32-10 (Los Angeles) 1992 Trojans, 30-14 (Eugene) 1991 1988 Trojans, 42-14 (Los Angeles) 1998 Ducks, 17-13 (Eugene) Trojans, 24-22 (Los Angeles) Ducks, 22-7 (Los Angeles) 1997 1994 Trojans, 24-13 (Eugene) 1993 1992 Trojans, 32-10 (Los Angeles) Trojans, 30-14 (Eugene) 1991 1988 Trojans, 42-14 (Los Angeles) 1987 Ducks, 34-27 (Eugene) 1986 Trojans, 35-21 (Los Angeles) Trojans, 20-6 (Tokyo) 1985 Trojans, 19-9 (Eugene) 1984 Trojans, 38-7 (Los Angeles) 1982 Tie, 7-7 (Eugene) 1980 1978 Trojans, 37-10 (Éugene) 1977 Trojans, 33-15 (Los Angeles) 1976 Trojans, 53-0 (Eugene) Trojans, 17-3 (Los Angeles) Trojans, 16-7 (Eugene) 1975 1974 1973 Trojans, 31-10 (Los Angeles) 1972 Trojans, 18-10 (Eugene) 1971 Ducks, 28-23 (Los Angeles) 1970 Ducks, 10-7 (Eugene) 1968 Trojans, 20-13 (Eugene) Trojans, 28-6 (Los Ángeles) Ducks, 25-0 (Portland) 1967 1958 Ducks, 16-7 (Los Angeles) 1957 1956 Ducks, 7-0 (Portland) 1955 Trojans, 42-15 (Los Ángeles) 1954 Trojans, 24-14 (Portland) 1953 Ducks, 13-7 (Portland) Trojans, 30-21 (Los Angeles) Trojans, 40-13 (Los Angeles) 1950 1949 Ducks, 8-7 (Portland) 1948

1946 Trojans, 43-0 (Los Angeles) Trojans, 40-0 (Los Angeles) 1942 Ducks, 20-6 (Los Angeles) 1941 1940 Trojans, 13-0 (Los Angeles) Tie, 7-7 (Los Angeles) 1939 1938 Trojans, 31-7 (Eugene) 1937 Trojans, 34-14 (Los Angeles) Trojans, 26-0 (Los Angeles) 1936 1934 Trojans, 33-0 (Los Angeles) Trojans, 26-0 (Los Angeles) 1933 Trojans, 33-0 (Los Angeles) 1932 Trojans, 53-0 (Los Angeles) 1931 Trojans, 21-0 (Los Angeles) 1920 Ducks, 34-0 (Los Angeles) 1915 Record at Eugene: 5-12-1 Record at Autzen: 4-10-1 Record at Portland: 4-2-0 Record at Los Angeles: 6-21-1 Neutral Record: 0-1-0

ARIZONA

Oregon leads, 19-12-0 Ducks, 28-21 (Tucson) Ducks, 28-14 (Eugene) 2005 2004 2003 Ducks, 48-10 (Tucson) Ducks, 31-14 (Tucson) 2002 2001 Ducks, 63-28 (Tucson) 2000 Ducks, 14-10 (Eugene) Ducks, 44-41 (Tucson) 1999 1998 Wildcats, 38-3 (Tucson) Ducks, 16-9 (Eugene) 1997 Ducks, 49-31 (Eugene) 1996 Ducks, 17-13 (Tucson) Ducks, 10-9 (Eugene) 1995 1994 Wildcats, 31-10 (Tucson) 1993 Wildcats, 22-17 (Tucson) 1990 1989 Ducks, 16-10 (Eugene) Wildcats, 41-27 (Tucson) Wildcats, 37-17 (Eugene) 1988 1986 Wildcats, 20-8 (Tucson) 1985 1984 Wildcats 28-14 (Tucson) Ducks, 19-10 (Tucson) 1983 Ducks, 13-7 (Eugene) 1982 Wildcats, 18-14 (Eugene) 1981 Wildcats, 24-13 (Tucson) 1979 1978 Wildcats, 24-3 (Eugene) 1972 Ducks, 24-7 (Eugene) 1964 Ducks, 21-0 (Eugene) 1963 Ducks. 28-12 (Tucson) 1961 Wildcats, 15-6 (Portland) 1955 Ducks, 46-27 (Tucson) Ducks, 39-21 (Eugene) 1951 Wildcats, 20-6 (Tucson) 1937

Record at Eugene: 10-3-0 Record at Autzen: 8-3-0 Record at Portland: 0-1-0 Record at Tucson: 9-8-0

OREGON STATE

Oregon leads, 55-44-10 Ducks, 56-14 (Eugene) 2005 Beavers, 50-21 (Corvallis) 2004 Ducks, 34-20 (Eugene) 2003 2002 Beavers, 45-24 (Corvallis) 2001 Ducks, 17-14 (Eugene) 2000 Beavers, 23-13 (Corvallis) Ducks, 25-14 (Eugene) 1999 Beavers, 44-41 (Corvallis)** 1998 1997 Ducks, 48-30 (Eugene) 1996 Ducks, 49-13 (Corvallis) Ducks, 12-10 (Eugene) 1995 1994 Ducks, 17-13 (Corvallis) 1993 Beavers, 15-12 (Eugene) 1992 Ducks, 7-0 (Corvallis) Beavers, 14-3 (Eugene) 1991 Ducks, 6-3 (Corvallis) 1990 1989 Ducks, 30-21 (Eugene) Beavers, 21-10 (Corvallis) 1988 Ducks, 44-0 (Eugene) 1987 1986 Ducks, 49-28 (Corvallis) 1985 Ducks, 34-13 (Eugene) 1984 Ducks, 31-6 (Corvallis) 1983 Tie, 0-0 (Eugene) 1982 Ducks, 7-6 (Corvallis) Ducks, 47-17 (Eugene) 1981 1980 Ducks, 40-21 (Corvallis) 1979 Ducks, 24-3 (Eugene)

Ducks, 24-3 (Corvallis) 1978 Ducks, 28-16 (Eugene) 1977 Ducks, 23-14 (Corvallis) 1976 Ducks, 14-7 (Eugene) 1975 Beavers, 35-16 (Corvallis) 1974 Beavers, 17-14 (Eugene) 1973 1972 Ducks, 30-3 (Corvallis) 1971 Beavers, 30-29 (Eugene) Beavers, 24-9 (Corvallis) 1970 Beavers, 10-7 (Eugene) 1969 Beavers, 41-19 (Corvallis) 1968 Beavers, 14-10 (Eugene) 1967 Beavers, 20-15 (Corvallis) 1966 Beavers, 19-14 (Eugene) 1965 1964 Beavers, 7-6 (Corvallis) 1963 Ducks, 31-14 (Eugene) 1962 Beavers, 20-17 (Corvallis) Beavers, 6-2 (Eugene) 1961 Tie, 14-14 (Corvallis) 1960 1959 Beavers, 15-7 (Eugene) Ducks, 20-0 (Corvallis) 1958 1957 Beavers, 10-7 (Eugene) 1956 Tie, 14-14 (Corvallis) 1955 Ducks, 28-0 (Eugene) 1954 Ducks, 33-14 (Corvallis) Beavers, 7-0 (Eugene) 1953 1952 Beavers, 22-19 (Portland) 1951 Beavers, 14-7 (Eugene) 1950 Beavers, 14-2 (Portland) 1949 Beavers, 20-10 (Eugene) 1948 Ducks, 10-0 (Corvallis) 1947 Ducks, 14-6 (Eugene) Beavers, 13-0 (Corvallis) 1946 1945 Beavers, 13-12 (Eugene) Beavers, 19-6 (Corvallis) 1945 Beavers, 39-2 (Corvallis) 1942 1941 Beavers, 12-7 (Eugene) Ducks, 20-0 (Corvallis) 1940 Beavers, 19-14 (Eugene) 1939 1938 Beavers, 14-0 (Portland) 1937 Beavers, 14-0 (Eugene) Beavers, 18-0 (Corvallis) Ducks 13-0 (Eugene) 1936 1935 Ducks, 9-6 (Portland) 1934 1933 Ducks, 13-3 (Portland) 1932 Ducks, 12-6 (Corvallis) Tie, 0-0 (Eugene) 1931 1930 Beavers, 15-0 (Corvallis) 1929 Ducks, 16-0 (Eugene) Ducks, 12-0 (Corvallis) Beavers, 31-7 (Eugene) 1928 1927 Beavers, 16-0 (Corvallis) 1926 Beavers, 24-13 (Eugene) 1925 Ducks, 7-3 (Corvallis) 1924 Beavers, 6-0 (Eugene) 1923 1922 Ducks, 10-0 (Corvallis) 1921 Tie, 0-0 (Eugene) Tie, 0-0 (Eugene) Ducks, 9-0 (Eugene) 1920 1919 Ducks, 13-6 (Corvallis) 1918 Beavers, 14-7 (Portland) 1917 Ducks, 27-0 (Corvallis) 1916 1915 Ducks, 9-0 (Eugene) 1914 Tie, 3-3 (Corvallis) 1913 Tie, 10-10 (Albany) 1912 Ducks, 3-0 (Albany) Ducks, 12-0 (Corvallis) 1910 Ducks, 12-0 (Eugene) 1909 Ducks, 8-0 (Portland) 1908 1907 Beavers, 4-0 (Eugene) Tie, 0-0 (Corvallis) 1906 Ducks, 6-0 (Eugene) 1905 1904 Ducks, 6-5 (Corvallis) 1903 Ducks, 5-0 (Eugene) 1902 Tie, 0-0 (Corvallis) Ducks, 38-0 (Eugene) Ducks, 38-0 (Corvallis) 1899 1898 1897 Beavers, 26-8 (Eugene) 1896 Ducks, 12-8 (Corvallis) Ducks, 2-0 (Eugene) 1896 1895 Ducks, 44-0 (Eugene) 1894 Beavers, 16-0 (Eugene) Record at Eugene: 25-23-4

Record at Autzen: 12-6-1 Record at Portland: 3-4-0 Record at Corvallis: 25-17-5 Record at Albany: 1-0-1 * overtime

RECORD US. ALL OPPONENTS

OREGON

	w	L	т	First	Last		w	L	т	First	Last
Air Force	8	3	1	1959	1997	North Dakota	0	0	1	1931	1931
Albany College	3	0	2	1894	1904	Northwestern	0	1	0	1974	1974
Arizona	19	12	0	1937	2005	Notre Dame	0	1	1	1976	1982
Arizona State	10	16	0	1966	2005	Ohio State	0	7	0	1957	1987
Army	0	0	2	1969	1970	Oklahoma	0	6	0	1958	2005
Boston University	0	1	0	1951	1951	Oregon Alumni	6	0	0	1903	1913
Bremerton Sailers	1	0	0	1913	1913	Oregon Medics	1	0	0	1902	1902
Brigham Young	3	2	0	1964	1990	Oregon State	55	44	10	1894	2005
California	30	36	2	1899	2005	Pacific (Calif.)	4	3	0	1946	1995
Capitol A.C.	0	1	0	1900	1900	Pacific (Ore.)	14	0	2	1894	1932
Camp Lewis	1	0	0	1918	1918	Pearl Harbor	1	0	0	1921	1921
Chemawa Indians	5	0	0	1897	1905	Pendleton H.S.	1	0	0	1901	1901
Colorado	7	8	0	1949	2002	Pennsylvania	1	0	0	1916	1916
Colorado State	3	1	0	1976	1996	Penn State	1	3	0	1960	1995
Columbia	1	0	0	1933	1933	Pittsburgh	2	2	0	1956	1965
Drake	1	0	0	1930	1930	Portland	4	1	0	1894	1936
Florida	0	1	0	1929	1929	Portland State	2	0	0	1994	2002
Fordham	0	1	0	1938	1938	Puget Sound	1	0	0	1910	1910
Foundation	1	0	0	1918	1918	Purdue	0	1	0	1979	1979
Fresno State	4	2	0	1981	2005	Rice	1	0	0	1962	1962
Georgia	0	1	0	1977	1977	St. Mary's	3	7	0	1929	1950
Gonzaga	5	1	0	1932	1939	San Diego State	4	0	0	1985	1990
Harvard	0	1	0	1919	1919	San Francisco	1	0	0	1947	1947
Hawaii	4	3	0	1921	1994	San Jose State	12	6	0	1953	1998
Honolulu	1	0	0	1928	1928	Santa Barbara	1	0	0	1948	1948
Houston	2	0	0	1983	2005	Santa Clara	2	0	0	1932	1941
Idaho	52	3	4	1901	2004	Southern Methodist	1	1	0	1948	1963
Idaho State	1	0	0	1988	1988	Southern Oregon	2	0	0	1899	1900
Illinois	2	1	0	1970	1995	Stanford	25	43	1	1900	2005
Indiana	2	1	0	1963	2004	Texas	1	4	0	1941	2001
lowa	2	1	0	1949	1994	Texas Christian	1	1	0	1977	1978
Kansas	0	1	1	1980	1981	Texas-El Paso	2	0	0	1998	1999
Linfield	3	0	0	1927	1933	Texas Tech	2	0	0	1991	1992
Long Beach State	3	0	0	1984	1989	Tulsa	1	0	0	1989	1989
Louisiana State	1	2	0	1932	1977	UCLA	21	38	0	1928	2004
Mare Island Marines	0	1	0	1917	1917	USC	15	35	2	1915	2005
Miami (Fla.)	0	1	0	1958	1958	Utah	17	8	0	1933	2003
Michigan	1	3	0	1948	2003	Utah State	3	0	0	1976	2001
Michigan State	2	2	0	1979	1999	U.S. Marines	2	0	0	1937	1940
Minnesota	1	3	0	1961	2003	Vancouver Barr.	1	0	0	1911	1911
Mississippi State	2	0	0	2002	2003	Wake Forest	0	2	0	1992	2002
Missouri	0	1	0	1972	1972	Washington	35	58	5	1900	2005
Montana	7	0	1	1928	2005	Washington State	39	37	7	1901	2005
Montana State	1	0	0	1947	1947	West Virginia	2	0	0	1960	1963
Multnomah A.C.	11	20	3	1896	1925	Western Oregon	2	Ő	Õ	1928	1931
Navy Pre-Flight	0	1	0	1942	1942	Whitman	7	3	0	1901	1924
Nebraska	1	5	0	1952	1986	Whitworth	, 1	0	0	1906	1906
Nevada	5	1	0	1947	2003	Willamette	22	1	1	1895	1931
Nevada-Las Vegas	2	0	0	1980	1992	Wisconsin	1	3	0	1977	2001
New Mexico State	1	0	0	1991	1991		530	453	46	.540	2001
New York Univ.	1	0	0	1931	1931						
		0	0		1001	(record reflects forfeits	s to Wash	ninaton S	tate in 1	978 and 10	979)

(record reflects forfeits to Washington State in 1978 and 1979)





INDIVIDUAL SINGLE GAME

MOST YARDS RUSHING

Name	Yds.	Att.	Date	Opponent
1. Onterrio Smith	285	26	10-27-01	@Washington State
2. Bobby Moore	249	27	9-18-71	Utah
3. Tony Cherry	227	27	9-21-85	Stanford
4. Saladin McCullough	n223	25	11-9-96	Arizona
5. Reuben Droughns	217	39	10-10-98	@Washington State
6. Derek Loville	215	23	10-15-88	Idaho State
7. Reuben Droughns	214	22	9-26-98	Stanford
8. Jack Morris	212	15	11-16-57	@USC
9. Derek Loville	203	30	10-21-89	@Arizona State
10. Reuben Droughns	202	45	10-23-99	@Arizona
Reuben Droughns	202	17	9-5-98	Michigan State

MOST YARDS PASSING

Name	Yds.	Date	Opponent
1. Bill Musgrave	489	11-4-89	@Brigham Young
2. Ryan Perry-Smith	468	9-28-96	@Arizona State
3. Danny O'Neil	465	1-2-95	Penn State
4. Akili Šmith	456	12-25-98	Colorado
5. Bill Musgrave	443	9-8-90	San Diego State
6. Akili Smith	442	11-7-98	Washington
Kellen Clemens	437	10-9-04	@Washington State
8. Joey Harrington	434	10-28-00	@Arizona State
9. Akili Smith	430	11-21-98	@Oregon State
10. Kellen Clemens	425	10-15-05	Washington

MOST PASS RECEPTIONS

Name	Rec.	Date	Opponent
1. Samie Parker	16	12-31-03	Minnesota
2. Demetrius Williams	12	10-9-04	@Washington State
3. Marshaun Tucker	11	10-28-00	@Arizona State
Cristin McLemore	11	9-23-95	Stanford
Josh Wilcox	11	1-2-95	Penn State
Cristin McLemore	11	11-13-93	Stanford
Derrick Deadwiler	11	10-2-93	@California
Greg Bauer	11	11-13-76	Stanford
Bob Newland	11	11-7-70	Air Force
10. James Finley	10	9-1-05	@Houston
Damon Griffin	10	11-21-98	@Oregon State
Jed Weaver	10	11-21-98	@Oregon State
Josh Wilcox	10	9-14-96	Colorado State
Cristin McLemore	10	1-2-95	Penn State
Tony Hargain	10	9-8-90	San Diego State
Bob Newland	10	9-19-70	@Illinois
Ron Stover	10	1-1-58	Ohio State
Ron Stover	10	1-1-58	Ohio State

MOST YARDS RECEIVING

Name	Yds.	Date	Opponent
1. Tony Hartley	242	11-7-98	Washington
2. Derrick Deadwiler	234	10-2-93	@California
3. Cristin McLemore	230	11-13-93	Stanford
Bob Newland	225	9-19-70	@Illinois
5. Blake Spence	214	10-18-97	Utah
6. Tony Hargain	206	9-8-90	San Diego State
7. Samie Parker	200	12-31-03	Minnesota
8. Pat Johnson	199	11-22-97	Oregon State
9. Marshaun Tucker	196	9-9-00	@Wisconsin
10. Lew Barnes	183	10-26-85	@San Diego State

MOST YARDS TOTAL OFFENSE

Name	Yds.	Pass	Rush	Date	Opponent
1. Bill Musgrave	498	489	9	11-4-89	@Brigham Young
2. Kellen Clemens	473	437	36	10-9-04	@WSU
Bill Musgrave	468	443	25	9-8-90	San Diego State
4. Akili Smith	457	456	1	12-25-98	Colorado
5. Akili Smith	456	442	14	11-7-98	Washington
6. Kellen Clemens	447	425	22	10-15-05	Washington
7. Ryan Perry-Smith	446	468	-22	9-28-96	@Arizona State
8. Danny O'Neil	445	465	-20	1-2-95	Penn State
9. Joey Harrington	433	434	-1	10-28-00	@Arizona State
10. Akili Smith	421	430	-9	11-21-98	@Oregon State

MOST ALL-PURPOSE YARDS

News	v	Durch	·			0
Name	Yds.	Rush	Rec.	Ret.	Date	Opponent
 Onterrio Smith 	342	285	0	57	10-27-01	@WSU
2. Keenan Howry	338	0	152	186	10-20-01	Stanford
Bobby Moore	338	249	89	0	9-18-71	Utah
4. Pat Johnson	337	-6	199	144	11-22-97	OSU
5. Tony Cherry	323	83	0	240	10-27-84	WSU
6. Tony Cherry	320	227	33	60	9-21-85	Stanford
7. Ricky Whittle	312	161	72	79	10-14-95	@California
8. Saladin McCullough	302	123	24	155	9-27-97	@Stanford
9. Don Reynolds	290	179	5	106	9-29-73	Utah
10. Pat Johnson	272	0	169	103	12-20-97	Air Force

MOST INTERCEPTIONS

Name	Int.	Date	Opponent
 Shy Huntington 	4	1-1-17	Pennsylvania
2. Steve Smith	3	1-1-02	Colorado
Steve Smith	3	9-22-01	USC
Jake Leicht	3	10-20-45	Washington State
Jake Leicht	3	11-17-45	California
Woodley Lewis	3	9-24-49	Idaho
George Shaw	3	9-29-51	Arizona
George Shaw	3	11-3-51	Idaho
Dick James	3	10-22-55	Arizona
Ed Hulbert	3	11-1-86	California
Anthony Newman	3	11-22-86	Oregon State
Daryle Smith	3	9-29-90	Brigham Young
Herman O'Berry	3	11-7-92	California



Samie Parker 2000-03

ALL-TIME LEADERS



INDIVIDUAL SINGLE GAME

LONGEST RUN

Name	Yds.	Date	Opponent
1. Bob Smith	92*	11-5-38	Idaho
2. Don Reynolds	85*	10-21-72	Stanford
Louie Anderson	85*	10-18-24	Stanford
John Zacharias	85*	10-19-07	Pacific
5. Ricky Whittle	80*	11-7-92	California
Tony Cherry	80*	9-21-85	Stanford
Mel Renfro	80*	9-23-61	Idaho
8. George Bell	78*	10-23-46	@Oregon State
9. Saladin McCullough	76*	12-20-97	Air Force
Bobby Moore	76*	11-29-69	@Hawaii
Jack Morris	76*	9-21-57	@ldaho


LONGEST PASS PLAY

Receiver/Passer	Yds.	Date	Opponent
1. Newland/Blanchard	95*	9-19-70	@Illinois
2. Johnson/Maas	90*	11-22-97	Oregon State
3. Obee/Nelson	89*	11-14-87	@Washington State
4. Johnson/Graziani	88*	8-31-96	@Fresno State
5. Tate/O'Neil	87*	9-25-93	@Illinois
6. Williams/Clemens	86*	8-30-03	@Mississippi State
DeBisschop/Miller	86*	11-16-85	@Arizona
8. Williams/Clemens	85*	11-1-03	@Washington
Moore/Fouts	85*	11-6-71	@Air Force
10. Howry/Fife	84*	11-23-02	@Oregon State
Anderson/Dunham	84*	11-1-52	Pacific

LONGEST KICKOFF RETURN

Name	Yds.	Date	Opponent
1. Woodley Lewis	102*	10-15-49	Colorado
2. Jason Cooper	99*	9-18-99	Nevada
Chris Oldham	99*	10-8-88	@USC
4. Jonathan Stewart	97*	11-19-05	Oregon State
Kenny Washington	97*	11-15-03	@UCLA
6. Onterrio Smith	96*	10-20-01	Stanford
7. Pat Johnson	95*	10-12-96	@Stanford
8. Mel Renfro	94*	11-4-61	@Stanford
9. Saladin McCullough	93*	9- 4-97	Arizona
Steve Brown	93*	11-7-81	@Washington State

*Touchdown



Tom Blanchard (1967-70)

LONGEST PUNT RETURN

Name	Yds.	Date	Opponent
 Woodley Lewis 	92*	11-14-49	Oregon State
2. Jay Graybeal	90*	12-4-37	@Arizona
3. Ronnie Harris	87*	9-26-92	Nevada-Las Vegas
Bill Bowerman	87*	10-10-31	@Washington
5. Brian Brown	86*	10-20-90	Arizona State
6. Keenan Howry	81	10-20-01	Stanford
7. John Kitzmiller	80*	10-19-29	Idaho
8. E.C. Latourette	80*	11-13-09	@ldaho
9. Keenan Howry	79*	10-12-02	@UCLA
10. Steve Donnelly	78*	10-27-73	Washington

LONGEST INTERCEPTION RETURN

Name	Yds.	Date	Opponent
1. Ken Klein	99*	10-15-66	@ Air Force
2. Kenny Wheaton	97*	10-22-94	Washington
Kenny Bryant	97*	9-17-77	@ Texas Christian
4. John Kitzmiller	96*	11-29-28	UCLA
5. Daryle Smith	94*	10-5-91	New Mexico State
6. Robert Robinson	92	10-26-29	@ Washington
7. Justin Phinisee	86	10-1-05	@ Stanford
8. Isaac Walker	82*	10-21-95	Washington State
9. Matt Smith	81*	10-9-99	@ UCLA
10. Steve Kemp	81*	12-20-90	Arizona State

LONGEST FIELD GOAL (All FG Over 50 Yards)

(All I d Over ou Talds)							
Name	Yds.	Date	Opponent				
1. Jared Siegel	59	10-12-02	@ UCLA				
2. Roy Geiger	57	10-29-77	@ Washington State				
Tommy Thompson	56	10-17-92	Washington				
Steve Buettner	56	11-6-71	@ Air Force				
5. Tommy Thompson	54	11-6-93	@ Arizona				
6. Jared Siegel	53	10- 5-02	@ Arizona				
Kirk Dennis	53	10-3-87	Washington				
Dean Otto	53	9-21-85	Stanford				
Fred Moullen	53	10-13-08	Idaho				
10. Jared Siegel	52	9-21-02	Portland State				
Tommy Thompson	52	10-30-93	Washington State				
Tim Wise	52	11-20-82	Arizona				
13. Paul Martinez	51	9-1-05	@Houston				
Matt Evensen	51	10-8-05	@ Arizona State				
Jared Siegel	51	10-23-04	@ Stanford				
Jared Siegel	51	11-15-03	@ UCLA				
Tommy Thompson	51	10-3-92	Arizona State				
Gregg McCallum	51	9-28-91	USC				
Gregg McCallum	51	9-22-90	@ Arizona				
Paul Schwabe	51	11-12-83	@ Stanford				
Roy Geiger	51	10-22-77	@ Louisiana State				
Roy Geiger	51	10-9-76	@ California				



Matt Evensen

ALL-TIME LEADERS



FG

Δtt

INDIVIDUAL ONE SEASON

Name

RUSHING

(All 1,000-yard Seasons)							
Name	Year	тс	YG	Net	Avg.	TD	Yds/G
1. Saladin McCullough	1997	267	1411	1343	5.03	9	111.9
2. Reuben Droughns	1999	277	1307	1234	4.45	9	112.2
3. Bobby Moore	1971	249	1295	1211	4.86	7	121.1
4. Derek Loville	1988	265	1256	1202	4.53	13	100.2
5. Maurice Morris	2000	286	1313	1188	4.20	8	99.0
6. Terrence Whitehead	2004	200	1164	1144	5.70	6	104.0
7. Onterrio Smith	2002	244	1169	1141	4.68	12	114.1
8. Onterrio Smith	2001	175	1088	1058	6.05	7	88.2
9. Maurice Morris	2001	180	1102	1049	5.83	9	95.4
10. Ricky Whittle	1995	260	1134	1021	3.93	12	85.1
11. Tony Cherry	1985	211	1048	1006	4.77	9	100.6
12. Don Reynolds	1973	226	1045	1002	4.43	6	91.1

PASSING							
Name	Year	PA	PC	PI	YG	Pct.	TD
1. Akili Smith	1998	371	215	8	3763	.580	32
2. Danny O'Neil	1993	360	223	15	3224	.619	22
3. Bill Musgrave	1989	401	231	16	3081	.576	22
4. Joey Harrington	2000	405	214	14	2967	.528	22
5. Joey Harrington	2001	364	214	6	2764	.588	27
6. Jason Fife	2002	367	190	10	2752	.518	24
Bill Musgrave	1990	348	202	12	2611	.575	17
8. Tony Graziani	1995	426	231	10	2604	.542	13
Kellen Clemens	2004	372	223	10	2548	.599	22
10. Chris Miller	1986	356	216	13	2503	.607	12

TOTAL OFFENSE

Name	Year	Plays	Rush	Pass	Total
1. Akili Smith	1998	453	184	3763	3,947
2. Joey Harrington	2000	471	124	2967	3,091
3. Danny O'Neil	1993	457	-137	3224	3,087
4. Bill Musgrave	1989	446	-79	3081	3,002
5. Tony Graziani	1995	507	236	2604	2,840
6. Joey Harrington	2001	419	56	2764	2,820
7. Jason Fife	2002	443	67	2752	2,819
Kellen Clemens	2004	490	190	2548	2,738
Kellen Clemens	2005	358	228	2406	2,634
10. Chris Miller	1986	430	46	2503	2,549

PASS RECEPTIONS

•	AUU.				
Name	Year	PC	YG	Avg.	TD
 Samie Parker 	2003	77	1088	14.1	7
Bob Newland	1970	67	1123	16.6	7
Cristin McLemore	1995	64	1036	16.2	4
4. Demetrius Williams	2005	59	1059	17.9	10
5. Damon Griffin	1998	58	1038	17.9	7
6. Tony Hartley	1999	56	881	15.7	З
7. Pat Johnson	1997	55	1072	19.5	8
Ricky Whittle	1995	55	437	7.9	1
9. Bobby Moore	1969	54	786	14.5	10
10. Greg Bauer	1976	53	632	11.9	2

DE	-~		VAI		
	-	-		RDAGE	
Name	Year	PC	YG	Avg.	TD
 Bob Newland 	1970	67	1123	16.6	7
2. Samie Parker	2003	77	1088	14.1	7
Pat Johnson	1997	55	1072	19.5	8
4. Demetrius Williams	2005	55	1059	17.9	10
5. Damon Griffin	1998	58	1038	17.9	7
Cristin McLemore	1995	64	1036	16.2	4
7. Tony Hartley	1999	56	1015	21.1	10
8. Demetrius Williams	2003	51	935	18.3	8
9. Marshaun Tucker	2000	51	882	17.3	6
10. Tony Hartley	1999	56	881	15.7	3

ALL-PURPOSE YARDS Name Year Rush Rec KR PR Total 1. Saladin McCullough 1997 1343 160 441 0 1.944

 Saladin McCullough 	1997	1343	160	441	0	1,944
2. Ricky Whittle	1995	1021	437	477	0	1,935
3. Pat Johnson	1997	-6	1072	516	249	1,831
4. Sean Burwell	1990	969	340	304	0	1,613
5. Terrence Whitehead	2004	1144	405	0	53	1,602
6. Tony Cherry	1985	1006	245	286	0	1,537
7. Bobby Moore	1971	1211	324	0	0	1,535
8. Jake Leicht	1947	630	190	232	480	1,532
9. Sean Burwell	1992	822	293	406	0	1,521
10. Onterrio Smith	2001	1058	71	359	0	1,488

SCORING						
Name	Year	TD	1-PT	2-PT	FG	PTS
1. Nathan Villegas	1998	0	57-57	0	20-22	117
2. Jared Siegel	2002	0	49-50	0	20-24	109
Gregg McCallum	1989	0	37-37	0	24-32	109
 Bobby Moore 	1969	15	0-0	1	0-0	92
Saladin McCullough	1996	15	0-0	0	0-0	90
6. Tommy Thompson	1992	0	22-24	0	21-34	85
7. Jared Siegel	2003	0	45-45	0	13-19	84
Derek Loville	1989	14	0-0	0	0-0	84
9. Paul Martinez	2005	0	26-30	0	19-24	83
10. Gregg McCallum	1990	0	36-36	0	15-18	81

FIELD GOALS

Nume	icui		~
1. Gregg McCallum	1989	24	32
2. Tommy Thompson	1992	21	34
3. Jared Siegel	2002	20	24
Nathan Villegas	1998	20	22
5. Paul Martinez	2005	19	24
6. Kirk Dennis	1988	17	32
7. Joshua Smith	1995	16	24
Tommy Thompson	1993	16	21
9. Gregg McCallum	1990	15	18
Kirk Dennis	1987	15	22
10. Five players tied		13	

FIELD GOAL PERCENTAGE

Name	Year	Pct.	FG-FGA
1. Matt MacLeod	1985	1.000	8-8
2. Nathan Villegas	1998	.909	20-22
3. Jared Siegel	2002	.833	20-24
Gregg McCallum	1990	.833	15-18
5. Paul Martinez	2005	.792	19-24
6. Josh Frankel	1999	.786	11-14
7. Tommy Thompson	1993	.762	16-21
8. Gregg McCallum	1989	.750	24-32
9. Nathan Villegas	1999	.722	13-18
10. Joshua Smith	1996	.706	12-17

PUNTING AVERAGE

Name	Year	Avg.	No.
1. Josh Bidwell	1998	46.0	51
2. Mike Preacher	1986	43.7	49
Mike Preacher	1984	43.0	57
4. Len Isberg	1940	42.8	39
5. Mike Preacher	1985	42.3	60
6. Jose Arroyo	2002	42.2	77
Alan Pitcaithley	1969	42.2	28
8. Kurtis Doerr	1999	41.7	59
9. Tommy Thompson	1992	41.4	61
10. Kevin Hicks	1983	41.3	72

PUNT RETURN YARDS

Name	Year	Yards	Avg.	No.
1. Michael Fletcher	1998	532	11.6	46
2. Ronnie Harris	1992	517	11.2	46
3. Jake Leicht	1947	480	13.7	35
4. Keenan Howry	2001	469	13.4	35
5. Keenan Howry	2002	458	14.3	32
6. Tommy Roblin	1941	429	14.3	30
7. Terry Óbee	1987	410	12.1	34
8. Terry Obee	1988	409	9.7	42
9. Michael Fletcher	1999	390	9.8	40
10. Brian Brown	1990	368	11.5	32

PUNT RETURN AVERAGE

Name (Minimum 9 Returns)	Year	Avg.	Ret-Yds
1. Jim Shanley	1956	17.6	10-176
2. Leroy Phelps	1956	17.0	12-204
3. Justin Phinisee	2004	15.4	17-261
4. Keenan Howry	2002	14.3	32-458
Tommy Roblin	1941	14.3	30-429
6. Jake Leicht	1945	14.0	23-322
7. Jake Leicht	1947	13.7	35-480
8. Cliff Hicks	1986	13.6	16-217
9. Keenan Howry	2001	13.4	35-469
10. Lew Barnes	1983	12.9	25-323

140 • 2006 Football Guide



KICKOFF RETURN YARDS

Name	Year	Yards	Avg.	No.
1. Chris Oldham	1988	765	29.4	26
2. Tony Cherry	1984	751	25.9	29
3. Steve Brown	1981	694	26.6	26
4. Derek Loville	1986	686	20.8	33
5. Steve Brown	1982	672	23.2	29
6. Dwight Robertson	1979	632	25.2	25
7. Allan Amundson	2000	615	23.6	26
8. Allan Amundson	2002	590	21.9	27
Kenny Washington	2003	570	24.8	23
10. Kenny Washington	2004	561	20.0	28

KICKOFF RETURN AVERAGE

		NAGL	
Name (Minimum 9 Returns)	Year	Avg.	Ret-Yds
1. Woodley Lewis	1949	43.2	9-389
2. Jonathan Stewart	2005	33.7	12-404
3. Ricky Whittle	1994	33.4	9-301
4. Sean Burwell	1993	31.1	9-280
5. Jim Shanley	1957	30.9	10-309
6. Pat Johnson	1996	30.7	12-368
7. Chris Oldham	1988	29.4	26-764
8. Pat Johnson	1997	28.9	16-462
9. Michael McClellan	1990	28.1	14-393
10. Onterrio Smith	2001	27.6	13-359
Sean Burwell	1990	27.6	11-304
INTERCE	PTIONS		
Name	Year	Int.	Yards
1. George Shaw	1951	13	136
2. Jake Leicht	1945	10	202
3. Steve Smith	2001	9	139
4. Chris Oldham	1989	8	35
Woodley Lewis	1949	8	127
6. Aaron Gipson	2005	7	117
Herman Ö'Berry	1992	7	21
Ed Hulbert	1986	7	48
Bill Drake	1971	7	112
9. Daryle Smith	1990	6	13
Chuck Wills	1975	6	62
Bob Green	1971	6	86
Steve Hilbert	1968	6	103
Les Palm	1964	6	51
Dick James	1955	6	
Steve Hilbert Les Palm	1968 1964	6 6	103

TACKLES (Since 1969) UT-AT Name Year Total 105-101 1. Tom Graham 1969 206 2. Bruce Beekley 3. Steve Rennie 100-90 1978 190 1971 184 103-81 4. Bruce Beekley 1977 170 123-47 103-51 98-49 5. Tom Graham 1970 154 6. Willie Blasher 1978 147 Wille Blasher Chris Cosgrove Mark Kearns Darrell Mehl Willie Blasher Stars Dassellu 1979 89-51 140 100-31 1989 131 1974 85-46 131 91-38 1977 129

1974

129

84-45

QUARTERBACK SACKS

Steve Donnelly

Year	No.
1993	13
1982	12
2003	11.5
2005	11
2000	11
1992	11
1989	10.5
1990	10
1980	9
1992	8.5
	1993 1982 2003 2005 2000 1992 1989 1980

TACKLES FOR LOSS (Since 1971)


Name	Year	No.
1. Kevin Mitchell	2001	23.0
2. Andy Vorbora	1980	22.0
3. Ernest Jones	1993	20.0
Reggie Jordan	1996	20.0
5. Jeff Cummins	1992	18.0
Mike Walter	1982	18.0
7. Scott Setterland	1980	17.0
Matt Labounty	1990	17.0
Peter Sirmon	1997	17.0
Marcus Woods	1990	17.0

PASSES BROKEN UP


(Since 1971)				
Name	Year	No.		
1. Steve Smtih	2001	28		
2. Steve Smith	2000	22		
Rashad Bauman	2000	22		
4. Alex Molden	1992	19		
Alex Molden	1994	19		
Steve Brown	1982	19		
7. Rashad Bauman	2001	16		
8. Kenny Wheaton	1996	15		
9. Steven Moore	2002	15		
10. Eric Castle	1990	13		




Michael Fletcher (1996-99)



Tom Graham (1969-71)



Chris Oldham (1987-89)



Greg McCallum (1989-91) University of Oregon • 141

ALL-TIME LEADERS



INDIVIDUAL CAREER

Name

RUSHING

Name	Years	тсв	YG	Net	Avg.	Yds/G
1. Derek Loville	1986-89	811	3444	3296	4.0	73.2
2. Terrence Whitehead	2002-05	612	2981	2832	4.6	62.9
3. Sean Burwell	1990-93	668	2940	2758	4.1	67.3
4. Ricky Whittle	1992-95	590	2747	2545	4.3	57.8
5. Bobby Moore	1969-71	474	2492	2306	4.0	74.4
6. Maurice Morris	2000-01	466	2415	2237	4.8	97.3
7. Don Reynolds	1972-74	443	2299	2210	5.0	66.9
8. Onterrio Smith	2001-02	419	2257	2199	5.2	99.9
9. Reuben Droughns	1998-99	389	2151	2058	5.3	128.6
10. Saladin McCullough	1996-97	389	2119	2028	5.2	106.7

PASSING Years PA PC 1987-90 1104 634

PI

YG Pct. TD

Name

Name

1. Bill Musgrave	1987-90	1104	634	40	8343	.574	60	
2. Danny O'Neil	1991-94	1132	636	37	8301	.562	62	
3. Kellen Clemens	2002-05	1005	613	24	7555	.609	61	
4. Joey Harrington	1998-01	928	512	23	6911	.552	59	
5. Chris Miller	1983-86	1015	560	39	6681	.552	42	
6. Dan Fouts	1970-72	956	482	54	5995	.504	37	
7. Akili Smith	1997-98	571	323	15	5148	.566	45	
8. Tony Graziani	1993-96	670	362	18	4498	.540	25	
9. Jack Henderson	1975-77	842	411	39	4360	.488	17	
10. Bob Berry	1962-64	520	282	25	4297	.542	39	

TOTAL OFFENSE Years Plays Rush Pass Total

Nume	rouio		Ruon	1 400	iotai	
1. Bill Musgrave	1987-90	1275	-203	8343	8,140	
2. Danny O'Neil	1991-94	1449	-177	8301	8,124	
3. Kellen Clemens	2002-05	1278	535	7555	8,090	
4. Joey Harrington	1998-01	1073	210	6911	7,121	
5. Chris Miller	1983-86	1195	160	6681	6,841	
6. Dan Fouts	1970-72	1123	-124	5995	5,871	
7. Akili Smith	1997-98	742	367	5148	5,515	
8. Tony Graziani	1993-96	586	329	4498	4,827	
9. Bob Berry	1962-64	769	249	4297	4,543	
10. Jack Henderson	1975-77	1107	-167	4360	4,159	

DASS RECEPTIONS

FAJ					
Name	Years	PC	Yds	Avg.	TD
1. Samie Parker	2000-03	178	2761	15.5	19
2. Keenan Howry	1999-02	173	2698	15.6	24
3. Demetrius Williams	2002-05	162	2660	16.4	20
Cristin McLemore	1992-95	162	2498	15.4	24
5. Tony Hartley	1996-99	160	2744	17.2	22
6. Bobby Moore	1969-71	131	1565	11.9	18
7. Bob Newland	1968-70	125	1941	13.5	13
8. Terry Obee	1986-89	122	2233	18.3	16
9. Greg Bauer	1974-76	120	1496	12.5	7
10. Lew Barnes	1983-85	117	2048	17.5	18
Greg Specht	1970-72	117	1612	13.8	9



Bill Musgrave (1987-90)

RECEIVING YARDAGE

Name	Years	PC	Yds	Avg.	TD
1. Samie Parker	2000-03	178	2761	15.5	19
2. Tony Hartley	1996-99	160	2744	17.2	22
3. Keenan Howry	1999-02	173	2698	15.6	24
4. Demetrius Williams	2002-05	162	2660	16.4	20
5. Cristin McLemore	1992-95	162	2498	15.4	24
6. Terry Obee	1986-89	122	2233	18.3	16
7. Lew Barnes	1983-85	117	2048	17.5	18
8. Bob Newland	1968-70	125	1941	13.5	13
9. Pat Johnson	1994-97	110	1919	17.4	13
10. Damon Griffin	1994-98	113	1871	16.6	15

ALL-PURPOSE RUNNING PR Name Years Rec KR Total Rush 1986-89 1. Derek Loville 3296 744 1183 0 5,223 2758 2. Sean Burwell 1990-93 1033 1181 0 4,972 4,488 3. Ricky Whittle 1992-95 1105 2545 838 0 2002-05 53 4. Terrence Whitehead 2832 1239 211 4,335 1999-02 5. Keenan Howry 150 2698 45 1221 4,114 1969-71 2306 27 6. Bobby Moore 1565 0 3.898 798 7. Pat Johnson 1994-97 32 1919 1095 3,812 8. Terry Obee 1986-89 105 2233 0 1182 3,530 945 9. Don Reynolds 1972-74 2210 304 9 3,468 10. Jim Shanley 1955-57 1887 533 418 350 3,188

SCORING						
Name	Years	TD	1-PAT	2-PAT	FG	Pts.
1. Jared Siegel	2001-04	0	176-180	0	49-69	323
2. Derek Loville	1986-89	45	0-0	1	0-0	272
3. Gregg McCallum	1988-91	0	91-92	0	45-62	226
Bobby Moore	1969-71	36	0-0	5	0-0	226
5. Joshua Smith	1995-97	0	98-105	0	36-54	206
6. Nathan Villegas	1998-99	0	81-82	0	33-40	180
Matt MacLeod	1984-86	0	84-85	0	32-43	180
8. Keenan Howry	1999-02	29	0-0	1	0-0	176
9. Saladin McCullough	1996-97	27	0-0	0	0-0	162
10. Terrence Whitehead	2002-05	26	0-0	2	0-0	160

FIELD GOALS Years 2001-04 Made

FGA

Name	Icais	Waue	FGA
1. Jared Siegel	2001-04	49	69
2. Gregg McCallum	1989-91	45	62
3. Tommy Thompson	1990-93	37	55
4. Joshua Smith	1995-97	36	54
5. Nathan Villegas	1998-99	33	40
6. Kirk Dennis	1987-88	32	54
Matt MacLeod	1984-86	32	43
8. Josh Frankel	1996-00	26	41
9. Doug Jollymour	1979-81	24	41
10. Roy Geiger	1976-77	23	34

FIELD GOAL PERCENTAGE (MINIMUM 10 ATTEMPTS)

Name	Years	Pct.	FG-FGA
1. Nathan Villegas	1998-99	.825	33-40
2. Paul Martinez	2003-	.792	19-24
3. Matt MacLeod	1984-86	.744	32-43
4. Gregg McCallum	1989-91	.726	45-62
5. Jared Siegel	2001-04	.710	49-69
6. Roy Geiger	1976-77	.676	23-34
7. Tommy Thompson	1990-93	.672	37-55
8. Joshua Smith	1995-97	.667	36-54
9. Josh Frankel	1997-00	.634	26-41
10. Kirk Dennis	1987-88	.593	32-54

PUNTING AVERAGE

Name	Years	Avg.	NoYds.
1. Mike Preacher	1984-86	42.9	166-7,129
2. Len Isberg	1940	42.8	39-1,670
3. Kurtis Doerr	1999-00	41.7	127-5,228
4. Josh Bidwell	1995-98	40.8	229-9,350
5. Jose Arroyo	2001-02	40.6	139-5,650
6. Curt Mecham	1941	40.4	61-2,165
7. Kevin Hicks	1982-83	40.3	153-6,186
Tom Blanchard	1967-70	40.3	94-3,791
9. Matt Belden	1994-95	39.8	82-3,267
10. Tommy Thompson	1990-93	39.6	248-9,833



PUNT RETURN YARDAGE

Name	Years	Yards	Avg.	No.
1. Keenan Howry	1999-02	1221	11.7	104
2. Terry Obee	1986-89	1182	9.5	124
3. Michael Fletcher	1996-99	1084	10.5	105
4. Jake Leicht	1945-47	980	14.1	69
5. Eugene Young	1980-82	802	9.8	82
6. Pat Johnson	1994-97	798	8.9	89
7. Brian Brown	1990-93	698	7.6	92
8. Justin Phinisee	2002-05	609	12.2	50
9. Lew Barnes	1983-85	605	9.9	61
10. Ronnie Harris	1989-92	517	11.2	46

PUNT RETURN AVERAGE

Name	Years	Avg.	PR-Yds
1. Cliff Hicks	1985-87	14.7	18-265
2. Jake Leicht	1945-47	14.2	69-980
3. Jim Shanley	1955-57	14.0	25-350
4. Leroy Phelps	1955-57	13.4	19-255
5. Mel Řenfro	1961-63	12.9	10-129
6. Willie West	1957-59	12.6	19-240
7. Justin Phinisee	2002-05	12.2	50-609
8. Keenan Howry	1999-02	11.7	104-1221
9. Ronnie Harris	1989-92	11.2	46-517
Alan Pitcaithley	1969	11.2	13-145

KICKOFF RETURN YARDAGE

Years	Yards	Avg.	No.
1979-82	1,868	23.9	78
1999-02	1,680	23.3	72
1987-89	1,284	27.9	45
1978-80	1,262	25.2	50
1986-89	1,183	20.4	58
1990-93	1,181	24.6	48
2000-04	1,131	22.2	51
1992-95	1,104	26.3	42
1994-97	1,095	27.4	40
1984-85	1,037	23.6	44
	1979-82 1999-02 1987-89 1978-80 1986-89 1990-93 2000-04 1992-95 1994-97	1979-82 1,868 1999-02 1,680 1987-89 1,284 1978-80 1,262 1986-89 1,183 1990-93 1,181 2000-04 1,131 1992-95 1,104 1994-97 1,095	1979-82 1,868 23.9 1999-02 1,680 23.3 1987-89 1,284 27.9 1978-80 1,262 25.2 1986-89 1,183 20.4 1990-93 1,181 24.6 2000-04 1,131 22.2 1992-95 1,104 26.3 1994-97 1,095 27.4

KICKOFF RETURN AVERAGE

Name	Years	Avg.	KR-Yds
1. Woodley Lewis	1948-49	34.1	16-546
2. Michael McClellan	1988-90	28.1	16-449
3. Chris Oldham	1987-89	27.9	46-1284
4. Pat Johnson	1994-97	27.4	40-1095
Doug Judge	1983-84	27.4	12-329
6. Onterrio Smith	2001-02	26.7	20-534
Mel Renfro	1961-63	26.7	23-613
8. Ricky Whittle	1992-95	26.3	42-1104
9. Sonny Cook	1999-00	25.6	22-564
10. Donovan Moore	1991-92	25.4	20-509



Keenan Howry (1999-02)

INTERCEPTIONS

Name	Years	Int.	Yds.
1. George Shaw	1951-54	18	227
2. Jake Leicht	1945-47	17	298
3. Chris Oldham	1987-89	15	178
4. Bill Drake	1969-71	14	217
5. Aaron Gipson	2002-05	13	156
Steve Smith	1998-01	13	178
Mario Clark	1972-75	13	64
8. Rashad Bauman	1997-01	12	293
Eric Castle	1989-92	12	165
Steve Donnelly	1972-74	12	153
11. Keith Lewis	2000-03	11	79
Kenny Wheaton	1994-96	11	380
Les Palm	1964-66	11	56

TACKLES

	(Since 1969)		
Name	Years	Total	UT-AT
1. Tom Graham	1969-71	433	242-191
2. Bruce Beekley	1976-78	429	273-156
3. Joe Farwell	1989-92	393	215-178
4. Darrell Mehl	1973-76	373	243-130
5. Kevin Mitchell	2000-03	366	202-164
6. Chris Cosgrove	1978-82	354	247-107
7. Chad Cota	1991-94	336	224-112
Steve Rennie	1969-71	336	190-146
9. Mark Kearns	1986-89	334	236-98
10. Steve Donnelly	1972-74	322	191-131

QUARTERBACK SACKS

	(Sin	ice 1980)	
Name	Years	Total	By Season
 Ernest Jones 	1990-93	29	(1- 4-11-13)
2. Saul Patu	1997-00	26.5	(3- 5-7 ¹ ₁₂ -11)
Devan Long	2002-05	24.5	(¹ ₂ -11 ¹ ₂ -7 ¹ ₂ 5)
Matt LaBounty	1988-91	23.5	(4-6 ¹ ₁₀ -10-3)
5. Reggie Jordan	1993-96	19	(0-7-7-5)
Matt Brock	1985-88	19	(3-2-6-8)
Steve Baack	1981-83	19	(5-8-6)
8. Anthony Trucks	2002-05	18	(0- ¹¹ / ₁₂ -6 ¹¹ / ₁₂ -11)
9. Derrick Barnes	1993-96	16.5	$(0-2-7-7^{1})$
Mike Walter	1980-82	16.5	(0-4 ¹ ₁₂ -12)

TACKLES FOR LOSS

	(Sin	ce 1971)	
Name	Years	Total	By Season
 Devan Long 	2002-05	48	(1 ¹ ₀ -16 ¹ ₀ -15-15)
2. Kevin Mitchell	2000-03	44	(4-23-10 ¹ l ₂ -6 ¹ l ₂)
Saul Patu	1997-00	44	(5-12-16-11)
Ernest Jones	1990-93	43	(2-5-16-20)
Matt LaBounty	1988-91	41	(6-13-17-5)
6. Reggie Jordan	1993-96	40	(1-10-9-20)
7. Romeo Bandison	1990-93	35	(2-9-14-10)
Peter Sirmon	1996-99	32	(0-17-3-12)
9. Troy Bailey	1992-95	31	(1-6-15-9)
Marcus Woods	1988-91	31	(2-5-17-7)
Matt Brock	1985-88	31	(8-4-9-10)

ASSES BROK (Since 1971)	EN U	Р
Years	Total	By Season
1992-95	60	(19-11-19-11)
1998-01	56	(3-3-22-28)
1997-01	55	(6-11-0-22-16)
1994-96	28	(7-6-15)
2000-03	26	(1-9-6-10)
2001-03	25	(3-15-7)
1979-82	25	(1-4-1-19)
1984-87	24	(0-8-5-11)
1991-94	21	(6-9-1-5)
1989-92	20	(1-13-5-1)
	(Since 1971) Years 1992-95 1998-01 1997-01 1994-96 2000-03 2001-03 1979-82 1984-87 1991-94	YearsTotal1992-95601998-01561997-01551994-96282000-03262001-03251979-82251984-87241991-9421



SCORING

Most Points Scored

- Game: 56, Charles Taylor vs. Puget Sound, 10-22-10 (Modern) 30, Saladin McCullough vs. Arizona, 11-9-96
- Season: 117, Nathan Villegas, 1998
- Career: 323, Jared Siegel, 2001-2004

Most Touchdowns

- Game: 10, Charles Taylor vs. Puget Sound, 10-22-10
- Season: 15, Saladin McCullough, 1996; Bobby Moore, 1969
- Career: 45, Derek Loville, 1986-89

Most Total Points Accounted For

- Game: 56, Charles Taylor vs. Puget Sound, 10-22-10
 (Modern): 36, Kellen Clemens at Washington State, 10-9-04; Joey Harrington vs. Arizona State, 11-3-01; Joey Harrington at Arizona State, 10-28-00; Danny O'Neil at Stanford, 11-12-94
 Season: 216, Akili Smith, 1998 (192 pass, 24 rush)
- Career: 472, Joey Harrington, 1998-2001 (354 pass, 108 rush, 6 receiving, 4 PAT)

RUSHING

Aucimp		
Game:	45,	Reuben Droughns vs. Arizona, 10-23-99
Season:	286,	Maurice Morris, 2000
Career:	811,	Derek Loville, 1986-89

Net Yards

Game:	285,	Onterrio Smith at Washington State, 10-27-01
Season:	1343,	Saladin McCullough, 1997
Career:	3296,	Derek Loville, 1986-89

Average Per Carry

 Game:
 30.5, Mel Renfro vs. Idaho, 9-23-61

 Season:
 8.1, Don Reynolds, 1972

 Career:
 6.1, John McKay, 1948-49

Most Touchdowns

- Game:10, Charles Taylor vs. Puget Sound, 10-22-10(Modern):5, Saladin McCullough vs. Arizona, 11-9-96
- (Modern): 5, Saladin McCullough vs. Arizona, Season: 15, Saladin McCullough, 1996
- **Career:** 41, Derek Loville, 1986-89

Most 100-Yard Games

- Season: 8, Saladin McCullough, 1997
- Career: 11, Saladin McCullough, 1996-97; Sean Burwell, 1990-93; Derek Loville, 1986-89; Bobby Moore, 1969-71

Most Consecutive 100-Yard Games

Season: 7, Onterrio Smith, 2002

RECEIVING

necepti	UIIS	
Game:	16,	Samie Parker vs. Minnesota, 12-31-03
Season:	77,	Samie Parker, 2003
Career:	178,	Samie Parker, 2000-03

Receiving Yards

Game: 242, Tony Hartley vs. Washington, 11-7-98 Season: 1123, Bob Newland, 1970 Career: 2761, Samie Parker, 2000-03

Touchdown Receptions

Game:	4,	Keenan Howry vs. Arizona State, 11-3-01
Season:	10,	Demetrius Williams, 2005; Tony Hartley, 1998; Cristin
		McLemore, 1993; Bobby Moore, 1969
Career	94	Keenan Howry 1999-02. Cristin McLemore

Career: 24, Keenan Howry, 1999-02; Cristin McLemore, 1992-95

Most 100-Yard Games

Season: 5, Damon Griffin, 1998; Pat Johnson, 1997 Career: 11, Demetrius Williams, 2002-05

TOTAL OFFENSE

Most Plays Game: 74, Danny O'Neil vs. Penn State, 1-2-95

Season: 507, Tony Graziani, 1995 Career: 1449, Danny O'Neil, 1991-94

Most Yards

Game: 498, Bill Musgrave vs. Brigham Young, 11-4-89 Season: 3947, Akili Smith, 1998 Career: 8140, Bill Musgrave, 1987-90

Average Per Play

Season: 8.71, Akili Smith, 1998 Career: 7.43, Akili Smith, 1997-98

Most Touchdowns

Game: 10, Charles Taylor vs. Puget Sound, 10-22-10

 (Modern):
 6, Kellen Clemens at Washington State, 10-9-04 (3 pass, 3 rush); Joey Harrington vs. Arizona State, 11-3-01 (6 pass); Joey Harrington at Arizona State, 10-28-00 (6 pass); Danny O'Neil at Stanford, 11-12-94 (6 pass)
 Season:
 36, Akili Smith, 1998 (32 pass, 4 rush)

Career: 77, Joey Harrington, 1998-01 (59 pass, 18 rush)

PASSING

Game: 61, Danny O'Neil vs. Penn State, 1-2-95 Season: 426, Tony Graziani, 1995 Career: 1132, Danny O'Neil, 1991-94

Completions

 Game:
 41, Danny O'Neil vs. Penn State, 1-2-95

 Season:
 231, Bill Musgrave, 1989

 Career:
 636, Danny O'Neil, 1991-94

Highest Completion Percentage

Game: .882 (15-17), Kellen Clemens vs. Stanford, 10-25-03 Season: .640 (185-289), Kellen Clemens, 2005 Career: .610 (613-1005), Kellen Clemens, 2002-05

Yards

Game: 489, Bill Musgrave vs. Brigham Young, 11-4-89 Season: 3763, Akili Smith, 1998 Career: 8343, Bill Musgrave, 1987-90

Yards Per Completion

Season: 17.5 (3763-215), Akili Smith, 1998 Career: 16.5 (1783-108), Eric Olson, 1966-68

Yards Per Attempt

Season: 10.1 (3763-371), Akili Smith, 1998 Career: 9.0 (5148-571), Akili Smith, 1997-98

Most Touchdown Passes

Game:6, Joey Harrington vs. Ariz. State, 11-3-01;
Joey Harrington at Ariz. State, 10-28-00 (ot);
Danny O'Neil vs. Stanford, 11-12-94Season:32, Akili Smith, 1998Career:62, Danny O'Neil, 1991-94

Passing Efficiency

Season: 167.3, Akili Smith, 1998 Career: 153.0, Akili Smith, 1997-98

Attempts



INDIVIDUAL RECORDS

Most Passes Intercepted

Game:	6,	Danny O'Neil vs. Washington, 10-23-93;
		George Shaw vs. Washington, 10-18-52
Season:	24,	Dan Fouts, 1970
Caroon	F 1	Don Fouto 1070 70

Career: 54, Dan Fouts, 1970-72

Most Consecutive Passes Without An Interception

Season: 178, Kellen Clemens, 2004

Career: 178, Kellen Clemens, 2002-05

PUNTING Most Punts

 Game: 11, Josh Bidwell vs. Arizona, 9-4-97; Kevin Hicks vs. Oregon State, 11-27-82; Roy Geiger vs. UCLA, 11-6-76; Henry Parks vs. Oregon State, 11-22-75; Alan Pitcaithley vs. UCLA, 11-15-69; Tom Blanchard vs. Stanford, 9-27-69; Alan Pitcaithley vs. Ohio State, 10-5-68; Chuck Miller vs. Stanford, 10-9-65
 Season: 81, Kevin Hicks, 1982

Career: 229, Josh Bidwell, 1995-98

Highest Punting Average

- Game: 51.2 (5 punts), Kurtis Doerr vs. Michigan State, 9-2-99
- Season: 46.0 (51 punts), Josh Bidwell, 1998
- **Career:** 42.8 (39 punts), Len Isberg, 1940

PUNT RETURNS

Most Returns

Game:	9,	Harvey Winn vs. Arizona, 9-16-72
Season:	46,	Michael Fletcher, 1998; Ronnie Harris, 1992
Career:	124,	Terry Obee, 1986-89

Most Yards

Game:	186, Keenan Howry vs. Stanford, 10-20-01
Season:	532, Michael Fletcher, 1998
Career:	1221, Keenan Howry, 1999-02

Highest Average

Season:	17.6	(10 att.), Jim Shanley, 1956
Career:	14.7	(18 att.), Cliff Hicks, 1985-86

Most Touchdowns

Season: 2, Keenan Howry, 2002; Keenan Howry, 2001; Michael Fletcher, 1998 Career: 4, Keenan Howry, 1999-02

KICKOFF RETURNS

Most Returns

Game:	7, Tony Cherry vs. Arizona State, 11-10-84; Tony
	Cherry vs. Washington State, 10-27-84; Maurice
	Anderson vs. UCLA, 9-29-72
Season:	33, Derek Loville, 1986
Caraan	79 Stave Drawn 1070 80

Career: 78, Steve Brown, 1979-82

Most Yards

Game: 240, Tony Cherry vs. Washington State, 10-27-84 Season: 765, Chris Oldham, 1988 Career: 1868, Steve Brown, 1979-82

Highest Average

 Season:
 43.2 (9 att.), Woodley Lewis, 1949

 Career:
 34.1 (16 att.), Woodley Lewis, 1948-49

Most Touchdowns

Season:2, Jonathan Stewart, 2005Career:2, Jonathan Stewart, 2005 - pres.; Pat Johnson, 1994-97

ALL-PURPOSE

Attempts

Game: 45, Reuben Droughns at Arizona, 10-23-99 Season: 334, Ricky Whittle, 1995 Career: 964, Derek Loville, 1986-89

Yards

Game: 342, Onterrio Smith at Washington State, 10-27-01 Season: 1944, Saladin McCullough, 1997 Career: 5223, Derek Loville, 1986-89

INTERCEPTIONS Most Interceptions

Game: 4, Shy Huntington vs. Pennsylvania, 1-1-17 Season: 13, George Shaw, 1951 Career: 18, George Shaw, 1951-54

Most Yards Returned

- Game: 126, Ken Klein at Air Force, 10-15-66
- Season: 206, Justin Phinisee, 2005
- Career: 380, Kenny Wheaton, 1994-96

Most Touchdowns

- Season: 2, Chris Solomona, 2004; Eric Castle, 1991; Dave Piper, 1971
- Career: 3, Rashad Bauman, 1997-01; Kenny Wheaton, 1994-96

KICKING

Most Consecutive Kicks Made (PAT & Field Goals)

- Game: 9, Jared Siegel at Arizona, 10-6-01 Nathan Villegas vs. Stanford, 9-26-98
- Season: 54, Jared Siegel, 2002; Nathan Villegas, 1998
- Career: 54, Jared Siegel, 2002; Nathan Villegas, 1998

Most PATs Made

Game:	14, Charles Taylor vs. Puget Sound, 10-22-10
(Modern)	9, Jared Siegel at Arizona, 10-6-01;
	Nathan Villegas vs. Stanford, 9-26-98
Season:	57, Nathan Villegas, 1998

Career: 176, Jared Siegel, 2001-04

Most PAT Attempts

Season: 57, Nathan Villegas, 1998 Career: 180, Jared Siegel, 2001-04

Best PAT Percentage

Season: 1.000 (57-57), Nathan Villegas, 1998 (45-45), Jared Siegel, 2003 Career: .988 (84-85), Matt MacLeod, 1984-86

Most Consecutive PATs

Season: 57, Nathan Villegas, 1998 Career: 98, Jared Siegel, 2002-04

Most Field Goals Made

Game:6, Paul Martinez vs. Montana, 9-10-05Season:24, Gregg McCallum, 1989Career:49, Jared Siegel, 2001-04

Most Field Goals Attempted

- Game: 6, Paul Martinez vs. Houston, 9-1-05; Montana, 9-10-05; Tommy Thompson vs. Arizona State, 10-3-92
- Season: 34, Tommy Thompson, 1992 Career: 69, Jared Siegel, 2001-04

Best Field Goal Percentage

Season: 1.000 (8-8), Matt MacLeod, 1985 Career: .825 (33-40), Nathan Villegas, 1998-99

Most Consecutive Field Goals

Season:15, Jared Siegel, 2002Career:15, Jared Siegel, 2002

TEAM RECORDS




Most Net Yards Rushing - 446 vs. Washington State, 2001 Most Net Yards Passing - 489 vs. Brigham Young, 1989 Most Offensive Plays - 102 vs. Washington State, 2004 Most Yards Total Offense - 667 vs. Brigham Young, 1989 Most Passes Attempted – 63 vs. Washington State, 1996 Most Passes Completed – 41 vs. Penn State, 1995 Rose Bowl Most Touchdown Passes - 7 vs. Stanford, 1994 Most Pass Interceptions Thrown - 9 vs. Washington, 1952 Most First Downs Rushing – 23 vs. Utah, 1971 Most First Downs Passing - 24 vs. Arizona State, 1996 Most First Downs - 33 vs. Utah, 1971; vs. Utah State, 1990; vs. Colorado State, 1996 Most Points - 115 vs. Puget Sound, 1910 Most Points (Modern Record) - 72 vs. Nevada, 1999 Most Conference Points Scored - 63 vs. Stanford, 1998; at Arizona, 2001 Most Points Allowed - 71 vs. Texas, 1941 Most Conference Points Allowed - 66 vs. Washington, 1974 Fewest Yards Rushing Allowed - (-47) vs. Brigham Young, 1990

Fewest Yards Rushing Allowed — (-47) vs. Brigham Young, 1990 Fewest Yards Passing Allowed — (-1) vs. Air Force, 1979 Most Pass Interceptions — 7 vs. Idaho, 1949

SEASON

Most Yards Rushing - 2527, 1955 Most Yards Passing - 3856, 1998 Most Yards Total Offense - 5795 (1,939 rush, 3,856 pass), 1998 Most Passes Attempted -487, 1995Most Passes Completed - 303, 2005 Most Touchdown Passes - 32, 1997 and 1998 Most Pass Interceptions Thrown -32, 1952Most First Downs Rushing — 141, 1979 Most First Downs Passing — 164, 2005 **Most First Downs** – 281, 1998 Most Points - 473, 1998 Fewest Points Allowed (since 1916) - 34, 1936 (9 games); 50, 1958 (10 games); 97, 1957 (11 games); 221, 1990 (12 games); 250, 1994 (13 games) **Most Touchdowns** - 59, 1998 Most 1-Point PATs - 57, 1998 **Most 2-Point PATs** – 6, 1970 Most PATs Total - 58, 1998 Most Consecutive PATs - 45, 2003 Most Field Goals - 24, 1989, 1999 Most Field Goals Attempted - 34, 1992 Fewest Rushing Yards Allowed - 834, 1938 Fewest Passes Attempted – 97, 1936 Fewest Passes Completed - 36, 1936 Fewest Passing Yards Allowed – 458, 1936 Most Pass Interceptions - 25, 1947, 1949 and 1968 Undefeated Season - 1895 (4-0-0); 1906 (5-0-1); 1916 (7-0-1) Most Victories - 11, 2001 (11-1) Longest Winning Streak - 11 (last 5 games, 2001, and first 6 games, 2002) Longest Unbeaten Streak - 16 (15 wins, one tie; last 7 games, 1915, all 8 games, 1916, and first game, 1917)



OREGOD

Reuben Droughns (1998-99)



THE LAST TIME

Player Rushed for 100 Yards

by UO 119, Terrence Whitehead vs. California 11/5/05 by Opp 128, Yvenson Bernard, Oregon State 11/19/05

Two Players Rushed for 100 Yards

by UO Onterio Smith (285) and Maurice Morris (138) at Washington State 10/27/01 by Opp Reggie Bush (122) and LenDale White (111), USC 9/24/05

Player Rushed for 200 Yards

by UO 285, Onterrio Smith at Washington State 10/27/01 (SCHOOL RECORD) by Opp 290, Michael Bennett, Wisconsin 9/9/00

Player Rushed 30 Times

by UO 35 (124 yds.) Onterrio Smith vs. Fresno State 9/7/02 by Opp 33 (128 yds.) Yvenson Bernard, Oregon State 11/19/05

Player Rushed for 3 Touchdowns

by UO 3, Onterrio Smith vs. Arizona State 10/19/02 by Opp 3, Thomas Dapeh, Minnesota 12/31/03

Player Passed for 400 Yards

by UO 425, Kellen Clemens (36-48) vs. Washington 10/15/05 by Opp 448, Carson Palmer (31-42), USC 10/26/02

Player Completed 25 Passes

by UO 36, Kellen Clemens (425 yds) vs. Washington 10/15/05 by Opp 31, Sam Keller (277 yds), Arizona State 10/8/05

Player Attempted 40 Passes

by UO 46, Kellen Clemens (36 comp.) vs. Washington 10/15/05 by Opp 43, Ryan Gunderson (22 comp.), Oregon State 11/19/05

Player Passed for 4 or more Touchdowns

by UO 4, Kellen Clemens vs. Washington 10/15/05 by Opp 4, Derek Anderson, Oregon State 11/20/04

Player Caught 10 or More Passes

by UO 10, James Finely (95 yds) at Houston 9/1/05 by Opp 10, Mike Hass (107 yds), Oregon State 11/19/05

Player Gained 150 Yards Receiving

by UO 168, Demetrius Williams (6 rec.) at Stanford 10/1/05 by Opp 154, Mike Hass (9 rec.), Oregon State 11/20/04

Two players had 100 yards Receiving

by UO Demetrius Williams (108) and Terrence Whitehead (100) at ASU 10/8/05 by Opp Devard Darling (133) and Mike Bush (107), Washington State 11/9/02

Player Made Three Touchdown Receptions by UO 3, Demetrius Williams at Arizona 9/13/03

by Opp 3, Reggie Williams, Washington 11/16/02

Player Accumulated 100 Yards or More Punt Returns

by UO 103, Keenan Howry vs. Oregon State 12/1/01 by Opp 146, Curtis Conway, USC 10/10/92

Player Returned Punt for Touchdown

by UO 69, Justin Phinisee at Arizona 10/22/05 by Opp 52, Michael Bumpus, Washington State 10/9/04

Player Accumulated 200 Yards or More Kickoff Returns

by UO 240, Tony Cherry vs. Washington State 10/27/84 (SCHOOL RECORD) by Opp 211, Dee Moronkola, Washington State 10/10/98

Player Returned Kickoff for Touchdown

by UO 97, Jonathan Stewart vs. Oregon State 11/19/05 by Opp 98, Lance Bennett, Indiana 9/11/04

Player Made Three or More Interceptions by UO 3, Steve Smith, vs. Colorado 1/1/02

by Opp 3, Jake Cookus, Oregon State 11/18/00

Player Returned Interception for Touchdown by UO Aaron Gipson vs. Oregon State (60 yds) 11/19/05 by Opp Trey Brown, UCLA (43 yds) 11/13/04

Player Recovered/Returned Fumble for Touchdown

by UO Brent Haberly at Arizona (34 yds) 10/22/05 by Opp Greg Carothers, Washington (55 yds) 11/1/03

Player Kicked Four or More Field Goals

by UO 6, Paul Martinez at Montana 9/10/05 by Opp 5, Alexis Serna, Oregon State 11/20/04

Player Missed Point After Touchdown

by UO Paul Martinez at Stanford 10/1/05 by Opp Loren Langley, Washington State 10/9/04

THE LAST TIME

Player Made 15 or More Tackles by UO 17, David Moretti vs. Wake Forest 12/30/02 by Opp 18, Cole Snyder, Idaho 9/25/04

Player Blocked Punt for Touchdown

by UO Keith Lewis (Jordan Carey) vs. Michigan 9/20/03 by Opp Jon Alston, Stanford 10/1/05

Player Blocked Punt (No Touchdown)

by UO Aaron Gipson at Arizona 10/22/ by Opp Thomas DeCoud, California 11/5/05

Player Blocked a Field Goal for Touchdown by UO

by Opp Marlin Jackson (Jeremy LeSueur), Michigan 9/20/03

Player Blocked a Field Goal (No Touchdown)

by UO Haloti Ngata vs. Idaho 9/25/04 by Opp Brodney Pool, Oklahoma 9/18/04

Player Scored a Safety

by UO Team vs. Montana 9/10/05 by Opp Team, Texas 12/29/00

Player had a 70+ Yard Punt

by UO 75, Kurtis Doerr at Michigan State 9/2/99 by Opp 80, Derek McLaughlin, Washington 11/16/02

Player Scored on 50-Yard Run or Longer by UO 57, Onterio Smith vs. Arizona State 10/19/02 by Opp 52, Marshawn Lynch, California 11/5/05

Player Scored on 50-Yard Pass Play or Longer

by UO 66, Jaison Williams (Dennis Dixon) vs. OSU 11/19/05 by Opp 63, Reggie Williams (Casey Paus), Washington 11/1/03

Player Scored on 80-Yard Pass Play or Longer

by UO 85, Demetrius Williams (Kellen Clemens) at Washington 11/1/03 by Opp 83, Junior Taylor (Drew Olson), UCLA 11/13/04

Player had a 70-Yard Run

by UO 75, Reuben Droughns vs. Michigan State 9/5/98 by Opp 77, Shelton Sampson, Washington 11/1/03

Player had an 80-Yard Run

by UO 80, Ricky Whittle vs. California 11/7/92 by Opp 83, Michael Bennett, Wisconsin 9/9/00

Player Kicked 50-Yard or Longer Field Goal

by UO 51, Matt Evensen, at Arizona State 10/8/05 by Opp 52, Justin Medlock, UCLA 11/13/04

TEAM

Surpassed 500 Yards Total Offense by UO 570, vs. Washington 10/15/05 by Opp 593, USC 9/24/05

Rushed for 300 Yards by UO 446 vs. Washington State 10/27/01 (SCHOOL RECORD) by Opp 302, Wisconsin 9/9/00

Passed for 400 Yards by UO 424 vs. Washington 10/15/05 by Opp 448, USC 10/26/02

Scored a Shutout by UO 35-0 vs. Stanford 10/25/03 by Opp 0-63 at Nebraska 9/28/85

Scored 50 Points

by UO 56-14 vs. Oregon State 11/19/05 by Opp 50-21 at Oregon State 11/20/04

Failed to Rush for 100 Yards by UO 77 vs. Minnesota 12/31/03

by Opp 53, Arizona State 10/8/05

Failed to Pass for 100 Yards by UO 96 vs. California 10/15/94

by Opp 88, California 11/5/05

Failed to Gain 100 Yards Total Offense by UO 97 (27 rush, 70 pass) at Washington State 10/8/94 by Opp 88, San Jose State 10/6/62

Team had 100 or More Penalty Yards by UO 170 at Stanford (15 penalties) 10/1/05 by Opp 155, Fresno State (16 penalties) 9/17/05



SCORING



Name

Jay Graybeal

Ted Gebhardt

Curt Mecham

*Curt Mecham

Jake Leicht

*Jake Leicht

George Bell

Thomas Roblin

James Newquist

*Robert Sanders

James Edwards

Tom Novikoff

Tom Novikoff

Jasper McGee

Dick James

Jim Shanley

Jack Morris

Jim Shanley

Willie West

Mel Renfro

Mel Renfro

Mel Renfro

Dick Winn

Dick Winn

Pat Verutti

Steve Jones Claxton Welch

Claxton Welch

Bobby Moore

*Bobby Moore

Don Reynolds

Don Reynolds

Don Reynolds

Jim Johnson

Kim Nutting

Vince Williams

Reggie Ogburn

Reggie Brown

Reggie Brown

Terrance Jones

Tony Cherry

Tony Cherry

Derek Loville

Derek Loville

Derek Loville

Derek Loville

Sean Burwell

Sean Burwell

Sean Burwell

Sean Burwell

Dino Philyaw

Ricky Whittle

Saladin McCullough

*Saladin McCullough

Reuben Droughns

Reuben Droughns

Terrence Whitehead 192

Terrence Whitehead 200

Terrence Whitehead 156

Maurice Morris

Onterrio Smith

Onterrio Smith

Ladaria Johnson

George Bennett

Dave Powell

Dave Grayson

Bob Smith

Year

RUSHING

3.6

4.5

4.6

4.9

8.1

4.4

4.8

4.6

4.0

3.5

4.6

4.1

4.5

3.9

4.3

4.6

6.5

4.8

3.9

3.6

4.5

3.9

4.3

3.7

4.3

4.0 З

3.9

3.9

5.6

5.0

7.4

4.3

6.0

4.7

3.8

5.7

4.4

7

4.5

JSH	ING						
TC 317	YG	YL	NET	AVG.	TD	Year 1947	ļ
			416 325		2	1948 1949	E
97			330 458 348	4.7		1950 1951 1952	1
			411		_	1953	[
90 119	376 659	87 29	289 630	3.2 5.3	4 7	1954 1955	[
139 153	673 770	25 44	648 726	4.7 4.7	2 10	1956 1957	,
			264			1958	[
80 123	348 506	26 20	322 486	4.0 3.9	3 3	1959	۱ ۱
106 88	502 392	23 12	479 380	4.5 4.3	6 5	1960 1961	(
100 137	736 536	25 17	711 519	7.1 3.8	9 1	1962	L
168	693	29	664	4.0	5	1963	N
101 126	493 495	23 0	470 495	4.7 3.9	1 5	1964 1965	5
117 61	648 364	17 29	631 335	5.4 5.5		1966 1967	2
126	783	30	753	6.0	10		N
82 103	480 353	28 8	452 345	5.5 3.3	6 2	1968 1969	(
96 158	426 556	3 14	423 542	4.4 3.4	1 2	1970 1971	* E
130	510	36	474	3.7	3	1972	[

SCORING							
Year	Name	TD	1-PT	2-PT	FG	PTS	
1947	*Jake Leicht	7	14-18	0-0	0-0	56	
1948	Johnny McKay	8	0-0	0-0	0-0	48	
1949	Bob Sanders	10	0-0	0-0	0-0	60	
1950	James Edwards					24	
1951	Tom Novikoff	3	4	0-0	0-0	22	
1952	Tom Novikoff	3	0-0	0-0	0-0	18	
1953	Dick James	6	0-0	0-0	0-0	36	
1954	Dick James	11	0-0	0-0	0-0	66	
1955 1956	Jack Morris	8	20-25 0-0	0-0 0-0	0-0 0-0	68	
1956 1957	Jim Shanley Jim Shanley	5 9	0-0 0-0	0-0	0-0	30 54	
1958	Dave Grosz	2	0-0	0-0	0-0	12	
1000	Dave Powell	2	0-0	0-0	0-0	12	
1959	Willie West	8	0-0	0-0	0-0	48	
1960	Cleveland Jones	5	12-20	2-2	4	46	
1961	Mel Renfro	4				24	
	Lu Bain	4				24	
1962	Mel Renfro	13	0-0	0-0	0-0	78	
1963	Mel Renfro	6	1-2	1-1	0-0	39	
1964	Dennis Keller	6	0-0	0-0	0-0	36	
1965	Steve Bunker	9	0-0	1-1	0-0	56	
1966	Scott Cress	3	0-0	0-0	0-0	18	
1967	Claxton Welch	3	0-0	0-0	0-0	18	
1000	Marc Scholl	0	9-9	0-0	3-9	18	
1968 1969	Greg Lindsey	4	0-0 0-0	0-0 1-1	0-0 0-0	24 92	
1969	*Bobby Moore	15 11	0-0 0-0	4-5	0-0	92 74	
1970	*Bobby Moore Bobby Moore	10	0-0	4-5 0-0	0-0	60	
1972	Don Reynolds	4	0-0	1-3	0-0	26	
1072	Greg Specht	4	0-0	1-4	0-0	26	
	Maurice Anderson	4	0-0	1-1	0-0	26	
1973	Bob Palm	5	14-14	0-0	1-4	47	
1974	Stan Woodfill	0	11-11	0-0	9-19	38	
1975	Stan Woodfill	0	15-16	0-0	11-16	48	
1976	Roy Geiger	0	9-11	0-0	11-16	42	
1977	Roy Geiger	0	16-17	0-0	12-18	52	
1978	Pat English	0	16-19	0-0	7-18	37	
1979	Dwight Robertson	9	0-0	0-0	0-0	54	
1980	Reggie Ogburn	7	0-0	0-0	0-0	42	
1981 1982	Doug Jollymour Todd Lee	0 0	11-13 8-8	0-0 0-0	12-21 5-7	47 23	
1983	Paul Schwabe	0	7-11	0-0	12-18	23 43	
1984	Matt MacLeod	0	24-24	0-0	13-19	63	
1985	Tony Cherry	10	0-0	0-0	0-0	60	
1986	Derek Loville	10	0-0	0-0	0-0	60	
1987	Kirk Dennis	0	21-22	0-0	15-22	66	
1988	Derek Loville	13	0-0	1-0	0-0	80	
	Kirk Dennis	0	29-30	0-0	17-32	80	
1989	Gregg McCallum	0	37-37		24-32	109	
1990	Gregg McCallum	0	36-36	0-0	15-18	81	
1991	Gregg McCallum	0	18-19	0-0	6-12	36	
1992	Tommy Thompson	0	22-24	0-0	21-24	85	
1993	Tommy Thompson Matt Belden	0	24-26	0-0	16-21	72	
1994 1995	Matt Belden	0 0	37-38 37-38	0-0 0-0	13-23 13-23	76 76	
1995	Saladin McCullough	15	0-0	0-0	0-0	90	
1997	Saladin McCullough		0-0	0-0	0-0	72	
1998	Nathan Villegas	0	57-57	0-0	20-22	117	
1999	Nathan Villegas	Õ	24-25	0-0	13-18	63	
2000	Josh Frankel	Õ	37-39	0-0	13-25	76	
2001	Keenan Howry	12	0-0	0-0	0-0	72	
	Jared Siegel	0	51-52	0-0	7-12	72	
2002	Jared Siegel	0	49-50	0-0	20-24	109	
2003	Jared Siegel	0	45-45	0-0	13-19	84	
2004	Jared Siegel	0	31-33	0-0	9-14	58	
2005	Paul Martinez	0	26-30	0-0	19-24	83	

*Indicates Conference Champion

University of Oregon • 149

PASSING

	L L L L L L L L L L L L L L L L L L L	5	4				
Year 1936 1937 1938 1939	Name Robert Braddock Bob Smith Ted Gebhardt Bob Smith	ΡΑ	PC	PI	YG 393 613 115 405	AVG.	TD
1940 1945 1946 1947 1948 1949	Leonard Isberg Jake Leicht James Newquist *Norm Van Brocklin *Norm Van Brocklin Earl Stelle	168 139 119	76 68 59	11 7 9	122 376 281 939 1010 687	.452 .489 .496	9 7 10
1950 1951 1952 1953 1954 1955 1956 1957 1958 1959	Earl Stelle Hal Dunham George Shaw George Shaw Tom Crabtree Tom Crabtree Jack Crabtree Dave Grosz Dave Grosz	189 116 119 196 63 65 99 91 139	82 55 49 91 24 28 55 42 67	4 12 11 4 3 5 11 8	506 918 666 652 1358 335 366 624 468 865	.435 .474 .412 .463 .381 .431 .555 .462 .482	13 2 3 10 2 4 2 8
1960	Dave Grosz	141	57	13	910	.404	7
1961 1962 1963 1964 1965 1966 1967 1968 1969	Doug Post Bob Berry Bob Berry Mike Brundage Mike Barnes Eric Olson Eric Olson Tom Blanchard	115 171 208 180 128 123 90 184	62 101 108 85 49 51 48 106	10 13 8 16 7	662 995 1675 1478 1127 710 840 796 1488	.539 .591 .472 .383 .415 .533 576	6 16 15 9 4 7 6 12
1970 1971 1972 1973 1974 1975 1976 1977 1978 1979	Dan Fouts Dan Fouts Dan Fouts Herb Singleton Norval Turner Jack Henderson Jack Henderson Jack Henderson Michael Kennedy Reggie Ogburn	361 247 348 234 202 151 298 223 136 139	188 123 171 109 99 321 157 108 58 71	11 19 19 15 16 16	2390 1564 2041 1333 1261 1492 1582 1286 683 905	.521 .498 .491 .466 .490 .470 .527 .484 .426 .511	16 9 12 10 5 6 5 4 6
1980 1981 1982 1983 1984 1985 1986 1987 1988 1989	Reggie Ogburn Kevin Lusk Mike Jorgensen Chris Miller Chris Miller Chris Miller Bill Musgrave Pete Nelson Bill Musgrave	183 174 74 174 289 329 356 234 140 401	99 86 33 72 145 182 216 139 66 231	8 3 11 10 13 13 8 12	1257 864 393 938 1712 2237 2503 1936 897 3081	.541 .494 .446 .414 .502 .553 .607 .594 .471 .576	8 4 5 10 18 12 13 4 22
1990 1991 1992 1993 1994 1995 1996 1997 1998 1999	Bill Musgrave Danny O'Neil Danny O'Neil Danny O'Neil Tony Graziani Ryan Perry-Smith Jason Maas Akili Smith A.J. Feeley	348 115 316 360 341 426 241 187 371 259	202 55 176 223 182 231 125 104 215 136	3 10 15 9 10 5 8 8	2611 713 2152 3224 2212 2604 1874 1631 3763 1951	.575 .478 .557 .619 .534 .542 .542 .556 .580 .525	17 7 11 22 22 13 12 18 32 14
2000 2001 2002 2003 2004 2005	Joey Harrington Joey Harrington Jason Fife Kellen Clemens Kellen Clemens Kellen Clemens	405 364 367 304 372 289	214 214 190 182 223 185	6 10 9 10	2967 2764 2752 2400 2548 2406	.528 .588 .518 .599 .599 .640	22 27 24 18 22 19

OREGON

RECEIVING

RECEIVING							
Year 1947 1948 1949	Name Dan Garza Dick Wilkins Darrell Robinson	PC 21 27 31	YG 365 520 404	AVG. 17.4 19.3 13.0	TD 3 5 7		
1950 1951 1952 1953 1954 1955 1956 1957 1958 1959	Monte Brethauer Monte Brethauer John Reed Dick James Jim Shanley Phil McHugh Ron Stover Willie West Cleveland Jones	33 33 41 15 24 8 11 24 18 17	279 292 486 152 394 139 139 247 140 205	8.5 8.8 11.9 10.2 16.4 17.4 12.6 10.3 7.8 12.1	0 2 1 4 0 2 0 2		
1960 1961 1962 1963 1964 1965 1966 1967 1968 1969	Cleveland Jones Kent Petersen Greg Willener Dick Imwalle Ray Palm *Steve Bunker Scott Cress Roger Smith Denny Schuler *Bobby Moore	25 18 19 23 42 51 28 26 30 54	402 209 263 401 570 838 402 402 351 786	16.1 11.6 13.8 17.4 13.6 16.4 14.4 15.5 11.7 14.6	4 3 4 9 3 2 3 10		
1970 1971 1972 1973 1974 1975 1976 1977 1978 1979	*Bob Newland Leland Glass Greg Specht Russ Francis Bob Palm Greg Bauer Greg Bauer Ken Page Curt Jackson Ricky Ward	67 46 52 31 31 52 53 40 21 16	1123 584 710 495 466 616 632 591 237 217	16.8 12.7 13.7 15.9 15.0 11.8 11.9 14.8 11.3 13.6	7 6 4 3 4 2 3 1 2		
1980 1981 1982 1983 1984 1985 1986 1987 1988 1989	Greg Moser Greg Moser Osborn Thomas Lew Barnes Kevin McCall Lew Barnes Bobby DeBisschop Terry Obee Terry Obee Terry Obee Terry Obee	32 29 30 30 39 50 40 33 33 46	611 605 369 625 317 789 500 640 596 741	19.1 15.5 12.3 20.8 8.1 15.8 12.5 19.4 18.1 16.1	2 2 3 5 1 6 1 4 6 5		
1990 1991	Joe Reitzug Anthony Jones	40 34	639 435	15.9 12.8	2 5		
1992	Sean Burwell	35	293	8.4	2		
1993 1994	Derrick Deadwiler Cristin McLemore Dameron Ricketts	52 42 42	811 564 534	15.6 13.4 12.7	5 9 1		
1995 1996	Cristin McLemore Damon Griffin	64 43	1036 711	16.2 16.5	4 7		
1997	Pat Johnson	55	1072	19.5	8		
1998 1999	Damon Griffin Tony Hartley	58 56	1038 881	17.9 15.7	7 3		
2000 2001 2002 2003 2004 2005	Keenan Howry Keenan Howry Samie Parker Samie Parker Demetrius Williams Demetrius Williams	52 52 49 77 47 59	780 682 724 1088 593 1059	15.0 13.1 14.8 14.1 12.6 17.9	5 9 8 7 2 10		

*Indicates Conference Champion



INTER	CEPT	IONS

Year 1970 1971 1972 1973 1974 1975 1976 1977 1978 1979	Name Tom Graham Steve Rennie Dave Pieper Bill Meyer Darrell Mehl Rod Rickert Darrell Mehl Bruce Beekley Bruce Beekley Chris Cosgrove	Tot 154 184 125 109 131 123 119 170 190 140	UT 103 103 67 74 85 59 83 123 100 89	Ast 51 58 35 46 64 36 47 90 51	Avg 15.4 16.7 11.4 9.9 11.9 11.2 10.8 15.5 17.3 12.7
1980 1981 1982 1983 1984 1985 1986 1987 1988 1989	Scott Setterlund Chris Cosgrove Jerry Mikels Bob Hudetz Jerry Mikels Ed Hulbert Tom Talbot Thom Kaumeyer Mark Kearns	97 70 122 112 117 114 123 102 101 131	68 45 97 83 74 79 69 74 62 100	29 25 29 43 35 54 28 39 31	8.8 6.5 11.1 10.2 10.6 11.4 11.2 9.3 8.4 10.9
1990 1991 1992 1993 1994 1995 1996 1997 1998 1999	Joe Farwell Joe Farwell Joe Farwell Chad Cota Jeff Sherman Jeremy Asher Kenny Wheaton Peter Sirmon Chris Vandiver Peter Sirmon	112 100 110 86 112 111 73 115 102 109	64 40 67 60 85 67 46 83 61 68	48 60 43 26 27 44 27 32 41 41	9.3 10.0 7.8 8.6 9.3 6.6 9.6 8.5 9.1
2000 2001 2002 2003 2004 2005	Matt Smith Wesly Mallard David Moretti Kevin Mitchell Jerry Matson Anthony Trucks	90 111 121 112 78 99	56 59 63 69 50 62	34 52 58 43 28 37	7.5 9.3 9.3 8.5 7.1 8.3



Joe Farwell (1989-92)

	-	-	-			
Year 1951 1952 1953 1954 1955 1956 1957 1958 1959	Name *George Shaw Cece Hodges George Shaw Hal Reeve Dick James Jack Brown Jack Morris Chuck Osborne Willie West Alden Kimbrough Willie West	No 13 2 4 6 4 2 2 3 3 3 3	Yds 136 15 16 67 68 52 39 12 34 14 8	Avg 10.6 5.0 8.0 16.8 11.3 13.0 19.5 6.0 11.3 4.7 2.7	TD 0 1 0 0 0 0 0 0 0 0	LG
1960 1961 1962 1963 1964 1965 1966 1967 1968 1969 1970 1971 1972 1973 1974 1975 1976 1977 1978 1979	Not available Lu Bain Larry Hill Ron Martin H.D. Murphy Les Palm Jim Smith Jack Gleason Steve Hilbert Jack Gleason Lionel Coleman *Bill Drake Steve Donnelly Steve Donnelly Steve Donnelly Mario Clark *Chuck Wills Darrell Mellum Kenny Bryant Rick Hudnell Steve Brown	2 2 3 4 6 4 3 3 6 4 5 7 5 5 3 6 4 4 5 4	26 17 0 81 51 0 129 36 103 10 46 112 47 94 11 62 52	13.0 8.5 0.0 20.3 8.5 0.0 43.0 12.0 17.2 2.5 9.2 16.0 9.4 18.8 3.7 10.3 13.5 30.5	0 0 0 1 0 0 0 0 0 0 0 1 0 0 0 1 1	38 26 10 20 31 21 44 11 20 97 29
1980 1980 1981 1982 1983 1984 1985 1986 1987 1988 1989	Mike Nolan Ross Gibbs Dennis Clay Danny McCalister Dan Wilken Doug Judge Ed Hulbert Anthony Newman Ed Hulbert Brett Young *Chris Oldham	4 3 4 4 4 4 3 3 7 5 5 8	4 58 2 37 26 9 28 17 48 44 112 35	1.0 19.3 0.5 9.2 6.5 2.2 9.3 5.7 6.9 8.8 22.4 4.4		4 31 29 26 9 24 17 23 37 53 30
1990 1991 1992 1993 1994 1995 1996 1997 1998 1999	Daryle Smith Daryle Smith Eric Castle *Herman O'Berry Chad Cota Kenny Wheaton Kenny Wheaton Jaiya Figueras Rashad Bauman Michael Fletcher	6 4 7 4 5 2 3 3 4 5	13 119 114 21 3 157 128 95 0 115 59 78	2.2 29.7 28.5 3.0 0.7 39.3 25.6 47.5 0.0 38.3 14.8	0 1 2 0 0 1 1 1 0 1 0	7 94 39 18 3 97 71 70 0 80 34
2000 2001 2002 2003 2004 2005	Rashad Bauman Steve Smith Keith Lewis Steven Moore Steven Moore Aaron Gipson *Aaron Gipson	5 9 5 4 4 7	78 139 16 0 11 39 117	15.6 15.4 3.2 0.0 2.8 9.8 16.7	0 1 0 0 0 1	42 38 6 0 5 38 60

*Indicates Conference Champion

HISTORY



OFFENSIVE STATISTICS

Year	G	Rush Att.	Rush Yds	Avg.	Rsh TD	Pass Cmp	Pass Att	Pass Yds	Avg.	Pct.	TD	Int.	Total Off	Avg.	Total Pts	Avg.
2005 2004 2003 2002 2001 2000	12 11 13 13 12 12	427 429 489 476 446 476	1612 1746 1715 1893 2312 1792	134.3 158.7 131.9 145.6 192.7 149.3	16 12 15 21 24 20	303 229 247 214 222 222	482 388 427 412 377 424	3654 2621 3288 2959 2920 3126	304.5 238.3 252.9 227.6 243.3 260.5	62.9 59.0 57.8 51.9 58.9 52.4	28 22 24 26 28 23	10 10 13 11 6 14	5266 4367 5003 4852 5232 4918	438.8 397.0 384.8 373.2 436.0 409.8	414 282 356 417 412 351	34.5 25.6 27.4 32.1 34.3 29.3
1999 1998 1997 1996 1995 1994 1993 1992 1991 1990	12 12 11 12 13 11 12 11 12	479 474 466 407 465 521 386 511 414 500	1883 1939 1849 1618 1672 1707 965 1738 1243 1674	156.9 161.6 154.1 147.1 139.3 131.3 87.7 144.8 113.0 139.5	20 23 14 26 20 18 9 13 7 20	221 223 222 226 260 222 228 186 154 236	422 392 401 432 487 415 369 335 330 421	3162 3856 3200 3321 3064 2774 3270 2264 1860 2914	263.5 321.3 266.7 301.9 255.3 213.4 297.3 188.7 169.1 242.8	52.4 56.9 55.4 52.3 53.4 53.5 61.8 55.5 46.7 56.0	24 32 21 14 25 25 12 12 18	10 10 15 9 12 13 15 11 16 17	5045 5795 5049 4939 4736 4481 4235 4002 3103 4588	420.4 482.9 420.8 449.0 394.7 344.7 385.0 333.5 282.1 382.3	410 473 380 378 326 349 278 265 186 341	34.2 39.4 31.7 34.4 27.2 26.8 25.3 22.1 16.9 28.4
1989 1988 1987 1986 1985 1984 1983 1982 1981 1980	12 12 11 11 11 11 11 11 11	501 524 456 400 433 421 437 538 492 547	1926 1928 1302 1231 1655 1666 1463 1654 1284 2346	160.5 160.7 118.4 111.9 150.4 151.5 133.0 150.4 116.7 213.3	23 20 11 14 16 15 6 3 10 21	236 147 170 240 189 173 131 92 152 145	413 326 295 403 357 351 300 217 278 255	3132 1917 2327 2753 2294 2030 1658 1036 1561 1830	261.0 159.8 211.5 250.3 208.5 184.5 150.7 94.2 141.9 166.4	57.1 45.1 57.6 59.6 52.9 49.3 43.7 42.4 54.7 56.9	22 13 15 13 18 14 10 5 6 12	16 26 15 16 15 12 15 12 15 9	5058 3845 3629 3984 3949 3696 3121 2690 2845 4176	421.5 320.4 329.9 362.2 359.0 336.0 283.7 244.5 258.6 379.8	379 296 226 235 273 241 152 103 155 263	31.6 24.7 20.5 21.4 24.8 21.9 13.8 9.4 14.1 23.9
1979 1978 1977 1976 1975 1974 1973 1972 1971 1970	11 11 11 11 11 11 11 11 11	559 577 501 421 404 545 494 439 515 433	2493 2001 1532 1045 1206 1460 1753 1193 2059 1530	226.6 181.9 139.3 95.0 109.6 132.7 159.4 108.5 187.2 139.1	16 15 9 10 9 8 13 9 14 16	91 115 141 138 154 100 145 184 159 230	187 280 296 229 325 203 315 379 318 441	1148 1318 1635 1773 1494 1273 1754 2223 2016 3100	104.4 119.8 148.6 161.2 135.8 115.7 159.5 202.1 183.3 281.8	48.7 41.1 47.6 60.2 47.4 49.3 46.0 48.5 50.0 52.2	7 6 6 5 13 15 14 22	13 16 14 22 13 15 25 23 15 28	3641 3319 3167 2818 2700 2733 3507 3416 4075 4630	331.0 301.7 287.9 255.9 245.5 248.5 318.8 310.5 370.5 420.9	200 173 164 144 146 116 205 194 235 285	18.2 15.7 14.9 13.1 13.3 10.5 18.6 17.6 21.4 25.9
1969 1968 1967 1966 1965 1964 1963 1962 1961 1960	11 10 10 10 10 10 11 10 10 11	499 477 411 435 410 395 464 497 429 522	1692 1383 950 1206 975 880 1917 2251 1610 2468	153.8 138.3 95.0 120.6 97.5 88.0 174.3 225.1 161.0 224.4	20 6 5 6 18 13 14 18	154 86 95 139 132 130 81 76 76	291 195 207 229 301 259 240 156 185 179	2282 1221 1211 1320 2021 1793 2017 1279 1104 1203	207.5 122.1 121.1 132.0 202.1 179.3 183.4 127.9 110.4 109.4	52.9 44.1 39.6 41.5 46.2 51.0 54.2 51.9 41.1 42.5	17 10 9 7 16 17 19 12 8 17	13 15 21 15 20 13 11 11 14 15	3974 2604 2161 2526 2996 2673 3934 3530 2714 3671	361.3 260.4 216.1 252.6 299.6 267.3 357.6 353.0 271.4 333.7	271 132 104 113 165 170 274 229 120 206	24.6 13.2 10.4 11.3 16.5 17.0 24.9 22.9 12.0 18.7
1959 1958 1957 1956 1955 1954 1953 1952	10 10 11 10 10 10 10	504 530 568 560 513 426 420 386	2106 2015 2218 2143 2527 1546 1455 977	210.6 201.5 201.6 214.3 252.7 154.6 145.5 97.7	20 9 13 15 19 18 8 8	85 80 45 48 107 81 126	168 166 148 99 115 229 178 285	1031 964 1030 655 641 1601 1000 1720	103.1 96.4 93.6 65.5 64.1 160.1 100.0 172.0	50.6 48.2 54.1 45.5 41.7 46.7 45.5 44.2	10 3 5 4 13 5 9	10 18 11 7 13 18 32	3137 2979 3248 2798 3168 3147 2455 2697	313.7 297.9 295.3 279.8 316.8 314.7 245.5 269.7	179 86 160 133 202 218 90 112	17.9 8.6 14.5 13.3 20.2 21.8 9.0 11.2



DEFENSIVE STATISTICS

Year	G	Rush Att.	Rush Yds	Avg.	Rsh TD	Pass Cmp	Pass Att	Pass Yds	Avg.	Pct.	TD	Int.	Total Off	Avg.	Total Pts	Avg.
2005 2004 2003 2002 2001 2000	12 11 13 13 12 12	407 406 453 507 413 417	1607 1343 1392 1536 1383 1418	133.9 122.1 107.1 118.2 115.3 118.2	12 11 18 13 17 15	252 182 253 272 241 167	443 344 485 475 478 383	2685 2385 3379 3785 3416 2523	223.8 216.8 259.9 291.2 284.7 210.3	56.9 52.9 52.2 57.3 50.4 43.6	22 19 22 35 15 14	23 13 12 18 21 17	4292 3728 4771 5321 4799 3941	357.7 338.9 367.0 409.3 399.9 328.4	278 282 348 362 256 249	23.2 25.6 26.8 27.8 21.3 20.8
1999 1998 1997 1996 1995 1994 1993 1992 1991 1990	12 12 11 12 13 11 12 11 12	428 441 466 487 457 511 451 481 509 428	1478 1870 2229 2030 1343 1577 1659 1543 1796 1364	123.2 155.8 185.8 184.5 111.9 121.3 150.8 128.6 163.3 113.7	18 19 23 20 18 20 17 11 11 13	231 196 223 197 167 215 195 157 155 201	434 372 400 351 346 419 352 307 295 382	3098 2815 2827 2777 2202 2667 2464 2224 1887 2591	258.2 234.6 235.6 252.5 183.5 205.2 224.0 185.3 171.5 215.9	53.2 52.7 55.8 56.1 48.3 51.3 55.4 51.1 52.5 52.6	18 19 18 20 13 8 16 15 14 14	21 10 10 7 15 20 8 14 15 20	4576 4685 5056 4807 3545 4244 4123 3767 3683 3955	381.3 390.4 421.3 437.0 295.4 326.5 374.8 313.9 334.8 329.6	284 328 350 356 272 250 276 222 248 221	23.7 27.3 29.2 32.4 22.7 19.2 25.1 18.5 22.5 18.4
1989 1988 1987 1986 1985 1984 1983 1982 1981 1980	12 12 11 11 11 11 11 11 11	436 518 450 492 510 491 519 481 529 474	1221 1711 1596 2356 2249 1926 1810 1632 1993 1545	101.8 142.6 145.1 214.2 204.5 175.1 164.5 148.4 181.2 140.5	17 19 26 20 17 15 13 22 14	217 154 196 166 187 172 178 182 156 173	401 302 366 300 334 319 308 353 262 312	2738 2092 2146 2179 2560 2130 2055 2049 1684 1831	228.2 174.3 195.1 198.1 232.7 193.6 186.8 186.2 153.1 166.5	54.1 51.0 53.5 55.3 56.0 53.9 57.8 51.5 59.5 55.4	12 12 15 17 16 9 11 8 7 9	21 21 16 14 12 15 12 10 13	3959 3803 3742 4535 4809 4056 3865 3681 3677 3376	329.9 316.9 340.2 412.3 437.2 368.7 351.4 334.6 334.3 306.9	251 247 228 338 300 247 224 223 247 193	20.9 20.6 20.7 30.7 27.3 22.4 20.4 20.3 22.5 17.5
1979 1978 1977 1976 1975 1974 1973 1972 1971 1970	11 11 11 11 11 11 11 11 11	535 554 644 572 676 596 529 609 578 541	2130 2087 3071 2263 2815 2478 1890 2382 2953 2198	193.6 189.7 279.2 205.7 255.9 225.3 171.8 216.5 268.5 199.9	15 16 35 25 25 26 17 23 28 17	126 113 128 138 77 102 104 102 113 169	222 249 251 229 177 214 224 243 232 374	1422 1577 1819 1382 1002 1397 1603 1308 1321 2152	129.3 143.4 165.4 125.6 91.2 127.0 145.7 118.9 120.1 195.6	56.8 45.4 51.0 60.3 43.5 47.7 46.4 42.0 48.7 45.2	9 9 10 10 5 15 11 12 9 13	15 18 11 14 13 12 18 16 21 20	3552 3664 4890 3645 3817 3875 3493 3690 4274 4350	322.9 333.1 444.5 331.4 347.0 352.3 317.5 335.5 388.5 395.5	212 212 367 271 266 118 230 285 286 256	19.3 19.3 33.4 24.6 24.2 10.7 20.9 25.9 26.0 23.3
1969 1968 1967 1966 1965 1964 1963 1962 1961 1960	11 10 10 10 10 10 11 10 10 11	548 497 596 511 509 437 482 453 525 491	1962 1512 1840 1600 1526 1700 1392 1507 1836 1534	178.3 151.2 184.0 160.0 152.6 170.0 126.5 150.7 183.6 139.5	14 16 19 10 14 12 9 13 13 13	145 139 65 86 94 87 110 77 50 85	315 273 143 167 201 202 246 198 112 195	1861 1715 918 1070 1219 1233 1459 929 675 1089	169.2 171.5 91.8 107.0 121.9 123.3 132.6 92.9 67.5 99.0	46.0 51.0 45.4 51.5 46.8 43.1 44.7 38.9 44.6 43.6	16 8 4 14 3 10 3 1 7	19 25 7 12 9 22 20 9 8 22	3823 3227 2758 2670 2745 2933 2851 2436 2511 2623	347.5 322.7 275.8 267.0 274.5 293.3 259.2 243.6 251.1 238.5	242 201 193 129 186 94 153 136 112 130	22.0 20.1 19.3 12.9 18.6 9.4 13.9 13.6 11.2 11.8
1959 1958 1957 1956 1955 1954 1953 1952	10 10 11 10 10 10 10	457 438 544 456 444 432 510 554	1556 1440 1860 1590 1686 1521 1670 1962	155.6 144.0 169.1 159.0 168.6 152.1 167.0 196.2	12 7 13 15 22 20 9 8	87 56 87 59 72 70 41 85	184 122 163 150 151 147 104 160	800 656 1073 769 946 932 578 1280	80.0 65.6 97.5 76.9 94.6 93.2 57.8 128.0	47.3 46.0 53.4 39.3 47.7 47.6 39.4 53.1	5 2 5 3 4 5 2 13	18 7 10 13 17 16 8 11	2356 2096 2933 2359 2632 2453 2248 3242	235.6 209.6 266.6 235.9 263.2 245.3 224.8 324.2	113 96 97 102 158 159 85 234	11.3 9.6 8.8 10.2 15.8 15.9 8.5 23.4

HISTORY


1,000-YARD RUSHERS



BOB	BY MOORE		1	971
S11 S18 S25 O2 O9 O16 O23 O30 N6 N13	@Nebraska Utah @Stanford @Texas @USC Washington San Jose State @Washington State @Air Force California	ATT 15 27 29 25 27 21 25 36 22 22	YDS 53 249 150 110 145 191 69 161 94 79	TD 1 0 0 1 1 1 2 1 0
N20 TOTA	Oregon State L	249	DNP 1211	7



DON	REYNOLDS		19	73
S15 S22 S29 O6 O13 O20 O27 N3 N10 N17 N24 TOTA	Arizona State @Air Force Utah @Michigan California @USC Washington @Washington State UCLA @Stanford Oregon State	ATT 27 17 31 23 29 18 16 13 15 13 24 226	YDS 128 84 179 61 178 74 59 39 51 43 106 1002	T




TONY CHERRY 19			985	DE	DEREK LOVILLE			1988	
		ATT	YDS	TD			ATT	YDS	TD
A31	@Washington State	34	143	1	S1C	Long Beach State	22	154	2
S14	@Colorado	20	60	1	S17	@Washington State	29	131	0
S21	Stanford	27	227	3	S24	Stanford	28	96	0
S28	@Nebraska	13	55	0	01	@San Diego State	23	129	3
05	Washington	29	119	0	08	@USC	16	26	1
019	California	22	137	2	015	idaho State	23	215	4
026	@San Diego State	13	36	1	022	2 Washington	17	65	1
N2	San Jose Štate		DNP		029	Arizona State	25	83	1
N16	@Arizona	13	40	0	N5	UCLA	16	44	0
N23	Oregon State	28	143	1	N12	2 @Arizona	11	8	0
N29	# UŠC	13	46	0	N19	@Oregon State	31	117	1
ΤΟΤΑ	L	212	1006	9	D3	@Hawaii	24	134	0
# @To	okyo				TOT	AL	265	1202	13

@Tokyo

RICKY WHITTLE

-				
		ATT	YDS	TD
S2	@Utah	30	160	1
S9	Illinois	24	89	З
S16	@UCLA	22	70	1
S23	Stanford	21	72	1
07	Pacific	19	130	1
014	@California	27	161	2
021	Washington State	17	13	0
028	Arizona State	23	57	1
N4	@Washington	15	62	1
N11	@Arizona	28	107	1
N18	Oregon State	22	50	0
J1*	Colorado	12	50	0
TOTA	L	260	1021	12




SAL	ADIN MCCULLO	DUGH	1997		
		ATT	YDS	TD	
S4	Arizona	21	63	0	
S13	@Nevada	22	88	1 00 6	
S20	Fresno State	26	145	1 //	
S27	@Stanford	12	123	0	
04	Washington State	21	74	0	
011	UCLA	20	133	1	
018	Utah	23	114	1	
025	@USC	18	113	1 -	
N8	@Washington	28	115	1	
N15	@Arizona State	23	69	1	
N22	Oregon State	36	156	1	
D20^	Air Force	17	150	1	
TOTA	L	267	1343	9	



1,000-YARD RUSHERS

REUBEN DROUGHNS

		ATT	YDS	
S2	@Michigan State	23	59	
S11	Texas-El Paso	21	108	
S18	Nevada	18	110	
S25	USC	8	23	
02	@Washington		DNP	
09	@UCLA	11	43	
023	@Arizona	45	202	
030	Arizona State	37	188	
N6	Washington State	23	123	
N13	@California	32	86	
N20	Oregon State	38	197	
D31#	Minnesota	21	95	
ΤΟΤΑΙ	L	277	1234	



0


0 12

MAU	IRICE MORRIS		2000		
		ATT	YDS	TD	
S2	Nevada	20	166	1	
S9	@Wisconsin	20	92	1	
S16	Idaho	14	76	2	
S23	UCLA	37	139	2	
S30	Washington	31	152	0	
014	@USC	32	85	0	
021	Arizona	34	114	0	
028	@Arizona State	20	91	1	
N4	@Washington State	11	48	1	
N11	California	22	46	0	
N18	@Oregon State	19	97	1	
D29%	Texas	26	82	0	
ΤΟΤΑ	L	286	1188	8	



MAURICE MORRIS


S1 S8 S22 S29 O6 O13 O20	Wisconsin Utah USC @Utah State @Arizona @California Stanford	ATT 14 12 15 22 21 22 15	YDS 17 59 86 175 110 81 63	
S29	@Utah State	22	175	
06	@Arizona	21	110	
013	@California	22	81	
020	Stanford	15	63	
027	@Washington State	19	138	
N3	Arizona State		DNP	
N10	@UCLA	14	129	
D1	Oregon State	15	102	
J1\$	Colorado	11	89	
ΤΟΤΑ	L	180	1049	




ΟΝΤ	ERRIO SMITH		2	2001	D-
		ATT	YDS	TD	-97
S1	Wisconsin	8	88	0	29/1
S8	Utah	11	45	0	9
S22	USC	З	-6	0	
S29	@Utah State	15	98	1	1994
06	@Arizona	15	131	2	1 7
013	@California	17	78	1	111
020	Stanford	7	62	0	117 1
027	@Washington State	26	285	3	- Bar
N3	Arizona State	36	152	0	
N10	@UCLA	12	44	0	
D1	Oregon State	11	30	0	
J1\$	Colorado	14	51	0	
ΤΟΤΑ	L	175	1058	7	

ONTERRIO SMITH

		ATT	YDS
A31	Mississippi State	28	124
S7	Fresno State	35	124
S14	Idaho	18	104
S21	Portland State	21	115
05	@Arizona	28	145
012	@UCLA	25	152
019	Arizona State	27	172
026	USC	19	79
N2	Stanford		DNP
N9	@Washington State	25	64
N16	Washington		DNP
N23	@Oregon State		DNP
D30&	Wake Forest	18	62
TOTAI	L	244	1141



TERRENCE WHITEHEAD				
		ATT	YDS	
S11	Indiana	9	41	
S18	@Oklahoma	13	66	
S25	Idaho	18	115	
02	Arizona State	23	98	
09	@Washington State	22	166	
016	Arizona	15	74	
023	@Stanford	28	131	
030	Washington	25	122	
N6	@California	15	91	
N13	UCLA	14	124	
N20	@Oregon State	18	110	
ΤΟΤΑΙ	L -	200	1144	



* @Dallas, Texas (Cotton Bowl)

0 0

6

- @Las Vegas, Nev. (Las Vegas Bowl)
 # @El Paso, Texas (Sun Bowl)
- % @San Diego, Calif. (Holiday Bowl)
 % @Tempe, Ariz. (Fiesta Bowl)
 & @Seattle, Wash. (Seattle Bowl)

100-YARD RUSHERS



Opponent

Date

Player

Att

17

32

14

22 24

12

25

29 7

25

17

11

27

12 15

Vda		Diavar	Onnonont	Data	Vda
Yds 285	Att 26	Player Onterrio Smith	Opponent @Washington State	Date 10-27-01	Yds 130
249	27	Bobby Moore	Utah	9-18-71	129
227	27	Tony Cherry	Stanford	9-21-85	
223	25	Saladin McCullough	Arizona	11- 9-96	
217	39	Reuben Droughns	@Washington State	10-10-98	
215 214	23 22	Derek Loville Roubon Droughns	Idaho State Stanford	10-15-88 9-26-98	128
214	22 45	Reuben Droughns Reuben Droughns	@Arizona	10-23-99	126
203	30	Derek Loville	@Arizona State	10-21-89	124
202	17	Reuben Droughns	Michigan State	9-5-98	
197	38	Reuben Droughns	Oregon State	11-20-99	
196	23	Don Reynolds	@Northwestern	10-5-74	
191 189	21 30	Bobby Moore Sean Burwell	Washington Washington State	10-16-71 9-7-91	
188	37	Reuben Droughns	Arizona State	10-30-99	123
183	25	Bobby Moore	Washington State	10-3-70	
179	31	Don Řeynolds	Utah	9-29-73	122
178	29	Don Reynolds	California	10-13-73	122
177 175	24 22	Ricky Whittle	California @Utah State	10-15-94	
173	22 14	Maurice Morris Reggie Ogburn	@Oregon State	9-29-01 11-15-80	121
172	23	Terrence Whitehead	Stanford	10-25-03	120
	27	Onterrio Smith	Arizona State	10-19-02	119
	25	Reuben Droughns	@UCLA	10-17-98	
168	38	Bobby Moore	USC	10-24-70	118
166	22 20	Terrence Whitehead Maurice Morris	@Washington State Nevada	10- 9-04 9-2-00	117
165	20	Dave Grayson	@Utah	9-2-00 10-1-60	
161	27	Ricky Whittle	@California	10-14-95	
	36	Bobby Moore	Washington State	10-30-71	115
160	30	Ricky Whittle	@Utah	9-2-95	
159 156	25 36	Dick Winn Saladin McCullough	Idaho Oragon Stata	10-30-65	
156 154	22	Saladin McCullough Derek Loville	Oregon State Long Beach State	11-22-97 9-10-88	
104	21	John McKay	@ldaho	10-9-48	
153	14	Sean Burwell	Nevada-Las Vegas	9-26-92	
152	25	Onterrio Smith	@UCLA	10-12-02	114
	36	Onterrio Smith	Arizona State	11-3-01	
	31 15	Maurice Morris Latin Berry	Washington California	9-30-00 9- 9-89	113
150	17	Saladin McCullough	Air Force***	12-20-97	
	29	Bobby Moore	@Stanford	9-25-71	
	18	Rocky Pamplin	@Utah	9-20-69	4 4 4
149	17	Ngalu Kelemeni	Idaho	9-15-90	111
146	21 28	Reggie Brown Saladin McCullough	Stanford @Oregon State	9-6-80 11-23-96	
145	20 28	Onterrio Smith	@Arizona	10-5-02	
	26	Saladin McCullough	Fresno State	9-20-97	
	27	Bobby Moore	@USC	10-9-71	110
144	19	Sean Burwell	Stanford	10-27-90	
143	28 34	Tony Cherry	Oregon State	11-23-85 8-31-85	
	17	Tony Cherry Reggie Ogburn	@Washington State @Washington State	10-27-79	109
141	13	Mel Renfro	Rice	10-13-62	100
140	15	Ricky Whittle	Arizona State	11-5-94	108
139	37	Maurice Morris	UCLA	9-23-00	107
	28	Derek Loville	Washington State	11-15-86	
	26 28	Reggie Young Claxton Welch	Oregon State Idaho	11-24-79 10-19-68	106
138	19	Maurice Morris	@Washington State	10-27-01	105
	18	Rick Kane	@California	10-12-74	103
	18	Rick Kane	Oregon State	11-24-73	
107	30	Claxton Welch	@Washington State	11-4-67	
137	21 22	Dino Philyaw Tony Cherry	California California	10-15-94 10-19-85	
	18	Bobby Moore	Army	11-14-70	103
134	24	Derek Loville	@Hawaii	12-3-88	
133	20	Saladin McCullough	ŪCLA	10-11-97	102
132	29	Terrence Whitehead	Stanford	11-2-02	
131	28 15	Terrence Whitehead	@Stanford @Arizona	10-23-04	101
	15 30	Onterrio Smith Derek Loville	@Arizona @Washington State	10-6-01 9-17-88	
	19	Gary Beck	Oregon State	11-19-77	100
***Las		owl (Las Vegas, Nev.) 1997	5		
	<u> </u>				

Player	Opponent	Date
Ricky Whittle	Pacific	10-7-95
Maurice Morris	@UCLA	11-10-01
Ricky Whittle	California	11-7-92
Sean Burwell	Utah State	10-6-90
Derek Loville George Bennett	@San Diego State Oregon State	10-1-88 11-22-75
George Bennett Don Reynolds	Arizona State	9-15-73
Sean Burwell	Idaho	9-15-90
Terrence Whitehead	UCLA	11-13-04
Onterrio Smith	Fresno State	9-7-02
Onterrio Smith	Mississippi State	8-31-02
Sean Burwell	Texas Tech	9-19-92
Sean Burwell	@California	11-10-90
Pat Verutti	@Hawaii	11-29-69
Reuben Droughns	Washington State	11-6-99
Saladin McCullough	@Stanford	9-27-97
Dino Philyaw	@USC	10-1-94
Terrence Whitehead	@Arizona State	10-8-05
Terrence Whitehead	Washington	10-30-04
Mel Renfro	Idaho	9-23-61
Dave Grayson	@California	10-22-60
Mel Renfro	Utah California	9-29-62
Terrence Whitehead	California	11-5-05
Derek Loville Tony Berry	@UCLA Washington	11-11-89 10-5-85
Don Reynolds	Stanford	10-21-72
Herman Ho-Ching	@Texas-El Paso	9-12-98
Latin Cherry	Long Beach State	10-28-89
Derek Loville	@Oregon State	11-19-88
Dwight Robertson	@Stanford	11-10-79
Terrence Whitehead	Idaho	9-25-04
Onterrio Smith	Portland State	9-21-02
Saladin McCullough	@Washington	11-8-97
Sean Burwell	Arizona State	10-3-92
Latin Berry	@Washington State	9-17-88
Reggie Brown	@Arizona State	11-22-80
George Bell	@Oregon State	11-20-48
Maurice Morris	Arizona Utah	10-21-00 10-18-97
Saladin McCullough John McKay	Santa Barbara	9-18-48
Saladin McCullough	@USC	10-25-97
Ricky Whittle	@California	10-2-93
Ricky Whittle	Nevada-Las Vegas	9-26-92
Mel Renfro	@Arizona	10-19-63
Sean Burwell	@Texas Tech	9-14-91
Derek Loville	Oregon State	11-18-89
George Bennett	@Washington State	11-1-75
George Bennett	Utah	10-25-75
Willie West	USC	10-11-58
Terrence Whitehead	@Oregon State	11-20-04
Maurice Morris	@Arizona	10-6-01 9-18-99
Reuben Droughns Rebby Meara	Nevada @Texas	9-18-99 10-2-71
Bobby Moore Cleveland Jones	Washington State	10-15-60
Cleveland Jones	@Utah	10-1-60
Reuben Droughns	Texas-El Paso	9-11-99
Reggie Ogburn	@Colorado	9-8-79
Ricky Whittle	@Arizona	11-11-95
Bobby Moore	@UCLA	10-10-70
Vince Williams	Texas Christian	9-23-78
Don Reynolds	Oregon State	11-24-73
Vince Williams	@Colorado	9-9-78
Onterrio Smith	Idaho	9-14-02
Darien Latimer	California	11-16-96
Sean Burwell	Brigham Young	9-29-90
Reggie Brown Ed Radcliffe	@California @Wisconsin	10-11-80 9-30-78
Derek Loville	Oregon State	11-21-87
Woodley Lewis	Washington State	10-23-48
Maurice Morris	Oregon State	12-1-01
Vince Williams	Washington State	10-28-78
Saladin McCullough	Colorado State	9-14-96
Sean Burwell	California	10-2-93
Jim Evenson	@Stanford	11-11-67
Reggie Ogburn	California	10-6-79
Reggie Young	Washington	9-22-79



00-YARD RUSHERS

MULTIPLE 100-YARD GAMES

Saladin McCullough (11)				
Yds 223 156 150 146 145 133 123 115 114 113 101	Att 25 36 17 28 20 12 28 23 18 20	Opponent Yr Arizona 1996 Oregon St. 1997 Air Force*** 1997 @Oregon St. 1996 Fresno St. 1997 UCLA 1997 @Stanford 1997 @Washington 1997 Utah 1997 @USC 1997 Colorado St. 1996		
Sear	ו Bu	rwell (11)		
Yds 189 153 144 129 126 124 124 124 115 111 104 101	Att 30 14 19 20 12 22 24 25 29 28 15	Opponent Yr Washington St. 1991 UNLV 1992 Stanford 1990 Utah St. 1990 Idaho 1990 Texas Tech 1992 @California 1990 Arizona St. 1992 @Texas Tech 1991 Brigham Young 1990 California 1993		
		ville (11)		
Yds 215 203 154 139 134 129 119 117 111 103	Att 23 30 22 28 24 30 23 28 31 27 23	Opponent Yr Idaho St. 1988 @Arizona St. 1989 Long Beach St. 1988 Washington St. 1986 @Hawaii 1988 @Washington St. 1988 @San Diego St. 1988 @UCLA 1989 @Oregon St. 1988 Oregon St. 1989 Oregon St. 1987		
Terre Yds	Att	Whitehead (10)OpponentYr		
172 166 132 131 124 122 122 119 115 110	23 22 29 28 14 21 25 20 18 18	Washington St. 2003 @Washington St. 2004 Stanford 2002 @Stanford 2004 UCLA 2004 @Arizona State 2005 Washington 2004 California 2005 Idaho 2004 Oregon State 2004		

Onterrio Smith (10) Att Yr Yds Opponent 285 26 @Washington St. 2001 27 Arizona State 2002 172 152 25 @UCLA 2002 152 36 Arizona St. 2001 145 28 @Arizona 2002 131 15 @Arizona 2001 124 35 Fresno State 2002 124 28 Mississippi St. 2002 115 21 Portland State 2002 18 Idaho 2002 104 **Reuben Droughns (10)** Yds Att Opponent Yr 217 39 @Washington St. 1998 214 Stanford 1998 22 207 45 @Arizona 1999 202 17 Michigan St. 1998 197 38 Oregon St. 1999 188 37 Arizona St. 1999 172 25 @UCLA 1998 123 23 Washington St. 1999 Nevada 1999 110 18 108 21 **UTEP 1999** Bobby Moore (10) Opponent Yds Att Yr 249 27 Utah 1971 21 191 Washington 1971 183 25 Washington St. 1970 168 38 USC 1970 161 36 @Washington St. 1971 29 @Stanford 1971 150 145 27 @USC 1971 137 18 Army 1970 110 25 @Texas 1971 107 24 @UCLA 1970 Maurice Morris (9) Opponent Yr Yds Att 22 @Utah St. 2001 175 166 20 Nevada 2000 152 31 Washington 2000 139 37 UČLA 2000 138 19 @Washington St. 2001 129 14 @UCLA 2001 114 34 Arizona 2000 110 21 @Arizona 2001 Oregon St. 2001 102 15 **Ricky Whittle (9)** Opponent Yds Att Yr Califronia 1994 177 24 27 161 @California 1995 30 160 @Utah 1995 140 15 Arizona St. 1994 130 19 Pacific 1995 129 17 California 1992 113 11 @California 1993 UNLV 1992 113 19 107 28 @Arizona 1995

Don	Rev	nolds (6)		Reggie Young (2)
Yds	Att	Opponent	Yr	Yds Att Op
196		@Northwestern		
	23	-		
179	31	Utah		100 6 Wash
178	29	Califronia	1973	
128	27	Arizona St.	1973	Rick Kane (2)
118	7	Stanford	1972	Yds Att Op
106	24	Oregon St.		138 18 @Ca
100	27	oregon or.	1010	
-	~	(=)		138 18 Ore
		erry (5)		
Yds	Att	Opponent	Yr	Claxton Welch (2)
227	27	Stanford	1985	Yds Att Op
143	28	Oregon St.	1985	139 28
143	34	@Washington St.		138 30 @Washing
137	22	California		
119	29	Washington	1985	Dave Grayson (2)
				Yds Att Op
Regg	gie C)gburn (4)		165 20
Yds	Att	Opponent	Yr	121 15 @Ca
173	14	@Oregon St.	1980	
143	17	@Washington St.		Cleveland Jones (
108	17	@Colorado		Yds Att Op
100	20	California	1979	109 17
				109 13 Washing
Mel	Rent	iro (4)		
Yds	Att	Opponent	Yr	John McKay (2)
141	13	Rice		Yds Att Op
122	4	Idaho		154 21 (
120	8	Utah	1962	114 11 Santa E
113	12	@Arizona	1963	
Latin	n Bei	rry (3)		
Yds	Att	Opponent	Yr	
152	15			
	10	Calitornia	1080	
	10	California		
117	18	Long Beach St.	1989	
117 115				SINGI E-GAM
115	16	Long Beach St. @Washington St.	1989	SINGLE-GAN
115	16	Long Beach St. @Washington St.	1989	
115 Regg	16 gie E	Long Beach St. @Washington St. Brown (3)	1989 1988	@Utah, Oct.
115 Regg Yds	16 gie E Att	Long Beach St. @Washington St. Brown (3) Opponent	1989 1988 Yr	
115 Regg Yds 149	16 gie E Att 21	Long Beach St. @Washington St. Brown (3) Opponent Stanford	1989 1988 Yr 1980	@Utah, Oct.
115 Regg Yds 149 115	16 gie E Att 21 21	Long Beach St. @Washington St. Brown (3) Opponent Stanford @Arizona St.	1989 1988 Yr 1980 1980	@Utah, Oct. Dave Grayson, 165
115 Regg Yds 149	16 gie E Att 21	Long Beach St. @Washington St. Brown (3) Opponent Stanford	1989 1988 Yr 1980	@Utah, Oct. Dave Grayson, 165 Cleveland Jones, 10
115 Regg Yds 149 115	16 gie E Att 21 21	Long Beach St. @Washington St. Brown (3) Opponent Stanford @Arizona St.	1989 1988 Yr 1980 1980	@Utah, Oct. Dave Grayson, 165 Cleveland Jones, 10 Oregon St., Nov
115 Regg Yds 149 115 104	16 Att 21 21 19	Long Beach St. @Washington St. Brown (3) Opponent Stanford @Arizona St.	1989 1988 Yr 1980 1980	@Utah, Oct. Dave Grayson, 165 Cleveland Jones, 10 Oregon St., Nov Ricky Kane, 138
115 Regg Yds 149 115 104 Vinc	16 gie E Att 21 21 19 e Wi	Long Beach St. @Washington St. Grown (3) Opponent Stanford @Arizona St. @California Iliams (3)	1989 1988 Yr 1980 1980 1980	@Utah, Oct. Dave Grayson, 165 Cleveland Jones, 10 Oregon St., Nov
115 Regg Yds 149 115 104 Vinc Yds	16 gie E Att 21 19 e Wi Att	Long Beach St. @Washington St. Brown (3) Opponent Stanford @Arizona St. @California Iliams (3) Opponent	1989 1988 Yr 1980 1980 1980 1980	@Utah, Oct. Dave Grayson, 165 Cleveland Jones, 10 Oregon St., Nov Ricky Kane, 138 Don Reynolds, 106
115 Regg Yds 149 115 104 Vinc Yds 106	16 gie E Att 21 19 e Wi Att 19	Long Beach St. @Washington St. Brown (3) Opponent Stanford @Arizona St. @California Iliams (3) Opponent TCU	1989 1988 Yr 1980 1980 1980 1980 Yr 1978	@Utah, Oct. Dave Grayson, 165 Cleveland Jones, 10 Oregon St., Nov Ricky Kane, 138 Don Reynolds, 106
115 Regg Yds 149 115 104 Vinc Yds 106 105	16 Att 21 21 19 e Wi Att 19 19	Long Beach St. @Washington St. Brown (3) Opponent Stanford @Arizona St. @California Iliams (3) Opponent TCU @Colorado	1989 1988 Yr 1980 1980 1980 1980 Yr 1978 1978	@Utah, Oct. Dave Grayson, 165 Cleveland Jones, 10 Oregon St., Nov Ricky Kane, 138 Don Reynolds, 106 @Washington St., \$
115 Regg Yds 149 115 104 Vinc Yds 106	16 gie E Att 21 19 e Wi Att 19	Long Beach St. @Washington St. Brown (3) Opponent Stanford @Arizona St. @California Iliams (3) Opponent TCU	1989 1988 Yr 1980 1980 1980 1980 Yr 1978 1978	@Utah, Oct. Dave Grayson, 165 Cleveland Jones, 10 Oregon St., Nov Ricky Kane, 138 Don Reynolds, 106 @Washington St., S Derek Loville, 131
115 Regg Yds 149 115 104 Vinca Yds 106 105 102	16 gie E 21 21 19 e Wi 19 19 10 10 10	Long Beach St. @Washington St. Brown (3) Opponent Stanford @Arizona St. @California Iliams (3) Opponent TCU @Colorado Washington St.	1989 1988 Yr 1980 1980 1980 1980 Yr 1978 1978	@Utah, Oct. Dave Grayson, 165 Cleveland Jones, 10 Oregon St., Nov Ricky Kane, 138 Don Reynolds, 106 @Washington St., \$
115 Regg Yds 149 115 104 Vinca Yds 106 105 102	16 gie E 21 21 19 e Wi 19 19 10 10 10	Long Beach St. @Washington St. Brown (3) Opponent Stanford @Arizona St. @California Iliams (3) Opponent TCU @Colorado	1989 1988 Yr 1980 1980 1980 1980 Yr 1978 1978	@Utah, Oct. Dave Grayson, 165 Cleveland Jones, 10 Oregon St., Nov Ricky Kane, 138 Don Reynolds, 106 @Washington St., 9 Derek Loville, 131 Latin Berry, 115
115 Regg Yds 149 115 104 Vinca Yds 106 105 102	16 gie E 21 21 19 e Wi 19 19 10 10 10	Long Beach St. @Washington St. Brown (3) Opponent Stanford @Arizona St. @California Iliams (3) Opponent TCU @Colorado Washington St. Bennett (3)	1989 1988 Yr 1980 1980 1980 1980 Yr 1978 1978	@Utah, Oct. Dave Grayson, 165 Cleveland Jones, 10 Oregon St., Nov Ricky Kane, 138 Don Reynolds, 106 @Washington St., 9 Derek Loville, 131 Latin Berry, 115
115 Regg Yds 149 115 104 Vince Yds 106 105 102 Geol Yds	16 Att 21 21 19 e Wi Att 19 19 16 rge E Att	Long Beach St. @Washington St. Brown (3) Opponent Stanford @Arizona St. @California Iliams (3) Opponent TCU @Colorado Washington St. Bennett (3) Opponent	1989 1988 ^Y r 1980 1980 1980 1980 ^Y r 1978 1978 1978 1978	@Utah, Oct. Dave Grayson, 165 Cleveland Jones, 10 Oregon St., Nov Ricky Kane, 138 Don Reynolds, 106 @Washington St., 9 Derek Loville, 131 Latin Berry, 115 Idaho, Sept. 1 Ngalu Kelemeni, 14
115 Regg Yds 149 115 104 Vince Yds 105 102 Geol Yds 129	16 gie E Att 21 19 e Wi Att 19 19 10 10 rge E Att 32	Long Beach St. @Washington St. Brown (3) Opponent Stanford @Arizona St. @California Iliams (3) Opponent TCU @Colorado Washington St. Bennett (3) Opponent Oregon St.	1989 1988 ^{Yr} 1980 1980 1980 1980 ^{Yr} 1978 1978 1978 1975	@Utah, Oct. Dave Grayson, 165 Cleveland Jones, 10 Oregon St., Nov Ricky Kane, 138 Don Reynolds, 106 @Washington St., 9 Derek Loville, 131 Latin Berry, 115
115 Regg Yds 149 115 104 Vinc Yds 106 105 102 Geol Yds 129 111	16 gie E Att 21 19 e Wi 19 19 19 10 10 rge I Att 32 21	Long Beach St. @Washington St. Brown (3) Opponent Stanford @Arizona St. @California Iliams (3) Opponent TCU @Colorado Washington St. Bennett (3) Opponent Oregon St. Utah	1989 1988 1988 1980 1980 1980 1980 1980	@Utah, Oct. Dave Grayson, 165 Cleveland Jones, 10 Oregon St., Nov Ricky Kane, 138 Don Reynolds, 100 @Washington St., 9 Derek Loville, 131 Latin Berry, 115 Idaho, Sept. 7 Ngalu Kelemeni, 14 Sean Burwell, 126
115 Regg Yds 149 115 104 Vince Yds 106 105 102 Geol Yds 129	16 gie E Att 21 19 e Wi 19 19 19 10 10 rge I Att 32 21	Long Beach St. @Washington St. Brown (3) Opponent Stanford @Arizona St. @California Iliams (3) Opponent TCU @Colorado Washington St. Bennett (3) Opponent Oregon St.	1989 1988 ^{Yr} 1980 1980 1980 1980 ^{Yr} 1978 1978 1978 1975	@Utah, Oct. Dave Grayson, 165 Cleveland Jones, 10 Oregon St., Nov Ricky Kane, 138 Don Reynolds, 100 @Washington St., 9 Derek Loville, 131 Latin Berry, 115 Idaho, Sept. 7 Ngalu Kelemeni, 14 Sean Burwell, 126
115 Regg Yds 149 115 104 Vince Yds 106 105 102 Geool Yds 129 111 111	16 gie E 21 21 19 e Wi Att 19 16 rge E Att 32 21 29	Long Beach St. @Washington St. Brown (3) Opponent Stanford @Arizona St. @California Iliams (3) Opponent TCU @Colorado Washington St. Bennett (3) Opponent Oregon St. Utah @Washington St.	1989 1988 1988 1980 1980 1980 1980 1980	 @Utah, Oct. Dave Grayson, 165 Cleveland Jones, 100 Oregon St., Nov Ricky Kane, 138 Don Reynolds, 100 @Washington St., S Derek Loville, 131 Latin Berry, 115 Idaho, Sept. 7 Ngalu Kelemeni, 14 Sean Burwell, 126 UNLV, Sept. 2
115 Regg Yds 149 115 104 Vince Yds 106 105 102 Geol Yds 129 111 111 Dino	16 Att 21 21 19 e Wi 19 10 Att 19 16 Att 32 21 29 Phi	Long Beach St. @Washington St. Brown (3) Opponent Stanford @Arizona St. @California Iliams (3) Opponent TCU @Colorado Washington St. Bennett (3) Opponent Oregon St. Utah	1989 1988 1988 1980 1980 1980 1980 1978 1978 1978 1975 1975 1975	 @Utah, Oct. Dave Grayson, 165 Cleveland Jones, 100 Oregon St., Nov Ricky Kane, 138 y Don Reynolds, 1060 @Washington St., 5 Derek Loville, 131 Latin Berry, 115 y Idaho, Sept. Ngalu Kelemeni, 14 Sean Burwell, 1260 UNLV, Sept. 2 Sean Burwell, 153
115 Regg Yds 149 115 104 Vince Yds 106 105 102 Geool Yds 129 111 111	16 gie E 21 21 19 e Wi Att 19 16 rge E Att 32 21 29	Long Beach St. @Washington St. Brown (3) Opponent Stanford @Arizona St. @California Iliams (3) Opponent TCU @Colorado Washington St. Bennett (3) Opponent Oregon St. Utah @Washington St.	1989 1988 1988 1980 1980 1980 1980 1980	 @Utah, Oct. Dave Grayson, 165 Cleveland Jones, 100 Oregon St., Nov Ricky Kane, 138 Don Reynolds, 100 @Washington St., S Derek Loville, 131 Latin Berry, 115 Idaho, Sept. 7 Ngalu Kelemeni, 14 Sean Burwell, 126 UNLV, Sept. 2
115 Regg Yds 149 115 104 Vince Yds 106 105 102 Geor Yds 129 111 111 Dino Yds	16 Att 21 21 19 e Wi 19 19 16 Att 32 21 29 Phi Att	Long Beach St. @Washington St. Brown (3) Opponent Stanford @Arizona St. @California Iliams (3) Opponent TCU @Colorado Washington St. Bennett (3) Opponent Oregon St. Utah @Washington St. Iyaw (2) Opponent	1989 1988 1988 1980 1980 1980 1980 1978 1978 1978 1975 1975 1975 1975	 @Utah, Oct. Dave Grayson, 165 Cleveland Jones, 100 Oregon St., Nov Ricky Kane, 138 y Don Reynolds, 1060 @Washington St., 9 Derek Loville, 131 Latin Berry, 115 y Idaho, Sept. Ngalu Kelemeni, 14 Sean Burwell, 1260 UNLY, Sept. 2 Sean Burwell, 153 Ricky Whittle, 113
115 Regg Yds 149 115 104 Vince Yds 106 105 102 Geor Yds 129 111 111 Dino Yds 137	16 gie E Att 21 19 e Wi 19 19 16 rge E 21 29 Phi Att 22 21 29 Phi	Long Beach St. @Washington St. Brown (3) Opponent Stanford @Arizona St. @California Iliams (3) Opponent TCU @Colorado Washington St. Bennett (3) Opponent Oregon St. Utah @Washington St. Iyaw (2) Opponent California	1989 1988 1988 1980 1980 1980 1980 1980	@Utah, Oct. Dave Grayson, 165 Cleveland Jones, 10 Oregon St., Nov Ricky Kane, 138 Don Reynolds, 106 @Washington St., 9 Derek Loville, 131 Latin Berry, 115 Idaho, Sept. 7 Ngalu Kelemeni, 14 Sean Burwell, 126 UNLV, Sept. 2 Sean Burwell, 153 Ricky Whittle, 113
115 Regg Yds 149 115 104 Vince Yds 106 105 102 Geor Yds 129 111 111 Dino Yds	16 Att 21 21 19 e Wi 19 19 16 Att 32 21 29 Phi Att	Long Beach St. @Washington St. Brown (3) Opponent Stanford @Arizona St. @California Iliams (3) Opponent TCU @Colorado Washington St. Bennett (3) Opponent Oregon St. Utah @Washington St. Iyaw (2) Opponent	1989 1988 1988 1980 1980 1980 1980 1978 1978 1978 1975 1975 1975 1975	 @Utah, Oct. Dave Grayson, 165 Cleveland Jones, 100 Oregon St., Nov Ricky Kane, 138 y Don Reynolds, 1060 @Washington St., 9 Derek Loville, 131 Latin Berry, 115 y Idaho, Sept. Ngalu Kelemeni, 14 Sean Burwell, 1260 UNLY, Sept. 2 Sean Burwell, 153 Ricky Whittle, 113
115 Regg Yds 149 115 104 Vince Yds 106 105 102 Geor Yds 129 111 111 Dino Yds 137	16 gie E Att 21 19 e Wi 19 19 16 rge E 21 29 Phi Att 22 21 29 Phi	Long Beach St. @Washington St. Brown (3) Opponent Stanford @Arizona St. @California Iliams (3) Opponent TCU @Colorado Washington St. Bennett (3) Opponent Oregon St. Utah @Washington St. Iyaw (2) Opponent California	1989 1988 1988 1980 1980 1980 1980 1980	@Utah, Oct. Dave Grayson, 165 Cleveland Jones, 10 Oregon St., Nov Ricky Kane, 138 Don Reynolds, 106 @Washington St., 9 Derek Loville, 131 Latin Berry, 115 Idaho, Sept. 7 Ngalu Kelemeni, 14 Sean Burwell, 126 UNLV, Sept. 2 Sean Burwell, 153 Ricky Whittle, 113

139	26	Oregon St.	1979	
100	6	Washington	1979	
Rick	Kan	e (2)		
Yds	Att	Opponent	Yr	
138	18	@California	1974	
138	18	Oregon St.	1973	
Clax	ton \	Welch (2)		
Yds	Att	Opponent	Yr	
139	28	 Idaho	1968	
138	30	@Washington St.	1967	
Dave	Gra	iyson (2)		
Yds	Att	Opponent	Yr	
165	20	@Utah	1960	
121	15	@California	1960	
Clev	elan	d Jones (2)		
Yds	Att	Opponent	Yr	
109	17	@Utah	1960	
109	13	Washington St.	1960	
John	Mc	Kay (2)		
Vala	A 11		V.	

Opponent

Santa Barbara 1948

. @Idaho 1948

Opponent

Yr

Yr

HISTORY

SINGLE-GAME DUOS

@Utah, Oct. 1, 1960 Dave Grayson, 165 yds, 20 car. Cleveland Jones, 107 yds, 17 car.

Oregon St., Nov. 24, 1973 Ricky Kane, 138 yds., 18 car. Don Reynolds, 106 yds, 24 car.

Washington St., Sept. 17, 1988 Derek Loville, 131 yds, 30 car. Latin Berry, 115 yds, 16 car.

Idaho, Sept. 15, 1990 Ngalu Kelemeni, 149 yds, 17 car. Sean Burwell, 126 yds, 12 car.

UNLV, Sept. 26, 1992 Sean Burwell, 153 yds, 14 car.

Ricky Whittle, 113 yds, 19 car.

California, Oct. 15, 1994 Ricky Whittle, 177 yds, 24 car. Dino Philyaw, 137 yds, 21 car.

@Arizona, Oct. 6, 2001 Onterrio Smith, 131 yds, 15 car. Maurice Morris, 110 yds, 21 car.

@Washington St., Oct. 27, 2001

Onterrio Smith, 285 yds, 26 car. Maurice Morris, 138 yds, 19 car.

***Las Vegas Bowl (Las Vegas, Nevada)



100-YARD RUSHING GAMES (153)

Player	Opponent	Att-Yds
2005 Terrence Whitehead Terrence Whitehead	@Arizona State California	2 21-122 20-199
2004 Terrence Whitehead Terrence Whitehead Terrence Whitehead Terrence Whitehead Terrence Whitehead Terrence Whitehead	@Washington State @Stanford UCLA Washington Idaho Oregon State	6 22-166 28-131 14-124 25-122 18-115 18-110
2003 Terrence Whitehead	Stanford	1 23-172
2002 Onterrio Smith Onterrio Smith Terrence Whitehead Onterrio Smith Onterrio Smith Onterrio Smith Onterrio Smith	Arizona State @UCLA @Arizona Stanford Mississippi State Fresno State Portland State Idaho	8 27-172 25-152 28-145 29-132 28-124 35-124 21-115 18-104
2001 Onterrio Smith Maurice Morris Onterrio Smith Maurice Morris Maurice Morris Maurice Morris Maurice Morris	@Washington State @Utah State Arizona State @Washington State @Arizona @UCLA @Arizona Oregon State	8 26-285 22-175 36-152 19-138 15-131 14-129 21-110 15-102
2000 Maurice Morris Maurice Morris Maurice Morris Maurice Morris	Nevada Washington UCLA Arizona	4 20-166 31-152 37-139 34-114
1999 Reuben Droughns Reuben Droughns Reuben Droughns Reuben Droughns Reuben Droughns	@Arizona Oregon State Arizona State Washington State Nevada Texas-El Paso	6 45-207 38-197 37-188 23-123 18-110 21-108
1998 Reuben Droughns Reuben Droughns Reuben Droughns Reuben Droughns Herman Ho-Ching	@Washington State Stanford Michigan State @UCLA @Texas-El Paso	5 39-217 22-214 17-202 25-172 13-117
1997 Saladin McCullough Saladin McCullough Saladin McCullough Saladin McCullough Saladin McCullough Saladin McCullough Saladin McCullough	Oregon State Air Force*** Fresno State UCLA @Stanford @Washington Utah @USC	8 36-156 17-150 26-145 20-133 12-123 28-115 23-114 18-113
1996 Saladin McCullough Saladin McCullough Darien Latimer Saladin McCullough	Arizona @Oregon State California Colorado State	4 25-223 28-146 23-104 20-101
1995 Ricky Whittle Ricky Whittle Ricky Whittle Ricky Whittle	@California @Utah Pacific @Arizona	4 27-161 30-160 19-130 28-107

Player	Opponent	Att-Yds
1994 Ricky Whittle Ricky Whittle Dino Philyaw Dino Philyaw	California Arizona State California @USC	4 24-177 15-140 21-137 27-123
1993 Ricky Whittle Sean Burwell	@California @California	2 11-113 15-101
1992 Sean Burwell Ricky Whittle Sean Burwell Sean Burwell Ricky Whittle	Nevada-Las Vegas California Texas Tech Arizona State Nevada-Las Vegas	5 14-153 17-129 22-124 25-115 19-113
1991 Sean Burwell Sean Burwell	Washington State @Texas Tech	2 30-189 29-111
1990 Ngalu Kelemeni Sean Burwell Sean Burwell Sean Burwell Sean Burwell	Idaho Stanford Utah State Idaho @California Brigham Young	6 17-149 19-144 20-129 12-126 24-124 28-104
1989 Derek Loville Latin Berry Derek Loville Latin Berry Derek Loville	@Arizona State California UCLA Long Beach State Oregon State	5 30-203 15-152 28-119 18-117 7-111
1988 Derek Loville Derek Loville Derek Loville Derek Loville Derek Loville Lorek Loville Lotille	Idaho State Long Beach State @Hawaii @Washington State @San Diego State @Oregon State @Washington State	7 23-215 22-154 24-134 30-131 23-129 31-117 16-115
1987 Derek Loville	Oregon State	1 23-103
1986 Derek Loville	Washington State	1 28-139
1985 Tony Cherry Tony Cherry Tony Cherry Tony Cherry Tony Cherry	Stanford Oregon State @Washington State California Washington	5 27-227 8-143 28-143 22-137 29-119
1980 Reggie Ogburn Reggie Brown Reggie Brown Reggie Brown	@Oregon State Stanford @Arizona State @California	4 14-173 21-149 21-115 19-104
1979 Reggie Ogburn Reggie Young Dwight Robertson Reggie Ogburn Reggie Ogburn Reggie Young	@Washington State Oregon State @Stanford @Colorado California Washington	6 17-143 26-139 18-117 17-108 20-100 6-100
1978 Vince Williams Vince Williams Ed Radcliffe Vince Williams	Texas Christian @Colorado @Wisconsin Washington State	4 19-106 19-105 14-104 16-102

Player	Opponent	Att-Yds
1977 Gary Beck	Oregon State	1 19-131
1975 George Bennett George Bennett George Bennett	Oregon State Utah @Washington State	3 32-129 21-111 29-111
1974 Don Reynolds Rick Kane	@Northwestern @California	2 23-196 18-138
1973 Don Reynolds Don Reynolds Rick Kane Don Reynolds Don Reynolds	Utah California Oregon State Arizona State Oregon State	5 31-179 29-178 18-138 27-128 24-106
1972 Don Reynolds	Stanford	1 7-118
1971 Bobby Moore Bobby Moore Bobby Moore Bobby Moore Bobby Moore	Utah Washington @Washington State @Stanford @USC @Texas	6 27-249 21-191 36-161 29-150 27-145 25-110
1970 Bobby Moore Bobby Moore Bobby Moore Bobby Moore	Washington State USC Army @UCLA	4 25-183 38-168 18-137 24-107
1969 Rocky Pamplin Pat Verutti	@Utah @Hawaii	2 18-150 11-124
1968 Claxton Welch	Idaho	1 28-139
1967 Claxton Welch Jim Evenson	@Washington State @Stanford	2 30-138 28-101
1965 Dick Winn	Idaho	1 25-159
1963 Mel Renfro	@Arizona	1 12-113
1962 Mel Renfro Mel Renfro	Rice Utah	2 13-141 8-120
1961 Mel Renfro	Idaho	1 4-122
1960 Dave Grayson Dave Grayson Cleveland Jones Cleveland Jones	@Utah @California @Utah Washington State	4 20-165 15-121 17-109 13-109
1958 Willie West	USC	1 11-111
1948 John McKay George Bell John McKay Woodley Lewis	@ldaho @Oregon State UC-Santa Barbara Washington State	4 21-154 17-115 11-114 12-103

***Las Vegas Bowl (Las Vegas, Nev.) 1997

100-YARD RECEIVERS

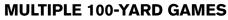


Vde	Rec	Player	Opponent	Date
242	9	Tony Hartley	Washington	11-7-98
234	11	Derrick Deadwiler	@California	10-2-93
230	11	Cristin McLemore	Stanford	11-13-93
225	10	Bob Newland	@Illinois	9-19-70
214	6	Blake Spence	Utah	10-18-97
200	16	Samie Parker	Minnesota##	12-31-03
199	6	Pat Johnson	Oregon State	11-22-97
196	6	Marshaun Tucker	@Wisconsin	9-9-00
180	10	Josh Wilcox	Colorado State	9-14-96
179	8	Pat Johnson	@Stanford	9-27-97
177	8	Damon Griffin	@Arizona State	9-28-96
176	11	Cristin McLemore	Stanford	9-23-95
175	9	Demetrius Williams	Washington State	9-27-03
169	5	Pat Johnson	Air Force**	12-20-97
168	6	Demetrius Williams	@Stanford	10-1-05
167	4	Damon Griffin	@Washington State	10-10-98
164	7	Lew Barnes	Washington State	10-27-84
162	7	Samie Parker	Nevada	9-6-03
	9	Samie Parker	Colorado*	1-1-02
161	9	Samie Parker	Fresno State	9-7-02
160	6	Samie Parker	@Arizona	10-6-01
155	9	Cristin McLemore	@Washington	11-4-95
153	11	Bob Newland	Air Force	11-7-70
	9	Demetrius Williams	Arizona	10-16-04
152	9	Keenan Howry	Stanford	10-20-01
	8	Tim Day	@Washington State	10-9-04
151	11	Greg Bauer	Stanford	11-13-76
150	7	Jibri Hodge	Nevada	9-7-96
148	7	Donald Haynes	Colorado+	12-25-98
147	7	Keenan Howry	USC	10-26-02
	5	Cristin McLemore	Illinois	9-9-95
146	8	Damon Griffin	Colorado+	12-25-98
145	8	Tony Hargain	@Washington	10-14-89
143	8	Bob Palm	Washington	10-27-73
	6 7	Bob Newland	Washington State	10- 3-70
142	4	Bob Newland	California	9-12-70
142	4 9	Keenan Howry Marshaun Tucker	@Oregon State @Washington State	11-23-02 11-4-00
141	9 4	Steve Bunker	@Utah	9-25-65
139	5	Demetrius Williams	@Arizona	9-13-03
109	7	Rod Green	Arizona State	10-11-86
138	11	Marshaun Tucker	@Arizona State	10-28-00
137	6	Terry Obee	@Arizona	11-12-88
136	7	Joe Reitzug	@Brigham Young	11-4-89
135	6	Demetrius Williams	@Mississippi State	8-30-03
	6	Tony Hartley	@Arizona	10-23-99
	11	Josh Wilcox	Penn State*^	1-2-95
133	9	Demetrius Williams	@Houston	9-1-05
	10	Damon Griffin	Oregon State	11-21-98
	4	Terry Obee	Washington	10-3-87
131	7	Bobby Moore	@UCLĂ	10-10-70
	7	Roger Smith	Colorado	9-23-67
130	6	Russ Francis	@Air Force	9-22-73
129	9	Bobby Moore	Army	11-8-69
	5	Demetrius Williams	Indiana	9-11-04
128	8	Samie Parker	@Mississippi State	8-30-03
	7	Pat Johnson	@Stanford	11-12-94
	4	Lew Barnes	@Arizona	10-6-84
127	9	Blake Spence	Fresno State	9-20-97
	9	Greg Specht	@UCLA	9-29-72
100	5	Steve Bunker	Oregon State	11-20-65
126	9	Keenan Howry	Arizona State	11-3-01
	8	Keenan Howry	@USC	10-14-00
	8 12	Leland Glass	San Jose State	10-23-71
	12	Demetrius Williams	@Washington State	10-9-04

Sun Bowl (El Paso, Texas) 2003
* Fiesta Bowl (Tempe, Ariz.) 2001
^ Holiday Bowl (San Diego, Calif.) 2000
Sun Bowl (El Paso, Texas) 1999
+ Aloha Bowl (Honolulu, Hawaii) 1998
** Las Vegas Bowl (Las Vegas, Nev.) 1997
*^ Rose Bowl (Pasadena, Calif.) 1995
*** Independence Bowl (Shreveport, La.) 1989

Yds	Rec	Player	Opponent	Date
125	4	Keenan Howry	@Arizona State	10-28-00
.20	5	Anthony Jones	@UCLA	11-16-91
124	4	Lew Barnes	Houston	9-24-83
	9	Willy Tate	@Arizona State	10-16-93
123	5	Demetrius Williams	@Arizona	10-22-05
	8	Greg Bauer	@Stanford	11-15-75
	6	Keenan Howry	@UCLA	10-9-99
121	7	Cristin McLemore	Arizona State	11-5-94
	6	Joe Reitzug	Tulsa***	12-16-89
	4	Bob Palm	Washington State	11-2-74
120	NA 7	Darrell Robinson Steve Bunker	Colorado Brigham Young	10-15-49 10-2-65
119	3	Terry Obee	@San Diego State	10-2-05
115	8	Andy Maurer	Army	11-8-69
118	8	Samie Parker	Stanford	10-25-03
	6	Marshaun Tucker	California	11-11-00
	6	Tony Hartley	USC	10-24-98
	5	Damon Griffin	Stanford	9-26-98
	8	Pat Johnson	@Nevada	9-13-97
116	7	Tony Hartley	USC	9-25-99
	6	Bobby Moore	Washington	10-25-69
110	5	Dick Wilkins	Washington State	10-23-48
113	7 9	Tony Hartley	Minnesota#	12-31-99
	9 6	Damon Griffin William Vincent	@UCLA @Washington State	10-17-98 10-29-77
112	5	Bobby Moore	@Air Force	11-6-71
112	NĂ	John McKay	@Michigan	10-2-48
111	6	Tony Hartley	@Arizona	10-31-98
	6	Greg Moser	UCLA	10-31-81
	5	Dick Wilkins	@Washington	11-6-48
110	5	Demetrius Williams	@Washington	11-1-03
	7	Jeff Thomason	San Diego State	9-8-90
	3	Wayne Johnson	@California	10-12-74
100	5	Bob Palm	Arizona Ostana da Stata	9-16-72
109	4 4	Dameron Ricketts	Colorado State @Arizona	9-14-96 11-16-85
	4	Bobby DeBisschop Greg Specht	@Army	11-14-70
	5	Jerry Barnett	@Washington	10-29-60
108	3	Demetrius Williams	@Arizona State	10-8-05
	9	Cristin McLemore	Arizona State	10-28-95
	5	Leland Glass	@Texas	10-2-71
107	9	Jason Willis	Utah	9-8-01
106	4	Tony Hartley	Michigan State	9-5-98
	3	Willy Tate	@Illinois	9-25-93
105	5	Rod Green	@Oregon State	11-22-86
105	7 3	Leland Glass	@UCLA	10-10-70 11-9-68
	3 7	Greg Lindsey Ray Palm	Washington State @Indiana	11-14-64
104	4	George Wrighster	Arizona State	10-19-02
104	5	Maurice Morris	Texas^	12-29-00
	4	Blake Spence	@Washington State	9-21-96
	8	Derrick Deadwiler	Hawaii	9-5-92
	6	Ken Page	Oregon State	11-19-77
	5	Bobby Moore	@Utah	9-20-69
	7	Ray Palm	Oregon State	11-20-65
103	5	Kory Murphy	Montana	9-11-93
102	5	Pat Johnson	Washington State	10-4-97
	6 8	Willy Tate Stove Bunker	USC Washington State	10-9-93
	8 6	Steve Bunker Cleveland Jones	Washington State Idaho	11-7-64 9-17-60
101	5	Keenan Howry	Idaho	9-17-60 9-16-00
.01	3	Donald Haynes	Washington	11-7-98
	3	Pat Johnson	@Fresno State	8-31-96
100	9	Terrence Whitehead	@Arizona State	10-8-05
	8	Tony Hartley	Oregon State	11-18-99
	5	Tony Hargain	Tulsa***	12-16-89

HISTORY



Dem	ətriu	s Williams (11)	
Yds 175 168 153 139 135 133 129 126 123 110 108	Rec 9 6 9 5 6 9 5 7 2 5 3	Opponent Washington St. @Stanford Arizona @Arizona @Houston Indiana @Washington St. @Arizona @Washington @Arizona State	Yr 2003 2005 2004 2003 2003 2005 2004 2004 2005 2003 2005
		lowry (8)	
Yds 152 147 142 126 126 125 123 101	Rec 9 7 4 9 8 4 6 5	Opponent Stanford USC @Oregon State Arizona State @USC @Arizona St. @UCLA Idaho	Yr 2001 2002 2002 2001 2000 2000 1999 2000
Tony Yds	Har Rec	t ley (8) Opponent	Yr
242 135 118 116 113 111 106 100	9 6 7 7 6 4 8	Washington @Arizona USC Minnesota# @Arizona Michigan St. Oregon St.	1998 1999 1998 1999 1999 1998 1998 1998
	e Pa Rec	irker (7) Opponent	Yr
200 162 161 161 160 128 118	16 7 9 6 8 8	Minnesota## Nevada Colorado* Fresno State @Arizona @Mississippi St. Stanford	2003 2003 2001 2002 2001 2003 2003
	ohns Rec	son (7) Opponent	Yr
199 179 169 128 118 102 101	6 8 5 7 8 5 3	Oregon St. @Stanford Air Force** @Stanford @Nevada Washington St. @Fresno St.	1997 1997 1997 1994 1997 1997 1996
		riffin (6)	
Yds 177 167 146 133 118 113	Rec 8 4 8 10 5 9	Opponent @Arizona St. @Washington St. Colorado+ @Oregon St. Stanford @UCLA	Yr 1996 1998 1998 1998 1998 1998

.		>	
Yds 230 176 155 147 121 108	Rec 11 11 9 5 7 9	cLemore (5) Opponent Stanford &Washington Illinois Arizona St. Arizona St.	Yr 1993 1995 1995 1995 1994 1995
		bore (5)	
Yds 131 129 116 112 104	Rec 7 9 6 5 5	Opponent @UCLA Army Washington @Air Force @Utah	Yr 1970 1969 1969 1971 1969
		n Tucker (4)	
Yds 196 142 138 118	Rec 6 9 11 6	Opponent @Wisconsin @Washington St. @Arizona St. California	Yr 2000 2000 2000 2000
		and (4)	
Yds 225 153 143 143	Rec 10 11 7 6	Opponent @Illinois Air Force California Washington St.	Yr 1970 1970 1970 1970
Stev	e Rui	akor (4)	
		IKEI (4)	
Yds 141 127 120 102	Rec 4 5 7 8	Opponent @Utah Oregon St. BYU Washington St.	Yr 1965 1965 1965 1964
141 127 120 102	Rec 4 5 7 8	Öpponent @Utah Oregon St. BYU	1965 1965 1965
141 127 120 102	Rec 4 5 7 8	Öpponent @Utah Oregon St. BYU Washington St.	1965 1965 1965
141 127 120 102 Blak Yds 214 127 104 Willy	Rec 4 5 7 8 e Spo Rec 6 9 4	Opponent @Utah Oregon St. BYU Washington St. ence (3) Opponent Utah Fresno St. @Washington St. (3)	1965 1965 1965 1964 Yr 1997 1997 1996
141 127 120 102 Blak Yds 214 127 104	Rec 4 5 7 8 e Spo 6 9 4	Opponent @Utah Oregon St. BYU Washington St. ence (3) Opponent Utah Fresno St. @Washington St.	1965 1965 1965 1964 Yr 1997 1997
141 127 120 102 Blak Yds 214 127 104 Willy Yds 124 106 102 Terry	Rec 4 5 7 8 e Spo Rec 6 9 4 Tate Rec 9 3 6 0 De	Opponent @Utah Oregon St. BYU Washington St. ence (3) Opponent Utah Fresno St. @Washington St. (3) Opponent @Arizona St. @Illinois USC ee (3)	1965 1965 1964 1964 Yr 1997 1997 1996 Yr 1993 1993 1993
141 127 120 102 Blak Yds 214 127 104 Willy Yds 124 106 102 Terry Yds 133 119	Rec 4 5 7 8 9 4 7 Rec 9 3 6 9 4 7 Rec 9 3 6 9 4 7 Rec 9 3 6 9 4 7 8 8 9 4 7 8 9 4 7 8 8 9 4 7 8 8 9 4 7 8 8 9 9 4 7 8 8 8 9 9 4 7 8 8 8 9 9 4 7 8 8 8 8 9 9 4 7 8 8 8 8 8 9 9 3 6 9 9 3 6 8 8 8 8 8 8 8 8 8 8 8 8 8	Öpponent @Utah Oregon St. BYU Washington St. ence (3) Opponent Utah Fresno St. @Washington St. (a) Opponent @Arizona St. @Illinois USC (a) Opponent @Arizona Washington @San Diego St.	1965 1965 1965 1964 Yr 1997 1997 1996 Yr 1993 1993
141 127 120 102 Blak Yds 214 127 104 Willy Yds 124 106 102 Terry Yds 133 119	Rec 4 5 7 8 9 4 7 Rec 9 3 6 9 4 7 Rec 9 3 6 9 4 7 8 8 9 4 7 8 9 4 7 8 9 4 7 8 9 4 7 8 8 9 4 7 8 8 9 4 7 8 8 8 9 4 7 8 8 9 9 4 7 8 8 8 9 9 4 7 8 8 8 9 9 4 7 8 8 8 8 9 9 4 7 8 8 8 8 8 8 8 8 8 8 8 8 8	Öpponent @Utah Oregon St. BYU Washington St. ence (3) Opponent Utah Fresno St. @Washington St. (3) Opponent @Arizona St. @Illinois USC (3) Opponent @Arizona USC	1965 1965 1965 1964 Yr 1997 1997 1997 1996 Yr 1993 1993 1993 1993 1993

Bob Palm (3)

Yds	Rec	Opponent	Yr
143	8	Washington	1973
121	4	Washington St.	1974
110	5	Ārizona	1972
Lela	nd G	ass (3)	
Yds	Rec	Opponent	Yr

Tus	I CCC	Opponent	
126	8	San Jose St.	1971
108	5	@Texas	1971
105	7	@UCLA	1970

Donald Haynes (2)				
Yds	Rec	Opponent	Yr	
148	7	Colorado+	1998	
101	3	Washington	1998	

Josh Wilcox (2)

Yds	Rec	Opponent	Yr
180	10	Colorado St.	1996
135	11	Penn St.*^	1994

Derrick Deadwiler (2)

Yds	Rec	Opponent	Yr
234	11	@California	1993
104	8	Hawaii	1992

Tony Hargain (2)

9

Yds	Rec	Opponent	Yr
145	8	@Washington	1989
100	5	Tulsa***	1989

Joe Reitzug (2)

Yds	Rec	Opponent	Yr
136	7	@BYU	1989
121	6	Tulsa***	1989

Rod Green (2)

1

1

′ds	Rec	Opponent	Yr
39	7	Arizona St.	1986
06	5	@Oregon St.	1986

Greg Bauer (2)

Yds	Rec	Opponent	۲r
151	11	Stanford	1976
123	8	@Stanford	1975

Greg Specht (2)

Yds	Rec	Opponent	Yr
127	9	@UCLA	1972
109	4	@Army	1970

Ray Palm (2)

Yds	Rec	Opponent	Yr
105	7	@İndiana	1964
104	7	Oregon St.	1965

Dick Wilkins (2)

Yds	Rec	Opponent	Yr
116	5	Washington St.	1948
111	5	@Washington	1948

Terrence Whitehead (1)

Yds	Rec	Opponent	Yr
100	9	@Arizona State	2005

SINGLE-GAME DUOS

Oregon St., Nov. 20, 1965 Steve Bunker, 127 yds, 5 rec. Ray Palm, 104 yds, 7 rec.

Army, Nov. 8, 1969 Bobby Moore, 129 yds., 9 rec. Andy Maurer, 119 yds, 8 rec.

@UCLA, Oct. 10, 1970 Bobby Moore, 131 yds, 7 rec. Leland Glass, 105 yds, 7 rec.

***Tulsa, Dec. 16, 1989 Joe Reitzug, 121 yds., 6 rec. Tony Hargain, 100 yds, 5 rec.

Colorado St., Sept. 14, 1996 Josh Wilcox, 180 yds, 10 rec. Dameron Ricketts, 109 yds, 4 rec.

Washington, Nov. 7, 1998 Tony Hartley, 242 yds., 9 rec. Donald Haynes, 101 yds, 3 rec.

+Colorado, Dec. 25, 1998 Donald Haynes, 148 yds, 7 rec. Damon Griffin, 146 yds, 8 rec.

@Arizona St., Oct. 28, 2000 Marshaun Tucker, 138 yds., 11 rec. Keenan Howry, 125 yds, 4 rec.

@Mississippi St., Aug. 30, 2003 Demetrius Williams, 135 yds., 6 rec. Samie Parker, 128 yds, 8 rec.

@Washington St., Oct. 9, 2004 Tim Day, 152 yds., 8 rec. Demetrius Williams, 126 yds., 12 rec.

@Arizona State, Oct. 8, 2005

Demetrius Williams, 108 yds., 3 rec. Terrence Whitehead 100 yds., 9 rec.

- ## Sun Bowl (El Paso, Texas) 2003
- * Fiesta Bowl (Tempe, Ariz.) 2001 ^ Holiday Bowl (San Diego, Calif.) 2000
- # Sun Bowl (El Paso, Texas) 1999
- + Aloha Bowl (Honolulu, Hawaii) 1998
- ** Las Vegas Bowl (Las Vegas, Nev.) 1997
- *^ Rose Bowl (Pasadena, Calif.) 1995
- *** Independence Bowl (Shreveport, La.) 1989



00-YARD RECEIVERS



100-YARD RECEIVING GAMES (126)

Player	Opponent	Rec-Yds
2005 Demetrius Williams Demetrius Williams Demetrius Williams Terrence Whitehead	@Stanford @Houston @Arizona @Arizona State @Arizona State	5 6-168 9-133 5-123 3-108 9-100
2004 Demetrius Williams Tim Day Demetrius Williams Demetrius Williams	Arizona @ Washington State Indiana @ Washington State	5-129
2003 Samie Parker Demetrius Williams Samie Parker Demetrius Williams Samie Parker Samie Parker Demetrius Williams	Minnesota\$ Washington State Nevada @Arizona @ Mississippi State @Mississippi State Stanford @Washington	8 16-200 9-178 7-162 5-139 6-135 8-128 8-118 5-110
2002 Samie Parker Keenan Howry Keenan Howry George Wrighster	Fresno State USC @Oregon State Arizona State	4 9-161 7-147 4-142 4-104
2001 Samie Parker Samie Parker Keenan Howry Keenan Howry Jason Willis	Colorado* @Arizona Stanford Arizona State Utah	5 9-162 6-160 9-152 9-126 9-107
2000 Marshaun Tucker Marshaun Tucker Keenan Howry Keenan Howry Marshaun Tucker Maurice Morris Keenan Howry	@Wisconsin @Washington State @Arizona State @USC @Arizona State California Texas ^ Idaho	8 6-196 9-142 11-138 8-126 4-125 6-118 5-104 5-101
1999 Tony Hartley Keenan Howry Tony Hartley Tony Hartley Tony Hartley	@Arizona @UCLA USC Minnesota# Oregon State	5 6-135 6-123 7-116 7-113 8-100
1998 Tony Hartley Damon Griffin Damon Griffin Damon Griffin Damon Griffin Tony Hartley Damon Griffin Tony Hartley Tony Hartley Tony Hartley Donald Haynes	Washington @Washington State Colorado+ @Oregon State Stanford USC @UCLA @Arizona Michigan State Washington	11 9-242 4-167 7-148 8-146 10-133 5-118 6-118 9-113 6-111 4-106 3-101
1997 Blake Spence Pat Johnson Pat Johnson Blake Spence Pat Johnson Pat Johnson	Utah Oregon State @Stanford Air Force** Fresno State @Nevada Washington State	7 6-214 6-199 8-179 5-169 9-127 8-118 5-102

Player	Opponent	Rec-Yds
1996 Josh Wilcox Damon Griffin Jibri Hodge Dameron Ricketts Blake Spence Pat Johnson	Colorado State @Arizona State Nevada Colorado State @Washington Stat @Fresno State	6 10-180 8-177 7-150 4-109 e 4-104 3-101
1995 Cristin McLemore Cristin McLemore Cristin McLemore Cristin McLemore	Stanford @Washington Illinois Arizona State	4 11-176 9-155 5-147 9-108
1994 Josh Wilcox Pat Johnson Cristin McLemore	Penn State*^ @Stanford Arizona State	3 11-135 7-128 7-121
1993 Derrick Deadwiler Cristin McLemore Willy Tate Kory Murphy Willy Tate	@California Stanford @Arizona State @Illinois Montana USC	6 11-243 11-230 9-124 3-106 5-103 6-102
1992 Derrick Deadwiler	Hawaii	1 8-104
1991 Anthony Jones	@UCLA	1 5-125
1990 Jeff Thomason	San Diego State	1 7-110
1989 Tony Hargain Joe Reitzug Joe Reitzug Tony Hargain	@Washington @Brigham Young Tulsa*** Tulsa***	4 8-145 7-136 6-121 5-100
1988 Terry Obee Terry Obee	@Arizona @San Diego State	2 6-137 3-119
1987 Terry Obee	Washington	1 4-133
1986 Rod Green Rod Green	Arizona State @Oregon State	2 7-139 5-106
1985 Bobby DeBisschop	@Arizona	1 4-109
1984 Lew Barnes Lew Barnes	Washington State @Arizona	2 7-164 4-128
1983 Lew Barnes	Houston	1 4-124
1981 Greg Moser	UCLA	1 6-111
1977 William Vincent Ken Page	@Washington Stat Oregon State	2 e 6-113 6-104
1976 Greg Bauer	Stanford	1 11-151
1975 Greg Bauer	@Stanford	1 8-123

Player	Opponent	Rec-Yds
1974 Bob Palm Wayne Johnson	Washington State @California	2 4-121 3-110
1973 Bob Palm Russ Francis	Washington @Air Force	2 8-143 6-130
1972 Greg Specht Bob Palm	@UCLA Arizona	2 9-127 5-110
1971 Leland Glass Bobby Moore Leland Glass	San Jose State @Air Force @Texas	3 8-126 5-112 5-108
1970 Bob Newland Bob Newland Bob Newland Bobby Moore Greg Specht Leland Glass	@Illinois Air Force California Washington State @UCLA @Army @UCLA	7 10-225 11-153 7-143 6-143 7-131 4-109 7-105
1969 Bobby Moore Andy Mauer Bobby Moore Bobby Moore	Army Army Washington @Utah	4 9-129 8-119 6-116 5-104
1968 Greg Lindsey	Washington State	1 3-105
1967 Roger Smith	Colorado	1 7-131
1965 Steve Bunker Steve Bunker Steve Bunker Ray Palm	@Utah Oregon State Brigham Young Oregon State	4 4-141 5-127 7-120 7-104
1964 Ray Palm Steve Bunker	@Indiana Washington State	2 7-105 8-102
1960 Jerry Barnett Clevaland Jones	@Washington Idaho	2 5-109 6-102
1949 Darrell Robinson	Colorado	1 NA-121
1948 Dick Wilkins John McKay Dick Wilkins	Washington State @Michigan @Washington	3 5-116 NA-112 5-111

HISTORY

Sun Bowl (El Paso, Texas) 2003 * Fiesta Bowl (Tempe, Ariz.) 2001

- [^] Holiday Bowl (San Diego, Calif.) 2000
 # Sun Bowl (El Paso, Texas) 1999
- + Aloha Bowl (Honolulu, Hawaii) 1998
 ** Las Vegas Bowl (Las Vegas, Nev.) 1997
- *^ Rose Bowl (Pasadena, Calif.) 1995
- *** Independence Bowl (Shreveport, La.) 1989

HONOR ROLL




ACADEMIC ALL-AMERICANS (First-Team Picks Only)


		(1130-10
1962	2 Steve Barnett, OT	
1965	5 Tim Casey, LB	
1986	Mike Preacher, P	
1990	Bill Musgrave, QB*	
*Footb	all Academic All-American o	f the Year

2000 Ryan Schmid, OL 2001 Ryan Schmid, OL Joey Harrington, OB





Steve Barnett



Mike Preacher



Joey Harrington



Bill Musgrave

Ryan Schmid

NCAA POST-GRADUATE SCHOLARSHIPS1977Willie Blasher Jr., LB (Alternate)1990Bill Musgrave, QB

2001 Ryan Schmid, OL


NATIONAL FOOTBALL FOUNDATION HALL OF FAME SCHOLAR-ATHLETE

1991 Bill Musgrave

ACADEMIC ALL-CONFERENCE

(First Team Picks Only)

1981	Ed Hagerty, LB Andy Vobora, LB	1992	Joe Farwell, LB
1982	Brian Castle, OT		Jeff Sherman, DB Mark Slyman, DL
1983	Paul Schwabe, PK	1993	Bryon Rockwell, LB
	Dan Wilken, DB		Jeff Sherman, DB
	Ryan Zinke, OL		Mark Slyman, DL
1984	David Culp, DL	1994	Jeff Sherman, DB
1985	Bob Hudetz, LB Tony Hill, FS	1995 1996	David Weber, OL
1900	Mike Preacher, P	1990	David Weber, OL Eric Winn, RB
1986	Gary Gilbert, OL	1997	Caleb Smith, DL
	Rob Marshall, DL	1001	David Weber, OL
	Mike Preacher, P		Eric Winn, RB
1987	Gary Gilbert, OL	1998	Terry Miller, DL
	Todd Kunzman, OL		Caleb Smith, DL
1988	Chris Leupold, DL Chris Husko, OL	1999	Terry Miller, DL
1900	Thom Kaumeyer, S		Ryan Schmid, OL Caleb Smith, DL
	Bill Musgrave, QB		Justin Wilcox, CB
	Terry Obee, WR	2000	Mike Belisle, OL
	Joe Taylor, DL	2000	Joey Harrington, QB
1989	Eric Castle, DB		Dan Katz, PK
	Chris Husko, OL		Ryan Schmid, OL
	Chris Leupold, DL		Walker Templeton, DL
1990	Bill Musgrave, OB Bud Bowie, OL	2001	Ryan Schmid, OL
1330	Andy Conner, LB	2002	Dan Weaver, OL Dan Weaver, OL
	Bill Musgrave, QB	2002	Dan Weaver, OL
1991	Bud Bowie, OL	2004	Jared Siegel, PK
	Ronnie Harris, WR		0,
	Joe Farwell, LB		
	Jeff Sherman, DB		



Three-Time Pac-10 Academic honoree Dan Weaver



PRO FOOTBALL HALL OF FAME



MEL RENFRO Dallas Cowboys Enshrined 1996



DAN FOUTS San Diego Chargers Enshrined 1993




DAVE WILCOX San Francisco 49ers Enshrined 2000




NORM VAN BROCKLIN Los Angeles Rams Philadelphia Eagles Enshrined 1971

NATIONAL FOOTBALL FOUNDATION AND COLLEGE HALL OF FAME

J.W. Beckett, HB-T, 1913-16 Norm Van Brocklin, QB, 1947-48 John Kitzmiller, HB, 1928-30 Coach Len Casanova, 1951-66 Mel Renfro, HB, 1961-63





Len Casanova

HONOR ROLL



PAST "POP" WARNER AWARD WINNER

(Presented Annually to Most Valuable Football Player on West Coast)

1954 George Shaw, OB

MORRIS TROPHY (Outstanding Pac-10 Lineman)

	•	
1980	Vince Goldsmith, DT	
1983	Gary Zimmerman, OG	

2004 Adam Snyder, OG 2005 Haloti Ngata, DT

ALL-PACIFIC COAST CONFERENCE SELECTIONS (First-Team Picks Only)

1916	Brick Mitchell, E	1942	Tom Roblin, HB
`	John Beckett, T	1945	Jake Leicht, HB
	W.C. Snyder, G	1947	Jake Leicht, HB
	Jake Risley, C		Norm Van Brocklin, QB
	Shy Huntington, QB		Brad Ecklund, C
1917	Bill Steers, QB	1948	Brad Ecklund, C
1919	Ken Bartlett, G		Dan Garza, E
	Bill Steers, QB	1949	Chester Daniels, G
1920	Earl Leslie, T		Darrell Robinson, E
	Bill Steers, G	1950	Earl Stelle, HB
1922	Carl Vonder Ahe, T	1951	George Shaw, QB
	Tiny Shields, G	1952	Emery Barnes, E
1923	Hal Chapman, QB	1953	Ron Pheister, C
1924	Gene Shields, G		George Shaw, QB
1928	John Kitzmiller, HB	1954	Jack Patera, G
	George Stadelman, G		George Shaw, QB
1929	Austin Colbert, T	1956	Phil McHugh, E
1930	John Kitzmiller, HB	1957	Harry Mondale, G
1932	Mike Mikulak, FB		Jim Shanley, HB
1933	Mike Mikulak, FB	1958	Bob Grottkau, G
1934	Raymond Morse, E		Bob Peterson, C
1936	Del Bjork, T		Willie West, HB
1939	Jim Stuart, T		
	Jay Graybeal, HB		

ALL-COAST


(Oregon's All-Coast Picks listed in lieu of no conference affiliation from 1958-63)

1959	Bob Peterson, C
	Willie West, HB
1960	Dave Grosz, QB
	Dave Urell, G
	Steve Barnett, T
1961	Steve Barnett, T
	Mickey Ording, G
	Mel Renfro, HB

1962 Mel Renfro, HB Steve Barnett, T Ron Snidow, T Mickey Ording, G Mel Renfro, HB 1963 1968 George Dames, MG Nic Shur, OG



Vince Goldsmith was one of two linemen in school history to be named the Pac-10's top lineman.



George Shaw (right) receives 1954 Pop Warner Award from former winner Ernie Nevers (Oregon Archives Photo)

PACIFIC-10/PACIFIC-8 ALL-CONFERENCE SELECTIONS

(First-Team Picks Only)

1964	Dave Tobey, C
	Mark Richards G

- 1966 Jim Smith, DHB
- 1967 Jim Smith, DHB George Dames, MG
- 1968 Omri Hildreth, DB
- 1969 Bobby Moore, FL
- Bobby Moore, TB 1970 Bob Newland, SE
- Tom Graham, LB Lionel Coleman, DHB Bobby Moore, TB 1971
- Tom Drougas, OT John McKean, OG Bill Drake, DB
- 1972 Dan Fouts, QB Greg Specht, SE
- Russ Francis, TE Steve Donnelly, S 1973
- Reggie Lewis, DT 1974 Steve Donnelly, S
- Mario Clark, DB 1975
- 1979 Vince Goldsmith, DT
- Vince Goldsmith, DT 1980 Mike Walter, DE
- 1982 Steve Brown, DB 1983 Gary Zimmerman, OG
- Lew Barnes, KR Dan Ralph, DT Kevin Hicks, P
- 1984 Lew Barnes, WR Doug Herman, TE Doug Judge, DB Tony Cherry, KR
- 1985 Lew Barnes, WR Tony Cherry, RB Chris Miller, QB
- 1986 Chris Miller, QB Mike Preacher, P
- 1987 Anthony Newman, DB Rollin Putzier, DL 1988 Matt Brock, DE Chris Oldham, CB 1989 Chris Oldham, CB 1990 Bill Musgrave, QB Peter Brantley, DE Eric Castle, FS 1991 Marcus Woods, NT Tommy Thompson, PK Chad Cota, SS 1992 1994 Alex Molden, CB Herman O'Berry, RS Danny O'Neil, QB Ricky Whittle, AP Jeremy Asher, LB Alex Molden, CB 1995 Ricky Whittle, RB Kenny Wheaton, CB 1996 1997 Eric Winn, ST Josh Bidwell, P 1998 *Akili Smith, QB Nathan Villegas, PK 1999 Reuben Droughns, TB Michael Fletcher, DB Peter Sirmon, ILB 2000 Rashad Bauman, DB Jermaine Hanspard, ST 2001 *Joey Harrington, QB Keenan Howry, WR/PR Justin Peelle, TE 2002 Keenan Howry, PR
- Jared Siegel, PK Onterrio Smith, RB 2003 Keith Lewis, S/ST Adam Snyder, OL Kenny Washington, KR
- 2004 Adam Snyder, OL 2005 #Haloti Ngata, DT
 - Justin Phinisee, CB

*Offensive Player of the Year #Defensive Player of the Year



EAST-WEST SHRINE

Lionel Coleman, DHB 1971 Bobby Moore, TB Leland Glass, FL

Tim Guy, OT 1975 Mario Clark, DB

1978

1980

1981

Tom Drougas, OT 1972 Dan Fouts, QB Tim Stokes, OT Chuck Bradley, C Greg Specht, SE 1973 Jack Conners, CB

Kenny Bryant, DB

Reggie Brown, TB 1982 Mike Walter, DE

Bryan Hinkle, LB Scott Setterlund, DT

1925	Bob Mautz, E	
1930	Gene Shields, G George Christensen, Austin Colbert, G	Т
1933 1934	John Kitzmiller, FB Bill Morgan, T Bree Cuppoletti, G Bernie Hughes, C	
1935 1936 1937 1939 1940	Mike Mikulak, FB Butch Morse, E Ross Carter, G Del Bjork, T Frank Emmons, B Bob Smith, HB	
1943 1944	Jim Stuart, T Tommy Roblin, QB Dick Ashcom, T Bill Mayther, G	
1946 1947 1949 1950 1955	Floyd Rhea, G Jake Leicht, HB Duke Iverson, HB Steve Dotur, T Ray Lung, G Jack Patera, G Ron Pheister, C George Shaw, OB	
1956 1958	Lon Štiner, T Phil McHugh, E Bob Grottkau, G	
1960	Ron Stover, E Bob Peterson, C Dave Urell, G	
1961 1962	John Wilcox, T Kent Peterson, E Steve Barnett, T Ron Snidow, T	
1964 1965	Bob Berry, QB Lowell Dean, T Corky Sullivan, E Dave Tobey, C	
1967	Ray Palm, É Pat Matson, T Jim Smith, DHB Cam Molter, DE	
1969 1970	Andy Maurer, TE Bob Newland, SE	
1979	Terry Dion, DI	JAPAN

1979	Terry Dion, DL
1980	Vince Goldsmith, NG
1981	Vince Williams, FB
	Greg Hogensen, TE
1982	Mike Walter, LB
1983	Gary Zimmerman, OG
1984	Doug Herman, TE
1986	Bobby DeBisschop, TE
	Clifford Hicks, CB
	Kevin Willhite, FB

SENIOR

2005

1958	Jim Shanley, HB
1972	Tom Drougas, OT
1973	Dan Fouts, QB
1973	Chuck Bradley, C
1981	Reggie Brown, TB
1984	Dale Dorning, DE
1986	Chris Miller, QB
1987	Rollin Putzier, DT
1988	Matt Brock, DE
	Scott Kozak, LB
1989	Curt Dykes, OT

*No longer played

1982 1983 1985	Mike Walter, DE Dan Ralph, DT Lew Barnes, WR
1988 1989 1990	Tony Cherry, RB Matt Brock, DE Chris Oldham, CB Bill Musgrave, QB Peter Brantley, DE
1991	Rory Dairy, SS Jeff Thomason, TE
1992	Marcus Woods, NT Eric Castle, FS
1993 1994	Jeff Cummins, DE Romeo Bandison, DE Chad Cota, SS
1995	Herman O'Berry, CB Jeremy Asher, ILB Alex Molden, CB
1996 1998	Ricky Whittle, TB Josh Wilcox, TE Josh Bidwell, P Akili Smith, QB
1999 2000 2001	Tony Hartley, WR Matt Smith, LB Joey Harrington, OB Maurice Morris, TB
2002	Keenan Howry, WR David Moretti, LB
2003 2005	Keith Lewis, FS Tim Day, TE Devan Long, DE
BOW	′L*
1987 1988	Anthony Newman, DB Matt Brock, DE
1989	Thom Kaumeyer, FS Derek Loville, TB Terry Obee, WR
1990 1991 1992	Curt Dykes, OT Bill Musgrave, OB Matt LaBounty, DE Jeff Cummins, DE
	A/I
-	
1990 1996 1997 1998 1999	Peter Brantley, DE Paul Wiggins, OT Blake Spence, TE Eric Edwards, CB Peter Sirmon, LB Paulean Droughas, TB

Reuben Droughns, TB 2001 Rashad Bauman, CB Steve Smith, CB 2004 Adam Snyder, OT

Terrence Whitehead, RB Demetrius Williams, WR

Ο	R	-0	AL		A	-+-

	BLUE-GRA	Y CL	ASSIC
1972 1980 1983 1984	Tim Stokes, OT Jamey Matthews, OG Steve Baack, DE Dale Dorning, DE	1991 1993	Marcus Woods, NT Ernest Jones, LB Tommy Thompson, P/PK
1985 1986	Lew Barnes, WR Chris Miller, QB	1996	Derrick Barnes, LB Tony Graziani, QB
1987 1989	Rollin Putzier, DL Latin Berry, TB Chris Husko, OG	1997	Josh Wilcox, TE Pat Johnson, WR
	HULA	BOW	L
1949	Jim Berwick, G	1980	Vince Goldsmith, NG
	Dick Wilkins, E	1982	Steve Brown, DB
1955	Jack Patera, C	1983	Gary Zimmerman, OG
1960	Bob Peterson, C	1984	Wendell Cason, CB
1961	Willie West, HB	1985 1986	Doug Judge, DB #Chris Miller, QB
1961	Dave Grosz, QB Kent Peterson, E	1980	Anthony Newman, DB
1963	Ron Snidow, T	1988	Thom Kaumeyer, DB
1000	Steve Barnett, T		Scott Kozak, LB
	Mickey Ording, G	1989	Joe Meerten, TE
1964	Larry Hill, HB		Chris Oldham, CB
	Milt Kanehe, T	1990	Bill Musgrave, QB
	Dick Imwalle, E	1991	Marcus Woods, NT
1005	*Dave Wilcox, G	1993	Romeo Bandison, DE
1965	Lowell Dean, T	1994	Steve Hardin, OT Silila Malepeai, NT
1966	Bob Berry, QB Dave Tobey, LB		Herman O'Berry, CB
1000	Ray Palm, E		Chad Cota, SS
1967	Ross Carter, G	1995	Cristin McLemore, WR
	Jim Kollman, T		Ricky Whittle, TB
1968	Jim Smith, DHB		Rich Ruhl, LB
1969	George Dames, MG	1996	Tasi Malepeai, OG
1050	Warner Wong, T	1000	Josh Wilcox, TE
1970	Dennis Gassner, DE	1999 2001	Nathan Villegas, PK Justin Peelle, TE
1971	Bob Newland, SE Jack Stambaugh, OG	2001	Jerry Matson, LB
1972	Bobby Moore, TB	2004	Chris Solomona, DE
	Tom Graham, MLB		Robby Valenzuela, DT
1973	Tim Stokes, OT		
1974	Tim Guy, OT		Lineman of Game
1975	Steve Donnelly, DB	#Voted	d Game MVP
1979	Terry Dion, DE		
	Steve Greatwood, OG		
	COACHES ALL-A		
1000	Kant Dataman E	1966	Pat Matson, T
1962 1963	Kent Peterson, E	1968	Dave Tobey, C
1903	Ron Snidow, T Steve Barnett, T	1968	Jim Smith, DHB Dan Fouts, QB
1964	Dave Wilcox, DE	1012	Tim Stokes, OT
1965	Bob Berry, QB	1975	Russ Francis, TE

*No longer played

COLLEGE ALL-STAR GAME*

Bob Grottkau, G Dave Wilcox, E Mel Renfro, HB

Bobby Moore, TB Tim Stokes, OT Chuck Bradley, C Russ Francis, TE

Mario Clark, DB

1934	Mike Mikulak, FB	1959
1935	Roy Morse, E	1964
1937	Del Bjork, T	
1940	Floyd Rhea, G	1972
	Rich Aschom, T	1973
1944	William Mayther, C	
1945	William Mayther, C	1975
1949	Norm Van Brocklin, QB	1976
1955	Jack Patera, G	
	George Shaw, QB	

*No longer played

LAS VEGAS ALL-AMERICAN CLASSIC

2003 Jason Fife, QB 2004 Marcus Maxwell, WR Nick Steitz, OG

7	2
2	
-	1
1	ł

AWARD WINNERS

1977



EME	RALD TROPHY
1951	Jack Keller, basketball/baseball
1952	Jack Hutchins, track
1953	Jim Livesay, baseball
1954	Ron Lowell, tennis
1955	Pete Williams, baseball
1956	Lon Stiner, football
1957	Phil McHugh, football/basketball
1958 1959	Jim Bailey, track Wimp Hastings, basketball/baseball
1960	Dave Edstrom, track
1961	Dave Grosz, football
1962	Mike Rose, football
1963	Steve Barnett, football
1964	Dick Imwalle, football
1965	Corkey Sullivan, football
1966	Ken Moore, track
1967	Neal Steinhauer, track
1969 1969	Jim Smith, football
1970	Arne Kvalheim, track John Miller, wrestling
1971	Bob Newland, football
1972	Pete Shmock, track
1973	Steve Prefontaine, track
1974	Guy Krause, baseball
1975	Joe Percival, gymnastics
1070	Don Reynolds, football/baseball
1976 1977	Ron Lee, basketball
1977	Greg Ballard, basketball Scott McEldowney, gymnastics
1978	Rudy Chapa, track
1980	Mike Ritchey, baseball
1981	Alberto Salazar, track
1982	Bev Smith, basketball
1983	Kevin Lusk, football
1984	Ryan Zinke, football
1985	Sue Harbour, volleyball
1986 1987	Dub Myers, track
1987	Harold Kuphaldt, track Keith Balderston, basketball
1989	Glenn Jarrett, wrestling
1990	Terry Obee, football
1991	Bill Musgrave, football
1992	Bob Gray, track
1993	Ronnie Harris, football/track
1994	Kelly Blair, track
1995	Camara Jones, track
1996 1997	Kevin Roberts, wrestling Chris Nelson, track
1998	Jeremy Ensrud, wrestling
1999	Josh Bidwell, football
2000	A.D. Smith, basketball
2001	Jerilyn White, women's golf
2002	Joey Harrington, football
2003	Santiago Lorenzo, track
2004	Luke Jackson, basketball
2005 2006	Cathrine Kraayeveld, basketball Eric Mitchum, track
2000	End Wittenum, u.dek
HIG	DON TROPHY
1955	Phil McHugh, football/basketball
1956	John Reventos, football
1957	Steve Anderson, track

1957 Steve Anderson, track Mike Forrester, track 1958 1959 George Larson track 1960 Dvrol Burleson, track 1961 Vic Reeve, track 1962 Ted Abram, track 1963 Terry DeSylvia, football 1964 Bob Mitchell, wrestling 1965 Keith Lampard, baseball 1966 John Pinkstaff, basketball 1967 Gary Schutz, baseball 1968 John Miller, wrestling 1969 Larry Holliday, basketball 1970 Tom Graham, football 1971 Steve Prefontaine, track 1972 Guy Krause, baseball 1973 Don Reynolds, football/baseball 1974 Ron Lee, basketball Greg Ballard, basketball 1975 1976 Jack Henderson, football

1978 Rudy Chapa, track 1979 Melanie Batiste, track 1980 Bev Smith, basketball 1981 Leann Warren, track 1982 Eugene Young, football 1983 Kathy Hayes, track 1984 Sue Harbour, volleyball 1985 Deanna Schiedler, track 1986 Keith Balderston, basketball 1987 Scott Kozak, football 1988 Stefanie Kasperski, basketball 1989 Bill Musgrave, football 1990 Dan Vidlak, wrestling 1991 Kelly Blair, track/basketball 1992 Camara Jones, track LaReina Woods, track/volleyball 1993 1994 Rick Cantwell, track Kenya Wilkins, basketball 1995 1996 Milena Glusac, track 1997 Marie Davis, track 1998 Dietrich Moore, football Brianne Meharry, basketball 1999 2000 Shaquala Williams, basketball 2001 Santiago Lorenzo, track 2002 Luke Jackson, basketball Luke Ridnour, basketball 2003 Daria Panova, tennis 2004 Eric Mitchum, track 2005 Tommy Skipper, track Jen May, lacrosse

Sally Blickle, basketball/softball

LEO HARRIS AWARD

- 2006 1967 Robert Koch, football Norm Van Brocklin, football 1968 1969 John McKay, football Mel Krause, basketball/baseball 1970 1971 Phil Settecase, baseball 1972 Hal Dunham, football 1973 Dr. Richard Zimmerman, track 1974 Ron Lowell, tennis 1975 Bill Dellinger, track Phil McHugh, football/basketball 1976 1977 John Robinson, football 1978 Jim Grelle, track 1979 Wayne Henninger, tennis 1980 Riley Mattson, football 1981 Mickey Bruce, football 1982 Charlie Warren, basketball 1983 Ron Snidow, football 1984 Dave Wilcox, football 1985 Bob Berry, football 1986 Dick Winn, football 1987 Tom Jernstedt, football 1988 Gundars Tilmanis, tennis 1989 Keith Sherman, football 1990 Roscoe Divine, track 1991 Bob Newland, football 1992 Ahmad Rashad, football 1993 Dan Fouts, football 1994 Paul Halupa, basketball 1995 Tim Slapnicka, football 1996 Tinker Hatfield, track 1997 Dave Taylor, track 1998 Mike Drummond, basketball 1999 Rob Closs, basketball Mike Ritchey, baseball 2000 2001 Rudy Chapa, track Alberto Salazar, track 2002 Ed Hagerty, football 2003 Cliff Gibson, football 2004 Jim Hill, track 2005 Mike Jorgensen, football **BECKY SISLEY AWARD**
- 2000 Shelley Briggs, field hockey Peg Rees, bsktbll/sbll//vbll 2001 Mary L. Brorby, bball/sball/vball 2002 Diane Smith, bball/fldhcky/sball 2003 Tama Cuddeback Rowan, swimming 2004 Krista Parent, softball 2005 Sally Blickle-Cassidy, bball/sball 2006 Bev Smith, basketball

OREGON FOOTBALL AWARDS

Hoffman Award

Presented to the team's outstanding player in a vote of team members.

Clarke Trophy

Selected as the most improved by the coaching staff, the award was inaugurated in honor of Dudley Clarke, captain of Oregon's 1909 team.

Bob Officer Award

Presented to a player who has made a major contribution toward the success of the football program despite physical adversity, and is named after the Ducks's former head trainer.

Casanova Award

Originated by Oregon's former head football coach and athletics director, is given to a first-year player who best exemplifies the ideal of competitiveness, team inspiration and outstanding performance.

Senior Academic/Attitude Award

Is given to the senior with a high academic average who has shown an exemplary attitude.

Gonyea Award

The Joe Gonyea family presents the Wil Gonyea Award to the members of the football team to honor the squad's most inspirational player.

Gordon E. Wilson Award

Given to Oregon's top performer on special teams, it is named on behalf of a former Oregon football letterman (1923-24) and given by the Glass family of Eugene and Portland.

Ed Moshofsky Award

Oregon's top offensive lineman is the recipient of the Ed Moshofsky Award, which is a culmination of a year-long series of weekly citations voted by the Oregon Club of Portland 's membership.

Joe Schaffeld Trophy

Named after Oregon's 24-year veteran assistant coach and former player, is awarded to the team's top defensive lineman.

Duane Cargill Award

Named in honor of the former Oregon letterman (1960-62), is awarded to the team's player who made a significant impact.

OTHER UNIVERSITY OF OREGON AWARDS

Emerald Athletic Trophy

Sponsored jointly by the athletic department and the Oregon Daily Emerald, it is awarded to a senior student based on outstanding achievement in the fields of athletics, scholarship and citizenship.

Higdon Trophy

It is awarded to a sophomore athletically for excellence in athletics, scholarship and citizenship. The honor is named after a former football and track standout who was killed prior to his junior year at Oregon.

Leo Harris Award

The Alumni Athletic Award was originated by the late Leo Harris, former director of athletics, and his wife and is given to an alumni letterman on the basis of 20 years of achievement and service since graduation.

Becky L. Sisley Award

Named after the University's first director of women's intercollegiate athletics, it is awarded to a former women's athlete commemorating community involvement, career development and support of University ideals.

1980

1981

1982

1983

1984

1985

1986

1987

1988

1989

1990

1991

1992

1993

Reggie Brown, FB

Michael Gray, DT

Doug Judge, SS

Dave Maley, DT

Kevin McCall, TB

Tony Cherry, TB

Rollin Putzier, DT

Garrett Holmes, C

Derek Loville, TB

Bill Musgrave, QB

Gregg McCallum, PK

Curt Dykes, OT

Joe Farwell, LB

Sean Burwell, TB

Alex Molden, CB

Josh Wilcox, TE

Mike DiFonzo, OG

LaMont Woods, CB

Chad Cota, SS

HOFFMAN AWARD 1939 Bob Smith HB 1940 Dick Horne, E Curt Mecham, HB 1941 1942 Floyd Rhea, G 1946 Duke Iversen, QB 1947 Jake Leicht, HB Brad Ecklund, C 1948 1949 Woodley Lewis, HB 1950 Ray Lung, G Dick Patrick, C 1951 1952 Monte Brethauer, E 1953 Ken Sweitzer, G George Shaw, OB 1954 1955 Dick James, HB 1956 Phil McHugh, E 1957 Jim Shanley, HB 1958 Bob Peterson, C 1959 Willie West, HB Tom Keele, T 1960 Dave Grosz, QB 1961 Kent Petersen, E 1962 Ron Snidow, T 1963 Mel Renfro, HB 1964 Bob Berry, HB Dave Tobey, C 1965 Tim Temple, DHB 1966 1967 Jim Smith, DHB 1968 George Dames, MG Bobby Moore, HB 1969 1970 Bob Newland, SE Bobby Moore, TB 1971 Steve Rennie, LB 1972 Dan Fouts, QB Don Reynolds, TB Steve Donnelly, DB 1973 1974 Chuck Wills, SS 1975 Darrell Mehl. LB 1976 Rob Plath, DT 1977 1978 Bruce Beekley, LB Vince Goldsmith, DT 1979 Vince Goldsmith, DT 1980 Reggie Ogburn, QB Reggie Brown, TB Mike Walter, DE 1981 1982 1983 Lew Barnes, FL 1984 Doug Herman, TE 1985 Lew Barnes, FL 1986 Chris Miller, QB 1987 Anthony Newman, SS Rollin Putzier, NT 1988 Scott Kozak, LB 1989 Chris Oldham, CB 1990 Bill Musgrave, QB 1991 Eric Castle, FS Joe Farwell, LB 1992 Danny O'Neil, QB 1993 1994 Chad Cota, SS Ricky Whittle, TB 1995 Kenny Wheaton, CB 1996 1997 Saladin McCullough, TB 1998 Akili Smith, QB 1999 Michael Fletcher, Rov 2000 Joey Harrington, QB Matt Smith, LB 2001 Joey Harrington, QB Onterrio Smith, TB 2002 Kevin Mitchell, LB 2003 Terrence Whitehead, TB 2004 2005 Haloti Ngata, DT **CASANOVA AWARD** Keith Davis, DE 1971 Don Reynolds, TB 1972 1972 Steve Donnelly, S 1973 Rick Kane, TB

1974

1975

1976

1977

1978

1979

Darrell Mehl, LB

Bill Hoffman, OG

Neil Elshire, DE

Bruce Beekley, LB

Vince Goldsmith, NG

Reggie Ogburn, QB

Jack Henderson, QB

1994 1995 1996 1997 1998 1999 2000	LaMont Woods, CB Pat Johnson, FL Kenny Wheaton, CB Joshua Smith, PK Saladin McCullough, TB Marco Aguirre, OT Reuben Droughns, TB Nathan Villegas, PK Keenan Howry, WR Maurice Morris, TB
2001 2002 2003 2004 2005	Onterrio Smith, TB Haloti Ngata, DT Dante Rosario, FB Jackie Bates, CB Patrick Chung, Rov
	IYEA AWARD
1989 1990 1991 1992 1993 1995 1995 1995 1997 1998 1997 2000 2001 2001 2002 2003 2004 2004	Latin Berry, FB Rory Dairy, SS Todd Gydesen, OT Jeff Cummins, DE Juan Shedrick, FB Silila Malepeai, NT Troy Bailey, DE Josh Wilcox, TE Kevin Parker, TB Reuben Droughns, TB Kevin Parker, TB Reuben Droughns, TB Jason Nikolao, DT Saul Patu, DE Ryan Schmid, OL Seth McEwen, DE Jason Fife, QB Jerry Matson, LB Kellen Clemens, QB
LLA 1961 1962 1963 1964 1965 1966 1967 1968 1969 1970	RKE TROPHY Mike Gaecher, DHB Larry Hill, HB Dave Wilcox, G Corky Sullivan, E Jerry Inman, T George Dames, G Claxton Welch, HB Keith Sherman, LB Brad Halverson, C Jim Anderson, FB
1971 1972 1973 1974 1975 1976 1977 1978 1979 1980 1981 1982	Fred Manual, DHB Jim Figoni, C Mike Jodoin, LB Mike Bolliger, OG Tom Yaru, LB Reggie Grant, CB Chuck Thomas, OG Tom Cafferty, WR Roy Geiger, P-K Vince Williams, FB Terry Dion, DE Chris Cosgrove, LB Jamey Matthews, OG Greg Moser, WR Scott Setterlund, DT Steve Johnson, DT Cliff Gibson, LB

19		Dan Ralph, DT
10		Kevin Hicks, P Todd Welch, LB
		Chris Miller, QB
		Tony Cherry, TB
		Ed Hulbert, FS
19		Tom Talbot, LB Tim Parker, TE
10		David Cusano, NT
		Andre Williams, DE
19		Jeff Thomason, TE
		Eric Castle, FS
		Romeo Bandison, DE
19		Ernest Jones, LB
10		Tom Curran, C Cristin McLemore, FL
		Dino Philyaw, TB
		Ronnie Gipson, CB
		Ryan Perry-Smith, QB
19	997	Eric Edwards, CB
19		Chris Vandiver, ILB
		Jed Weaver, TE
		Faiva Talaeai, DT
20		Jeff Austin, C Jed Boice, DT
20		Chris Tetterton, DT
		George Wrighster, TE
20		Junior Siavii, DT
20	004	Chris Solomona, DT
20	005	Brent Haberly, LB
-		
		David Collinsworth, OT
		Eric Barnes, OG
		Steve Hardin, OT
		Paul Wiggins, OT
19		Mark Gregg, C
		Seaton Daly, C/OG
		Stefan deVries, OG
		Deke Moen, C/OG
		Jim Adams, OT/OG Jim Adams, OT/OG
		Dan Weaver C

2002 Dan Weaver. C

2005 Enoka Lucas, C

1998 Leie Sualua, DT

2004 Devan Long, DT

2005 Devan Long, DT

WILSON AWARD

Terry Miller, DE

Saul Patu, DE

Zack Freiter, DT

Igor Olshansky, DT

Igor Olshansky, DT

1992 Tommy Thompson, P/PK 1993 Tommy Thompson, P/PK

Matt Belden, P/PK

Jaiya Figueras, SS

Eric Winn, FB

Eric Winn, FB

1999 Dietrich Moore, OLB

2003 Keith Lewis, FS

2004 Ryan Loftin, LS

2005 Justin Phinisee, PR

OFFICER AWARD

Mike Williams, DT

Ralph LaMar, LB

Greg Brosterhous, DE

1970 Tom Blanchard, QB

Tim Guy, OT

Josh Bidwell, P

Wesly Mallard, LB

Jared Siegel, PK

Jared Siegel, PK

Derrick Barnes, OLB

Jermaine Hanspard, DB

Dan Weaver, C

Robin Knebel, OT

Adam Snyder, OG

JOE SCHAFFELD TROPHY

2003

2004

1999

2000

2001

2002

2003

1994

1995

1996

1997

1998

2000

2001

2002

1971

1972

1973

1974

1975 Laird Riffle, OG 1976 Raul Martinez, OT Reggie Grant, CB В 1977)R 1978 Pete Laughlin, OT

1979

1980

1

1

1

1

1

1

2

2

2

2

2

AWARD WINNERS

Diyali Hilikie, LD
Ross Gibbs, CB
Chris Cosgrove, LB
Gary Zimmerman, OG
Steve Jenson, OT
Greg Schwab, OT
Dave Maley, DT
J.J. Birden, FL
Matt Brock, DE
David Cusano, NT
Scot Boatright, C
Joe Reitzug, SE
Jeff Thomason,TE
Vince Ferry, TE
Tom Curran, C
Herman O'Berry, CB
Jeremy Asher, ILB
Bryant Jackson, NT
Tasi Malepeai, OG
Jaiya Figueras, FS
Damon Griffin, SE
Justin Wilcox, CB
Lee Gundy, OT
Garrett Sabol, OLB
Seth McEwen, DT
Joey Forster, OG
Kevin Mitchell, LB
Ramone Reed, LB
Tim Day, TE

Steve Greatwood, OG

Bryan Hinkle, LB

SENIOR ACADEMIC/ ATTITUDE AWARD*

A I I I	IUDE AWARD*
977	Jack Henderson, QB
978	Willie Blasher, LB
	Bill Hoffman, OT
979	Terry Dion, DE
	Jeff Wood, FB
980	Mike Nolan, FS
981	Ed Hagerty, LB
982	Kevin Lusk, QB
983	Ryan Zinke, C
984	Bob Hudetz, LB
985	E.J. Duffy, LB
986	Mike Preacher, P
987	Tim Cooper, SS
988	Gary Gilbert, C
989	Todd Kunzman, OL
	Chris Leupold, DL
990	Bill Musgrave, QB
991	Andy Conner, LB
992	Ronnie Harris, SE
993	Bryon Rockwell, ILB
994	Jeff Sherman, FS
005	Mark Slymen, DE
995	Paul Jensen, OLB
996	Derrick Barnes, OLB
997	David Weber, OT
998	Stefan deVries, OG
999	Terry Miller, DE
2000	Dan Katz, PK
2001 2002	Ryan Schmid, OL
2002	Jose Arroyo, P
2003	Matt Floberg, FB
	Jared Siegel, PK usly the Sahlstrom Award
previou	asiy the Samstrolli Award

DUANE CARGILL AWARD

2001	Maurice Morris. TB	
2002	Onterrio Smith, TB	
2003	Samie Parker, WR	
2004	Kellen Clemens, QB	
0005	Terrenee Whitehead	

- Terrence Whitehead, RB 2005
- Demetrius Williams, WR

ALL AMERICANS



Twenty one University of Oregon football players own the distinction of earning first-team All-America honors during their illustrious collegiate careers. Included among that elite group but not pictured is Mike Mikulak (HB, 1933).



Shy Huntington, QB 1916



George Christensen, TE 1931



Raymond Morse, TE 1934

George Shaw, QB

1954

Bob Berry, QB

1964

Lew Barnes, WR

1985



Jake Leight, HB 1945



Steve Barnett, T 1961, 1962






1989



Herman O'Berry, CB 1994





Chad Cota, SS 1994




Tom Drougas, OT 1971



Alex Molden, CB 1995






Gary Zimmerman, OG 1983



Haloti Ngata 2005







Jim Smith, DB 1967



Chris Oldham, CB







1948




Bob Newland, WR 1970





Chad Cota









NFL DRAFT HISTORY

2006

Haloti Ngata, defensive tackle, Baltimore (1-12) Kellen Clemens, guarterback, N.Y. Jets (2-49) Demetrius Williams, wide receiver, Baltimore (4-111) Justin Phinisee, cornerback, Tampa Bay (7-235)

2005

Adam Snyder, offensive guard, San Francisco (3-94) Marcus Maxwell, wide receiver, San Francisco (7-223)

2004

Igor Olshansky, defensive tackle, San Diego (2-35) Junior Siavii, defensive tackle, Kansas City (2-36) Samie Parker, wide receiver, Kansas City (4-105) Keith Lewis, free safety, San Francisco (6-198)

2003

George Wrighster, tight end, Jacksonville (4-104) Onterrio Smith, tailback, Minnesota (4-105) Keenan Howry, wide receiver, Minnesota (7-221)

2002

Joey Harrington, quarterback, Detroit (1-3) Maurice Morris, tailback, Seattle (2-54) Rashad Bauman, cornerback, Washington (3-79) Justin Peelle, tight end, San Diego (4-103) Wesly Mallard, safety, N.Y. Giants (6-188) Steve Smith, cornerback, Jacksonville (7-246)

2001

A.J. Feeley, guarterback, Philadelphia (5-155) 2000

Reuben Droughns, running back, Detroit (3-81) Peter Sirmon, linebacker, Tennessee (4-128)

1999

Akili Smith, quarterback, Cincinnati (1-3) Josh Bidwell, punter, Green Bay (4-133) Jed Weaver, tight end, Philadelphia (7-208)

1998

Pat Johnson, wide receiver, Baltimore (2-42) Blake Spence, tight end, New York Jets (5-146)

1997

Paul Wiggins, offensive tackle, Pittsburgh (3-82) Kenny Wheaton, cornerback, Dallas (3-94) Tony Graziani, guarterback, Atlanta (7-204)

1996

Alex Molden, defensive back, New Orleans (1-11) Ricky Whittle, running back, New Orleans (4-103) Jeremy Asher, linebacker, Washington (7-215)

1995 (7 Rounds)

Dino Philyaw, running back, New England (6-195) Chad Cota, safety, Carolina (7-209) Herman O'Berry, cornerback, St. Louis (7-220)

1994

Romeo Bandison, defensive end, Cleveland (3-75) Ernest Jones, linebacker, L.A. Rams (3-100)

1993 (8 Rounds)

Eric Castle, defensive back, San Diego (6-161)

1992

Muhammad Oliver, cornerback, Denver (8-249) Matt LaBounty, defensive end, San Francisco (12-327)

1991 Bill Musgrave, quarterback, Dallas (4-106)

Tony Hargain, receiver, San Francisco (8-221)

1990

Latin Berry, fullback, Los Angeles Rams (3-78) Chris Oldham, cornerback, Detroit (4-105) Curt Dykes, offensive tackle, Philadelphia (8-217) Daryl Reed, cornerback, Seattle (11-286)

1989

Scott Kozak, linebacker, Houston (2-50)

Matt Brock, defensive end, Green Bay (3-58) Thom Kaumeyer, defensive back, L.A. Rams (6-148)

1988

Anthony Newman, defensive back, L.A. Rams (2-35) Rollin Putzier, defensive tackle, Green Bay (4-88) J.J. Birden, wide receiver, Cleveland (8-216)

Chris Miller, quarterback, Atlanta (1-13) Clifford Hicks, defensive back, L.A. Rams (3-74)

1986

Lew Barnes, wide receiver, Chicago (5-138) Tony Cherry, running back, San Francisco (9-240) Drew Smetana, tackle, San Diego (11-298)

1984

Steve Baack, defensive end, Detroit (3-75) Dan Ralph, defensive tackle, Atlanta (6-163) SUPPLEMENTAL (1984, USFL Players) Gary Zimmerman, guard, New York Giants (1-3)

1983

Mike Walter, defensive end, Dallas (2-50) Steve Brown, defensive back, Houston (3-83)

1982

Reggie Brown, running back, Atlanta (4-95) Vince Williams, running back, San Francisco (6-151) Stuart Yatsko, guard, Denver (11-300)

1981

Bryan Hinkle, linebacker, Piittsburgh (6-156) Kevin McGill, tackle, Cleveland (12-325)

Terry Dion, defensive end, Seattle (4-97) Don Coleman, wide receiver, Denver (8-197)

1979

Bruce Beekley, linebacker, Atlanta (10-266) 1978 (12 Rounds)

Fred Quillan, center, San Francisco (7-175) Reggie Grant, defensive back, New York Jets (9-225)

1976

Mario Clark, defensive back, Buffalo (1-18) Ron Hunt, tackle, Cincinnati (8-232) Ron Lee, defensive back, San Diego (12-322) Chuck Wills, defensive back, Washington (17-476) Stan Woodfill, kicker, Cleveland (17-486)

1975

Russ Francis, tight end, New England (1-16) George Martin, defensive end, N.Y. Giants (11-262) 1974

Jack Conners, def. back, San Francisco (16-400) 1973 Chuck Bradley, center, Miami (2-52)

Tim Stokes, tackle, Los Angeles (3-60) Dan Fouts, quarterback, San Diego (3-64)

1972

Bobby Moore, running back, St. Louis (1-4) Tom Drougas, tackle, Baltimore (1-22) Tom Graham, linebacker, Denver (4-102) Leland Glass, wide receiver, Green Bay (8-190) Mike Williams, defensive tackle, Kansas City (12-309) John McKean, center, Los Angeles Rams (17-436)

1971

Bob Newland, wide receiver, New Orleans (7-172) Jack Stambaugh, guard, Cincinnati (10-249) Tom Blanchard, quarterback, N.Y. Giants (12-304) Lionel Coleman, defensive back, L.A. Rams (14-358)

1970

Andy Maurer, guard, Atlanta (3-64) Jim Evenson, running back, Pittsburgh (4-90)

Alan Pitcaithley, running back, N.Y. Giants (11-273) 1969

Claxton Welch, running back, Dallas (9-230) 1968

Jim Smith, defensive back, Washington (1-12) 1967

Steve Bunker, tight end, Los Angeles Rams (15-382) 1966

Jim Killman, guard, Chicago Bears (15) Mike Brundage, quarterback, Pittsburgh (17)

1965

Dave Tobey, center, Pittsburgh (10)

1964

Mel Renfro, back, Dallas (2) Dave Wilcox, defensive end, San Francisco (3) Bob Berry, quarterback, Philadelphia (11) H.D. Murphy, back, Dallas (19)

1963

Steve Barnett, tackle, Chicago Bears (2) Ron Snidow, tackle, Washington (3)

1961

Riley Mattson, tackle, Washington (11)

1960

Willie West, halfback, Chicago Cardinals (4) Dave Grosz, quarterback, Philadelphia (12) John Wilcox, tackle, Philadelphia (15)

1959

Bob Grottkau, guard, Detroit (4) Jim Lenden, tackle, Detroit (8) Ron Stover, end, Detroit (30)

1958

Jack Crabtree, back, Philadelphia (12) Jerry Kershner, tackle, Green Bay (21) 1956

1952

1951

1949

1948

1947

1946

1945

1944

1942

1941

1940

Jack Morris, back, Los Angeles Rams (7) Dick James, back, Washington (8)

1955

George Shaw, quarterback, Baltimore (1) Jack Patera, guard, Baltimore (4) Hal Reeve, tackle, Pittsburgh (7) Ron Pheister, center, San Francisco (18)

1954 Emery Barnes, end, Green Bay (18)

1953

Monte Brethauer, end, Baltimore (24) Tom Novikoff, back, San Francisco (28)

Dick Patrick, center, San Francisco (30)

1950 (30 Rounds) Bob Sanders, back, Philadelphia (3)

Dick Daugherty, guard, Los Angeles Rams (18) Earl Stelle, back, Los Angeles Rams (21) Ray Lung, guard, San Francisco (27)

Woodley Lewis, back, Los Angeles Rams (8) Sam Nevills, end, Chicago Bears (8)

Steve Dotur, guard, Los Angeles Rams (25)

Norm Van Brocklin, quarterback, L.A. Rams (4)

Ted Meland, guard, Cleveland (15) Darrell Robinson, end, Philadelphia (19)

Don Stanton, tackle, Philadelphia (14)

Dan Garza, end, New York Giants (15)

Dick Wilkins, end, New York Giants (25)

Chris Iverson, back, New York Giants (5)

Jake Leicht, back, Washington (8) John Kauffman, guard, Boston (27)

George Bujan, center, Washington (3)

Bill Mayther, center, Chicago Bears (7) Leroy Erickson, back, Cleveland (21) Bill Davis, back, Cleveland (29)

Bob Davis, guard, Chicago Cardinals (28)

Val Culwell, guard, New York Giants (3)

Jim Stuart, tackle, Washington (3) Chet Haliski, back, Cleveland (5) Marshall Stenstrom, back, Philadelphia (9)

Frank Emmons, back, Philadelphia (5)

John Yerby, end, Green Bay (15)

1937 (10 Rounds) Del Bjork, tackle, Chicago Bears (6)

1936 (9 Rounds) Stan Riordan, end, Chicago Cardinals (5) Ross Carter, guard, Chicago Cardinals (8)

University of Oregon - 169

Vic Reginato, end, Chicago Cardinals (6) Bob Smith, back, New York Giants (12) Dennis Donovan, back, Brooklyn (16) Jay Graybeal, back, Washington (16)

Tom Roblin, back, Cleveland (11) Floyd Rhea, guard, Brooklyn (15) Ed Moshofsky, tackle, Cleveland (23)

Jim Shephard, end, Cleveland (25)

Curt Mechan, back, Brooklyn (2)

Bill Regner, end, Cleveland (19)

Len Isberg, back, Detroit (19)

1939 (20 Rounds)

Cecil Gray, center, Brooklyn (3)

Bob Koch, back, Green Bay (8)

1943 (25 Rounds) Dick Ashcom, tackle, Detroit (3)

Brad Ecklund, center, Green Bay (18) Charles Elliott, tackle, Los Angeles Rams (20)

HISTORY

COACHING LEDGERS

						Conf
Year	Coach	Captain	W-L-T	PF		Conf. ⁻ inish
1894	Cal Young/J.A. Church	Frank Mathews	1-2-1	44	30	
1895	Percy Benson	H.S. Templeton	4-0-0	62	8	
1896	J.F. Frick	J.M. Edmundson	2-1-0	16	16	
1897	Joe Smith	R.S. Smith	1-1-0	18	26	
1898	Frank Simpson	R.S. Smith	3-1-0	167	21	
1899	Frank Simpson	R.S. Smith	3-2-1	102	17	
1900	Lawrence Kaarsberg	Bernard Jakway	3-3-1	66	44	
1901	Warren Smith	F.T. Zeigler	3-4-1	33	44	
1902	Marion Dolph	Homer Watts	3-1-3	87	16	
1903	Warren Smith	F.G. Thayer	4-2-1	75	18	
1904	R.S. Smith	J.H. Templeton	5-3-0	64	59	
1905	Bruce Shorts	Jack Latourette	4-2-2	65	39	
1906	Hugo Bezdek	William Chandler	5-0-1	50	10	
1907	Gordon Frost	Gordon Moores	5-1-0	100	14	
1908	Robert W. Forbes	Fred Moullen	5-2-0	74	52	
1909	Robert W. Forbes	Dudley Clarke	3-2-0	69	29	
1910	Bill Warner	Charles Taylor William Main	4-1-0	171	11 51	
1911 1912	Bill Warner Louis Pinkham	Dean Walker	3-2-0	59 39	51 77	
1912		Robert Bradshaw	3-4-0 3-3-1	39 132	54	
1913	Hugo Bezdek	John Parsons	3-3-1 4-2-1	113	30	
1914	Hugo Bezdek Hugo Bezdek	Anse Cornell	7-2-0	203	53	
1916	Hugo Bezdek	John Beckett	7-0-1	203	17	T1st
1917	Hugo Bezdek	Ray Couch	4-3-0	73	74	4th
1918	Shy Huntington	Dow Wilson	4-2-0	81	35	2nd
1919	Shy Huntington	Everett Brandenberg		105	40	1st
1920	Shy Huntington	Williams Steers	3-2-1	37	38	Зrd
1921	Shy Huntington	Martin Howard	5-1-3	145	75	5th
1922	Shy Huntington	Arche Shields	6-1-1	99	26	2nd
1923	Shy Huntington	Hal Chapman	3-4-1	113	66	8th
1924	Joe Maddock	Dick Reed	4-3-2	94	66	6th
1925	R.S. Smith	Bob Mautz	1-5-1	53	108	9th
1926	John McEwan	Albert Sinclair	2-4-1	86	88	6th
1927	John McEwan	Beryl Hodgen	2-4-1	45	69	8th
1928	John McEwan	George Burnell	9-2-0	234	59	4th
1929	John McEwan	David Mason	7-3-0	209	91	T3rd
1930	C.W. Spears	John Kitzmiller	7-2-0	131	35	4th
1931	C.W. Spears	Irv Schultz	6-2-2	90	87	3rd
1932	Prink Callison	Bill Morgan	6-3-1	109	64	5th
1933	Prink Callison	Bernie Hughes	9-1-0	165	50	T1st
1934	Prink Callison	Morse, Parke	6-4-0	108	98	4th
1935	Prink Callison Prink Callison	Ross Carter	6-3-0	70 34	63	T4th
1936 1937	Prink Callison	Del Bjork Tony Amato	2-6-1 4-6-0	54 114	96 159	9th 8th
1938	Tex Oliver	None	4-5-0	60	138	5th
1939	Tex Oliver	None	3-4-1	101	74	5th
1940	Tex Oliver	None	4-4-1	100	58	5th
1941	Tex Oliver	None	5-5-0	135	177	5th
1942	John Warren	None	2-6-0	67	138	8th
1943	No Football					
1944	No Football					
1945	Tex Oliver	Jake Leicht	3-6-0	116	124	7th
1946	Tex Oliver	Duke Iverson	4-4-1	81	118	6th
1947	Jim Aiken	Leicht, Newquist, Koch	7-3-0	174	121	T2nd
1948	Jim Aiken	Ecklund, Garza, Stanton	9-2-0	207	103	1st
1949	Jim Aiken	None	4-6-0	250	219	T6th
1950	Jim Aiken	Ray Lung	1-9-0	96	213	9th
1951	Len Casanova	Sikora, Patrick	2-8-0	124	317	8th
1952	Len Casanova	Monte Brethauer	2-7-1	112	234	T6th

						Conf.
Year	Coach	Captain	W-L-T	PF		inish
1953	Len Casanova	Emery Barnes	4-5-1	90	85	8th
1954	Len Casanova	Ron Pheister	6-4-0	218	159	Зrd
1955	Len Casanova	Lon Stiner	6-4-0	204	158	4th
1956	Len Casanova	Phil McHugh	4-4-2	113	102	T4th
1957	Len Casanova	Shanley, Morris, Chapman, Mondale	7-4-0	160	97	T1st
1958	Len Casanova	Ron Stover	4-6-0	93	50	5th
1959	Len Casanova	West, Keele, Petersor	n 8-2-0	209	113	
1960	Len Casanova	Urell, Grosz	7-3-1	206	130	
1961	Len Casanova	Petersen, Bruce	4-6-0	152	112	
1962	Len Casanova	Snidow, Barnett	6-3-1	229	156	
1963	Len Casanova	Renfro, Hill, Imwalle	8-3-0	274	153	
1964	Len Casanova	Berry, Dean	7-2-1	170	107	
1965	Len Casanova	Casey, Richards, Tobey	4-5-1	165	186	T6th
1966	Len Casanova	Brundage, Carter	3-7-0	118	129	8th
1967	Jerry Frei	J. Smith, Molter	2-8-0	104	193	T7th
1968	Jerry Frei	Dames, Hildreth	4-6-0	130	203	T5th
1969	Jerry Frei	Philips, Gassner	5-5-1	271	242	5th
1970	Jerry Frei	Blanchard, Coleman, Newland	6-4-1	285	256	T2nd
1971	Jerry Frei	Figoni, Moore, Rennie	5-6-0	235	286	5th
1972	Dick Enright	Game Captains	4-7-0	194	285	T6th
1973	Dick Enright	Guy Jodoin	2-9-0	205	239	T5th
1974	Don Read	Turner, Slapnicka	2-9-0	116	330	8th
1975	Don Read	Johnson, Wills	3-8-0	146	266	6th
1976	Don Read	Game Captains	4-7-0	144	271	T7th
1977	Rich Brooks	Game Captains	2-9-0	164	367	7th
1978	Rich Brooks	Game Captains	2-9-0	173	212	8th
1979	Rich Brooks	Game Captains	6-5-0	200	212	T3rd
1980	Rich Brooks	Game Captains	6-3-2	263	193	5th
1981	Rich Brooks	Game Captains	2-9-0	155	247	9th
1982	Rich Brooks	Mike Walter	2-8-1	103	223	9th
1983	Rich Brooks	Baack, Johnson	4-6-1	152	224	T6th
1984	Rich Brooks	Barnes, Hudetz	6-5-0	241	247	T7th
1985	Rich Brooks	Lew Barnes	5-6-0	273	300	6th
1986	Rich Brooks	Miller, Wolf	5-6-0	235	338	7th
1987	Rich Brooks	Newman, Stefanick	6-5-0	228	226	T4th
1988	Rich Brooks	Musgrave, Brock Kaumeyer	6-6-0	296	247	T6th
1989	Rich Brooks	Musgrave, Loville, Kearns, Oldham	8-4-0	379	251	T2nd
1990	Rich Brooks	Musgrave, Dairy	8-4-0	341	221	Зrd
1991	Rich Brooks	Thomason, Farwell	3-8-0	186	248	T9th
1992	Rich Brooks	Castle, Cummins, Ferry, Tattersall	6-6-0	265	222	T6th
1993	Rich Brooks	Jones, Tate	5-6-0	278	276	T8th
1994	Rich Brooks	Game Captains	9-4-0	349	250	1st
1995	Mike Bellotti	Game Captains	9-3-0	326	272	Зrd
1996	Mike Bellotti	Game Captains	6-5-0	378	356	T5th
1997	Mike Bellotti	Game Captains	7-5-0	380	350	T7th
1998	Mike Bellotti	Game Captains	8-4-0	473	328	T3rd
1999	Mike Bellotti	Game Captains	9-3-0	410	284	T2nd
2000	Mike Bellotti	Game Captains	10-2-0	351	249	T1st
2001	Mike Bellotti	Game Captains	11-1-0	412	256	1st
2002	Mike Bellotti	Game Captains	7-6-0	417	362	8th
2003	Mike Bellotti	Game Captains	8-5-0	356	348	T3rd
2004	Mike Bellotti	Game Captains	5-6-0	282	282	T5th
2005	Mike Bellotti	Game Captains	10-2-0	414	278	2nd
IOTAL	S 110 YEARS	532-451-46 (.539)				

OREGON

(record does not reflect forfeits)



UO ASSISTANT COACHES

Nick Aliotti	1988-94/1999-06
Dick Arbuckle	1974-76
John Becker	1977-79
Mike Bellotti	1989-94
Carl Blackburn	1974
Alan Borges	1995
Bill Bowerman	1948-52
Jesse Branch	1972-73
Gary Campbell	1983-06
Norm Chapman	1967-71
Andy Christoff	1977-82
Reanous Cochran	1957
Ralph Cole	1938
Max Coley	1959-68
Vaughn Corley	1939-41/1945-46
Anson Cornell	1942
Don Cortez	1975-76
Gary Crowton	2005-06
Gene Dahlquist	1974-76
Brad Ecklund	1958-59
Harry Ellinger	1926
Dick Enright	1970-71
Dan Ferrigno	2001-05
Bob Foster	1998-99
Jerry Frei	1955-66
Michael Gray	2005-06
Mike Gillhamer	2001-02
Steve Greatwood	1982-94/2000-06
Bob Gregory	1998-00
Willard Hammer	1953-57
Gene Harlow	1951
Carl Heldt	1947
Ron Hudson	1977-78
Charles "Shy" Huntington	1918
Milt Jackson	1977-78
Ed Johns	1963-69
John Kitzmiller	1932-35
Dirk Koetter	1996-97
Jerry Lillie	1949-50
Andy Ludwig	2002-04
Fred Malone	1979
John Marshall	1969-76
Robert Martz	1926-27
Bill Maskill	1983-87
Bob McClure	1949-50
Bob McCray	1977-81
Phil McHugh	1958-68
Johnny McKay	1950-58
Mike Mikulak	1937-40
Dick Miller	1947-48



McKay



Marshall



Schaffeld



Seifert



Ramsdell



Robinson





Waters

John Neal	2003-06
Jack O'Brien	1930-31
Tom Osborne	1995-00
Don Pellum	1993-06
Chris Petersen	1995-00
Robin Pflugrad	2006
John Ramsdell	1983-94
Don Read	1972-73
Richard Reed	1927-28/1936-37/1945-46
Bill Reinhart	1924-25/1929-31
Frank Riggs	1929
Sam Robertson	1972-73
John Robinson	1960-71
Jack Roche	1951-70/1975-76
Robin Ross	1997-98/2001-04
Joe Schaffeld	1974-97
Denny Schuler	1986-92
Ray Segale	1942
George Seifert	1967-71
Willie Shaw	1979
Eugene Shields	1929-37
Jim Skipper	1980-82
Bruce Snyder	1967-71
Steve Sogge	1972-76
Bart Spellman	1919-24
Lon Steiner	1956
Vern Sterling	1952-54
Ron Stratten	1968-71
Rich Stubler	1996-97
Bob Sullivan	1948-49
Bill Tarrow	1977-96
Jeff Tedford	1998-01
Howard Tippett	1977-78
Bob Toledo	1983-88
Manny Vezie	1941-42
Eugene Vidal	1926-27
Fred von Appen	1972-76
Joe Wade	1972-74
Dave Walker	1980-85
John Warren	1935-41/1945-48
Charlie Waters	1995
Erik Widmark	1979-82
Boz Williams	1924-25
Ben Winkleman	1946

Frank Zazula Neal Zoumboukos 1947-48 1980-06

NATIONAL RANKINGS



(UPI) 19th (11) (UPI) 16th (13) (UPI) 14th (15)

(UPI) 10th (81)

(UPI) 13th (13)

(UPI) 13th (17)

(UPI) 10th (33)

(UPI) T19th (7)

(UPI) 15th (22) (UPI) 13th (29)

$\begin{array}{l} \textbf{2005} \\ S18 & - (AP) 24th (201) \\ 0 & 2 & - (AP) 25th (121) \\ 0 & 9 & - (AP) 20th (456) \\ 016 & - (AP) 15th (665) \\ 023 & - (AP) 15th (756) \\ 030 & - (AP) 15th (756) \\ N & 6 & - (AP) 11th (943) \\ N13 & - (AP) 10th (1,022) \\ N20 & - (AP) 8th (1,107) \\ N27 & - (AP) 8th (1,144) \\ D & 4 & - (AP) 6th (1,241) \\ J & 6 & - (AP) t12th (817) \end{array}$	(USA/ESPN) 21st (311) (USA/ESPN) 16th (588) (USA/ESPN) 14th (712) (USA/ESPN) 13th (782) (USA/ESPN) 11th (919) (USA/ESPN) 10th (1,001) (USA/ESPN) 8th (1,102) (USA/ESPN) 8th (1,127) (USA/ESPN) 5th (1,234) (USA/ESPN) 12th (837)
2004 A 1 - (AP) 23rd (200) A30 - (no poll conducted) S 6 - (AP) 24th (181)	(USA/ESPN) 25th (175) (USA/ESPN) 24th (165) (USA/ESPN) 25th (124)
2003 S14 — (AP) 22nd (150) S21 — (AP) 10th (966) S29 — (AP) 19th (389)	(USA/ESPN) 22nd (185) (USA/ESPN) 15th (780) (USA/ESPN) 22nd (215)
$\begin{array}{l} \textbf{2002} \\ A \ 1-(AP) \ 15th \ (736) \\ S \ 2-(AP) \ 13th \ (941) \\ S \ 8-(AP) \ 13th \ (948) \\ S15-(AP) \ 9th \ (1,167) \\ S22-(AP) \ 9th \ (1,213) \\ S29-(AP) \ 8th \ (1,299) \\ O \ 6-(AP) \ 7th \ (1,390) \\ O13-(AP) \ 8th \ (1,463) \\ O20-(AP) \ 14th \ (966) \\ O27-(AP) \ 19th \ (536) \\ N \ 3-(AP) \ 15th \ (667) \\ N11-(AP) \ 23rd \ (344) \end{array}$	(USA/ESPN) 15th (663) (USA/ESPN) 13th (819) (USA/ESPN) 12th (809) (USA/ESPN) 9th (1,005) (USA/ESPN) 9th (1,065) (USA/ESPN) 7th (1,103) (USA/ESPN) 7th (1,147) (USA/ESPN) 7th (1,147) (USA/ESPN) 12th (842) (USA/ESPN) 12th (842) (USA/ESPN) 16th (556) (USA/ESPN) 15th (653) (USA/ESPN) 22nd (284)
$\begin{array}{l} \textbf{2001} \\ A \ 2 - (AP) \ 7th \ (1,354) \\ A27 - (AP) \ 7th \ (1,367) \\ S \ 3 - (AP) \ 7th \ (1,357) \\ S \ 9 - (AP) \ 7th \ (1,294) \\ S16 - (no \ poll \ conducted) \\ S23 - (AP) \ 6th \ (1,342) \\ S30 - (AP) \ 6th \ (1,342) \\ S30 - (AP) \ 6th \ (1,342) \\ S30 - (AP) \ 6th \ (1,342) \\ O \ 7 - (AP) \ 5th \ (1,506 \\ O \ 21 - (AP) \ 5th \ (1,506 \\ O \ 21 - (AP) \ 5th \ (1,506 \\ O \ 21 - (AP) \ 5th \ (1,506 \\ O \ 21 - (AP) \ 5th \ (1,506 \\ O \ 21 - (AP) \ 5th \ (1,506 \\ O \ 21 - (AP) \ 5th \ (1,506 \\ O \ 21 - (AP) \ 5th \ (1,506 \\ O \ 21 - (AP) \ 5th \ (1,506 \\ O \ 21 - (AP) \ 5th \ (1,506 \\ O \ 21 - (AP) \ 5th \ (1,506 \\ O \ 21 - (AP) \ 5th \ (1,506 \\ O \ 21 - (AP) \ 5th \ (1,506 \\ O \ 22 - (AP) \ 5th \ (1,506 \\ O \ 22 - (AP) \ 5th \ (1,506 \\ O \ 22 - (AP) \ 5th \ (1,506 \\ O \ 22 - (AP) \ 5th \ (1,506 \\ O \ 21 - (AP) \ 5th \ (1,506 \\ O \ 22 - (AP) \ 5th \ (1,506 \\ O \ 21 - (AP) \ 5th \ (1,506 \\ O \ 21 - (AP) \ 5th \ (1,506 \\ O \ 21 - (AP) \ 5th \ (1,506 \\ O \ 21 - (AP) \ 5th \ (1,506 \\ O \ 21 - (AP) \ 5th \ (1,506 \\ O \ 21 - (AP) \ 5th \ (1,506 \\ O \ 21 - (AP) \ 5th \ (1,506 \\ O \ 21 - (AP) \ 5th \ (1,506 \\ O \ 21 - (AP) \ 5th \ (1,506 \\ O \ 21 - (AP) \ 5th \ (1,506 \\ O \ 21 - (AP) \ 5th \ (1,506 \\ O \ 21 - (AP) \ 5th \ (1,506 \\ O \ 21 - (AP) \ 5th \ (1,506 \\ O \ 21 - (AP) \ 5th \ (1,506 \ C1 + (1,5$	(USA/ESPN) 8th (1,038) (USA/ESPN) 7th (1,076) (USA/ESPN) 7th (1,077) (USA/ESPN) 7th (1,078) (no poll conducted) (USA/ESPN) 6th (1,120) (USA/ESPN) 6th (1,120) (USA/ESPN) 7th (1,120) (USA/ESPN) 7th (1,144) (USA/ESPN) 7th (1,146) (USA/ESPN) 7th (1,146) (USA/ESPN) 7th (1,147) (USA/ESPN) 7th (1,147)
$\begin{array}{l} \textbf{2000} \\ \textbf{S25} & - (AP) \ 20th \ (457) \\ \textbf{O} \ 2 & - (AP) \ 9th \ (1,031) \\ \textbf{O} \ 9 & - (AP) \ 9th \ (1,140) \\ \textbf{O16} & - (AP) \ 7th \ (1,290) \\ \textbf{O23} & - (AP) \ 7th \ (1,378) \\ \textbf{O30} & - (AP) \ 7th \ (1,378) \\ \textbf{N} \ 6 & - (AP) \ 6th \ (1,429) \\ \textbf{N13} & - (AP) \ 6th \ (1,429) \\ \textbf{N20} & - (AP) \ 10th \ (1,177) \\ \textbf{N27} & - (AP) \ 9th \ (1,183) \\ \textbf{D11} & - (AP) \ 8th \ (1,207) \\ \textbf{J} \ 5 & - (AP) \ 7th \ (1,299) \end{array}$	(USA/ESPN) 25th (183) (USA/ESPN) 15th (613) (USA/ESPN) 12th (740) (USA/ESPN) 12th (740) (USA/ESPN) 10th (936) (USA/ESPN) 10th (936) (USA/ESPN) 7th (1,121) (USA/ESPN) 6th (1,169) (USA/ESPN) 11th (817) (USA/ESPN) 11th (869) (USA/ESPN) 11th (888) (USA/ESPN) 9th (1,009)

1999 S27 — (AP) 25th (158) J 4 — (AP) 19th (358)	(USA/ESPN) 18th (375)
$\begin{array}{l} \textbf{1998} \\ \text{S} \ 7-(\text{AP}) \ 24\text{th} \ (141) \\ \text{S14}-(\text{AP}) \ 22\text{nd} \ (245) \\ \text{S21}-(\text{AP}) \ 20\text{th} \ (399) \\ \text{S28}-(\text{AP}) \ 17\text{th} \ (613) \\ \text{O} \ 5-(\text{AP}) \ 15\text{th} \ (747) \\ \text{O12}-(\text{AP}) \ 15\text{th} \ (747) \\ \text{O19}-(\text{AP}) \ 12\text{th} \ (939) \\ \text{O26}-(\text{AP}) \ 21\text{th} \ (939) \\ \text{O26}-(\text{AP}) \ 21\text{th} \ (939) \\ \text{O26}-(\text{AP}) \ 21\text{th} \ (324) \\ \text{O26}-(\text{AP}) \ 21\text{st} \ (322) \ (32) \ (32) \ (32) \ (32) \ (32) \ (32) \ (32) \ (32) \ (32) \ (32) \ (32) \ (32) \ (32) \ (32) \ (32) \ (32) \ (32) \ (32) \ (32) \ (32) \ (32) \ (32) \ (32) \ (32) \ (32) \ (32) \ (32) \ (32) \ (32) \ (32) \ (32) \ (32) \ (32) \ (32) \ (32) \ (32) \ (32) \ (32) \ (32) \ (32) \ (32) \ (32) \ (32) \ (32) \ (32) \ (32) \ (32) \ (32) \ (32) \ (32) \ (32) \ (32) \ (32) \ (32) \ (32) \ (32) \ (32) \ (32) \ (32) \ (32) \ (32) \ (32) \ (32) \ (32) \ (32) \ (32) \ (32) \ (32) \ (32) \ (3$	(USA/ESPN) 23rd (165) (USA/ESPN) 21st (325) (USA/ESPN) 17th (522) (USA/ESPN) 16th (619) (USA/ESPN) 12th (851) (USA/ESPN) 12th (861) (USA/ESPN) 13th (806) (USA/ESPN) 13th (806) (USA/ESPN) 19th (427) (USA/ESPN) 16th (589) (USA/ESPN) 23rd (229) (USA/ESPN) 21st (286) (USA/ESPN) 21st (270)
1996 S15 — (AP) 25th (103)	
$\begin{array}{l} \textbf{1995} \\ \text{S} \ 3 - (\text{AP}) \ 24\text{th} \ (187) \\ \text{S10} - (\text{AP}) \ 20\text{th} \ (296) \\ \text{S17} - (\text{AP}) \ 12\text{th} \ (823) \\ \text{S24} - (\text{AP}) \ 12\text{th} \ (823) \\ \text{O} \ 1 - (\text{AP}) \ 12\text{th} \ (823) \\ \text{O} \ 1 - (\text{AP}) \ 17\text{th} \ (470) \\ \text{O} \ 8 - (\text{AP}) \ 17\text{th} \ (918) \\ \text{O15} - (\text{AP}) \ 12\text{th} \ (841) \\ \text{O22} - (\text{AP}) \ 10\text{th} \ (941) \\ \text{O29} - (\text{AP}) \ 10\text{th} \ (941) \\ \text{O29} - (\text{AP}) \ 10\text{th} \ (941) \\ \text{O29} - (\text{AP}) \ 17\text{th} \ (619) \\ \text{N12} - (\text{AP}) \ 16\text{th} \ (649) \\ \text{N19} - (\text{AP}) \ 12\text{th} \ (818) \\ \text{N26} - (\text{AP}) \ 12\text{th} \ (805) \\ \text{J} \ 3 - (\text{AP}) \ 18\text{th} \ (416) \end{array}$	(USA) 22nd (189) (USA) 13th (780) (USA) 20th (327) (USA) 18th (423) (USA) 15th (629) (USA) 15th (629) (USA) 12th (793) (USA) 17th (635) (USA) 17th (635) (USA) 16th (620) (USA) 12th (779) (USA) 12th (788) (USA) 18th (441)
1994 O23 - O30 - (AP) 21st (373) N 7 - (AP) 15th (801) N14 - (AP) 12th (856) N21 - (AP) 12th (924) N28 - (AP) 12th (918) D 5 - (AP) 12th (916) J 3 - (AP) 11th (810)	(USA) 24th (91) (USA) 17th (520) (USA) 11th (647) (USA) 9th (1,032) (USA) 9th (1,028) (USA) 9th (1,028) (USA) 9th (1,051) (USA) 11th (831)
1990 S17 O 1 (AP) 22nd (257) O 8 (AP) 19th (424) O15 O22 (AP) 25th (98) O29 (AP) 22nd (230) N 5 (AP) 20th (362) N26	(UPI) T23 (7) (UPI) 17th (45) (UPI) 17th (60) (UPI) 24th (6) (UPI) 22nd (9) (UPI) 20th (10) (UPI) 18th (20) (UPI) T25th (7)
1989 S18 — (AP) 22nd (245) O 2 — (AP) 23rd (245)	(UPI) 18th
1988 S27 – (AP) 20th (82) O 4 – (AP) 18th (132) O25 – (AP) 20th (151) 1987 O13 – (AP) 16th (229)	(UPI) T18th (UPI) 19th (UPI) 18th
1970 027 — (AP) 16th (29) N10 — (AP) 19th (19)	(UPI) 15th

N10 - (AP) 19th (19)

(The Associated Press only published a Top-10 ranking from 1961-67)

013 — (AP) 16th (229)	(UPI)
1970	
027 — (AP) 16th (29)	(UPI)

172 · 2006 Football Guide

J 5 – (AP) 7th (1,299)

(USA/ESPN) 9th (1,009)

016 -(UPI) 13th (28) 023 -(UPI) 16th (23) N 6-(UPI) 11th (34) N13 — (UPI) 11th (34) 1960 N15 – (AP) T19th (7) N22 – (AP) T20th (2)

(UPI) T10th

1959

1965

010-

020 -

N 3 -N10 —

022 -

1962

027 - (AP) 7th (119)

N17 - (AP) 10th (32)

020 - (AP) 11th (192)
027 – (AP) 16th (25)
N 2 – (AP) 15th (53)
N10 – (AP) 14th (27)
N17 – (AP) 17th (31)

1957

022 — (AP) 18th (43)	
020 — (AP) 15th (51)	(
N 5 – (AP) 13th (67)	
N12 – (AP) T15th (54)	
N19 – (AP) 15th (91)	
N26 —	(

1948

O26 - (AP) 14th (60) N 2 - (AP) 15th (59) N 9 - (AP) 15th (61) $\begin{array}{l} \text{N16} - (\text{AP}) \ 13 \text{th} \ (70) \\ \text{N23} - (\text{AP}) \ 10 \text{th} \ (65) \\ \text{N30} - (\text{AP}) \ 9 \text{th} \end{array}$ (UPI) 19th (10) (UPI) 11th (19) (UPI) T10th (22) (UPI) 16th (13) (UPI) 12th (41) (UPI) T17th (3)



1894 (1-2-1) Albany College W 44- 2 OAC L 0-16 Portland L 0-0 Percy Benson	Cal Young, J.A. Chur Head Coaches	ch	
Head Coach 1895 (4-0) *OAC W 46- 2 Willamette W 6- 4 Portland W 6- 0 J.F. Frick Head Coach 1896 (2-1) *OAC W 2- 0 OAC W 8- 4 MAAC L 6-12 Joe Smith Head Coach 1897 (1-1) Chemawa Indians W 10- 0 *OAC W 10- 0 *OAC W 34- 0 Portland W 95- 0 MAAC L 0-21 OAC W 38- 0 Portland W 95- 0 MAAC L 0-21 OAC W 38- 0 NaAC L 0-12 N21 Ashland Normal W 35- 0 N22 MAAC L 0-12 N21 Ashland Normal W 38- 0 N221 Ashland Normal W 38- 0 N221 Ashland Normal W 2	Albany College OAC Portland	L L	0-16 0-12
Head Coach 1896 (2-1) *OAC W 2-0 OAC W 8-4 MAAC L 6-12 Joe Smith Head Coach 1897 (1-1) Chemawa Indians W 10-0 *OAC W 10-0 *OAC L 0-26 Frank Simpson L 0-26 Frank Simpson W 34-0 Portland W 95-0 MAAC L 0-21 OAC W 38-0 1898 (3-1) Chemawa Indians W Chemawa Indians W 29-0 MAAC L 0-12 N25 MAAC L 0-12 N21 Ashland Normal W 38-0 N25 MAAC T 0-0 N25 MAAC L 0-12 N21 Ashland Normal W 38-0 N200 (3-3-1) 027 Capital AC L 0-5 N3 MAAC L 0-5 10	Head Coach 1895 (4-0) *OAC Willamette Portland	W W	8-4 6-4
Head Coach 1897 (1-1) Chemawa Indians W 10-0 *OAC L 0-26 Frank Simpson Head Coach 1898 (3-1) 1898 (3-1) Chemawa Indians W 34-0 Portland W 95-0 MAAC L 0-21 OAC W 38-0 1899 (3-2-1) N4Chemawa Indians W 29-0 N11 MAAC L 0-5 N18 California L 0-12 N21 Ashland Normal W 35-0 N25 MAAC T 0-0 N30<*OAC W 38-0 1900 (3-3-1) U 29-0 N10 Stanford L 0-5 N30 *AAC W 35-0 N25 MAAC L 0-5 N30 *AAC L 0-5 N10 Stanford L 0-34 N17 California W 21-0 N29 MAAC T 0-0 <th>Head Coach 1896 (2-1) *OAC OAC MAAC</th> <th>W</th> <th>8-4</th>	Head Coach 1896 (2-1) *OAC OAC MAAC	W	8-4
Head Coach 1898 (3-1) W 34-0 Portland W 95-0 MAAC L 0-21 OAC W 38-0 1899 (3-2-1) N4Chemawa Indians W 29-0 N11 MAAC L 0-5 N18 California L 0-12 N21 Ashland Normal W 35-0 N25 MAAC T 0-0 N30<*OAC	Head Coach 1897 (1-1) Chemawa Indians *OAC		
N4Chemawa Indians W 29-0 N11 MAAC L 0-5 N18 California L 0-12 N21 Ashland Normal W 35-0 N25 MAAC T 0-0 N30<*OAC	Head Coach 1898 (3-1) Chemawa Indians Portland MAAC OAC	W L	95- 0 0-21
Head Coach 1900 (3-3-1) O27 Capital AC L 0-5 N3 MAAC L 0-5 N10 Stanford L 0-34 N17 California W 2-0 N19 Ashland Normal W 21-0 N29 MAAC T 0-0 D1 Washington W 43-0 Warren Smith Head Coach 1901 (3-4-1) 026 O26 Chemawa Indians W 11-0 N2 MAAC L 0-16 N12 WhAAC L 0-16 N12 WhAAC L 0-16 N12 Whitman L 0-6 N13 Pendleton HS W 12-0 N28 MAAC L 0-10 N28 MAAC L 0-10 N28 MAAC L 0-10 N28 MAAC L 0-10	N4Chemawa Indians N11 MAAC N18 California N21 Ashland Normal N25 MAAC	L L W T	0-5 0-12 35-0 0-0
1900 (3-3-1) O27 Capital AC L 0-5 N3 MAAC L 0-34 N10 Stanford L 0-34 N17 California W 2-0 N29 MAAC T 0-0 D1 Ashland Normal W 21-0 N29 MAAC T 0-0 D1 Washington W 43-0 Warren Smith Head Coach 1901 (3-4-1) 026 O26 Chemawa Indians W 11-0 N2 MAAC L 0-16 N12 WAAC L 0-16 N12 Wathman L 0-6 N13 Pendleton HS W 12-0 N28 MAAC L 0-17 N30 Pacific W 10-0 N28 MAAC L 0-17 N30 Pacific W 10-0 N20 Gatha W 10-0 N21 Pacific W 0-0		I	
Head Coach 1901 (3-4-1) O26 Chemawa Indians W 11-0 N2 MAAC L 0-5 N6 Idaho T 0-0 N9 Washington State L 0-16 N12 Whitman L 0-6 N13 Pendleton HS W 12-0 N28 MAAC L 0-17 N30 Pacific W 10-0 Marion Dolph Head Coach 1902 (3-1-3) 0 018 Albany T 0-0 022 Whitman W 6-0 N1 Oregon Med. Sch. W 11-0 N8 OAC T 0-0 N15 Albany T 0-0 N15 Albany T 0-0	1900 (3-3-1) O27 Capital AC N3 MAAC N10 Stanford N17 California N19 Ashland Normal N29 MAAC	L W W T	0- 5 0-34 2- 0 21- 0 0- 0
1901 (3-4-1) W 11-0 026 Chemawa Indians W 11-0 N2 MAAC L 0-5 N6 Idaho T 0-0 N9 Washington State L 0-16 N12 Whitman L 0-6 N13 Pendleton HS W 12-0 N28 MAAC L 0-17 N30 Pacific W 10-0 Marion Dolph Head Coach 1902 (3-1-3) 0 018 Albany T 0-0 022 Whitman W 6-0 N1 Oregon Med. Sch. W 11-0 N8 OAC T 0-0 N15 Albany T	_		
Head Coach 1902 (3-1-3) O18 Albany T 0-0 O22 Whitman W 6-0 N1 Oregon Med. Sch. W 11-0 N8 OAC T 0-0 N15 Albany T 0-0 N21 Pacific W 70-0	1901 (3-4-1)O26Chemawa IndiansN2MAACN6IdahoN9Washington StateN12WhitmanN13Pendleton HSN28MAAC	L T L W L	0- 5 0- 0 0-16 0- 6 12- 0 0-17
1902 (3-1-3) O18 Albany T 0- 0 O22 Whitman W 6- 0 N1 Oregon Med. Sch. W 11- 0 N8 OAC T 0- 0 N15 Albany T 0- 0 N21 Pacific W 70- 0			
	O18AlbanyO22WhitmanN1Oregon Med. Sch.N8OACN15AlbanyN21Pacific	W W T T W	6- 0 11- 0 0- 0 0- 0 70- 0

War	ren Smith		
Hea	d Coach (4-2-1)		
	Oregon Alumni Albany College	W	6-0 22-0
031 N7	Willamette Washington State	Ŵ	37- 0 0- 0
N14	Washington *OAC	L W	5-6 5-0
N26	MAAC	L	0-12
-	Smith d Coach		
	(5-3) Oregon Alumni	W	20- 0
012 015	Albany	W W	4-0 16-0
022 029	California Stanford	L	0-12 0-35
N12 N19	Washington OAC	W	18-0 6-5
	MAAC	L	0-7
	ce Shorts d Coach		
08	(4-2-2) Oregon Alumni	W	15-5
013 018	California Stanford	T L	0- 0 4-10
029 N4	Chemawa Indians Willamette	W W	
N11 N18		W T	6-0 12-12
	MAAC	L	0-6
Hea	o Bezdek d Coach		
026	(5-0-1) Idaho	W	
N3 N17	Washington	W W	4-0 16-6
N24 N30	MAAC	T W	0-0 8-4
D7 Gor	Whitworth don Frost	W	10- 0
Hea	d Coach		
019	(5-1) Pacific Idaho	W W	
N2	Willamette *OAC	W	21- 5 11- 0 0- 4
N16 N28	Washington MAAC	W	
	ert W. Forbes	vv	10- 0
Hea	d Coach (5-2)		
	Oregon Alumni Willamette	W W	4-0 15-0
031 N7	Idaho Whitman	W	
N14	Washington # OAC	L W	0-15 8- 0
N26	MAAC	W	10- 0
030		w	29-0
N6 N13	MAAC Idaho	L W W	0-3 22-6
	*OAC Washington	L	12- 0 6-20
	Warner d Coach		
1910	(4-1) Oregon Alumni	۱۸/	16-6
015 022 029	Oregon Alumni Puget Sound Idaho	W	10- 6 115- 0 29- 0
	OAC MAAC	W	
		-	5 0

Head 1913 (04 018 025 N1	019 026 N2 N16 N23 + N28	027 N4 N18 N30
Bezdek Coach 3-3-1) Oregon Alumni Bremerton Idaho Willamette OAC	Willamette Whitman Washington State Idaho Washington	(3-2) Vancouver Barracks Washington State Whitman Washington MAAC s Pinkham d Coach
W 4 W 2 L	W L W L W L	W W L L
12-3 13-6 0-10	12- 0 0-20 0- 7 3- 0 14-30 3- 0 7-20	36- 0 6- 0 8- 5 3-29 6-17
Shy Huntin Head Coad 1918 (4-2) 012 MAAC N2 Founda N9 Camp L N16 OAC N23 Califorr D1 Washin 1919 (5-2) 011 MAAC 018 Idaho N1 Washin N8 Washin N15 *OAC N1 Harvard +Rose Bowl 1920 (3-2-1)	1	1917 (4-3) O13 MAAC O20 Washin O27 Idaho Willame N3 Mare Is N17 Califorr N29 #OAC

N15 Washington

N27 MAAC

1914 (4-2-1)

024 Idaho

N21 OAC

1915 (7-2)

N26 MAAC

017

030

02

09

016

023

030

N2

NЗ

07

021

N4

010 Whitman

Washington State

Washington State

Willamette

N14 Washington

MAAC

Idaho

Whitman

Pacific

USC

N20 * OAC

N25 MAAC

1916 (7-0-1)

N25 OAC

N29 MAAC

† Rose Bowl

J1 †Pennsylvania

Willamette

Willamette 014 MAAC

California

Washington

N11 Washington State

L 7-10

W 29-3

W 7-0

W 13-0

W 61-0

L 0-14

W 19-7

W 21-0

W 49-0

W 47-0

W 34-0

W 9-0

W 15-2

W 97-0

W 28-0

W 39-14

W 12-0

W 27- 0 W 27- 0

W 14-0

Т 0-0

0-10

3-3

L T

L 7-16

L 3-28

L 0-19



Washington State

W 14-7



Hea	Huntington d Coach		
N2	(4-2) MAAC Foundation Camp Lewis OAC California Washington	L W W L W	20-3
018 N1 N8 N15 N27 J1	MAAC Idaho Washington Washington State	W W L W	24-13
09 023 030 N13 N20	(3-2-1) MAAC Idaho Stanford Washington OAC USC		7- 0 13- 7 0-10 17- 0 0- 0 0-21
01 08 015 022 N5 N12 N19	(5-1-3) Willamette Pacific Idaho California Washington State MAAC *OAC Hawaii Pearl Harbor	W W T U T W T W W	21- 7 7- 7 0-39 7- 7 21- 7 0- 0 47- 0
	OAC	W W W W W T	0-20 6-3 6-3 27-0 13-0

*Home Games #Portland

Т 0-0

W 13-0

0-6 L

0-28 L L

35-13

13-24 L L 14-15

W 44-0 Т 0-0 9-23 L L 12-29 W 21-13 0-7

L L 0-16

W 7-0

Т

L

L 7-21

L 0-7

L 0-13

W 31-6

W 45-0

L 12-26

W 38-6

W 27-0

W 24-0

W 12-0

W 31-6

W 26-6

W 13-2

W 6-0

W 58-0

W 34-0

W 34-7

W 14-0

W 27-0

W 16-0 W 7-0

6-31

L

L

L 6-20

7-33

0-0

0-16 L

0-19



018 V 027 k N3 V N10 S N24 *0	-4-1) Villamette Pacific Uhitman Jaho Vashington State Stanford JAC Vashington
Head 1924 (4 04 V 011 F 018 S 025 V N1 V N8 K N15 V N22 0	addock Coach -3-2) Villamette 'acific 'acific 'atanford Vhitman Vashington daho Vashington State JAC IAAC
Head 1925 (1 03 M 010 M 017 F 024 C 031 S N14 *C	rd Smith Coach -5-1) MAAC Jaho Pacific ailfornia itanford DAC Vashington
Head 1926 (2 S25 V O2 *F O9 *V O23 S O30 C N13 V	Villamette vacific Vashington vanford zalifornia Vashington State DAC -4-1) infield

01

08

* Pacific

N11 *Oregon State

Pacific

Stanford

Willamette

California

Montana

Honolulu

Stanford

012 *Willamette

026 Washington N2 *UCLA

N16 *Oregon State

Hawaii

Florida

St. Mary's

Hawaii

UCLA

Washington

Oregon State

Western Oregon

N24 Washington

*Idaho

015 # California

029 Stanford

1928 (9-2)

S30

013

020

027

NЗ

N17

N24

N29

D25

1929 (7-3)

S29 * Pacific

019 #Idaho

J1

05

N23

N28

D7

06

W 40- 0 W 35- 7 W 21- 0 T 0- 0 L 7-13 L 3-14 L 0- 6 L 7-26	C.W. Spears Head Coach 1930 (7-2) S15 *Pacific S22 *Willamette S29 *Linfield O4 Drake O18 #Washington O25 *Idaho N8 *UCLA N15 Oregon State N27 St. Mary's	W W W W W W L L	20- 0 51- 0 6- 0 14- 7 7- 0 20- 6 7- 0 0-15 6- 7
$\begin{array}{cccc} T & 0 & 0 \\ W & 20 & 0 \\ L & 13 & 28 \\ W & 40 & 6 \\ W & 7 & 3 \\ L & 0 & 13 \\ T & 7 & 7 \\ W & 7 & 3 \\ L & 0 & 6 \end{array}$	1931 (6-2-2) S20 *Western Oregon S27 *Willamette O3 #Idaho O10 Washington O17 USC O24 North Dakota O31 NYU N14 *Oregon State N21 UCLA N26 St. Mary's	W W W L T W T W L	21- 6 20- 0 9- 0 13- 0 0-53 0- 0 14- 6 0- 0 13- 6 0-16



Prink Callison
Head Coach
1932 (6-3-1)
S23 * Pacific

1932 (6-3-1) S23 * Pacific O1 * Santa Clara O8 # Washington O15 # UCLA O22 Idaho O29 * Gonzaga N5 Oregon State N12 USC N24 St. Mary's D17 Louisiana State	W T L W W L L	26- 6 7- 0 0- 0 7-12 32- 0 13- 0 12- 6 0-33 0- 7 12- 0
1933 (9-1) S23 *Linfield S30 Gonzaga O7 *Columbia O14 Washington O20 *Idaho O28 UCLA N4 *Utah N11 #Oregon State N18 USC N30 St. Mary's	W W W W W W W L	53- 0 14- 0 14- 7 6- 0 19- 0 7- 0 26- 7 13- 3 0-26 13- 7
1934 (6-4) S23 * Gonzaga S30 # UCLA O13 # Washington O20 Idaho O27 Utah N3 * Montana N10 * Oregon State N17 USC N29 St. Mary's D15 Louisiana State	W L W W W W L	13- 0 26- 3 6-16 13- 6 8- 7 13- 0 9- 6 0-33 7-13 13-14

1935 (6-3)		
1930 (0-3) S28 #Gonzaga O5 * Utah O12 #California O19 * Idaho O26 UCLA N9 * Oregon State N16 #Portland N23 Washington	W W L W L W W W	6-33 13- 0 6- 0
D7 St. Mary's	L	0-18
1936 (2-6-1) S25 * Portland O3 USC O10 Stanford O17 # Idaho O24 * Washington St O31 # Washington N7 # UCLA N14 California N21 Oregon State	W L T W	14- 0 0-26 7- 7 13- 0 0- 3 0- 7 0- 7 0-28 0-18
1937 (4-6) S24 UCLA O2 *Stanford O9 Gonzaga O16 USC O23 *Oregon State N6 #Washington St N13 #California N20 Washington N27 U.S. Marines D4 Arizona		7- 6 40- 6 14-34 0-14


1935 (6-3)



1		and a		
		10	1	
dis-	Q	A		5
23	A.	45	100	
2223	1000	100	1	100

Tex Oliver Head Coach

nicuu oou	v 11		
1938 (4-5)			
S24 Washir	ngton State	W	10-2
01 *UCLA		W	14-12
015 Stanfo	rd	L	16-27
022 Fordha	ım	L	0-26
029 *USC		L	7-31
N5 *Idaho		W	19-6
N12 Califor	nia	L	0-20
N19 #Washir	ngton	W	3-0
N26 # Oregor	n State	L	0-14
1939 (3-4-1)			
S30 USC		Т	7-7
07 #Stanfo	rd	W	10-0
014 Califor	nia	W	6-0
021 *Gonza	a	L	7-12
028 UCLA	5	L	6-16
N4 *Washir	ngton State	W	39-0
N11 *Oregor		L	14-19
N25 Washir		L	13-20
	0		



John Warren Head Coach

1942 (2-6) S26 # Navy Pre-Flight O3 Washington State O10 # Washington O24 *Idaho O31 California N7 *UCLA N14 USC N21 Oregon State	L 9-10 L 0-7 L 7-15 W 28-0 L 7-20 W 14-7 L 0-40 L 2-39
Tex Oliver Head Coach 1945 (3-6) S29 Washington O6 *Idaho O13 Oregon State O20 *Washington State O27 UCLA N3 #Washington N10 Washington State N17 California D1 *Oregon State	L 6-20 W 33-7 L 6-19 W 26-13 L 0-12 L 0-7 L 13-20 W 20-13 L 12-13
1946 (4-4-1) S28 * Pacific O5 California O12 * Montana O19 * Washington State O26 Idaho N2 USC N9 # UCLA N16 Washington N23 Oregon State	W 7-6 W 14-13 W 34-0 T 0-0 W 26-13 L 0-43 L 0-14 L 0-16 L 0-13

*Home Games #Portland





Jim Aiken Head Coach 1947 (7-3) S20 *Montana State S27 #Texas

1947 (7-3)S20 * Montana StateS27 # TexasO4 * NevadaO11 UCLAO18 # WashingtonO25 * San FranciscoN1 * IdahoN8 Washington StateN15 StanfordN22 * Oregon State	$\begin{array}{cccc} W & 27\text{-}14 \\ L & 13\text{-}38 \\ L & 6\text{-}13 \\ L & 7\text{-}24 \\ W & 6\text{-}0 \\ W & 34\text{-}7 \\ W & 34\text{-}7 \\ W & 34\text{-}7 \\ W & 12\text{-}6 \\ W & 21\text{-}6 \\ W & 14\text{-}6 \\ \end{array}$
1948 (9-2) S18 *Santa Barbara S25 Stanford O2 Michigan O9 Idaho O16 #USC O23 *Washington State O30 *St. Mary's N6 Washington N12 UCLA N20 Oregon State J1 + Southern Methodist + Cotton Bowl	$\begin{array}{cccc} W & 55-7 \\ W & 20-12 \\ L & 0-14 \\ W & 15-8 \\ W & 8-7 \\ W & 33-7 \\ W & 33-7 \\ W & 14-13 \\ W & 13-7 \\ W & 26-7 \\ W & 10-0 \\ L & 13-21 \\ \end{array}$
1949 (4-6) S16 St. Mary's S24 *Idaho S30 UCLA O8 Washington State O15 *Colorado O22 USC O29 Iowa N5 #Washington N12 California N19 *Oregon State	W 24- 7 W 41- 0 L 27-35 W 21- 0 W 42-14 L 13-40 L 31-34 L 27-28 L 14-41 L 10-20
1950 (1-9) S16 UCLA S23 # California S30 * Montana O7 Idaho O14 * St. Mary's O21 USC O28 * Washington State N4 Washington N11 Colorado N18 # Oregon State	$ \begin{array}{cccc} L & 0-28 \\ L & 7-28 \\ W & 21-13 \\ L & 0-14 \\ L & 13-18 \\ L & 21-30 \\ L & 12-21 \\ L & 13-27 \\ L & 7-21 \\ L & 2-14 \end{array} $



Len Casanova		
Head Coach		
S22 # Stanford S29 * Arizona O6 Pacific O13 # Washington O20 UCLA O27 Washington State N3 * Idaho N10 Boston U. N17 California N24 * Oregon State	L L L	20-27 39-21 6-34 6-63 0-41 6-41 14-13 6-35 26-28 7-14
1952 (2-7-1) S20 UCLA S27 # Nebraska O4 Idaho O11 # California O18 Washington O25 * Montana N1 * Pacific N8* Washington State N15 Stanford N22 # Oregon State	L L T L	6-13 13-28 20-14 7-41 0-49 14-14 6-14 6-19 21-20 19-22
1953 (4-5-1) S19 Nebraska S26 Stanford O3 * UCLA O10 Washington State O17 # Washington O24 * San Jose State O31 # USC N7 * Idaho N14 California N21 * Oregon State	L L W W	20-12 0- 7 0-12 0- 7 6-14 26-13 13- 7 26- 6 0- 0 0- 7
1954 (6-4) S18 Idaho S25 # Stanford O2 * Utah O9 California O16 # USC O23 * San Jose State O30 Washington N6 UCLA N13 * Washington State N20 Oregon State	L W L W L W L W	
	1951 (2-8) S22 # Stanford S29 * Arizona 06 Pacific 013 # Washington 020 UCLA 027 Washington State N3 * Idaho N10 Boston U. N17 California N24 * Oregon State 1952 (2-7-1) S20 UCLA S27 # Nebraska 04 Idaho 011 # California 018 Washington 025 * Montana N1 * Pacific N8 Washington State N15 Stanford N22 # Oregon State 1953 (4-5-1) S19 Nebraska S26 Stanford 03 * UCLA 010 Washington State 017 # Washington 024 * San Jose State 031 # USC N7 * Idaho N14 California N21 * Oregon State 1954 (6-4) S18 Idaho S25 # Stanford 026 * Stanford 03 * UCLA 010 Washington State 017 # Washington N24 * San Jose State 031 # USC	Head Coach 1951 (2-8) S22 # Stanford L S29 * Arizona W 06 Pacific L 013 # Washington L 020 UCLA L 027 Washington State L N3 * Idaho W N10 Boston U. L N17 California L N24 * Oregon State L 1952 (2-7-1) S20 S20 UCLA L S27 # Nebraska L O4 Idaho W O11 # California L N17 Stanford W N22 # Oregon State L N25 * Montana T N1 * Pacific L N8 Washington State W N12 # Oregon State L 013 * Washington State L 010 Washington State W 010 Washington State W 017 # Washington State W 017 # Washington L 024 * San Jose State W </th

S17 S23 O1 O8 O15 O22 O29 N5 N12 N19	(6-4) Utah USC #Washington *Colorado #California Arizona *Idaho Washington State Stanford *Oregon State	W 14-13 L 15-42 L 7-19 L 6-13 W 21-0 W 46-27 W 25-0 W 35-0 L 7-44 W 28-0
S22 S29 O6 O13 O20 O27 N3 N10 N17 N24	(4-4-2) Colorado *Idaho UCLA Washington *Stanford Pittsburgh California *Washington State #USC Oregon State	W 35-0 W 21-14 L 0-6 L 7-20 L 7-21 L 7-14 W 28-6 T 7-7 W 7-0 T 14-14
S21 S28 O5 O12 O19 O26 N2 N9 N16 N23 J1	# Pittsburgh # UCLA * San Jose State Washington State * California Stanford # Washington USC * Oregon State + Ohio State	W 9-6 L 3-6 W 21-0 W 26-0 W 14-13 W 24-6 W 27-26 L 6-13 W 16-7 L 7-10 L 7-10
+ F	Rose Bowl	
S20 04 011 018	(4-6) * Idaho Oklahoma # USC * Washington State California Washington * Stanford UCLA Oregon State Miami, Fla. (8-2)	W 27-0 L 0-6 W 25-0 L 0-6 L 6-23 L 0-6 W 12-0 L 3-7 W 20-0 L 0-2
S19 S26 O3* O9 O17 O24 O31 N7 N14 N21	Stanford * Utah Washington State San Jose State # Air Force # Washington Idaho # California Washington State * Oregon State	W 28-27 W 21- 6 W 14- 6 W 35-12 W 21- 3 L 12-13 W 45- 7 W 20-18 W 7- 6 L 7-15
S17 S24 O1 O8 O15 O22 O29 N5 N12 N19 D17	 (7-3-1) * Idaho Michigan Utah * San Jose State * Washington State California Washington # Stanford # West Virginia Oregon State + Penn State iberty Bowl 	$\begin{array}{cccc} W & 33-6 \\ L & 0-21 \\ W & 20-17 \\ W & 33-0 \\ W & 21-12 \\ W & 20-0 \\ L & 6-7 \\ W & 20-6 \\ T & 14-14 \\ L & 12-41 \\ \end{array}$

1961 (4-6) S23 *Idaho S23 Vah 07 Minnesota 014 #Arizona 021 *San Jose State 028 #Washington N4 Stanford N11 Washington State N18 Ohio State N25 *Oregon State 1962 (6-3-1) S22 Texas S29 *Utah 06 *San Jose State 013 Rice 020 Air Force 027 Washington N3 # Stanford N10 *Washington State	W 51-0 L 6-14 L 7-14 L 6-15 W 21-6 W 7-6 W 19-7 L 21-22 L 12-22 L 2-6 L 13-25 W 35-8 W 14-0 W 31-12 W 35-20 T 21-21 W 28-14 W 28-10
N17 Ohio State N24 Oregon State 1963 (8-3)	L 7-26 L 17-20
S21 # Penn State S28 Stanford O5 West Virginia O12 * Idaho O19 Arizona O26 # Washington N2 * San Jose State N9 Washington State N16 # Indiana N30 * Oregon State D31 + So. Methodist + Sun Bowl	L 7-17 W 36-7 W 35-0 W 41-21 W 28-12 L 19-26 L 7-13 W 21-7 W 28-22 W 31-14 W 21-14
1964 (7-2-1) S19 * Brigham Young S26 # Pittsburgh O3 Penn State O10 Idaho O17 * Arizona O24 Washington O31 # Stanford N7 * Washington State N14 Indiana N21 Oregon State	W 20-13 W 22-13 W 22-14 W 14-8 W 21-0 W 7-0 L 8-10 T 21-21 W 29-21 L 6-7
1965 (4-5-1) S18 Pittsburgh S25 Utah O2 * Brigham Young O9 Stanford O16 # Air Force O23 # Washington O30 * Idaho N6 Washington State N13 # California N20 * Oregon State	W 17-15 W 31-14 W 27-14 L 14-17 T 18-18 L 20-24 W 17-14 L 7-27 L 0-24 L 14-19
1966 (3-7) S17 Oklahoma S24 * Utah O1 * San Jose State O8 # Stanford O15 Air Force O22 Washington O29 Idaho N5 * Washington State N12 Arizona State N19 Oregon State	L 0-17 L 14-17 L 7-21 W 7-3 W 17-6 L 7-10 W 28-7 L 13-14 L 10-14 L 15-20

*Home Games #Portland

13-21

13-17

0-21

0-30

0-26

31-6

6-28

17-13

14-17

10-14

7-28

12-28

6-21

3-0

23-8

14-6

13-20

27-13

8-36

19-41

28-17

0-28

25-24

34-36 13-60

22-7

58-14

17-17

10-13

7-10

57-16

31-24

16-20

10-33

28-13

41-40

49-13

10-7

23-25

46-35

22-22

9-24

7-34

36-29 17-38

7-35

28-23

23-21

34-14

21-31

23-14

10-17

29-30



| 1980 (6-3-2)



Jerry Frei Head Coach

Head Coach	
1967 (2-8)S16CaliforniaS23*ColoradoS30UtahO7*Ohio StateO14*WashingtonO21*IdahoO28USCN4Washington StateN11StanfordN18<*Oregon State	L L L W L W L
S21ColoradoS28* StanfordO5Ohio StateO12WashingtonO19* IdahoO26* UtahN2* USCN9* Washington StateN16CaliforniaN23Oregon State	L L W W L U L L
1969 (5-5-1)S20UtahS27StanfordO4Washington StateO11*San Jose StateO18Air ForceO25*WashingtonN1*IdahoN8*ArmyN15*UCLAN22*Oregon StateN29Hawaii	W L W L L W T L L W
1970 (6-4-1) S12 # California S19 Illinois S26 * Stanford O3 * Washington State O10 UCLA O17 * Idaho O24 * USC O31 Washington N7 * Air Force N14 Army N21 Oregon State	W L L W W W L W T L
1971 (5-6) S11 Nebraska S18 * Utah S25 Stanford O2 Texas O9 USC O16 * Washington O23 * San Jose State O30 Washington State N6 Air Force N13 * California N20 * Oregon State	



Dick Enright Head Coach

1972 (4-7)					
S9	Missouri	L	22-24		
S16	* Arizona	W	34-7		
S23	Oklahoma	L	3-68		
S29	UCLA	L	20-65		
07	Washington	L	17-23		
014	* Washington State	L			
021	* Stanford	W			
028	*USC	L			
N4	California	L			
N11			27-2		
N18	Oregon State	W	30-3		
1973	3 (2-9)				
S15	* Arizona State	L	20-26		
S22	Air Force	L	17-24		
S29	* Utah	L	17-35		
06	Michigan	L	0-24		
013	* California	W	41-10		
020	USC	L			
027	* Washington	W	58-0		
NЗ	Washington State	L	14-21		
N10		L	7-27		
N17	Stanford	L			
N24	* Oregon State	L	14-17		



Don Read Head Coach

пса			
1974	(2-9)		
S14	Nebraska	L	7-61
S21	* Air Force	W	27-23
S28	Utah	W	23-16
05	Northwestern	L	10-14
012	California	L	10-40
019	*USC	L	7-16
026	Washington	L	0-66
N2	*Washington State	L	16-21
N9	UCLA	L	0-21
N16	* Stanford	L	9-17
N23	Oregon State	L	16-35
	-		

S13 S20 S27 O4	Washington State *UCLA		7-62 0-5 7-10 17-27 7-34 3-17 18-7 26-14 17-50 30-33 14-7
1976 S11 S18 S25 O2 O9 O16 O23 O30 N6 N13 N20	Washington *Washington State UCLA	W L L L L	17- 3 0-53 21-13 27- 9 10-27 0-41 7-14 22-23 0-46 17-28 23-14



Rich Brooks Head Coach

1977 (2-9) S10 Georgia L 16-27 S17 Texas Christian W 29-24 S24 *Wisconsin L 10-22 01 Stanford L 10-20 08 * Washington L 0-54 015 USC L 15-33 Louisiana State 022 17-56 L Washington State L 20-56 029 *UCLA 3-21 N5 L N12 *California 16-48 L N19 *Oregon State W 28-16 1978 (2-9) Colorado 7-24 S9 L S16 *USC 10-37 L * Texas Christian 10-14 L S23 S30 Wisconsin 19-22 L 07 L 18-21 California 014 *Brigham Young 16-17 L 021 Washington L 14-20 028 *Washington State W 31-7 L 21-23 N4 UCLA N11 *Arizona L 3-24 W 24-3 N25 Oregon State 1979 (6-5) S8 Colorado W 33-19 S15 Michigan State L 17-41 S22 *Washington L 17-21 S29 Purdue 7-13 L 06 * California W 19-14 013 Arizona L 13-24 W 17-9 020 * Air Force Washington State 027 W 37-26 Stanford W 16-7 N10 N17 *UCLA 0-35 L N24 *Oregon State W 24-3

	S6 S13 S20 S27 O11 O18 O25 N1 N8 N15 N22	Washington California * USC * Nevada-Las Vegas * Washington State UCLA Oregon State Arizona State		34-10 6-31 7-7 32-9
	S5 S12 S19 S26 O10 O17 O24 O31 N7 N14 N21	(2-9) Fresno State Kansas * Pacific * Washington Arizona State * Arizona * Air Force * UCLA Washington State Stanford * Oregon State (2-8-1)		16-23 10-19 34- 0 3-17 0-24 14-18 10-20 11-18 7-39 3-42 47-17
and the second se	S4 S11 S18 S25 O2 O16 O23 O30 N6 N20 N27	* Arizona State * San Jose State * Fresno State Washington USC California * Notre Dame UCLA * Washington State * Arizona Oregon State	$ \begin{matrix} \bot \\ W \\ W \\$	
いたのないないであるとなったないのである	S3 S10 S24 O1 O8 O15 O22 O29 N5 N12 N19	(4-6-1) * Pacific Ohio State * Houston San Jose State * California Arizona * Washington Washington State * UCLA Stanford * Oregon State		34-44 24-17 19-10 3-32 7-24 13-24
	S8 S15 S22 S29 O6 O13 O20 O27 N3 N10 N17	(6-5) * Long Beach State * Colorado California * Pacific Arizona * USC Washington * Washington State UCLA * Arizona State Oregon State (5-6)	W W W L	21-14
	A31 S14 S21 S28 O5 O19 O26 N2 N16 N23 N29	(5-6) Washington State Colorado * Stanford Nebraska * Washington * California San Diego State * San Jose State Arizona * Oregon State USC (at Tokyo)	$\mathbb{V} \sqcup \mathbb{V} \sqcup \mathbb{L} \sqcup \mathbb{V} \mathbb{V} \sqcup \mathbb{V} \sqcup \mathbb{V} \sqcup \mathbb{V}$	42-39 17-21 45-28 0-63 13-19 24-27 49-37 35-13 8-20 34-13 6-20

*Home Games #Portland

176 · 2006 Football Guide



1986 (5-6)S6San Jose StateS13*ColoradoS20*ArizonaS27NebraskaO4USCO11*Arizona StateO18*StanfordO25WashingtonN15*Washington StateN22Oregon State1987 (6-5)	W 21-14 W 32-30 L 17-41 L 14-48 L 21-35 L 17-37 L 7-41 L 3-38 W 27-9 W 27-17 W 49-28	199 A3 S 7 S14 S2 S26 O 5 O 1 O 2 N9 N1 N2 199
1967 (0-5) \$12 Colorado \$19 Ohio State \$26 *San Diego State 03 *Washington 010 *USC 017 UCLA 024 Stanford 031 *California N7 Arizona State N14 Washington State N21<*Oregon State	W 10-7 L 14-24 W 25-20 W 29-22 W 34-27 L 10-41 L 10-13 L 6-20 L 13-37 W 31-17 W 44-0	S4 S13 S20 S27 O4 O1 O1 O25 N8 N1 N22 D20
S10 * Long Beach State S17 Washington State S24 * Stanford O1 San Diego State O8 USC O15 * Idaho State O22 * Washington O29 * Arizona State N12 Arizona N19 Oregon State D 3 Hawaii	W 49-0 W 43-28 W 7-3 W 34-13 L 14-42 W 52-7 W 17-14 L 20-21 L 6-16 L 27-41 L 10-21 L 17-41	+ 199 S5 S12 S19 S20 01 01 02 03 N7 N7
1989 (8-4) S9 * California S16 lowa S23 Stanford S30 * Arizona O7 * Washington State O14 Washington O21 Arizona State O28 * Long Beach State N4 Brigham Young N11 UCLA N18 * Oregon State D16 + Tulsa + Independence Bowl	W 35-19 W 44-6 L 17-18 W 16-10 L 38-51 L 14-20 W 22-7 W 52-10 L 41-45 W 38-20 W 30-21 W 27-24	N2 D29 199 S2 S1 S18 S28 O2 O9 O23 O30 O31 N6 N13
1990 (8-4)S8* San Diego StateS15* IdahoS22ArizonaS29* Brigham YoungO6* Utah StateO13WashingtonO20* Arizona StateO27* StanfordN3* UCLAN10CaliforniaN17Oregon StateD29 + Colorado State+ Freedom Bowl	W 42-21 W 55-23 L 17-22 W 32-16 W 52-7 L 17-38 W 27-7 W 31-0 W 28-24 L 3-28 W 6-3 L 31-32	N20 D3 + 200 S2 S9 S10 S23 S30 O1 O2 O22 N4 N1
1991 (3-8) S7 *Washington State S14 Texas Tech S21 Utah S28 *USC O5 *New Mexico State O12 California O26 Washington N2 *Stanford N9 Arizona State N16 UCLA N23 *Oregon State	W 40-14 W 28-13 L 17-24 L 14-30 W 29-6 L 7-45 L 7-29 L 13-33 L 21-24 L 7-16 L 3-14	N18 D29 +

1996 (6-5) A31 Fresno State S 7 *Nevada S14 *Colorado State S21 Washington State S28 Arizona State	W W L L	30-27 44-30 35-28 44-55 27-48	ot
05 *UCLA 012 Stanford 026 *Washington N9 *Arizona N16 *California N23 Oregon State	L L W W	22-41 24-27 14-33 49-31 40-23 49-13	ot
1997 (7-5) S4 *Arizona S13 Nevada S20 *Fresno State S27 Stanford O4 *Washington State O11 *UCLA O18 *Utah O25 USC N8 Washington N15 Arizona State N22 *Oregon State D20 +Air Force +Las Vegas Bowl 1000 (0, 4)	$\otimes \otimes \square \square \square \otimes	16-9 24-20 43-40 49-58 13-24 31-39 31-13 22-24 31-28 31-52 48-30 41-13	ot
1998 (8-4) S5 *Michigan State S12 Texas-El Paso S19 *San Jose State S26 *Stanford O10 Washington State O17 UCLA O24 *USC O31 Arizona N7 *Washington N14 *Arizona State N21 Oregon State	$\mathbb{W} \mathbb{W} \mathbb{W} \mathbb{W} \mathbb{W} \mathbb{U} \mathbb{W} \mathbb{L} \mathbb{W} \mathbb{U} \mathbb{W} \mathbb{W} \mathbb{U} \mathbb{W} \mathbb{W} \mathbb{U} \mathbb{W} \mathbb{W} \mathbb{W} \mathbb{W} \mathbb{W} \mathbb{W} \mathbb{W} W$	48-14 33-26 58-3 63-28 51-29 38-41 17-13 3-38 27-22 51-19 41-44	ot 2ot
D25 +Colorado +Aloha Bowl	L	43-51	201
1999 (9-3) S2 Michigan State S11 *Texas-El Paso S18 *Nevada S25 *USC O2 Washington O9 UCLA O23 Arizona O30 *Arizona State N6 *Washington State N13 California N20 *Oregon State D31 +Minnesota +Sun Bowl		20-27 47-28 72-10 33-30 20-34 29-34 44-41 20-17 52-10 24-19 25-14 24-20	3ot
2000 (10-2) S2 *Nevada S9 Wisconsin S16 *Idaho S23 *UCLA S30 *Washington O14 USC O21 *Arizona O28 Arizona State N1 *California N18 Oregon State D29 +Texas +Holiday Bowl	$\mathbb{Z} = \mathbb{Z} \otimes $	36-7 23-27 42-13 29-10 23-16 28-17 14-10 56-55 27-24 25-17 13-23 35-30	2ot ot

ot	1992 (6-6) S5 *Hawaii S12 Stanford S19 *Texas Tech S26 *Nevada-Las Vegas O3 *Arizona State	L L W W	7-21 16-13 59-6
ot	010 USC 017 *Washington 031 Washington State N7 *California N14 *UCLA N21 Oregon State D31 + Wake Forest + Independence Bowl	L L W L W L	10-32 3-24 34-17
ot	1993 (5-6) S4 Colorado State S11 * Montana S25 Illinois O2 California O9 * USC O16 Arizona State O23 Washington O30 * Washington State N6 Arizona N13 * Stanford N20 * Oregon State	W W L W L	13-7 41-42 13-24 45-36 6-21 46-23 10-31
ot 2ot	1994 (9-4) S3 * Portland State S10 Hawaii S17 * Utah S24 * Iowa O1 USC O8 Washington State O15 * California O22 * Washington O29 * Arizona N 5 * Arizona State N12 Stanford N19 Oregon State J2 + Penn State + Rose Bowl	W W W W	16-36 16-34 40-18 22-7 7-21 23-7 31-20 10-9 34-10 55-21 17-13



Mike Bellotti Head Coach
Head Coach

1995 (9-3)					
S 2 Utah	W	27-20			
S 9 * Illinois	W	34-31			
S16 UCLA	W	38-31			
S23 *Stanford	L	21-28			
07 * Pacific	W	45-7			
O14 California	W	52-30			
O21 *Washington State	W	26-7			
028 * Arizona State	L	24-35			
N4 Washington	W	24-22			
N11 Arizona	W	17-13			
N18 *Oregon State	W	12-10			
J1 + Colorado	L	6-38			
+Cotton Bowl					

S1 S8 S22 S29 O6 O13 O20 O27 N3 N10 D1 J1	Utah State Arizona California * Stanford Washington State * Arizona State	W W W W L W W W W	31-28 24-10 24-22 38-21 63-28 48-7 42-49 24-17 42-24 21-20 17-14 38-16
A31 S7 S14 S21 05 012 019 026 N2 N9 N16 N23 D30	* Fresno Štate * Idaho * Portland State Arizona UCLA * Arizona State * USC * Stanford Washington State	W W W W L L W	58-21 41-0 31-14 31-30 42-45 33-44 41-14 21-32
A30 S6 S13 S20 S27 O5 O11 O25 N1 N8 N15 N22 D31	Arizona * Michigan * Washington State Utah Arizona State * Stanford Washington * California UCLA	W W W L L L W L W	10-42 21-17 31-13
S11 S18 S25 O2 O9 O16 O23 O30 N6 N13 N20	Oklahoma *Idaho *Arizona State Washington State *Arizona Stanford *Washington California *UCLA Oregon State	L W W	24-30 7-31 48-10 13-28 41-38 28-14 16-13 31-6 27-28 26-34 21-50
S1 S10 S17 S24 O1 O8 O15 O22 N5 N13 N19 D29	* Fresno State * USC Stanford Arizona State * Washington Arizona * California	W W W W	

*Home Games #Portland

+Holiday Bowl

HOMECOMING



Year	Date	Opponent	Score	BOWL	TRADITION	I: OREGON	HAS IT!
2005	(N 5)	California	W, ot 27-20	A total of 56	of the 117 NCAA	I-A schools earne	d postseason berths
2004	(016)	Arizona	W, 28-14				schools in the country
2003	(025)	Stanford	W, 35-0		O anna anna ann in 1	a bowl game in the	
2002	(026)	USC	L, 33-44	to make at least 1	2 appearances in a	a bowi game in the	last TO years.
2001	(020)	Stanford	L, 42-49				
2000	(021)	Arizona	W, 14-10				
1999	(030)	Arizona State	W, 20-17				
1998	(024)	USC	W, 17-13	TEAMO			
1997	(018)	Utah	W, 31-13	I EAIVIS II		OF THE LAST 17	TEARS (2)
1996	(N 9)	Arizona	W, 49-31		Florida State	Michigan	
1995	(028)	Arizona State	L, 35-24		89 Fiesta 90 Blockbuster	89 Rose 90 Gator	
1994	(N 5)	Arizona State	W, 34-10		91 Cotton	91 Rose	
1993	(030)	Washington State	W, 46-23		92 Orange	92 Rose	
1992	(N 7)	California	W, 37-17		93 Orange	93 Hall of Fame	
1991	(N 2)	Stanford	L, 33-13		94 Sugar 95 Orange	94 Holiday 95 Alamo	
1990	(N 3)	UCLA	W, 28-24		96 Sugar	96 Outback	
1989	(028)	Long Beach State	W, 52-10		97 Sugar	97 Rose	
1988	(029)	Arizona State	L, 21-20		98 Fiesta	98 Citrus	
1987	(031)	California	L, 20-6		99 Sugar	99 Orange	
1986	(018)	Stanford	L, 41-7		00 Orange 01 Gator	00 Citrus 01 Citrus	
1985	(N 2)	San Jose State	W, 35-13		02 Sugar	02 Outback	
1984	(013)	USC	L, 19-9		03 Orange	03 Rose	
1983	(N19)	Oregon State	Т, 0-0		04 Gator	04 Rose	
1982	(N 6)	Washington State	L, 10-3	TE 4.140			
1974	(N 2)	Washington State	L, 21-16	TEAMS	IN BOWLS 16 O	F THE LAST 17 \	EARS (4)
1973	(N10)	UCLA	L, 27-7	Florida	Nebraska	Ohio State	Tennessee
1972	(014)	Washington State	L, 31-14	89 Freedom	89 Fiesta	89 Hall of Fame	89 Cotton
1971	(N13)	California	L, 17-10	91 Sugar	90 Citrus	90 Liberty	90 Sugar
1970	(N 7)	Air Force	W, 46-35	92 Citrus 93 Sugar	91 Orange 92 Orange	91 Hall of Fame 92 Citrus	91 Fiesta 92 Hall of Fame
1969	(N15)	UCLA	L, 13-10	94 Sugar	93 Orange	93 Holiday	93 Citrus
1968	(N 8)	Washington State	W, 27-13	95 Fiesta	94 Orange	94 Citrus	94 Gator
1967	(N18)	Oregon State	L, 14-10	96 Sugar	95 Fiesta	95 Citrus	95 Citrus
1966	(N 6)	Washington State	L, 14-13	97 Citrus	96 Orange	96 Rose	96 Citrus
1965	(030)	Idaho	W, 17-14	98 Orange 99 Citrus	97 Orange 98 Holiday	97 Sugar 98 Sugar	97 Orange 98 Fiesta
1964	(N 7)	Washington State	T, 21-21	00 Sugar	99 Fiesta	00 Outback	99 Fiesta
1963	(N30)	Oregon State	W, 31-14	01 Orange	00 Alamo	01 Outback	00 Cotton
1962	(N10)	Washington State	W, 28-10	02 Outback	01 Rose	02 Fiesta	01 Citrus
1961	(N25)	Oregon State	L, 6-2	03 Outback 04 Peach	02 Independence 03 Alamo	03 Fiesta 04 Alamo	02 Peach 03 Peach
1960	(015)	Washington State	W, 21-12	05 Outback	05 Alamo	05 Fiesta	03 Peach 04 Cotton
1959	(N21)	Oregon State	L, 15-7	oo oulouok	007110110	00110014	04 Ootton
1958	(018)	Washington State	L, 6-0				
1957	(N23)	Oregon State	L, 10-7				
1956	(N10)	Washington State	T, 7-7	TEAMO		TEAMO	
1955	(N19)	Oregon State	W, 28-0	TEAMS IN			IN BOWLS
1954	(N13)	Washington State	W, 26-14	15 OF THE LAS	T 17 YEARS (1)	14 OF THE LA	ST 17 YEARS (2)
1953	(N21)	Oregon State	L, 7-0	Miami, Fl	a.	Colorado	Virginia
1952	(N 8)	Washington State	L, 19-6	89 Sugar		89 Orange	89 Citrus
1951	(N24)	Oregon State	L, 14-7	90 Cottor		90 Orange	90 Sugar
1950	(021)	USČ	L, 30-21	91 Orang 92 Sugar		91 Blockbuster 92 Fiesta	91 Gator
1949	(N19)	Oregon State	L, 20-10	93 Fiesta		93 Aloha	93 Carquest 94 Independence
1948	(023)	Washington State	W, 33-7	94 Orang		94 Fiesta	95 Peach
1947	(N22)	Oregon State	W, 14-6	96 Carqu		95 Cotton	96 Carquest
1946	(012)	Montana	W, 34-0	98 Micror	n PC	96 Holiday	98 Peach
1942	(N 7)	UCLA	W, 14-6	99 Gator 00 Sugar		98 Aloha 99 Insight.com	99 Micron PC 00 O'ahu
1941 1940	(N29) (N 9)	Oregon State UCLA	L, 12-7 W, 18-0	01 Rose		01 Fiesta	02 Continental Tire
				02 Fiesta		02 Alamo	03 Continental Tire
1939	(N11)	Oregon State		03 Orang		04 Houston	04 MPC Computers
1938 1937	(N 5) (023)	Idaho Oregon State	W, 19-6 L, 14-0	04 Peach 05 Peach		05 Champs Spor	ts 05 Music City
1937				0010401			
	(024)	Washington State	L, 3-0				
Record: 28 vs. Air Ford				TEAMS	IN BOWLS 13 O	F THE LAST 17 Y	'EARS (4)
vs. Arizona							
vs. Arizona	State: 2-2-0			Notre Dame			orgia
vs. Californ	iia: 2-2-0			89 Orange 90 Orange	89 Independence 90 Freedom		Peach Independence
vs. Idaho: 2				91 Sugar	92 Independence		Florida Citrus
vs. Long B	each State: 1-(0-0		92 Cotton	94 Rose		Peach
vs. Montan				93 Cotton	95 Cotton		Outback
	State: 3-10-1			94 Fiesta 95 Orange	97 Las Vegas 98 Aloha		Peach Outback
	se State: 1-0-0)		95 Orange 97 Independ			Outback Oahu Classic
vs. Stanfor				98 Gator	00 Holiday		Music City
vs. UCLA:				00 Fiesta	01 Fiesta	98 Outback 02	Sugar
vs. USC: 1				03 Gator 04 Insight	02 Seattle 03 Sun		Capital One Outback
vs. Utah: 1		7.0		04 Insight 05 Sugar	05 Holiday		Sugar
	gton State: 6-7 ning Disbanded			05 Fiesta		J.	-
	muu usoanded	1 1 9 / 1 - 0 1					

*Homecoming Disbanded 1975-81 #Oregon did not field team 1943-44 because of World War II

TEAMS IN BOWLS EACH OF THE LAST 17 YEARS (2)

Florida State	Michigan
89 Fiesta	89 Rose
90 Blockbuster	90 Gator
91 Cotton	91 Rose
92 Orange	92 Rose
93 Orange	93 Hall of Fame
94 Sugar	94 Holiday
95 Orange	95 Alamo
96 Sugar	96 Outback
97 Sugar	97 Rose
98 Fiesta	98 Citrus
99 Sugar	99 Orange
00 Orange	00 Citrus
01 Gator	01 Citrus
02 Sugar	02 Outback
03 Orange	03 Rose
04 Gator	04 Rose

TEAMS IN BOWLS 16 OF THE LAST 17 YEARS (4)

Florida 89 Freedom 91 Sugar 92 Citrus 93 Sugar 94 Sugar 95 Fiesta 96 Sugar 97 Citrus 98 Orange 99 Citrus 00 Sugar 01 Orange 02 Outback	Nebraska 89 Fiesta 90 Citrus 91 Orange 92 Orange 93 Orange 94 Orange 95 Fiesta 96 Orange 97 Orange 98 Holiday 99 Fiesta 00 Alamo 01 Rose 02 Independence	Ohio State 89 Hall of Fame 90 Liberty 91 Hall of Fame 92 Citrus 93 Holiday 94 Citrus 95 Citrus 96 Rose 97 Sugar 98 Sugar 00 Outback 01 Outback 02 Fiesta 03 Fiesta	Tennessee 89 Cotton 90 Sugar 91 Fiesta 92 Hall of Fame 93 Citrus 94 Gator 95 Citrus 96 Citrus 97 Orange 98 Fiesta 99 Fiesta 90 Cotton 01 Citrus 02 Peach
00 Sugar	99 Fiesta	00 Outback	99 Fiesta
01 Orange	00 Alamo	01 Outback	00 Cotton
03 Outback	02 Independence	03 Fiesta	02 Peach
04 Peach	03 Alamo	04 Alamo	03 Peach
05 Outback	05 Alamo	05 Fiesta	04 Cotton

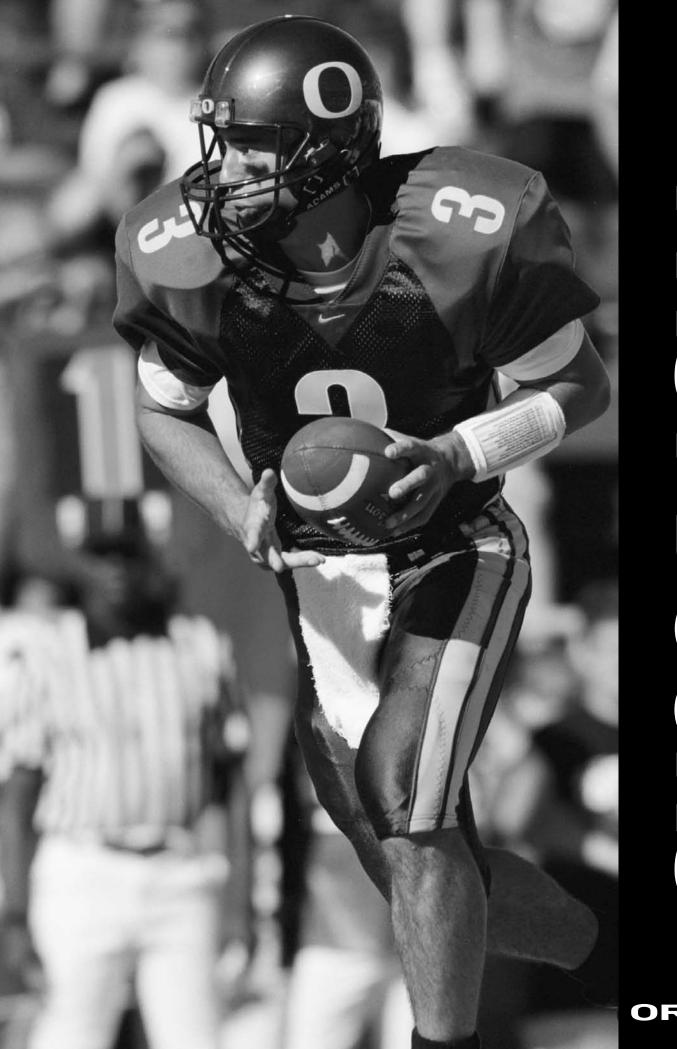
TEAMS IN BOWLS

Miami, Fla.
89 Sugar
90 Cotton
91 Orange
92 Sugar
93 Fiesta
94 Orange
96 Carquest
98 Micron PC
99 Gator
00 Sugar
01 Rose
02 Fiesta
03 Orange
04 Peach

Colorado	Virginia
89 Orange	89 Citrus
90 Orange	90 Sugar
91 Blockbuster	91 Gator
92 Fiesta	93 Carquest
93 Aloha	94 Independence
94 Fiesta	95 Peach
95 Cotton	96 Carquest
96 Holiday	98 Peach
98 Aloha	99 Micron PC
99 Insight.com	00 O'ahu
01 Fiesta	02 Continental Tire
02 Alamo	03 Continental Tire
04 Houston	04 MPC Computers
05 Champs Sports	05 Music City

TEAMS IN BOWLS 13 OF THE LAST 17 YEARS (4)

Notre Dame	Oregon	Penn State	Georgia
89 Orange	89 Independence	89 Holiday	89 Peach
90 Orange	90 Freedom	90 Blockbuster	91 Independence
91 Sugar	92 Independence	91 Fiesta	92 Florida Citrus
92 Cotton	94 Rose	92 Blockbuster	95 Peach
93 Cotton	95 Cotton	93 Citrus	97 Outback
94 Fiesta	97 Las Vegas	94 Rose	98 Peach
95 Orange	98 Aloha	95 Outback	99 Outback
97 Independence	99 Sun	96 Fiesta	00 Oahu Classic
98 Gator	00 Holiday	97 Citrus	01 Music City
00 Fiesta	01 Fiesta	98 Outback	02 Sugar
03 Gator	02 Seattle	99 Alamo	03 Capital One
04 Insight	03 Sun	02 Capital One	04 Outback
05 Sugar	05 Holiday	05 Orange	05 Sugar
05 Fiesta			-



L OREGON



Notable Oregon Standouts




Steve Barnett (1960-62) — Oregon's two-time All-American and three-time All-Coast lineman was one of the primary benefactors for Mel Renfro and Bob Berry, helping the Ducks establish a school record for total offense in 1960 (3,671 yards)...Looms as one of the program's only two standouts (along with Joey Harrington) ever to receive All-America honors on the field as well as in the classroom, and equally adept on both offense and defense...Drafted in the second round

by Chicago in 1963, concluded two-year professional career in 1964 with Washington.



J.W. Beckett (1913-16) — The exceptional halfback and defensive tackle co-captained Oregon team that beat Pennsylvania for the school's lone Rose Bowl victory as a senior, before proceeding to do the same the following year for the Mare Island Marines...The 185-pound Portland (Washington High School) standout was enshrined into the National Football Foundation and College Hall of Fame before inducted into the inaugural class of Oregon's Athletic Hall of Fame in 1992...The retired brigadier general was assigned

to the football coaching staff at Naval Academy in the late 1920s and named to Rutgers' football hall of fame as a player-coach in 1972.




Bob Berry (1962-64) — Guided Oregon to threestraight winning seasons for the first time in more than 25 years as well as its first post-season triumph (Sun Bowl) in 46 seasons...The school's first quarterback ever to record back-to-back 1,000-yard seasons passing completed collegiate career accumulating 4,543 yards total offense as well as 4,297 yards and 39 touchdowns passing...The 1964 first-team All-American endured a nine-year NFL career with Minnesota and Atlanta


after being drafted in the 11th round by Philadelphia, throwing for 9,197 yards and 64 touchdowns ...Inducted into the state of Oregon Sports Hall of Fame in 1987, was a member of the university's Athletic Hall of Fame inaugural class of 1992.




Mario Clark (1972-75) — Oregon's first true freshman defensive back ever to make his collegiate debut in the starting lineup also became the Pac-8's first freshman to earn conference defensive player of the week accolades... Accumulated 13 interceptions for 64 yards during a collegiate career highlighted by earning first-team all-conference honors (1975) as well as Senior Bowl defensive player-of-the-game acclaim...The 18th player chosen in the 1976 NFL draft started eight seasons in




Buffalo, earning a spot on the league's all-rookie team before completing pro career with a Super Bowl championship in San Francisco in 1985...NFL tenure punctuated by totalling 26 interceptions.



Tom Drougas (1969-71) — Earned first-team All-America honors his senior year while blocking for the likes of Dan Fouts and Bobby Moore (Ahmad Rashad), helping pave the way for Pac-8's individual rushing leader...Also named to conference's all-academic team while blocking for a contingent which led the league in passing his junior year...The five-year NFL veteran made professional stops in Baltimore, Denver, Kansas City and Miami after being the 22nd player chosen in the 1972 NFL draft.



Dan Fouts (1970-72) — Oregon's 1972 MVP, became school's first quarterback to eclipse the 2,000 single-season passing yards barrier...Set no fewer than 19 school records, including total offense (5,871), passing yards (5,995) and touchdown passes (37)...Drafted in the third round by San Diego in 1973, enjoyed a stellar 14-year professional career, passing for 43,040 yards and 254 touchdowns...Established NFL records for most 300-yard games (51) and 3,000-yard seasons (6)...One of only three pro quarterbacks to throw for more than 40,000 yards during a career, set eight NFL records and 42 team marks before retiring in 1987...The 1982 NFL MVP played in six Pro Bowls before being inducted into NFL Hall of Fame in July 1993...Named to state of Oregon's Sports Hall of Fame as well as university's Athletic Hall of Fame.



Russ Francis (1973) — Regarded as one of NFL's most prolific tight ends of his time despite lettering in football at Oregon only one season...Suffering a broken leg during Oregon's 1972 season, returned following year to catch 31 passes for 495 yards and four TDs...The 1973 all-league honoree was selected 16th in the 1975 NFL draft by New England...Retired in 1989 following a 14-year career with the Patriots and San Francisco...The four-time Pro Bowl selection compiled 5,262 yards, 393 catches and 40 touchdowns in his career and was a member of the 49ers' 1985 Super Bowl champions.



Vince Goldsmith (1977-80) — The defensive tackle's 5-foot-11, 230-pound stature didn't serve as an obstacle — it only proved to make his feats that more amazing...The two-time first-team all-conference choice not only looms as school's only defensive lineman ever to receive the Morris Trophy as league's top lineman (1980), he was included as part of Oregon's all-time team in 1995 by the Register-Guard...The 1980 Associated Press second-team All-American completed his career recording 281 tackles, including 34 tackles for loss...Posted 13 tackles in his collegiate debut as a true freshman starter...Parlayed best statistical season as a sophomore, accumulating 87 tackles (62 unassisted) and 14 tackles for losses...The Tacoma, Wash., prep standout excelled as a two-sport phenom in the high school and collegiate ranks, emerging from the nation's No. 1-ranked high school shot putter to a NCAA championships qualifier who remains sixth on Ducks' all-time list (63-10 1/4)...Follow-ing his collegiate career, enjoyed 10-year tenure in the Canadian Football League with Saskatchewan, Calgary, Tornoto and Hamilton, earning league's most outstanding rookie award in 1981...Inducted into Oregon Hall of Fame in 2002.



Joey Harrington (1998-01) — Graduated as one of most prolific athletes in school history, becoming Ducks' first Heisman Trophy finalist (4th) ever...Completed collegiate career third on school ledger in passing (6,911 yards), total offense (7,121 yards) and TD passes (59), yet biggest legacy is that as a winner..."Captain Comeback" accumulated 11-2 record in games Oregon trailed or tied in the fourth quarter...The two-year starter's 25-3 (.893) verdict as a starter also remains unmatched in school history...The second-team All-American on the field and first-team Verizon Academic All-America pick in the classroom, became Pac-10's first quarterback ever to lead his team to three bowl victories (1999 Sun, 2000 Holiday and 2002 Fiesta) as he willed Oregon to its highest national ranking in history (2nd AP and USA Today/ESPN)...Final collegiate stats for the 2001 Pac-10 offensive player of the year emphasized efficiency as he completed 512 of 928 attempts (.552) while throwing only 23 interceptions compared to 59 touchdowns...Not only accounted for more touchdowns running, passing and receiving (78) than any other Oregon player, scored more points (108) than any other quarterback in school wards in one parterback is first reaching unatterback in school one points (108) than any other quarterback in one parterback in one part

history...The third overall player chosen in the 2002 NFL draft became Detroit's first rookie quarterback to throw for over 300 yards in one game (309 against Minnesota)...Traded to Miami before the 2006 season, enters fifth year having completed 986 of 1802 passes (54.7%) for 10,242 yards and 60 touchdowns.



C.A. Huntington (1914-16) — Better known as Shy, the Ducks' 1917 Rose Bowl hero stymied Pennsylvania with four interceptions, a 15-yard touchdown pass and ran for another score...Earned first-team All-America and all-Pacific Coast Conference acclaim his final year before becoming the first individual to both play and coach the same school in the Rose Bowl...Guided his alma mater to a one-point setback in the 1920 classic while accumulating a 26-12-6 ledger in six seasons at the Oregon helm...A member of the Register-Guard's all-time Oregon team, was inducted into the Rose Bowl Hall of Fame in 1992, followed by the Duck's Athletic Hall of Fame the following year.



Hollis Huntington (1916, 1918-19) — One of the few standouts to play in three Rose Bowls, pacing Oregon's running attack during his three-year stint...Also teamed with his brother in the defensive secondary in the 1917 post-season classic before playing for him in the 1920 contest...Ran 122 yards for the Ducks in a losing cause to Harvard after rushing for over 100 yards and earning player-of-the-game honors while leading the Mare Island Marines to victory in the 1918 contest...Was enshrined into the Rose Bowl Hall of Fame in 1992 prior to earning an invitation into the Ducks' Athletic Hall of Fame in 1994.

Alphonse "Tuffy" Leeman (1932) — Playing at Oregon only one year, achieved greatest fame as post-collegian after transferring to George Washington...Still considered among finest athletes to come out of Wisconsin (Superior), was a second round pick by the New York Giants in the inaugural 1936 NFL draft...The MVP of the '36 College Football All-Star game led the NFL in rushing as a rookie with 830 yards on 206 carries...Inducted into the NFL Hall of Fame in 1978 after named all-NFL in 1936 and '39, accumulated 3,142 yards rushing, 2,324 passing (16 TDs) and 442 receiving yards during eight-year NFL career...One of 11 New York Giants to have jersey (#4) retired...Died Jan. 19, 1979.



John Kitzmiller (1927-30) — Deemed the "Flying Dutchman" for his spectacular tackles despite weighing only 165 pounds, the two-time all-Pacific Coast Conference offensive and defensive back earned second-team All-America honors his final year...Scoring 14 touchdowns throughout his collegiate career, also doubled as team's kicker, converting 13 PATs...Assisted Ducks to a 23-7 record while he was in the lineup, with Oregon losing both contests that he missed with a broken leg...Spending one season in the NFL with the New York Giants in 1931 before returning for a four-year stint as an assistant coach at his alma mater, he was named to the National Football Foundation and College Football Hall of Fame in 1969.



Jake Leicht (1945-47) — The two-time all-Pacific Coast Conference choice led the league in scoring (56) and rushing (630) his final year while running for 1,253 yards in three seasons...Earned All-America accolades in 1945 and picked up the Hoffman Award the same year as the Ducks' most outstanding player...In addition to pacing the West Coast in rushing in 1947, Oregon's former single-season and career interceptions and punt returns record-holder led the country in interceptions (10) in 1945...Chosen in the NEL draft by Washington in 1946.

eighth round of the NFL draft by Washington in 1946.




Derek Loville (1986-89) — Oregon's career rushing (3,296) and scoring (272) leader became school's first player to pace Ducks' rushing attack four straight seasons, assisting program to first post-season bid in 26 years...Also holds school records for career touchdowns (45) and all-purpose yardage (5,223)...One of only four players in school history to run for more than 1,200 yards in a single season, generated 100 yards or more on the ground 11 times...The 10-year NFL veteran accumulated 1,674 yards rushing and 16

touchdowns after breaking in with Seattle as a free agent in 1990, with stops also in San Francisco, Denver and St. Louis...Enjoyed best professional season in 1995, running for 723 yards and tying team record with 10 TDs for 49ers...Also tied for fifth in NFL history for most one-season catches by a back (87).



John McKay (1948-49) — Overshadowed by his coaching prowess, spending nine seasons as an Oregon aide (1950-58) and 16 years as USC head coach (1960-75), still owns Oregon career per-carry record (6.1 avg.)...The Purdue transfer led Ducks in scoring (48 points) for the Pacific Coast Conference co-champions his first year...Initiated illustrious coaching career immediately following playing days, tutoring alma mater's career rushing leader....Migrated as Trojans' assistant (1959) before beginning head coaching run that culminated in four national championships and national coaching accolades (1972)...Coached Tampa Bay in the NFL for nine seasons (1976-84), earning NFL




OREGON

coaching honors his first year...Inducted into National Football Foundation and College Hall of Fame (1987), West Virginia's sports Hall of Fame (1992) and three-time Oregon honoree (1993, '94 and '95).

Mike Mikulak (1931-33) — First gaining notoriety as a bruising fullback, "Iron Mike" attracted All-America acclaim his final year when adding defense to his resume...Spearheaded 1933 Pacific Coast Conference co-champions who won nine of 10 games, shutting out five foes...The first-team All-American (1933) and two-time all-conference selection earned a spot on the Register-Guard's all-time Oregon contingent.... Recognized as an all-Pro fullback for Chicago Cardinals in 1935, cut short a three-year NFL career to complete his education at his alma mater and serve as an assistant coach (1937-40).



Chris Miller (1983-86) — The Pac-10's first quarterback to receive consecutive first-team all-league honors in 16 years set no fewer than 13 Oregon records...Threw for 42 touchdowns and 6,841 yards as a collegian while connecting on 60.7 percent of his passes...Selected 13th overall by Atlanta in the 1987 NFL draft, led the Falcons to the playoffs in 1991 and was a Pro Bowl selection after throwing for 3,103 yards and 26 touchdowns during the regular season...Completed 10-year professional career with Denver in 1999 following a three-year hiatus, accumulating 19,320 yards and 123 touchdowns with Atlanta, the Los Angeles/St. Louis Rams and the Broncos.



Alex Molden (1992-95) — Few players have made the impact as the four-year honoree who broke into the starting lineup in his first game as a redshirt freshman...Accumulated 206 career tackles and 11 interceptions while opening 44 outings...The two-time first-team all-conference choice culminated collegiate career earning first-team All-America honors, and was central component for defenses which fueled school's Rose and Cotton Bowl berths...The seven-year NFL veteran has posted 252 tackles, 45 assists and 12 interceptions for New Orleans (1996-2000) and San Diego (2001-02) since being rewarded as the 11th pick in the 1996 draft before signing as a free agent with Washington in 2003.



Bill Musgrave (1987-90) — Recognized as the central figure responsible for initiating the most prosperous era in Oregon history...School's career record-holder (passing and total offense) remains as one of six quarterbacks in league history to throw for 8,000 yards and 60 or more TDs...Led Ducks to their first bowl appearance in 26 years (1989), surpassing school standards for single-season passing yardage (3,081) and TDs (22)...Accumulated 8,343 yards passing while completing 57.3 percent of his attempts, including 489 yards passing at BYU...The first-team all-conference quarterback (1990) also was selected GTE Academic All-American of the Year...Drafted in the fourth round by Dallas before embarking on six-year NFL career with San Francisco and Denver...Following his playing career, served NFL coaching stints with Oakland (1997), Philadelphia (1998) and Carolina (1999-2000) before returning to the collegiate scene as offensive coordinator at the University of Virginia (2001-02)...Returned to the NFL as offensive coordinator at Jacksonville in 2003.



Bob Newland (1968-70) — Oregon's 1970 MVP completed collegiate career as school's most prolific receiver ever, accumulating 125 receptions, 1,941 yards and 13 touchdowns...The first-team Pac-8 all-league and All-America choice looms as the Ducks' last player to lead league in receiving (67 catches, 1,123 yards) his senior year...Drafted in the seventh round by New Orleans in 1971, accumulated 124 catches for 1,877 yards and eight TDs in five seasons before retiring in 1975...Selected as university's top student-athlete in 1971, was the recipient of school's top alumni award (Leo Harris Award) in 1991 before earning his way into Oregon's Athletic Hall of Fame in 1994.



Haloti Ngata (2002-05) — Completed his collegiate career as one of Oregon's most dominant defensive linemen of all time before the first-round NFL draft choice departed school following his junior year . . . The school's first consensus All-American in more than four decades was voted the Pac-10's co-defensive player-of-the-year as well as the recipient of the Morris Trophy as it's top defensive lineman in 2005 . . . Also one of three Outland Trophy finalists (nation's top interior lineman) as well as among the final five for the Bronko Nagurski Trophy (nation's outstanding defensive player) . . . Leading the conference's interior linemen in tackles (61) his final year, he became the Ducks' first defensive lineman to be named team MVP in 18 seasons . . . Capped his tenure with 151 tackles and a school-record seven blocked kicks. Included was a single-game high 14 tackles (11 unassisted) vs. California (11/5/05) . . . The school's highest defensive line draft choice ever was taken with the 12th pick by the Baltimore Ravens.



Ahmad Rashad (1969-71) — Few players will every match the exploits of Bobby Moore, who established Oregon singlegame (249), season (1,211) and career (2,306) rushing records, as well as one-season (54) and career (131) receptions pinnacles...Established no fewer than 14 school records and was the only player to lead the Pac-8/Pac-10 Conference in scoring (1969-70) from two different positions (RB, WR)...The 1971 first-team all-conference and All-America choice was the fourth pick in the 1972 NFL draft by St. Louis, where he was selected to the NFC all-Rookie team...His 10-year NFL career culminated with a six-year stint in Minnesota and one Super Bowl appearance (1977)...The four-time Pro Bowl honoree accumulated 495 receptions for 6,831 yards and 44 touchdowns.



Mel Renfro (1961-63) — One of school's top two-sport All-Americans, accumulating 1,540 yards rushing and 141 points during football career while finishing second in 1962 NCAA 120-yard high hurdles...The former Portland (Jefferson High School) great departed Oregon owning minimum of four gridiron records and two on the track...Enjoyed 14 illustrious seasons with Dallas after chosen in second round of the 1964 NFL draft, retiring in 1977...Made Pro Bowl appearances in each of first 10 seasons while selected All-Pro five times and playing in four Super Bowls...The Cowboys' all-time leader in kickoff returns (26.4 avg.) and interceptions (52) has been commemorated for achievements by the state of Oregon (1983), college football (1986) the University of Oregon (1992), the Portland Interscholastic League (1995) and the NFL (1996).



George Shaw (1951-54) - The two-sport All-American (football and baseball) not only set Oregon's single-season


passing record (1,358 yards) and the Pacific Coast Conference total offense record (1,536) in 1954, he led the country in interceptions (13) his first year and total offense his last...Still owns school's single season and career interceptions (18) pinnacle...Passed for 3,088 yards and 17 touchdowns in addition to rushing for 420 yards and nine scores in his career...Was the No. 1 pick in the 1955 NFL draft by Baltimore,

accumulating 5,829 yards passing and 41 touchdowns in seven season with the Colts, New York Giants, Minnesota and Denver...Inducted into Oregon's Athletic Hall of Fame in 1992.



Jim Shanley (1955-57) — A three-year starter on both sides of the football, led the Ducks in scoring, rushing and receiving various seasons throughout collegiate tenure...Ranked 10th in the country in rushing as a sophomore (711)...Completed career as Oregon's all-time rushing leader (1,887) in addition to compiling 3,188 all-purpose running yards and 144 points...The all-Pacific Coast Conference choice earned Oregon's most valuable player honors for '58 Rose Bowl contingent...Playing in the NFL

for one season with Green Bay, was inducted into Oregon Athletic Hall of Fame in 1994.







Akili Smith (1997-98) — School's one-season passing leader (3,763 yards and 32 TDs) culminated his brief Oregon tenure earning Pac-10 offensive player-of-the-year plaudits as a senior...Ranks third in league history for touchdown tosses in one season and surpassed the 400-yard passing pinnacle more than any other player (3) in school annals...Racked up 5,148 yards passing, 5,515 yards of total offense and 45 touchdowns in two seasons before rocketing to the third pick in the 1999 NFL draft by Cincinnati...Exited the college ranks by throwing for 456 yards in a Aloha Bowl setback to Colorado...Completed 215 of 461 passes for 2,212 yards and five TDs in four seasons (22 appearances/17 starts) with the Bengals.



Jim Smith (1965-67) — A two-time Pacific-8 all-conference pick and 1967 first-team All-American, led Oregon with three interceptions in 1967...Allowed opposition only 22 catches as a junior...Also an outstanding kick returner, which aided in his selection as team's most valuable player his final season...The 12th overall choice in the 1968 NFL draft, played one season with Washington.




Norm Van Brocklin (1947-48) — Originating Oregon's quarterback legacy, tabbed the school's all-time OB by the Register-Guard...Twice paced the Pacific Coast Conference in passing (1,010 yards in 1948) and punting once (40.1 avg., 1947), ending with 1,949 yards passing..."The Dutchman" led Ducks to their first bowl game in 29 years and 16 wins in 21 games, throwing for 145 yards in the 1949 Cotton Bowl...The 1948 All-American was picked in the fourth round of the 1949 NFL draft by Los Angeles, accumulating 23,611 yards, 173 touchdowns and a 42.9-yard punting average in 12 seasons...The league's three-time passing champion and two-time punting leader led the Rams (1949-57) and Philadelphia (1958-60) to league titles, claiming MVP honors his final year... Proceeded to coach 13 more season with Minnesota (1961-67) and Atlanta (1969-74)... Inducted into the National Football Foundation and College Hall of Fame, Pro Football Hall of Fame and the university's Athletic Hall of Fame.



Kenny Wheaton (1994-96) — Few players have been more revered for one play but few Oregon cornerbacks were any better...Returned 97-yard interception for a touchdown against Washington as a redshirt freshman (1994) to secure the win that catapulted Ducks to their first Rose Bowl berth in 37 years...The two-time second-team All-American and '96 team MVP led the Pac-10 in interceptions as a sophomore (7) before leading team in tackles (73) his junior year...Drawing all-conference acclaim each of his three seasons, the 1996 first-team all-league standout ended his collegiate career with 205 tackles (135 unassisted) and 16 interceptions before becoming first player in program's history to opt for the NFL draft early...The 1997 third-round pick of the Dallas Cowboys played in 22 games over three seasons (1 start, 44 tackles, 1 interception, 2 recovered fumbles) before injuries intervened...Played with Detroit of the Arena Football League in 2002 before signing with Toronto in the Canadian Football League in 2003.



Dave Wilcox (1962-63) — The Boise Junior College transfer made his mark on the collegiate level as an interior lineman despite catching four passes for 57 yards as an end his junior year...Earned third-team All-Coast honors as a senior while named the Ducks' most improved player, yet gained his greatest share of notoriety at the next level...Played a key role in Oregon's Sun Bowl victory in 1963 and was named most valuable lineman in the 1964 Hula Bowl...Drafted in the third round of the NFL draft by San Francisco, accumulated 13 interceptions during an illustrious 11-year professional career in which he played in seven Pro Bowls and was selected all-NFL on five occasions...Earning his way into the University of Oregon Hall of Fame in 1993, he was inducted into the NFL Hall of Fame on July 29, 2000.



Gary Zimmerman (1980-83) — The premier offensive lineman in Oregon history as well as one of the NFL's all-time greats completed his collegiate career by being named the Pac-10's top offensive lineman his senior year...The first-team all-conference and All-Coast choice also earned the rare distinction of receiving league player-of-the-week accolades following a 1983 win over California...The 12-year NFL veteran and seven-time Pro Bowl selection was named to the all-NFL first team on five occasions after breaking into the professional ranks with a two-year stint in the USFL...The 1997 NFL offensive lineman of the year accumulated a string of 169 consecutive starting assignments before retiring from the Broncos with a Super Bowl win following the 1998 season.



Α Abbey, William 1945-46-47 Adams, Jim 1998-99-00-01 Adams, John 1952 Adolph, D. 1927 Afuvai, Darce 1996 Aguirre, Marco 1997-98 Agyeman, Kwame 2004-05 Aiken, James Jr. 1948 Aitkenhead, Greg 1984-85 Akerman, Rich 1969-70-71 Aleman, Rich 1969-70-7 Albright, Farrell 1952-53 Ale, Leroy 1986-87-88-89 Aleman, Cy 2000-01 Allen, Derek 1994-95-96 Allen, Jeff 1989-90-91 Allen, Keith 2001-02-04 Allison, Michael 1992-93 Allman, Howard 1951 Alstock, Francis 1921 Alstock, Francis 1921 Altenhofen, Greg 1958-59 Amato, Tony 1935-36-37 Amundson, Allan 1999-00-01-02 Amunsen, Fred 1914 Anderson, Bob 1948-49-50 Anderson, Christian 1993-94-95-96 Anderson, Jim 1970-71 Anderson Kevin 1978-79 Anderson, Louis 1923-24-25 Anderson, Louis 1923-24-25 Anderson, Maurice 1971-72-73 Anderson, Robert 1945 Anderson, Toh 1959-60-61 Anderson, Ted 1951-52-53 Anderson, Thurman 1969-70-71 Anderson, Stan 1917-18-19 Anderson, Steve 1937-39 Anderson, Williams 1945 Andrews, Justin 2003-04-05 Andrews, Mark 1968-69-70 Andrews, Mark 1966-69 Angell, H.D. 1898-99 Arbuckle, Dick 1959-60 Arca, Ron 1979 Archer, Dan 1965-66 Archer, Sam 1986-88 Archer, Woodward 1928-29 Armendariz, Wiokuwa 1928-29 Armendariz, Mike 1998 Arnold, LeFrancis 1971-72-73 Arnspiger, O. 1905-06-07 Arriaran, Jim 1978-79 Arroyo, Jose 2001-02 Arroyo, Jose 2001-02 Aschbacher, Darrel 1957-58 Ashcom, Richard 1940-41-42 Asher, Jeremy 1992-93-94-95 Ashworth, Robert 1951 Atiyeh, Victor 1942 Austin, Charles 1954-55-56 Austin, Jeff 2000



Baack, Steve 1980-81-82-83 Babb, Mike 1978-79-80 Babbs, O.B. 1991-1982 Bachtold, Paul 1977-78 Back, W. 1934 Baguio, Joe 1990-91 Bailey, Ken 1923-24-25 Bailey, Orulle 1930-31-32 Bailey, Steve 1970-71 Bailey, Steve 1970-71 Bailey, Steve 1970-71 Bailey, Steve 1970-71 Bailey, Troy 1992-93-94-95 Bain, Lu 1961-62-63 Baldwin, Bob 1994-95-96 Bandison, Romeo 1990-91-92-93 Barber, Manning 1952 Barber, Marnitg 1952 Barker, Brent 1996-97-98-99 Barker, Gary 1997-98-99-00 Barnes, Derrick 1993-94-95-96 Barnes, Emery 1950-52-53 Barnes, Enery 1950-52-53 Barnes, Mike 1966

Barnett, Steve 1960-61-62 Bartels, Bob 1942 Bartholemy, Wayne 1946-47-48 Bartlett, Ken 1914-16 Bassett, Bob 1985-86 Bates, Jackie 2004-05 Bates, Ralph 1930 Bates, Willie 1951 Battle, Larry 1971 Bauer, Greg 1974-75-76 Bauge, Paul 1959-60-61 Bauge, Paul 1959-60-61 Bauman, Rashad 1997-98-00-01 Bausley, Dondre 1989 Bautista, James 1988-89-90-91 Beckt, Josh 1998-99 Beckett, Josh 1998-99 Beckett, Juk 1913-14-15-16 Beekley, Bruce 1976-77-78 Belden, Matt 1994 Bellsle, Mike 2001 Bell, Genore 1946-47-48-49 Beliste, Mike 2001 Bell, George 1946-47-48-49 Bennett, George 1974-75-76 Bentley, Arleigh 1936-37 Berg, Ant 1917-18-19 Berg, Ron 1962-63 Berkich, Mike 1978-79-80-81 Berrie, Leonard 1952-53 Berry, Beh 1062, 62, 64 Berrie, Leonard 1952-53 Berry, Bob 1962-63-64 Berry, Chandler 1936 Berry, John 1939-40 Berry, Latin 1986-87-88-89 Berwick, Jim 1946-47-48 Beyer, Tim 1976-77-78 Bidrug, ER. 1898 Bidrugil Losh 1005-06-07-00 Bidings, E.K. 1898 Bidwell, Josh 1995-96-97-98 Billups, Harry 1979-81-82-83 Binns, Marques 2002-03-04 Birden, J.J. 1984-85-86-87 Bisharat, Charles 1979-80 Bishop, C.K. 1932-33 Bishop, C.M. 1897-98-99 Bishop, Richard 1934-35 Bjork, Delbert 1934-35-36 Bjork, Delbert 1934-35-36 Blackwell, Howard 1990 Blackwell, Howard 1990 Blake, Merle 1918-19 Blakey, Mike 1985-86-87-88 Blanchard, Tom 1967-69-70 Blanchard, 10m 1967-69-70 Bland, Todd 1982-83-84-85 Blasher, Willie 1977-78 Blatchey, Ray 1942 Bledsoe, Gordon 1979-80-81 Blenkisop, Robert 1938 Blenkisop, Robert 1938 Bliss, Jackson 1923-24-25 Boatright, Scot 1987-88-89-90 Bobbitt, Howard 1932-33 Bodner, Steve 1940-41-42 Boice, Jed 1997-99-00 Bolliger, Mike 1971-72-73 Bond, Deane 1945 Bond, Deane 1945 Bondelie, Ken 1974 Bonney, J. 1895 Boqua, Bud 1948-49 Borba, Tony 1985-86 Borcher, William 1941 Bowerman, William 1931-32 Bowie, Bud 1990-91 Boyd, Frank 1940-41 Boyd, Jerome 2005 Bracher, Charles 1936-37-38 Braddock, Robert 1935-36 Bradley, Chuck 1971 Bradey, Chuck 1971 Bradshaw, Robert 1912-13 Brandenberg, Everett 1918-19 Branson, Jeff 1994-96 Brantley, Peter 1987-88-89-90 Brauner, Bill 1968-70 Breaid, Dennis 1937 Brenn, Bruce 1956-57 Brethauer, Monte 1950-51-52 Brewer, Matt 1995-96 Brock, Matt 1985-86-87-88 Brock, Matt 1985-86-87-88 Brooks, Brady 1989 Brooks, Todd 1999 Brosterhous, Greg 1971 Brosterhous, Jon 1978-79-80-81 Brosterhous, Jon 1978-79-80-81 Brothers, Bob 1988-90-91 Brouchet, Steve 1975-76 Brown, Ben 1960-61 Brown, Brian 1990-91-93 Brown, Dick 1946 Brown, Don 1982-83-85-86 Brown, Donald 1942 Brown, Eugene 1972-73-75-76 Brown, Jerry 1996-98 Brown, John 1955-56 Brown, Mark 1986

Brown, Reggie 1980-81 Brown, Rutherford 1920-21-22

Brown, Steve 1979-80-81-82 Browne, Al 1929

Bruce, Mickey 1960-61 Brundage, Mike 1964-65-66 Brust, Ray 1996-97-99 Bryan, Rudy 1976-77-78 Bryant, Kenny 1977-78 Bryant, Raymond 1913-15 Bryant, Raymond 1913-15 Bryson, R.S. 1895-96 Buettner, Steve 1969-70-71 Buller, John 1966 Burleck, Dennis 1976-77 Bunker, Steve 1964-65-66 Burke, J.O. 1924 Burleson, Paul 1961-63 Burnell, George 1926-27-28 Burnett, Len 1958-60 Burns, Ken 1981 Burwell, Sean 1990-91-92-93 Busch, Louis 1946 Bussey, Mark 1981 Butksvich, Louis 1940 Byler, Horace 1922 Byrd, Desmond 1994-95-96-97 Byrne, John 1982-83-84-85



Cabrera, D.J. 1991-92-93-94 Cabs, Ed 1991 Cadenasso, Don 1963 Cadenasso, Jim 1938-39 Cafferty, Tom 1976-77 Calderwood, James 1949-50 Callier, Michael 1999-00 Callison, Everett 1961 Callison, Prink 1920-21-22 Callison, Prink 1920-21-22 Campbell, Cogs 1922-23 Campbell, Leroy 1951-54 Carrey, Jordan 2003 Carey, Robert 1950 Cargill, Duane 1960-61-62 Cartson, Pete 1972 Cartales, Harry 1964-65-66 Carter, Clarence 1925-26-27 Catter, Ken 1972-73 Carter, Ken 1972-73 Carter, Ross 1934-35 Carter, Ross 1964-35 Carter, Ross 1964-66 Carter, Shirley 1929 Casey, Tim 1963-64-65 Cash, Theodore 1951 Cashin, Carl 1975 Cashin, Carl 1975 Cason, Wendell 1981-82-83-84 Castle, Brian 1980-81-82 Castle, Eric 1989-90-91-92 Causey, Don 1963 Cespedes, Jan 1986-87 Chambers, Corey 1999-00-01-02 Chance, Chad 1998-99 Chandler, B. 1908 Chandler, Ben 1910-11-12 Chandler, W. 1906 Chandler, W. 1906 Chandler, W. 1906 Chapman, Norm 1955-56-57 Chapman, T.J. 1918-19 Chapman, W.H. 1921-22-23 Chappell, George 1928 Cheney, Erik 2003 Cherry, Tony 1984-85 Cheuvront, Aaron 1998 Chriss, Mike 1974-75-76-77 Christensen, Dave 1983 Christensen, George 1928-29-30 Chrobot, Ed 1947-48-49 Churchill, Jim 1975-76 Chung, Patrick 2005 Clark, Dan 1977-78 Clark, Jack 1964-65 Clark, Mario 1972-73-74-75 Clarke, Dudley 1907-08-09 Clarke, H. 1931-32-33 Clay, Dennis 1980-81-82 Clayton, Stephen 2001-02-03 Clemens, Kellen 2003-04-05 Clerin, Hugh 1921 Clesceri, Joe 1959-60 Clifford, Kealii 1991 Clough, Rich 1977-78

Cobb, Charley 1970 Cochran, Reanous 1954-55-56 Codding, Clarence 1934-35 Codson, R.M. 1980 Colbert, Austin 1928-29-30 Coleman, Donald 1978-79 Coleman, J.R. 1895-96 Coleman, J.R. 1895-96 Coleman, Lionel 1969-70 Coleman, Llonel 1959-70 Coles, LaSalle 1928 Collins, Brian 1992-93-94-95 Collins, LaCorey 1997-99-00 Collinsworth, David 1989-90-91-92 Colinisworth, David 1989-90-5 Colvin, Cameron 2004-05 Conner, Andy 1988-89-90-91 Conners, Jack 1972-73 Cook, George 1917-18-19 Cook, Melvin 1975-76-77 Cook, Sam 1913-15 Cook, Sanny 1999-00 Cooper, Jason 1997-98-99 Cooper, Tim 1985-86-87 Core, Grant 1983 Corey, Buck 1961-62-63 Cornell, Anson 1913-15-16 Cosgrove, Chris 1978-79-81-82 Cossman, Jim 1914-15-16 Cota, Chad 1991-92-93-94 Cotto, Al 1998-99 Couch, Ray 1917-18-19 Countryman, Jack 1950 Covington, Jerome 1978-79 Coyle, David 1995 Crabtree, Jack 1955-56-57 Crabtree, Tom 1955-56 Cramer, Mark 1974-75-76-77 Cress, Scott 1965-66-67 Crish, Tony 1940-41-42 Crites, Ronald 1945 Crites, Ronald 1945 Crowell, Dean 1914-15-16 Crowley, Rich 1967 Crowston, Kyle 1991-92 Crump, David 1995-96 Cuffel, Hal 1950 Culligan, Kevin 1973-74-75 Cullp, David 1983-84 Culwell, Val 1940-41-42 Cummins, Jeff 1990-92 Curmins, Jeff 1990-92 Cunningham, Gunther 1966-67-68 Cuppoletti, Bruno 1932-33 Curran, Tom 1991-92-93 Curris, Lynn 1951 Curtis, Lynn 1951 Cusano, David 1986-87-88-89 Cuttrell, Dave 1994




D Dairy, Rory 1988-89-90 Dale, Derick 1976-77-78 Dalgleish, D. 1918-19 Daly, Dan 1977 Daly, Seaton 1994-95-96-97 Dames, George 1966-67-68 Daniels, Chester 1948 Daniels, Gary 2001-02 Daniels, Gay 2001-02 Daniels, Roger 1956-59 Daugherty, Richard 1950 Davenport, Richard 1950 Davenport, Richard 1951 Davis, Don 1977-80-81 Davis, Gary 1964-65 Davis, Sharrod 2005 Davis, Sharrod 2005 Davis, Tod 1970 Day, J. 1923 Day, Tim 2002-03-04-05 Deadwiler, Derick 1992-93 Dean, Lowell 1962-63-64 DeBisschop, Bobby 1983-84-85-86

DeCourcey, Keith 1947-48 Decourcey, Keith 1947-48 Deeds, Cameron 1942 DeLaGrange, Michael 2002-03-04 Del Biaggio, Bill 1960-61-62 Delegato, Mike 1978-79-80-81 Del.eon, Pat 1989 Dennis, Kirk 1986-87-88 Denton, Carl 1911 DePalo, Ryan 2004-05 Deskin, C. 1945 Devarona, Dave 1965 deVires, Stefan 1996-97-98 Diederichs, George 1950-51-52 DiFonzo, Mike 1992-93 Dills, W. 1925 Dion, Terry 1977-78-79 Dittman, David 2004-05 Dixon, Dick 1960-61-62 Dixon, Dick 1960-61-62 Dixon, Dick 1960-61-62 Dixon, Dick 1960-61-62 Dixon, Homer 1925-26-27-29 Doerr, Kurtis 1999-00 Donnell, Gerald 1935 Donnell, Steve 1972-73-74 Donnerberg, Joe 1994-95-96 Donovan, Walter 1945-46 Dornig, Dale 1983-84 Dorsey, Quin 1999-01-03 Dotur, Steve 1977-73-71 Dorsey, Guin 1999-01-03 Dotur, Steve 1972-73-74 Donovan, Walter 1945-46 Dornig, Dale 1983-84 Dosty, Quin 1999-01-03 Dotur, Steve 1977-71 Dragisch, Matt 2005 Drake, Bill 1969-70-71 Drougas, Tom 1969-70-71 Droughs, Reuben 1998-99 Dudley, G. 1917 Dudlsy, G. 1917 Dudlsy, G. 1917 Dudlsy, Craig 2002 Duman, Les 1974-75-76 Dunham, Harold 1960-51-52 Dunlay, William 1941-42 Dunning, Elliott 1984-87 Durado, Tim 1977-78-79 Durbin, Dan 1973 Dyer, Roy 1939-40-41 Dykes, Curt 1988-89



E Eagle, Alex 1932-33-34 Eaglin, Ray 1965 Earl, V.D. 1901-02-03-04-05 Earle, Garrett 1978-80 East, Kaon-Jabbar 1995-96 Eastburn, Greg 1976 Ecklund, Brad 1946-47-48 Edmundson, J. 1896 Edwards, Fic: 1995-96-97-98 Edwards, Teirel 1990-91-92 Edwards, Terrell 1990-91-92 Edwards, Thomas 1950-51 Ehret, Frank 1974 Eichinger, Jon 1986-87 Eldart, Don 1950 Elliott, Charles 1941-42-46 Elliott, Eric 1984-85-86-87 Elliott, Thomas 1952 Ellist, Tim 1980-81-82 Elms, Arlan 1964-65-66 Elshire, Neil 1978-79 Emami, Arash 1937-38-39 Engistrom, Frank 1937-38-39 Engistrom, John 1935-36 Erdley, John 1920-39-31 Erickson, Leroy 1942 Ermini, Lary 1975-76 Ervin, Carl 1950 Estes, W. 1934-35-36 Eustace, Alan 1971 Evenson, Matt 2005



Faaeteete David 2004-05 Farmer, Teddy 1974 Farrar, Edward 1934-35-36 Farris, J.R. 1912 Farwell, Joe 1989-90-91-92 Favroth, Charles 2002-03-04 Feeley, A.J. 1999-00 Fell, Bill 1959 Feil, Bill 1959 Fenton, Carl 1910-11 Feola, Craig 1976-77 Fergus, Scott 1998-99 Ferry, Vince 1990-91-92 Fico, Randy 1977-78 Fife, Jason 2002-03 Figoni, Jim 1970-71-72 Figueras, Jaiya 1994-95-96-97 Figures, Joe 1978-79-80-81 Filipe, Victor 2004-05 Finicle, Tim 1979-80 Finley, James 2005 Finzer, Phil 2001-02 Fish, Dave 1957-58 Fitchet, Monte 1961-63 Fitzgerald, John 1987-88-89-90 Floberg, Matt 2001-02-03 Fluke, Dave 1963 Fooladi, Manoochehr 1971 Ford, Dwight 1979-80-81-82 Ford, J. 1899 Forsta, Eril 1929-30-31 Forster, Joey 2000-01-02 Foskett, Bob 1965-66 Foskett, William 1936-36-38 Fouts, Dan 1970-71-72 Fouts, Mike 1976 Frankel, Josh 1972-73 Frankel, Josh 1997-99-00 Franklin, Jim 1967-68-69 Frary, Howard 1946 Fraser, Sandy 1957-58-60 Frease, Don 1969-70-71 Freiter, Zack 1998-99-00-01 Freeman, Dave 1972-73-74 Freissel, F.M. 1905 Frizzle, P.T. 1902-03 Frye, Gardner 1932-33-34 Fury, Con 1933-34 Fury, Patrick 1936

G

Gaechter, Mike 1961 Gaffney, Walter 1953-54 Gagnon, Roy 1932-33-34 Gaiser, Rich 1982-83-84 Gammon, David 1936-38 Garrett, Dobie 1914-15-16 Garrett, Tommy 1974-75 Garza, Dan 1946-47-48 Gassner, Dennis 1967-68-69 Gaulden, Richard 1949 Gebhardt, Ted 1937-38 Gebnardt, 1ed 1937-38 Gee, Leighton 1931-32-33 Geiger, Roy 1976-77 Gibbs, Ross 1980-81 Giblisco, Jack 1949 Gibson, Cliff 1980-81-82 Gibson, Cliff 1980-81-82 Gibson, Dave 1948-49-50 Gibson, Greg 1974-75 Giesecke, Ted 1932 Gilbert, Gary 1986-87-88 Gilliam, Ryan 2004 Gillis, G. 1945 Ciauspie Julia 1026-27-2 Giovanini, Nello 1936-37-38 Gipson, Aaron 2002-03-04-05 Gipson, Ronnie 1994-95-96 Glass, Leland 1969-70-71 Gleason, Jack 1967-68-69 Goldsmith, Vince 1977-78-79-80

Golka, Darrin 1985-86 Goodin, F. 1935 Gooding, Bert 1924 Gould, Cotter 1926-27-28 Gould, Ron 1987 Gragg, Jon 1976-77 Graham, Garret 2000-01-02 Graham, Tom 1969-70-71 Gram, H.B. 1921-22 Gram, H.B. 1921-22 Grant, Reggie 1975-76-77 Gray, Michael 1981-82 Graybeal, Jay 1937-38-39 Graziani, Tony 1994-95-96 Graziani, Tony 1994-95-96 Greatwood, Steve 1977-78-79 Green, Bob 1969-70-71 Green Bobby L. 1972-73-74-75 Green, Rod 1986-87 Green, Rod 1980-87 Greenley, Charles 1952-53-54 Greer, Tony 1927 Gregg, Mark 1993-94-95-96 Griffin, Clifford 1941-42-46 Griffin, Damon 1994-95-96-98 Grossi, Tony 1984 Grosz, Dave 1958-59-60 Grote, Kent 1966-67-68 Grottkau, Bob 1956-57-58 Grover, Paul 1957-58 Gumina, Pete 1957 Gundy, Lee 1997-98-99-00 Gunther, Keith 1977 Guy, Tim 1971-72-73 Gydesen, Todd 1989-90-91



Haake, Chris 1974-76 Haberly, Brent 2005 Hagemeyer, Josh 2003 Hagen, Leslie 1948-49 Hagen, M.C. 1926-27-28 Hagerty, Ed 1978-79-80-81 Haggerty, Ed 1978-79-80-81 Haggerty, Ancer 1963-64-65 Hale, Tom 1956 Haliski, Chester 1939-40 Hall, Collin 1989-90 Hall, Elmer 1910-12-13 Hall, Marion 1930 Halt, Earl 1951 Halverson, Brad 1968-69 Hammond, R.B. 1905 Hammond, T. 1899 Hampton, Kwante 1982-83 Hamstreet, Matt 1977 Hanable, Brian 1988-89 Hanspard, Jermaine 1999-00 Harden, Harold 1926-27 Hardin, Steve 1991-92-93-94 Hardy, Ron 1990-91-92 Hargain, Tony 1987-88-89-90 Harper, James 1984-85-86-87 Harrington, Joey 1999-00-01 Harrington, John 1967-68-69 Harris, Hymie 1939-46 Harris, Jim 1939-40 Harris, Ra'Shon 2005 Harris, Ronnie 1990-91-92 Harter, Scott 1986 Hartley, Tony 1996-97-98-99 Haskins, Robb 1964-65 Hathaway, M. 1945 Hatton, H. 1929 Haugum, Dan 1970-71 Hawk, Bob 1969 Hawkins, Brian 1987 Hay, Duncan 1967 Hay, Kirk 1968-69 Hayden, Henry 1931 Hayes, Liam 1989-90 Haynes, David 1976-77 Haynes, Donald 1997-98 Haynes, Gerald 1979-81 Heamish Masi 1997-98 Heard, Bob 1957-58 Hearn, Stan 1968-69

Heberlein, Jim 1972-74

Heckman, Rob 1989 Hedgepeth, Donald 1951-52-53 Hedges, Keith 1967-68 Helfrich, Pat 1965-66 Henderson, Jack 1975-76-77 Hendrickson, Lynn 1966-67 Herd, Greg 1971-72-73 Herman, Doug 1981-82-83-84 Heron, Lachlan 1965-66 Herd Steve 1971 Herr, Steve 197 Herron, Dale 1960 Heusner, William 1912 Hickey, Chuck 1976-77 Hicks, Clifford 1985-86 Hicks, Kevin 1982-83 Hickson, Dave 1973 Higbee, Jeff 1972 Hilbert, Steve 1967-68 Hildreth, Omri 1966-67-68 Hilfiker, John 1955 Hill, Dana 1982 Hill, Francis 1929 Hill, Larry 1961-62-63 Hill, Tony 1982-84-85 Hillstrom, Spike 1955-56 Hillstrom, Spike 1955-56 Hines, Burton 1949 Hinkle, Bryan 1977-78-79-80 Hirbolt, F. 1894-96 Ho-Ching, Herman 1998-99 Hodge, Jibri 1995-96 Hodgen, Beryl 1925-26-27 Hodges, Cecil 1951-52-53 Hoffman, Bill 1976-77-78 Hogensen, Greg 1978-80-81 Holcomb, Ben 1947-48 Holden, William 1913 Holeman, Emile 1950 Holland, Barney 1952-53 Holland, Marlan 1956-57-58 Holman, Scott 1984-85 Holmes, Garrett 1985-86 Holt, Donald 1952-54 Holub, Thad 1990 Honeycutt, Michael 1978-79 Hoopaugh, Michael 1990 Horne, Richard 1939-40 Horton, Derek 1986-87-88-89 Horyna, Larry 1963 Hosey, Devon 1990-92 Howard, Martin 1920-21 Howington, Heath 1991-92-93 Howington, Heath 1991-92-93 Howry, Keenan 1999-00-01-02 Hucko, Jacob 2005 Hudetz, Bob 1980-82-83-84 Hudnell, Ricardo 1976-77-78 Hudson, Jim 1975-76 Hug, C.W. 1904-05-06 Hughes, Bernie 1931-32-33 Hughes, Samuel 2002-04 Hulbert, Ed 1983-84-85-86 Hull, Larry 1949-50 Hunt, John 1917-18-19 Hunt, Rick 1987-88-89 Hunt, Ron 1972-73-74-75 Hunter, Eric 1987 runner, Eric 1987 Huntington, C.A. 1914-15-16 Huntington, Hollis 1916-18-19 Hurd, L.C., 1905-06-10 Hurney, Andrew 1934-35 Hurst Pill 1924 75 Hurst Bill 1974-75 Husk, Ronald 1937 Husko, Chris 1986-87-88 Huston, Joseph 1935-36-37 Huston, O.B. 1910

Heckman, Rob 1989



Imwalle, Dick 1961-62-63 Inman, Jerry 1964-65 Isberg, Leonard 1939-40 Iverson, Duke 1940-41-42-46 Ivory, Jim 1970

T



J.

Jackson, Alan 1983 Jackson, Bryant 1993-94-95-96 Jackson, Curtis 1978-79-80 Jackson, Dennis 1961 Jackson, Eugene 1991-92-93-95 Jackson, Morris 1940-41 Jackson, Terrell 2005 Jacobson, Lerrell 2005 Jacobberger, Francis 1918-19-20 Jacobberger, Vince 1919 Jacobson, Erling 1938-39-40 Jacobson, Leif 1935-36 Jacobson, Leif 1935-36 Jacques, James 1952 Jakway, B.S. 1899-1900 James, Dick 1953-54-55 James, Mark 1980-81 Jamison, Homer 1910 Jaraczeski, Jeff 1981 Jelks, A.J. 1994-95-96-97 Jensen, Bjarne 1986-87-88-89 Jensen, Bruce 1975-76-77 Jensen, Paul 1992-93-94-95 Jensen, Roy 1937-38-39 Jenson, Steve 1983-84 Jesse, N. 1929 Jessie, James 1991-92 Jodoin, Mike 1971-72-73 Johannsen, Eric 1994 Johnson, Ben 1952 Johnson, Brian 1999-00 Johnson, Bruce 1970-71 Johnson, Carl 1924-25-26-27 Johnson, DeWayne 1945-47-48-49 Johnson, Don 1972-73-74-75 Johnson, Deric 2002 Johnson, Harry 1953-54-55 Johnson, Jeremiah 2005 Johnson, Jan 1976-78 Johnson, Ladaria 1980-81-82-83 Johnson, Michael 1981 Johnson, Mike 1968-69-70 Johnson, Pat 1994-95-96-97 Johnson, R. 1929 Johnson, Ray 1962-63 Johnson, Roger 1940 Johnson, Ron 1983-84-85 Johnson, Ron 1983-84-85 Johnson, Steve 1980-81-82 Johnson, Terry 1922 Johnson, Ward 1921-22 Johnson, Wayne A. 1974-75 Johnson, Wayne A. 1974-75 Johnson, Wayne 1951-52 Joiner, Tamoni 1997-98-98 Jollymour, Doug 1979-80-81 Jones, Anthony 1989-90-91-92 Jones, Buddington 1933-34-35 Jones, Cleveland 1959-60 Jones, Cleveland 1959-60 Jones, Dwayne 1991-92-93-94 Jones, Ernest 1990-91-92-93 Jones, J.E. 1912 Jones, Josh 2000 Jones, Lynn 1925-26-27 Jones, Ron 1961-62-63 Jones, Steve 1966 Jones, Terrance 1979-80-81-82 Jordan, Lin 1922 Jordan, Reggie 1993-94-95-96 Jorgensen, Mike 1981-82-83-84 Josephson, Jim 1960-61-62 Judge, Doug 1982-83-84-85 Jumper, Brandon 1988-90-91 Jurich, Jerry 1976



κ

OREGON

Kaanapu, Todd 1987-88-89-90 Kaminski, Dale 1976-77-78 Kane, Rick 1973-74 Kanehe, Kitk 193-74 Kanehe, Milt 1962-63 Kantola, Steve 1967-68-69 Karrofski, Raymond 1949-50-51 Katz, Dan 1998-99-00 Kauffman, John 1945-46-47 Kaumeyer, Thom 1987-88 Kause, Dan 2003-04-05 Kaylor, Craig 1981-82-84 Kearns, Bert 1924-25-26-27 Kearns, Mark 1986-87-88-89 Kearns, Mark 1986-87-8 Keele, Tom 1957-58-59 Keeling, Ryan 2005 Keene, C.W. 1895 Keeney, Robert 1926-27 Keeter, Mike 1990 Kelemeni, Ngalu 1989-90 Keller, Dennis 1962-63-64 Keller, Jennis 1902-03-04 Kellog, Jeff 1975-76 Kellogg, R.N. 1909-10-11-12 Kendall, Jeff 2005 Kendall, Jeff 2005 Kennybrew, Adam 1999-00 Kennedy, Donald 1936-37 Kennedy, Michael 1978 Kent, Jerry 1991-92 Kent, Jordan 2005 Kerney, Steve 1989-90 Kerney, Reggie 2003 Kerr, Johnny 1974 Kerron, S.M. 1904-05 Kershner, Jerry 1955-56-57 Kesler, Michael 1978-79 Kessler, Shane 1990 Keyes, A.K. 2000-01 Kimbrough, Alden 1957-58-59 King, Eugene 1982-83 King, George 1920-21-22 Kirtley, E. 1923 Kish, Mike 1966-68-69 Kitzmiller, John 1928-29-30 Klaasen, Ryan 1995-96-97 Kleffner, Steve 1976-77-78 Klein, Ken 1965-66 Klews, Michael 1994-97-98 Knebel, Robin 2002-03-04 Knebel, Robin 2002-03-04 Knickrehm, Gus 1949-50 Knowles, Aaron 2005 Knox, R.R. 1896-988-99 Koch, Robert 1941-46-47 Koker, Tony 1991-92 Kollias, Louis 1951 Kollmann, Jim 1964-65-66 Kostka, Stan 1932 Kozak, Kyle 1987-89 Kozak, Scrit 1985-86-87-8 Kozak, Scott 1985-86-87-88 Kubitz, Jeff 1979-80 Kufferman, Merritt 1941-42 Kuykendall, D. 1896-97 Kunzman, Todd 1987-88-89



LaBounty, Matt 1988-89-90-91 Lacau, Jean 1936 Lackaff, Fred 1975-76 Lainhart, Porter Laiolo, Kim 1969-70 Laird, Charles 1952-53 Landar, Ralph 1974 Lance, Larry 1937-38 Lane, Jack 1954 Lassalle, Dale 1935-36-37 Latham, Hugh 1920-21-22-23 Latimer, Derien 1996-97-98-99



Latourette, E.C. 1910-11-12 Latourette, J.H. 1904-05 Laudenslager, Don 1957-58-59 Laudenslager, Gayle 1962 Laughlin, Barkley 1922 Laughlin, Pete 1977-78 Lawler, Ken 1978 Lawrence, Bob 1965-66-67 Lawson, Russell 1987-88-89 Leaf, Brady 2004-05 Leavitt, H. 1925 Lee, Clyde 1941 Lee, Todd 1982-83 Lee, Todd 1982-83 Leicht, Jake 1945-46-47 Leighton, Tim 1973-74-75 Lemons, Brent 1975 Leslie, Earl 1919-20-21 Leslie, Keith 1917-18-19 Leupold, Chris 1986-87-89 Lewis, Danté 1993 Lewis, Danté 1993 Lewis, Delton 1970 Lewis, Keith 2000-01-02-03 Lewis, Keith 2000-01-02 Lewis, Mark 2005 Lewis, Reggie 1972-73 Lewis, Tom 1968-69 Lewis, Woodley 1948-49 Lewis, Woodley 1948-49 Lewman, Chris 1998 LiaBraaten, Nate 2003-04-05 Lightfoot, Dave 1971 Lillie, Jerome 1928-29-30 Linden, Jim 1956-57-58 Lindsey, Greg 1968, 72-73 Line, Josh 1999-00-01 Linehan, Cole 2005 Lively, Keith 1972-73 Lloyd, Harold 1944 Lofrano, Matt 1994-95-96 Joftin P.van 2001-02-03-04 Loftin, Ryan 2001-02-03-04 Lombardi, Mike 1976-77 Londahl, John 1929 Long, Devan 2002-03-04-05 Lopez, Ray 1934-35 Loughlin, Bart 1921 Loumena, Henri 1955-56 Loville, Derek 1986-87-88-89 Lowille, Derek 1986-87-88-89 Lowide, Bill 1979-80-81-82 Lowe, David G. 1954 Lowe, Rourke 1978-80-81-82 Lucas, Enoka 2003-04-05 Lucas, P. 1929 Lucas, P. 1929 Luger, John 1967-68 Luna, George 1959 Lung, Raymond 1949-50 Lusk, Kevin 1980-81-82 Lyman, Ronald 1950-51-52 Lyon, Thomas 1951-52



М

Mass, Jason 1996-97-98 Ma Sun, Palauni 2005 Mabee, Donald 1938-39-40 Macey, Glen 1917-18 MacLeod, Jack 1952 MacLeod, Jack 1952 MacLeod, Jack 1953-84-85 Madock, C.R. 1917-18 Main, W.S. 1910-11-12 Maison, H.G. 1917-18 Malarkey, Leo 1913-14-15-16 Malarkey, Robert 1915-16 Malepeai, Fulou 1933-94-95 Malepeai, Silila 1990-91-93-94 Malepeai, Tasi 1994-95-96 Maley, Dave 1983-84-85-86 Mallard, Wesly 1998-99-00-01 Manerud, C.R. (Skeets) 1919 Mangum, Harold 1926-27 Mansfield, Joe 1984-85-56 Manuel, Fred 1970-71 Marshall, Rob 1984-85-86 Martin, Anthony 1997-98 Martin, David 2002-03 Martin, George 1972-73-74 Martin, Henderson 1972-73-74 Martin, Matt 1991-92 Martin, Ron 1962-63-64 Martinez, Paul 2003-05 Martinez, Raul 1975-76 Mason, David 1927-28-29 Massey, David 1990-91-92-93 Matsey, David 1990-91-92-95 Mathews, Jamey 1978-79-80 Matson, Jerry 2002-03-04 Matson, Part 1963-64-65 Mattson, Riley 1959-60 Maule, Gerald 1955 Maule, Geraid 1955 Maurer, Andy 1967-68-69 Maust, Dan 1965 Mautz, C.V. 1918-19 Mautz, Robert 1923-24-25 Maxwell, Marcus 2003-04 Mayther, Bill 1942 Mayther, Bill 1942 McCalister, Danny 1981-82-83 McCali, Kevin 1983-84 McCali, Kevin 1983-84 McCalum, Gregg 1989-90-91 McCarty, Mike 1984-85 McCauley, Donald 1950-51 McClain, CA. 1904-05 McCleilan, Michael 1989-90 McCleape, E. 1908-90 McClonahan, E. 1898-99 McConnell, Mike 1970 McCowan, John 1947-50 McCready, John 1947-50 McCready, Lynn 1917-18 McCredie, H. 1934 McCullough, Saladin 1996-97 McCutchan, Everett 1927-28 McDougall, Pat 1976-77-78-79 McEnroe, Joe 1974 McEwen, Seth 1999-00-01-02 McGee, Jasper 1954 McGill, Kevin 1978-79-80 McGill, Kevin 1978-79-80 McGraw, Gary 2001 McHugh, Phil 1954-55-56 McIntryre, J. 1904-05-10 McJunkin, Tim 1974-75 McKay, John 1948-49 McKean, John 1969-70-71 McKinney, Herm 1958-60 McKinney, July 1905 McKinney, H.H. 1905 McKinney, Oliver 1963-64 McLean, Rob 1972 McLemore, Brandon 1996-97-98-99 McLemore, Cristin 1992-93-94-95 McNally, Pat 1973-74 Meade, Dan 1992-93-94 Means, A.G. 1910 Mecham, Curtis 1940-41 Medley, D. 1917-18-19 Meerten, Joe 1986-87-88-89 Mehl, Darrell 1974-75-76 Meister, Herm 1965 Meland, Ted 1946-47-48 Mellum, Darrell 1975-76 Mettler, Rich 1976 Meyer, Bill 1971-72-73 Mezera, Steve 1945 Michek, Frank 1933-34-35 Mikels, Jerry 1981-82-83-85 Miklancic, Fred 1955-56 Mikulak, Michael 1931-32-33 Milburn, Ted 1988 Miller, Charles 1964-65 Miller, Chris 1983-84-85-86 Miller, Courtney 2001 Miller, Courtney 2001 Miller, Frank 1986 Miller, Frank 1986 Miller, Marcus 2003 Miller, Peter 1946-47 Miller, Terry 1997-98-99 Milligan, J. 1933 Milne, Art 1946-49 Minnaugh, George 1924-25-26 Missfeldt, Charles 1949-50 Mitchell, Brick 1915-16-17-18

Mitchell, Dan 1990-91 Mitchell, G.J. 1908-09-10-11

Mitchell, Kevin 2000-01-02-03 Mitchell, Ryan 1999-00

Mobley, Richard 1953-54 Mock, Gerald 1951 Moeller, Edward 1929-30-31

Moen, Deke 1997-98-99 Molden, Alex 1992-93-94-95

Molden, Alex 1992-93-94-95 Molter, Cam 1965-66-67 Mondale, Harry 1951-55-56-57 Montgomery, LaRoy 1986 Montreth, Orville 1914-15-16 Moore, Bobby 1969-70-71 Moore, Curtis 1994-95-96-97 Moore, Daryl 1975 Moore, Daryl 1975

Moore, Dietrich 1996-97-98-99 Moore, Donovan 1991-92

Moore, Steven 2001-02-03

Moore, Keith 1950 Moore, Parris 2004-05 Moore, Vernon 1935-36-37 Moores, G.C. 1904-05-06-07 Moretti, Dave 2000-01-02 Morfitt, Neil 1920-21 Morgan, Dave 1972-73-74-75 Morgan, William 1945 Morris, Girfford 1937 Morris, Jack 1955-56-57 Morris, Raymond 1932-33-34 Morris, Raymond 1932-33-34 Morse, Raymond 1934 Moser, Greg 1979-80-81-82 Moshofsky, Ed 1940-41-42 Moshofsky, Ed 1940-41-42 Moshofsky, Gerry 1949-50-51 Moulen, F.C. 1908-09 Murphy, HD. 1962-63 Murphy, Kory 1992-93-94 Murphy, Kory 1992-93-94 Murphy, Kory 1992-93-94 Murphy, William 1946 Muse, Joe 1970-71 Musgrave, Bill 1987-88-89-90 Musgrave, George 1953

Ν

Nado, Steve 1977 Naggi, Nathan 1998-99 Needham, Harry 1958-59 Nehl, John 1973-74-75 Nelson, C.E. 1917-18 Nelson, Gerald 1954 Nelson, J.D. 2003-04-05 Nelson, J.D. 2003-04-05 Nelson, Stuart 1940 Nero, Bobby 1998 Nestor, Bud 1938-39 Neuman, Daniel 1945 Newlard, Bob 1968-69-70 Newman, Anthony 1984-85-86-87 Nichols, Matt 1997 Nicholson, James 1941-46-47 Ngata, Haloti 2002-04-05 Nichols, Matt 1997 Nicholson, James 1936-37-38 Nickerson, Carl 1972-74 Nicsola, Jason 1997-98-99-00 Nilson, Henry 1936-37-33 Nolan, Virgil 1912 Novacio, Anthony 1946 Noviac, Mussell 1941-42 Nutt, James 1975-76-77 Nwamou, Enyi 1999



0 Oas, Robert 1946-47-48 Obee, Terry 1986-87-88-89 O'Berry, Herman 1991-92-94 Obertauffer, R. 1907-08-09 O'Brine, Rod 1986 O'Connor, Grady 1992-93 O'Connor, Steve 1987-88-89-90 Ogburn, Reggie 1979-80 Oldham, Chris 1987-88-89 Oldham, Hugh 1965 Oliphant, Kenneth 1941-42 Oliver, Muhammad 1990-91 Olison, Eric 1967-68 Olson, Monte 1981 O'Neil, Danal 1941 O'Neil, Danal 1941 Ordi, Arthur 1926-27-28 Ording, Mickey 1960-61-62 Orick, Brent 1984 O'Rouke, Randy 1981-82 Osborne, Charles 1955-57 Osterkamp, Rich 1970-71 O'Toole, Bill 1964-65 Otto, Dean 1984-85 Overall, Timothy 1975 Owens, Michael 1981-83 Oxman, Thomas 1941



Р

Page, Andrew 1979 Page, Ken 1977-78 Palm, Bob 1972-73-74 Palm, Bob 1972-73-74 Palm, Les 1964-65-66 Palm, Ray 1963-64-65 Pamplin, Rocky 1968-69 Park, Ted 1929 Parke, Robert 1932-33-34 Parke, William 1930-31 Parker, Kevin 1995-96-97-98 Parker, Nevin 1993-96-97-96 Parker, Samie 2000-01-02-03 Parker, Tim 1984-85-86-87 Parks, Henry 1975-76 Parson, Charles 1921-22 Parsons, Jerry 1964 Parsons, John 1913-14-15 Patera, Jack 1951-52-53-54 Patrick, Richard 1949-50-51 Patton, Herschel 1940-41 Patu, Saul 1997-98-99-00 Paxton, Richard 1949 Payne, C.A. 1899 Payne, Greg 1998 Paysinger, Brian 2004-05 Pedrini, Nino 1966-67 Peelle, Justin 1998-99-00-01 Pellum, Don 1982-83-84 Penso, Marc 1989 Pepelnjak, George 1932-33-34 Pepelnjak, George 1932-33-34 Perryman, Jerome 1995 Perry-Smith, Ryan 1993-94-95-96 Persons, Tom 1972 Peterson, Keit 1937-38-39 Peterson, Keit 1952 Peterson, Keit 1952 Peterson, Keit 1952 Pettingell, Ralph 1959-60-61 Pettingell, Ralph 1968-69-70 Pew, Jeff 1981-82 Pheister, Ron 1952-53-54 Phelps, Leroy 1956-57 Philbin, Dave 1915 Phillips, Blair 2005 Phillips, Greg 1990-91 Phillips, Joe 1967-68-69 Phipps, Ryan 2004 Philyaw, Dino 1993-94 Phinisee, Justin 2002-03-04-05 Pica, Wilson 1978 Pieper, Dave 1970-71 Pinkham, Louis 1908-09 Pitcaithley, Alan 1967-68-69 Pittard, William 1935 Pittman, Tate 2002 Plath, Robert 1975-76-77 Pocock, Jack 1955-56 Pope, Jon 2004-05 Pope, O. 1931-32 Pope, D. 1931-32 Pope, Theodore 1926-27-28 Popovich, Mike 1972-73 Post, Doug 1961-63-64 Potter, James 1954-55 Powell, Dave 1958-59 Powell, Lloyd 1952-54 Powrie, James 1915 Pozzo, Anselmo 1931-33-34 Preacher, Mike 1984-85-86 Price, Rick 1977-79-80-81 Price, Billy 1999 Prozinski, Dennis 1960-61-62 Pulido, Danny 1998 Pulver, Mike 1971 Putzier, Rollin 1984-85-86-87



Quillan, Fred 1975-76-77



Rach, William 1937 Radcliff, Ed 1977-78 Ralph, Dan 1982-83 Raiph, Dan 1982-83 Ramey, Sam 1946 Ranstad, Terry 1968-69-70 Roventos, John 1955-56 Read, Len 1956-57-58 Read, Dick 1922-23-24 Reed, John 1951-53 Reed, John 1951-53 Reed, John 1973-75-76 Reed, Nick 2005 Reed, Ramone 2001-02-03-04 Reedal, Tom 1978 Reeve, Harold 1951-52-53-54 Reeve, Will 1956-57-58 Reeves, Rav 1970 Reginato, Victor 1937-38-39 Regner, William 1939-40-41 Reid, Eric 1993-94-95 Reina, Steve 1965-66 Reinhardt Matt 1994 Reinhart, Bill 1919-20-21 Reiton, Harold 1945 Reitzug, Joe 1988-89-90 Rekofke, Brian 1974-75-76 Renfro, Mel 1961-62-63 Rennie, Steve 1969-70-71 Rennite, Steve 1909-70-71 Renstrom, Curt 1979 Reynolds, Don 1972-73-74 Reynolds, I. 1925 Reynolds, Robert 1942-45-46 Reynoso, Ian 2003-04-05 Rhea, Floyd 1940-41-42 Rhone, Ed 1980-82-83 Richards, Mark 1963-64-65 Richmond, Rock 1979 Rickert, Rodney 1975-76 Ricketts, Dameron 1993-94-95-96 95-96 Ridings, E. 1899 Rieschman, John 1934-35 Rife, Willy 1993-94-95-96 Riffle, Laird 1974-75 Riggs, Frank 1927-28 Riordan, Stanley 1934-35 Risley, Jake 1914-15-16-17 Risley, Victor 1923 Rivera, Edmund 1983-84 Roberson, Dave 1963-84 Roberson, Dave 1968 Robersts, Bob 1947-48-49 Robertson, Andre 1983 Robertson, Dwight 1978-79-80-82 Robertson, Ernie 1938-39 Robertson, Gary 1985-86-87-88 Robertson, Leonard 1936-37-38 Robinson, Darrell 1947-48-49 Robinson, John 1957 Robinson, Kerrell 1987-89-90

Smalley, Kai 2001-02

Robinson, Louis 1947-48-49 Robinson, Robert 1927-28-29 Roblin, Thomas 1940-41-42 Roche, John 1967 Rockwell, Bryon 1991-93 Rodriguez, Paul 1989-90-91-92 Rogers, Josh 2000-01-02 Rosario, Dante 2003-04-05 Rose, James 1999-00 Rose, Lary 1953-54 Rose, Mike 1959-60-61 Rosethe, John 1975-76 Rotenberg, Sam 1930 Rowley, Luke 2003 Rowe, Paul 1937 Ruhl, Rich 1992-93-94-95 Rushlow, John 1930 Rust, Jack 1966-67-68



S

Sabol, Garrett 1997-98-99-00 Salcido, Mike 1972 Salisbury, Brett 1991 Samuelson, Albert 1938-39 Sanborn, Paul 1980-81-82 Sanchez, Davis 1997 Sanders, Darius 2004-05 Sanders, Robert 1947-48-49 San, Moe 1923 Schaffeld, Joe 1957-58 Schmidt, Ryan 1998-99-00-01 Schmidt, Mark 1993-94-95-96 Schneider, Bruce 1967 Schnieders, Bill 1976 Scholer, Gunnar 1974-75-76-77 Scholl, Marc 1965-67 Schuler, Denny 1967-68 Schultz, Irvin 1929-30-31 Schwab, Greg 1983-84-85 Schwab, Rich 1961-62-63 Schwabe, Paul 1980-81-82-83 Schwartz, Geoff 2004-05 Schwartz, Rick 1977-78-79-80 Segale, Ray 1939-40-41 Setterlund, Scott 1977-78-79-80 Setterlund, Scott 1977-78-79-80 Shaffer, Don 1946 Sharley, Jim 1955-56-57 Sharpe, C.A. 1915 Shatuck, E.P. 1884-95 Shaw, George 1951-52-53-54 Shaw, Ryan 2003-04 Shaw, Wayne 1950-51 Shap Core 1967 Shea, Terry 1967 Shear, Tim 1998 Shearer, W. 1929 Shedrick, Juan 1990-91-92-93 Sheehy, J.S. 1918 Sheldon, Dean 1949 Shepard, Scott 1980-82-83 Shephard, James 1941-42 Sherman, Jeff 1991-92-93-94 Sherman, Keith 1966-67-68 Shields, Archie 1920-21-22 Shields, Floyd 1921-22 Shields, Gene 1923-24-25 Shields, M. 1928-29 Shur, Nick 1967-68 Siavii, Junior 2002-03 Siegel, Jared 2001-02-03-04 Siegner, Mitch 1992-93-94 Sikora, Michael 1951 Sikora, Michael 1951 Siler, Fred 1958-59 Simmons, Harold 1950-52 Simpson, Jeff 1997 Simpson, Ron 1967 Singbon, Koln 1907 Sinclair, Albert 1923-25-26 Sinclair, Cam 1967-68-69 Singleton, Daryl 1987-88-89-90 Singleton, Herb 1973 Sirmon, Peter 1996-97-98-99 Skinner, Kenyon 1935-36 Slapnicka, Tim 1972-73-74 Slauson, Edgar 1926 Slender, George 1955 Sloan, Donald 1950-51-52 Slymen, Mark 1991-93-94

Smetana, Drew 1983-84-85 Smith, Akili 1997-98 Smith, Bill 1965-66 Smith, Brad 1983-84-85-86 Smith, Caleb 1996-97-98-99 Smith, Daryle 1967-69 Smith, Daryle 1990-91 Smith, Jim 1965-66-67 Smith, Joshua 1995-96-97 Smith, Matt 1998-99-00 Smith, Onterrio 2001-02 Smith, Robert 1937-38-39 Smith, Robert 1937-36-39 Smith, R.S. 1896-67-68 Smith, R.S. 1896-97-98-99 Smith, Sherman 1924-25-26 Smith, Steve 1998-99-00-01 Smith, Tim 1978-79 Snidow, Ron 1960-61-62 Snyder, Adam 2001-02-03-04 Snyder, Adam 2001-02-0. Snyder, Bruce 1960-62 Snyder, W.C. 1914-15-16 Solomona, Chris 2003-04 Sovoreign, Jack 1963-66 Spates, Demetrius 2003-04-05 Spaulding, J. 1899 Spear, Charles 1929 Spear, Charles 1929 Spear, Mark 1987-88-90 Spear, William 1922 Specht, Greg 1970-71-72 Speed, Michael 2005 Speltzen, Rodney 1937 Spellman, Bert 1914-15-16 Spence, Blake 1994-95-96-97 Spencer, CA 1905 Spencer, C.A. 1994-95-96-97 Spencer, C.A. 1905 Stadelman, George 1927-28-29 Stahlhut, Roger 1965-66 Stambaugh, Jack 1968-69-70 Stanton, Don 1946-47-48 Starck, Justin 1992-93 Starr, Bob 1982 Starr, R. 1898-99 Steber, Bill 1969-70-71 Steepin, Matt 1993-95 Steers, Henry 1942 Steers, W.H. 1917-18-19-20 Stefanick, Jeff 1984-85-86-87 Steimer, Eric 2005 Steitz, Nick 2001-02-03-04 Steitz, Nick 2001-02-03-04 Stenstrom, Marsh 1938-39-40 Stelle, Earl 1948-49-50 Stewart, Jonathan 2005 Stewart, Marcell 1994 Still, Walace 1947 Stipanovich, Will 1983-84-85-86 Stokes, Clark 1947 Stokes, Tim 1970-71 Stone, Don 1970-71 Stone, Jack 1959 Stone, Kamil 1993 Stoutt, Richard 1952 Stoutt, Robert 1951 Stover, Ron 1956-57-58 Strait, Kyle 1994-95 Stratten, Ron 1961-63 Stringer, Ed 1982-83 Strong, Garren 2004-05 Stuart, Jim 1938-39-40 Sualua, Leie 1997-98 Sullivan, Corkey 1963-64 Sullivan, Dennis 1951 Sullivan, Donn 1954 Sunia, Andy 1987-88-89-90 Surles, Leonard 1941-42 Swain, Bill 1960-61 Swanson, C. 1932-33 Sweitzer, Ken 1951-52-53



Talaeai, Faiva 1999 Talbot, Tom 1984-85-86-87 Tapley, Terry 1985

Tarbell, E. 1929 Tarr, Jerry 1960 Tarrow, Bill 1955-56 Tate, Willy 1991-92-93 Tattersall, Jon 1989-90-91-92 Tatum, Doug 1982 Taumoepeau, John 1990-91-92-93 Taylor, C.M. 1909-10 Taylor, C.M. 1909-10 Taylor, Ernest 1980 Taylor, G. 1916 Taylor, Joe 1985-86-87-88 Taylor, Johny 1988-89-90 Taylor, Johny 1988-89-90 Taylor, Kellen 2003 Teague, Jon 2005 Tefft, Kolya 1988-89 Tegart, R.L. 1916 Temple, Mark 1931-32-33 Temple, Mark 1931-32-33 Temple, Tim 1964-65-66 Templeton, C.L. 1898-99 Templeton, F.M. 1896-97-1905 Templeton, J.H. 1894 Templeton, J.H. 1894 Templeton, Walker 2000 Tergilgas, Harold 1917-18 Terjeson, Jens 1923-24 Terjeson, Ralph 1932-33-34 Terry, Thomas 1941-42 Tetterton, Chris 2001 Thayer, F.V. 1903 Thomas, Aaron 1986-88 Thomas, Bill 1967 Thomas, Charles 1973-74-75 Thomas, Ed 1961-62 Thomas, Lance 1989 Thomas, Osborn 1981-82-83 Thomas, Richie 1996-97 Thomas-Dotson, Josh 2004 Thomason, Jeff 1988-89-90-91 Thompson, Laurence 1947 Thompson, Tommy 1990-91-92-93 92-93 Tichenor, Cal 1960 Tobey, Dave 1963-64-65 Toeaina, Matt 2003-04-05 Tomlin, Ty 2000-01 Tommeraason, Cary 1962 Torchia, Peter 1942-46-47 Tourville, Charles 1956-57-58 Towns, Trey 1997 Traut, Marc 1972 Travis, L.M. 1894-85-96 Trovato, Tom 1965-66 Trovato, Tom 1965-66 Trowbridge, J.F. 1918 Trucks, Anthony 2002-03-04-05 Tschirgi, Josh 2004-05 Tucker, Keith 1953-54 Tucker, Marshaun 1999-00 Tucker, Marshaun 1999-00 Tucker, W.P. 1915 Tuitele, A.J. 2004-05 Turner, Jason 2005 Turner, Norval 1972-73-74 Tyler, Tim 1979-80-81-82 U Unger, Max 2005 Urell, Dave 1958-59-60



v

Vaccher, Lino 1983-84-85 Valenzuela, Robby 2001-02-03-04 Van Brocklin, Norm 1947-48 Van diver, Chris 1996-97-98 Van Leuven, Dean 1952-53-53 Van Pelt, Goerge 1940-41 Van Vliet, Maurice 1933-34 Vaughan, Chris 1978 Verdon, Zeth 1985 Verdon, Zeth 198 Vitus, Otto 1923-24-26-27 Vobora, Andy 1978-79-80-81 Vonderahe, Karl 1921-22-23 Vossmeyer, Scott 2001-04



w Waldon, Cecil 1937-38-39 Walk, Rich 1986 Walk, Rich 1980 Walker, Dave 1968-69-70 Walker, D.H. 1909-10-11-12 Walker, Isaac 1992-93-94-95 Walker, Isaac 1992-93-94-95 Walker, Marc 2004 Walker V. 1934 Walter, Mike 1979-80-81-82 Wangler, Ed 2001-02 Wanner, C.E. 1899 Warberg, Dale 1945 Ward, E.L. 1902 Ward, Rick 1979 Warner, Ken 1982-83-84-85 Warren, John 1926-27 Warren, Paris 2001 Warren, Scott 1928-29 Washington, Kenny 2003-04 Wathey, Jim 1967-68-69 Watts, Don 1929-30-31 Watts, HJ. 1901-02 Watts, H.J. 1901-02 Weatherspoon, Kyle 2003-04-05 Weaver, Dan 2000-01-02-03 Weaver, John 1985 Webb, Art 1971-72-73 Webb, Tom 1977-78 Webbe, Arthur 1954-55 Webbe, Arthur 1954-55 Weber, Annu 1994-95-96-97 Webster, Devall 1979-80-81-82 Webster, Rasuli 1999-00-01-02 Weems, Thomas 1927-28 Wegner, Ken 1987 Weigel, Al 1959-60-61 Weist, Oscar 1913-15 Welch, Claxton 1966-67-68 Welch, Pete 1957-58 Welch, Todd 1982-83-84 West, M. 1929 West, S. 1929 West, Willie 1957-58-59 Wetzel, Victor 1925-26-27 Wheatley, Ray 1983-84 Wheaton, Kenny 1994-95-96 Wheeler, J.C. 1955-56-57 Whitaker, Eddie 2004 White, Garth 1995-96-97 White, Jo Jo 1973-74-75 White, Stewart 1957 Whitehead, Terrence 2002-03-04-05 Whitney, Scott 1987-88 Whittle, Ricky 1997-88 Widlund, C.E. 1910 Wiggins, Paul 1993-94-95-96 Wilchuck, Kurt 1985 Wilcox, Dave 1962-63 Wilcox, Dave G. 1973 Wilcox, John 1958-59 Wilcox, Josh 1993-94-95-96 Wilcox, Justin 1996-97-98-99 Wilcox, Robert 1951 Wilken, Dan 1981-83-84-85 Wilkins, Dick 1948 Willener, Greg 1960-61-62 Willener, John 1957-58-59

Willener, John 1957-58-59 Willhite, Kevin 1983-84-85-86 Willhite, Kandy 1985-87-88 Williams, Andre 1986-88-89 Williams, Charles 1927-28-29 Williams, Charles 1927-28-29 Williams, Charles 1927-28-29 Williams, Emmetrius 2002-03-04-05

Williams, Emmett 1951-52 Williams, Gary 1990-91-92-93 Williams, Jaison 2005 Williams, Jarrod 1950

Williams, Jeff 1981-82-83-84 Williams, Larry 1976 Williams, Mike 1970 Williams, Mike D. 1974 Williams, Rob 1994-95 Williams, Vince 1977-78-79-81 Williamson, Bill 1923 Wills, Chuck 1973-74-75 Wills, Jason 1999-00-01-02 Wilson, Alan 1934 Wilson, Dale 1963-64-65 Wilson, L. Dow 1917-18-19 Wilson, Elliott 1940-41 Wilson, F. 1898-99 Wilson, G.E. 1921 Wilson, G.E. 1921 Wilson, Gordon 1923-24 Wilson K. 1931 Wilson, Lerry 1982-83-84 Wilson, Michael 1987 Winetrout, Art 1939 Winn, Dick 1964-65 Winn, Eric 1994-95-96-97 Winn, Harvey 1970-71 Winn, Mark 1988 Winter, Laurence 1931 Wise, Tim 1982 Wishard, Charles 1931-32-33 Wishard, Charles 1931-32-, Wolf, John 1984-85-86 Wong, Warner 1966-67-68 Wood, Harry 1927-28-29 Wood, Jeff 1977-78-79 Woodfill, Stan 1974-75 Woodfill, Stan 1974-75 Woods, LaMont 1993-94-95-96 Woods, LaMont 1993-94-95-96 Woods, Rodney 2003-05 Woodward, Hugh 1972-73 Woody, Ken 1968-69-70 Wooton, Tom 1966-67-68 Wichetre Course 0000 01 00 Wrighster, George 2000-01-02 Wright, Darrell 2001-02 Wright, Roderkus 2002 Wynne, Patrick 1941

OREGON



¥ Yaru, Tom 1973-74-75 Yatsko, Stuart 1978-79-80-81 Yerby, John 1936-37-38 Young, Brett 1986-87-88 Young, Chris 1996-97-98-99 Young, Leigene 1980-81-82 Young, Reggie 1978-79 Young, S.A. 1898-99 Youngbiod, Terry 1981-82-83 Youngmayr, Bill 1963




Z Zaharie, Geno 1987 Zeigler, F. 1806-97-98-99-00-01 Zemp, Ron 1983-84-85 Zimmerman, Gary 1980-81-82-83 Zinke, Ryan 1980-81-82-83



OREGON





2005 **HOLIDAY BOWL**

Oklahoma 17, Oregon 14 Dec. 29, 2005 San Diego, Calif. Attendance: 65.416

An Oklahoma interception deep in its own territory with just over 30 seconds left to play put an end to an Oregon comeback and preserved the Sooners' Holiday Bowl win. Sophomore quarterback Brady Leaf came off the bench midway through the fourth

quarter to rally the Ducks from a 17-7 deficit, completing a 3-yard touchdown pass to tight end Tim Day with 3:30 remaining in the game to pull Oregon within striking distance.

Trailing by only three points, the Ducks' defense held the Big 12 Conference South Division runners-up to three plays and a punt while taking over control of the football on its own 22-yard line with 3:04 left on the clock. Completions of six and 37 yards to running back Terrence Whitehead and a 19-yard pass to freshman running back Jeremiah Johnson positioned Oregon with a chance for its first win over the Sooners in six tries. But rather than play for a game-tying field goal, Leaf's pass to Demetrius Williams inside the Oklahoma 10-yard line couldn't elude linebacker Clint Ingram's leap as Oregon fell short in the post-season for the third straight time.

After struggling in two first-half drives and a third to start the second half, Leaf rebounded to complete 11 of 18 passes for 118 yards in the final 7:13 of the game. In addition, the Oregon defense, led by senior linebacker Anthony Trucks, held the Sooners to only 42 yards of total offense in the final quarter. Trucks completed his career with a game-high 14 tackles, along with one fumble recovery as well as a forced fumble, to be awarded the bowl's defensive player of the game.

But it was a sluggish third quarter that put the Ducks in a bind as Oklahoma controlled the football for just over 10 minutes of the period and capped two of its four drives with touchdowns.

Oregon opened the game strong as starting quarterback Dennis Dixon accounted for 72 of its 116 total yards from the game's first two drives, yet the Ducks could convert the prosperity into only seven points enroute to a 7-3 halftime advantage. Dixon completed eight of 12 passes for 89 yards in the opening 15 minutes.

Oregon	7	0	0	7	_	14	(Coach Mike Bellotti)
Oklahoma	3	0	14	0	_	17	(Coach Bob Stoops)

OU Garret Hartley 34 field goal, 8:04, 1st

- ORE Demetrius Williams 5 run (Paul Martinez kick), 2:58, 1st
- J.D. Runnels 17 pass from Rhett Bomar (Hartley kick), 9:20, 3rd OU
- Kejuan Jones 8 run (Hartley kick), 3:25, 3rd OU

ORE - Tim Day 3 pass from Brady Leaf (Martinez kick), 3:30, 4th


INDIVIDUAL LEADERS

RUSHING: (ORE) Whitehead, 12-43, Dragich 1-20, Stewart 2-6, D. Williams 1-5, Dixon 9-5, Strong 1-3, Johnson 1-1, Leaf 5-1. (OU) Peterson 23-84, Jones 7-30, Bomar 9-14, Patrick 1-4.

PASSING: (ORE) Leaf 14-24-136-1. Dixon 11-19-107-0, Strong 0-1-0-0. (OU) Bomar 17-30-229-1.

RECEIVING: (ORE) Finley 9-67, Whitehead 6-83, D. Williams 4-27, Day 3-14, Johnson 1-19, Paysinger 1-18, Rosario 1-15. (OU) Kelly 7-79, Iglesias 5-85, Johnson 2-32, Runnels 1-17, Peterson 1-8, Jones 1-8,

Team Statistics	ORE	OU
First Downs	17	19
Rushes-Yards	32-84	40-132
Passes	25-44-1	17-30-1
Passing Yards	243	229
Total Offense	327	361
Punting	8-45.1	7-37.9
Fumbles-Lost	1-0	2-1
Penalties-Yards	3-15	10-70
Time of Possession	31:23	28:37



2003 SUN BOWL

Minnesota 31, Oregon 30 Dec. 31, 2003 El Paso, Texas Attendance: 49,864

The Gophers won the see-saw battle with 23 seconds left when kicker Rhys Lloyd booted a 42-yard field goal on a ball tipped by senior defensive tackle Junior Siavii at the line. The Ducks had taken a 30-28 lead on a 47-yard field goal by

Jared Siegel with 4:16 to play before Minnesota (10-3) drove 55 yards on its ensuing possession to set up Lloyd's winner.

The Ducks used two of their timeouts in the final minute to give the offense and quarterback Kellen Clemens one last chance, but the sophomore starter was intercepted with 10 seconds remaining. Clemens ended with career highs in completions (32), attempts (42) and yards (363), as well as matching one Sun Bowl record with three touchdowns and claiming another pinnacle with a 76.2% completion percentage. Samie Parker ended as game MVP after the school's single-game record-holder broke bowl records for catches (16), yards (200) and touchdown catches (two).

Minnesota, which had ranked third nationally in rushing (293.2 avg.), dominated the ground stats with 241 yards on 55 carries. Laurence Maroney led ball-carriers with 15 carries for 135 yards and a TD for Minnesota, and Thomas Tapeh added three scores.

The game opened with a scoreless first quarter, but the teams combined for a bowl-record 31 points in the second period. Clemens opened the scoring with a 9-yard touchdown pass to Dante Rosario with less than a minute elapsed. Siegel hit a season-high three field goals (30, 32 and 47) to earn top special teams honors while Siavii was honored as the game's top lineman.

Minnesota Oregon	-	14 17	14 7			(Coach Glen Mason) (Coach Mike Bellotti)
UO – Dante Rosario 9 run (Jared Siegel kick), 14:06, 2nd						

UM — Thomas Tapeh 1 run (Rys Lloyd kick), 9:50, 2nd

- UO Samie Parker 17 pass from Kellen Clemens, 8:45, 2nd
- UM Tapeh 1 run (Lloyd kick), 1:11, 2nd
- UO Siegel 30 FG, 0:00, 2nd
- UO Tapeh 6 run (Lloyd kick), 8:38, 3rd
- UO Parker 40 pass from Clemens (Siegel kick), 3:09, 3rd
- UM Laurence Maroney 22 run (Lloyd kick), 0:14, 3rd
- UO Siegel 32 FG, 9:36, 4th
- UO Siegel 47 FG, 4:16, 4th UM - Lloyd 42 FG, 0:23, 4th

INDIVIDUAL LEADERS

RUSHING - Maroney15-131 (UM), Tapeh 13-40 (UM), Barber 16-37 (UM), Whitehead 6-35 (UO), Washington 6-28 (UO).

PASSING - Clemens 32-42-1-363 (UO), Abdul-Khaliq 12-21-0-172 (UM), Fife 1-1-0-13 (UO).

RECEIVING - Parker 16-200 (UO), Hosack 6-107 (UM), Whitehead 5-42 (UO), Williams 4-49 (UO), Rosario 3-36 (UO), Day 3-31 (UO).

Team Statistics	MINN	ORE
First Downs	23	25
Rushes-Yards	55-241	24-77
Passes	21-12-0	44-33-1
Passing Yards	172	376
Total Offense	413	453
Punting	3-38.7	3-29.0
Fumbles-Lost	2-1	0-0
Penalties	3-19	5-40
Time of Possession	31:33	28:27





2002 SEATTLE BOWL

Wake Forest 38, Oregon 17 Dec. 30, 2002 Seattle, Wash. Attendance: 38,241

Attempts to rebound from a disappointing last half of its regular season proved futile as big plays and a ball-control offense contributed to Oregon's first post-season setback in four tries.

After jumping onto the scoreboard first via a Jared Siegel field goal, the Ducks were unable to secure their second first down of the game until staring at a 14-3 deficit in Seahawks Stadium. Despite completing only nine passes, Wake Forest's offense took advantage of maintaining possession of the football for 34:34 while scoring on two of four plays longer than 30 yards to account for a second bowl win over Oregon in 11 vears.

Redshirt freshman quarterback Kellen Clemens came off the bench to replace Jason Fife to open the second quarter - responding with his first touchdown pass as a collegian in his most extensive play to date - and helped the Ducks bounce back from an 18-point deficit.

A 43-yard Keenan Howry punt return, followed by the school's career receiving leader's 36-yard run, led to Matt Floberg's lone scoring run of the year to close the gap to 24-17 late in the third quarter. Yet the Oregon offense was unable to take advantage of the momentum as it was limited to only two more first downs the remainder of the afternoon.

Linebackers David Moretti and Kevin Mitchell led the defense with 17 and 15 tackles, respectively, while George Wrighster's five catches propelled him to the top of the school's list for most single-season catches by a tight end ever (41).

Wake Forest	7	14	10	7 — 38	(Coach: Jim Grobe)
Oregon	З	7	7	0 - 17	(Coach: Mike Bellotti)

- UO Jared Siegel 45 FG, 12:25, 1st
- WF Ovie Mughelli 1 run (Matt Wisnosky kick), 10:26, 1st
- WF Jason Anderson 57 pass from James MacPherson (Wisnosky kick), 12:38, 2nd
- WF MacPherson 1 run (Wisnosky kick), 2:40, 2nd
- UO Samie Parker 7 pass from Kellen Clemens (Siegel kick), :26, 2nd
- WF Wisnosky 43 FG, 9:37, 3rd
- UO Matt Floberg 1 run (Siegel kick), 5:39, 3rd
- WF Anderson 63 pass from MacPherson (Wisnosky kick), 2:02, 3rd
- WF Chris Barclay 12 run (Wisnosky kick), 2:48, 4th

INDIVIDUAL LEADERS

RUSHING - Barclay (WF) 19-82, Davis (WF) 9-65, Smith (UO) 18-62, Williams (WF) 16-53, Howry (UO) 1-36.

PASSING — MacPherson (WF) 9-16-0-241, Clemens (UO) 19-31-0-161, Fife (UO) 1-10-0-4.

RECEIVING - Howry (UO) 5-50, Wrighster (UO) 5-34, Parker (UO) 4-43, Anderson (WF) 3-157, Landfried (WF) 3-45, Davis (WF) 2-27, Floberg (UO) 2-21, Willis (UO) 2-16.

Team Statistics	WF	UO
First Downs	23	13
Rushes-Yards	256	125
Passes	16-9-0	41-20-0
Passing Yards	241	165
Total Offense	497	290
Punting	5-48.4	6-50.2
Fumbles-Lost	3-0	1-1
Penalties	3-15	2-10
Time of Possession	34:34	25:26



2002 **FIESTA BOWL**

Oregon 38, Colorado 16 Jan. 1, 2002 Tempe, Ariz. Attendance: 74,118

Joey Harrington threw for four touchdowns and Steve Smith intercepted a bowl-record three passes as No. 2 Oregon pounded No. 3 Colorado in the 31st Fiesta Bowl.

Heisman Trophy finalist Harrington became the first Pac-10 quarterback to lead his team to three bowl wins, and ended his career third at Oregon in passing yards (6,911) and touchdowns (59).

After a first-quarter Buffalo touchdown, the Ducks scored 38 consecutive points. The game's offensive MVP led the charge with a 28-yard scoring strike to Keenan Howry and a season-long 79-yard TD pass to Samie Parker on subsequent drives. The latter marked Oregon's longest scoring play in bowl history and tied for the longest pass in Fiesta Bowl history. On the ground, Maurice Morris brought the crowd to its feet in the second half with a dazzling 49-yard touchdown scamper though a half-dozen would-be tacklers, as he rolled off the back of another. His 89 rushing yards at game's end also made him the first back in Oregon history to run for 1,000 yards in consecutive seasons (1,049). Freshman kicker Jared Siegel also booted a career-long 47-yard field goal early in the fourth quarter.

Colorado tried its luck in the air in the second half, and salvaged a couple of late scores to avoid the biggest defeat in Fiesta Bowl history. The Duck defense held the Buffalo rushers to a combined 49 yards - far below their previous 228.5 avg. that ranked eighth nationally. Wesly Mallard and Dave Moretti led the Duck defenders with 13 and 11 tackles, respectively, while Smith earned the game's top defensive award.

Oregon	7	14	7	10	- 38	(Coach: Mike Bellotti)
Colorado	7	0	0	9	- 16	(Coach: Gary Barnett)

- CU Brandon Drumm 1 run (Brougham kick), 6:26, 1st
- UO Keenan Howry 28 pass from Joey Harrington (Siegel kick), 3:48, 1st
- UO Samie Parker 79 pass from Harrington (Siegel kick), 3:13, 2nd
- UO Onterrio Smith 6 pass from Harrington (Siegel kick), 2:29, 2nd
- UO Maurice Morris 49 run (Siegel kick), 12:33, 3rd
- UO Siegel 47 FG, 12:03, 4th
- UO Justin Peelle 4 pass from Harrington (Siegel kick), 9:38, 4th CU Flores 39 FG, 5:47, 4th

CU - Daniel Graham 4 pass from Craig Ochs (kick failed), :18, 4th

INDIVIDUAL LEADERS


RUSHING - Morris (UO) 11-89, O. Smith (UO) 14-51, Brown (CU) 9-30, Johnson (CU) 8-24, Purify (CU) 6-19.

PASSING - Harrington (UO) 28-42-1-350. Pesavento (CU) 11-27-2-139, Ochs (CU) 13-20-1-140.

RECEIVING - Graham (CU) 10-89, Parker (UO) 9-162, Willis (UO) 6-62, Peelle (UO) 5-66, McCoy (CU) 5-66, Johnson (CU) 3-50, Brunson (CU) 3-35, Howry (UO) 3-33.

Team Statistics	UO	CU
First Downs	20	22
Rushes-Yards	150	49
Passes	42-28-1	47-24-3
Passing Yards	350	279
Total Offense	500	328
Punting	5-36.2	5-40.8
Fumbles-Lost	0-0	1-0
Penalties	8-74	8-55
Time of Possession	31:05	28:55





2000 **HOLIDAY BOWL**

Oregon 35, Texas 30 Dec. 29, 2000 San Diego, Calif. Attendance: 63,278

The Oregon defense limited Texas to only 88 yards total offense in the second half while denying the 12th-ranked Longhorns access to the end zone on their final three possessions of the game to cap the Ducks' first 10-win season in school history.

Quarterback Joey Harrington became only the third player in Holiday Bowl history to run, pass and be on the receiving end of a touchdown toss in the same game as he helped ignite Oregon's fourth-quarter comeback for the fifth time of the season. For his efforts, he was named offensive player of the game.

The Pac-10 co-champions relied on big plays to grab a 14-0 advantage in the opening 13 minutes, but were fortunate to trail by only 21-14 after a blocked punt with 1:11 remaining before the half. However defensive back Ryan Mitchell initiated the momentum swing with his team's second of four interceptions.

Tailback Maurice Morris knotted the score at 21-21 with his longest scoring reception of the season while Allan Amundson came off the bench to set up a go-ahead score with his longest run of his career (36 yards) to provide a brief edge.

After Texas returned the ensuing kickoff into the end zone, Oregon put together an eight-play, 68-yard drive for the winning tally but couldn't rest easy until the final pass fell incomplete in the end zone.

Cornerback Rashad Bauman halted one drive with an interception at the Ducks' 16-yard line with just over a minute remaining to play to go along with his six tackles to earn defensive player-of-the-game honors. Outside linebacker Garrett Sabol led all tacklers with 12 stops.

Texas	0	21	0	9	- 30	(Coach: Mack Brown)
Oregon	14	0	7	14	— 35	(Coach: Mike Bellotti)

UO - Justin Peelle 1 pass from Joey Harrington (Frankel kick), 8:35, 1st

- UO Harrington 18 pass from Keenan Howry (Frankel kick), 2:19, 1st
- UT Hodges Mitchell 3 run (Stockton kick), 10:39, 2nd
- UT Chris Simms 4 run (Stockton kick), 4:14, 2nd
- UT Greg Brown 23 interception return (Stockton kick), 3:46, 2nd
- UO Maurice Morris 55 pass from Harrington (Frankel kick), 12:32, 3rd
- UO Harrington 9 run (Frankel kick), 9:43, 4th
- UT Victor Ike 93 kickoff return (Stockton kick), 9:25, 4th
- UO Jason Willis 4 run (Frankel kick), 5:46, 4th
- UT Team safety


INDIVIDUAL LEADERS

RUSHING – Morris (UO) 26-82, Amundson (UO) 5-48, Mitchell (UT) 17-41.

PASSING - Harrington (UO) 19-30-1-273, Simms (UT) 17-33-4-245.

RECEIVING - Morris (UO) 5-104, Healy (UT) 5-98, Howry (UO) 5-59, Peelle (UO) 4-48; Johnson (UT) 4-42; Willis (UO) 3-33.

Team Statistics	UT	UO
First Downs	19	21
Rushes-Yards	31-54	40-129
Passes	33-17-4	32-20-1
Passing Yards	245	291
Total Offense	299	420
Punting	3-42.3	5-32.4
Fumbles-Lost	3-1	1-1
Penalties	6-55	6-50
Time of Possession	28:09	31:51



1999 SUN BOWL

Oregon 24, Minnesota 20 Dec. 31, 1999 El Paso, Texas Attendance: 48,757

Joey Harrington completed a 10-yard scoring pass to Keenan Howry with only 1:32 remaining to play to lead Oregon to the Pac-10's lone post-season triumph in five tries.

No. 12 Minnesota grabbed a 20-17

advantage on the first play of the final period with its third touchdown pass of the afternoon before the Ducks came from behind in the closing minutes for the fourth time this season. Harrington, who remained unbeaten in his fourth career start, waited until 7:28 remained on the clock before engineering Oregon's longest scoring drive of the season, capping a 12-play, 87-yard drive in 5:56 with his lone touchdown toss of the day. The Portland sophomore, who had previously run for a pair of scores, connected on four of five aerials on the decisive series, including a fourth-down strike for 23 yards to Tony Hartley to keep the drive alive.

Yet it wasn't until a Dietrich Moore quarterback sack and Saul Patu fumble recovery that the Ducks could breathe easier. The Ducks' defense limited the nation's 11th-ranked rushing offense to only 96 yards, while the Oregon offense wore down the opposition that tied for eighth in the country in scoring defense. Peter Sirmon led all Oregon defenders with 16 tackles while Moore and Matt Smith each took part in two quarterback sacks.

Michael Fletcher picked off one of two interceptions and added a 16-yard punt return to set up Oregon's 37-yard field goal.

Minnesota Oregon	7 0	0 7	6 10			(Coach: Glen Mason) (Coach: Mike Bellotti)
LIM — R. Johnson 1 pass from B. Cockerbam (Nystrom kick), 3:52, 1st						

UO - Joey Harrington 5 run (Nathan Villegas kick), 1:11, 2nd

- UM Arland Bruce 38 pass from Cockerham (kick failed), 12:42, 3rd

UO — Harrington 1 run (Villegas kick), 8:04, 3rd UO — Villegas 37 FG, 3:11, 3rd

UM - Johnson 7 pass from Cockerham (Nystrom kick), 14:56, 4th

UO - Keenan Howry 10 pass from Harrington (Villegas kick), 1:32, 4th

INDIVIDUAL LEADERS

RUSHING - Droughns 21-95 (UO), Hamner (UM) 20-64, Ho-Ching (UO) 9-56, Cockerham (UM) 12-26.

PASSING - Cockerham (UM) 19-37-2-257, Harrington (UO) 20-43-0-232.

RECEIVING - Hartley (UO) 7-113, Johnson (UM), 7-54, Leverson (UM) 6-126, Howry (UO) 3-54.

Team Statistics	MINN	UO
First Downs	19	22
Rushes-Yards	35-96	39-156
Passes	37-19-2	43-20-0
Passing Yards	257	232
Total Offense	353	38 8
Punting	7-46.1	8-40.6
Fumbles-Lost	1-1	2-1
Penalties	5-58	4-25
Time of Possession	24:35	35:25





1998 **ALOHA BOWL**

Colorado 51, Oregon 43 Dec. 25, 1998 Honolulu, Hawaii Attendance: 38,803

Oregon's 22-point fourth-guarter rally was not enough to overcome a seasonhigh six turnovers and opponent's big plays as it dropped its second post-season bid to the Buffaloes in four years.

Colorado returned the opening kickoff 93 yards for a score to pace a 17-point first-quarter outburst in a game that established a Pac-10 post-season record for most total points by two teams.

Trailing 44-14 midway through the third quarter, the Ducks converted four of their next five drives into touchdowns before a fourth-down pass from Akili Smith to Bobby Nero fell incomplete with only 2:19 remaining in the game. Smith capped a brilliant senior season by throwing for the fourth-highest singlegame total in school history, earning the game's co-MVP honors. Tailback Derien Latimer, making only his fourth start of the year, tied an Aloha Bowl record by running for three scores as Oregon accumulated 308 yards total offense in the second half against a squad which ended the year ranked 13th in the country in total defense (296.0 avg.).

Smith struggled to complete only eight of 21 passes in the first half before returning to form to pinpoint 16 of 25 aerials for 290 yards in the final 30 minutes. Wide receivers Damon Griffin and Donald Haynes became the school's first tandem in two years to each accumulate better than 100 yards receiving.

The Ducks' defense played deceivingly well, led by senior linebacker Chris Vandiver's 15 tackles. Colorado was limited to 130 yards of offense in the second half.

Colorado	17	20	7	7 - 51 (Coach: Rick Neuheisel)
Oregon	0	14	7	22 – 43 (Coach: Mike Bellotti)

CU — Brian Kelly 93 kickoff return (Jeremy Aldrich kick), 14:43, 1st

- CU Aldrich 48 FG, 6:36, 1st
- CU Javon Green 5 pass from Mike Moschetti (Aldrich kick), 2:10, 1st
- UO Derien Latimer 11 run (Nathan Villegas kick), 13:23, 2nd
- CU Marcus Stiggers 58 pass from Moschetti (Aldrich kick), 12:19, 2nd
- CU Aldrich 41 FG, 10:00, 2nd
- UO Latimer 4 run (Villegas kick), 7:11, 2nd
- CU Darrin Chiaverini 72 pass (Aldrich kick), 6:53, 2nd
- CU Aldrich 23 FG, 00:02, 2nd
- CU Damon Wheeler 52 fumble return (Aldrick kick), 10:39, 3rd
- UO Jed Weaver 9 pass from Akili Smith (Villegas kick), 7:31, 3rd
- UO Latimer 1 run (Villegas kick), 13:34, 4th
- CU Daniel Graham 20 pass from Moschetti (Aldrich kick), 10:45, 4th
- UO Smith 1 run (Villegas kick), 7:13, 4th
- UO Donald Haynes 42 pass from Smith (Bobby Nero pass), 5:55, 4th

INDIVIDUAL LEADERS

RUSHING - Cherrington (CU) 10-92, Latimer (UO) 19-74.

PASSING — Smith (UO) 24-46-1-456, Moschetti (CU) 11-23-0-213.

RECEIVING - Griffin (UO) 8-146, Haynes (UO) 7-148, Chiaverini (CU) 3-96, Stiggers (CU) 3-81, Nero (UO) 3-63, Weaver (UO) 3-45.

Team Statistics	CU	UO
First Downs	13	27
Rushes-Yards	35-176	35-79
Passes	24-12-0	46-24-1
Passing Yards	221	456
Total Offense	397	535
Punting	6-51.5	4-48.3
Fumbles-Lost	3-1	5-5
Penalties	8-75	4-30
Time of Possession	26:42	33:18



1997 LAS VEGAS BOWL

Oregon 41, Air Force 13 Dec. 20, 1997 Las Vegas, Nev. Attendance: 21,514

An explosive Oregon offense put together its most potent display of the year while a maligned defense stuffed the nation's ninth-best rushing attack to pace its first post-season triumph in eight years over 23rd-ranked Air Force.

The Ducks tallied touchdowns on their first two plays from scrimmage and ate up less than a minute off the clock on each of their five offensive touchdowns. Pat Johnson accounted for his first of two scores on a bomb from Akili Smith to open the barrage and Saladin McCullough rambled for his longest run as a collegian to help seize the early momentum.

Meanwhile, an inspired defense which came into the game yielding over 440 yards per game, dismantled the Falcons' option attack and limited them to a season-low 211 yards total offense. The Ducks' defenders were so dominating that they refused to allow the cadets to cross midfield until the second quarter and thwarted a second attempt into Oregon territory with a Jaiya Figueras interception.

Adding to the team victory was a blocked punt by true freshman Garrett Sabol midway through the second period, resulting in a Kevin Parker recovery in the end zone and a 19-0 Oregon lead. The victors accumulated 313 of their season-high 583 yards total offense during the game's first 30 minutes against a contingent ranked third in the country in scoring defense (12.4 avg.) and 10th in total defense (289.3 avg.)

Jason Maas came off the bench to throw for three touchdowns and scrambled for 28 yards that kept a drive alive before concluding with Tony Hartley's score 28 seconds before halftime.

Yet it was Johnson who was named the games most valuable player after accumulating 272 all-purpose yards.

Peter Sirmon ended the day with 11 tackles and Michael Fletcher added nine as the defenders limited Åir Force to only three first downs and 92 yards total offense in the second half.

Oregon	13	13	8	7 — 41 (Coach: Mike Bellotti)
Air Force	0	0	13	0 — 13 (Coach: Fisher DeBerry)

UO — Pat Johnson 69 pass from Akili Smith (Josh Frankel kick), 14:42, 1st

- UO Saladin McCullough 76 run (kick failed), 12:54, 1st
- UO Kevin Parker 0 punt return (kick failed), 8:33, 2nd
- UO Tony Hartley 7 pass from Jason Maas (Joshua Smith kick), :28, 2nd
- AF Blane Morgan 1 run (Alex Wright kick), 8:29, 3rd
- UO Hartley 21 pass from Maas (Blake Spence pass), 4:55, 3rd
- Bryce Fisher 45 fumble return (pass failed), :43, 3rd AF _
- UO Johnson 78 pass from Maas (J. Smith kick), 14:50, 4th

INDIVIDUAL LEADERS

RUSHING - McCullough (UO) 17-150, Singleton (AF) 13-66, Maas (UO) 5-40, Latimer (UO) 5-30.

PASSING — Maas (UO) 9-15-0-188, A. Smith (UO) 4-10-1-87, Morgan (AF) 6-19-1-59.

RECEIVING - Johnson (UO) 5-169, Hartley (UO) 3-35, Spence (UO) 2-59, Newman (AF) 2-29.

Team Statistics	UO	AF
First Downs	22	11
Rushes-Yards	43-266	41-152
Passes	30-16-1	21-6-1
Passing Yards	317	59
Total Offense	583	211
Punting	6-38.7	10-36.6
Fumbles-Lost	3-2	1-1
Penalties	19-166	7-57
Time of Possession	30:18	29:42





1996 **COTTON BOWL**

Colorado 38, Oregon 6 Jan. 1, 1996 **Dallas**, Texas Attendance: 58,214

Oregon's inability to capitalize on some early scoring opportunities proved costly and the seventh-ranked Buffaloes were able to break the game open with a few big plays of their own in the third quarter as the Ducks again returned home empty from their second straight New Year's Day bowl appearance.

At times it appeared the Ducks almost had as much trouble navigating the unfavorable weather conditions as it did the Colorado defense, which held Oregon to 139 yards under its total offensive average, but that couldn't account for the five turnovers which directly led to a trio of Colorado touchdowns. No one miscue had a bigger effect on the game's outcome as a 95-yard interception return for a second-quarter score after junior quarterback Tony Graziani had driven the Ducks to the nine-yard line.

Pacific-10 Conference all-purpose running leader Ricky Whittle returned the opening kickoff 63 yards to the Colorado 26-yard line but the Ducks were unable to advance beyond the eight-yard line and were forced to settle for a Joshua Smith field goal. Moments later, linebacker Rich Ruhl picked off a John Hessler pass to present Oregon with another golden opportunity but another stalled drive resulted in the Ducks' 33-yard three-pointer. Little was it known that 12th-ranked Oregon would be able to penetrate the

20-yard line only once more prior to the closing seconds of the contest.

The Ducks' defense proved to be up to the task against the nation's sixth-best offense, providing the offense with field position inside the midfield stripe two more times after taking a 6-0 lead and kept Oregon within striking distance at halftime. But a 19-point explosion in the third quarter in less than eight minutes proved to be too much to overcome.

Oregon's defenders were victimized by a 62-yard pass play and another 55yard run to set up a pair of scores and account for almost half of Colorado's 313 offensive yards. Sophomore Kenny Wheaton added his fifth interception of the year and cornerback Ronnie Gipson recovered one fumble for a unit paced by Troy Bailey's and Brian Collins' seven tackles.

Oregon	6	0 0	0-6	(Coach: Mike Bellotti)
Colorado	0	13 19	6-38	(Coach: Rick Neuheisel)

- UO Joshua Smith 25 FG, 12:53, 1st
- UO Smith 33 FG, 8:33, 1st
- CU John Hessler 1 run (Neil Voskeritchian kick), 14:56, 2nd
- CU Marcus Washington 95 interception return, (kick failed), 6:31, 2nd
- CU Matt Lepsis 2 pass from Hessler (Voskeritchian kick), 13:37, 3rd
- CU Herchell Troutman 6 run (run failed), 8:40, 3rd
- CU Phil Savoy 12 pass from Hessler (kick blocked), 5:42, 3rd
- CU Ayyub Abdul-Rahmaan 5 run (kick blocked), 1:11, 4th


INDIVIDUAL LEADERS

RUSHING - Troutman (CU) 13-100, Whittle (UO) 12-50, Parker (UO) 3-43.

PASSING - Hessler (CU) 11-26-2-115, Graziani (UO) 19-37-2-113.

RECEIVING -- Whittle (UO) 4-18, Savoy (CU) 3-29, McLemore (UO) 3-26, Kidd (CU) 2-73, Hodge (UO) 2-33.

UO	CU
16	16
29-105	41-170
44-21-2	27-12-2
162	143
267	313
5-38.4	4-28.5
4-3	2-1
8-67	6-41
30:01	29:59
	16 29-105 44-21-2 162 267 5-38.4 4-3 8-67



1995 **ROSE BOWL**

Penn State 38, Oregon 20 Jan. 2, 1995 Pasadena, Calif. Attendance: 102,247

Oregon wasn't satisfied with just advancing to the Rose Bowl, not intimidated by facing an unbeaten opponent supposedly armed with the best offense in history nor awed by the largest crowd ever to watch the Ducks play football. And, when it was over, Oregon proved it truly belonged in Pasadena.

The Ducks represented its league for the first time in 37 years in the post-season game reserved for the champion and no Pacific-10 Conference sympathizer was embarrassed to have Oregon as its emissary. The Ducks' offense pushed second-ranked Penn State around for 501 yards and its defense lived up to its advance billing.

It was Oregon's resolve that was tested when All-America tailback Ki-Jana Carter streaked 83 yards on Penn State's first offensive play to saddle the Ducks with an early 7-0 deficit. It didn't take Oregon long to knot the score and senior quarterback Danny O'Neil's second touchdown pass of the day brought the Ducks back to a 14-14 stalemate following linebacker Reggie Jordan's interception of Penn State quarterback Kerry Collins.

Oregon's offense was not appreciably scuttled throughout the game. O'Neil contributed in some form to 13 Rose Bowl records, including individual marks for passes attempted and completed and yardage through the air.

Penn State led the nation in offense with a 520-yard average, but was held below that figure by Gang Green, the acronym for Oregon's aggressive defense. The Big Ten Conference champion scored all three second-half touchdowns after taking possession in Oregon territory.

O'Neil's record day resulted in tight end Josh Wilcox catching 11 passes and flanker Cristin McLemore 10 more.

Penn State	7	7 14 10-38	(Coach: Joe Paterno)
Oregon	7	0 7 6-20	(Coach: Rich Brooks)

- PS Ki-Jana Carter 83 run (Brett Conway kick), 10:50, 1st
- UO Josh Wilcox 1 pass from Danny O'Neil (Matt Belden kick), 10:05, 1st
- Brian Milne 1 run (Conway kick), 1:26, 2nd PS
- UO Cristin McLemore 17 pass from O'Neil (Belden kick), 4:54, 3rd
- PS Carter 17 run (Conway kick), 3:53, 3rd
- PS Carter 3 run (Conway kick), 2:01, 3rd
- PS Conway 43 FG, 5:43, 4th
- PS Jon Witman 9 run (Michael Barninger kick), 4:24, 4th
- UO Ricky Whittle 3 run (pass failed), 2:44, 4th

INDIVIDUAL LEADERS

RUSHING - Carter (PS) 21-156, Whittle (UO) 12-45, Milne (PS) 9-36.

PASSING — O'Neil (UO) 41-61-2-456, Collins (PS) 19-30-1-200.

RECEIVING - Wilcox (UO) 11-135, McLemore (UO) 10-90, Engram (PS) 5-52, Scott (PS) 4-41.

Team Statistics	PS	UO
First Downs	22	27
Rushes-Yards	39-228	31-45
Passes	31-20-1	61-41-2
Passing Yards	202	456
Total Offense	430	501
Punting	6-41.7	6-42.8
Fumbles-Lost	1-1	1-0
Penalties	5-37	6-52
Time of Possession	29:18	30:42

194 • 2006 Football Guide



INDEDENDENHE

1992 **INDEPENDENCE** BOWL

Wake Forest 39, Oregon 35 Dec. 31, 1992 Shreveport, La. Attendance: 31,337

Oregon's third consecutive post-season game went down to the wire, but Wake Forest wound up in the winner's photo on the strength of a fourth-quarter stretch run in the first-ever meeting between the

intersectional rivals.

The Ducks appeared to be clicking on all cylinders for the game's first 35 minutes, sprinting to a 29-10 advantage after Oregon's defense scored for the second time during the warm afternoon. The Demon Deacons had been victimized by five turnovers and the Ducks had taken full benefit.

Even though Wake Forest needed less than three minutes to post a 7-0 lead, Oregon scored 29 of the game's next 32 points, taking the lead when cornerback Herman O'Berry picked the pocket of tailback Ned Moultrie and dashed 24 yards for the score.

Oregon appeared to be cruising early in the second half. The Ducks realized no points from still another defensive gem by O'Berry, his seventh interception of the year, but cornerback Alex Molden duplicated it moments later and literally walked the eight yards to the end zone.

However, the shift in momentum after that was dramatic. Oregon's offense went dry and Wake Forest cruised to scores on four straight possessions to take control.

Quarterback Danny O'Neil hit 24 of 40 passes for 227 yards, but the Ducks managed just 112 yards rushing and not many after Sean Burwell's 40-yard scamper early in the game.

O'Berry was honored as the game's outstanding defensive player after two fumble recoveries and an interception. End Romeo Bandison also enjoyed an outstanding performance with two quarterback sacks and two other tackles for minus yardage among his six total tackles.

Oregon	13	9	7	6- 35	(Coach: Rich Brooks)
Wake Forest	7	3	14	15- 39	(Coach: Bill Dooley)

- WF John Leach 1 run (Mike Green kick), 12:33, 1st
- UO Sean Burwell 40 run (Tommy Thompson kick), 9:21, 1st
- UO Herman O'Berry 24 fumble recovery (pass failed), 1:08, 1st
- WF Green 38 FG, 11:01, 2nd
- Vince Ferry 4 pass from Danny O'Neil (Thompson kick), 4:03, 2nd
 UO Thompson 48 FG, :47, 2nd
- UO Alex Molden 8 interception return (Thompson kick), 9:43, 3rd
- WF Ned Moultrie 1 run (Green kick), 3:54, 3rd
- WF Todd Dixon 30 pass from Keith West (Green kick), :45, 3rd
- WF Dixon 61 pass from Bobby Jones (Leach pass from West), 12:02, 4th WF Leach 6 run (Green kick), 5:19, 4th
- UO Ronnie Harris 10 pass from O'Neil (pass failed), 1:05, 4th

INDIVIDUAL LEADERS

RUSHING - Leach (WF) 21-116, Moultrie (WF) 11-60, Burwell (UO) 11-48, Whittle (UO) 7-27.

PASSING - West (WF) 15-27-3-262, O'Neil (UO) 24-40-1-227.

RECEIVING - Harris (UO) 6-74, Dixon (WF) 5-166, Burwell (UO) 5-39, Mills (WF) 4-83.

Team Statistics	UO	WF
First Downs	17	18
Rushes-Yards	32-112	49-193
Passes	40-24-1	29-16-3
Passing Yards	323	227
Total Offense	339	516
Punting	7-35.9	4-39.5
Fumbles-Lost	0-0	3-3
Penalties	6-55	11-108
Time of Possession	29:25	30:35

1990 **FREEDOM BOWL**

Colorado State 32, Oregon 31 Dec. 29, 1990 Anaheim. Calif. Attendance: 41.450

Oregon's two-point conversion attempt with just over one minute left in the game fell inches short to prevent consecutive rallies to post-season victories in the Ducks' first-ever consecutive bowl trips.

Mistakes haunted the Ducks throughout, exemplified by Colorado State's five points to take the lead while limited to five yards and no first downs in the third quarter. Despite that, Oregon remained in position to win the game in the closing minutes behind the arm of quarterback Bill Musgrave, Oregon's bowl MVP for the second straight year.

Musgrave directed a 79-yard drive with the help of third-down completions of 31 and 21 yards to Joe Reitzug, culminating when freshman tailback Sean Burwell plunged for the score with 61 seconds left. But, Musgrave's completed conversion pass to senior flanker Michael McClellan was stopped short of the end zone.

Musgrave threw for the second-highest total in the Freedom Bowl's sevenyear history and his record-tying 29 completions were one of the game's 15 records set or tied by Oregon, which also included McClellan's receptions and 46-yard kickoff return.

However, the Ducks' offense mustered only seven yards rushing and three fumbles, a muffed punt attempt and a costly penalty for roughing the passer led to 25 of the Rams' 32 points. Oregon's chance to win was made possible by Marcus Woods' block of a Colorado State extra point with just under five minutes to play in front of a bowl-record 17,500 Oregon partisans.

Sophomore inside linebacker Joe Farwell led the defense, accumulating 12 unassisted tackles among his game-high 15 stops.

Colorado State	7	7	5	13 — 32	(Coach: Earle Bruce)
Oregon	7	10	0	14 — 31	(Coach: Rich Brooks)

- CS Mike Gimenez 1 run (Mike Brown kick), 8:36, 1st
- UO Anthony Jones 16 pass from Bill Musgrave (Gregg McCallum kick), 2:37, 1st
- McCallum 23 FG, 11:56, 2nd Tony Alford 1 run (Brown kick), 8:01, 2nd UO — CS -
- UO Sean Burwell 3 pass from Musgrave (McCallum kick), :23, 2nd
- CS CS Safety, Bud Bowie recovered fumble in end zone, 7:24, 3rd _ Brown 35 FG, 2:23, 3rd
- Michael McClellan 44 pass from Musgrave (Burwell pass from UO — Musgrave), 14:24, 4th
- Greg Primus 49 pass from Gimenez (Brown kick), 12:21, 4th CS
- CS Todd Yert 52 run (kick blocked), 4:59, 4th
- Burwell 1 run (pass failed), 1:01, 4th UO

INDIVIDUAL LEADERS

RUSHING - Yert (CS) 12-94, Copeland (CS) 8-44, Alford (CS) 14-42, Burwell (UO) 12-20.

PASSING - Musgrave (UO) 47-29-0-392, Gimenez (CS) 10-5-1-73, Verdugo (CS) 5-3-0-35.

RECEIVING - McClellan (UO) 9-148, Burwell (UO) 7-54, Reitzug (UO) 5-97, Primus (CS) 2-63, Harris (UO) 2-37, Jones (UO) 2-35, Yert (CS) 2-18, Lidner (CS) 2-17, Kelemeni (UO) 2-11.

Team Statistics	UO	CSU
First Downs	21	16
Rushes-Yards	26-7	49-196
Passes	47-29-0	15-8-1
Passing Yards	392	108
Total Offense	399	304
Punting	3-38.3	6-34.7
Fumbles-Lost	5-3	2-0
Penalties	7-60	5-47
Time of Possession	30:14	29:46





1989 INDEPENDENCE BOWL

Oregon 27, Tulsa 24 Dec. 16, 1989 Shreveport, La. Attendance: 30,333

Junior quarterback Bill Musgrave directed Oregon to 17 points in the final 18 minutes and sophomore kicker Gregg Mc-Callum provided the clincher with a 20-yard

field goal with 3:07 remaining to rally the Ducks to victory in their first bowl appearance in 26 years.

Trailing by 24-10 late in the third quarter, Musgrave capped a 54-yard scoring drive with his second touchdown pass of the night, a nine-yard strike to junior wide receiver Joe Reitzug. The bowl's offensive player of the game completed five of six passes for 53 yards during the key drive. Musgrave then put the finishing touches on the Ducks' next possession with the first rushing touchdown of his career to forge a 24-24 tie.

Oregon's defense played a major role in the comeback, limiting the golden Hurricane to 102 yards total offense in the second half and holding Tulsa on fourth down to set up McCallum's winning field goal.

Senior cornerback Chris Oldham picked off a pair of interceptions to earn defensive player of the game honors and linebacker Mark Kearns added 11 tackles to his one fumble recovery. Sophomore defensive end Matt LaBounty secured the 14th annual Independence Bowl victory with a 26-yard quarterback sack with 2:12 remaining.

The error-prone Ducks dug themselves a 17-10 halftime deficit after Tulsa returned a blocked punt for a touchdown 22 seconds before the intermission. The Hurricane, who earlier had capitalized on a first-quarter Oregon interception, then scored on its second drive of the second half before Oregon was able to mount its resurgence in cold and windy conditions that dropped to 29 degrees at kickoff.

Oregon	3	7	7	10 — 27	(Coach: Rich Brooks)
Tulsa	7	10	7	0 - 24	(Coach: Dave Rader)

TU - Brent Adams 1 run (Dave Fuess kick), 7:44, 1st

- UO Gregg McCallum 29 FG, 1:25, 1st
- UO Tony Hargain 20 pass from Bill Musgrave (McCallum kick), 6:56, 2nd
- TU Fuess 26 FG, 2:15, 2nd
- TU Derrick Williams 21 blocked punt return (Fuess kick), 0:22, 2nd

TU - Adams 1 run (Fuess kick), 5:50, 3rd

- UO Joe Reitzug 9 pass from Musgrave (McCallum kick), 2:05, 3rd
- UO Musgrave 1 run (McCallum kick), 12:38, 4th

UO - McCallum 20 FG, 3:07, 4th

INDIVIDUAL LEADERS

RUSHING - Loville (UO) 20-82, Adams (TU) 26-72, Obee (UO) 2-34.

PASSING - Musgrave (UO) 39-22-2-320, Rubley (TU) 34-17-2-183.

RECEIVING — Reitzug (UO) 6-121, Hargain (UO) 5-100, McVey (TU) 4-47.

Team Statistics	UO	TU
First Downs	16	14
Rushes-Yards	36-140	36-70
Passes	40-23-2	34-17-2
Passing Yards	320	183
Total Offense	460	253
Punting	3-23.5	5-34.8
Fumbles-Lost	2-1	3-1
Penalties	5-49	1-15
Time of Possession	29:25	30:35



1963 SUN BOWL

Oregon 21, SMU 14 Dec. 31, 1963 El Paso, Texas Attendance: 18,646

Oregon rode the arm of quarterback Bob Berry in the first half and then relied on its defense in the final two quarters to preserve the Ducks' first bowl victory in 47 years in the 29th Sun Bowl contest.

Playing without two-time All-American Mel Renfro due to a wrist injury, the nation's fourth-ranked offense vaulted Oregon out to a 21-0 halftime advantage, thanks in part to a pair of H.D. Murphy interceptions. But it was the SMU offense which seized the limelight after the intermission, completing 17 of 28 passes in the final 30 minutes

that same span. Murphy set up Oregon's first score with a 49-yard interception return in the first quarter, capped by Dennis Keller's nine-yard run. Murphy's second theft twarted a potential SMU scoring drive on the Ducks' three-yard line.

while the Mustangs' defense limited the Ducks to only four first downs during

Berry's pinpoint spirals earned him the game's most valuable player honors as he connected with Dick Imwalle and Paul Burleson for second-quarter scoring passes of 23 and 20 yards, respectively.

Defensive back Ron Martin played a major role in the final touchdown, recovering a Mustang fumble at Oregon's 36 before the Ducks' junior signal-caller led his team into the end zone with less than a minute remaining before the half.

Oregon's defense was up to the task of slowing SMU's comeback in the third quarter, halting drives at the two and 21-yard line. However, the Mustangs' John Roderick caught a pair of touchdown passes in the final 10 minutes to keep his team's hopes alive. The Ducks' victory was finally secured when a SMU onside kick rolled out of bounds with 24 seconds to play.

SMU					(Coach: Hayden Fry)
Oregon	7	14	0	0 - 21	(Coach: Len Casanova)

UO – Dennis Keller 9 run (Buck Corey kick), 5:23, 1st

- UO Dick Imwalle 23 pass from Bob Berry (Herm Meister kick), 6:20, 2nd
- UO Paul Burleson 20 pass from Berry (Meister kick), :58, 2nd

SM- John Roderick 3 pass from Danny Thomas (pass failed), 9:29, 4th

SM- Roderick 7 pass from Mac White (White run), :24, 4th

INDIVIDUAL LEADERS


RUSHING — White (SMU) 10-60, Murphy (UO) 3-49, Keller (UO) 13-40.

PASSING - Thomas (SMU), 26-15-2-188, Berry (UO) 26-11-1-146.

RECEIVING — Jernigan (SMU) 7-112, Roderick (SMU) 5-61, Imwalle(UO) 3-57, Hill (UO) 3-27.

Team Clatistics	CMU	
Team Statistics	SMU	UO
First Downs	20	16
Rushes-Yards	35-145	41-153
Passes	34-18-4	28-12-1
Passing Yards	232	166
Total Offense	377	319
Punting	4-39.3	7-36.0
Fumbles-Lost	4-1	1-1
Penalties	5-38	7-79





1960 **LIBERTY BOWL**

Penn State 41, Oregon 12 Dec. 17, 1960 Philadelphia, Pa. Attendance: 16,624

Penn State's scoring barrages in the second and fourth quarter proved to be too much for the Ducks to overcome as the Nittany Lions successfully defended their Liberty Bowl title in the second-annual contest.

Quarterback Dick Hoak didn't appear to

let the 30-degree temperatures and three-foot snowbanks along the sidelines bother him, running for two Penn State touchdowns and passing for a third to account for Oregon's most decisive setback in five seasons. In addition, Hoak picked off a pair of errant Duck passes which led to the winner's final two scores.

Despite his heroics, it was Oregon's Dave Grayson who came away with back of the game honors, rushing for 93 yards and adding 43 yards in receptions. Grayson accounted for 35 of the 88 yards on the Ducks' opening scoring drive before completing the team's third-quarter march with a 10-yard scoring run.

Defensively, Grayson recovered a Nittany Lion fumble in the end zone to prevent a second consecutive Penn State score in the second quarter, but Penn State took advantage of an Oregon fumble to accumulate 14 points in the final 2:25 before the half.

The Ducks threatened to make a game of it on Grayson's scoring run to conclude the team's second series after the intermission. However, Penn State mounted scoring drives the first three times it had the ball in the final period.

Penn State	0	21	0	20 - 41	(Coach: Rip Engle)
Oregon	6	0	6	0-12	(Coach: Len Casanova)

- UO Dave Grosz 1 run (kick failed), 5:40, 1st
- PS Don Jonas 1 run (Henry Opperman kick), 12:50, 2nd
- PS Al Gursky 2 run (Opperman kick), 2:25, 2nd
- PS Dick Hoak 6 run (Opperman kick), :41, 2nd
- UO Dave Grayson 10 run (pass failed), 5:31, 3rd
- PS Ed Caye 1 run (Opperman kick), 9:03, 4th
- PS Hoak 11 run (kick failed), 7:14, 4th PS Dick Pae 33 pass from Hoak (Jonas kick), 5:14, 4th

INDIVIDUAL LEADERS

RUSHING - Grayson (UO) 10-93, Hoak (PS) 9-61, Kerr (PS) 12-47.

PASSING - Grosz (UO) 15-9-2-178, Hoak (PS) 5-3-0-67, Hall (PS) 7-4-0-47.

RECEIVING - Bruce (UO) 4-90, Opperman (PS) 4-49, Grayson (UO) 1-43, Pae (PS) 1-33.

Team Statistics	PSU	UO
First Downs	25	17
Rushes-Yards	73-301	36-187
Passes	14-8-0	16-10-2
Passing Yards	119	173
Total Offense	420	360
Punting	4-25.0	4-34.0
Fumbles-Lost	3-1	4-2
Penalties	6-40	2-12



1958 **ROSE BOWL**

Ohio State 10, Oregon 7 Jan. 1. 1958 Pasadena, Calif. Attendance: 98,202

Oregon quarterback Jack Crabtree's fourth-down pass to Ron Stover fell incomplete with 47 seconds remaining to allow Ohio State to avert one of the biggest upsets in the 44-year history of the New Year's Day classic.

The Ducks began their last-gasp effort against the nation's No. 1-ranked Buck-

eyes from their own 17-yard line with 4:29 to play. A pass interference call, a 17-yard Crabtree pass to Stover and the Oregon field general's six-yard run advanced the ball to the Ohio State 43 before the team's final two attempts failed to move the ball closer to victory.

Ohio State, which had captured the Big Ten Conference crown for the third time in four years, opened the game in convincing fashion, climaxing its 79-yard drive with a one-yard run by quarterback Frank Kremblas. The Buckeyes' lone touchdown drive was kept alive by a pair of key third-down conversions.

The Ducks knotted the score at 7-7 early in the second quarter, Jim Shanley's five-yard run capping an 80-yard march in 10 plays.

Crabtree completed 10 to 17 passes for 135 yards to receive player of the game honors, becoming only the third player in the bowl's history to earn that distinction playing for the losing team. In addition, Stover established a Rose Bowl record for most yards receiving by a Pacific Coast Conference participant.

Despite the Buckeyes' 34-yard field goal with 14:02 left, Oregon had its chances to pull off the upset. But, Jack Morris' three-point try from the same spot hooked to the left at the 5:20 mark in the third quarter and the Ducks coughed up the ball on the winner's 24-yard line following Crabtree's 23-yard completion to Stover.

Ohio State Oregon	7 0				(Coach: Woody Hayes) (Coach: Len Casanova)
----------------------	--------	--	--	--	-----------------------------------------------

OS - Frank Kremblas 1 run (Kremblas kick), 7:03, 1st

UO - Jim Shanley 5 run (Jack Morris kick), 12:25, 2nd

OS - Don Sutherlin 34 FG, 14:02, 4th

INDIVIDUAL LEADERS

RUSHING - White (OSU) 25-93, Clark (OSU) 14-82, Shanley (UO) 11-59, Morris (UO) 11-57.

PASSING - Crabtree (UO) 17-10-2-135, Kramblas (OSU) 6-2-0-59, West (UO) 3-3-0-42.

RECEIVING - Stover (UO) 10-144, Houston (OSU) 2-59, Tourville (UO) 2-27.

Team Statistics	OSU	UO
First Downs	19	21
Rushes-Yards	61-245	42-160
Passes	6-2-0	21-14-2
Passing Yards	59	191
Total Offense	304	351
Punting	2-19.0	0-0.0
Return Yards	5	0
Fumbles-Lost	0-0	3-2
Penalties	3-15	3-25



UNIVERSITY OF CREEDA N. SPUTRERN METRODIST UNIVERSITY

winners of the Southwest Conference in the first meeting ever between the two schools.

The combined running, passing and kicking exploits of SMU's Kyle Rote and 1948 Heisman Trophy winner Doak Walker were too much to overcome. Rote ran for 93 yards and caught four passes for 55 yards while Walker completed six of 10 aerials for 79 yards and rushed for another 66.

But it was the duo's kicking exploits that inflicted the most first-half damage. The two-time All-America Walker pulled off a 79-yard quick kick to the Ducks' one-foot line and Rote successfully duplicated the effort with an 84-yard boot rolling dead at the 12 in the second quarter.

The Mustangs jumped on top from the outset, capping the game's initial 73-yard drive with Walker's one-yard run. George Bell's interception later in the opening period and Dewayne Johnson's second-quarter theft prevented further SMU damage. By the time Oregon was able to regroup around its veteran signal-caller, who became the school's first player to pass for more than 1,000 yards in a single season, the Ducks faced a 14-0 deficit.

Oregon scored its first touchdown early in the fourth quarter on a 24-yard pass to Dick Wilkins before SMU countered with its third score with 8:45 remaining. Van Brocklin's 41-yard pass to Darrell Robinson set up the game's final score by Bob Sanders two minutes later.

SMU	7	0	7	7 — 21	(Coach: Matty Bell)
Oregon	0	0	0	13 — 13	(Coach: Jim Aiken)

SM — Doak Walker 1 run (Walker kick), 9:48, 1st

SM - Kyle Rote 36 run (Walker kick), 9:44, 3rd

UO - Dick Wilkins 24 pass from N. Van Brocklin (kick failed), 12:23, 4th

SM - Chicken Roberts 8 run (Joe Ethridge kick), 8:45, 4th

UO - Bob Sanders 1 run (Chet Daniels kick), 6:20, 4th

INDIVIDUAL LEADERS

RUSHING - Bell (UO) 17-93, Rote (SMU) 16-93, Walker (SMU) 14-66, Lewis (UO) 12-63, Sanders (UO) 12-63.

PASSING — Van Brocklin (UO) 19-8-0-145, Walker (SMU) 10-6-1-79, Johnson (SMU) 10-4-1-32.

RECEIVING - Wilkins (UO) 4-57, Rote (SMU) 4-55, D. Robinson (UO) 3-56.

Team Statistics	UO	SMU
First Downs	19	19
Rushes-Yards	48-242	48-226
Passes	19-8-0	20-10-2
Passing Yards	145	111
Total Offense	387	337
Punting	3-31.0	3-68.7
Fumbles-Lost	1-1	0-0
Penalties	6-30	1-5



1949

COTTON BOWL

Oregon's fourth-quarter rally fell

short, despite quarterback Norm Van

Brocklin completing six of 10 passes

for 109 yards in the second half, as

the Pacific Coast Conference

co-champions were unable to defeat the

SMU 21, Oregon 13

Attendance: 69,000

Jan. 1, 1949

Dallas, Texas

1920 **ROSE BOWL**

Harvard 7, Oregon 6 Jan. 1, 1920 Pasadena, Calif. Attendance: 35,000

Skeet Manerud's fourth-quarter 25-yard drop kick was ruled no good, allowing unbeaten Harvard to hang on to a 7-6 victory in the sixth-annual Tournament of Roses classic.

Accounts of the game described the kick being so close that the scoreboard

had already given Oregon credit for the successful attempt as Harvard players banged their helmets to the ground over the impending setback.

The Ducks, coached by the school's 1917 Rose Bowl hero Shy Huntington, lived and died by the toes of Manerud and second-team All-American Bill Steers as four other kicks either sailed wide of their mark or were blocked.

After both teams had first-quarter drop kicks blocked, Steers got Oregon on the scoreboard early in the second quarter on a three-pointer from the 25-yard line. But the Crimson came roaring back behind quarterback Billie Murray, who first returned an Oregon punt 25 yards before completing a pair of passes to the Bowl's player of the game, Eddie Casey, to set up a Fred Church's 13-yard touchdown run.

A 15-yard Harvard penalty later in the second period played a major role in the Ducks' second three-pointer, Manerud's successful 30-yard kick completing the day's scoring.

The Ducks' third-quarter field goal attempt fell short before both teams had attempts blocked in the final 15 minutes. Oregon still possessed a golden opportunity to take the lead when it started its final drive on Harvard's 18-yard line. The lack of a passing threat enabled Harvard to keep the offense out of the end zone en route to Oregon's final ill-fated drop kick.

The Crimson, which accumulated only nine first downs all afternoon, was then able to run out the clock before the final gun. The team amassed 272 yards on the ground, Hollis Huntington rushing for 122 yards in his third Rose Bowl in four years (he played for Mare Island in the 1918 contest.

Harvard	0				(Coach: Bob Fisher)
Oregon	0	6	0	0 - 6	(Coach: Shy Huntington)

UO — Bill Steers 25 drop kick, 2nd

HU - Fred Church 13 run (Arnold Horween kick), 2nd

UO - Skeet Manerud 30 drop kick, 2nd

INDIVIDUAL LEADERS


RUSHING - H. Huntington (UO) 29-122, A. Horween (H) 19-75, Steers (UO) 15-75.

PASSING — Murray (H) 2-2-0-40, Felton (H) 3-2-0-19.

RECEIVING - Casey (H) 4-59.

Team Statistics	HU	UO
First Downs	9	18
Rushes-Yards	146	272
Passes	6-4-0	2-0-0
Passing Yards	59	0
Total Offense	205	272
Punting	8-28.9	7-30.8
Fumbles-Lost	3-2	3-1
Penalties	4-34	5-59







1917 ROSE BOWL

Oregon 14, Pennsylvania 0 Jan. 1, 1917 Pasadena, Calif. Attendance: 27,000

Oregon All-American Shy Huntington turned in one of the more remarkable individual efforts in Rose Bowl history to lead the Ducks to victory over heavily favored Pennsylvania in the third-annual contest.

The win marked a significant turning point in the laurels of American football as it was finally conceded that western football had achieved parity with the East Coast powers.

The Quakers mustered the game's first legitimate scoring threat midway into the second quarter. After recovering their own blocked kick, Penn utilized a series of power runs up the middle to move the ball to the three-yard line.

Instead of continuing that successful pattern, the lvy League champions chose to test the ends which resulted in a 10-yard loss by Oregon's Bricks Mitchell. The ensuing 29-yard field goal was not only unsuccessful, but provided the Ducks with the momentum needed to win the game.

Huntington's first of three interceptions late in the third quarter set up the Ducks' first score. The team moved from its own 30-yard line on a combination of passes to R.L. Tegert and Shy Huntington and Hollis Huntington and Orville Monteith runs. Shy capped the drive on the final play of the period with a 18-yard touchdown pass to Tegert.

Oregon's clinching score in the fourth quarter was also keyed by a Huntington pass theft as Johnny Parsons broke loose for a 45-yard run on the next play from scrimmage to the one-yard line. Huntington sprinted to the corner of the end zone on the following play and added his second extra point to put the game out of reach.

The contest came to a fitting conclusion when Huntington thwarted Pennsylvania's final 79-yard drive by picking off his third pass of the afternoon (he had a fourth interception nullified because of a penalty) and the Ducks then ran out the clock four plays later.

The elder Huntington was awarded back-of-the-game honors while team captain John Beckett was selected player of the game. In one of the few individual statistics available from the game, Huntington rushed 17 times for 69 yards.

Oregon	0	0	7	7 — 14	(Coach: Hugo Bezdek)
Pennsylvania	0	0	0	0 — 0	(Coach: Bob Folwell)

UO — R.L. Tegert 15 pass from Shy Huntington (Huntington kick), 3rd UO — Huntington 1 run (Huntington kick), 4th

Team Statistics	UP	UO
First Downs	8	13
Rushing Yards	198	111
Passes	9-2-2	27-12-5
Passing Yards	32	131
Total Offense	230	242
Punting	16-35.7	10-41.8
Fumbles-Lost	1-1	1-1
Penalties	4-37	6-95

UNIVERSITY ADMINISTRATION





Dave Frohnmayer was appointed President of the University of Oregon, the state's Association of American Universities flagship institution, on July 1, 1994.

He formerly served as dean of the University of Oregon School of Law, as Oregon's Attorney General, as a member of the Oregon House of Representatives, and as a law professor and legal counsel to the President of the University of Oregon. As Attorney General, he argued and won six of seven cases before the United States Supreme Court, the most cases and best record of any contemporary

state attorney general. During his first decade as president, the University increased its enrollment to a record 20,200 in 2004; finished its largest ever fund-raising campaign raising \$255 million; and began Campaign Oregon: Transforming Lives with a goal of \$600 million. The University became a founding member of the Association of Pacific Rim Universities; hosted the annual meeting of the Association of American Universities; and completed construction projects totaling nearly \$307,000,000, including three new student housing projects, the William F. Knight Law Center, a renovation and addition to the Knight Library, the Jordan Schnitzer Museum of Art, Autzen Stadium, and the Lillis Business Complex, and the construction of a new Student Recreation Center and Zebrafish Stock Center.

The University also added a host of new centers and institutes, including the Lewis Center for Neuroimaging, the Oregon Center for Optics, the Institute on Violence and Destructive Behavior, and the Center for Diversity and Community; doubled the federal grants awarded annually; and added nineteen new degree programs, including bachelor's degrees in biochemistry and ethnic studies and a master of fine arts degree in dance. The undergraduate program was assessed and revitalized under the leadership of the provost through the campus-wide Process for Change. And, the football team went to the Rose Bowl, the University published the internationally acclaimed Second Edition of the Atlas of Oregon, and 396 new tenure track faculty were hired.

Frohnmayer is the first native Oregonian to be president of any large research university in the state. He was born in Medford. He and his wife, Lynn, are founders of the Fanconi Anemia Research Fund, Inc., and he is one of the founding directors of the National Marrow Donor Program. He graduated magna cum laude from Harvard College, attended Oxford University on a Rhodes Scholarship, and received his law degree from the University of California at Berkeley. He has received honorary degrees from Willamette University and the University of Portland and is a fellow of the American Academy of Arts and Sciences. Each year since being named president, Frohnmayer has taught a seminar from freshman on "Theories of Leadership."


State Board of Higher Education

The Oregon State Board of Higher Education, the statutory governing board of the seven-campus Oregon State System of Higher Education, is composed of 11 members appointed by the governor and confirmed by the Oregon State Senate. Eight lay members are appointed for fouryear terms, one faculty member is appointed for a two-year term and two members are students appointed for two-year terms. Current board members and the date their terms expire are as follows:

Henry Lorenzen, Pendleton, 2007 (President)

Donald Blair, Portland, 2008 Bridget Burns, Corvallis, 2005 Kirby Dyess, Beaverton, 2008 (VP) Howard Sohn, Roseburg, 2009 Adriana Mendoza, La Grande, 2007 Tony Van Vliet, Corvallis, 2009 John Von Schlegell, Portland, 2009 Gerry Blakney, 2007 Tim Nesbitt, Salem, 2008

Geri Richmond, Eugene, 2004 Gretchen Schuette, Salem, 2008



WILLIAMS • Asstistant to the President for Intercollegiate Athletics 27th Year Oregon '62

Former University vice president Dan Williams is in the second year of his new assignment as assistant to the president for Intercollegiate Athletics. With 27 years at the University, Williams is now a valuable consultant to athletics director Bill Moos.

Prior to his retirement from full-time duties in the summer of 2005, Williams served as vice president for administration, a position he had held since 1983. Among his many duties, Williams directly supervised intercollegiate athletics.

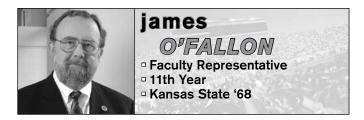
Williams also presided over the department as director of athletics for 11 months in 1994-95, a period that will be remembered as one of unparalleled success with an appearance in the Rose Bowl and NCAA bids in both men's and women's basketball.

He selected his successor in May 1995 with the appointment of Bill Moos as athletics director and presided over an extensive study that resulted in the decision to add women's soccer, in a concerted effort of increasing the opportunity for women to participate and compete in intercollegiate athletics.

A political science major, the Astoria native graduated from Oregon in 1962, also serving as ASUO student body president his senior year. He received his master's degree in public administration from the University of San Francisco in 1980. Prior to coming to Oregon as director of housing and associate dean of students in 1980, he was a student affairs officer at Stanford University.

Williams serves on the Board of Directors of Oregon Forest Resources Institute, Volunteers in Medicine Clinic, Liberty Bank and Bi-Mart Corporation. He also serves as a consultant to the Papé Group. His community service activities include membership on the Oregon Health Services Commission.

Williams and his wife Maureen are the parents of three children.



The University of Oregon's faculty athletic representative is James O'Fallon, a member of the School of Law faculty since 1981.

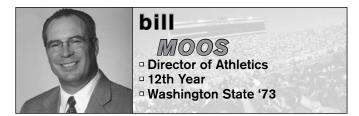
As the Frank Nash professor at Oregon, O'Fallon teaches constitutional law and jurisprudence.

The native of Gunnison, Colo., and graduate of Kansas State University earned his law degree from Stanford in 1972. He passed the California bar exam in 1973, after which, he served as a law clerk for the Ninth Circuit's United States Court of Appeals.

Prior to coming to Oregon, O'Fallon served on the law faculties at the University of Richmond and the University of Detroit, and was a National Endowment for the Humanities Fellow at Harvard.

In addition to functioning on behalf of the university president and registrar to maintain institutional accountability and record keeping, he acts as the voting delegate in all NCAA and Pacific-10 Conference meetings and verifies academic eligibility for all of Oregon's studentathletes. O'Fallon served as the interim representative in 1986-87 when Chapin Clark took a leave of absence from the University.

His scholarly work, including a path-breaking article on Marbury v. Madison, focuses on constitutional history and theory and philosophy.



The investments made by Bill Moos early in his tenure as athletics director paid off in recent years with trophies from his 2001 Pac-10 champion and Fiesta Bowl winning football team, his 2002 Pac-10 champion and NCAA Elite Eight men's basketball team, and his 2002 WNIT champion women's basketball team.

But while he has changed the landscape of University of Oregon athletics, both figuratively and literally, Moos certainly isn't resting on his laurels.

Merely a glance at the Autzen Stadium expansion, Ed Moshofsky Sports Center, Casanova Center, and adjacent playing fields offers the magnitude of the ever-changing facility enhancements underway in Eugene.

A driving force behind the most successful era of the University's athletics department in recent memory, Bill Moos is in his 12th year as the ninth man to serve as Oregon's director of athletics.

Moos has initiated more than \$160 million in facility improvements at Oregon. In addition, he renewed the department's commitment to the future by coordinating the efforts that made the \$90 million Autzen Stadium renovation a reality in 2002. The project added 12,000 new seats, 32 new suites, a new Club at Autzen and a new press box to the stadium, making it an even better place to view a college football game.

In 1998, Moos witnessed other steps forward with the opening of the \$14.6 million Ed Moshofsky Sports Center and Papé and Kilkenny Fields project, as well as the installation of a \$4 million Opto Tech Megavision scoreboard in Autzen Stadium. That same year, the department successfully underwent the NCAA certification process.

Oregon's latest facility improvements have included a new outdoor tennis court complex as well as the Powell Plaza, which has created a gateway to the nation's premier track and field facility - Hayward Field.

Above everything else, it always has been Moos' intention to place the University of Oregon on a national stage, and he would be the first to admit he would be unable to do so alone. No greater illustrations exist than helping put the pieces in place for Eugene secure the U.S. Track and Field Olympic Trials in the summer of 2008, as well as Oregon submitting a successful bid to land the first and second round of the 2009 NCAA Men's Basketball Tournament in Portland - the first time the men's tournament will return to the state since 1983.

He has said that it's often harder to keep a successful program moving forward than turning one around on the down slide. Yet Moos has clearly positioned Oregon on top of its game as it continues to be a trend-setter in college athletic circles on and off the field.

All the 55-year-old Washington native has done is preside over 11 football seasons that set many of Oregon's attendance records, provided outstanding, yet fiscally prudent, trips for the Ducks to the 1996 Cotton, 1997 Las Vegas, 1998 Aloha, 1999 Sun, 2000 Holiday, 2002 Fiesta, 2002 Seattle, 2003 Sun, and 2005 Holiday bowls, helped streamline the organization's structure, overseen record numbers in fund-raising and development each of the past 11 years, and set in motion a number of facility enhancements.

Always looking for ways to increase revenue sources, Moos spearheaded a five-year, \$3.7 million contract with ESPN Regional in 1998 to become one of only three schools in the country with such an arrangement. Now in the eighth year of that partnership, the agreement helps fund an annual budget of more than \$40 million.

Under Moos' tutelage, facility improvements have been a major priority. The department spent \$3.5 million on McArthur Court in his first two years in updating the 80-year-old structure, including remodeling the outer hallways, as well as redesigning and modernizing the services for the student-athlete center.

Basketball attendance has soared at McArthur Court for the past 10 years. In men's basketball, the excitement since hiring former Duck player Ernie Kent has reached a fever pitch, especially as the Ducks won their first outright league title in 63 years in 2001-02. Mac Court has attracted crowds in excess of 9,000 fans 57 times the past eight years. In women's basketball, Oregon has led the Pac-10 in attendance six of the last eight years, including last year's league-leading average of 3,687. The Ducks successfully hosted the first and second rounds of the 2003 NCAA Tournament. That came on the heels of serving as host of the first Pac-10 women's tournament and winning the WNIT championship in 2001-02. In 1999-00, a record average of 5,852 fans attended games to watch the Ducks claim their second straight conference title.

However, Oregon's success under Moos has not been confined to football and basketball. Representatives from at least 10 of the Ducks' 18 intercollegiate sports have advanced to postseason play seven of the past eight seasons, including 12 sports in 2004-05. And in the classroom, more than 500 UO student-athletes have earned Pac-10 all-academic honors during his tenure.

Earning the respect of his counterparts from across the country, he has twice served as the executive vice president of the Pac-10 council, in addition to a dozen other committee appointments. Included among his assignments have been such committees as the NCAA Football Rules, NCAA Division I Football Issues, National Football Foundation & Hall of Fame Honors Court, Rose Bowl Management, Pac-10 Revenue Sharing, Pac-10 Long Range Planning (chair), Pac-10 Men's Basketball Tournament (chair), Pac-10 Bowl, Pac-10 Championships, Pac-10 Compliance & Enforcement and Pac-10 Television (chair).

Then there's the icing on the cake: Oregon is one of only a handful of athletic departments nation wide that is self-sufficient. The UO athletic department generates enough revenue to cover its entire budget and does not take a single dollar from the University's general fund.

All that since he assumed the duties of director in July, 1995 after five years in the same position at the University of Montana.

Moos began his athletics career in 1982 as assistant athletics director at Washington State University and also served as the school's associate director (1988-90). The 1973 Washington State graduate was a Pacific-8 all-conference offensive lineman in 1972.

During his Montana tenure, he created an academic support program and hired its first athletic academic coordinator, developed a facility enhancement plan that created more than \$4 million in improvements and lifted the school's fund-raising efforts to show a 300 percent increase in private and corporate gifts.

At Washington State, he was director of development for more than five years and associate director for nearly two years, supervising all external operations. Prior to that, he managed and owned private businesses in Washington and Oregon for eight years.

He was a student assistant football coach at Washington State for the 1973 season, then spent part of 1974 in Washington, D.C., serving as a government intern.

Raised on a wheat and cattle ranch in eastern Washington, Moos (1-3-51) attended high school in Olympia when his father served in the governor's cabinet.

Moos earned his B.A. degree in history and was a three-year letterman in football before concluding his collegiate career by playing in the East-West Shrine all-star game in San Francisco.

In 2004, Moos was recognized by his alma mater when he received the prestigious Washington State University Alumni Achievement Award. He's also been the recipient of the Convention and Visitors Association of Lane County Leadership Award (2004), The Oregonian's Top Five Most Influential People in the State of Oregon Sports (2003) and the General Neyland Lifetime Achievement Award, presented by the All-American Football Foundation (1999).

Moos and his wife Kendra have three daughters: Christa (9-25-80), Brittany (6-11-84) and Kaiti (1-6-95); and two sons, Bo (2-19-89) and Benjamin (5-7-98).

ATHLETICS ADMINISTRATION



A 30 BOISE STATE

20 at Purdue S 27 at Washington State

O 18 at Arizona State

1 at California

8 STANFORD

N 29 at Oregon State

N 15 ARIZONA

N 22 at USC

O 11 UCLA

6 UTAH STATE

13 WASHINGTON

2008

S

S

S

Ν

Ν

renee' mack BAUMGARTNER Senior. Associate AD/ Senior Women's Administrator 18th Year - USC '87

Now in her 18th year at Oregon, former Duck head women's golf coach Reneé Mack Baumgartner was elevated to senior associate athletic director in the spring of 2002. She also serves as the Duck's senior women's administrator, a post she has held since the winter of 1999.

Administrative duties for Baumgartner, who was inducted into to the National Golf Coaches Hall of Fame in January, 2004, include overseeing the Ducks' women's basketball, men's and women's golf, men's and women's tennis, women's lacrosse and volleyball programs, as well as strength and conditioning, medical treatment and student services (Life Skills program). In addition, she is the department's liaison to the Oregon School Activities Association (OSAA).

The Portland, Ore., native retired from her duties as head women's golf coach following the 2000 season after building Oregon into one of the nation's premier programs. The Ducks posted three top-14 finishes at the NCAA Championships in her final four seasons at the helm.

In 1997, Oregon finished seventh at the NCAA tournament while Baumgartner was rewarded with Pacific-10 Conference and Far West District Coach of the Year honors.

Baumgartner (3-19-65) began her coaching career at Oregon in 1987 and coached through the 1993 season, guiding the team to its first NCAA tournament appearance and 17th place in 1993. Afterwards, she served a two-year stint at her alma mater, USC, before beginning her second tour of duty in Eugene in 1995.

As an athlete, she was a four-year letterwinner on the Women of Troy golf teams which finished third and fourth nationally in 1986 and '87. As USC's head coach, she led the team to a second-place finish at the 1994 NCAA Championships, hosted by the University of Oregon at The Oregon Golf Club in West Linn.

She graduated from Southern California in 1987 with a degree in sports information/broadcast journalism. In 1989, she completed her master's degree requirements and in 1996 was awarded a Ph.D. from Oregon in educational administration.

Recently, she was appointed to the NCAA Division I Academics/Eligibility/Compliance Cabinet (term 2003-07). Baumgartner will also serve on a subcommittee that will focus on legislative review and interpretations.

She and her husband, Scott, a teacher and coach at Eugene's Sheldon High School, are the parents of two daughters, Ellie Mack (3-11-97) and Abby Mack (2-26-00).

FUTURE SCHEDULES

2007

- S HOUSTON 1
- S 8 at Michigan
- S 15 FRESNO STATE S
- 22 at Stanford 29
- S CALIFORNIA 0 13 WASHINGTON STATE
- Ο 20 at Washington
- 0 27 USC
- **ARIZONA STATE** Ν 3
- Ν 10 at Arizona
- 17 at UCLA N I
- N 24 OREGON STATE

2009

- S 5 at Boise State
- PURDUE S 12
- S 19 UTAH
- S 26 CALIFORNIA
- 0 WSU 3 O 10
- at UCLA O 24
- at Washington O 31 USC
- Ν 7 at Stanford
- N 14 ARIZONA STATE
- N 21 at Arizona
- N 28 **OREGON STATE**

2011

S 3 TBA

- S 10 TBA
- S 17 at Utah
- S 24 WASHINGTON STATE
- 0 ARIZONA STATE 1
- 0 8 at Arizona
- Ο 15 USC
- Ο 22 at Stanford
- at Washington 0 29
- Ν 5 CALIFORNIA
- Ν 19 at UCLA
- N 26 OREGON STATE

2010 S 4 TBA S 11 at Tennessee S 18 TBA 0 2 STANFORD O 9 at Washington State at Arizona State O 16 O 23 UCLA O 30 at USC WASHINGTON Ν 6

- N 13 at California
- ARIZONA N 20
- at Oregon State N 27



associate ATHLETIC DIRECTORS



Gary Gray 23rd year Western Illinois '74



Tom Larson 13th year Oregon '73



Mike Marlow 9th year Washington State '90



Steve McBride 30th year Oregon



Herb Yamanaka 47th year Oregon '57

assistant ATHLETIC DIRECTORS



Bob Beals 9th year Iowa '77



Bill Clever 8th year New Mexico State '84



Karen Nelson 13th year Oregon State '70



Dave Williford 22nd year Kansas '77





Tim Roberts Regional Manager ESPN Plus



Jere Hanks ESPN Plus Portland

ESPN Plus is now in its seventh season of complementing the Oregon Sports Network by serving as an extension of the sales, marketing and production efforts for the Oregon Athletic Department. ESPN Plus is in the middle of a five-year contract with the University that will keep Oregon athletics on ESPN Plus through the 2007-08 season.

Under the five-year agreement, the subsidiary of ABC Inc., and Walt Disney World Corp., focuses on the growth of the athletic department's corporate sponsorship programs, providing sponsorship opportunities for radio, TV, promotions and signage.



Shelly Jordan ESPN Plus Eugene



Achelle Frichette ESPN Plus Eugene



Courtney Oversby ESPN Plus Eugene

The local ESPN Plus office is run by director of institutions Tim Roberts, a 1987 Oregon graduate and a previous regional director for the Oregon Duck Athletic Fund. Jere Hanks, a 1992 Oregon graduate, serves as senior account executive in Portland, while 1997 Kansas graduate Shelly Canada and 1991 Oregon graduate Achelle Frichette are Eugene-based account executives. Courtney Oversby, a 2000 Oregon graduate, is the sales assistant in Eugene.

ATHLETICS STAFF





Darlene Barton Football Secretary



Chris Bjork Duck Athletic Fund Portland



Eric Brandt **Director, Food & Hospitality Services**



Tim Bruegman **Football Academic** Coordinator



Director, Information Technology



Dr. Robert Crist Director, **Athletic Medicine**



John Lucier Coordinator, Grant-in-Aid



Matt English

Duck Athletic Fund

Colleen Morgan Football Secretary



Don Essig Public Address Announcer



Brett Moyer Assistant Equipment Duck Athletic Fund Manager



Eric Fasbender Grounds Manager



Laura Jorgensen Associate Director, **Ticket Sales**



Garrett Klassy Director, **Ticket Sales**



Jeff Nunes General Manager, **Hospitality Services**



Leanne Pascua Eligibility Coordinator



Sherri Pinkerton Assistant GM, **Food Services**



Stephanie Plueard Assistant Ticket Manager



Kim Murray

Portland

Laraine Raish Advisor, **Rally Squad**



Debbie Nankivell

Personnel Director

Mark Ruckwardt Administrative Mgr. Events and



Vicki Strand





Duck Athletic Fund Eugene



John Sargeant General Manager, Food Services



Dr. Ken Singer **Team Physician**

204 · 2006 Football Guide





Director, Marketing & Promotions Sports Nutrition





Events Manager





Kurt Zimmerman





(Area Code 541) Athletic Department Receptionist 346-4481

Media Services	346-5488
David Williford, Assistant ADHome	e: 688-6145
Andy McNamara, Assistant DirectorHome	: 543-0123
Allison Ross, Assistant DirectorHome	e: 520-8161
Geoff Thurner, Assistant Director	Home: NA
Greg Walker, Assistant DirectorHome	: 954-8775
Josh O'Toole, InternHome	: 953-5705

Bill Moos, Director of Athletics Renee Baumgartner, Senior Associate AD/SWA Steve McBride, Associate AD Debbie Nankivell, Personnel Director

Corine Lewis, Assistant Rally Advisor Laraine Raish, Rally Advisor TBA, Band Director

Tom Larson, Associate AD/CFO

Gary Gray, Associate AD Bill Clever, Assistant AD Tim Bruegman, Academic Coordinator, Football Leanne Pascua, Eligibility Coordinator John Lucier, Grant-in-Aid Coordinator

Mike Marlow, Associate AD Herb Yamanaka, Associate AD Chris Bjork, Senior Director/Portland Matt English, Asst. Director/Eugene TBA, Regional Director/Bend Kim Murray, Regional Director/Portland Kurt Zimmerman, Director of Annual Giving/Eugene

Tim Roberts, General Manager Shelly Jordan, Account Executive, Eugene Jere Hanks, Account Executive, Portland Achelle Frichette, Account Coordinator, Eugene Courtney Oversby, Sales Assistant, Eugene

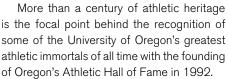
Pat Conrad, Equipment Manager Brett Moyer, Assistant Equipment Manager Carol Jaeger, Mac Court Equipment Manager

Facilities, Events & Operations
Food Services
Information Technology
Marketing & Promotions
Sports Nutritionist
Strength & Conditioning
Student Services
Ticket Office346-4461Garrett Klassy, Director of Ticket SalesLaura Jorgensen, Associate Director, Ticket SalesStephanie Plueard, Assistant Director, Ticket SalesTreatment Center (Casanova Center)346-5304
Dr. Robert Crist, Director, Athletic Medicine

Dr. Robert Crist, Director, Athletic Medicine Dr. Ken Singer, Team Physician Heather Garris, Assistant Trainer Kevin Steil, Associate Director, Athletic Medicine - Football Kim Terrell, Associate Director, Athletic Medicine Stephanie Brooks, Assistant Trainer Tom Embree, Assistant Trainer Clay Jamieson, Assistant Trainer

Steve Pohl, Video Coordinator Joel Smith, Assistant Video Coordinator

HALL OF CHAMPIONS



Spearheaded by former director of athletics Bill Byrne, the formation of the Hall was established to permanently honor athletes, coaches and administrators who have been a part of the University's rich athletic heritage over the course of decades. The select few who are elected for induction represents the very best the University of Oregon has to offer and who have brought honor to themselves and teammates.

Each spring the selection committee reviews the candidates, with all nominees' eligibility for induction commencing 10 years following their departure from the University.

Plaques honoring each of the inductees and their achievements are permanently displayed as part of the University's Hall of Champions, located on the second floor of the Len Casanova Athletic Center.

The showcase is divided into three distinct areas that pay tribute to great Oregon athletes of the past. The Hall's main corridor features an array of showcases housing many of the trophies and plaques won by Oregon teams and athletes over the years.

The north wing contains depictions of memorable sports moments, traditions and

achievements in Oregon lore. It includes time lines that show the development of the University's athletic department as well as the evolution of the equipment and traditions that have made the Oregon experience what it is today.

Reserved for the south wing is Oregon's Hall of Fame, where the greatest sports immortals are enshrined as the very best the University has to offer and who have brought

honor to the educational institution as well as their teammates.

free of charge weekdays from 8 a.m. to 5 p.m.

and four hours prior to the start of every home football game.

Twenty-seven individuals and three teams The athletic showcase is open to the public were included among the Hall of Fame's inaugural class of inductees in 1992. The Hall of

OREGON

....

Fame will encompass 148 individual honthe weekend of Nov. 4

when the Ducks play host to Washington.

orees as well as 16 select teams following the coronation of the 15th class in 2006, with this year's activities centered around

EBOWT

206 · 2006 Football Guide



HALL OF CHAMPIONS

All-Time Hall of Fame Inductees

2006 Class

Bill Ballester, Men's Gymnastics Coach (1972-82) Julie Cavanaugh, Softball (1988-91) Terry Maddox, Baseball (1953-57) Anthony Newman, Football (1984-87) 1983 Women's Cross Country Team

INDIVIDUALS

Debbie Adams, Basketball/Track (2003) Bobby Anet, Basketball (1996) Earl Averill, Baseball (1997) Jim Bailey, Track (1993) Greg Ballard, Basketball (1993) Jim Barnett, Basketball (1994) Steve Barnett, Football (2000) Melanie Batiste, Track (1994) John Beckett, Football (1992) Wade Bell, Track (1998) Lou Bellisimo, Bowling Coach (1999) Bob Berry, Football (1992) Paula Berry, Track (2003) Jim Berwick, Football (2000) Hugo Bezdek, Football Coach (2002) Kelly Blair, Track (2004) Bill Bowerman, Track Coach (1992) Dick Boyd, Swimming (2005) Terrell Brandon, Basketball (2001) Mary Brorby, Softball/Volleyball (1997) Boyd Brown, Track (1996) John Bubalo, Baseball (2001) Dyrol Burleson, Track (1993) Bill Byrne, Athletics Director (2002) Ross Carter Sr., Football (1995) Len Casanova, Football Coach (1992) Rudy Chapa, Track (1999) Jack Crabtree, Football (2002) George Christensen, Football (1996) Brian Crouser, Track (2001) Dean Crouser, Track (2003) Joaquim Cruz, Track (1995) Jerry Cundari, Golf (1998) Jack Dallas, Swimming (1994) George Dames, Football (2000) Otis Davis, Track (1992) Bill Dellinger, Track (1993) John Dick, Basketball (1993) Roscoe Divine, Track (2003) Ed Durno, Basketball (1992) Brad Ecklund, Football (1999) Dave Erdstrom, Track (1999) Dan Fouts, Football (1992) Laddie Gale, Basketball (1993) Greg Gibson, Wrestling (1993) Vince Goldsmith, Football (2002) Joe Gordon, Baseball (1992) Tom Graham, Football (2001) Jay Graybeal, Football (2000) Jim Grelle, Track (1994) Claudette Groenendaal, Track (1997) Larry Hanson, Baseball (2000) Sue Harbour, Volleyball (1995) Sally Harmon, Track (1999) Leo Harris, Athletics Director (1992) Dick Harter, Basketball Coach (2001) Martin Hawkins, Track (1997) Bill Hayward, Track Coach (1992) Kathy Hayes Hermann, Track (2001) Ralph Hill, Track (1993) Howard Hobson, Basketball Coach (1992) Barney Holland, Football/Basketball (2003) Hollis Huntington, Football (1994) Shy Huntington, Football (1993) Peter Jacobsen, Golf (1993)



Dick James, Football (1992) Harry Jarome, Track (1993) Wally Johansen, Basketball (1996) Steve Jones, Basketball (2003) Stefanie Kasperski, Basketball (2000) Dan Kelly, Track (1992) Don Kirsch, Baseball Coach (1993) John Kitzmiller, Football (1992) Teri Kramer, Vollevball (2003) Mel Krause, Baseball/Basketball/ Baseball Coach (2001) Lauri Landerholm, Basketball (2001) Alison Lang, Basketball (1996) Ronnie Lee, Basketball (1992) Jake Leicht, Football (1998) Woodley Lewis, Football (1999) Jim Loscutoff, Basketball (1995) Stan Love, Basketball (1994) Derek Loville, Football (2000) Lisa Martin, Track (2005) Clifton McArthur, Administrator (1999) Bill McChesney, Track (2002) Phil McCugh, Football (2004) John McKay, Football (1995) Karen Meats, Basketball/Field Hockey/Track/ Softball (2002) Michelle Menkens, Swimming (1993) Mike Mikulak, Football (1994) Chris Miller, Football (1999) John Miller, Wrestling (1992) Kenny Moore, Track (1997) Jack Morris, Football/Track (2005) Raymond "Butch" Morse, Football (1997) Bill Musgrave, Football (2000) Bob Newland, Football (1994) Bob Officer, Athletic Trainer (2002) Mary Officer, Track (1993) Jack Patera, Football (2000) Charles Patterson, Basketball (1995) Annette Hand Peters, Track (1998) Steve Prefontaine, Track (1992) Mel Renfro, Football (1992) Ahmad Rashad, Football (1992) Chuck Rask, Basketball (1996) Blair Rasmussen, Basketball (2002) George Rasmussen, Track (2005) Bill Reinhart, Basketball Coach (1994) Don Reynolds, Football/Baseball (1993) Dave Roberts, Baseball (1994) Mack Robinson, Track (1995)

Jack Roche Jr., Football Coach (1997) Alberto Salazar, Track (1994) Bob Sanders, Football (1997) Jim Shanley, Football (1994) George Shaw, Football (1992) Tom Shaw, Golf (1997) Becky Sisley, Administrator/Coach (1998) Bev Smith, Basketball (1992) Jim Smith, Football (1998) Richard Shore Smith, Football (1998) Ralph Spearow, Track (2001) Bill Steers, Football (1996) Les Steers, Track (1996) Neal Steinhauer, Track (1995) Jerry Tarr, Track (1992) Anthony Taylor, Basketball (2004) Les Tipton, Track (1998) Norm Van Brocklin, Football (1992) George Varoff, Track (1994) Charlie Warren, Basketball (1992) John Warren, Basketball Coach (1993) Leann Warren, Track (1995) Algot Westergren, Basketball (1995) Dick Whitman, Baseball (2004) Dave Wilcox, Football (1993) Dick Wilkins, Basketball/Football (1998) Mac Wilkins, Track (1992) Lynn Winbigler Anderson, Track (1992) Urgel "Slim" Wintermute, Basketball (1994) Janet Woodruff, Field Hockey Coach (2003) Gary Zimmerman, Football (1993)

TEAMS

1916 Football (1992) 1929 Men's Tennis (1996) 1938 Football (1999) 1938-39 Men's Basketball (1992) 1948 Football (1993) 1957 Football (1994) 1959-60 Men's Basketball (1997) 1962 Men's Track (1992) 1970 Women's Volleyball (2000) 1974-75 Men's Basketball (1996) 1977 Men's Cross Country (1998) 1978-79 Women's Basketball (2004) 1979-80 Men's Gymnastics (1993) 1985 Women's Track (1999) 1995 Football (2005)

SCHEDULE GRID

Arizona	BYU Eastern Washington (8/31)	@LSU @Boise State (9/7)	SF Austin	USC	Washington	@UCLA Washington State	@Stanford @Washington	Oregon State		@Washington Arizona State State	California	@Oregon @Stanford	Arizona State	
usc ▶	@Arkansas		Nebraska	@Arizona	@Washington We State	Washington	Arizona State @	Ore	@Oregon State	@Stanford @W	Oregon	California @	Notre Dame Ariz	@UCLA
Washington	San Jose State	@Oklahoma	Fresno State	NCLA	@Arizona @	@NSC	Oregon // State	@California	Arizona State	Oregon	Stanford	@Washing- ton State		
Portland State	@New Mexico	Northern Colorado	@California	@Weber State	Montana	@Montana State	Idaho State	Eastern Washington	@Oregon	@Northern Arizona	@Sacramento State			
Washington State	@Auburn	Idaho	*Baylor	@Stanford	NSC	@Oregon State	California	Oregon	@UCLA	Arizona	@Arizona State	Washington		
NCLA	Utah	Rice		@Washingtor	Stanford	Arizona	@Oregon	@Notre Dame	Washington State	@California	Oregon State	@Arizona State		usc
California	@Tennessee	Minnesota	Portland State	Arizona St.	@Oregon State	Oregon	@Washington State	Washington		UCLA	@Arizona	@USC		Stanford
Arizona State	Northern Arizona (8/31)	Nevada	@Colorado	@California	Oregon		@USC	Stanford	@Washingtor	@Texas A&M @Oregon St.	Washington State	NCLA	@Arizona	
Oklahoma	UAB	Washington	@Oregon	Middle Tennessee		@Texas	Iowa State	Colorado	@Missouri	@Texas A&M	Texas Tech	@Baylor	@Oklahoma State	
Fresno State	Nevada (9/1)	Oregon	@Washingtor		Colorado State	@Utah State	Hawaii	@LSU	@Boise State (11/1)		New Mexico State	Idaho	@Louisiana Tech (11/24)	@San Jose State
Stanford	@Oregon	@San Jose State	Navy	Washington St.	@UCLA	@Notre Dame	Arizona	@Arizona State		USC	@Washington	Oregon St.		@California
Date	9/2	6/6	9/16	9/23	9/30	10/7	10/14	10/21	10/28	11/4	11/11	11/18	11/25	12/2

*Game played at Owest Field in Seattle

208 • 2006 Football Guide

