WESTERN MICHIGAN UNIVERSITY

12 ALL-AMERICANS • 2 MAC CHAMPIONSHIPS • 2 MAC WEST DIVISION CHAMPIONSHIPS • 3 BOWL APPEARANCES

10

20

30

40

50

40

20 _____ ____ 10

2007 INTERNATIONAL BOWL

WESTERN MICHIGAN UNIVERSITY BRONCOS (0-3, 0-0) VS.





Sept. 22, 2007 • Waldo Stadium • 7 p.m.

THE GAME • Western Michigan football returns to the friendly confines of Waldo Stadium for its last non-conference game until Nov. 17. The Broncos welcome the Blue Devils of Central Connecticut University on Sept. 22 for a 7 p.m. kick off.

TELEVISION • The Bronco football program continues to gain regional and national notoriety through television exposre. Western Michigan is scheduled to play on live television at least six times this season. WMU will air on the ESPN family networks twice at home in 2007. The Broncos will have three games on Comcast Local and another on Comcast SportsNet. The game against Central Connecticut State will not be televised.

RADIO • This and all Western Michigan football games will be broadcast live on the Bronco Radio Network and its new flagship station, WZUU - 92.5 FM. Robin Hook (play-by-play) and Monty Porter (analysis) will have the call as they have together for the past nine seasons.

WEB SITE • WMU home football games (not televised by the ESPN family of networks) can be seen live via the official athletics web site (www.wmubroncos.com) by subscribing to Bronco Insider, which can be found on the home page of the site. You are able to listen to each Bronco football game on the Internet by signing up with Yahoo Sports through the link at the bottom of the home page. Live Stats are available for FREE for all Bronco home games by clicking the link atop the home football page.

SERIES IN BRIEF • Brief is the key word for this series, non-existent would be a better one as this will be the first meeting between WMU and CCSU. In fact, the Blue Devils are the only team on the 2007 schedule that Western Michigan has never faced before. WMU last battled a Division I FCS (formerly Divsion I-AA) in 2005 when Southern Illinois came to Waldo Stadium on CommUniverCity Night (Sept. 17, 2005).

THE COACHES • Bill Cubit (Delaware, 1975) begins his third season as the head coach of Western Michigan. He is 15-12 overall, 9-2 at Waldo Stadium, at Western Michigan and led the Broncos to their first bowl game since 1988 last season. Jeff McInerney became the 12th head coach at CCSU on Jan. 13, 2006. He led the Blue Devils to an 8-3 season and tied for fifth in the Northeast Conference (NEC) with a 4-3 mark. McInerny is off to a 2-1 start in 2007 with successive wins over Merrimack and Southern Connecticut.

UP NEXT • Western Michigan opens its Mid-American Conference schedule with the University of Toledo on Sept. 29. The Broncos have not opened their league calender this late since 2002 when WMU opened at Buffalo on the fifth week of the season and came away with a 31-17 victory. The Rockets hold a 36-25-0 advantage in the all-time series and are 19-10-0 at the Glass Bowl against the Broncos. Western Michigan opened the MAC season with Toledo in 2006, handing the Rockets a 31-10 loss at Waldo Stadium. WMU will be looking for its first win on the road against UT since 1988.

www.wmubroncos.com

	WESTERN	MICHIGAN SCHEDULE/RESULTS					
•	Date	Opponent	Result/Tim	ie	Media		Notes
	S1	at No. 3 West Virginia	L, 62-24		ESPN+	(CW7)	Second highest ranked opponent in program history
	S8	INDIANA	L, 37-27		ESPNU		Indiana is the first Big Ten team to play in Waldo Stadium
	S15	at Missouri	L, 24-52				Bill Cubit, Chris Tabor and A.J. Ricker have ties to the Tigers
	S22	CENTRAL CONNECTICUT STATE	7 p.m.				CCSU will be the first Division I-AA opponent for WMU since 2005
	S29	at Toledo *	7 p.m.		BCSN (I	Delay)	WMU is winless in the Glass Bowl in the last nine games
1							
	06	AKRON *	7 p.m.				WMU held the Zips to minus 13 yards rushing in 2006
.	013	at Northern Illinois *	4 p.m.		CSN		The 30 combined points in 2006 were fewest since 1992 meeting (20)
	020	BALL STATE * (HC)	2 p.m.		CL		WMU suffered its only home loss under Bill Cubit to BSU in 2005
	028	EASTERN MICHIGAN *	3:30 p.m.		CL	WMU	rallied from 12 points down in the fourth quarter to win the last meeting
.							
	N6	CENTRAL MICHIGAN *	7:30 p.m.		ESPN2		This will be the first nationally televised game from Waldo Stadium
	N17	at lowa *	TBA				WMU defeated lowa in the teams' only meeting, 27-21, in 2000
•	N24	TEMPLE *	2 p.m.				This is the fifth time in six meetings that will be played in Kalamazoo
	D1	MAC Championship	TBA		ESPN/E	SPN2	WMU appeared in two straight time games in 1999 and 2000
1							
	* Mid-Amer	rican Conference game		HC - Homed	oming		
.	All game tin	nes are ET and, along with dates, are subject to ch	ange	CL - Comca	st Local		
1	-		-				

1

2007 WESTERN MICHIGAN FOOTBALL GAME NOTES

BRONCO QUICK FACTS

SCHOOL INFORMATION

Head Coach:

Football Phone:

Bill Miller

Tim Daoust

Grant Heard

Scott Kavanagh

Peter McCarty Jake Moreland

Steve Morrison

Bob Stanley

Chris Tabor Tim Knox

A.J. Ricker

Matt Ludeman

Record at WMU/D-I/

Assistant Coaches:

10

20

30

40

50

40

30

_____ ____ 20

10

SCHOOL INFORMATION	
Name:	Western Michigan University
Location:	Kalamazoo, Mich.
Founded:	1903
Enrollment:	24,481
Nickname:	Broncos
Mascot:	Buster Bronco
Colors:	Brown & Gold
Affiliation:	NCAA DIvsion I-A
Conference:	Mid-American Conference (West)
Home Venue:	Waldo Stadium (1939)
Surface/Capacity:	Field Turf/30,200
President:	Dr. John M. Dunn
Director of Athletics:	Kathy Beauregard
Football Administrator:	Monty Porter
Senior Associate A.D.:	Dave Corstange
Faculty Athletic Representativ	ve: Fred Sitkins

COACHING INFORMATION

	Bill Cubit (Delaware, 1975
Overall:	15-12/15-12/49-30-1
	269-387-8620
	Defensive Coord./Secondar
	Secondar
	Receiver
	Quarterback
	Defensive Line
	Tight Ends
	Linebackers/Recruitng Coord
	Offensive Line
	Running Backs/Special Teams
	Director of Football Operations
	Defensive Graduate Asst
	Offensive Graduate Asst

ATHLETIC MEDIA RELATIONS

Director of Media Relations/FB SI	D: Mat Kanan
Office Phone:	269-387-4125
Cell Phone:	269-998-2259
E-Mail:	mat.kanan@wmich.edu
Associate Director:	Matt Holmes
Assistant Director:	Kristin Keirns
Media Relations Office:	Read Fieldhouse
	1903 W. Michigan Ave.
Ka	alamazoo, Mich. 49008-5406
Phone:	269-387-3120
Fax:	269-387-4139
Waldo Stadium Press Box Phone:	269-387-3064/3065
Web Site:	www.wmubroncos.com
Bronco Radio Network:	Robin Hook (Play-by-Play)
	Monty Porter (Analysis)
	WZUU - 92.5 FM (Flagship)
	WRCC - 104.9 FM
	WYVN - 92.7 FM
	WBCH - 100.1 FM/1220 AM
	WTKG - 1230 AM
	WTVB - 1590 AM

MEDIA SERVICES

PRACTICES

Players and coaches are available for interviews after practice, Monday through Thursday. Bill Cubit is available the entire week. Media wishing to conduct interviews should call ahead to the Athletic Media Relations Office (269) 387-4125 and arrive a half-hour before practice ends.

Please observe the following rules when attending practices:

- · Photo journalists must shoot from along the sidelines, keeping a safe distance from players
- Shooting team formations is prohibited
- · Do not record audio from team huddles

CREDENTIALS

Requests for single game and season media credentials should be directed to the WMU Athletic Media Relations Office. Seating in the Waldo Press Box is limited, priority will be given to media on deadline.

PHONE LINES

Visiting commercial radio stations will receive a complimentary phone line (269) 387-2266. To order an additional line, contact Dannie Alexander at (269) 387-3346. A number of phones are available in the press box for reporters filing stories. Phones can be accessed by using a calling card. The press box phone numbers are (269) 387-3064 and 387-3065.

GAME DAY

Media parking lots are located at the top of Oliver Street hill. Look for the lot number on your parking pass. A complimentary pre-game meal will be served by The Radisson Hotel. Photographers are allowed to shoot along the sidelines (but not in the bench area) and in the end zones. Passes must be worn at all times. Bronco players and coach Bill Cubit will take part in a post-game news conference in the team meeting room after the visiting team is finished with its interviews. The WMU locker room is closed to the media at all times. Requested players will be brought outside the locker room for interviews. A post-game statistical package will include an Automated Scorebook® statistics print out, quotes and notes.

NEWS CONFERENCES

Bill Cubit addresses the media at a 11:00 a.m. news conference every Tuesday during the season in a conference room located on the second floor of the Radisson Plaza Hotel.

MAC CONFERENCE CALL

Bill Cubit participates in the Mid-American Conference Teleconference every Monday during the season from 9:30-9:38 a.m. To listen in, call (785) 832-1508. A replay of the conference call is available Monday evenings at (402) 530-0420 (West Division) or (402) 530-0419 (East Division).

RADIO/TELEVISION PROGRAMS

Cubit appears on "Bronco Review," a weekly half-hour television show devoted to Bronco Athletics. "Bronco Review" is slotted for Thursdays at 7:30 p.m. on WLLA-TV. The show replays on Saturdays at 10 a.m. Cubit also joins Robin Hook on "Bronco Review," every Thursday evening (6-7 p.m.) from Old Burdicks Grille. The show airs live on WQSN 1660 AM.

WFB SITE

The official WMU Athletic Web Site contains information on all 16 varsity sports. Each sport's home page contains the latest news releases, statistics, roster, and schedule. It is necessary to have Adobe Acrobat Reader installed on your computer to view the PDF formatted news releases.

WHAT'S IN A NAME?

When referencing Western Michigan, please refer to the school as Western Michigan, WMU or the Broncos. Do not use Western. When referring to the Mid-American Conference, please use the Mid-American Conference or the MAC. Do not use the MAC Conference or the M-A-C.

OPPONENT INFORMATION

Central Connecticut State Football SID: Thomas Pincince Phone: 860-832-3089 E-Mail: pincincet@ccsu.edu Web Site: www.ccsubluedevils.com

GAME 4 - WESTERN MICHIGAN VS. CENTRAL CONNECTICUT STATE - GAME NOTES

BOUNCING BACK • Western Michigan is off to an 0-3 start for the first time since 1996 but none of the losses put a damper on the goal of the Broncos – win the Mid-American Conference. Three teams in the West Division also have three losses and four teams have a conference loss as well. WMU will not open its conference slate until the fifth week of the season, the latest since 2002.

The Broncos opened the MAC schedule in 2002 at Buffalo after going through a similar opening stretch to begin the year. The Broncos had faced No. 7 Michigan and No. 5 Virginia Tech before traveling to Buffalo and opening league play with a 41-27 win.

RECORD DAY FOR WILSON • Junior strong safety C.J. Wilson put his name in both the Western Michigan and Mid-American Conference record books against Missouri with the third interception return for a touchdown of his career. Wilson holds the record alone at WMU and shares the third spot in MAC history with Jay Baker who had three returns for scores as well while with Miami (1995-98).

Interestingly enough, all of Wilson's interception returns for TDs have come on the road and two have come against non-conference opponents.

Wilson's INT returns for TDs

10

20

30

30

20

10

- Sept. 3, 2005 at Virginia 55-yard TD return
- Oct. 7, 2006 at Ohio 66-yard TD return
- Sept. 15, 2007 at Missouri 46-yard TD return

The pick-six was the first for Western Michigan since Ameer Ismail returned an interception 29 yards for a score against Ball State on Oct. 21, 2006.

LEADING BY EXAMPLE • Less than a week after being named one of four team captains for the 2007 season, Anthony Gebhart had a career game to lead the Bronco defensive effort. The Addison, Ill., native made a career-high 15 tackles against Missouri. Gebhart also recorded a pair of pass break ups and hauled in the second interception of his career.

Gebhart's pick snapped Mizzou's Chase Daniel's streak of pass attempts without an interception at a Big-12 record 254 attempts.

CLIMBING THE CHARTS • Junior tight end Branden Ledbetter hauled in his second touchdown of the season on a 27-yard pass from Tim Hiller. It was the 10th scoring reception of Ledbetter's career, which is fourth among all tight ends at Western Michigan. One more moves the Fort Lauderdale, Fla., native into a tie for third with Mobolaji Afariogun who had 11 during his time as a Bronco (1999-2002).

13

Top Tight End TD Totals Jake Moreland

June merenana	
Tony Scheffler	13
Mobolaji Afariogun	11
Branden Ledbetter	10

HIT THE GROUND RUNNING • Western Michigan registered its first 100-yard rushing day as a team with 132 yards on 38 carries. The load was carried by Brandon West and Mark Bonds who rushed for 54 and 82 yards, respectively. Bonds did his damage on 14 carries for a 5.9 yard per carry average against the Tigers. Bonds also scored WMU's second rushing touchdown of the season, plunging it in from nine yards out.

KEEP THE STREAK ALIVE • Western Michigan had two more take aways against Missouri, extending its consecutive games with a take away streak to 29 games. The word was sent out to all D-I programs asking if there is a longer current streak and among those who responded, here are the results:

Western Michigan	29
East Carolina	11
Navy	8
Baylor	4
Memphis	4

FBS vs. FCS • The NCAA made a name change heading into the 2007 season to differentiate among the divisions in college football.

During its Aug. 3,2006 meeting, the Division I Board of Directors approved a recommendation to delete the labels Division I-A, I-AA and I-AAA from NCAA use, effective December 15, 2006. Additionally, the Board adopted the title "NCAA Division I Football Championship" to replace the "Division I-AA Football Championship". Finally, the Board adopted the terms "Football Bowl Subdivision" and "NCAA Football Championship Subdivision" to refer to the level of football played by Division I members.

The labels were generated as a collective effort of the Division I membership as well as the NCAA staff to establish terms that were positive and reinforced the unique differences between the subdivision (i.e., that I-A football programs choose to participate in a postseason defined by a bowl system, while I-AA football programs choose to participate in the NCAA football championship postseason structure).

In recent years, the previous labels have generated a significant amount of concern among the I-AA and I-AAA membership, as the labels were confusing and misapplied by the public, boosters and media when referring not only to their football programs but their overall athletics programs (e.g., I-AA basketball program). In supporting the new labels, it was noted that Division I-A conferences attempt to brand each individual conference during the regular football season and seldom have used the I-A label.

Previous Terminology	New Terminology
Division I-A	Football Bowl Subdivision
Division I-AA	NCAA Football Championship Subdivision
NCAA Division I-AA Football Championship	NCAA Division I Football Championship
I-A (short hand)	Bowl Subdivision
I-AA (short hand)	NCAA Championship Subdivision
I-AAA	Division I
I-A (acronym for NCAA manual use)	FBS
I-AA (acronym for NCAA manual use)	FCS

DEFENDING THE CONSTITUTION • Western Michigan will take the field against a team from the Constitution State for just the second time in program history. WMU played Connecticut in 2003, falling 41-27 to the Huskies at Rentschler Field. This Saturday will mark the first time a team from Connecticut will play in Waldo Stadium.

Division I Programs from Connecticut

Team	Conference	Division
Central Connecticut State	Northeast Conference	FCS
Connecticut	Big East	FBS
Sacred Heart	Northeast Conference	FCS
Yale	Ivy League	FCS

TOP OF THE MORNIN' TO YA • A pair of Broncos sit atop the national rankings in their respective statistical categories heading into the fourth week of the 2007 campaign. Jamarko Simmons is tied for first in the country with 12.67 receptions per game. Brandon West leads the nation in all-purpose yards at 239.67 yards per game. Jim Laney is in the top-five in the country in punting average (47.25), ranking fourth. All three lead the MAC in their respective statistical categories.

SPREADING THE WEALTH • Yes, Jamarko Simmons is leading WMU with 400 yards receiving on 38 catches. Yes, he has caught 10 or more passes in his last four games. No, he is not the only target of WMU signal callers. In fact, the Bronco quarterbacks have connected with 12 different receivers through three games this season.

Hiller and Peregrin have thrown a combined 84 passes, finding six wide receivers, three tight ends and three running backs. Fifty-one of the passes thrown by QB's have gone to wide receivers (another came from a wide receiver when Herb Martin hit Simmons for a score against West Virginia). Seventeen passes have been thrown to tight ends and another 16 have been to running backs.

20 _____

GAME 4 – WESTERN MICHIGAN VS. CENTRAL CONNECTICUT STATE – GAME NOTES

TEAM RANKINGS

Rushi

Passir

Total C

Scorin

Rushi

Pass E

Total [Scorin

Net Pi

Punt F

Kick 0

Turnov

Pass D

Passin

Sacks

Tackle

Sacks

10

WE

WESTERN MICHIGAN	
WESTERN MICHIGAN Rushing Offense Passing Offense Total Offense Scoring Offense Pass Efficiency Defense Total Defense Scoring Defense Net Punting Punt Returns Kick Off Returns Turnover Margin Pass Defense Passing Efficiency Sacks Tackles for Loss	NCAA (FBS) 110 (64.67) 28 (279.67) 84 (344.33) 72 (25.00) 116 (269.67) 72 (129.96) T-113 (534.33) 118 (50.33) T-60 (35.29) 111 (2.00) 14 (27.09) T-110 (-2.00) 90 (264.67) 77 (116.61) T-85 (1.33) T-65 (6.00)
Sacks Allowed	1-65 (6.00) 115 (4.33)
CENTRAL CONNECTICUT	х <i>у</i>
	NCAA (FUS)

MAC

13

2

8

4

13

6

12

13

8

13

2

10

10

7

7

Δ

13

	NCAA (FCS)	NEC
ng Offense	2 (309.67)	1
ng Offense	93 (134.67)	6
Offense	14 (444.33)	1
g Offense	16 (37.00)	1
ng Defense	16 (87.00)	2
Efficiency Defense	61 (120.86)	5
Defense	22 (293.67)	2
g Defense	T-33 (20.33)	3
unting	79 (30.86)	4
Returns	20 (13.50)	4
off Returns	40 (22.60)	1
/er Margin	14 (1.67)	2
Defense	67 (206.67)	5
ng Efficiency	25 (145.53)	2
	17 (3.33)	2
s for Loss	37 (7.00)	3
Allowed	7 (0.33)	1

Aerial touchdowns have been evenly spread out among the receivers as well as three have gone to a wide receiver and three have gone to a tight end.

LATE STARTS • Western Michigan has started off slow in its first three games, scoring a total of 13 points in the first quarter and a combined 11 points in the second quarter. The Broncos pick things up in the third and fourth quarters. In fact, WMU has scored twice in the fourth guarter in two of the three games it has played so far.

Now the "late start" will take on a new meaning as Western Michigan kicks off three-straight games that will not kick off until 7 p.m., beginning with the home tilt against CCSU. WMU then travels to Toledo for a 7 p.m., kick off and finish the late starts on Oct. 6 at home against Akron. The game against the Zips will be the last night game for WMU until it hosts Central Michigan at 7:30 p.m., live on ESPN2.

STRENGTH IN NUMBERS • After just three games into the 2007 campaign, Central Connecticut State has rushed for nearly 1,000 yards as a team. The Blue Devils have racked up 929 yards on the ground (309.7 vards per game) as opposed to just 261 vards for their previous three opponents (87.0 yards per game).

GET BACK JO JO • Leading the ground attack for CCSU is junior running back Jo Jo Freeman. The Philadelphia native has 249 yards on 45 carries and four touchdowns through his first three games. Freeman is averaging 5.5 yards per touch but doe not lead his team in that area.

Of the top-five rushers for CCSU, Freeman ranks fourth in YPC. Zach Cavanaugh leads with 8.9 yards per carry, followed by Ryan Holmes (6.2), Aubrey Norris (5.8), Freeman and McKenley (4.3),

COSII'S 2007 SCHEDIII E / DESIII TS

CCSU'S 2007 SCHEDULE/ RESULIS				
8/30	at Towson	L, 20-10		
9/8	Merrimack	W, 45-7		
9/15	Southern Conn. State	W, 56-34		
9/22	at Western Michigan	7 p.m.		
10/6	at St. Francis (Pa.)	1 p.m.		
10/13	Robert Morris	1 p.m.		
10/20	at Wagner	1 p.m.		
10/27	Monmouth	11 a.m.		
11/3	Sacred Hear	5 p.m.		
11/10	at Stony Brook	1 p.m.		
11/17	Albany	12 p.m.		

CHANGE IN SCENERY • In Central Connecticut State's only road game of the season, the Blue Devils scored 10 points. In their two home games since then, they have averaged 50.5 points per game, scoring 45 against Merrimack and 56 against Southern Connecticut State.

SIX PICK • Six different Blue Devils have intercepted a pass through three games of the 2007 season. The longest return belongs to Marcus Dorsey, who

traversed 29 yards after his pick this past weekend against SCSU. Conversely, the CCSU quarterbacks are yet to throw an interception.

VERY SPECIAL TEAMS • CCSU does not take a play off, whether it is on an opponent's punt or a kick off return. That was evident against SCSU where Josue Paul returned a kick off 95 yards for a score. This was the same game that Alondre Rush blocked his second punt this season. He blocked another in a 45-7 win over Merrimack on Sept. 8.

CCSU DO'S & DON'T'S • Western Michigan has not had luck stopping the run through three games this season and CCSU is averaging 309.7 yards per game on the ground.

DO'S • Having a short memory is advised for guarterbacks and kickers. This should the case for the WMU team as a whole. What happened in the past three games is in the past and the Broncos now have an opportunity improve on mistakes and fix the things in their control.

DON'T'S • In keeping with the same tone, by moving forward, WMU cannot repeat the mistakes of the past two games concerning penalties and turnovers. The Broncos improved against Missouri but the improvements need to continue in order to be successful.

NEW FACES IN NEW PLACES • The Bronco coaching staff underwent significant changes during the offseason, replacing five coaches from its 2006 staff.

Bill Miller comes to Kalamazoo as the program's new defensive coordinator. Miller was most recently at Arizona State where he served as the DC for the Sun Devils. He has been the defensive coordinator Michigan State and Miami (Fla.).

Grant Heard comes to WMU as the program's new receivers coach from his alma mater Ole Miss where he was a graduate assistant for the past two seasons.

Scott Kavanagh is the Broncos' new guarterbacks coach. The former Wisconsin quarterback spent the last three seasons at Cornell where he worked with the Big Red's receivers (2004) and quarterbacks (2005-06) under head coach, and former WMU assistant. Jim Knowles.

Peter McCarty takes over as Western Michigan's defensive line coach, moving Tim Daoust over to coach the Broncos' talented secondary unit. Mc-Carty was most recently on the coaching staff at former Mid-American Conference institution Central Florida. He and Bill Cubit have worked at the same schools (although not during the same years) twice as McCarty has also spent a pair of seasons at Stanford.

GAME 4 - WESTERN MICHIGAN VS. CENTRAL CONNECTICUT STATE - GAME NOTES

Bob Stanley brings his 37 years of coaching experience to Kalamazoo as the Broncos' offensive line coach. Stanley spent last season at New Mexico after spending 2003-05 at Kansas State.

10

20

20

CLEATS FOR A CLIPBOARD • A starting defensive end for the Broncos last season, Matt Ludeman has turned in his cleats and is now a member of the coaching staff. Ludeman enters his first season as the defensive graduate assistant. His playing career was extended this summer when he participated with Team USA in Japan, winning the USA Football Tournament.

WHAT TO WATCH FOR • Robbie Krutilla and Branden Ledbetter find their names among the nation's elite in their respective positions. Krutilla has been named to a pair of preseason watch lists and Ledbetter has earned a spot on one. Krutilla is on the Rimington Trophy Watch List (the award for the nation's best center) as well as the Outland Trophy (the award for the nation's best interior lineman). It is the second year he has made it onto the Rimington preseason list.

Ledbetter finds himself on the John Mackey Award Watch List (the award for the nation's best tight end) for the first time. He was named the Mackey Tight End of the Week once last season after amassing 101 yards receiving against Miami.

CAPTAIN O' CAPTAIN • It looke as if for the first time in program history, Western Michigan football would not have season captains. This season began with the Broncos choosing game captains for its first two games.

WVU	Louis Delmas, Anthony Gebhart, Robbie Krutilla
IU	Dustin Duclo, Jim Laney, Matt Williams

The team decided the day after the Indiana game to change things up and select team captains for the remainder of the season. There were four Broncos selected:

Louis Delmas, Jr., FS Anthony Gebhart, Sr., FS Robbie Krutilla, Sr., C Jim Laney, Sr., P

LUCKY NUMBER SEVEN • Western Michigan is coming off back-to-back seasons with seven or more wins - the magic number to ensure bowl eligibility. Impressive as that is, another season with seven or more wins would only rank third all-time. The most consecutive seasons WMU has won seven or more games is six (1990-95). WMU went a combined 42-18-1 over that span. Ranking second is a span of four seasons (1997-2000) when the Broncos wen 31-15, won nine games (2000) for only the second time in program history and appeared in a two-straight MAC title games.

Another eight-win campaign would put this team in a class by itself for being the only one to capture back-

to-back seasons with eight wins or better.

POLL POSITION • Western Michigan was chosen by the Mid-American Conference News Media Association (MNMA) to not only win the West Division but take the conference crown home to Kalamazoo. WMU has steadily risen up the MAC West standings after finishing last in 2004 with a third-place finish in 2005 and a second-place finish last season.

MNMA FOOTBALL PRESEASON POLL

WEST DIVISION (6-5-4-3-2-1 point values)

	School	Points	First-Place
Vote	S		
1.	Western Michigan	175	15
2.	Central Michigan	173	10
3.	Toledo	138	6
4.	Ball State	134	4
5.	Northern Illinois	90	1
6.	Eastern Michigan	46	-

EAST DIVISION (7-6-5-4-3-2-1 point values)

	School	Points	First-Place	
Vote	2S			
1.	Ohio	216	15	
2.	Kent State	203	13	
3.	Akron	171	6	
4.	Miami	163	1	
5.	Bowling Green	130	-	
6.	Temple	64	1	
7.	Buffalo	61	-	
MAC CHAMPIONSHIP GAME WINNER				
	School	Votes		
1	Western Michigan	11		

	School	Votes
1.	Western Michigan	11
2.	Central Michigan	10
3.	Ohio	6
4.	Toledo	5
5.	Kent State	2
6.	Akron	1
7.	Temple	1

FAR EAST MEETS WESTERN MICHIGAN • For the entire 2007 season a Japanese collegiate football coach will be shadowing the Western Michigan program. Masatoshi Isowa spent all of spring and preseason camp in Kalamazoo learning coaching techniques from the staff. He will stay with the program until the conclusion of the season. He is also shadowing math courses in order to bring different teaching techniques back to Japan.

PROFESSOR KNOX • Western Michigan football will infiltrate the world of academia as director of football operations Tim Knox will teach an undergraduate class in the Health, Physical Education and Recreation department. The class is Football 1350 and is intended to equip future physical education teachers with the ability to relay the techniques of the game to their students. The class will take place during the 2007 Fall semester.

INDIVIDUAL RANKINGS

WESTERN MICHIGAN

	PLAYER	NCAA (FBS)	MAC
Rushing	West	NR (39.67)	13
Passing Efficiency	Hiller	74 (117.32)	15
Total Offense	Hiller	53 (234.67)	9
Rec. Per Game	Simmons	T-1 (12.67)	1
Rec. Yds. Per Game	Simmons	5 (133.33)	1
Interceptions	Wilson	T-71 (0.33)	T-6
Punting	Laney	4 (47.25)	1
Punt Returns			
Kick Off Returns	West	15 (29.35)	2
Field Goals	Jones	T-79 (0.67)	T-7
Scoring	Simmons	NR (6.00)	T-7
All-Purpose Runners	West	1 (239.67)	1
Sacks	Davidson	NR (.50)	T-10
Tackles	Gebhart	T-38 (10.00)	T-7
Tackles for Loss	Davidson	T-32 (1.50)	T-2

CENTRAL CONNECTICUT STATE

Rushing Passing Efficiency	PLAYER Freeman	NCAA (FCS) T-51 (83.00)	NEC 3
Total Offense Rec. Per Game	Holmes Colagiovanni	NR (105.33) NR (3.67)	8 T-4
Rec. Yds. Per Game Interceptions	Colagiovanni Rush	T-58 (70.00) T-96 (0.33)	2 T-7
Punting Punt Returns		, , , , , , , , , , , , , , , , , , ,	
Kick Off Returns	Robinson	NR (17.00)	6
Field Goals	Bien	T-57 (0.67)	T-3
Scoring	Freeman	T-56 (8.00)	T-3
All-Purpose Runners	Freeman	NR (86.67)	7
Sacks	Greywacz	T-69 (0.67)	7
Tackles	Stimmel	T-68 (9.00)	T-4
Tackles for Loss	Green	NR (0.83)	T-11

GAME 4 - WESTERN MICHIGAN VS. CENTRAL CONNECTICUT STATE - GAME NOTES

WMU FOOTBALL BY THE NUMBERS

ASSOCIATED PRESS — Top 25 WEEK 3

Rank	Team	Record	Pts
1.	USC (46)	2-0	1,605
2.	LSU (19)	3-0	1,577
3.	Florida	3-0	1,437
4.	Oklahoma	3-0	1,434
5.	West Virginia	3-0	1,388
6.	California	3-0	1,232
7.	Texas	3-0	1,169
8.	Ohio State	3-0	1,142
9.	Wisconsin	3-0	1,111
10.	Penn State	3-0	1,041
11.	Rutgers	3-0	956
12.	South Carolina	3-0	814
13.	Oregon	3-0	810
14.	Boston College	3-0	792
15.	Clemson	3-0	615
16.	Alabama	3-0	516
17.	Virginia Tech	2-1	458
18.	Louisville	2-1	367
19.	Hawaii	3-0	343
20.	Texas A&M	3-0	342
21.	Kentucky	3-0	338
22.	Georgia	2-1	333
23.	South Florida	2-0	285
24.	Nebraska	2-1	277
25.	Missouri	3-0	228

2005 Last time WMU played a Division I FCS team

661 Receiving yards for Jamarko Simmons in 13 games in 2006

DO Receiving yards for Jamarko Simmons through three games in 2007

310.8 Average weight (lbs.) of starting five on WMU offensive line

Arkansas 179, Georgia Tech 128, Arizona State 69, Cincinnati 53, UCLA 41, Texas Tech 16, Air Force 8, Purdue 6, Appalachian State 5, Florida State 5, Washington

OTHERS RECEIVING VOTES

DROPPED FROM RANKINGS

UCLA 11, Georgia Tech 15, Arkansas 16, Tennessee 22.

2, Tulsa 1, Kansas 1, Michigan State 1.

WMU opponents ranked/receiving votes:				
4.	West Virginia	3-0	1,388	
25.	Missouri	3-0	228	



Total combined yards for C.J. Wilson's three INT returns for TDs

Rushing yards needed for Mark Bonds to reach 2,000 in a career

• Number of career sacks for active leader Zach Davidson

5.9

Yards per carry average for Mark Bonds against Missouri



Number of WMU opponents ranked in the top-25 this week

6

USA TODAY COACHES - Top 25 WEEK 3

Rank	Team	Record	Pts
1.	USC (44)	2-0	1,478
2.	LSU (8)	3-0	1,438
3.	Florida (7)	3-0	1,368
4.	Oklahoma (1)	3-0	1,308
5.	West Virginia	3-0	1,244
6.	Texas	3-0	1,103
7.	Wisconsin	3-0	1,098
8.	California	3-0	1,093
9.	Ohio State	3-0	1,062
10.	Penn State	3-0	942
11.	Rutgers	3-0	863
12.	Boston College	3-0	754
13.	Oregon	3-0	702
14.	Clemson	3-0	595
14.	South Carolina	3-0	595
16.	Texas A&M	3-0	530
17.	Virginia Tech	2-1	485
18.	Hawaii	3-0	404
19.	Louisville	2-1	383
20.	Alabama	3-0	345
21.	Georgia	2-1	271
22.	Nebraska	2-1	228
23.	Kentucky	3-0	168
24.	South Florida	2-0	165
25.	Missouri	3-0	145

OTHERS RECEIVING VOTES

Arkansas 143, Georgia Tech 143, Texas Tech 142, UCLA 122, Arizona State 67, Purdue 40, Michigan State 21, Cincinnati 20, Boise State 14, Florida State 7, Air Force 6, Tennessee 4, Washington 4.

DROPPED FROM RANKINGS

UCLA 11, Georgia Tech 15, Arkansas 16, Tennessee 24.

NMU	opponents	ranked/	receivin/	g votes:
5.	West Virgin	nia	3-0	1.244

25. Missouri 3-0 145

GAME 4 -- WESTERN MICHIGAN VS. CENTRAL CONNECTICUT STATE -- GAME NOTES

SCORING PLAYS			
Орр	Play	Qtr	
West Virginia	Simmons 14 pass from H. Martin	1	
West Virginia	Hiller 2 run	2	
West Virginia	Simmons 6 pass from Peregrin	3	
West Virginia	Jones 34 FG	4	
Indiana	Middleton 6 pass from Hiller	1	
Indiana	West 98 kick return	3	
Indiana	Simmons 7 pass from Hiller	4	
Indiana	Ledbetter 27 pass from Hiller	4	
Missouri	Jones 25 FG	2	
Missouri	Wilson 46 Interception return	3	
Missouri	Bonds 9 run	4	
Missouri	Ledbetter 27 pass from Hiller	4	

Time 4:12

0:18

5:14 4:26

3:43 4:43 14:55 8:48

6:11 9:16 13:49 10:50

SCORING NOTES		
Most Points in a Half	21	at Missouri
Least Points in a Half	3	at Missouri
Longest Scoring Drought	29:00	v Indiana
Quickest Time Between Scores	6:07	v Indiana
Most Points in First Quarter	10	v Indiana
Most Points in Second Quarter	8	at West Virginia
Most Points in Third Quarter	7	3x - last at Missouri
Most Points in Fourth Quarter	14	at Missouri
Least Points in First Quarter	0	at Missouri
Least Points in Second Quarter	0	v Indiana
Least Points in Third Quarter	7	3x - last at Missouri
Least Points in Fourth Quarter	3	at West Virginia

BCS STANDINGS — N/A (STARTS AFTER WEEK 8)				
Rank Team	Record	Pts		
OTHERS RECEIVING VOTES				

WMU opponents ranked/receiving votes:

WMU FOOTBALL'S RECORD	WHEN
Ahead After the First Quarter	0-0

Ahead After the First Quarter
Trailing After the First Quarter
Ahead After the Second Quarter
Trailing After the Second Quarter
Ahead After the Third Quarter
Trailing After Third Quarter
Winning the Coin Flip
Losing the Coin Flip
Deferring the Choice
Leading in Rushing
Trailing in Rushing
Tied in Rushing
Leading in Passing
Trailing in Passing
Tied in Passing
Leading in Total Yards
Trailing in Total Yards
More First Downs

0-0 0-3 0-0 0-3 0-0	Less First Downs Tied in First Downs Rushing for 100 yards or more Rushing for 99 yards or less Throwing for 250 yards or more Throwing for 249 yards or less
0-3	Winning the Turnover Battle
0-0	Losing the Turnover Battle
0-3	Tied in Turnovers
0-0	Holding Opponent Under 100 Yards Rushing
0-0	Holding Opponent Under 250 Yards Passing
0-3	Intercepting a Pass
0-0	Not Throwing an Interception
0-2	Leading in Team Sacks
0-1	Trailing in Team Sacks
0-0	Tied in Team Sacks
0-0	WMU has 100-Yard Rusher
0-3	Opponent has 100-Yard Rusher
0-0	WMU has 300-Yard Passer

7

0-3	Opponent has 300Yard Passer	0-1
0-0	Committing Less Penalties	0-0
0-1	Committing More Penalites	0-3
0-2	Committing the Same Amount of Penalties	0-0
0-1	Playing a Day Game	0-2
0-2	Playing a Night Game	0-1
0-0	Scoring Less than 10 points	0-0
0-3	Scoring 11-24 points	0-2
0-0	Scoring More than 25 points	0-1
0-0	Scoring First	0-0
0-1	On Grass	0-0
0-2	On Artificial Turf	0-3
0-0	Wearing Black Jersey/Black Pants	0-1
0-0	Wearing Black Jersey/Gold Pants	0-0
0-2	Wearing Black Jersey/White Pants	0-0
0-1	Wearing White Jersey/White Pants	0-2
0-0	Wearing White Jersey/Gold Pants	0-0
0-1	On Television	0-2
0-1	Against Ranked Opponents	0-1

GAME 4 - WESTERN MIC

WMU TEAM STATISTI	CS					
2007 STATISTICS All games						
TEAM STATISTICS Scoring			WMU 75	ļ	0PP 151	
Points Per Game			25.0		50.3	
FIRST DOWNS			59		79	
Rushing			13		38	
Passing			43		34	
Penalty			3		7	
RUSHING YARDAGE			194 321		809 869	
Yards gained rushing Yards lost rushing			127		609 60	
Rushing Attempts			100		134	
Average Per Rush			1.9		6.0	
Average Per Game			64.7		269.7	,
TDs Rushing			2		12	
PASSING YARDAGE			839		794	
Att-Comp-Int			140-8	35-6	113-6	53-3
Average Per Pass			6.0		7.0	
Average Per Catch			9.9		12.6	
Average Per Game			279.7	7	264.7	7
TDs Passing			6		7	
TOTAL OFFENSE			1033		1603	
Total Plays			240 4.3		247 6.5	
Average Per Play Average Per Game			4.5 344.3	2	6.5 534.3	,
KICK RETURNS: #-YA	PDS		22-5		13-27	
PUNT RETURNS: #-YA			1-2		10-13	
INT RETURNS: #-YARI			3-75		6-30	
KICK RETURN AVERA			27.1		21.0	
PUNT RETURN AVER			2.0		13.3	
INT RETURN AVERAG	E		25.0		5.0	
FUMBLES-LOST			7-5		7-2	
PENALTIES-YARDS			36-27	73	20-1 4	2
Average Per Game			91.0		47.3	
PUNTS-YARDS			17-77	73	9-270)
Average Per Punt			45.5		30.0	
Net punt average		-	35.3		29.8	,
TIME OF POSSESSION 3RD-DOWN CONVERS		E	31:02		28:58	
3rd-Down Convers	IUN5		20/5 37%	4	26/4 54%	ð
4TH-DOWN CONVERS	IONS		6/ 1 0		2/5	
4th-Down Pct	10113		60%		40%	
SACKS BY-YARDS			4-21		13-81	L
MISC YARDS			0		0	
TOUCHDOWNS SCOR	ED		10		20	
FIELD GOALS-ATTEMI	PTS		2-2		4-6	
ON-SIDE KICKS			0-0		0-0	
RED-ZONE SCORES			8-11		13-15	87 %
RED-ZONE TOUCHDO	WNS		6-11		11-15	
PAT-ATTEMPTS			7-88		19-20	
			3212		1140	
Games/Avg Per Gam	e		1/32	129	2/570	J22
Neutral Site Games					0/0	
SCORE BY QUARTERS	;					
	1st	2nd	3rd	4th	OT	Total
Western Michigan	13	11	21	30	-	75
Opponents	38	52	31	39	-	151

IICHIO	GAN V	S. CE	NTRAL	CON	NECTI	CUT ST	ATE	— GA	ME N	OTES		
2007			E STARTER									
WVU IU MIZZOU CCSU UT UA NIU BSU EMU CMU IOWA TEMPLE MAC DOW	WR(X) H. Martin H. Martin H. Martin	Simmons		LG Swanson Swanson	C Krutilla Krutilla Krutilla	RG M. Williams M. Williams M. Williams	Blair	TE Ledbetter Schultz Ledbetter	QB Hiller Hiller Hiller	RB West West	WR(Z) Julien Julien Julien	WR Nunez
BOWL	AME-BY-G	AME ST/	ARTERS — D	EFENSE								
WVU IU MIZZOU CCSU UT UA NIU BSU EMU CMU IOWA TEMPLE MAC BOWL	LDE Marshall Marshall Marshall	NG Flom Flom Flom	DT Varcadipane Varcadipane	RDE Davidson Davidson	McCornell	MLB Duclo Duclo Duclo	SLB	HB Biggers Biggers Biggers	FS Delmas Gebhart Gebhart	SS Wilson Wilson	CB Stephen Dorcely Dorcely	DB Fryar Armstrong Fryar
	5		0									
Top 10 Ex Pass – Tir Pass – Tir	n Hiller to Bra n Hiller to Bra n Hiller to Bra n Hiller to Bra n Hiller to Jan n Hiller to Jan n Hiller to Hel	- Overall indon West indon West inden Ledb inden Ledb narko Simr narko Simr rharko Simr	t 41 yards vs. In 132 yards vs. In 141 yards 2 vetter 31 yards 1 vetter 27 yards (vetter 27 yards (vetter 27 yards v nons 27 yards v 2 yards at Miss nons 22 yards v	diana at West Virgir TD) at Misso TD) vs. India s. Indiana at West Virgin ouri	uri na		Brando C.J. Wils Brando Garrett Brando Brando Brando Anthony Brando	son 46-yard n West 39-ya Sosnovich 3 n West 32-ya n West 29-ya n West 29-ya n West 28-ya y Gebhart 24 n West 24-ya	ard kick retur interception ard kick retur 2-yard kick n ard kick off re ard kick off re ard kick off re ard kick off re ard kick off re	n (TD) vs. Indi return (TD) at i n at Missouri eturn at Misso turn at West V eturn at Misso ption return a turn at Misso turn at Misso turn at West V	Missouri uri Iriginia uri uri t Missouri uri	

Pa Ра Ра Pa Pas Pa Pass - Tim Hiller to Jamarko Simmons 22 yards vs. Indiana Pass - Tim Hiller to Jamarko Simmons 20 yards vs. Indiana Pass - Thomas Peregrin to Branden Ledbetter 20 yards at West Virginia

Top 5 Most Explosive Pass Plays (18 yards or more)

Pass - Tim Hiller to Brandon West 41 yards vs. Indiana Pass - Tim Hiller to Brandon West 32 yards vs. Indiana Pass - Tim Hiller to Branden Ledbetter 31 yards at West Virginia Pass - Tim Hiller to Branden Ledbetter 27 yards (TD) at Missouri Pass - Tim Hiller to Branden Ledbetter 27 yards (TD) vs. Indiana Pass - Tim Hiller to Jamarko Simmons 27 yards vs. Indiana

Top 5 Most Explosive Run Plays (10 yards or more)

Rush - Mark Bonds 17 yards at Missouri Rush - Mark Bonds 15 yards at Missouri Rush - Brandon West 10 yards at Missouri

Interesting Explosive Stats

 Three of the top-10 most explosive plays have been 27-yard passes . The first five most explosive plays are passes to either a running back or a tight end

Blocked Kicks

GAME 4 - WESTERN MICHIGAN VS. CENTRAL CONNECTICUT STATE - GAME NOTES

CCSU INDIVIDUAL LEADERS

WMU INDIVIDUAL LEADERS

G

			DENO				
_	2007 Statistics All games						
-	RUSHING Name Brandon West	No 43	Yds 119	Lg 11	TD 0	Avg 2.8	
_	Mark Bonds Glenis Thompson	18 12	96 37	17 6	1 0	5.3 3.1	
	PASSING Name Tim Hiller Thomas Peregrin Drew Burdi	Att 119 19 1	Comp 74 10 0	Pct 62.2 52.6 0.0	Yds 743 82 0	TD 4 1 0	Effic 117.32 95.73 0.00
_	RECEIVING Name Jamarko Simmons	No 38	Yds 400	Lg 31	TD 3	Avg 10.5	
_	Branden Ledbetter Brandon West	13 13	164 101	27 41	2 0	12.6 7.8	
_	SCORING Name Jamarko Simmons Branden Ledbetter Mike Jones	TD 3 2 0	FG 0 0 2	PAT 0 1 7	SAF 0 0 0	Pts 18 14 13	
_	INTERCEPTIONS Name	No	Yds	Avg	TD	Lg	
_	Anthony Gebhart Andy Dorcely C.J. Wilson	1 1 2	24 5 46	24.0 5.0 46.0	0 0 1	24 5 46	
_	DEFENSE Name Anthony Gebhart C.J. Wilson Dustin Duclo	ST 15 10 13	AT 16 16 12	Π 31 26 25	TFL 1.0 0.5 2.0	SK 0.0 0.0 0.0	Blk 0 0 0
-	PUNT RETURNS Name Schneider Julien	No 1	Yds 2	Avg 2.0	TD 0	Lg 2	
_	KICK OFF RETURNS						
_	Name Brandon West Garrett Sosnovich Schneider Julien	No 17 3 1	Yds 499 66 18	Avg 29.4 22.0 18.0	TD 1 0 0	Lg 98 32 18	
_	PUNTING Name Jim Laney Tim Hiller	No 16 1	Yds 756 17	Avg 47.2 17.0	Lg 71 17	120 4 1	TB 2 0
_	FIELD GOALS Name Mike Jones	FGM 2	FGA 2	Pct 100.0	Lg 34	Blk 0	

2007 Statistics All games						
RUSHING Name Jo Jo Freeman Ryan Holmes Ralph McKenley	No 45 20 23	Yds 249 124 99	Lg 23 18 17	TD 4 2 0	Avg 5.5 6.2 4.3	
PASSING Name Ryan Holmes Aubrey Norris Zach Cavanaugh	Att 23 12 9	Comp 13 7 5	Pct 56.5 58.3 55.6	Yds 192 111 96	TD 1 1 0	Effic 140.99 163.53 145.16
RECEIVING Name Nick Colagiovanni Jermaine Roberts Matt Gomes	No 11 4 3	Yds 210 33 43	Lg 71 13 24	TD 1 1 0	Avg 19.1 8.2 14.3	
SCORING Name Jo Jo Freeman Dennis Bien Josue Paul	TD 4 0 2	FG 0 2 0	PAT 0 14 0	SAF 0 0 0	Pts 24 20 12	
INTERCEPTIONS Name Jeff Marino Chris Stimmel Anthony Wilson Victor D'Arrigo Marcus Dorsey Alondre Rush	No 1 1 1 1 1	Yds 15 0 13 29 12	Avg 15.0 0.0 13.0 29.0 12.0	TD 0 0 0 0 0	Lg 15 0 13 29 12	
DEFENSE Name Chris Stimmel Blair Smart Ernie Greywacz	ST 6 9 5	AT 21 10 8	TT 27 19 13	TFL 0.5 1.0 2.0	SK 0.5 0.0 2.0	Blk 0 0 0
PUNT RETURNS Name Richard Amchir Alondre Rush	No 2 2	Yds 16 38	Avg 8.0 19.0	TD 0 1	Lg 16 31	
KICK OFF RETURNS Name Cory Robinson Josue Paul	No 6 3	Yds 102 132	Avg 17.0 44.0	TD 0 1	Lg 22 95	
PUNTING Name Chris Rose	No 7	Yds 288	Avg 41.1	Lg 53	120 1	TB O
FIELD GOALS Name Dennis Bien	FGM 2	FGA 3	Pct 66.7	Lg 35	Blk 0	

CCSU TEAM STATISTIC	S					
2007 STATISTICS						
ALL GAMES						
TEAM STATISTICS			CCSU		OPP	
SCORING			111		61	
Points Per Game			37.0		20.3	
FIRST DOWNS			64		45	
Rushing			48		14	
Passing			14		29	
Penalty			2		2	
RUSHING YARDAGE			929		261	
Yards gained rushing			960		345	
Yards lost rushing			31		84	
Rushing Attempts			175		88	
Average Per Rush			5.3		3.0	
Average Per Game			309.7		87.0	
TDs Rushing			10		4	
PASSING YARDAGE			404		620	
Att-Comp-Int			48-26-	0	96-66-6	5
Average Per Pass			8.4		6.5	
Average Per Catch			15.5		9.4	
Average Per Game			134.7		206.7	
TDs Passing			3		3	
TOTAL OFFENSE			1333		881	
Total Plays			223		184	
Average Per Play			6.0		4.8	
Average Per Game			444.3		293.7	
KICK RETURNS: #-YAR	DS		10-220	6	18-419	
PUNT RETURNS: #-YAF			4-54		4-72	
INT RETURNS: #-YARD	S		6-69		0-0	
KICK RETURN AVERAG	ΞE		22.6		23.3	
PUNT RETURN AVERA	GE		13.5		18.0	
INT RETURN AVERAGE			11.5		0.0	
FUMBLES-LOST			7-5		6-4	
PENALTIES-YARDS			17-120	6	13-91	
Average Per Game			42.0		30.3	
PUNTS-YARDS			7-288		11-350	1
Average Per Punt			41.1		31.8	
Net punt average			30.9		25.1	
TIME OF POSSESSION	/GAME		33:10		26:50	
3RD-DOWN CONVERSI	IONS		15/44		13/39	
3rd-Down Pct			34%		33%	
4TH-DOWN CONVERSI	ONS		13/16		4/7	
4th-Down Pct			81%		57%	
SACKS BY-YARDS			10-55		1-1	
MISC YARDS			0		0	
TOUCHDOWNS SCORE	D		15		8	
FIELD GOALS-ATTEMP	TS		2-3		2-3	
ON-SIDE KICKS			0-0		0-1	
RED-ZONE SCORES			11-15	73%	8-12 67	7%
RED-ZONE TOUCHDOW	VNS		9-156	0%	7-12 58	3%
PAT-ATTEMPTS			15-15	100 %	7-8 88%	6
ATTENDANCE			7284		7276	
Games/Avg Per Game	;		2/364	2	1/7276	i
Neutral Site Games					0/0	
SCORE BY QUARTERS						
	1st	2nd	3rd	4th	OT	Total
Central Connecticut State	28	52	17	14	-	111
Opponents	10	20	7	24	-	61

2007 BRONCO ALL-OPPONENTS SCHEDULE

MID-AMERICAN CONFERENCE

WEST DIVISION

Central Ball Sta

Eastern

Westeri

Northei Toledo

10 ______

_____ _____ 30

_____ 40

50

40

30

_____ 20

10

		MAC	;	0	VERA	LL	
	W	L	PCT.	W	L	PCT.	
Michigan	1	0	1.000	1	2	.333	
ate	1	1	.500	2	1	.667	
n Michigan	1	1	.500	1	2	.333	
n Michigan	0	0	.000	0	3	.000	
rn Illinois	0	1	.000	0	3	.000	
	0	1	.000	0	3	.000	

EAST DIVISION

		MAC	;	0	VERA	LL
	W	L	PCT.	W	L	PCT.
Buffalo	1	0	1.000	1	2	.333
Miami	1	0	1.000	1	2	.333
Kent State	0	0	.000	2	1	.667
Ohio	0	0	.000	2	1	.667
Bowling Green	0	0	.000	1	1	.500
Akron	0	0	.000	1	2	.333
Temple	0	1	.000	0	3	.000

LAST WEEK'S RESULTS

Sept. 15 (Saturday) Eastern Michigan 21, Northern Illinois 19 * Missouri 52, Western Michigan 24 No. 17 Virginia Tech 28, Ohio 7 Kent State 38, Delaware State 7 Ball State 34, Navy 31 OT Kansas 45, Toledo 13 No. 10 Penn State 45, Buffalo 24 Indiana 41, Akron 24 Purdue 45, Central Michigan 22 Connecticut 22. Temple 17 Cincinnati 47. Miami 10

THIS WEEK'S SCHEDULE

Sept. 22 (Saturday) Central Michigan vs. North Dakota State, 3:30 p.m. Ball State at No. 24/22 Nebraska, 11:30 a.m. Miami at Colorado, 1:30 p.m. Northern Illinois at Idaho, 2 p.m. Eastern Michigan vs. Howard, 3:30 p.m. Ohio vs. Wyoming, 3 p.m. Buffalo vs. Baylor, 6 p.m. Western Michigan vs. Central Connecticut State, 7 p.m. Toledo vs. Iowa State, 7 p.m. Bowling Green vs. Temple, 12 p.m. * Akron vs. Kent State, 12 p.m. *

All times are local to home team and subject to change * Mid-American Conference (MAC) contest





No. 4 WEST VIRGINIA (3-0, 0-0 Big East) THIS WEEK: vs. East Carolina, Sept. 22, 12 p.m. (ESPN/ESPN2) LAST: Maryland - W, 31-14 NEXT: at South Florida (Sept. 28)

THIS WEEK: vs. Illinois, Sept. 22, 12 p.m. (Big Ten Network) LAST: Akron - W, 41-24 NEXT: at Iowa (Sept. 29)



MISSOURI (3-0, 0-0 Big 12) THIS WEEK: vs. Illinois State, Sept. 22, 1 p.m. LAST: Western Michigan - W, 52-24

NEXT: Open Week



CENTRAL CONNECTICUT STATE (2-1, 0-0 NEC) THIS WEEK: at Western Michigan, Sept. 22, 7 p.m. LAST: Southern Connecticut State - W, 56-34

NEXT: Open Week



TOLEDO (0-3, 0-1 MAC) LAST: Kansas - L, 45-13

AKRON (1-2, 0-0 MAC)

LAST: Indiana - L, 41-24

NEXT: vs. Western Michigan (Sept. 29)



THIS WEEK: vs. Iowa State, Sept. 22, 7 p.m.





THIS WEEK: vs. Kent State, Sept. 22, 12 p.m. (ESPN Regional) NEXT: at Connecticut (Sept. 29)



NORTHERN ILLINOIS (0-3, 0-1 MAC) THIS WEEK: at Idaho, Sept. 22, 2 p.m. (Go Vandals Network) LAST: Eastern Michigan - L, 21-19 NEXT: at Central Michigan (Sept. 29)



BALL STATE (2-1, 1-1 MAC) THIS WEEK: at No. 24/22 Nebraska, Sept. 22, 11:30 a.m. (FSN) LAST: Navy - W, 34-31 (OT) NEXT: vs. Buffalo (Sept. 29)



EASTERN MICHIGAN (1-2, 1-1 MAC) THIS WEEK: vs. Howard, Sept. 22, 3:30 p.m. (Comcast Local) LAST: Northern Illinois - W, 21-19 NEXT: at Vanderbilt (Sept. 29)



CENTRAL MICHIGAN (1-2, 1-0 MAC) THIS WEEK: vs. North Dakota State, Sept. 22, 3:30 p.m. LAST: Purdue - L, 45-22

NEXT: vs. Northern Illinois (Sept. 29)




IOWA (2-1, 0-0 BIG TEN) THIS WEEK: at No. 9/7 Wisconsin, Sept. 22, 7:05 p.m. (ABC) LAST: Iowa State - L, 15-13 NEXT: vs. Indiana (Sept. 29)



TEMPLE (0-3, 0-1 MAC) THIS WEEK: at Bowling Green, Sept. 22, 12 p.m. (ESPN Regional) LAST: Connecticut - L, 22-17 NEXT: at Army (Sept. 29)

All times local to home teams National Polls: Associate Press/USA Today



2007 WESTERN MICHIGAN FOOTBALL GAME NOTES

11

WEEK 4 • CENTRAL CONNECTICUT STATE • SEPT. 22 • WALDO STADIUM

	NO	NAME	POS	HT	WT	ELG/CL	HOMETOWN	LAST SCHOOL	NO	NAME	POS	HT	WT	ELG/CL	HOMETOWN	LAST SCHOOL
	1	E.J. Biggers • •	CB	6-0	180	Jr./Jr.	North Miami Beach, Fla.	North Miami Beach HS	56	Andy Laue •	OG	6-4	295	So./Jr.	Barrington, III.	Barrington HS
	2	Brandon West •	RB	5-10	169	So./So.	Brunswick, Ga.	Camden County HS	57	Tim Balice	Р	5-11	195	R-Fr./So.	Ionia, Mich.	Ionia HS
	3	Tim Hiller •	QB	6-5	228	So./Jr.	Orrville, Ohio	Orrville HS	58	Lee Pethan	ÓL	6-4	285	Fr./Fr.	Hilbert, Wis.	Hilbert HS
	4	Jamelle Murray	ŴR	5-8	167	R-Fr./So.	Delray, Fla.	Atlantic HS	59	Dustin Duclo ••	LB	5-11	225	Jr./Sr.	Southgate, Mich.	Anderson HS
	5	Deshon Lawrence	WR	6-0	175	Fr./Fr.	College Park, Ga.	Westlake HS								
_	6	Londen Fryar ••	CB	5-11	192	Jr./Sr.	Jobstown, N.J.	Holy Cross HS	60	Nick Mitchell	OL	6-1	290	R-Fr./So.	Palatine, III.	William Friend H
	7	Herb Martin •	WR	6-1	193	Sr./Sr.	Lakewood, Calif.	Pasadena CC	61	Nick Clemens	OL	6-5	307	R-Fr./So.	Waunakee, Wisc.	Waunakee H
	8	Darrell Copeland ••	LB	6-1	221	Sr./5th	Jonesboro, Ga.	Jonesboro HS	62	Matt Williams • • •	ŌG	6-3	304	Sr./Sr.	Fishers, Ind.	Hamilton Southeastern HS
	9	Louis Delmas ••	FS	6-0	196	Jr./Jr.	North Miami Beach, Fla.	North Miami Beach HS	63	Paul Wasikowski •	С	6-3	291	So./Jr.	Cudahy, Wis.	Cudahy HS
_									64	Schyler Truesdell	OG	6-3	304	Jr./Sr.	Hazel Crest, III.	Mt. Carmel HS
	10	Dennis Reedy	QB	6-3	199	Jr./Sr.	South Lyon, Mich.	South Lyon HS	65	Phillip Swanson	0L	6-4	307	R-Fr./So.	Grand Haven, Mich.	Grand Haven HS
	11	Schneider Julien	WR	5-10	175	Jr./Jr.	Miami, Fla.	Foothill CC	66	Chris Kelly	Κ	5-10	210	So./So.	Walled Lake, Mich.	Walled Lake Central HS
	12	Robert Arnheim	QB	6-2	180	Fr./Fr.	Orlando, Fla.	Edgewater HS	67	Rob Johnson • •	OT	6-5	338	Jr./Sr.	Grand Blanc, Mich.	Grand Blanc H
_	14	Thomas Peregrin	QB	6-3	200	Sr./Sr.	Sparks, Nev.	Bakersfield CC	68	Cody Cielenski	DT	6-2	280	So./Jr.	Downers Grove, III.	North H
	15	Andy Dorcely •	CB	6-0	194	So./So.	Miami, Fla.	North Miami Beach HS	69	Tom Harrington •	LS	6-0	223	So./So.	Chicago, III.	St. Rita HS
	16	Anthony Williams	LB	6-3	230	R-Fr./So.	Miami, Fla.	Miami Edison HS								
	17	Mike Jones • •	Κ	6-0	184	Sr./5th	Miami Shores, Fla.	Monsignor Pace HS	71	Brian Bailey	OG	6-4	287	Jr./Sr.	Hoyt, Kan.	Garden City CO
_	18	Drew Burdi	QB	6-1	198	R-Fr./So.	Downers Grove, III.	Downers Grove HS	72	Anthony Parker	OL	6-5	305	Fr./Fr.	Miami, Fla.	North Miami Beach HS
	19	Cornelius Robinson ••	LB	6-2	211	Jr./Sr.	Atlanta, Ga.	Booker T. Washington HS	73	Josh Droppers	OL	6-3	295	Fr./Fr.	Kalamazoo, Mich.	Portage Northern HS
									75	James Blair •••	OT	6-4	334	Sr./5th	Detroit, Mich.	Pershing HS
	20	Caleb Clark	QB	6-2	212	So./Jr.	Calgary, Alb.	Bow Valley HS	76	Steve Ellingsen ••	OT	6-4	307	Jr./Jr.	Crown Point, Ind.	Crown Point HS
_	21	Antwain Allen ••	SS	6-1	213	Sr./5th	Chicago, III.	Kenwood Academy HS	77	Matt Lochmann	OT	6-4	299	So./Jr.	Hartland, Wis.	Arrowhead HS
	22	Glenis Thompson •	RB	5-8	210	So./So.	West Palm Beach, Fla.	Palm Beach Lake HS	78	Robbie Krutilla •••	С	6-3	314	Sr./5th	Summit, III.	Mount Carmel HS
	23	Nic Saad •••	FB	6-2	219	Sr./5th	Clinton Township, Mich.	Chippewa Valley HS	79	Jonathan Jack	OL	6-6	305	Fr./Fr.	Matteson, III.	Marian Catholic HS
	24	Bobby Crawford	RB	5-7	191	R-Fr./So.	Lauderdale Lakes, Fla.	Saint Thomas Aquinas HS								
_	25	David Lewis	CB	5-10	170	Fr./Fr.	Deerfield Beach, Fla.	Deerfield Beach HS	80	Fernand Kashama	LB	6-3	221	Jr./Sr.	Toronto, Ontario	Notre Dame S
	26	Caleb Morris ^	Κ	6-0	210	R-Fr./So.	Coudersport, Pa.	Coudersport HS	80	James Randall ^	TE	6-4	254	So./Jr.	Vernon Hills, III.	Vernon Hills H
	26	C.J. Wilson ••	SS	6-2	206	Jr./Sr.	Chicago, III.	North Chicago HS	81	Juan Nunez	WR	6-0	172	Fr./Fr.	Miami, Fla.	Miami Carol City H
	27	Jamarko Simmons ••	WR	6-2	234	Jr./Sr.	Flint, Mich.	Central HS	82	Branden Ledbetter ••		6-5	230	Jr./Sr.	Fort Lauderdale, Fla.	St. Thomas Aquinas HS
	28	Keith Dixson	CB	6-1	185	Fr./Fr.	Flint, Mich.	Harmony PS	83	Jordan White	WR	6-0	206	R-Fr./So.	North Ridgeville, Ohio	North Ridgeville HS
	29	Scott Gajos	SS	6-0	223	Jr./Sr.	Warren, Mich.	Fitzgerald HS	84	Matt Stevens •	TE	6-4	243	So./Jr.	Wheaton, III.	Warrenville South HS
									85	Joel Workman	TE	6-4	210	Fr./Fr.	Howe, Ind.	Lakeland HS
	30	Dervon Wallace	CB	6-0	180	Fr./Fr.	Stone Mountain, Ga.	Tower HS	86	Kelly Martin	WR	6-3	180	Sr./5th	Lafayette, Ind.	McCutcheon HS
_	31	Nick Hunter	SS	6-1	210	Fr./Fr.	College Park, Ga.	Benjamin E. Banneker HS	87	Keith Schultz •	TE	6-3	236	Sr./5th	Almont, Mich.	Almont HS
	32	James O'Neill	TE	6-5	235	R-Fr./So.	Grand Haven, Mich.	Grand Haven HS	88	Anthony Middleton	TE	6-4	215	Fr./Fr.	Deerfield Beach, Fla.	Monarc HS
	33	Mario Armstrong	SS	6-0	188	Fr./Fr.	Warner Robbins, Ga.	Northside HS	89	Kyle McDowell	WR	6-0	185	Fr./Fr.	Doral, Fla.	Christopher Columbus HS
	34	Mark Bonds • • •	RB	5-10	219	Sr./Sr.	Indianapolis, Ind.	Warren Central HS	00	Zeels Devidence	D.5	~ ^	0.40	L. (0.)	Desire Wie	Week's stee Deale US
	35	Nick Davis ^	WR	6-0	168	Fr./Fr.	Kalamazoo, Mich.	Kalamazoo Central HS	90	Zach Davidson • •	DE	6-2	240	Jr./Sr.	Racine, Wis.	Washington Park HS
	35	Austin Pritchard • •	LB	6-4	233	Jr./Jr.	Lebanon, Ohio	Lebanon HS	91	Grant Nemeth	DT	6-2	270	Jr./Jr.	Wheaton, III.	Warrenville South HS
	36	Jaron Deshazor	RB P	5-8	190	Fr./Fr.	Portage, Mich.	Portage Central HS	92	Kevin Cyrille	DT	6-3	255	Fr./Fr.	Miami, Fla.	North Miami Beach H
	37	Ben Armer ^		5-10	201	Fr./Fr.	Janesville, Wis.	Parker HS	93	John Russell	DT	6-3	269	Jr./Jr.	Loganville, Ga.	The Hun Schoo
	37 38	Brooks Bunbury	K	5-8	188	R-Fr./So.	Leland, Mich. Addison, III.	Central HS	95	Chris Pyant	DT DE	6-3	269	R-Fr./So.	Farmington Hills, Mich.	Harrison HS Kaukauna HS
	30 39	Anthony Gebhart • Jim Laney ••	FS P	5-9 6-4	190 212	Sr./5th Sr./5th	Toledo, Ohio	Lake Forest College St. Francis de Sales HS	96 97	Mark Berghuis • Andrew Wersel	DE	6-3 6-0	218 240	So./So. Fr./Fr.	Kaukauna, Wisc. Mason, Ohio	Moeller HS
	39	Jiiii Lalley	г	0-4	212	31./ JUI	Ioleuo, otilo	SL FIGILIS DE SALES FIS	98	Cory Flom • •	NG	6-4	240	Jr./Sr.	Prior Lake, Minn.	Academy of Holy Angels
_	40	Kirk Elsworth ••	RB	6-0	225	Jr./Jr.	Goodrich, Mich.	Goodrich HS	90 99	Nick Varcadipane ••	DT	6-2	285	Jr./Sr.	Totowa, N.J.	Passaic Valley H
	40	Dan Krasinski	LB	6-0	212	So./Jr.	Mattawan, Mich.	Mattawan HS	55	Nick Valcaulpalle	DI	0-2	200	JI./ JI.	10t0wd, 14.J.	r assaic valicy ri
	41	Dylan VanFossen ^	K	5-10	165	50./51. Fr./Fr.	Lake Orion, Mich.	Lake Orion HS	• •	tters earned						
	42	Chad Baliko	TE	6-3	239	So./Jr.	Fenton, Mich.	Brighton HS		plicate Number						
	42	Mitch Vorick ^	LB	6-2	220	Fr./Fr.	Mattawan, Mich.	Mattawan HS			munity C	nllege: IC	= lunior	College: SS	= Secondary School: PS = Pr	ep School; MS = Military Scho
	43	Boston McCornell	LB	6-1	233	Jr./Jr.	Macon, Ga.	Georgia MS	110		inunity o	011050, 30	Junio	0011050,00	occondury ocnool, ro ri	cp ocnool, wo williary ocno
	43	Tyler VanZandt ^	WR	6-1	189	R-Fr./So.	Pleasant Lake, Mich.	Northwest HS								
	43 46	Desman Stephen •	CB	6-0	190	Jr./Sr.	Flint, Mich.	Central HS								
	40	Jonathan Wright •	SS	5-10	190	So./Jr.	Grosse Pointe, Mich.	University Liggett HS								
	48	Justin Braska •	DE	6-4	234	So./Jr.	DeWitt, Mich.	DeWitt HS								
					201			Somerio								
	50	Garrett Sosnovich •	LB	6-0	223	Jr./Jr.	Clarendon Hills, III.	Hinsdale Central HS								
	51	Harrison Porter	LB	6-0	220	Fr./Fr.	Fort Lauderdale, Fla.	Dillard HS								
	53	Matt Pickens	LB	6-0	215	R-Fr./So.	Bloomfield, Mich.	Brother Rice HS								
	54	Greg Marshall • •	DE	6-1	245	Jr./Jr.	Portage, Mich.	Northern HS								
	55	Dezmond Gray	DT	6-4		Sr./5th	Detroit, Mich.	Cass Technical HS								
_						.,										
_																
_																

	2007 BRONCO ALPHABETICAL ROSTER								G								
G							e e		IIAE			`					
—	NO	NAME	POS	HT	WT	ELG/CL	HOMETOWN	LAST SCHOOL	NO	NAME	POS	HT	WT	ELG/CL	HOMETOWN	LAST SCHOOL	
_	21	Antwain Allen ••	SS	6-1	213	Sr./5th	Chicago, III.	Kenwood Academy HS	77	Matt Lochmann	OT	6-4	299	So./Jr.	Hartland, Wis.	Arrowhead HS	_
	37	Ben Armer	Р	5-10	201	Fr./Fr.	Janesville, Wis.	Parker HS									
_	33	Mario Armstrong	SS	6-0	188	Fr./Fr.	Warner Robbins, G	a. Northside HS	54	Greg Marshall ••	DE	6-1	245	Jr./Jr.	Portage, Mich.	Northern HS	_
	12	Robert Arnheim	QB	6-2	180	Fr./Fr.	Orlando, Fla.	Edgewater HS	7	Herb Martin •	WR	6-1	193	Sr./Sr.	Lakewood, Calif.	Pasadena CC	
									86	Kelly Martin	WR	6-3	180	Sr./5th	Lafayette, Ind.	McCutcheon HS	
10	71	Brian Bailey	OG	6-4	287	Jr./Sr.	Hoyt, Kan.	Garden City CC	43	Boston McCornell	LB	6-1	233	Jr./Jr.	Macon, Ga.	Georgia MS	10
	57	Tim Balice	Р	5-11	195	R-Fr./So.	Ionia, Mich.	Ionia HS	89	Kyle McDowell	WR	6-0	185	Fr./Fr.	Doral, Fla.	Christopher Columbus HS	
_	42	Chad Baliko	TE	6-3	239	So./Jr.	Fenton, Mich.	Brighton HS	88	Anthony Middleton	TE	6-4	215	Fr./Fr.	Deerfield Beach, Fla.	Monarc HS	_
	96	Mark Berghuis •	DE	6-3	218	So./So.	Kaukauna, Wisc.	Kaukauna HS	60	Nick Mitchell	OL	6-1	290	R-Fr./So.	Palatine, III.	William Friend HS	
_	1	E.J. Biggers • •	CB	6-0	180	Jr./Jr.	North Miami Beach	,	26	Caleb Morris ^	K	6-0	210	R-Fr./So.	Coudersport, Pa.	Coudersport HS	
—	75	James Blair • • •	OT	6-4	334	Sr./5th	Detroit, Mich.	Pershing HS	4	Jamelle Murray	WR	5-8	167	R-Fr./So.	Delray, Fla.	Atlantic HS	
—	34	Mark Bonds • • •	RB	5-10	219	Sr./Sr.	Indianapolis, Ind.	Warren Central HS	04	Over at Name at h	DT	~ ~	070	la (la	Million and a second diffe	Wenner ille Osseth UO	
	48	Justin Braska •	DE	6-4	234	So./Jr.	DeWitt, Mich.	DeWitt HS	91 81	Grant Nemeth	DT	6-2	270	Jr./Jr.	Wheaton, III.	Warrenville South HS	
20	37 18	Brooks Bunbury Drew Burdi	K QB	5-8 6-1	188 198	R-Fr./So. R-Fr./So.	Leland, Mich. Downers Grove, III.	Central HS Downers Grove HS	81	Juan Nunez	WR	6-0	172	Fr./Fr.	Miami, Fla.	Miami Carol City HS	20
_	10	DIEW DUIUI	ųв	0-1	190	R-FI./ 30.	Downers Grove, III.	Downers Grove no	32	James O'Neill	TE	6-5	235	R-Fr./So.	Grand Haven, Mich.	Grand Haven HS	_
	68	Cody Cielenski	DT	6-2	280	So./Jr.	Downers Grove, III.	North HS	52	James O Nelli	IL.	0-0	233	R-FI./ 30.	Gianu naven, Mich.	dialiu naveli no	
	20	Caleb Clark	QB	6-2	200	So./Jr.	Calgary, Alberta	Bow Valley HS	72	Anthony Parker	OL	6-5	305	Fr./Fr.	Miami, Fla.	North Miami Beach HS	
_	61	Nick Clemens	0L	6-5	307	R-Fr./So.	Waunakee, Wisc.	Waunakee HS	14	Thomas Peregrin	QB	6-3	200	Sr./Sr.	Sparks, Nev.	Bakersfield CC	
—	8	Darrell Copeland ••	LB	6-1	221	Sr./5th	Jonesboro. Ga.	Jonesboro HS	58	Lee Pethan	0L	6-4	285	Fr./Fr.	Hilbert, Wis.	Hilbert HS	
_	24	Bobby Crawford	RB	5-7	191	R-Fr./So.	Lauderdale Lakes.		53	Matt Pickens	LB	6-0	205	R-Fr./So.	Bloomfield, Mich.	Brother Rice HS	
30	92	Kevin Cyrille	DT	6-3	255	Fr./Fr.	Miami, Fla.	North Miami Beach HS	51	Harrison Porter	LB	6-0	220	Fr./Fr.	Fort Lauderdale, Fla.	Dillard HS	30
30	-	norm office			200	,	initiani, rita		35	Austin Pritchard • •	LB	6-4	233	Jr./Jr.	Lebanon, Ohio	Lebanon HS	
	90	Zach Davidson ••	DE	6-2	239	Jr./Sr.	Racine, Wis.	Washington Park HS	95	Chris Pyant	DT	6-3	269	R-Fr./So.	Farmington Hills, Mich.	Harrison HS	
_	35	Nick Davis ^	WR	6-0	168	Fr./Fr.	Kalamazoo, Mich.	Kalamazoo Central HS			•••			., 50			_
	9	Louis Delmas ••	FS	6-0	196	Jr./Jr.	North Miami Beach		80	James Randall ^	TE	6-4	254	So./Jr.	Vernon Hills, III.	Vernon Hills HS	
_	36	Jaron Deshazor	RB	5-8	190	Fr./Fr.	Portage, Mich.	Portage Central HS	10	Dennis Reedy	QB	6-3	200	Jr./Sr.	South Lyon, Mich.	South Lyon HS	
_	28	Keith Dixson	CB	6-1	185	Fr./Fr.	Flint, Mich.	Harmony PS	19	Cornelius Robinson ••	LB	6-2	211	Jr./Sr.	Atlanta, Ga.	Booker T. Washington HS	_
	15	Andy Dorcely •	CB	6-0	194	So./So.	Miami, Fla.	North Miami Beach HS	93	John Russell	DT	6-3	269	Jr./Jr.	Loganville, Ga.	The Hun School	
40	73	Josh Droppers	OL	6-3	295	Fr./Fr.	Kalamazoo, Mich.	Portage Northern HS									40
40	59	Dustin Duclo ••	LB	5-11	225	Jr./Sr.	Southgate, Mich.	Anderson HS	23	Nic Saad •••	FB	6-2	219	Sr./5th	Clinton Township, Mich.	Chippewa Valley HS	
_									87	Keith Schultz •	TE	6-3	236	Sr./5th	Almont, Mich.	Almont HS	
—	76	Steve Ellingsen ••	OT	6-4	307	Jr./Jr.	Crown Point, Ind.	Crown Point HS	27	Jamarko Simmons ••	WR	6-2	234	Jr./Sr.	Flint, Mich.	Central HS	
	40	Kirk Elsworth ••	RB	6-0	225	Jr./Jr.	Goodrich, Mich.	Goodrich HS	50	Garrett Sosnovich •	LB	6-0	233	Jr./Jr.	Clarendon Hills, III.	Hinsdale Central HS	
—	00	Com. Flore	NO	C 4	070	L. /C.	Dries Leke Minn	Annalana of Llab, Angele	46	Desman Stephen •	CB	6-0	190	Jr./Sr.	Flint, Mich.	Central HS	
—	98	Cory Flom • •	NG	6-4	276	Jr./Sr.	Prior Lake, Minn.	Academy of Holy Angels	84	Matt Stevens •	TE OL	6-4	243	So./Jr.	Wheaton, III.	Warrenville South HS	
	6	Londen Fryar ••	CB	5-11	192	Jr./Sr.	Jobstown, N.J.	Holy Cross HS	65	Phillip Swanson	UL	6-4	307	R-Fr./So.	Grand Haven, Mich.	Grand Haven HS	
50	29	Scott Gajos	SS	6-0	223	Jr./Sr.	Warren, Mich.	Fitzgerald HS	22	Glenis Thompson •	RB	5-8	210	So./So.	West Palm Beach, Fla.	Palm Beach Lake HS	50
	38	Anthony Gebhart •	FS	5-9	190	Sr./5th	Addison, III.	Lake Forest College	64	Schyler Truesdell	OG	6-3	304	Jr./Sr.	Hazel Crest, III.	Mt. Carmel HS	
_	55	Dezmond Gray	DT	6-4	295	Sr./5th	Detroit, Mich.	Cass Technical HS	-	oonyici nacaacii	0u	00	504	51./01.	1020101030, 11.	With Outfind The	
<u> </u>	00	Deciniona anay	01	01	200	01,001	Decisit, mion.		41	Dylan VanFossen ^	К	5-10	165	Fr./Fr.	Lake Orion, Mich.	Lake Orion HS	
_	69	Tom Harrington •	LS	6-0	223	So./So.	Chicago, III.	St. Rita HS	43	Tyler VanZandt ^	WR	6-1	189	R-Fr./So.	Pleasant Lake, Mich.	Northwest HS	
_	3	Tim Hiller •	QB	6-5	228	So./Jr.	Orrville, Ohio	Orrville HS	99	Nick Varcadipane ••	DT	6-2	285	Jr./Sr.	Totowa, N.J.	Passaic Valley HS	
	31	Nick Hunter	SS	6-1	210	Fr./Fr.	College Park, Ga.	Benjamin E. Banneker HS	42	Mitch Vorick ^	LB	6-2	220	Fr./Fr.	Mattawan, Mich.	Mattawan HS	
40									30	Dervon Wallace	CB	6-0	180	Fr./Fr.	Stone Mountain, Ga.	Tower HS	40
	79	Jonathan Jack	OL	6-6	305	Fr./Fr.	Matteson, III.	Marian Catholic HS									
	67	Rob Johnson ••	OT	6-5	338	Jr./Sr.	Grand Blanc, Mich.	Grand Blanc HS	63	Paul Wasikowski •	С	6-3	291	So./Jr.	Cudahy, Wis.	Cudahy HS	_
	17	Mike Jones ••	Κ	6-0	184	Sr./5th	Miami Shores, Fla.	Monsignor Pace HS	97	Andrew Wersel	DE	6-0	240	Fr./Fr.	Mason, Ohio	Moeller HS	
	11	Schneider Julien	WR	5-10	175	Jr./Jr.	Miami, Fla.	Foothill CC	2	Brandon West •	RB	5-10	169	So./So.	Brunswick, Ga.	Camden County HS	
		Francisk 1	10	~ ~	~~··	I. (2	Transf	N /	83	Jordan White	WR	6-0	206	R-Fr./So.	North Ridgeville, Ohio	North Ridgeville HS	
—	80	Fernand Kashama	LB	6-3	221	Jr./Sr.	Toronto, Ontario	Notre Dame SS	16	Anthony Williams	LB	6-3	230	R-Fr./So.	Miami, Fla.	Miami Edison HS	
	41	Dan Krasinski	LB	6-0	212	So./Jr.	Mattawan, Mich.	Mattawan HS	62	Matt Williams • • •	OG	6-3	304	Sr./Sr.	Fishers, Ind.	Hamilton Southeastern HS	30
30	66 78	Chris Kelly Robbie Krutilla • • •	K C	5-10 6-3	210 314	So./So. Sr./5th	Walled Lake, Mich. Summit, III.	Walled Lake Central HS Mount Carmel HS	26 85	C.J. Wilson •• Joel Workman	SS TE	6-2 6-4	206 210	Jr./Sr. Fr./Fr.	Chicago, III.	North Chicago HS Lakeland HS	30
_	10	NUUDIE NIUUIIA •••	U	0-0	314	JI./ JUI	Junnill, III.	would Carmer HS	85 47	Joei workman Jonathan Wright •	SS	ь-4 5-10	210 190	Fr./Fr. So./Jr.	Howe, Ind. Grosse Pointe, Mich.	University Liggett HS	_
	39	Jim Lanev ••	Р	6-4	212	Sr./5th	Toledo, Ohio	St. Francis de Sales HS	-+1	sonacian might -	50	0 10	100	JJ., JI.	aroooo i ointo, Miloli.	Summer Sing Elegent 110	
	56	Andy Laue •	0G	6-4	295	So./Jr.	Barrington, III.	Barrington HS	• Le	etters earned							
	5	Deshon Lawrence	WR	6-0	175	Fr./Fr.	College Park, Ga.	Westlake HS		uplicate Number							
	82	Branden Ledbetter ••	TE	6-5	230	Jr./Sr.	Fort Lauderdale, Fl			P	munitv Co	ollege: JC	= Junior	College: SS =	= Secondary School: PS = Pr	ep School; MS = Military School	
\equiv	25	David Lewis	CB	5-10	170	Fr./Fr.	Deerfield Beach, Fl			0	,	0,		0,			\equiv
20																	20
20																	
—																	
																	_
	14/8.5		NOIATIC		-			Dustin Duclo		D00•I	klo	Tho	mas	Peregrin		PAIR • eh • grin	
\equiv	WIVI	U FOOTBALL PRONU	MUATIC	N GUID	5			Scott Gajos		GUY•			Petha			PET•on	
— I	Ant	wain Allen				A		Fernand Kashama		kuh•SHAH•m			Saad			SAD	
	Ма	rk Berghuis				BL	IR • PICE							oonovial			
-	Coc	dy Cielenski			see	e•uh•LE	N•skee [Scott Kavanagh		KAV•uh•nau	<u> </u>		Garrett Sosnovich Nick Varcadipane			SOZ • no • vitch	
_	Bill	Cubit					() • hit	Robbie Krutilla		kroo•TILL•					Va	ar•KAD•eh•pain	_
_	Key	vin Cyrille					cirell ^F	Indy Laue		Lau•				allace		der • VON	
<u> </u>	Time	Dequet						Deshon Lawrence		deh•SHAV	NN	Pau	II Was	ikowski	WAH	IS•eh•kow•skee	

Tim Daoust

Andy Dorcely

		500000000000000000000000000000000000000

DOWST

DOR • slee

Scott Gajos Fernand Kashama Scott Kavanagh Robbie Krutilla Andy Laue Deshon Lawrence Grant Nemeth Juan Nunez

DOO•klo GUY•us kuh•SHAH•muh KAV•uh•naugh kroo • TILL • uh Lau•ee deh•SHAWN NEh • meth NOON • yez

Thomas Peregrin Lee Pethan Nic Saad Garrett Sosnovich Nick Varcadipane Dervon Wallace Paul Wasikowski Andrew Wersel

PAIR • eh • grin PET • on SAD SOZ • no • vitch var•KAD•eh•pain der • VON WAHS•eh•kow•skee WER•sul

13

BIGGERS

Career Highs 8, 2x - last at Missouri (9/15/07) 1.0 v Indiana (9/8/07)

Career Highs

2 (2 - 2006)

6 at Ohio (10/7/06)

83 v Indiana (9/8/07)

41 v Indiana (9/8/07)

346 v Indiana (9/8/07)

2 at West Virginia (9/1/07)

22 at Central Michigan (11/10/06)

E.J.

BRANDON

WEST

TIM

HILLER

Season Highs

8 at Missouri

1.0 v Indiana

3 v Indiana

3 v Indiana

1 v Indiana

1 at West Virginia

NA

NA

NA

NA

NA

NA

NA

NA

NA

Season Highs

19 at Missouri

54 at Missouri

11 v Indiana

5 v Indiana

83 v Indiana

41 v Indiana

212 v Indiana

346 v Indiana

2 at West Virginia

98 v Indiana (TD)

NA

NA

3 v Indiana (9/8/07) 3 v Indiana (9/8/07) 1, 4x - last v Eastern Michigan (10/28/06) 6 v Temple (9/23/06) 6 v Temple (9/23/06) 1 v Indiana (9/8/07) 1 at West Virginia (9/1/07) 14 at Central Michigan (11/10/06) 1 v Cincinnati (1/6/07) 1 v Cincinnati (TD) (1/6/07) 76 v Cincinnati (TD) (1/6/07) 1 v Cincinnati (TD) (1/6/07) 76 v Cincinnati (TD) (1/6/07)

Receptions Receiving Yards Receiving TDs Longest Reception Rushing Attempts Rushing Yards Longest Run Passing Attempts Completions Passing Yards Longest Completion Passing Touchdowns Tackles

Tackles

Sacks

Interceptions

Passes Deflected

Passes Defended

Rushing Attempts

Receiving Yards

Longest Reception

Longest Kick Return

Longest Punt Return

Punt Return Yards

Receptions

Season Highs 3. 2x - last v Indiana

HERB

MARTIN

LOUIS

DELMAS

37 v Indiana NA 19 v Indiana 1 at Missouri 8 at at Missouri 8 at at Missouri 1 at West Virginia 1 at West Virginia 14 at West Virginia 14 at West Virginia (TD) 1 at West Virginia 1 at West Virginia

Career Highs 5 v Miami (11/4/06)

71 v Northern Illinois (10/14/06) 1. 4x - last v Cincinnati (1/6/07) 52 at Akron (11/24/06) 1, 4x - last at Missouri (9/15/07) 8 at at Missouri (9/15/07) 8 at at Missouri (9/15/07) 1, 2x - last at West Virginia (9/1/07) 1 at West Virginia (9/1/07) 14 at West Virginia (9/1/07) 14 at West Virginia (TD) (9/1/07) 1 at West Virginia (9/1/07) 1, 2x - last at West Virginia (9/1/07)

Career Highs

12 at Bowling Green (10/22/05) 1.0, 3x - last at Northern Illinois (11/23/05) 1.0 v Kent State (10/29/05) 1, 2x - last v Ball State (10/8/05) 1, 7x - last v Eastern Michigan (10/28/06) 28 v Eastern Michigan (10/28/06) 28 v Eastern Michigan (10/28/06) 2 at Indiana (9/2/06) 3 at Indiana (9/2/06)

Season Highs 2 at West Virginia Tackles for Loss NA NA Fumble Recoveries NA NA Interception Return Yards NA Longest Interception Return NA

SCHNEIDER

NA

NA

Season Highs

2 v Indiana 16 v Indiana 11 v Indiana 18 at West Virginia 2 at Missour 2 at Missour

1 at West Virginia

JULIEN

1 at West Virginia (9/1/07) 2 v Indiana (9/8/07) 16 y Indiana (9/8/07) 11 v Indiana (9/8/07) 18 at West Virginia (9/1/07) 2 at Missouri (9/15/07) 2 at Missouri (9/15/07)

Career Highs



Career Highs

17 at West Virginia (9/1/07) 9, 2x - last at West Virginia (9/1/07) 71 at West Virginia (9/1/07) 2 v Toledo (9/9/06) 20 at West Virginia (9/1/07) 3 at West Virginia (9/1/07) 4 at West Virginia (9/1/07)

Tackles Tackles for Loss Passes Deflected Passes Defended Interceptions Interception Return Yards Longest Interception Return Forced Fumbles Fumble Recoveries Longest Kick Return Passing Attempts Completions Yards Touchdowns Longest Completion

10

20

30

40 50 40

30



Rushing Attempts **Rushing Yards** Rushing TDs Longest Run 100-yd Rushing Games Receptions . Receiving Yards Longest Reception Longest Kick Return Kick Return Yards All-Purpose Yards Tackles



Passing Attempts Completions . Yards Touchdowns Longest Completion 300-yard passing games Rushing Attempts Rushing Yards Rushing TDs Longest Run Punts Yards Punt Average Longest Punt Punts Inside 20



Tackles
Tackles for Loss
Sacks
Interceptions
Interception Return Yards
Longest Interception Yards
Interception Return TDs
Blocked Kicks
Forced Fumbles
Passes Deflected
Passes Defended

Season Highs 51 v Indiana 28 v Indiana 343 v Indiana 3 v Indiana 41 v Indiana 1 v Indiana 10 v Indiana 3 at West Virginia 1 at West Virginia 12 v Indiana 1 at Missour 17 at Missour 17.0 at Missour 17 at Missouri 1 at Missouri

NA

NA

NA

NA

NA

NA

NA

NA

3 at Missouri

3 at Missouri

LONDEN **FRYAR**

Season Highs 7 at Missouri

51 v Indiana (9/8/07) 28 v Indiana (9/8/07) 343 v Indiana (9/8/07) 5 v Ball State (10/8/05) 2 - last v Indiana (9/8/07)

Career Highs

89 at Bowling Green (TD) (10/22/05) 10, 2x - last v Indiana (9/8/07) 38 at Bowling Green (10/22/05) 1, 2x - last at West Virginia (9/1/07) 13 v Kent State (10/29/05) 1 at Missouri (9/15/07) 17 at Missouri (9/15/07) 17.0 at Missouri (9/15/07 17 at Missouri (9/15/07) 1 at Missouri (9/15/07)

Career Highs 8 at Central Michigan (11/10/06) 1.5 v Central Michigan (11/12/05) 1.0 v Toledo (9/9/06) 2 v Toledo (9/9/06) 106 v Toledo (9/9/06) 92 v Toledo (TD) 9/9/06) 1 v Toledo (9/9/06) 2 at Indiana (9/2/06) 1 at Florida State (11/18/06) 3 at Missouri (9/15/07) 3 at Missouri (9/15/07)

- Passing Attempts Completions





Yards Touchdowns Longest Completion Rushing Attempts Longest Run

117 at Central Michigan (11/10/06) 1, 3x - last v Cincinnati (1/6/07) 20 v Temple (9/23/06) 98 v Indiana (TD) (9/8/07) 212 v Indiana (9/8/07)

ANDY DORCELY

MIKE

DREW

BURDI

Tackles Interceptions Interception Return Yards Longest Interception Return Passes Deflected Passes Defended

10

40

40

Season Highs 6 v Indiana 1 v Indiana 5 v Indiana 5 v Indiana 1 v Indiana 2 v Indiana

Career Highs 6 v Indiana (9/8/07) 1 v Indiana (9/8/07) 5 v Indiana (9/8/07) 5 v Indiana (9/8/07) 1 v Indiana (9/8/07) 2 v Indiana (9/8/07)

Tackles Tackles for Loss Passes Deflected Passes Defended

Rushing Attempts

Rushing Yards

Longest Run

Receiving Yards

Longest Reception

Receptions

Tackles

Receptions

Receiving Yards

Receiving TDs

Tackles

Tackles

Forced Fumbles

Longest Reception

Longest Kick Return

Season Highs 1 v Indiana NA NA NA



Career Highs

8 at West Virginia (9/1/07) 31 at Central Michigan (11/10/06)

15 at Ball State (10/21/06)

1 at Missouri (9/15/07)

8 at Missouri (9/15/07)

8 at Missouri (9/15/07)

1 at West Virginia (9/1/07)

Career Highs 16 at Eastern Michigan (11/5/05) 0.5, 2x - last v Kent State (10/29/05) 2 v Ball State (10/8/05) 2 v Ball State (10/8/05)

Field Goals Points Longest Field Goal Kick Offs Kick Off Yards Kick Off Average Touchbacks **OB** Kicks Tackles

Season Highs 1, 2x - last at Missouri 6 at Missouri 34 at West Virginia 5 at Missouri 309 at Missouri 63.2 v Indiana 1 v Indiana NA 1 v Indiana

Season Highs

1 v Indiana

2 v Indiana

JONES Career Highs 1, 3x - last at Missouri (9/15/07)

6 at Missouri (9/15/07) 34 at West Virginia (9/1/07) 5 at Missouri (9/15/07) 309 at Missouri (9/15/07) 63.2 v Indiana (9/8/07) 12 (2005) 2 (2005) 1, 3x - last v Indiana (9/8/07)

GLENIS 22 THOMPSON Season Highs

8 at West Virginia 23 at West Virginia 6 at Missouri 1 at Missouri 8 at Missouri 8 at Missouri 1 at West Virginia



Season Highs NA NA NA NA NA 1 at West Virginia

NIC SAAD

C.J. WILSON

Career Highs 1, 5x - last at Akron (11/24/06)

5 at Central Michigan (11/10/06) 5 at Central Michigan (11/10/06) 1, 2x - last at Central Michigan (11/10/06) 20 at Virginia Tech (9/11/04) 3 v Buffalo (10/5/05)

Passing Attempts

Rushing Attempts

Season Highs Tackles 2 v Indiana Tackles for Loss NA NA Sacks NA **QB** Hurries NA Interceptions Interception Return Yards NΔ

Longest Interception Return

NA

CORNELIUS ROBINSON

Career Highs

1 v Indiana (9/8/07)

2 v Indiana (9/8/07)

Career Highs 4 v Buffalo (10/1/05)

1.0 at Ball State (10/21/06) 1.0 at Ball State (10/21/06) 1 at Temple (9/24/05) 1 at Virginia (TD) (9/3/05) 55 at Virginia (9/3/05) 55 at Virginia (TD) (9/3/05)

26

Tackles for Loss Forced Fumbles Interceptions Interception Return Yards Longest Interception Yards Interception Return TDs QB Hurries Passes Deflected Passes Defended

13 v Indiana 0.5 v Indiana NA 1 at Missouri 46 at Missouri (TD) 46 at Missouri (TD) 1 at Missouri

Season Highs

NA 1 v Indiana 1 v Indiana 1 at West Virginia

Career Highs 13 v Indiana (9/8/07) 1.0, 2x - last at Northern Illinois (11/23/05) 1 v Buffalo (10/1/05) 1, 6x - last at Missouri (9/15/07) 66 at Ohio (10/7/06) 66 at Ohio (TD) (10/7/06) 1. 3x - last at Missouri (9/15/07) 1 at Bowling Green (10/22/05) 1, 2x - last v Indiana (9/8/07) 1, 3x - last v Indiana (9/8/07) 1 at West Virginia (9/1/07)

2007 WESTERN MICHIGAN FOOTBALL GAME NOTES

Tackles

Punts

Yards

Punt Average

Longest Punt

Touchbacks

Fair Catches

Punts Inside 20

Punts 50+

Tackles

AUSTIN 35 PRITCHARD

ANTHONY

Career Highs 14 v Ball State (10/8/05)

2.0 v Eastern Michigan (10/28/06) 1.5 v Buffalo (10/1/05) 1, 2x - last v Kent State (10/29/05) 1 v Cincinnati (1/6/07) 1 v Central Michigan (11/12/05) 12 v Central Michigan (11/12/05) 12 v Central Michigan (11/12/05) 1, 2x - last at Central Michigan (11/10/06) 1, 2x - last at Central Michigan (11/10/06)

20

Longest Reception 100-Yd Receiving Games Rushing Attempts Longest Kick Return Punt Block TD Return

Season Highs 14, 2x - last v Indiana 158 v Indiana 31 at West Virginia 2 at West Virginia 2 - last v Indiana 1 at West Virginia NA NA NA NA NA

NA

Season Highs

Season Highs

3 at Missouri

1, 3x - last at Missouri

JAMARKO

SIMMONS

SCOTT

MARIO ARMSTRONG

Career Highs 14, 2x - last v Indiana (9/8/07)

Career Highs

Career Highs

3 at Missouri (9/15/07)

1, 5x - last at Missouri (9/15/07)

172 v Cincinnati (1/6/07) 76 v Cincinnati (TD) (1/6/07) 2 at West Virginia (9/1/07) 4, last at West Virginia (9/1/07) 3 v Kent State (10/29/05) 15, 2x - last at Florida State (11/18/06) 13 at Florida State (11/18/06) 26 at Virginia (9/3/05) 2 v Southern Illinois (9/24/05) 1 at Toledo (9/10/05) 1 at Toledo (9/10/05)

Tackles
Tackles for Loss
Sacks
Forced Fumbles
QB Hurries
Interceptions
Interception Return Yards
Longest Interception Retu
Passes Deflected
Passes Defended

Season Highs

NA

NA

NA

NA

NA

11 at West Virginia

Career Highs 15 at Missouri (9/15/07) 1.0, 2x - last v Indiana (9/8/07) 1, 2x - last at Missouri (9/15/07) 24 at Missouri (9/15/07) 24 at Missouri (9/15/07) 2 at Missouri (9/15/07) 3 at Missouri (9/15/07) 3 at Central Michigan (11/10/06)

49 at Central Michigan (11/10/06) 31 at Central Michigan (11/10/06)

Career Highs 9 v Kent State (10/29/05) 396 v Kent State (10/29/05) 50.7 at West Virginia (9/1/07) 71 v Indiana (9/8/07) 3, 2x - last at West Virginia (9/1/07) 2 v Central Michigan (11/12/05) 4 at West Virginia (9/1/07) 3, 5x - last at West Virginia (9/1/07) 1 at Missouri



Career Highs 32 v Northern Illinois (10/14/06)

142 v Miami (11/4/06) 2 v Temple (9/23/06) 57 v Toledo (9/9/06) 5 (1 - 2005; 4 - 2006) 4, 2x - last v Eastern Michigan (10/28/06) 32 v Toledo (9/9/06) 22 at Ball State (10/21/06) 45 at Bowling Green (11/6/04)

Rushing Attempts Rushing Yards Longest Run Receptions

Tackles

Blocked Kicks

NA NA NA NA Reception Yards NA NA Longest Reception NA Longest Kick Return Longest Punt Return NA 1 at Missouri NA

KIRK **ELSWORTH**

10 v Ball State (10/8/05)

29 at Toledo (9/10/05) 28 at Toledo (9/10/05) 3 at Florida State (11/18/06) 9 at Florida State (11/18/06) 8 at Florida State (11/18/06 45 v Central Michigan (11/12/05) 14 at Toledo (9/10/05) 2 at Toledo (9/10/05) 1 at Toledo (9/10/05)

Receptions Receiving Yards 20 Receiving TDs Rushing Yards Longest Run Tackles Forced Fumbles 30 Tackles Tackles

10

Rushing Attempts Rushing Yards Rushing TDs Longest Run

100-yd Rushing Games NA . Receiving Yards Longest Reception Longest Kick Return NA

Receptions

10

Season Highs 14 at Missouri 82 at Missouri 1 at Missouri 17 at Missouri 2 at Missouri 4 at Missouri 4 at Missouri

MARK

BONDS



2007 WESTERN MICHIGAN FOOTBALL GAME NOTES

WEEK 4 • CENTRAL CONNECTICUT STATE • SEPT. 22 • WALDO STADIUM

Ir NA 1 turn NA Ρ NA Ρ NA 38 **GEBHART**

Season Highs 15 at Missouri Tackles for Loss 1.0 v Indiana Interceptions 1 at Missouri Interception Return Yards 24 at Missouri 24 at Missouri Longest Interception Return Passes Deflected 2 at Missouri Passed Defended 3 at Missouri Kickoff Returns NA Kickoff Return Yards NA Longest Kickoff Return NA



Season Highs 7 at West Virginia 355 at West Virginia 50.7 at West Virginia 71 v Indiana 1 at West Virginia

1, 2x - last at Missouri 4 at West Virginia 3 at West Virginia 1 at Missouri

on Highs

Sea

Career Highs

GARRETT **SOSNOVICH**

HARRISON

PICKENS

GREG

MARSHALL

Career Highs 2. 2x - last at West Virginia (9/1/07) 1, at West Virginia (9/1/07) 1, at West Virginia (9/1/07)

2 at Missouri (9/15/07) 32 at Missouri (9/15/07) 45 at Missouri (9/15/07)



G

Tackles Tackles for Loss Sacks Forced Fumbles

Kick Offs

Kick Off Yards

Kick Off Average

Season Highs 10 at Missouri 1.0 v Indiana 0.5 at West Virginia 1 at West Virginia

Season Highs

1 at West Virginia

45 at West Virginia

45.0 at West Virginia

DYLAN

VANFOSSEN

BOSTON

McCORNELL

DESMAN

JUSTIN

BRASKA

Career Highs 10 at Missouri (9/15/07) 1.0 v Indiana (9/8/07) 0.5 at West Virginia (9/1/07) 1 at West Virginia (9/1/07)

Career Highs

45 at West Virginia (9/1/07)

45.0 at West Virginia (9/1/07)

Tackles

Season Highs 4 v Indiana

Career Highs 4 v Indiana (9/8/07)



Interception Return Yards Longest Interception Return Passes Deflected Passes Defended

NA NΔ NA NA NA

Season Highs 4 at West Virginia

STEPHEN Career Highs

4, 2x - last at West Virginia (9/1/07) 1 at Virginia (TD) (9/16/06) 34 at Virginia (TD) (9/16/06) 34 at Virginia (TD) (9/16/06)

1 at Central Michigan (11/10/06)

1, 2x - last at Central Michigan (11/10/06)

Season Highs 3 at Missouri

53

Tackles

Career Highs 3 at Missouri (9/15/07)

Tackles

Sacks

Tackles for Loss

Season Highs 4 at Missouri NA NA

Career Highs 4 at Missouri (9/15/07) 1.0. 3x - at Akron (11/24/06) 1.0, 3x - at Akron (11/24/06)

Tackles Tackles for Loss Sacks Forced Fumbles

Season Highs 7 v Indiana 1.5 v Indiana 0.5 v Indiana NA

Career Highs 14 at Temple (9/24/05) 1.5 v Indiana (9/8/07) 1.0, 2x - last at Akron (11/24/06) 1 at Bowling Green (10/22/05)

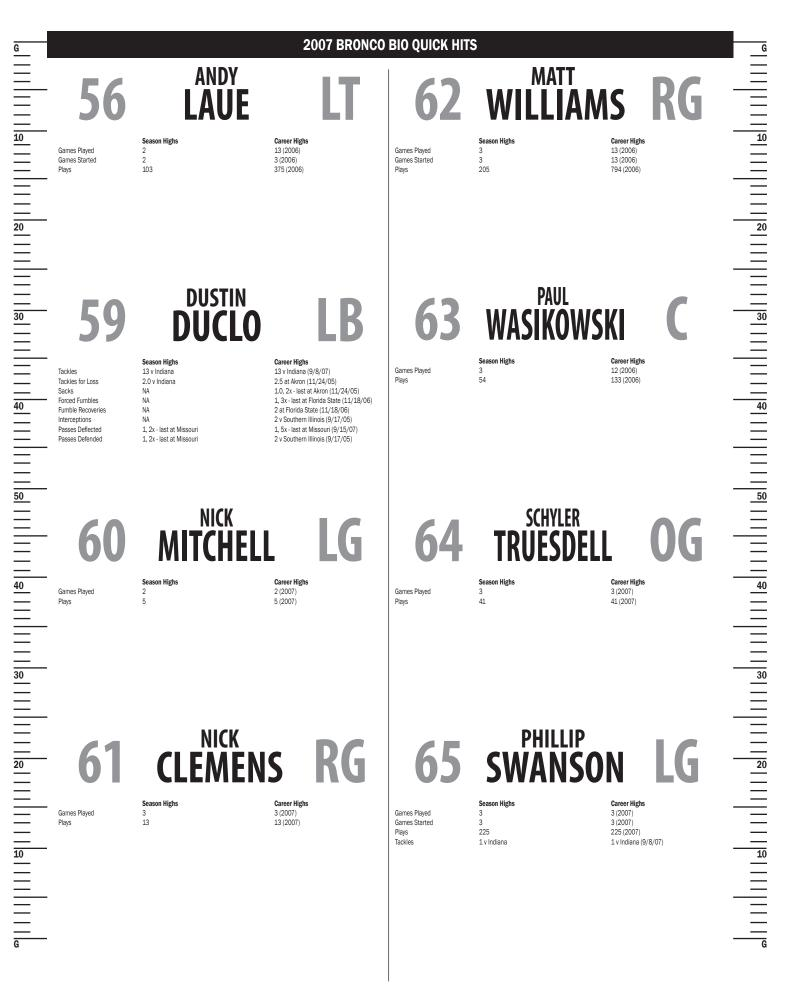
41 at West Virginia (9/1/07) Tackles

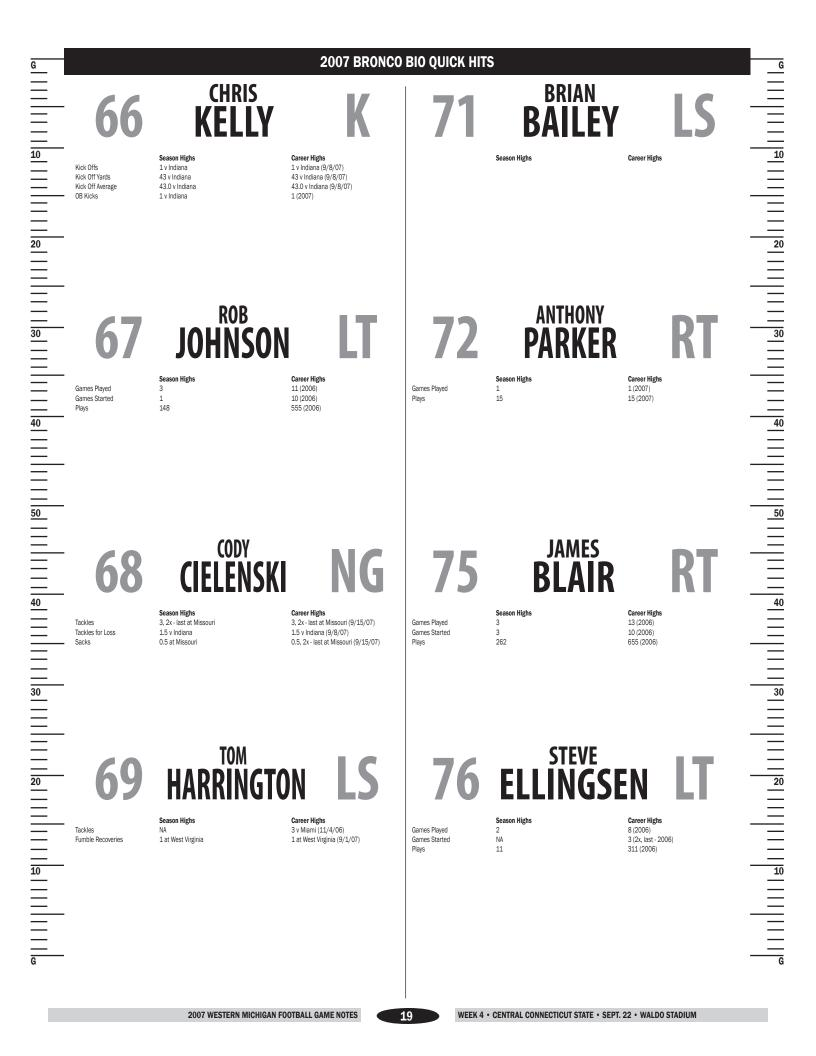
Kick Returns

Season Highs 2 at West Virginia Passes Deflected 1 at West Virginia 1 at West Virginia Passes Defended 2 at Missouri Longest Kick Return 32 at Missouri Kick Return Yards 45 at Missouri

10 _____ ____ 20 30

G





Receptions

Receiving Yards

Kickoff Returns

Kickoff Return Yards

Longest Kickoff Return

Longest Reception

85



Season Highs

1 at Missouri

13 at Missouri

13 at Missouri

JORDAN

TE

Career Highs 1 at West Virginia (9/1/07) 7 at West Virginia (9/1/07)

7 at West Virginia (9/1/07)



Career Highs 1 at Missouri 13 at Missouri (9/15/07) 13 at Missouri (9/15/07) Þ.



80

8

Games Played

Games Started

Plays

Tackles

Season

3

245

Season Highs

2 v Indiana

Receptions Receiving Yards Longest Reception Season Highs 1 at Missouri 6 at Missouri 6 at Missouri

ROBBIE

KRUTILLA

FERNAND

KASHAMA

JUAN

NUNEZ

BRANDEN

Career Highs

13 (2006)

13 (2006)

852 (2006)

Career Highs

2 v Indiana (9/8/07)

|)|-

Career Highs 1 at Missouri (9/15/07) 6 at Missouri (9/15/07 6 at Missouri (9/15/07)

1 at Missouri 6 at Missouri 6 at Missouri

86

Receptions

Receiving Yards

Longest Reception

Season Highs

KELLY MARTIN

SCHULTZ

Career Highs 2, 2x - last at Indiana (9/2/06) 17 at Indiana (9/2/06) 11 at Indiana (9/2/06)

Receptions Receiving Yards Receiving TDs 100-Yd Receiving Games Longest Reception Longest Kick Return Tackles

Season Highs 6 at Missouri 58 at West Virginia 1, 2x - last at Missouri NA 27. 2x - last at Missouri NA

NA

LEDBETTER Career Highs 9 v Miami (11/4/06) 101 v Miami (11/4/06)

2 v Miami (11/4/06) 1 v Miami (11/4/06) 81 at Ball State (TD) (10/21/06) 14 at Toledo (8/10/05) 2 v Miami (11/4/06)

Receptions Receiving Yards Receiving TDs Longest Reception Longest Kick Return Tackles

Season Highs 2 at Missouri 16 at Missouri NA 10 at Missouri NA NA



Career Highs 3 v Northern Illinois (10/14/06) 31 at Ball State (10/21/06) 1, 3x - last at Akron (11/24/06) 31 at Ball State (10/21/06) 7 at Indiana (9/2/06) 1 at Akron (11/24/06)

ANTHONY **MIDDLETON**

Receptions . Receiving TDs Receiving Yards Longest Reception

10

20

30

40

40

20

Tackles

Season Highs 1, 3x - last at Missouri 1 v Indiana 12 at West Virginia 12 at West Virginia

Career Highs

1, 3x - last at Missouri (9/15/07) 1 v Indiana (9/8/07) 12 at West Virginia (9/1/07) 12 at West Virginia (9/1/07)

ZACH DAVIDSON D

Tackles Tackles for L Sacks Forced Fumb Fumble Reco **OB** Hurries Interceptions Interception Longest Inte Passes Defle Passes Defe

	Season Highs
	9 v Indiana
OSS	3.0 v Indiana
	1.0 at Missouri
oles	NA
overies	NA
	NA
6	NA
Return Yards	NA
rception Return	NA
ected	NA
nded	NA

Career Highs

9 v Indiana (9/8/07) 3.0 v Indiana (9/8/07) 2.5 v Cincinnati (1/6/07) 1, 3x - last v Cincinnati (1/6/07) 1, 2x - last v Cincinnati (1/6/07) 2 v Cincinnati (1/6/07) 1. 2x - last v Central Michigan (11/12/05) 31 v Kent State (10/29/05) 31 v Kent State (TD) (10/29/05) 1 at Central Michigan (11/10/06) 1, 9x - last at Central Michigan (11/10/06)



BERGHUIS D

1, 3x - last at Missouri

Career Highs 1, 7x - last at Missouri (9/15/07)

Tackles Tackles for Loss Sacks Fumbles Forced

Season Highs 4 at Missouri 1.0 at West Virginia 0.5 at Missour 1 at Missouri

Career Highs 4 at Missouri (9/15/07) 1.0. 2x - last at West Virginia (9/1/07) 0.5 at Missouri (9/15/07) 1 at Missouri (9/15/07)

WESTERN MICHIGAN FOOTBALL - THE LAST TIME ...

Punt Return (downfield), Touchdown:

WMU: Greg Jennings (93 yards) vs. Northern Illinois, Oct. 23, 2004 Opponent: Chris Garrett (88 yards) at Ohio, Oct. 7, 2006

Kickoff Return, Touchdown:

WMU: Brandon West (98 yards) vs. Indiana, Sept. 8, 2007 Opponent: Pierre Thomas (99 yards) @ Illinois, Sept. 18, 2004

Interception Return, Touchdown:

WMU: C.J. Wilson (46 yards) at Missouri, Sept. 15, 2007 Opponent: Lawrence Timmons (22 yards) at Florida State, Nov. 18, 2006

Fumble Return, Touchdown:

WMU: Paul Tithof (44 vards) vs. Kent State, Oct. 29, 2005 Opponent: Greg Middleton (44 yards) vs. Indiana, Sept. 8, 2007

Safety

WMU: Louis Delmas vs. Kent State, Oct. 29, 2005 Opponent: Ross Kolodziej @ Wisconsin, Aug. 31, 2000

Blocked Punt:

WMU: Seth Quivey @ Temple (0 yards), Sept. 24, 2005 Opponent: Greg Turner vs. Northern Illinois, Oct. 14, 2006

Blocked Field Goal:

WMU: Cory Flom vs. Akron, Nov. 24, 2006 TD - Cory Flom vs. Temple, Sept. 23, 2006 (returned by Londen Fryar) Opponent: Shawn Lauzon @ Marshall, Nov. 20, 2004; TD - Chad Brown (68 yards), Toledo, Oct. 10. 1992

Blocked PAT:

WMU: Nick Varcadipane vs. Eastern Michigan, Nov. 5, 2005 Opponent: T.J. Lang vs. Eastern Michigan, Nov. 5, 2005

PAT Return:

WMU: Louis Delmas vs. Ball State (recovered after Cory Flom blocked kick), Oct. 8, 2005 Opponent: Marlon Llewellyn at Ball State (intercepted Tim Lester pass), Nov. 7, 1998

Shutout:

WMU: Akron (17-0), Nov. 24, 2006 Opponent: Bowling Green (52-0), Nov. 6, 2004

Game-Winning Field Goal:

WMU: Nate Meyer (21 yards, 1:13, 4th) vs. Maimi, Nov. 4, 2006 Opponent: Kevin Lovell (33 yards, 6:11, 4th) vs. Cincinnati, Jan. 6, 2007

200-Yard Rusher:

WMU: Phil Reed (226) vs. Northern Illinois, Oct. 26, 2002 Opponent: P.J. Pope (205) @ Bowling Green, Nov. 6, 2004

Overtime Game:

WMU: vs. Ball State (60-57, L - 50T), Oct. 8, 2005

600 Yards Total Offense:

WMU: 638 vs. William & Mary, Sept. 6, 2003 Opponent: 619 at Missouri, Sept. 15, 2007

200-Yard Receiver:

WMU: Greg Jennings (244) vs. Ball State, Oct. 8, 2005 Opponent: Dan Sheldon (213) vs. Northern Illinois, Oct. 23, 2004

400-Yard Passer:

WMU: Chad Munson (450) vs. William & Mary, Sept. 6, 2003 Opponent: Walt Church (439) vs. Eastern Michigan, Oct. 17, 1998

Four Touchdowns:

WMU: Greg Jennings (all receiving) vs. Ball State, Oct. 8, 2005 Opponent: Cornell Brockington-5 (4 rushing, 1 receiving) @ Connecticut, Nov. 1, 2003

Season Highs

CORY **FLOM**

Tackles Tackles for Loss Sacks Blocked Kicks Forced Fumbles Passes Deflected Passes Defended

98

Season Highs 4 v Indiana 0.5 v Indiana NA NA NA 1 v Indiana 1 v Indiana

Career Highs

8 at Central Michigan (11/10/06) 1.5 v Central Michigan (11/12/05) 1.0 v Toledo (9/9/06) 2 at Indiana (9/2/06) 1 at Florida State (11/18/06) 1. 3x - last v Indiana (9/8/07) 1, 3x - last v Indiana (9/8/07)

NICK VARCADIPANE Career Highs

Tackles Tackles for Loss Sacks Interceptions **OB Hurries** Passes Deflected Passes Defended Fumble Recoveries Blocked Kicks

Season Highs 4, 2x - last at Missouri 1.0 at West Virginia NA NΔ NA 1, 2x - Indiana

NA

NA

1, 2x - Indiana

9, 3x - last at Bowling Green (10/22/05) 2.5 v Buffalo (10/1/05) 2.0 v Buffalo (10/1/05) 1 v Central Michigan (11/10/05) 1. 3x - last at Ball State (10/21/06) 1, 6x - last v Indiana (9/8/07) 1, 6x - last v Indiana (9/8/07) 1 v Miami (11/4/06) 1, 3x - last v Eastern Michigan (10/28/06)

ONES TO WATCH

Jim Laney, P, Sr. - Ray Guy Anthony Gebhart, FS, Sr. - NFF; Draddy


We will follow their progress throughout the season on their way to helping WMU towards its ultimate goal of a Mid-American Conference Championship.

JIM LANEY **SR., PUNTER TOLEDO, OHIO** 6-4 · 212



	AVG.	LG	50+
WVU	50.7	59	4
IU	45.8	71	1
MIZZOU	43.0	48	0
CCSU			
TOLEDO			
AKRON			
NIU			
BSU			
EMU			
CMU			
IOWA			
TEMPLE			
TOTALS	47.2	71	5

ANTHONY **GEBHART** JR., FREE SAFETY ADDISON, ILL. 5-9 · 190



INT

0 0

1

1

	тк	TFL/SK
WVU	10	0.0/0.0
IU	6	1.0/0.0
MIZZOU	15	0.0/0.0
CCSU		
TOLED0		
AKRON		
NIU		
BSU		
EMU		
CMU		
IOWA		
TEMPLE		
TOTALS	31	1.0/0.0

2007 PRESEASON HONORS & RANKINGS

Branden Ledbetter

Antwain Allen

E.J. Biggers

(Phil Steele's)

(Athlon Sports)

Mark Bonds

(Phil Steele's)

(Athlon Sports)

(Athlon Sports)

Zach Davidson

(Phil Steele's)

Louis Delmas

(Phil Steele's)

(Athlon Sports)

Londen Frvar

(Phil Steele's)

(Athlon Sports)

Tim Hiller

(Phil Steele's)

Robbie Krutilla

(Phil Steele's)

(Athlon Sports)

(The Sporting News)

James Blair

Bill Cubit

10

20

30

40

50

40

30

20

10

6

No. 40 free safety in the nation (Phil Steele's)

Honorable Mention All-Mid-American Conference

All-Mid-American Conference (The Sporting News)

Best Cover Man (The Sporting News)

First-Team All-Mid-American Conference

Third-Team All-Mid-American Conference

Second-Team All-Mid-American Conference

Second-Team All-Mid-American Conference

Best Coach (The Sporting News)

Third-Team All-Mid-American Conference

First-Team All-Mid-American Conference

First-Team All-Mid-American Conference

Projected Defensive Player of the Year

Best Defensive Player (The Sporting News)

First-Team All-Mid-American Conference

No. 21 free safety in the nation (Phil Steele's)

All-Mid-American Conference (Street & Smith's) First-Team All-Mid-American Conference

No. 34 cornerback in the nation (*Phil Steele's*) All-Mid-American Conference (*Blue Ribbon*)

No. 32 quarterback in the nation (Phil Steele's)

Second-Team All-Mid-American Conference

Second-Team All-Mid-American Conference

No. 12 center in the nation (Phil Steele's)

Rimington Trophy Watch List

Outland Trophy Watch List

All-Mid-American Conference (Blue Ribbon)

Third-Team All-Mid-American Conference

All-Mid-American Conference (The Sporting News)

Fourth-Team All-Mid-American Conference (*Phil Steele's*) All-Mid-American Conference (*Blue Ribbon*) John Mackey Trophy Watch List

Herb Martin

First-Team All-Mid-American Conference (Athlon Sports)

Jamarko Simmons

Second-Team All-Mid-American Conference (Phil Steele's) Most Physical Receiver (The Sporting News)

Nick Varcadipane

First-Team All-Mid-American Conference (*Phil Steele's*)

Brandon West

Third-Team All-Mid-American Conference (*Phil Steele's*) First-Team All-Mid-American Conference (*Athlon Sports*) All-Mid-American Conference (*Blue Ribbon*)

Matt Williams

Fourth-Team All-Mid-American Conference (*Phil Steele's*)

C. J. Wilson

Honorable Mention All-Mid-American Conference (*Phil Steele's*) Second-Team All-Mid-American Conference (*Athlon Sports*)

Predicted 2007 Finish (by publication)

3rd-West
2nd-West
1st-West
2nd-West
2nd-West
2nd-West
1st-West
1st-West

Rookie Rankings - Vandelay Sports

Top-Five MAC Recruits by Position:
TE – Anthony Middleton (1)
DL – Andy Wersel (3)
DB – David Lewis (2)

Top-15 MAC JUCO/Transfers/Prep:

WR – Schneider Julien (1)

Top-25 MAC Freshmen:

TE – Anthony Middleton (14) DE – Andy Wersel (16)

Top-30 MAC Freshmen "Sleepers":

DE – Alvin Almicar (9)

ONES TO WATCH

Robbie Krutilla, C, Sr. – Outland; Rimington Branden Ledbetter, TE, Jr. – John Mackey

We will follow their progress throughout the season on their way to helping WMU towards its ultimate goal of a Mid-American Conference Championship.

ROBBIE KRUTILLA SR., CENTER SUMMIT, ILL. 6-3 • 314



YS

	GS	GP	PLA
VVU	1	1	76
U	1	1	84
VIZZOU	1	1	85
CCSU			
OLED0			
AKRON			
UIU			
BSU			
EMU			
CMU			
OWA			
EMPLE			
OTALS	3	3	245
••	Ũ	5	210

BRANDEN LEDBETTER JR., TIGHT END FORT LAUDERDALE, FLA. 6-5 • 230

I



WVU IU MIZZOU CCSU TOLEDO AKRON NIU BSU EMU CMU IOWA	REC 3 4 6	YDS 58 54 52	TDs 0 1 1
TEMPLE TOTALS	13	164	2

2007 WESTERN MICHIGAN GAME-BY-GAME RECAPS

WESTERN MICHIGAN AT NO. 3 WEST VIRGINIA

WESTERN MICHIGAN (0-1)24NO. WEST VIRGINIA (1-0)62Mountaineer Field at Milan Puskar Stadium• Morgantown, W. Va.								
SCORING Western Mich West Virginia	igan	6 14	8 14	7 21	3 13		24 62	
1ST QUARTER WVU 9:35 WMU 4:12 WVU 2:38 2ND QUARTER WVU 14:01 WVU 4:46 WMU 0:18 3RD QUARTER WVU 9:54 WVU 9:54 WVU 8:39 WMU 5:14 WVU 1:59 4TH QUARTER WVU 8:39 WMU 4:26 WVU 1:24	Jalloh 2 Simmo Slaton R White 3 Slaton Hiller 2 R Slaton White 2 Simmo Slaton	ns 14 50 pa 38 run 1 run 1 run 2 run 22 run ns 6 p 1 run 20 rui 34 FG	from liss fro (McAt Ledbe n (McAt oass fr (McAt oass fr (McAt	H. Ma m Wh Afee ki fee kic etter p Afee ki fee kic Afee k	irtin (k ite (M ck) ck) ass fro ick) ck) eregrin k) ick)	ick fail cAfee k om Hille	ed) ick) er)	

TEAM STATISTICS

G

	WMU	WVU
FIRST DOWNS	18	25
RUSHES-YARDS	32-32	45-316
PASSING YARDS	245	226
PASS ATT-COMP-INT	43-26-2	22-13-0
PLAYS-TOTAL YARDS	75-277	67-542
PUNTS-AVG	7-50.7	1-6.0
FUMBLES-LOST	3-1	3-2
PENALTIES-YARDS	15-117	6-34
POSSESSION TIME	32:31	27:29
THIRD DOWN CONV.	8-19	7-10

INDIVIDUAL STATISTICS

RUSHING: WMU-Thompson 8-23; West 12-14; Bonds 2-9; Hiller 4-3; Julien 1-minus 3; Simmons 1-minus 3; Peregrin 3-minus 4. WVU-Slaton 16-109; White 9-97; Devine 7-44; Brown 5-41; Sanders 3-13; Schmitt 3-10; Reynaud 1-2.

PASSING: WMU-Hiller 16-25-2-160; Peregrin 9-17-0-71; H. Martin 1-1-0-14. WVU-White 10-18-0-192; Brown 3-4-0-34.

RECEIVING: WMU-Simmons 14-144; West 4-2; Ledbetter 3-58; H. Martin 3-22; Middleton 1-12; White 1-7. WVU-Reynaud 5-92; Jalloh 3-39; Slaton 2-61; Devine 1-19; Sanders 1-13; Davis 1-2.

ATTENDANCE: 60,563 KICK OFF TIME: 3:30 p.m. END OF GAME: 7:03 p.m. ELAPSED TIME: 3:33 TEMPERATURE: 78 WIND: NNE 4mph WEATHER: Clear





GAME NOTES

• WMU's season opener marked the first Tim Hiller saw the field in a game in 647 days

• WVU, ranked third in the Associated Press Poll is the highest ranked team WMU had faced since 1999 (No. 4 Florida) and 2000 (No. 4 Wisconsin)

• Herb Martin threw first touchdown of career with a 14yard throw to Jamarko Simmons in the opening quarter

 Simmons was on the receiving end of both option passes in WMU's International Bowl and 2007 season opener

 Third career 100-yard receiving for Jamarko Simmons (last since 172 yards against Cincinnati in International Bowl)

• Two interceptions mared the first time Tim Hiller had thrown an interception in a game since Kent State (Oct. 29, 2005)

- · First multi-touchdown game of Simmons' career
- Anthony Gebhart recorded career-high 10 tackles

2007 WESTERN MICHIGAN GAME-BY-GAME RECAPS

37 27

WESTERN MICHIGAN VS. INDIANA

WES	ANA (2-0) TERN MI lo Stadiu	CHIGAN	h.		37 27			
SCOI India West		igan	10 7	21 0	3 7	3 13	-	
1ST	QUARTEF	2						
IU	10:53	Starr 2	1 FG					
WML	J 3:43	Middle	ton 6 j	pass fr	om H	iller (Jo	ones kick)	
IU	0:10	Sears 2	24 pas	s from	Lewi	is (Star	r kick)	
2ND	QUARTE	7						
IU	6:21	Middle	ton 44	l fumb	le rec	overy	(Starr kick)	
IU	3:52	Hardy 2	LO pas	s from	I Lewi	is (Stai	rr kick)	
IU	0:03	Hardy 2	L1 pas	s from	I Lewi	is (Stai	r kick)	
3RD	QUARTE	7						
IU	4:57	Starr 2	4 FG					
IU	4:43	West 9	8 kick	returr	ı (Jon	es kick	()	
4TH	QUARTEF	{						
WML	J 14:55	Simmo	ns 7 p	ass fro	om Hi	ller (Jo	nes kick)	
IU	12:36	Starr 4	8 FG					
WML	WMU 8:48 Ledbetter 27 pass from Hiller pass failed)							

TEAM STATISTICS

10

G

	IU	WMU
FIRST DOWNS	22	19
RUSHES-YARDS	53-221	30-30
PASSING YARDS	221	354
PASS ATT-COMP-INT	40-20-1	54-29-2
PLAYS-TOTAL YARDS	93-442	84-384
PUNTS-AVG	5-33.8	5-45.8
FUMBLES-LOST	2-0	3-3
PENALTIES-YARDS	11-93	12-111
POSSESSION TIME	32:40	27:20
THIRD DOWN CONV.	8-21	9-19

INDIVIDUAL STATISTICS


RUSHING: IU-Thigpen 22-81; McCray 8-75; Lewis 15-59; Sears 7-7; Team 1-minus 1. WMU-West 12-51; Thompson 3-8; Bonds 2-5; Peregrin 1-1; Burdi 2-minus 11; Hiller 10-minus 24.

PASSING: IU-Lewis 20-40-1-221. WMU-Hiller 28-51-1-343; Peregrin 1-2-1-11; Burdi 0-1-0-0.

RECEIVING: IU-Fisher 9-77; Means 3-51; Hardy 3-27; Bailey 3-26; Sears 2-40. WMU-Simmons 14-158; West 5-83; Ledbetter 4-54; H. Martin 3-37; Julien 2-16; Middleton 1-6.

ATTENDANCE: 32,129 KICK OFF TIME: 8 p.m. END OF GAME: 12:07 a.m. ELAPSED TIME: 4:07 TEMPERATURE: 78 WIND: S 5mph WEATHER: Light Clouds





GAME NOTES

• Attendance: 32,129 - ninth largest in school history.

• First thrown TD for Tim Hiller since Nov. 12th, 2005 against CMU to TE Tony Scheffler with 1:25 to go in second quarter. 665 days since his last TD pass.

• 71-yard punt by Jim Laney (career long)

• 98-yard kickoff return for a TD by Brandon West, first ever kickoff return for TD for West. 4:43 left in 3rd quarter.

• Third consecutive game with 10+ receptions dating back to last years bowl game.

 \bullet West- 212 kickoff return yards. Ranks first all-time at WMU and in MAC.

 \bullet West- 346 all purpose yards. Ranks first all-time at WMU.

 \bullet Simmons- 14 receptions for second straigt week (ties season high)

• Hiller- career highs in completions (28), attempts (51), and passing yards (343)

2007 WESTERN MICHIGAN GAME-BY-GAME RECAPS

WESTERN MICHIGAN AT MISSOURI

WESTERN MICHIGAN (0-3)24MISSOURI (3-0)52Faurot Field/Memorial StadiumColumbia, Mo.								
SCORING								
	24							
Missouri 14 17 7 14 -	52							
1ST QUARTER MU 12:55 Maclin 24 pass from Daniel (Wolfert kick) MU 3:23 Temple 1 run (Wolfert kick) 2ND QUARTER MU 10:43 Maclin 17 run (Wolfert kick) WMU 6:11 Jones 25 FG MU 1:00 Saunders 25 pass from Daniel (Wolfert kick) MU 0:03 Wolfert 47 FG 3RD QUARTER WMU 9:16 Wilson 46 interception return (Jones kick) MU 3:02 Temple 2 run (Wolfert kick) 4TH QUARTER WMU 13:49 Bonds 9 run (Jones kick) WMU 10:50 Ledbetter 27 pass from Hiller (Jones kick) MU 8:19 Daniel 35 run (Wolfert kick) MU 1:33 Patton 18 run (Wolfert kick)								

TEAM STATISTICS

10

G

	WMU	MU
FIRST DOWNS	22	32
RUSHES-YARDS	38-132	36-272
PASSING YARDS	240	347
PASS ATT-COMP-INT	43-30-2	51-30-2
PLAYS-TOTAL YARDS	81-372	87-619
PUNTS-AVG	5-37.8	3-31.7
FUMBLES-LOST	1-1	2-0
PENALTIES-YARDS	9-45	3-15
POSSESSION TIME	33:15	26:45
THIRD DOWN CONV.	3-16	11-17

INDIVIDUAL STATISTICS


RUSHING: WMU-Bonds 14-82; West 19-54; H. Martin 1-8; Thompson 1-6; Hiller 1-minus 18. MU-Temple 16-96; Daniel 5-60; Maclin 6-52; Jackson 3-26; Patton 2-21; Washington 3-12; Rucker 1-5.

PASSING: WMU-Hiller 30-43-2-240. MU-Daniel 27-46-2-328; Patton 3-5-0-19.

RECEIVING: WMU-Simmons 10-98; Ledbetter 6-52; West 4-16; H. Martin 2-31; K. Martin 2-12; Bonds 2-4; Schultz 1-10; Thompson 1-8; Nunez 1-6; Middleton 1-3. MU-Rucker 11-115; Maclin 7-96; Saunders 4-38; Franklin 3-56; Coffman 2-31; Perry 2-11; Jackson 1-0.

ATTENDANCE: 53,480 KICK OFF TIME: 1:08 p.m. END OF GAME: 4:23 a.m. ELAPSED TIME: 3:15 TEMPERATURE: 58 WIND: ESE 6mph WEATHER: Partly Sunny





GAME NOTES

• Fourth ever meeting between Western Michigan and a Big 12 opponent

• Four members of the WMU staff (Cubit, Tabor, Ricker, Blecha) had ties to Missouri

• C.J. Wilson broke WMU record for interception returns for TDs with his third against Mizzou, going 46 yards for the score

• Anthony Gebhart registered a career-high 15 tackles to go along with an interception and two pass break ups

 Gebhart's interception snapped the Tigers' Chase Daniel's streak of passes without a pick at a Big-12 best 254 attempts

 WMU stretched streak of games with at least one take away to 29 games

• Jamarko Simmons has hauled in at least 10 passes in the past four games

WESTERN MICHIGAN COMBINED STATISTICS

G

Western Michigan Combined Team Statistics (as of Sep 15, 2007) All games

RECORD ALL GA CONFER NON-CC	ME	CE.		• • •	• • •	•	(0) (0)		0)		HOME (0-1-0) (0-0-0) (0-1-0)		(0)	WAY -2- -0-	0) 0)		()	0 – 0 0 – 0	$\begin{array}{c} \mathbf{RA} \\ 0 - 0 \\ 0 - 0 \\ 0 - 0 \\ 0 - 0 \end{array}$))
DATE		PONENI				W/				ATTEND	TEAM STAT						VMU			OPP
Sep 01, 2007 at 9/7/2007 Sep 15, 2007 at	= #3 IN	DIANA	Virg	inia			L L	24-6 27-3	2 7	60563 32129 53480	FIRST DOW Rushing Passing	NS					59 13 43			79 38 34
RUSHING	GP	Att G	ain	Loss	Net	Avg	TD	Long	Avç	J/G	Penalty RUSHING Y	ARDAGE		• • • • •			3 L94			7 809
											Yards g			-			321			869
WEST, Brandon BONDS, Mark		43 18		28 1		2.8			39		Yards 1 Rushing						L27 L00			60 134
THOMPSON, G.						3.1					Average						L.9			6.0
		1				8.0		8			Average						1.7			9.7
		1									TDs Rus						2			12
PEREGRIN, T.	2	4	5	8	-3	-0.8	0	4	-1	5	PASSING Y						339			794
SIMMONS, J. TEAM											Att-Com						5-6 5.0	1	13-6	3-3 7.0
		1 2									Average Average						9.9			2.6
		17									Average						9.7			4.7
Total											TDs Pas						6			7
Opponents						6.0					TOTAL OFF	-				10			1	
											Total P	lays					240			247
PASSING											Average						4.3			6.5
											Average					344			53	
HILLER, Tim							743			247.7	KICK RETU					22-5			13-	
PEREGRIN, T.) 41.0	PUNT RETU INT RETUR						L-2 -75		10-	133 -30
BURDI, Drew MARTIN, Herb	3	547.6	0	1-1-	õ	100.0	14	1	.14	4.7	FUMBLES-I						-75 7-5			-30 7-2
Total											PENALTIES					36-2			20-	
Opponents										3 264.7	PUNTS-AVG				:	17-45			9-3	
											TIME OF F	OSSESS	ION/G	AME		31:	:02		28	:58
RECEIVING				-		-	-				3RD-DOWN						/54		26	
		38					133.3				4TH-DOWN	CONVER	SIONS	••••		67	/10			2/5
		13				27					INTERCEPT	TONS	No.	Yds	Ava	ז מיד	long			
WEST, Brandon		13				41									-		-			
MARTIN, Herb		8				22					WILSON, C	.J.	1	46	46.0	1	46			
MIDDLETON, A.	3	3	21	7.0	1	12	7.0				GEBHART, DORCELY,	Α.	1	24	24.0	0	24			
JULIEN, S.		2				11					DORCELY,	Andy	1	5	5.0	0	5			
MARTIN, Kelly						6					Total									
BONDS, Mark		2				4					Opponents	• • • • • •	6	30	5.0	0	12			
SCHULTZ, Keith THOMPSON, G.				10.0		10	2.7				PUNTING		No	Vde	Avo	Long	т Т В	FC	T 20	ъI
WHITE, Jordan				7.0			3.5													
NUNEZ, Juan							2.0												4	
Total				9.9			279.7				LANEY, Ji HILLER, I	im	1	17	17.0	17	7 0	0	1	
Opponents	3	63	794	12.6	7	58	264.7				Total		17	773	45.5	71	L 2		5	
FIELD GOALS	FGM	-FGA	Pct	01-19	20-2	9 30-	39 40	-49	50-9	9 Lg Bll	Opponents	• • • • • •	9	270	30.0	41	L 0	1	4	
											- PUNT RETU									
JONES, Mike	2	-2 10	0.0	0-0	1-1	. 1-	1 0	-0	0-0) 34				2			2			
						PATs		1			JULIEN, S Total						2			
SCORING	TD	FGs	Кi						Saf	Points	Opponents				13.3		23			
SIMMONS, J.		0-0		-0	0-0		0-0	0	0	18	KICK RETU			Yds						
LEDBETTER, B. JONES, Mike		0-0 2-2		-0 -8	0-0 0-0	1 0		0 0	0 0	14 13	WEST, Bra				29.4		 98			
WILSON, C.J.		2-2		-8	0-0	0		0	0	13	SOSNOVICE		1/		29.4		32			
BONDS, Mark		0-0		-0	0-0		0-0		0	6	JULIEN, S	-			18.0		18			
MIDDLETON, A.		0-0		-0	0-0	0		0		6	WORKMAN,				13.0		13			
WEST, Brandon		0-0		-0	0-0	0			0	6	Total		22	596	27.1	1	98			
HILLER, Tim		0-0		-0	0-0		1-2		0	6	Opponents	• • • • • •	13	273	21.0	0	38			
Total				-8	0-0		1-2	0	0	75			<i>.</i> .						-	
Opponents	20	4-6	19	-20	0-0	0	0-0	0	0	151	ALL PURPC				Rec 1				Tot	
SCORE BY QUARTER				d 3r			Total				WEST, Bra	ndon	3	119 1	101	0 4	199	0	719	23
Nichigar											SIMMONS,			-3 4		0	0		397	
Western Michigar Opponents						0 - 0 -	75 151				LEDBETTER BONDS, Ma	rk	3	96	4	0 0	0 0		164 100	
TOTAL OFFENSE		Plays									MARTIN, H Total	• • • • • •	3	194 8	839	2 5	596	75	98 1706	56
HILLER, Tim	3			743		4 234					Opponents	•••••	3	009	/94 1	33 2	413	30	2039	67
HILLER, TIM WEST, Brandon			-39			9 39														
	3		96			.9 39 16 32														
BONDS, Mark				•																
BONDS, Mark PEREGRIN, T.	2		-3	82	7	9 39	.5													

WESTERN MICHIGAN DEFENSIVE STATISTICS

Western Michigan Overall Defensive Statistics (as of Sep 16, 2007) All games

				Tackles		-Sacks-	Pass	B Def	-	-Fumble	s- I	31kd	
DEFENSIVE LEADERS	GP			Total			İnt-Yds						Saf
38 GEBHART, Anthony		 15	16	 31	1.0-2		1-24	 2					
26 WILSON, C.J.	3	10	16	26	0.5-1	•	1-24	1	•	•	1	•	•
59 DUCLO, Dustin	3	13	12	26 25	2.0-3	•	1-40	2	•	•	Ŧ	•	•
43 MCCORNELL, Boston	3	13	15	23	2.0-3	0.5-1	•	2	•	•	1	•	•
6 FRYAR, Londen	3	6	11	23 17		0.5-1	•	•	•	•	1	•	•
6 FRIAR, Londen 1 BIGGERS, E.J.	3	12	4	16	1.0-3	•	•	3	•	1-0	1	•	•
-	3	6	4 9	15		1 F F	•	3	•	1-0	Ŧ	•	•
90 DAVIDSON, Zach	3	о З	9	15	4.5-13 1.0-1	1.5-5	•	• 2	•	•	•	•	•
99 VARCADIPANE, Nick	-	-	-			•	•	2	•	•	•	•	•
35 PRITCHARD, Austin	1	5	6	11		•	•	•	•	•	•	•	•
96 BERGHUIS, Mark	3	4	4	8	1.5-8	0.5-6	•	•	•	•	1	•	•
48 BRASKA, Justin	3	3	5	8	0.5-5	0.5-5	•	•	•	•	•	•	•
68 CIELENSKI, Cody	3	4	4	8	2.0-5	0.5-2	•	•	•	•	•	•	•
54 MARSHALL, Greg	3	2	6	8	1.5-4	0.5-2	•	•	•	•	•	•	•
15 DORCELY, Andy	2	5	2	7	•	•	1-5	1	•	•	•	•	•
98 FLOM, Cory	3	1	6	7	0.5-2	•	•	1	•	•	•	•	•
51 PORTER, Harrison	3	1	6	7	•	•	•	•	•	•	•	•	•
46 STEPHEN, Desman	3	2	3	5	•	•	•	•	•	•	•	•	•
19 ROBINSON, Cornelius	3	1	3	4	•	•	•	•	•	•	•	•	•
33 ARMSTRONG, Mario	2	3	1	4	•	•	•	•	•	•	•	•	•
53 PICKENS, Matt	2	1	2	3	•	•	•	•	•	•	•	•	•
29 GAJOS, Scott	3	2	1	3	•	•	•	•	•	•	•	•	•
91 NEMETH, Grant	3	•	3	3	•	•	•	•	•	•	•	•	•
50 SOSNOVICH, Garrett	3	1	2	3	•	•	•	1	•	•	•	•	•
80 KASHAMA, Fernand	2	1	1	2	•	•	•	•	•	•	•	•	•
9 DELMAS, Louis	2	1	1	2	•	•	•	•	•	•	•	•	
2 WEST, Brandon	3	2	•	2	•	•	•	•	•	•	•	•	•
21 ALLEN, Antwain	3	•	1	1	•	•	•	•	•	•	•	•	•
22 THOMPSON, Glenis	3	1		1	•	•	•		•	•			
39 LANEY, Jim	3	1		1	•	•			•	•	•	•	•
65 SWANSON, Phillip	3	1		1	•	•	•		•	•			
23 SAAD, Nic	3	•	1	1	•	•	•		•	•			
17 JONES, Mike	3	1		1	•				•				
40 ELSWORTH, Kirk	2	1		1	•				•				
7 MARTIN, Herb	3	1		1						•			
69 HARRINGTON, Tom	2									1-0			
Total	3	118	150	268	18-50	4-21	3-75	16		2-0	4		
Opponents	3	123	128	251	24-114	13-81	6-30	18		5-44	4		

WESTERN MICHIGAN RED-ZONE STATISTICS

Western Michigan Red-Zone Results (as of Sep 15, 2007) All games

Western Michigan Inside Opponent Red-Zone

			Times Tir	mes	Total		Rush	Pass	FGs		Failed	to sco	ore ins	side RZ	:
Date	Opponent	Score	In RZ Sco	red	Pts	TDs	TDs	TDs	Made	FGA	Downs	Int	Fumb	Half	Game
Sep 01	at West Virginia L	24-62	4	4	24	3	1	2	1	0	 0	0	0	0	0
9/7/2007	Indiana L	27-37	3	2	14	2	0	2	0	0	1	0	0	0	0
Sep 15	at Missouri Tigers L	24-52	4	2	10	1	1	0	1	0	2	0	0	0	0
	Totals		11	8	48	6	2	4	2	0	3	0	0	0	0
	8 of 11 (72.7%)														

Opponents Inside Western Michigan Red-Zone

			Times T	imes	Total		Rush	Pass	FGs	;	Failed	to sco	ore ins	side RZ	<u> </u>
Date	Opponent	Score	In RZ Sc	ored	Pts	TDs	TDs	TDs	Made	FGA	Downs	Int	Fumb	Half	Game
Sep 01	at West Virginia L	24-62	5		34	5	4	1	0	0	0	0	0	0	0
9/7/2007	Indiana L	27-37	6	4	20	2	0	2	2	1	1	0	0	0	0
Sep 15	at Missouri Tigers L	24-52	4	4	28	4	4	0	0	0	0	0	0	0	0
	Totals		15	13	82	11	8	3	2	1	1	0	0	0	0
	13 of 15 (86.7%)														

Western Michigan By-Quarter Statistics (as of Sep 15, 2007) All games

G

3rd-Down Conversions

Date	Opponent	Score	Over	all	1st	Qtr	2nd	Qtr	3rd	Qtr	4th	Qtr	OT	Qtr
9/7/2007	at West Virginia L Indiana L at Missouri Tigers L	27-37	9-19	47.4%	3-5		1-4	50.0% 25.0% 25.0%	1-3			25.0% 57.1% 0.0%		
	Western Michigan Opponents		20-54 26-48	37.0% 54.2%		38.5% 60.0%		35.7% 72.7%		41.7% 35.7%		33.3% 53.8%	0-0 0-0	0.0% 0.0%

4th-Down Conversions

Date	Opponent	Score	Over	all	1st	Qtr	2nd	Qtr	3rd	Qtr	4th	Qtr	OT	Qtr
Sep 01 9/7/2007 Sep 15	at West Virginia L / Indiana L at Missouri Tigers L	27-37	2-4	100.0% 50.0% 60.0%	0-0 1-1 0-0	0.0% 100.0% 0.0%	1-1 1-1 1-2	100.0% 100.0% 50.0%	0-0 0-0 0-0	0.0% 0.0% 0.0%	0-0 0-2 2-3	0.0% 0.0% 66.7%		
	Western Michigan Opponents		6-10 2-5	60.0% 40.0%	1-1 2-2	100.0% 100.0%	3-4 0-1	75.0% 0.0%	0-0 0-1	0.0%	2-5 0-1	40.0% 0.0%	0-0 0-0	0.0% 0.0%

Date Opponent Score Overall 1st Qtr 2nd Qtr 3rd Qtr 4th Qtr OT Qtr Sep 01 at West Virginia..... L 24-62 32:31 9:09 9:59 7:55 5:28 9/7/2007 Indiana..... L 27-37 27:20 7:51 7:45 5:11 6:33 Sep 15 at Missouri Tigers..... L 24-52 33:15 8:49 9:51 8:15 6:20 -------------------____ ____ ----Western Michigan 0:00 93:06 25:49 27:35 21:21 18:21 Total Avg. 31:02 8:36 9:11 7:07 6:07 0:00 26:39 0:00 Opponents Total 86:54 19:11 17:25 23:39 Avg. 28:58 6:23 5:48 7:53 8:53 0:00

Time of Possession

WESTERN MICHIGAN SUPERLATIVE STATISTICS

G

Western Michigan Game Superlatives (as of Sep 15, 2007) All games

INDIVIDUAL GAME HIGHS

Rushes	19	WEST, Brandon at Missouri Tigers (Sep 15, 2007)
Yards Rushing	82	BONDS, Mark at Missouri Tigers (Sep 15, 2007)
TD Rushes	1	HILLER, Tim at West Virginia (Sep 01, 2007)
		BONDS, Mark at Missouri Tigers (Sep 15, 2007)
Long Rush	17	BONDS, Mark at Missouri Tigers (Sep 15, 2007)
Pass attempts	51	HILLER, Tim vs Indiana (9/7/2007)
Pass completions	30	HILLER, Tim at Missouri Tigers (Sep 15, 2007)
Yards Passing	343	HILLER, Tim vs Indiana (9/7/2007)
TD Passes	3	HILLER, Tim vs Indiana (9/7/2007)
Long Pass	41	HILLER, Tim vs Indiana (9/7/2007)
Receptions	14	SIMMONS, Jamarko at West Virginia (Sep 01, 2007)
		SIMMONS, Jamarko vs Indiana (9/7/2007)
Yards Receiving	158	SIMMONS, Jamarko vs Indiana (9/7/2007)
TD Receptions	2	SIMMONS, Jamarko at West Virginia (Sep 01, 2007)
Long Reception	41	WEST, Brandon vs Indiana (9/7/2007)
Field Goals	1	JONES, Mike at West Virginia (Sep 01, 2007)
		JONES, Mike at Missouri Tigers (Sep 15, 2007)
Long Field Goal	34	JONES, Mike at West Virginia (Sep 01, 2007)
Punts	7	LANEY, Jim at West Virginia (Sep 01, 2007)
Punting Avg	50.7	LANEY, Jim at West Virginia (Sep 01, 2007)
Long Punt	71	LANEY, Jim vs Indiana (9/7/2007)
Long Punt Return	2	JULIEN, Schneider at Missouri Tigers (Sep 15, 2007)
Long Kickoff Return.	98	WEST, Brandon vs Indiana (9/7/2007)
Tackles	14	GEBHART, Anthony at Missouri Tigers (Sep 15, 2007)
Sacks	0.5	MCCORNELL, Boston at West Virginia (Sep 01, 2007)
		DAVIDSON, Zach at West Virginia (Sep 01, 2007)
		MARSHALL, Greg vs Indiana (9/7/2007)
		DAVIDSON, Zach vs Indiana (9/7/2007)
		BRASKA, Justin at Missouri Tigers (Sep 15, 2007)
		CIELENSKI, Cody at Missouri Tigers (Sep 15, 2007)
		DAVIDSON, Zach at Missouri Tigers (Sep 15, 2007)
		BERGHUIS, Mark at Missouri Tigers (Sep 15, 2007)
Tackles For Loss	3.0	DAVIDSON, Zach vs Indiana (9/7/2007)
Interceptions	1	DORCELY, Andy vs Indiana (9/7/2007)
		WILSON, C.J. at Missouri Tigers (Sep 15, 2007)
		GEBHART, Anthony at Missouri Tigers (Sep 15, 2007)

Western Michigan Game Superlatives (as of Sep 16, 2007) All games

TEAM GAME HIGHS

Rushes	38	at	Missouri Tigers (Sep 15, 2007)
Yards Rushing	132	at	Missouri Tigers (Sep 15, 2007)
Yards Per Rush	3.5	at	Missouri Tigers (Sep 15, 2007)
TD Rushes	1	at	West Virginia (Sep 01, 2007)
		at	Missouri Tigers (Sep 15, 2007)
Pass attempts	54	vs	Indiana (9/7/2007)
Pass completions	30	at	Missouri Tigers (Sep 15, 2007)
Yards Passing	354	vs	Indiana (9/7/2007)
Yards Per Pass	6.6	vs	Indiana (9/7/2007)
TD Passes	3	vs	Indiana (9/7/2007)
Total Plays	84	vs	Indiana (9/7/2007)
Total Offense	384	vs	Indiana (9/7/2007)
Yards Per Play	4.6	at	Missouri Tigers (Sep 15, 2007)
Points	27	vs	Indiana (9/7/2007)
Sacks By	2	at	Missouri Tigers (Sep 15, 2007)
First Downs	22	at	Missouri Tigers (Sep 15, 2007)
Penalties	15	at	West Virginia (Sep 01, 2007)
Penalty Yards	117	at	West Virginia (Sep 01, 2007)
Turnovers	5	vs	Indiana (9/7/2007)
Interceptions By	2	at	Missouri Tigers (Sep 15, 2007)