WESTERN MICHIGAN UNIVERSITY

12 ALL-AMERICANS • 2 MAC CHAMPIONSHIPS • 2 MAC WEST DIVISION CHAMPIONSHIPS • 3 BOWL APPEARANCES

10

20

30

40

50

40

20

10

2007 INTERNATIONAL BOWL

WESTERN MICHIGAN UNIVERSITY BRONCOS (3-6, 2-3) VS.





November 6, 2007 • Waldo Stadium • 7:30 p.m. • ESPN2

THE GAME • Billed as the "Tuesday Night Tussle," the 78th meeting between Western Michigan and Central Michigan will air live on national television on ESPN2. The Broncos are looking to avoid their first losing season since 2004, while the Chippewas are looking to keep hopes alive for a MAC West Division title. Both teams are also in the hunt for the Michigan MAC Championship.

TELEVISION • The Bronco football program continues to gain regional and national notoriety through television exposure. Western Michigan is scheduled to play on live television at least six times this season. WMU will air on the ESPN family networks twice at home in 2007. Tuesday night's match up will be the first nationally televised game from Waldo Stadium, airing live on ESPN2. Rob Wischusen (play-by-play) and Ray Bentley (analyst) will have the call of the game from the booth and Todd Harris will roam the sidelines.

RADIO • This and all Western Michigan football games will be broadcast live on the Bronco Radio Network and its new flagship station, WZUU - 92.5 FM. Robin Hook (play-by-play) and Monty Porter (analysis) will have the call as they have together for the past nine seasons.

WEB SITE • WMU home football games (not televised by the ESPN family of networks) can be seen live via the official athletics web site (www.wmubroncos.com) by subscribing to Bronco Insider, which can be found on the home page of the site. You are able to listen to each Bronco football game on the Internet by signing up with Yahoo Sports through the link at the bottom of the home page. Live Stats are available for FREE for

all Bronco home games by clicking the link atop the home football page.

SERIES IN BRIEF • The WMU vs. CMU rivalry dates back to 1907 when the Broncos claimed a series-opening 27-0 victory at home. WMU boasts a 43-32-2 edge in the all-time series with the Chippewas and have won four of the last six meetings. There have been 19 shut outs in favor of the Broncos with 13 of those coming in front of a home crowd. The two teams have tied twice but only one of those times resulted in no points for either team (1925).

THE COACHES • Bill Cubit (Delaware, 1975) begins his third season as the head coach of Western Michigan. He is 16-12 overall (.571), 10-2 at Waldo Stadium (.833), at Western Michigan and led the Broncos to their first bowl game since 1988 last season. Butch Jones (Ferris State, 1990) takes over as the CMU head coach in 2007 after spending two seasons with West Virginia. Jones had previously been on the Central Michigan staff from 1998-2004.

UP NEXT • Western Michigan has its final non-conference test of the season when the Broncos travel to Iowa City to take on the Hawkeyes in a MAC-Big Ten showdown. WMU holds a 1-0-0 lead in the all-time series, taking a win from Iowa, 27-21, en route to a 9-3 record in 2000.

www.wmubroncos.com

WESTERN MICHIGAN SCHEDULE/RESULTS						
Date	Opponent	Result/Tin	ne Media	Notes		
S1	at No. 3 West Virginia	L, 62-24	ESPN+ (CW	7) Second highest ranked opponent in program history		
S8	INDIANA	L, 37-27	ESPNU	Indiana is the first Big Ten team to play in Waldo Stadium		
S15	at Missouri	L, 24-52		Bill Cubit, Chris Tabor and A.J. Ricker have ties to the Tigers		
S22	CENTRAL CONNECTICUT STATE	W, 51-14		CCSU will be the first Division I-AA opponent for WMU since 2005		
S29	at Toledo *	W, 42-28	BCSN (Delay	y) WMU is winless in the Glass Bowl in the last nine games		
06	AKRON *	L, 39-38		WMU held the Zips to minus 13 yards rushing in 2006		
013	at Northern Illinois *	L, 33-38 W, 17-13	CSN	The 30 combined points in 2006 were fewest since 1992 meeting (20)		
		,	••••			
020	BALL STATE * (HC)	L, 27-23	CL	WMU suffered its first home loss under Bill Cubit to BSU in 2005		
027	EASTERN MICHIGAN *	L, 19-2	CL WM	IU rallied from 12 points down in the fourth quarter to win the last meeting		
N6	CENTRAL MICHIGAN *	7:30 p.m.	ESPN2	This will be the first nationally televised game from Waldo Stadium		
N17	at lowa	TBA		WMU defeated lowa in the teams' only meeting, 27-21, in 2000		
N24	TEMPLE *	2 p.m.		This is the fifth time in six meetings that will be played in Kalamazoo		
D1	MAC Championship	TBA	ESPN/ESPN	2 WMU appeared in two straight time games in 1999 and 2000		
	erican Conference game times are ET and, along with dates, are subject to	change	HC - Homecoming CL - Comcast Local			
2		-				

BRONCO QUICK FACTS

SCHOOL INFORMATION

Name:

Location:

Founded:

Enrollment:

Nickname:

Affiliation: Conference:

Home Venue

Surface/Capa

Football Admi

Senior Assoc

Faculty Athlet

Head Coach:

Record at WMU/D-I/

Assistant Coaches:

Football Phone:

Bill Miller

Tim Daoust

Grant Heard

Scott Kavanagh

Peter McCarty

Jake Moreland

Steve Morrison

Bob Stanley

Chris Tabor

Matt Ludeman

Tim Knox

A.J. Ricker

President: Director of Atl

Mascot:

Colors:

10

20

30

40

40

30

_____ ____ 20

10

UNIMATION	
	Western Michigan University
	Kalamazoo, Mich.
	1903
	24,481
	Broncos
	Buster Bronco
	Brown & Gold
	NCAA DIvsion I-A
	Mid-American Conference (West)
	Waldo Stadium (1939)
acity:	Field Turf/30,200
	Dr. John M. Dunn
hletics:	Kathy Beauregard
inistrator:	Monty Porter
ate A.D.:	Dave Corstange
ic Representat	ive: Fred Sitkins

COACHING INFORMATION

	Bill Cubit (Delaware, 1975)
MAC/Overall:	18-15/18-15/13-7/52-33-1
	269-387-8620
	Defensive Coord./Secondary
	Secondary
	Receivers
	Quarterbacks
	Defensive Line
	Tight Ends
	Linebackers/Recruitng Coord.
	Offensive Line
	Running Backs/Special Teams
	Director of Football Operations
	Defensive Graduate Asst.
	Offensive Graduate Asst.

ATHLETIC MEDIA RELATIONS

Director of Media Relations/FB SI	D: Mat Kanan
Office Phone:	269-387-4125
Cell Phone:	269-998-2259
E-Mail:	mat.kanan@wmich.edu
Associate Director:	Matt Holmes
Assistant Director:	Kristin Keirns
Media Relations Office:	Read Fieldhouse
	1903 W. Michigan Ave.
Ка	alamazoo, Mich. 49008-5406
Phone:	269-387-3120
Fax:	269-387-4139
Waldo Stadium Press Box Phone:	269-387-3064/3065
Web Site:	www.wmubroncos.com
Bronco Radio Network:	Robin Hook (Play-by-Play)
	Monty Porter (Analysis)
	WZUU - 92.5 FM (Flagship)
	WRCC - 104.9 FM
	WYVN - 92.7 FM
	WBCH - 100.1 FM/1220 AM
	WTKG - 1230 AM
	WTVB - 1590 AM

MEDIA SERVICES

PRACTICES

Players and coaches are available for interviews after practice, Monday through Thursday. Bill Cubit is available the entire week. Media wishing to conduct interviews should call ahead to the Athletic Media Relations Office (269) 387-4125 and arrive a half-hour before practice ends.

Please observe the following rules when attending practices:

- · Photo journalists must shoot from along the sidelines, keeping a safe distance from players
- Shooting team formations is prohibited
- · Do not record audio from team huddles

CREDENTIALS

Requests for single game and season media credentials should be directed to the WMU Athletic Media Relations Office. Seating in the Waldo Press Box is limited, priority will be given to media on deadline.

PHONE LINES

Visiting commercial radio stations will receive a complimentary phone line (269) 387-2266. To order an additional line, contact Dannie Alexander at (269) 387-3346. A number of phones are available in the press box for reporters filing stories. Phones can be accessed by using a calling card. The press box phone numbers are (269) 387-3064 and 387-3065.

GAME DAY

975)

Media parking lots are located at the top of Oliver Street hill. Look for the lot number on your parking pass. A complimentary pre-game meal will be served by The Radisson Hotel. Photographers are allowed to shoot along the sidelines (but not in the bench area) and in the end zones. Passes must be worn at all times. Bronco players and coach Bill Cubit will take part in a post-game news conference in the team meeting room after the visiting team is finished with its interviews. The WMU locker room is closed to the media at all times. Requested players will be brought outside the locker room for interviews. A post-game statistical package will include an Automated Scorebook® statistics print out, quotes and notes.

NEWS CONFERENCES

Bill Cubit addresses the media at a 11:00 a.m. news conference every Tuesday during the season in a conference room located on the second floor of the Radisson Plaza Hotel.

MAC CONFERENCE CALL

Bill Cubit participates in the Mid-American Conference Teleconference every Monday during the season from 9:30-9:38 a.m. To listen in, call (785) 832-1508. A replay of the conference call is available Monday evenings at (402) 530-0420 (West Division) or (402) 530-0419 (East Division).

RADIO/TELEVISION PROGRAMS

Cubit appears on "Bronco Review," a weekly half-hour television show devoted to Bronco Athletics. "Bronco Review" is slotted for Thursdays at 7:30 p.m. on WLLA-TV. The show replays on Saturdays at 10 a.m. Cubit also joins Robin Hook on "Bronco Review," every Thursday evening (6-7 p.m.) from Old Burdicks Grille. The show airs live on WQSN 1660 AM.

WFB SITE

The official WMU Athletic Web Site contains information on all 16 varsity sports. Each sport's home page contains the latest news releases, statistics, roster, and schedule. It is necessary to have Adobe Acrobat Reader installed on your computer to view the PDF formatted news releases.

WHAT'S IN A NAME?

When referencing Western Michigan, please refer to the school as Western Michigan, WMU or the Broncos. Do not use Western. When referring to the Mid-American Conference, please use the Mid-American Conference or the MAC. Do not use the MAC Conference or the M-A-C.

OPPONENT INFORMATION

Central Michigan Football SID: Scott Rex Phone: 989-774-7323 E-Mail: scott.rex@emich.edu Web Site: www.cmuchippewas.com

AT THE HART OF THE MATTER • Defenses may look to kick away from Brandon West on kick offs because of his 26.9 yards per return average but he is not the only threat emerging on WMU's special teams. Senior Anthony Gebhart hauled in two kick offs against Eastern Michigan, returning a pair of kicks for a career-best 51 yards. That included a career-long kick return of 32 yards.

WELCOME BACK • Tight end Matt Stevens made his second start of the season against Eastern Michigan after missing almost all of spring, all of preason camp and the first seven games of 2007 with a knee injury. Stevens registered his first catch of the year from seven yards out against the Eagles.

SAFETY DANCE • Boston McCornell registered WMU's first safety since Louis Delmas did so on Oct. 29, 2005 against Kent State. McCornell's scoring stop came with 25 seconds remaining in the opening quarter against Eastern Michigan. That coupled with his interception for a score against Central Connecticut State earlier this season gives the linebacker eight points on the year.

LOUIS VIII • Junior free safety hauled in his first interception of 2007 after kicking off his Bronco career with four picks in 2005 and three more in 2006. Delmas' eight interceptions are best among active Bronco defenders

WMU Active Interception Leaders

10

20

30

20

Louis Delmas	8
Londen Fryar	6
C.J. Wilson	6
E.J. Biggers	4
Zach Davidson	2
Dustin Duclo	2

OH WHAT A NIGHT • The Monday Night Football broadcast on Oct. 29 may have been a first as a receiver from one team, a tight end from the other and the referee all had ties to Western Michigan. Greg Jennings (Green Bay) finished the nigth with six receptions for 141 yards and a game-winning TD in overtime. Tony Scheffler (Denver), former teammate of Jennings at WMU, hauled in three catches for 28 yards and his fifth-career TD.

Keeping a watchful eye over the proceedings was Ron Winter, in his 13th year as an NFL official (10th as a referee), Winter is also a professor at WMU's in Health, Physical Education & Recreation. The game was later dubbed WMU Bowl I by WMU Director of Football Operations Tim Knox.

Ironically, it was Scheffler and Jennings that started and finished the scoring on the night and Jennings' 82-yard catch and run to improve the Packers to 6-1 was the second-longest scoring play in overtime in NFL history. Ron Jaworski to Mike Quick for 99 yards holds the record.

85 + 4 = HISTORY • Greg Jennings is creating a name for himself with his ability to haul historically significant TD receptions:

Sept. 24, 2006 (Detroit)	Brett Favres's 400th career TD pass
Sept. 23, 2007 (San Diego)*	Brett Favre's record-tying 420th TD pass
Sept. 30, 2007 (Minnesota)	Brett Favre's record-breaking 421st TD pass
Oct. 29, 2007 (Denver)	Second-longest overtime TD catch (82 yds.)

* Only one of these receptions to occur at Lambeau Field

BREAKING DOWN THE PASS • Western Michigan signal callers have had a multitude of options to throw to this season and they have taken advantage. Seven wide receivers have caught a pass in 2007, followed by four tight ends and three running backs. Of the 17 TD passes, 10 have gone to a wide receiver (58.8 percent), six to a tight end (35.3 percent) and 1 to a running back (5.9 percent). WMU quarterbacks have completed 211 passes in 2007 and a wide receiver has been the one with the catch almost two out of every three times. Receivers have caught 132 balls (62.6 percent), tight ends have caught 42 passes (19.9 percent) and backs are not too far behind with 37 receptions (17.5 percent).

MILESTONES APPROACHING

WMU Career Receptions Leaders Greg Jennings, 2002-05 (238 rec.) Steve Neal, 1997-2000 (235) Kendrick Mosley, 1999-2003 (163) Andre Wallace, 1991-94 (157) Josh Bush, 1998-2001 (150) Jake Moreland, 1996-99 (143)

Jamarko Simmons, 2004-present (141)

WMU Career Rushing Yards Leaders

Robert Sanford, 1997-2000 (4,219 yds) Jerome Persell, 1976-78 (4,190) Shawn Faulkner, 1980-83 (3,341) Jim Vackaro, 1992-95 (3,045) Bobby Howard, 1977-80 (2,608) Larry Caper, 1979-82 (2,449) Phil Reed, 2000-03 (2,384) **Mark Bonds, 2004-present (2,300)**

Roger Lawson, 1969-71 (2,018)

Lewis Howard, 1984-87 (2,010) Dan Matthews, 1973-75 (2,000)

WMU Career Touchdown Pass Leaders

Tim Lester, 1996-99 (87) Brad Tayles, 1989-92 (49) Jay McDonagh, 1993-95 (45) Norm Harris, 1948-50 (35) **Tim Hiller, 2005-present (34)** Jeff Welsh, 1997-2001 (34)

WMU Single Season Receiving Yards Leaders

Greg Jennings, 2005 (1,259 yds.) Steve Neal, 1998 (1,121) Steve Neal, 1999 (1,113) Greg Jennings, 2004 (1,092) Greg Jennings, 2003 (1,050) Kendrick Mosley, 2003 (1,019) Jamarko Simmons, 2007 (865) Jamie Hence, 1987 (858) Steve Neal, 2000 (848)

WMU Single Season Receptions Leaders

Greg Jennings, 2005 (98 rec.) Kendrick Mosley, 2003 (77) Jamarko Simmons, 2007 (75) Greg Jennings, 2004 (74) Steve Neal, 1999 (74) Tony Knox, 1996 (71) Andre Wallace, 1994 (68)

WMU Single Season All-Purpose Leaders

Shawn Faulkner, 1983 (1,889) Greg Jennings, 2003 (1,734) **Brandon West, 2007 (1,657)** Robert Sanford, 2000 (1,623) Tony Knox, 1996 (1,576) Jerome Persell, 1976 (1,561)

WMU TD Receptions Among Tight Ends Leaders Jake Moreland, 1996-99 (13)

Tony Scheffler, 2002-05 (13) Branden Ledbetter, 2004-present (12) Mobolaji Afariogun, 1999-2000 (11)

TEAM RANKINGS

WEST

MAC

9

4

6

6

8

5

8

10

6

6

2

11

11

7

9

3

9

MAC

4

3

3

3

6

13

13

12

12

4

3

2

13

3

9

12

1

WESTERN MICHIGAN	
Rushing Offense Passing Offense Total Offense Scoring Offense Rushing Defense Pass Efficiency Defense Total Defense Scoring Defense Net Punting Punt Returns Kick Off Returns Turnover Margin Pass Defense Passing Efficiency Sacks Tackles for Loss Sacks Allowed	NCAA 86 (130.14) 39 (250.78) 68 (381.22) 57 (27.56) 99 (199.78) 70 (126.99) 91 (429.33) 95 (32.33) 45 (36.29) 50 (9.71) 13 (25.23) T-106 (-1.00) 70 (229.56) 61 (126.60) T-85 (1.67) T-52 (6.44) 95 (2.78)
CENTRAL MICHIGAN	
Rushing Offense Passing Offense Total Offense Scoring Offense Rushing Defense Pass Efficiency Defense Total Defense Scoring Defense Net Punting Punt Returns Kick Off Returns Turnover Margin Pass Defense Passing Efficiency Sacks Tackles for Loss Sacks Allowed	NCAA 55 (163.67) 27 (266.44) 32 (430.11) 34 (32.22) 89 (184.89) 117 (154.94) 114 (485.00) 115 (38.33) 106 (32.09) 37 (10.70) 19 (24.47) T-31 (0.67) 115 (300.11) 29 (135.42) T-85 (1.67) 105 (5.00) 8 (1.00)

THE START OF SOMETHING NEW • WMU had its streak of 33 games with a take away (nation's best) snapped against Ball State but a new streak has begun with Louis Delmas' pick in the end zone at EMU. Last season the Broncos recorded one take away against CMU.

BRONCOS AT WALDO IN THIS SERIES • Western Michigan and Central Michigan have played one another in Waldo Stadium 31 times since first matching up in 1944 (WMU 35, CMU 14). During that span, the Broncos have captured 18 victories and has outscored the Chippewas, 714-607, at Waldo Stadium.

HOME IS WHERE THE WINS ARE • Since 1993, the home team has won every meeting between Western Michigan and Central Michigan except twice. The Broncos were the most recent to stage a coup on foreign soil, claiming a 35-10 win in Mount Pleasant in 2002. CMU grabbed a 23-18 victory in 1993.

WMU VS. CMU YEAR-BY-YEAR RESULTS

WMU	VS. CMU	YEAR-BY-YEAR RE
1907	Н	W, 27-0
1908	Н	W, 11-5
1909	Н	W, 11-0
1910	Н	W, 16-6
1925	Н	T, 0-0
1927	А	L, 12-18
1928	Н	W, 19-0
1929	Н	W, 25-6
1930	Н	W, 54-0
1931	А	W, 7-6
1932	Н	W, 7-0
1933	А	W, 19-0
1934	Н	W, 13-0
1935	Н	W, 13-0
1936	Н	W, 33-0
1937	Н	W, 7-0
1938	Н	W, 35-0
1943	А	W, 19-0
1944	Н	W, 35-14
1945	А	L, 0-6
1946	Н	W, 27-21
1947	A	W, 20-12
1948	Н	W, 7-0
1949	A	W, 35-8
1950	Н	W, 21-13
1951	H	W, 46-25
1952	A	W, 18-0
1953	A	L, 0-21
1954	Н	L, 19-25
1955	A	L, 12-27
1956	H	L, 7-14 W, 33-0
1957	A	
1958 1959	H A	L, 32-33 L, 15-21
1959	H	W, 31-0
1960 1961	A	W, 31-0 W, 27-21
1962		
1962	H A	W, 28-0 L, 14-30
1963 1964	H	L, 14-30 L, 6-18
1965	A	W, 21-23
1965	H	W, 21-23 W, 31-14
		N, 01 14

4

1969 H 1970 A 1973 A 1974 H 1975 A 1976 H 1977 A 1978 H 1979 A 1978 H 1980 H 1981 H 1982 H 1983 H 1984 A 1985 H 1986 A 1987 A 1988 H 1989 H 1990 A 1991 A 1992 H 1993 H 1994 A 1995 H 1996 A 1997 H 1998 A 1997 H 1998 A 1999 H 2000 A 2001 H 2002 A 2003 H <td< th=""><th></th><th>W, 24 W, 41 N, 18: L, 6-4 L, 0: L, 14: L, 10: L, 10: L, 10: L, 10: L, 10: L, 10: L, 11: L, 14: L, 10: L, 11: L, 14: L, 10: L, 12: L, 12: L, 14: L, 12: L, 12</th><th>-0 13 42 34 14 28 35 10 22 15 18 32 24 18 32 24 18 30 24 18 30 24 23 35 11 22 27 14 23 35 24 22 15 18 32 24 12 22 15 18 32 24 14 22 24 14 22 24 14 22 24 24 14 22 24 24 24 24 24 24 24 24 24 24 24 24</th><th></th><th></th><th></th></td<>		W, 24 W, 41 N, 18: L, 6-4 L, 0: L, 14: L, 10: L, 10: L, 10: L, 10: L, 10: L, 10: L, 11: L, 14: L, 10: L, 11: L, 14: L, 10: L, 12: L, 12: L, 14: L, 12: L, 12	-0 13 42 34 14 28 35 10 22 15 18 32 24 18 32 24 18 30 24 18 30 24 23 35 11 22 27 14 23 35 24 22 15 18 32 24 12 22 15 18 32 24 14 22 24 14 22 24 14 22 24 24 14 22 24 24 24 24 24 24 24 24 24 24 24 24			
CMU'S RESUI at Kansas Toledo at Purdue North Dakota Northern Illino at Ball State Army at Clemson at Kent State WMU AT CMU WESTERN MICHIC CENTRAL MICHIC Kelly/Shorts Stac	State is - ONE Y GAN (7-3, AN (7-3, 6	EAR A 5-2 MAC 3-0 MAC	IGO C)	7 31	L, 52 L, 45 L, 44 W, 35 W, 58 W, 58 L, 70 W, 41	5-22 1-14 5-10 3-38 7-23)-14
SCORING Western Michigan Central Michigan 1ST QUARTER CMU 13:23 WMU 8:52						7 31 (i kick)
2ND QUARTER CMU 3:13 3RD QUARTER CMU 9:34 CMU 4:53 4TH QUARTER CMU 4:45	Albreski Archer 2 Archer 2 Archer 1	47 field run (All 4 run (A	goal oreski ki Ibreski	ick) kick)	,	

TEAM STATISTICS

	WMU	CMU
FIRST DOWNS	14	17
RUSHES-YARDS	38-175	35-142
PASSING YARDS	59	163
PASS ATT-COMP-INT	23-12-1	27-17-1
PLAYS-TOTAL YARDS	61-234	62-205
PUNTS-AVG	6-30.8	6-48.2
FUMBLES-LOST	6-2	2-0
PENALTIES-YARDS	4-41	2-20
POSSESSION TIME	28:02	31:58
THIRD DOWN CONV.	6-15	4-14

INDIVIDUAL STATISTICS

20

RUSHING: WMU-West 22-117; Bonds 8-33; Thompson 3-31; Cubit 5–6. CMU-Archer 14-70; LeFevour 10-39; Sneed 6-12; Doane 2-10; Linson 2-6; Doman 1-5.

PASSING: WMU-Cubit 12-23-1-59. CMU-LeFevour 17-27-1-163

RECEIVING: WMU-Ledbetter 5-33; Bonds 2-4; West 1-9; Martin, H. 1-6; Saad 1-5; Maragos 1-2; Simmons 1-0. CMU-Cetoute 6-57; Linson 3-68; Sneed 3-7; Archer 2-16; Gardner 2-9; Anderson 1-6.

ATTENDANCE: 30,027 KICK OFF TIME: 7 p.m. END OF GAME: 9:40 p.m. ELAPSED TIME: 2:40 TEMPERATURE: 37 WEATHER: Heavy Rain

WHAT TO WATCH FOR • Robbie Krutilla and Branden Ledbetter find their names among the nation's elite in their respective positions. Krutilla has been named to a pair of preseason watch lists and Ledbetter has earned a spot on one. Krutilla is on the Rimington Trophy Watch List (the award for the nation's best center) as well as the Outland Trophy (the award for the nation's best interior lineman). It is the second year he has made it onto the Rimington preseason list.

Ledbetter finds himself on the John Mackey Award Watch List (the award for the nation's best tight end) for the first time. He was named the Mackey Tight End of the Week once last season after amassing 101 yards receiving against Miami.

Jim Laney was added to the Ray Guy Watch List, the award for the nation's top punter, after the third week of the 2007 season. Anthony Gebhart was nominated for the National Football Foundation Scholar-Athlete Award, which will

CAPTAIN O' CAPTAIN • It looke as if for the first time in program history, Western Michigan football would not have season captains. This season began with the Broncos choosing game captains for its first two games.

WVU Louis Delmas, Anthony Gebhart, Robbie Krutilla IU Dustin Duclo, Jim Laney, Matt Williams

The team decided the day after the Indiana game to change things up and select team captains for the remainder of the season. There were four Broncos selected: Louis Delmas, Jr., FS Anthony Gebhart, Sr., FS Robbie Krutilla, Sr., C Jim Laney, Sr., P

POLL POSITION • Western Michigan was chosen by the Mid-American Conference News Media Association (MNMA) to not only win the West Division but take the conference crown home to Kalamazoo. WMU has steadily risen up the MAC West standings after finishing last in 2004 with a third-place finish in 2005 and a second-place finish last season.

MNMA FOOTBALL PRESEASON POLL WEST DIVISION (6-5-4-3-2-1 point values)

	= = pon	ine valueooj
School	Points	First-Place Votes
Western Michigan	175	15
Central Michigan	173	10
Toledo	138	6
Ball State	134	4
Northern Illinois	90	1
Eastern Michigan	46	-
	School Western Michigan Central Michigan Toledo Ball State Northern Illinois	Western Michigan175Central Michigan173Toledo138Ball State134

EAST DIVISION (7-6-5-4-3-2-1 point values)

	School	Points	First-Place Votes		
1.	Ohio	216	15		
2.	Kent State	203	13		
3.	Akron	171	6		
4.	Miami	163	1		
5.	Bowling Green	130	-		
6.	Temple	64	1		
7.	Buffalo	61	-		

MAC CHAMPIONSHIP GAME WINNER

	School	Votes
1.	Western Michigan	11
2.	Central Michigan	10
3.	Ohio	6
4.	Toledo	5
5.	Kent State	2
6.	Akron	1
7.	Temple	1

FAR EAST MEETS WESTERN MICHIGAN • For the entire 2007 season a Japanese collegiate football coach will be shadowing the Western Michigan program. Masatoshi Isowa spent all of spring and preseason camp in Kalamazoo learning coaching techniques from the staff. He will stay with the program until the conclusion of the season. He is also shadowing math courses in order to bring different teaching techniques back to Japan.

PROFESSOR KNOX • Western Michigan football has infiltrated the world of academia at Western Michigan University as director of football operations Tim Knox taught an undergraduate class in the Health, Physical Education and Recreation department. The class is Football 1350 and equipped future physical education teachers with the ability to relay the techniques of the game to their students. The class takes place during the 2007 Fall semester.

INDIVIDUAL RANKINGS

WESTERN MICHIGAN

	PLAYER	NCAA	MAG
Rushing	West	87 (68.67)	6
Passing Efficiency	Hiller	58 (127.94)	5
Total Offense	Hiller	57 (221.89)	4
Rec. Per Game	Simmons	5 (8.33)	1
Rec. Yds. Per Game	Simmons	14 (96.11)	1
Interceptions			
Punting	Laney	6 (45.67)	4
Punt Returns	Julien	43 (9.71)	4
Kick Off Returns	West	28 (26.93)	5
Field Goals	Jones	T-69 (1.00)	T-6
Scoring	Jones	NR (6.25)	11
All-Purpose Runners	West	10 (184.11)	3
Sacks	Marshall	T-76 (0.56)	T-5
Tackles	McCornell	NR (7.89)	T-15
Tackles for Loss	Davidson	T-72 (1.06)	8

CENTRAL MICHIGAN

	PLAYER	NCAA	MAC
Rushing	LeFevour	NR (60.67)	7
Passing Efficiency	LeFevour	33 (136.30)	2
Total Offense	LeFevour	6 (317.56)	1
Rec. Per Game	Brown	11 (7.33)	2
Rec. Yds. Per Game	Aanderson	61 (72.89)	7
Interceptions	Gordy	T-12 (0.57)	3
Punting	Mikulec	82 (39.26)	9
Punt Returns			
Kick Off Returns	Brown	24 (28.00)	4
Field Goals	Aguila	NR (0.44)	13
Scoring	LeFevour	NR (6.22)	12
All-Purpose Runners	Brown	13 (171.11)	4
Sacks	Knight	T-47 (0.63)	3
Tackles	Keith	39 (9.89)	5
Tackles for Loss	Knight	NR (0.94)	T-11

WMU FOOTBALL BY THE NUMBERS

ASSOCIATED PRESS — Top 25 WEEK 9

Rank	Team	Record	Pts
1.	Ohio State (59)	9-0	1,615
2.	Boston College (1)	8-0	1,501
3.	LSU (3)	7-1	1,478
4.	Oregon	7-1	1,417
5.	Oklahoma	7-1	1,365
6.	Arizona State (2)	8-0	1,310
7.	West Virginia	7-1	1,286
8.	Kansas	8-0	1,164
9.	Missouri	7-1	1,121
10.	Georgia	6-2	949
11.	Virginia Tech	6-2	823
12.	Hawaii	8-0	776
13.	USC	6-2	742
14.	Texas	7-2	728
15.	Michigan	7-2	726
16.	Connecticut	7-1	555
17.	Alabama	6-2	547
18.	Florida	5-3	532
19.	Auburn	6-3	530
20.	South Florida	6-2	392
21.	Wake Forest	6-2	259
21.	Boise State	7-1	259
23.	South Carolina	6-3	196
24.	Tennessee	5-3	165
25.	Clemson	6-2	146

OTHERS RECEIVING VOTES

Wisconsin 132, California 131, Kentucky 123, Virginia 33, Penn State 30, Purdue 22, Brigham Young 22, Troy 13, Kansas State 12, UCLA 11, Oklahoma State 5, Illinois 4, New Mexico 4, Rutgers 1.

DROPPED FROM RANKINGS

Kentucky 14, California 18, Virginia 21, Penn State 24, Rutgers 25.

wivil opponents ranked/receiving votes:				
7.	West Virginia	7-1	1,286	
9.	Missouri	7-1	1,121	

135 Yards receiving needed by Jamar-ko Simmons to be just the seventh Bronco with 1,000 yards in a year

> Receiving yards per game for Simmons in home night games this season

> Combined career starts for projecting starting offensive line

Point total for winning team in both the 2005 and 2006 games between WMU and CMU

Number of three-and-outs forced by WMU this season

Average yards per interception re-24.0 turn in 2007

16.5 Average yards per interception re-turn in 2006

Rushing yards needed by Brandon for a new single-season career high

Number of points WMU has scored on its opening drives in 2007

USA TODAY COACHES - Top 25 WEEK 9

Rank	Team	Record	Pts
1.	Ohio State (56)	9-0	1,495
2.	Boston College (3)	8-0	1,414
3.	LSU	7-1	1,324
4.	Oregon (1)	7-1	1,280
5.	Oklahoma	7-1	1,269
6.	Arizona State	8-0	1,221
7.	West Virginia	7-1	1,177
8.	Kansas	8-0	1,108
9.	Missouri	7-1	983
10.	Georgia	6-2	791
11.	Hawaii	8-0	769
12.	Texas	7-2	753
13.	Virginia Tech	6-2	736
14.	Michigan	7-2	701
15.	USC	6-2	679
16.	Auburn	6-3	454
17.	Florida	5-3	451
18.	Alabama	6-2	439
19.	Wisconsin	7-2	422
20.	Connecticut	7-1	419
21.	South Florida	6-2	291
22.	Boise State	7-1	218
23.	Kentucky	6-3	159
24.	Clemson	6-2	145
25.	South Carolina	6-3	131

OTHERS RECEIVING VOTES

Virginia 119, California 118, Wake Forest 115, Purdue 107, Tennessee 64, Penn State 53, Illinois 21, Kansas State 20, Brigham Young 13, Oklahoma State 11, Cincinnati 8, Texas Tech 8, Vanderbilt 4, Houston 4, Colorado 2, Florida State 2, Oregon State 2.

DROPPED FROM RANKINGS

Virginia 18, California 20, Penn State 22.

WMU opponents ranked/receiving votes:				
7.	West Virginia	7-1	1,177	
9.	Missouri	7-1	983	

31

0

45:25

0:49

17

20

15

14

0

0

0

0

Qtr

1

vs. Central Conn. State

at Eastern Michigan

at Eastern Michigan

vs. Central Conn. State

vs. Central Conn. State

2x - last vs. Central Conn. State

2x - last at Eastern Michigan

2x, last at Eastern Michigan

2x - last at Eastern Michigan

at Toledo

at Toledo

2x - last at Toledo

Time

0:25

BCS STANDINGS

Ohio State

LSU

Oregon

Kansas

Missouri

Georgia

Michigan

Hawaii

Texas

Auburn

USC

Florida

Wisconsin

Boise State

Wake Forest

West Virginia

Missouri

Virginia

Clemson

Alabama

South Florida

Oklahoma

West Virginia

Virginia Tech

Connecticut

Boston College

Arizona State

Points

.9756

.9559

.8879

.8493

.8390

.7920

.7759

.7723

.6100

.5820

.5240

.4258

.3801

.3627

.3444

.3296

.3251

.3217

.3177

.3146

.1607

.1545

.1535

.1407

.1353

.7759

.6100

WMU opponents ranked/receiving votes:

Prvs

1

2

3

4

5

6

7

9

13

18

8

20

23

17

19

22

24

10

12

11

NR

NR

15

NR

NR

7

13

WEEK 3

Rank Team

1

2

3

4

5

6

7

8

9

10

11

12

13

14

15

16

17

18

19

20

21

22

23

24

25

7.

9.

G		
_	SCORING PLA	YS
	Орр	Plav
		Simmons 14 pass from H. Ma
_	West Virginia	
	0	
	•	Simmons 6 pass from Peregri
10	West Virginia	Jones 34 FG
_		
_	Indiana	Middleton 6 pass from Hiller
	Indiana	West 98 kick return
	Indiana	Simmons 7 pass from Hiller
	Indiana	Ledbetter 27 pass from Hiller
—	IIIulalla	Leubellei 21 pass nonn ninei
20	Missouri	Jones 25 FG
	Missouri	Wilson 46 Interception return
_	Missouri	Bonds 9 run
	Missouri	Ledbetter 27 pass from Hiller
	CCSU	H. Martin 13 pass from Hiller
	CCSU	Jones 23 FG
30	CCSU	McCornell 32 interception ret
	CCSU	West 10 run
	CCSU	Schultz 2 pass from Hiller
	CCSU	Bonds 5 run
	CCSU	Thompson 1 run
	CCSU	Murray 17 pass from Burdi
	0030	wuuray ±r pass rioni Buidi
40	UT	Ledbetter 33 pass from Hiller
	UT	Bonds 2 run
_	UT	West 6 run
	UT	West 9 pass from Hiller
	UT	Bonds 14 run
_		
	UT	Simmons 17 pass from Hiller
50	UA	Jones 27 FG
	UA	Nunez 25 pass from Hiller
	UA	Simmons 15 pass from Hiller
	UA	West 1 run
	UA	Simmons 13 pass from Hiller
	UA	Bonds 7 run
40	NIU	Jones 21 FG
	NIU	Bonds 1 run
_	NIU	Ledbetter 7 pass from Hiller
	BSU	Jones 45 FG
_		
	BSU	Hiller 1 run
	BSU	Jones 33 FG
30	BSU	Jones 29 FG
	BSU	White 50 pass from Hiller
_		
	WMU F	FOOTBALL'S RE
_		er the First Quarter
		er the First Quarter
	0	•
20		the First Quarter
		er the Second Quarter
		er the Second Quarter
	Tied After	Second Quarter
		er the Third Quarter
_		er Third Quarter
_		
		Third Quarter
10	-	e Coin Flip
	Losing the	
	Deferring t	he Choice
	Leading in	
	Trailing in	
	Tied in Rus	-
_	Leading in	-
 G	Trailing in	
u	Tied in Pas	ssing
		Total Yards
	0	

ORING PLA	YS				
р	Play	Qtr	Time	Орр	Play
st Virginia	Simmons 14 pass from H. Martin	1	4:12	EMU	McCornell safety
st Virginia	Hiller 2 run	2	0:18		
	Simmons 6 pass from Peregrin	3	5:14	SCORING N	NOTES
st Virginia	Jones 34 FG	4	4:26	Most Points	s in a Half
liana	Middleton 6 pass from Hiller	1	3:43	Least Point	s in a Half
liana	West 98 kick return	3	4:43		
liana	Simmons 7 pass from Hiller	4	14:55	Longest Sc	oring Drought
liana	Ledbetter 27 pass from Hiller	4	8:48		
couri	Jones 25 FG	2	6:11	Quickest Ti	me Between Scores
ssouri		2	9:16	Most Dainte	n in Eirot Quartar
ssouri	Wilson 46 Interception return Bonds 9 run	3 4	9.10 13:49	WOSt POINT	s in First Quarter
ssouri		4		Most Doint	n in Coond Quarter
ssouri	Ledbetter 27 pass from Hiller	4	10:50	WOST POINT	s in Second Quarter
SU	H. Martin 13 pass from Hiller	1	13:20	Most Points	s in Third Quarter
SU	Jones 23 FG	1	6:15		
SU	McCornell 32 interception return	1	5:26	Most Points	s in Fourth Quarter
SU	West 10 run	2	7:18		
SU	Schultz 2 pass from Hiller	2	0:02	Least Point	s in First Quarter
SU	Bonds 5 run	3	1:48		
SU	Thompson 1 run	4	7:36	Least Point	s in Second Quarter
SU	Murray 17 pass from Burdi	4	4:38		
	Ladhattan 00 area farm 150an	0	44.40	Least Point	s in Third Quarter
	Ledbetter 33 pass from Hiller	2	11:49	Looot Daint	in Fourth Augustar
	Bonds 2 run	2	4:46	Least Point	s in Fourth Quarter
	West 6 run	2	0:48		
	West 9 pass from Hiller	3	10:21		
	Bonds 14 run	3	3:02		
	Simmons 17 pass from Hiller	4	4:47		
	Jones 27 FG	1	10:53		
	Nunez 25 pass from Hiller	1	2:02		
	Simmons 15 pass from Hiller	2	11:36		
	West 1 run	3	9:29		
	Simmons 13 pass from Hiller	3	4:18		
	Bonds 7 run	4	12:25		
J	Jones 21 FG	1	10:40		
J	Bonds 1 run	2	8:13		
J	Ledbetter 7 pass from Hiller	3	13:10		
U	Jones 45 FG	1	7:07		
U	Hiller 1 run	2	13:57		
U	Jones 33 FG	2	1:15		
U	Jones 29 FG	4	10:48		
U	White 50 pass from Hiller	4	9:38		
/MU F	FOOTBALL'S RECOF	RD WHE	N	Trailing in To	
nead Afte	er the First Quarter		1-2	More First D	
ailing Aft	er the First Quarter		2-3	Less First Do	
ed After	the First Quarter		0-1	Tied in First	
1 4 61			~ 1	Rusning for 2	100 vards or mor

Trailing in Total Yards
More First Downs
Less First Downs
Tied in First Downs
Rushing for 100 yards or more
Rushing for 99 yards or less
Throwing for 250 yards or more
Throwing for 249 yards or less
Winning the Turnover Battle
Losing the Turnover Battle
Tied in Turnovers
Holding Opponent Under 100 Yards Rushing
Holding Opponent Under 250 Yards Passing
Intercepting a Pass
Not Throwing an Interception
Leading in Team Sacks
Trailing in Team Sacks
Tied in Team Sacks
WMU has 100-Yard Rusher
Opponent has 100-Yard Rusher
WMU has 300-Yard Passer

7

0-4	Opponent has 300Yard Passer	0-3
3-2	Committing Less Penalties	1-2
0-4	Committing More Penalites	2-3
0-0	Committing the Same Amount of Penalties	0-1
3-3	Playing a Day Game	1-4
0-3	Playing a Night Game	2-2
1-2	Scoring Less than 10 points	0-1
2-4	Scoring 11-24 points	1-3
1-1	Scoring More than 25 points	2-2
0-5	Scoring First	1-2
2-0	On Grass	0-0
0-1	On Artificial Turf	3-6
3-1	Wearing Black Jersey/Black Pants	0-1
2-4	Wearing Black Jersey/Gold Pants	1-2
0-1	Wearing Black Jersey/White Pants	0-0
2-0	Wearing White Jersey/White Pants	2-3
1-4	Wearing White Jersey/Gold Pants	0-0
0-2	On Television	2-4
2-1	Against Ranked Opponents	0-1
2-2		

2-1

1-5

0-0

3-1

0-4

0-1

1-2

2-4

0-1

2-2

1-4

0-0

3-3

0-3

0-0

3-1

0-2

WMU

2007

ALL G

TEAN

SCOR

Poin

FIRS

Rusł

Pass

Pena

RUSH

Yard

Yard Rusł

Aver

Aver

TDs

PASS

Att-C

Aver

Aver

Aver

TDs

TOTA

Tota

Aver Aver KICK PUNT INT R KICK PUNT INT R FUM PENA Aver PUNT

Aver Net TIME 3RD-I 3rd-l

4TH-C

4th-l

SACK

MISC

TOUC

FIELD

ON-SI

RED-

RED-7

PAT-A

ATTE

Gam

Neut

SCOR

Weste

Oppo

J TEAM STATISTICS					
' STATISTICS Games					
SAMES SAME SAME		WMU 248 27.6 191 72 111 8 1174 1437 263 353 3.3 130.4 12 2257 337-22 6.7 10.7 250.8 17 337-22 50.8 17 337-22 50.8 30.2 2 50.8 30.2 30.2 30.4 30 30.4 30 30.4 30 30.4 30 30.4 30 30.4 30 30 30 50 30 30 50 30 30 50 30 30 30 50 30 30 50 30 30 50 30 30 50 50 30 50 50 30 50 50 50 50 50 50 50 50 50 50 50 50 50	11-15 35 5 23 2	OPP 291 32.3 184 85 2071 273 365 4.9 2076 287-15 7.2 13.6 229.6 16 229.6 16 3864 654 5.9 229.6 16 3864 654 5.9 20.4 9.3 5.3 2411 15-80 20.4 9.3 5.3 2411 15-80 20.4 9.3 5.3 2411 15-80 20.4 9.3 5.3 2411 15-80 20.4 9.3 5.3 2411 15-80 20.4 9.3 5.3 2411 15-80 20.4 9.3 5.3 2411 15-80 20.4 9.3 5.3 2411 15-80 20.4 9.3 5.3 2411 15-80 20.4 9.3 5.3 2411 15-80 20.4 9.3 5.3 2411 15-80 20.4 9.3 5.3 2411 15-80 20.4 9.3 5.3 2411 15-80 20.4 9.3 5.3 2411 15-80 20.4 9.3 5.3 2411 15-80 20.4 9.3 5.3 2411 15-80 20.4 9.3 5.3 2411 25-7 2 9.3 25-7 2 9.3 25-7 2 9.3 25-7 2 9.3 20.4 9.3 5.3 2411 15-80 20.4 9.3 5.3 2411 25-7 2 9.3 25-7 2 9.3 2411 25-80 20.4 9.3 5.3 2411 25-80 20.4 9.3 5.3 2411 25-80 20.4 9.3 5.7 2 9.5 7 2 9.5 9.5 9.5 9.5 9.5 9.5 9.5 9.5 9.5 9.5	1
IDE KICKS ZONE SCORES ZONE TOUCHDOWNS ATTEMPTS NDANCE nes/Avg Per Game tral Site Games		0-0 31-38 24-38 26-29 91349 4/228	63% 90%	0-1 26-34 1 18-34 1 34-36 9 16264 5/3252 0/0	53% 94% 4
ern Michigan 48 6	2nd 59 96	3rd 63 47	4th 68 83	OT - -	Total 248 291

ERN IVI	Спіс	AN	VS. CEN	IIRAL		IIGAN	– 6/		UTES			
2007 G	AME-BY	-GAM	E STARTER	RS — 0F	FENSE							
WVU IU MIZZOU CCSU UT UA NIU BSU	WR(X) H. Martin H. Martin H. Martin H. Martin H. Martin H. Martin	WR(T) Simmons Simmons Simmons Simmons Simmons Simmons Simmons	LT 5 Johnson 6 Johnson 6 Laue 6 Laue 6 Laue 6 Laue 6 Laue 6 Laue 6 Laue	LG Swanson Swanson Swanson	C Krutilla Krutilla Krutilla Wasikowski Krutilla Krutilla Krutilla Krutilla	RG M. Williams M. Williams Truesdell Truesdell Truesdell Truesdell Wasikowski Williams	Blair Blair Blair Blair Blair Blair	TE Ledbetter Schultz Ledbetter Ledbetter Ledbetter Schultz Stevens	QB Hiller Hiller Hiller Hiller Hiller Hiller Hiller	RB West West Thompson West Bonds West West	WR(Z) Julien Julien Julien Nunez Julien Julien	RB/WR/TE Nunez Schultz West Middleton Stevens
2007 GA			ARTERS — DI									
WVU IU MIZZOU CCSU UT UA NIU BSU EMU CMU IOWA TEMPLE MAC BOWL	LDE Marshall Marshall Marshall Marshall Marshall Marshall Marshall Marshall	NG Flom Flom Flom Flom Cielensk Flom Flom Flom	DT Varcadipane Varcadipane Varcadipane Cielenski i Varcadipane Varcadipane Varcadipane Cielenski	Davidson Davidson Berghuis Davidson Davidson Davidson Davidson	WLB McCornell McCornell McCornell McCornell McCornell McCornell McCornell	MLB Duclo Duclo Duclo Duclo Duclo Duclo Duclo	Robinso	HB Biggers Biggers Biggers Biggers n Biggers n Biggers Biggers Biggers	FS Delmas Gebhart Gebhart Delmas Delmas Delmas Delmas	SS Wilson Wilson Wilson Wilson Gebhart Gebhart Wilson	CB Stephen Dorcely Dorcely Fryar Fryar Fryar Fryar Fryar	DB Fryar Armstrong Fryar Gebhart Gabhart Gajos
											_	
		$\frac{1}{2}$										
	PLAYS – 20 losive Plays						Most E	xplosive Re	turns			

EXP

Top 10 Explosive Plays - Overall Pass - Tim Hiller to Juan Nunez 77 yards at Northern Illinois Rush - Brandon West 66 yards vs. Ball State Pass - Tim Hiller to Jamarko Simmons 52 yards vs. Akron Pass - Tim Hiller to Jordan White 50 yards (TD) vs. Ball State Pass - Tim Hiller to Herb Martin 48 yards at Toledo Pass - Tim Hiller to Brandon West 41 yards vs. Indiana Pass - Tim Hiller to Branden Ledbetter 33 vards (TD) at Toledo Rush - Mark Bonds 32 yards at Northern Illinois Pass - Tim Hiller to Brandon West 32 yards vs. Indiana Pass - Tim Hiller to Branden Ledbetter 31 yards at West Virginia

Top 5 Most Explosive Pass Plays (18 yards or more)

Pass - Tim Hiller to Juan Nunez 77 yards at Northern Illinois Pass - Tim Hiller to Jamarko Simmons 52 vards vs. Akron Pass - Tim Hiller to Jordan White 50 yards (TD) vs. Ball State Pass - Tim Hiller to Herb Martin 48 yards at Toledo Pass - Tim Hiller to Brandon West 41 yards vs. Indiana

Top 5 Most Explosive Run Plays (10 yards or more)

Rush - Brandon West 66 yards vs. Ball State Rush - Mark Bonds 32 yards at Northern Illinois Rush - Brandon West 21 yards vs. Akron Rush - Brandon West 20 yards vs. Ball State Rush - Mark Bonds 19 yards vs. Central Conn. State

Most Explosive Returns

Brandon West 98-yard kick return (TD) vs. Indiana Londen Fryar 53-yard interception return at Toledo Brandon West 49-yard kick return vs. Ball State Louis Delmas 49-yard kick return at Toledo C.J. Wilson 46-yard interception return (TD) at Missouri Brandon West 39-yard kick return at Missouri Brandon West 32-vard kick return vs. Akron Anthony Gebhart 32-yard kick return at Eastern Michigan Boston McCornell 32-yard interception return (TD) vs. Central Conn. State Schneider Julien 32-yard punt return vs. Central Conn. State Garrett Sosnovich 32-yard kick return at Missouri Brandon West 32-yard kick off return at West Virginia Anthony Gebhart 24-yard interception return at Missouri

Interesting Explosive Stats

. Only two of the top-10 plays overall are running plays · WMU returns multiple inteceptions for TDs for third-straight season . Only one of the top-five pass plays has gone for a TD and no top-five run plays have

resulted in a score · Only one top-10 plays overall has come from a running play

Blocked Kicks

· No blocked kicks after 14 blocked kicks over past two seasons

0

CMU INDIVIDUAL LEADERS

WMU INDIVIDUAL LEADERS

G

2007 Statistics All games						
RUSHING						
Name	No	Yds	Lg	TD	Avg	
Brandon West	132	618	66	3	4.8	
Mark Bonds	124	537	32	6	4.4	
Glenis Thompson	28	102	9	1	3.6	
PASSING						
Name	Att	Comp	Pct	Yds	TD	E
Tim Hiller	300	190	63.3	2067	14	12
Thomas Peregrin	33	18	54.5	158	1	92
Drew Burdi	3	2	66.7	18	1	22
RECEIVING						
Name	No	Yds	Lg	TD	Avg	
Jamarko Simmons	75	865	52	6	11.5	
Branden Ledbetter	28	329	33	4	11.8	
Brandon West	28	231	41	1	8.2	
SCORING	TD	50	D	0.5	D .	
Name	TD	FG	PAT	SAF	Pts	
Mike Jones	0	8	26	0	50	
Jamarko Simmons Mark Bonds	6 6	0 0	0 0	0 0	36 36	
INTERCEPTIONS						
Name	No	Yds	Avg	TD	Lg	
Boston McCornell	1	32	32.0	1	32	
Mario Armstrong	1	7	7.0	0	7	
C.J. Wilson	1	46	46.0	1	46	
Londen Fryar	1	53	53.0	0	53	
Andy Dorcely	1	5	5.0	0	5	
Anthony Gebhart	1	24	24.0	0	24	
Louis Delmas	1	1	1.0	0	1	
DEFENSE						
Name	ST	AT	TT	TFL	SK	
Boston McCornell	32	39	71	6.5	1.5	
Anthony Gebhart	39	30	69	5.0	0.0	
Dustin Duclo	33	27	60	4.5	1.0	
PUNT RETURNS	NI-	Vala	٨	TD	1.4	
Name Schneider Julien	No 17	Yds 165	Avg 9.7	TD 0	Lg 39	
KICK OFF RETURNS						
Name	No	Yds	Avg	TD	Lg	
Brandon West	30	808	26.9	1	98	
Schneider Julien	4	68	17.0	0	19	
Anthony Gebhart	3	69	23.0	0	32	
Schneider Julien	3	66	22.0	0	32	
PUNTING						
Name	No	Yds	Avg	Lg	120	
Jim Laney	45	2055	45.7	71	8	
Mike Jones	2	51	25.5	30	2	
Tim Hiller	1	17	17.0	17	1	
FIELD GOALS	5014	501	D ·	1.5	D "	
Name Mike Japan	FGM	FGA	Pct	Lg	Blk	
Mike Jones	8	9	88.9	45	0	

2007 Statistics All games						
RUSHING Name Dan LeFevour Justin Hoskins Ontario Sneed	No 90 79 72	Yds 546 441 282	Lg 41 51 20	TD 8 7 3	Avg 6.1 5.6 3.9	
PASSING Name Dan LeFevour Brian Brunner Duane Brooks	Att 346 12 1	Comp 232 5 1	Pct 67.1 41.7 100.00	Yds 2312 54 32	TD 18 0 1	Effic 136.30 62.80 698.80
RECEIVING Name Antonio Brown Bryan Anderson Justin Gardner	No 66 56 21	Yds 590 656 215	Lg 31 39 43	TD 4 6 1	Avg 8.9 11.7 10.2	
SCORING Name Dan LeFevour Justin Hoskins Andrew Aguila	TD 9 9 0	FG 0 0 4	PAT 0 0 36	SAF 0 0 0	Pts 54 54 48	
INTERCEPTIONS Name Josh Gordy Chaz West Red Keith Victor Doman Frank Zombo Nick Bellore Jonathan Lapsley	No 4 1 1 1 1	Yds 19 17 4 10 9 13 52	Avg 4.8 8.5 4.0 10.0 9.0 13.0 52.0	TD 1 0 0 0 0 0 0	Lg 15 12 4 10 9 13 52	
DEFENSE Name Red Keith Nick Bellore Ike Brown	ST 47 29 24	AT 42 39 38	TT 89 68 62	TFL 3.5 5.0 4.0	SK 0.0 1.0 1.5	INT 1 1 0
PUNT RETURNS Name Antonio Brown Tim Brazzel	No 8 1	Yds 111 0	Avg 13.9 0.0	TD 0 0	Lg 42 0	
KICK OFF RETURNS Name Antonio Brown Justin Hoskins Duane Brooks Eric Fraser	No 29 6 4 4	Yds 812 99 71 94	Avg 28.0 16.5 17.8 23.5	TD 1 0 0	Lg 90 34 23 33	
PUNTING Name Tony Mikulec Dan LeFevour	No 42 2	Yds 1649 52	Avg 39.3 26.0	Lg 53 33	120 10 1	TB 3 0
FIELD GOALS Name Andrew Aguila	FGM 4	FGA 7	Pct 57.1	Lg 51	Blk 0	

CMU TEAM STATISTIC	S					
2007 STATISTICS All games						
EAM STATISTICS			CMU		OPP	
SCORING			290		345	
Points Per Game			32.2		38.3	
FIRST DOWNS			210		232	
Rushing			80		100	
Passing			115		119	
Penalty			15		13	
RUSHING YARDAGE Yards gained rushing			1473 1675		1664 1892	
Yards lost rushing			202		228	
Rushing Attempts			323		378	
Average Per Rush			4.6		4.4	
Average Per Game			163.7		184.9	
TDs Rushing			19		17	
PASSING YARDAGE			2398		2701	
Att-Comp-Int			359-2	38-8	325-21	.3-11
Average Per Pass			6.7		8.3	
Average Per Catch			10.1		12.7	
Average Per Game			266.4		300.1	
TDs Passing			19		26	
TOTAL OFFENSE			3871		4365	
Total Plays			682		703	
Average Per Play			5.7		6.2	
Average Per Game			430.1		485.0	
(ICK RETURNS: #-YAR Punt returns: #-Yaf			47-11 10-10		49-105 13-179	
NT RETURNS: #-TAP			11-12		8-107	
(ICK RETURN AVERA)			24.5	-	21.5	
PUNT RETURN AVERA			10.7		13.8	
NT RETURN AVERAGE			11.3		13.4	
UMBLES-LOST	-		10-7		17-10	
PENALTIES-YARDS			52-56	5	51-446	;
Average Per Game			62.8		49.6	
PUNTS-YARDS			46-17	15	31-133	4
Average Per Punt			37.3		43.0	
Net punt average			32.1		35.7	
IME OF POSSESSION	<i>'</i>		28:02		31:58	
BRD-DOWN CONVERS	IONS		47/12	20	55/12	8
3rd-Down Pct	0.110		39%		43%	
TH-DOWN CONVERSI	UNS		4/15		10/19	
4th-Down Pct SACKS BY-YARDS			27% 15-11	٥	53% 9-55	
MISC YARDS			0	.0	9-55 0	
OUCHDOWNS SCORE	.D		40		45	
FIELD GOALS-ATTEMP			4-7		10-17	
ON-SIDE KICKS			0-0		0-1	
RED-ZONE SCORES			35-42	83%	38-45	84%
RED-ZONE TOUCHDOW	VNS		32-42	76%	30-45	67%
PAT-ATTEMPTS			36-39	92 %	43-45	96%
ATTENDANCE			78031	1	20390	9
Games/Avg Per Game	è		4/195	508	5/4078	32
Neutral Site Games					0/0	
CORE BY QUARTERS						
	1st	2nd	3rd	4th	OT	Tota
Central Michigan	86	79	65	60	-	290
Opponents	98	102	89	56	-	345

2007 BRONCO ALL-OPPONENTS SCHEDULE

MID-AMERICAN CONFERENCE

WEST DIVISION

Centr Ball S

Easte

West

Toled North

		MAC		0	OVERALL					
	W	L	PCT.	W	L	PCT.				
ral Michigan	4	0	1.000	5	4	.555				
State	3	2	.600	5	4	.555				
ern Michigan	2	2	.500	3	6	.333				
tern Michigan	2	3	.400	3	6	.333				
ol	2	3	.400	4	5	.444				
hern Illinois	0	5	.000	1	8	.111				

EAST DIVISION

		MAC		OVERALL				
	W	L	PCT.	W	L	PCT.		
Buffalo	4	1	.800	4	5	.444		
Miami	3	1	.750	4	5	.444		
Temple	3	2	.600	3	5	.375		
Bowling Green	2	2	.500	4	4	.500		
Akron	2	2	.500	3	5	.375		
Ohio	2	3	.400	4	5	.444		
Kent State	1	4	.200	3	6	.333		

LAST WEEK'S RESULTS

Oct. 27 (Saturday) Buffalo 26, Akron 10 * Central Michigan 41, Kent State 32 * Eastern Michigan 19, Western Michigan 2 * Ohio 38, Bowling Green 27 * Toledo 70, Northern Illinois 21 * Vanderbilt 24, Miami 13 Illinois 28, Ball State 17

THIS WEEK'S SCHEDULE

Nov. 2 (Friday) Ohio vs. Temple, 7 p.m. * Akron at Bowling Green, 7:30 p.m. *

Nov. 3 (Saturday) Ball State at Indiana, 12 p.m. Buffalo at Miami, 3 p.m. * Eastern Michigan at Toledo, 7 p.m. *

Nov. 6 (Tuesday) Central Michigan at Western Michigam, 7:30 p.m. *

All times are local to home team and subject to change * Mid-American Conference (MAC) contest



No. 7 WEST VIRGINIA (7-1, 2-1 Big East) THIS WEEK: vs. Louisville, Nov. 8, 7:30 p.m. (ESPN) LAST: No. 25 Rutgers - W, 31-3

NEXT: at Cincinnati (Nov. 17)

INDIANA (5-4 2-4 Big Ten) THIS WEEK: vs. Ball State, Nov. 3, 12 p.m. (Big Ten Network) LAST: No. 25 Wisconsin - L, 33-3

NEXT: at Northwestern (Nov. 10)



No. 9 MISSOURI (7-1, 3-1 Big 12) THIS WEEK: at Colorado, Nov. 3, 5:30 p.m. (FSN) LAST: Iowa State - W, 42-28

NEXT: vs. Texas A&M (Nov. 10)



CENTRAL CONNECTICUT STATE (5-3, 3-1 NEC) THIS WEEK: vs. Sacred Heart, Nov. 3, 5 p.m. LAST: Monmouth - L, 56-31

NEXT: at Stony Brook (Nov. 10)



TOLEDO (4-5, 2-3 MAC) THIS WEEK: vs. Eastern Michigan, Nov. 3, 7 p.m. LAST: Northern Illinois - W, 70-21

NEXT: at Ball State (Nov. 13)



AKRON (3-5, 2-2 MAC) THIS WEEK: at Bowling Green, Nov. 2, 1 p.m.

NEXT: vs. Ohio (Nov. 7)



NORTHERN ILLINOIS (1-8, 0-5 MAC) THIS WEEK: Open Week LAST: Toledo - L, 70-21

LAST: Illinois - L, 28-17

LAST: Buffalo - L, 26-10

BALL STATE (5-4, 3-2 MAC) THIS WEEK: at Indiana, Nov. 3, 12 p.m. (Big Ten Network)

NEXT: vs. Toledo (Nov. 13)

EASTERN MICHIGAN (3-6, 2-2 MAC) THIS WEEK: at Toledo, Nov. 3, 7 p.m. LAST: Western Michigan - W, 19-2

LAST: Kent State - W, 41-32

NEXT: vs. Bowling Green (Nov. 9)



CENTRAL MICHIGAN (5-4, 4-0 MAC)

THIS WEEK: at Western Michigan, Nov. 6, 7:30 p.m. (ESPN2)



IOWA (4-5, 2-4 BIG TEN) THIS WEEK: at Northwestern, Nov. 3, 11:02 a.m. (ESPN2) LAST: Michigan State - W, 34-27 (2 OT)


NEXT: vs. Minnesota (Nov. 10)



TEMPLE (3-5, 3-2 MAC) THIS WEEK: at Ohio, Nov. 2, 7 p.m. LAST: Open Week

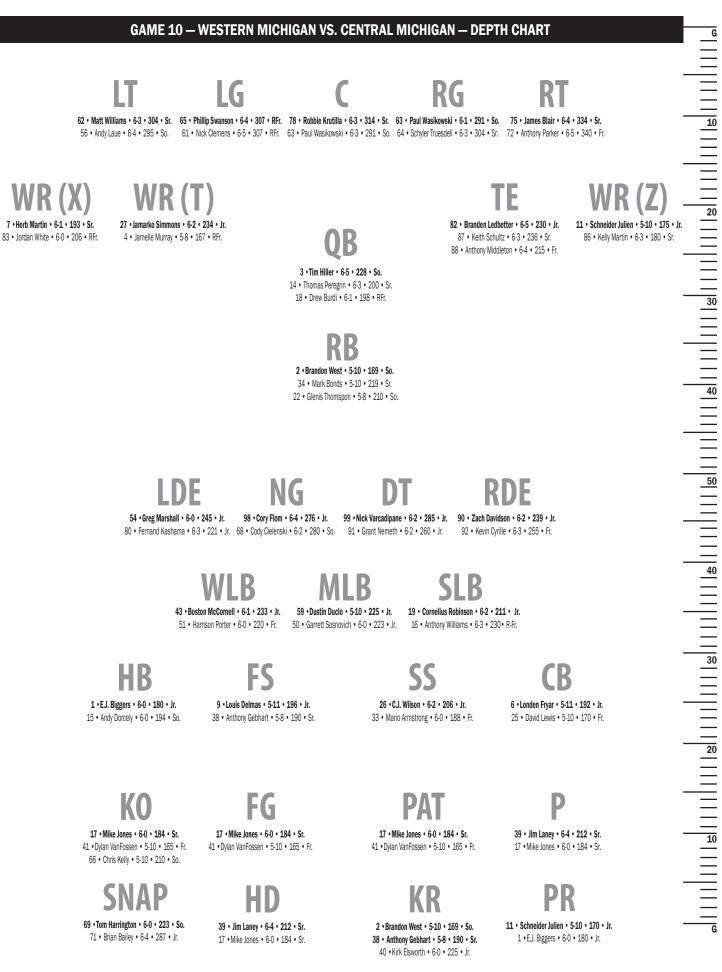
NEXT: vs. Penn State (Nov. 10)

All times local to home teams National Polls: Associate Press/USA Today



30

20



G

NO I	NAME	POS	HT	WT	ELG/CL	HOMETOWN	LAST SCHOOL	NO	NAME	POS	HT	WT	ELG/CL	HOMETOWN	LAST SC
1 1	E.J. Biggers ••	CB	6-0	180	Jr./Jr.	North Miami Beach, Fla.	North Miami Beach HS	58	Lee Pethan	OL	6-4	285	Fr./Fr.	Hilbert, Wis.	Hilb
2 1	Brandon West •	RB	5-10	169	So./So.	Brunswick, Ga.	Camden County HS	59	Dustin Duclo ••	LB	5-11	225	Jr./Sr.	Southgate, Mich.	Anders
3 1	Tim Hiller •	QB	6-5	228	So./Jr.	Orrville, Ohio	Orrville HS								
	Jamelle Murray	WR	5-8	167	R-Fr./So.	Delray, Fla.	Atlantic HS	60	Nick Mitchell	OL	6-1	290	R-Fr./So.	Palatine, III.	William Frie
	Deshon Lawrence	WR	6-0	175	Fr./Fr.	College Park, Ga.	Westlake HS	61	Nick Clemens	OL	6-5	307	R-Fr./So.	Waunakee, Wisc.	Waunał
	Londen Fryar ••	CB	5-11	192	Jr./Sr.	Jobstown, N.J.	Holy Cross HS	62	Matt Williams • • •	OG	6-3	304	Sr./Sr.	Fishers, Ind.	Hamilton Southeast
	Herb Martin •	WR	6-1	193	Sr./Sr.	Lakewood, Calif.	Pasadena CC	63	Paul Wasikowski •	C	6-3	291	So./Jr.	Cudahy, Wis.	Cudi
					,	,							,		
	Darrell Copeland ••	LB	6-1	221	Sr./5th	Jonesboro, Ga.	Jonesboro HS	64	Schyler Truesdell	OG	6-3	304	Sr./Sr.	Hazel Crest, III.	Mt. Car
9 1	Louis Delmas ••	FS	6-0	196	Jr./Jr.	North Miami Beach, Fla.	North Miami Beach HS	65	Phillip Swanson	OL	6-4	307	R-Fr./So.	Grand Haven, Mich.	Grand Ha
								66	Chris Kelly	K	5-10	210	So./So.	Walled Lake, Mich.	Walled Lake Cer
10 I	Dennis Reedy	QB	6-3	199	Jr./Sr.	South Lyon, Mich.	South Lyon HS	67	Rob Johnson ••	OT	6-5	338	Jr./Sr.	Grand Blanc, Mich.	Grand Bl
11 3	Schneider Julien	WR	5-10	175	Jr./Jr.	Miami, Fla.	Foothill CC	68	Cody Cielenski	DT	6-2	280	So./Jr.	Downers Grove, III.	N
12 I	Robert Arnheim	QB	6-2	180	Fr./Fr.	Orlando, Fla.	Edgewater HS	69	Tom Harrington •	LS	6-0	223	So./So.	Chicago, III.	St.
14 1	Thomas Peregrin	QB	6-3	200	Sr./Sr.	Sparks, Nev.	Bakersfield CC		•						
	Andy Dorcely .	ĊB	6-0	194	So./So.	Miami, Fla.	North Miami Beach HS	71	Brian Bailey	OG	6-4	287	Jr./Sr.	Hoyt, Kan.	Garden
	Anthony Williams	LB	6-3	230	R-Fr./So.	Miami, Fla.	Miami Edison HS	72	Anthony Parker	OL	6-5	305	Fr./Fr.	Miami, Fla.	North Miami Be
	Mike Jones • •	K	6-0	184	Sr./5th	Miami Shores. Fla.	Monsignor Pace HS	73	Josh Droppers	OL	6-3	295	Fr./Fr.	Kalamazoo. Mich.	Portage Nort
					,								,	, .	-
	Drew Burdi	QB	6-1	198	R-Fr./So.	Downers Grove, III.	Downers Grove HS	75	James Blair • • •	OT	6-4	334	Sr./5th	Detroit, Mich.	Pers
9 (Cornelius Robinson ••	LB	6-2	211	Jr./Sr.	Atlanta, Ga.	Booker T. Washington HS	76	Steve Ellingsen ••	OT	6-4	307	Jr./Jr.	Crown Point, Ind.	Crown F
								77	Matt Lochmann	OT	6-4	299	So./Jr.	Hartland, Wis.	Arrowh
	Caleb Clark	QB	6-2	212	So./Jr.	Calgary, Alb.	Bow Valley HS	78	Robbie Krutilla •••	С	6-3	314	Sr./5th	Summit, III.	Mount Ca
2 (Glenis Thompson •	RB	5-8	210	So./So.	West Palm Beach, Fla.	Palm Beach Lake HS	79	Jonathan Jack	0L	6-6	305	Fr./Fr.	Matteson, III.	Marian Catl
	Nic Saad •••	FB	6-2	219	Sr./5th	Clinton Township, Mich.	Chippewa Valley HS								
	Bobby Crawford	RB	5-7	191	R-Fr./So.	Lauderdale Lakes, Fla.	Saint Thomas Aquinas HS	80	Fernand Kashama	LB	6-3	221	Jr./Sr.	Toronto, Ontario	Notre D
	David Lewis	CB	5-10	170	Fr./Fr.	Deerfield Beach, Fla.	Deerfield Beach HS	80	James Randall ^	TE	6-4	254	So./Jr.	Vernon Hills, III.	Vernon
	Caleb Morris ^	K	6-0	210	R-Fr./So.	Coudersport, Pa.	Coudersport HS	80 81	Juan Nunez	WR	6-0	172	50./Ji. Fr./Fr.	Miami, Fla.	Miami Caro
					,								,		
	C.J. Wilson ••	SS	6-2	206	Jr./Sr.	Chicago, III.	North Chicago HS	82	Branden Ledbetter		6-5	230	Jr./Sr.	Fort Lauderdale, Fla.	St. Thomas Aqu
	Jamarko Simmons ••	WR	6-2	234	Jr./Sr.	Flint, Mich.	Central HS	83	Jordan White	WR	6-0	206	R-Fr./So.	North Ridgeville, Ohio	North Ridge
	Keith Dixson	CB	6-1	185	Fr./Fr.	Flint, Mich.	Harmony PS	84	Matt Stevens •	TE	6-4	243	So./Jr.	Wheaton, III.	Warrenville S
9 (Scott Gajos	LB	6-0	223	Jr./Sr.	Warren, Mich.	Fitzgerald HS	85	Joel Workman	TE	6-4	210	Fr./Fr.	Howe, Ind.	Lake
								86	Kelly Martin	WR	6-3	180	Sr./5th	Lafayette, Ind.	McCutc
) (Dervon Wallace	CB	6-0	180	Fr./Fr.	Stone Mountain, Ga.	Tower HS	87	Keith Schultz •	TE	6-3	236	Sr./5th	Almont, Mich.	Alr
. 1	Nick Hunter	SS	6-1	210	Fr./Fr.	College Park, Ga.	Benjamin E. Banneker HS	88	Anthony Middleton	TE	6-4	215	Fr./Fr.	Deerfield Beach, Fla.	Mo
	James O'Neill	TE	6-5	235	R-Fr./So.	Grand Haven, Mich.	Grand Haven HS	89	Kyle McDowell	WR	6-0	185	Fr./Fr.	Doral, Fla.	Christopher Colur
	Mario Armstrong	SS	6-0	188	Fr./Fr.	Warner Robbins, Ga.	Northside HS	00				100	••••/••••	a orong i fuli	eotoprior oolul
	Mark Bonds • • •	SS RB	6-0 5-10		,			00	Zooh Davidoon	DE	60	240	Ir /Cr	Paging Wig	Washington
				219	Sr./Sr.	Indianapolis, Ind.	Warren Central HS	90	Zach Davidson ••	DE	6-2		Jr./Sr.	Racine, Wis.	Washington
	Nick Davis ^	WR	6-0	168	Fr./Fr.	Kalamazoo, Mich.	Kalamazoo Central HS	91	Grant Nemeth	DT	6-2	270	Jr./Jr.	Wheaton, III.	Warrenville S
	Austin Pritchard • •	LB	6-4	233	Jr./Jr.	Lebanon, Ohio	Lebanon HS	92	Kevin Cyrille	DT	6-3	255	Fr./Fr.	Miami, Fla.	North Miami B
6.	Jaron Deshazor	RB	5-8	190	Fr./Fr.	Portage, Mich.	Portage Central HS	93	John Russell	DT	6-3	269	Jr./Jr.	Loganville, Ga.	The Hur
7 1	Ben Armer ^	Ρ	5-10	201	Fr./Fr.	Janesville, Wis.	Parker HS	95	Chris Pyant	DT	6-3	269	R-Fr./So.	Farmington Hills, Mich.	Har
7 1	Brooks Bunbury	Κ	5-8	188	R-Fr./So.	Leland, Mich.	Central HS	97	Andrew Wersel	DE	6-0	240	Fr./Fr.	Mason, Ohio	Mo
	Anthony Gebhart •	FS	5-9	190	Sr./5th	Addison, III.	Lake Forest College	98	Cory Flom • •	NG	6-4	276	Jr./Sr.	Prior Lake, Minn.	Academy of Hol
	Jim Laney ••	P	6-4	212	Sr./5th	Toledo, Ohio	St. Francis de Sales HS	99	Nick Varcadipane • •	DT	6-2	285	Jr./Sr.	Totowa, N.J.	Passaic V
-			• •			, ,,,,,,,,,,,,,,,,,,,,,,,,,,,,,,,,				2.	~ -	200			. 00000 1
) (Kirk Elsworth ••	RB	6-0	225	Jr./Jr.	Goodrich, Mich.	Goodrich HS	• 10	etters earned						
		LB	6-0	225	,										
	Dan Krasinski				So./Jr.	Mattawan, Mich.	Mattawan HS		Iplicate Number						
	Dylan VanFossen ^	K	5-10	165	Fr./Fr.	Lake Orion, Mich.	Lake Orion HS	HS =	= High School; CC = Com	imunity C	ollege; JC	= Junior	College; SS	= Secondary School; PS = Pre	ep School; MS = Milità
	Chad Baliko	TE	6-3	239	So./Jr.	Fenton, Mich.	Brighton HS								
2 1	Mitch Vorick ^	LB	6-2	220	Fr./Fr.	Mattawan, Mich.	Mattawan HS								
3 1	Boston McCornell	LB	6-1	233	Jr./Jr.	Macon, Ga.	Georgia MS								
6 1	Desman Stephen •	CB	6-0	190	Jr./Sr.	Flint, Mich.	Central HS								
	Jonathan Wright •	SS	5-10	190	So./Jr.	Grosse Pointe, Mich.	University Liggett HS								
	Justin Braska •	DE	6-4	234	So./Jr.	DeWitt, Mich.	DeWitt HS								
		-				· ··, ····									
i0 (Garrett Sosnovich •	LB	6-0	223	Jr./Jr.	Clarendon Hills, III.	Hinsdale Central HS								
	Harrison Porter	LB	6-0 6-0	223		Fort Lauderdale, Fla.	Dillard HS								
					Fr./Fr.										
	Matt Pickens	LB	6-0		R-Fr./So.	Bloomfield, Mich.	Brother Rice HS								
	Greg Marshall ••	DE	6-1	245	Jr./Jr.	Portage, Mich.	Northern HS								
	Dezmond Gray	DT	6-4	295	Sr./5th	Detroit, Mich.	Cass Technical HS								
	Andy Laue •	OG	6-4	295	So./Jr.	Barrington, III.	Barrington HS								
7 1	Tim Balice	Р	5-11	195	R-Fr./So.	Ionia, Mich.	Ionia HS								

						200	7 BRONCO ALP	HAE	ETICAL ROS	STE	R				
NO	NAME	POS	HT	WT	ELG/CL	HOMETOWN	LAST SCHOOL	NO	NAME	POS	HT	WT	ELG/CL	HOMETOWN	LAST SCHOO
37	Ben Armer	Ρ	5-10	201	Fr./Fr.	Janesville, Wis.	Parker HS	7	Herb Martin •	WR	6-1	193	Sr./Sr.	Lakewood, Calif.	Pasadena (
33	Mario Armstrong	SS	6-0	188	Fr./Fr.	Warner Robbins, Ga.	Northside HS	86	Kelly Martin	WR	6-3	180	Sr./5th	Lafayette, Ind.	McCutcheon H
12	Robert Arnheim	QB	6-2	180	Fr./Fr.	Orlando, Fla.	Edgewater HS	43	Boston McCornell	LB	6-1	233	Jr./Jr.	Macon, Ga.	Georgia N
12	Robert Annielin	ųυ	02	100	,	onunuo, nu.	EdBounder Ho	89	Kyle McDowell	WR	6-0	185	Fr./Fr.	Doral, Fla.	Christopher Columbus
71	Brian Bailey	OG	6-4	287	Jr./Sr.	Hoyt, Kan.	Garden City CC	88	Anthony Middleton	TE	6-4	215	Fr./Fr.	Deerfield Beach. Fla.	Monarc
	,	P			,		,						,		
57	Tim Balice		5-11	195	R-Fr./So.	Ionia, Mich.	Ionia HS	60	Nick Mitchell	OL	6-1	290	R-Fr./So.	Palatine, III.	William Friend
42	Chad Baliko	TE	6-3	239	So./Jr.	Fenton, Mich.	Brighton HS	26	Caleb Morris ^	Κ	6-0	210	R-Fr./So.	Coudersport, Pa.	Coudersport
1	E.J. Biggers ••	CB	6-0	180	Jr./Jr.	North Miami Beach, Fla.	North Miami Beach HS	4	Jamelle Murray	WR	5-8	167	R-Fr./So.	Delray, Fla.	Atlantic
75	James Blair •••	OT	6-4	334	Sr./5th	Detroit, Mich.	Pershing HS								
34	Mark Bonds •••	RB	5-10	219	Sr./Sr.	Indianapolis, Ind.	Warren Central HS	91	Grant Nemeth	DT	6-2	270	Jr./Jr.	Wheaton, III.	Warrenville South
48	Justin Braska •	DE	6-4	234	So./Jr.	DeWitt, Mich.	DeWitt HS	81	Juan Nunez	WR	6-0	172	Fr./Fr.	Miami, Fla.	Miami Carol City
37	Brooks Bunbury	Κ	5-8	188	R-Fr./So.	Leland, Mich.	Central HS								
18	Drew Burdi	QB	6-1	198	R-Fr./So.	Downers Grove, III.	Downers Grove HS	32	James O'Neill	TE	6-5	235	R-Fr./So.	Grand Haven, Mich.	Grand Haven
20	Bron Bara	ų.υ	• 1	200				01				200			
68	Cody Cielenski	DT	6-2	280	So./Jr.	Downers Grove, III.	North HS	72	Anthony Parker	0L	6-5	305	Fr./Fr.	Miami, Fla.	North Miami Beach
	,			200	,	,					6-3		,		
20	Caleb Clark	QB	6-2		So./Jr.	Calgary, Alberta	Bow Valley HS	14	Thomas Peregrin	QB		200	Sr./Sr.	Sparks, Nev.	Bakersfield
61	Nick Clemens	OL	6-5	307	R-Fr./So.	Waunakee, Wisc.	Waunakee HS	58	Lee Pethan	OL	6-4	285	Fr./Fr.	Hilbert, Wis.	Hilbert I
8	Darrell Copeland ••	LB	6-1	221	Sr./5th	Jonesboro, Ga.	Jonesboro HS	53	Matt Pickens	LB	6-0	215	R-Fr./So.	Bloomfield, Mich.	Brother Rice
24	Bobby Crawford	RB	5-7	191	R-Fr./So.	Lauderdale Lakes, Fla.	Saint Thomas Aquinas HS	51	Harrison Porter	LB	6-0	220	Fr./Fr.	Fort Lauderdale, Fla.	Dillard
92	Kevin Cyrille	DT	6-3	255	Fr./Fr.	Miami, Fla.	North Miami Beach HS	35	Austin Pritchard • •	LB	6-4	233	Jr./Jr.	Lebanon, Ohio	Lebanon
								95	Chris Pyant	DT	6-3	269	R-Fr./So.	Farmington Hills, Mich.	Harrison
90	Zach Davidson ••	DE	6-2	239	Jr./Sr.	Racine, Wis.	Washington Park HS							•	
35	Nick Davis ^	WR	6-0	168	Fr./Fr.	Kalamazoo, Mich.	Kalamazoo Central HS	80	James Randall ^	TE	6-4	254	So./Jr.	Vernon Hills, III.	Vernon Hills
9	Louis Delmas ••	FS	6-0	196	Jr./Jr.	North Miami Beach, Fla.	North Miami Beach HS	10	Dennis Reedy	QB	6-3	200	Jr./Sr.	South Lyon, Mich.	South Lyon
36	Jaron Deshazor	RB	5-8	190	Fr./Fr.	Portage, Mich.	Portage Central HS	10	Cornelius Robinson ••	LB	6-2	200	Jr./Sr.	Atlanta, Ga.	Booker T. Washington
28	Keith Dixson	CB	6-1	185			•	93	John Russell	DT	6-3	269	,		The Hun Sch
					Fr./Fr.	Flint, Mich.	Harmony PS	95	JUIIII RUSSEII	DI	0-3	209	Jr./Jr.	Loganville, Ga.	The mult Sch
15	Andy Dorcely •	CB	6-0	194	So./So.	Miami, Fla.	North Miami Beach HS								
73	Josh Droppers	OL	6-3	295	Fr./Fr.	Kalamazoo, Mich.	Portage Northern HS	23	Nic Saad •••	FB	6-2	219	Sr./5th	Clinton Township, Mich.	Chippewa Valley
59	Dustin Duclo ••	LB	5-11	225	Jr./Sr.	Southgate, Mich.	Anderson HS	87	Keith Schultz •	TE	6-3	236	Sr./5th	Almont, Mich.	Almont
								27	Jamarko Simmons ••	WR	6-2	234	Jr./Sr.	Flint, Mich.	Central
76	Steve Ellingsen • •	OT	6-4	307	Jr./Jr.	Crown Point, Ind.	Crown Point HS	50	Garrett Sosnovich •	LB	6-0	233	Jr./Jr.	Clarendon Hills, III.	Hinsdale Central
40	Kirk Elsworth • •	RB	6-0	225	Jr./Jr.	Goodrich, Mich.	Goodrich HS	46	Desman Stephen •	CB	6-0	190	Jr./Sr.	Flint, Mich.	Central
					,			84	Matt Stevens •	TE	6-4	243	So./Jr.	Wheaton, III.	Warrenville South
98	Cory Flom • •	NG	6-4	276	Jr./Sr.	Prior Lake, Minn.	Academy of Holy Angels	65	Phillip Swanson	0L	6-4	307	R-Fr./So.	Grand Haven, Mich.	Grand Haven
6	Londen Fryar ••	CB	5-11	192	Jr./Sr.	Jobstown, N.J.	Holy Cross HS			01	• •				
·	London riyar	00	0 11	102	51./ 01.	500000000,000	1019 01000 110	22	Glenis Thompson •	RB	5-8	210	So./So.	West Palm Beach, Fla.	Palm Beach Lake
00	Coatt Caisa	LB	6-0	000	In /Cn	Warran Mich	Ethnorough UC			OG	6-3	304	,		Mt. Carmel
29	Scott Gajos			223	Jr./Sr.	Warren, Mich.	Fitzgerald HS	64	Schyler Truesdell	UG	0-3	304	Sr./Sr.	Hazel Crest, III.	Wit. Garrier
38	Anthony Gebhart •	FS	5-9	190	Sr./5th	Addison, III.	Lake Forest College								
55	Dezmond Gray	DT	6-4	295	Sr./5th	Detroit, Mich.	Cass Technical HS	41	Dylan VanFossen ^	K	5-10	165	Fr./Fr.	Lake Orion, Mich.	Lake Orion
								99	Nick Varcadipane ••	DT	6-2	285	Jr./Sr.	Totowa, N.J.	Passaic Valley
69	Tom Harrington •	LS	6-0	223	So./So.	Chicago, III.	St. Rita HS	42	Mitch Vorick ^	LB	6-2	220	Fr./Fr.	Mattawan, Mich.	Mattawan
3	Tim Hiller •	QB	6-5	228	So./Jr.	Orrville, Ohio	Orrville HS	30	Dervon Wallace	CB	6-0	180	Fr./Fr.	Stone Mountain, Ga.	Tower
31	Nick Hunter	SS	6-1	210	Fr./Fr.	College Park, Ga.	Benjamin E. Banneker HS								
								63	Paul Wasikowski •	С	6-3	291	So./Jr.	Cudahy, Wis.	Cudahy
79	Jonathan Jack	OL	6-6	305	Fr./Fr.	Matteson, III.	Marian Catholic HS	97	Andrew Wersel	DE	6-0	240	Fr./Fr.	Mason, Ohio	Moeller
67	Rob Johnson • •	OT	6-5	338	Jr./Sr.	Grand Blanc. Mich.	Grand Blanc HS	2	Brandon West •	RB	5-10	169	S0./S0.	Brunswick, Ga.	Camden County
17	Mike Jones • •	K	6-0	184	Sr./5th	Miami Shores, Fla.		83	Jordan White	WR	6-0	206	R-Fr./So.		North Ridgeville
		WR					Monsignor Pace HS		Anthony Williams		6-3		,	North Ridgeville, Ohio	
ΤT	Schneider Julien	WR	5-10	175	Jr./Jr.	Miami, Fla.	Foothill CC	16	,	LB		230	R-Fr./So.	Miami, Fla.	Miami Edison
~~							N	62	Matt Williams • • •	OG	6-3	304	Sr./Sr.	Fishers, Ind.	Hamilton Southeastern
80	Fernand Kashama	LB	6-3	221	Jr./Sr.	Toronto, Ontario	Notre Dame SS	26	C.J. Wilson ••	SS	6-2	206	Jr./Sr.	Chicago, III.	North Chicago
	Dan Krasinski	LB	6-0	212	So./Jr.	Mattawan, Mich.	Mattawan HS	85	Joel Workman	TE	6-4	210	Fr./Fr.	Howe, Ind.	Lakeland
66	Chris Kelly	Κ	5-10	210	So./So.	Walled Lake, Mich.	Walled Lake Central HS	47	Jonathan Wright •	SS	5-10	190	So./Jr.	Grosse Pointe, Mich.	University Liggett
78	Robbie Krutilla •••	С	6-3	314	Sr./5th	Summit, III.	Mount Carmel HS								
								• Le	etters earned						
39	Jim Laney ••	Р	6-4	212	Sr./5th	Toledo, Ohio	St. Francis de Sales HS		plicate Number						
	Andy Laue •	0G	6-4	295	So./Jr.	Barrington, III.	Barrington HS			nunitv C	ollege. IC	= Junior	College SS	= Secondary School; PS = Pr	en School: MS = Military Sc
5	Deshon Lawrence						Westlake HS	10		inty 0	0.1050, 10	Junio	2011050,00		op control, mo minitally of
		WR	6-0	175	Fr./Fr.	College Park, Ga.									
82	Branden Ledbetter ••		6-5	230	Jr./Sr.	Fort Lauderdale, Fla.	St. Thomas Aquinas HS								
25	David Lewis	CB	5-10	170	Fr./Fr.	Deerfield Beach, Fla.	Deerfield Beach HS								
77	Matt Lochmann	OT	6-4	299	So./Jr.	Hartland, Wis.	Arrowhead HS								
		DE	6-1	245	Jr./Jr.	Portage, Mich.	Northern HS								
54	Greg Marshall ••	DE	01		51.9 511	r or tago, mon	nor choin no								

	G
	_
	\equiv
	—
	_
	—
	_
	10
	_
	_
	_
	\equiv
	20
	_
	_
	_
	_
	_
	—
	30
	_
	_
	_
	_
	_
	40
	=
	_
	_
	50
	_
	—
	_
	_
	40
	40
	—
	_
	=
	_
	—
	30
	=
	_
	_
	—
	_
	20
	_
	_
	_
	_
	—
	_
	10
	10
	—
	_
	—
	\equiv

PET • on

der • VON

WER•sul

G

SOZ • no • vitch

 $\texttt{var} \bullet \texttt{KAD} \bullet \texttt{eh} \bullet \texttt{pain}$

WAHS • eh • kow • skee

SAD

WMU FOOTBALL PRONUNCIATION GUIDE

Antwain Allen

Cody Cielenski

Bill Cubit

Kevin Cyrille

Tim Daoust

Andy Dorcely

Dustin Duclo

AN • twan

Q•bit

sir•ILL

DOWST

DOR • slee

D00•klo

see • uh • LEN • skee

Scott Gajos

Fernand Kashama

Scott Kavanagh

Robbie Krutilla

Grant Nemeth

Juan Nunez

Deshon Lawrence

Thomas Peregrin

Andy Laue

13

GUY•us

Lau•ee

kuh•SHAH•muh

KAV • uh • naugh

kroo • TILL • uh

deh•SHAWN

NEh • meth

NOON • yez

PAIR • eh • grin

Lee Pethan

Garrett Sosnovich

Nick Varcadipane

Dervon Wallace

Paul Wasikowski

Andrew Wersel

Nic Saad

Tackles

Sacks

Tackles for Loss

Interceptions

Blocked Kicks

Fumble Recoveries

Forced Fumbles

Passes Deflected

Passes Defended

Receptions

Receiving Yards

Receiving TDs

Rushing Yards

Longest Run

Completions

Tackles

Passing Yards

Longest Completion

Passing Touchdowns

Two-Point Conversion Passes

Longest Reception

Rushing Attempts

Passing Attempts

Interception Return Yards

Longest Interception Yards

Interception Return TDs

LONDEN FRYAR

Season Highs

2.0 at Toledo

1 at Toledo

53 at Toledo

53 at Toledo

1 v Central Connecticut State

8 v Akron

NA

NA

NA

NA

6 v Akror

6 v Akror

Season Highs

7 at Toledo

71 at Toledo

48 at Toledo

1 at Missouri

8 at at Missouri

8 at at Missouri

1 at West Virginia

1 at West Virginia

14 at West Virginia

1 at West Virginia

1 at West Virginia

1 at Toledo

14 at West Virginia (TD)

LOUIS

DELMAS

SCHNEIDER JULIEN

1 v Central Connecticut State



Career Highs

8, 2x - last v Akron (10/6/07) 2.0 at Toledo (9/29/07) 1.0 v Toledo (9/9/06) 1 v Central Connecticut State (9/22/07)

1 v Toledo (9/9/06) 2 at Indiana (9/2/06) 1 at Florida State (11/18/06) 6 v Akron (10/6/07) 6 v Akron (10/6/07)

2 v Toledo (9/9/06) 106 v Toledo (9/9/06) 92 v Toledo (TD) 9/9/06)



Career Highs 7 at Toledo (9/29/07) 71, 2x - last at Toledo (9/29/07) 1. 5x - last v Central Connecticut State (9/22/07) 52 at Akron (11/24/06) 1, 4x - last at Missouri (9/15/07) 8 at at Missouri (9/15/07) 8 at at Missouri (9/15/07) 1, 2x - last at West Virginia (9/1/07) 1 at West Virginia (9/1/07) 14 at West Virginia (9/1/07) 14 at West Virginia (TD) (9/1/07) 1 at West Virginia (9/1/07) 1, 2x - last at West Virginia (9/1/07) 1 at Toledo (9/29/07)

Career Highs

12 at Bowling Green (10/22/05) 1.0, 5x - last at Eastern Michigan (10/27/07) 1.0 v Kent State (10/29/05) 1, 2x - last v Ball State (10/8/05) 1, 8x - last at Eastern Michigan (10/27/07) 28 v Eastern Michigan (10/28/06) 28 v Eastern Michigan (10/28/06) 1 at Eastern Michigan (10/27/07) 2 at Indiana (9/2/06) 3 at Indiana (9/2/06) 49 at Toledo (9/29/07 49 at Toledo (9/29/07) 1 v Kent State (10/29/05)



Career Highs

1, 4x - last v Ball State (10/20/07) 13 at Northern Illinois (10/13/07) 13 at Northern Illinois (10/13/07) 3 v Central Connecticut State (9/22/07) 23 at Eastern Michigan (10/27/07) 19 at Eastern Michigan (10/27/07) 19 at Toledo (9/29/07) 36 at Toledo (9/29/07) 39 at Toledo (9/29/07 53 at Toledo (9/29/07 1 v Ball State (10/20/07)



3 v Indiana 3 v Indiana 1 v Indiana NA

Season Highs

25 at Toledo

171 v Ball State

66 v Ball State

83 v Indiana

41 v Indiana

212 v Indiana

346 v Indiana

Season Highs

51 v Indiana

28 v Indiana

375 v Akron

77 at Akron

1 v Indiana

12 v Indiana

1 at Missouri

17 at Missouri

17.0 at Missour

Season Highs

3 v Central Connecticut State

1 v Central Connecticut State

27 v Central Connecticut State

17 v Central Connecticut State (TD)

1, 2x - last v Ball State

17 at Missour

1 at Missouri

3, 3x - last v Akron

10. 2x - last v Ball State

1. 2x - last v Ball State

16 v Central Connecticut State

2 at West Virginia

98 v Indiana (TD)

1, 3x - last v Akron

2. last v Ball State

5. 2x - last at Toledo

10

20

30

30

20

Tackles

Completions

Yards Touchdowns

Rushing Attempts **Rushing Yards** Rushing TDs Longest Run 100-yd Rushing Games Receptions . Receiving Yards Longest Reception Longest Kick Return Kick Return Yards All-Purpose Yards Tackles



Passing Attempts Completions Yards Touchdowns Longest Completion 300-yard passing games Rushing Attempts Rushing Yards Rushing TDs Longest Rur Punts Yards Punt Average Longest Punt Punts Inside 20



Receptions Receiving Yards Receiving TDs Longest Reception



BRANDON WFST

TIM

HILLER

JAMELLE

MURRAY

E.J.

BIGGERS

346 v Indiana (9/8/07) 2 at West Virginia (9/1/07)

Career Highs

51 v Indiana (9/8/07) 28 v Indiana (9/8/07) 375 v Akron (10/6/07) 5 v Ball State (10/8/05) 89 at Bowling Green (TD) (10/22/05) 2 (1 - 2005; 2 - 2007) 10. 3x - last v Ball State (10/20/07) 38 at Bowling Green (10/22/05) 1. 3x - last v Ball State (10/20/07) 13 v Kent State (10/29/05) 1 at Missouri (9/15/07) 17 at Missouri (9/15/07) 17.0 at Missouri (9/15/07 17 at Missouri (9/15/07) 1 at Missouri (9/15/07) 1, 2x - last v Ball State (10/20/07)

Tackles Tackles for Loss Sacks Fumble Recoveries Interceptions QB Hurries Passes Deflected Passes Defended Longest Kick Return Kick Return Yards Record a Safety



1, 4x - last v Ball State 13 at Northern Illinois 13 at Northern Illinois 3 v Central Connecticut State 23 at Eastern Michigan 19 at Eastern Michigan Longest Kick Return 19 at Toledo 36 at Toledo Longest Punt Return 39 at Toledo 53 at Toledo 1 v Ball State

Season Highs 10, 2x - last at Eastern Michigan 1.0 at Eastern Michigan NA NA 1 at Eastern Michigar 1 at Eastern Michigan 1 at Eastern Michigan 1 at Eastern Michigan

1 v Akron 1, 2x - last at Eastern Michigan 49 at Toledo 49 at Toledo 1 v Kent State

2007 WESTERN MICHIGAN FOOTBALL GAME NOTES

WEEK 10 • CENTRAL MICHIGAN • NOV. 6 • WALDO STADIUM • ESPN2

1 v Indiana (9/8/07) 1. 2x - last v Central Connecticut State (9/22/07) 14 at Central Michigan (11/10/06) 1 v Cincinnati (1/6/07) 1 v Cincinnati (TD) (1/6/07) 76 v Cincinnati (TD) (1/6/07) 1 v Cincinnati (TD) (1/6/07) 76 v Cincinnati (TD) (1/6/07)

8, 2x - last at Missouri (9/15/07)

1. 4x - last v Eastern Michigan (10/28/06)

1.0 v Indiana (9/8/07)

3 v Indiana (9/8/07)

3 v Indiana (9/8/07)

6 v Temple (9/23/06)

6 v Temple (9/23/06)

Career Highs

Career Highs 25 at Toledo (9/29/07) 171 v Ball State (10/20/07) 1, 6x - last v Akron (10/6/07) 66 v Ball State (10/20/07) 4 (2 - 2006: 2 - 2007) 6 at Ohio (10/7/06) 83 v Indiana (9/8/07) 41 v Indiana (9/8/07) 98 v Indiana (TD) (9/8/07) 212 v Indiana (9/8/07)



Interception Return Yards Longest Interception Return

Rushing Yards

Longest Run

Receiving Yards

Longest Reception

Kick Return Yards

Punt Return Yards

Tackles

Receptions

Career Highs

3 v Central Connecticut State (9/22/07)

27 v Central Connecticut State (9/22/07)

1 v Central Connecticut State (9/22/07)

1 v Central Connecticut State (TD) (9/22/07

Passing Attempts Completions Yards Touchdowns Longest Completion Rushing Attempts Longest Run

10

40

20

Season Highs 17 at West Virginia 9 at West Virginia 71 at West Virginia 1 at West Virginia 20 at West Virginia 3 at West Virginia 4, 2x - last v Central Connecticut State

THOMAS

PEREGRIN

Career Highs

17 at West Virginia (9/1/07) 9, 2x - last at West Virginia (9/1/07) 71 at West Virginia (9/1/07) 2 v Toledo (9/9/06) 20 at West Virginia (9/1/07) 3 at West Virginia (9/1/07) 4, 2x - last v Central Connecticut State (9/22/07)

Tackles Tackles for Loss Sacks **OB** Hurries Interceptions Interception Return Yards

3 v Akron NA NA NA NA NA Longest Interception Return NA

Season Highs

Career Highs 4 v Buffalo (10/1/05)

CORNELIUS

ROBINSON

ANTWAIN

ALLEN

1.0 at Ball State (10/21/06) 1.0 at Ball State (10/21/06) 1 at Temple (9/24/05) 1 at Virginia (TD) (9/3/05) 55 at Virginia (9/3/05) 55 at Virginia (TD) (9/3/05)

ANDY DORCELY

Tackles Interceptions Interception Return Yards Longest Interception Return Passes Deflected Passes Defended

Season Highs 6 v Indiana 1 v Indiana 5 v Indiana 5 v Indiana 1 v Indiana 2 v Indiana

Career Highs 6 v Indiana (9/8/07) 1 v Indiana (9/8/07) 5 v Indiana (9/8/07) 5 v Indiana (9/8/07) 1 v Indiana (9/8/07) 2 v Indiana (9/8/07)

Tackles Tackles for Loss Passes Deflected Passes Defended

Season Highs 1 v Indiana NA NA NA

Career Highs 16 at Eastern Michigan (11/5/05)

0.5, 2x - last v Kent State (10/29/05) 2 v Ball State (10/8/05) 2 v Ball State (10/8/05)

Field Goals Points Longest Field Goal Kick Offs Kick Off Yards Kick Off Average Touchbacks **OB** Kicks Punts Yards Punt Average Longest Punt Punts Inside 20 Tackles

MIKE JONES

DREW

BURD

Season Highs 3 v Ball State 11 v Ball State 45 v Ball State 8 v Central Connecticut State 460 v Central Connecticut State 65.3 v Akron 2 at Toledo 1 at Northern Illinois 2 at Northern Illinois 51 at Northern Illinois 25.5 at Northern Illinois 30 at Northern Illinois 2 at Northern Illinois 1. 2x - last at Toledo



Career Highs

3 v Ball State (10/20/07) 11 v Ball State (10/20/07) 45 v Ball State (10/20/07) 8 v Central Connecticut State (9/22/07) 460 v Central Connecticut State (9/22/07) 65.3 v Akron (10/6/07) 12 (2005) 2 (2005) - last at Northern Illinois (10/13/07) 2 at Northern Illinois (10/13/07) 51 at Northern Illinois (10/13/07) 25.5 at Northern Illinois (10/13/07) 30 at Northern Illinois (10/13/07) 2 at Northern Illinois (10/13/07) 1. 4x - last at Toledo (9/29/07)

Rushing Attempts Rushing Yards Longest Run Rushing TDs Receptions

Receiving Yards

Tackles

Receptions

Receiving Yards

Receiving TDs

Tackles

Longest Reception

22 THOMPSON

Season Highs

9 v Central Connecticut State 49 v Central Connecticut State 9 v Central Connecticut State 1 v Central Connecticut State 1 at Missouri 8 at Missouri 8 at Missouri 1, 3x - last v Ball State

Career Highs 9 v Central Connecticut State (9/22/07) 49 v Central Connecticut State (9/22/07)

15 at Ball State (10/21/06) 1 v Central Connecticut State (9/22/07) 1 at Missouri (9/15/07) 8 at Missouri (9/15/07) 8 at Missouri (9/15/07) 1, 3x - last v Ball State (10/20/07)

Career Highs

1, 5x - last at Akron (11/24/06) 5 at Central Michigan (11/10/06) 5 at Central Michigan (11/10/06) 1, 2x - last at Central Michigan (11/10/06) 20 at Virginia Tech (9/11/04) 3 v Buffalo (10/5/05)

Passing Attempts Completions Yards Touchdowns Longest Completion Rushing Attempts

Season Highs

2 v Central Connecticut State 2 v Central Connecticut State 18 v Central Connecticut State 1 v Central Connecticut State 17 v Central Connecticut State (TD) 2 v Indiana

Career Highs

2 v Central Connecticut State (9/22/07) 2 v Central Connecticut State (9/22/07) 18 v Central Connecticut State (9/22/07) 1 v Central Connecticut State (9/22/07) 17 v Central Connecticut State (TD) (9/22/07 2 v Indiana (9/8/07)



son Highs Sea NA NA Longest Reception NA NA Longest Kick Return NA

1 at West Virginia



NIC

SAAD

BOBBY **CRAWFORD**

Season Highs 3 v Central Connecticut State 6 v Central Connecticut State 3 v Central Connecticut State

Career Highs

3 v Central Connecticut State (9/22/07) 6 v Central Connecticut State (9/22/07) 3 v Central Connecticut State (9/22/07) Tackles Tackles for Loss Sacks Fumble Recoveries

Season Highs 2 v Central Connecticut State 0.5 v Central Connecticut State 0.5 v Central Connecticut State 1 v Central Connecticut State

SCOTT

GAJOS

MARIO

ARMSTRONG



Career Highs

2 v Central Connecticut State (9/22/07) 0.5 v Central Connecticut State (9/22/07) 0.5 v Central Connecticut State (9/22/07) 1 v Central Connecticut State (9/22/07)

40 —— —— <u>50</u>——

30

20

10

Tackles

Rushing Attempts

Rushing Yards

Longest Run

Season Highs

DAVID

IS

1 v Central Connecticut State

Career Highs 1 v Central Connecticut State (9/22/07)

Season Highs 5 v Akron Fumble Recoveries 1 v Akron Interceptions 1 v Akron Interception Return Yards 7 v Akron Longest Interception Return 7 v Akron

33

Tackles

Career Highs 5 v Akron (10/6/07) 1 v Akron (10/6/07) 1 v Akron (10/6/07 7 v Akron (10/6/07 7 v Akron (10/6/07)

Tackles Tackles for Loss Forced Fumbles Interceptions QB Hurries Passes Deflected

C.J. WILSON

Season Highs

13 v Indiana 1.0. 2x - last at Eastern Michigan 1 at Toledo 1 at Missouri 46 at Missouri (TD) 46 at Missouri (TD) 1 at Missouri NA 2 v Ball State 2 v Ball State 1 at West Virginia

JAMARKO

SIMMONS

Career Highs

13 v Indiana (9/8/07) 1.0, 4x - last at Eastern Michigan (10/27/07) 1. 2x - last at Toledo (9/29/07) 1, 6x - last at Missouri (9/15/07) 66 at Ohio (10/7/06) 66 at Ohio (TD) (10/7/06) 1, 3x - last at Missouri (9/15/07) 1 at Bowling Green (10/22/05) 2 v Ball State (10/20/07) 2 v Ball State (10/20/07) 1 at West Virginia (9/1/07)



Season Highs

Season Highs

NA

NA

NA

NA

NA

NA

NA

NA

NA

11 at West Virginia

Rushing Attempts 27 at Northern Illinois Rushing Yards 143 at Toledo Rushing TDs 2 at Toledo 32 at Northern Illinois Longest Run 100-yd Rushing Games 2, last at Northern Illinois Receptions 3 at Northern Illinois 25 at Northern Illinois Receiving Yards Longest Reception 14 at Northern Illinois Longest Kick Return NA



AUSTIN

PRITCHARD

Career Highs

32 v Northern Illinois (10/14/06) 143 at Toledo (9/29/07) 2. 2x - last at Toledo (9/29/07) 57 v Toledo (9/9/06) 6 (1 - 2005; 4 - 2006; 2 - 2007) 4, 2x - last v Eastern Michigan (10/28/06) 32 v Toledo (9/9/06) 22 at Ball State (10/21/06) 45 at Bowling Green (11/6/04)



Career Highs

14 v Ball State (10/8/05) 2.0 v Eastern Michigan (10/28/06) 1.5 v Buffalo (10/1/05) 1, 2x - last v Kent State (10/29/05) 1 v Cincinnati (1/6/07) 1 v Central Michigan (11/12/05) 12 v Central Michigan (11/12/05) 12 v Central Michigan (11/12/05) 1, 2x - last at Central Michigan (11/10/06) 1, 2x - last at Central Michigan (11/10/06)

Interception Return Yards Longest Interception Yards Interception Return TDs Passes Defended Forced Fumbles

Receptions Receiving Yards Longest Reception Receiving TDs 100-Yd Receiving Games Rushing Attempts Rushing Yards Longest Run Longest Kick Return Forced Fumbles Punt Block TD Return

Tackles

Season Highs 14, 2x - last v Indiana 172 v Akron 52 v Akron 2, 2x - last v Akron 4 - last v Ball State 1. 5x - last at Eastern Michigan 8 at Eastern Michigan 8 at Eastern Michigan NA 1. 2x - last at Toledo NA NA

Career Highs

14, 2x - last v Indiana (9/8/07) 172. 2x - last v Akron (10/6/07) 76 v Cincinnati (TD) (1/6/07) 2, 2x - last v Akron (10/6/07) 6 (2 - 2006; 4 - 2007) 3 v Kent State (10/29/05) 15, 2x - last at Florida State (11/18/06) 13 at Florida State (11/18/06) 26 at Virginia (9/3/05) 2 v Southern Illinois (9/24/05) 1 at Toledo (9/10/05) 1 at Toledo (9/10/05)

Tackles
Tackles for Loss
Sacks
Forced Fumbles
QB Hurries
Interceptions
Interception Return Yards
Longest Interception Return
Passes Deflected
Passes Defended

35

ANTHONY GEBHART

Tackles Tackles for Loss Interceptions Interception Return Yards Longest Interception Return Passes Deflected Passed Defended Kickoff Returns Kickoff Return Yards Longest Kickoff Return

10

10

Season Highs 15 at Missour 2.0 at Northern Illinois 1 at Missouri 24 at Missouri 24 at Missouri 2 at Missouri 3 at Missouri 2 at Eastern Michigan 51 at Eastern Michigan 32 at Eastern Michigan

Season Highs

71 v Indiana

2 v Ball State

1 at West Virginia

4 at West Virginia

3 at West Virginia

1 at Missouri

1 v Akron

69 v Akron

69.0 v Akron

Season Highs

NA

NA

NA

NA

NA

NA

NA

NA

NA

1 at Missouri

DYLAN

VANFOSSEN

7, 2x - last v Ball State

355 at West Virginia

50.7 at West Virginia

JIM

NFY

Career Highs

15 at Missouri (9/15/07) 2.0 at Northern Illinois (10/13/07) 1, 2x - last at Missouri (9/15/07) 24 at Missouri (9/15/07) 24 at Missouri (9/15/07 2 at Missouri (9/15/07) 3 at Missouri (9/15/07) 3 at Central Michigan (11/10/06) 51 at Eastern Michigan (10/27/07) 32 at Eastern Michigan (10/27/07)

Career Highs 9 v Kent State (10/29/05)

71 v Indiana (9/8/07)

1 at Missouri

1 v Akron (10/6/07)

69 v Akron (10/6/07)

396 v Kent State (10/29/05)

50.7 at West Virginia (9/1/07)

3, 2x - last at West Virginia (9/1/07)

3, 5x - last at West Virginia (9/1/07)

2 v Central Michigan (11/12/05)

4 at West Virginia (9/1/07)

Tackles Tackles for Loss Sacks **OB** Hurries Interceptions Interception Return Yards Interception Return TDs Longest Interception Return Forced Fumbles Passes Deflected Passes Defended Record a Safety

Tackles

Interceptions

Interception Return Yards

Longest Interception Return

Intercention Return TDs

Passes Deflected

Passes Defended

Season Highs 12 at Eastern Michigan

Season Highs

NA

NA

NA

NA

NA

NA

4 at West Virginia

2.0 v Central Connecticut State 1.0 v Central Connecticut State 2 at Eastern Michigan 1 v Central Connecticut State 32 v Central Connecticut State (TD) 1 v Central Connecticut State 32 v Central Connecticut State 1, 2x - last v Akron 1, 2x - last v Ball State 1, 3x - last v Ball State 1 at Eastern Michigan

BOSTON

McCORNELL

DESMAN

JUSTIN

BRASKA

Career Highs

12 at Eastern Michigan (10/27/07) 2.0 v Central Connecticut State (9/22/07) 1.0 v Central Connecticut State (9/22/07) 2 at Eastern Michigan (10/27/07) 1 v Central Connecticut State (TD) (9/22/07) 32 v Central Connecticut State (TD) (9/22/07) 1 v Central Connecticut State (9/22/07) 32 v Central Connecticut State (TD) (9/22/07) 1, 2x - last v Akron (10/6/07) 1, 2x - last v Ball State (10/20/07) 1, 3x - last v Ball State (10/20/07) 1 at Eastern Michigan (10/27/07)

20

30

40

10

STEPHEN

Career Highs

4, 2x - last at West Virginia (9/1/07) 1 at Virginia (TD) (9/16/06) 34 at Virginia (TD) (9/16/06) 1 v Virginia (9/16/06) 34 at Virginia (TD) (9/16/06) 1 at Central Michigan (11/10/06) 1, 2x - last at Central Michigan (11/10/06)

69.0 v Akron (10/6/07) KIRK **ELSWORTH**

Career Highs

10 v Ball State (10/8/05) 29 at Toledo (9/10/05) 28 at Toledo (9/10/05) 3 at Florida State (11/18/06) 9 at Florida State (11/18/06) 8 at Florida State (11/18/06) 45 v Central Michigan (11/12/05) 14 at Toledo (9/10/05) 2 at Toledo (9/10/05) 1 at Toledo (9/10/05)

Tackles Tackles for Loss Sacks

Season Highs 4 at Missouri 1.0 at Eastern Michigan 0.5 v Central Connecticut State **Career Highs** 4 at Missouri (9/15/07) 1.0. 4x - at Eastern Michigan (10/27/07) 1.0. 3x - at Akron (11/24/06)



Career Highs

4 v Central Connecticut State (9/22/07) 0.5 at Eastern Michigan (10/27/07) 1 at Eastern Michigan (10/27/07) 1, at West Virginia (9/1/07) 1, at West Virginia (9/1/07) 2 at Missouri (9/15/07) 32 at Missouri (9/15/07) 45 at Missouri (9/15/07)

Rushing Attempts **Rushing Yards**

Receptions Reception Yards Longest Reception Longest Kick Return Longest Punt Return Tackles

Longest Run Blocked Kicks

Kick Offs

Kick Off Yards

Kick Off Average

Season Highs 4 v Akron 177 v Akron 53.0 v Central Connecticut State

Career Highs 4 v Akron (10/6/07) 177 v Akron (10/6/07) 53.0 v Central Connecticut State (9/22/07)

Tackles Tackles for Loss

QB Hurries Passes Deflected Passes Defended Kick Returns Longest Kick Return Kick Return Yards



Season Highs

4 v Central Connecticut State

0.5 at Eastern Michigan

1 at Eastern Michigan

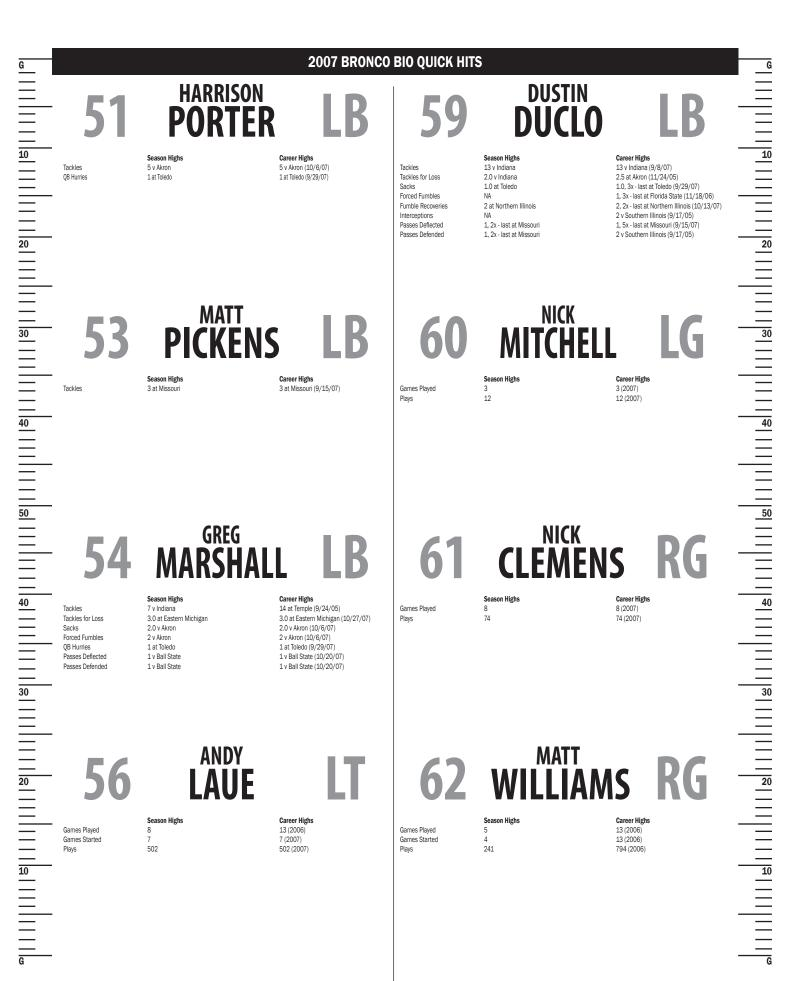
1 at West Virginia

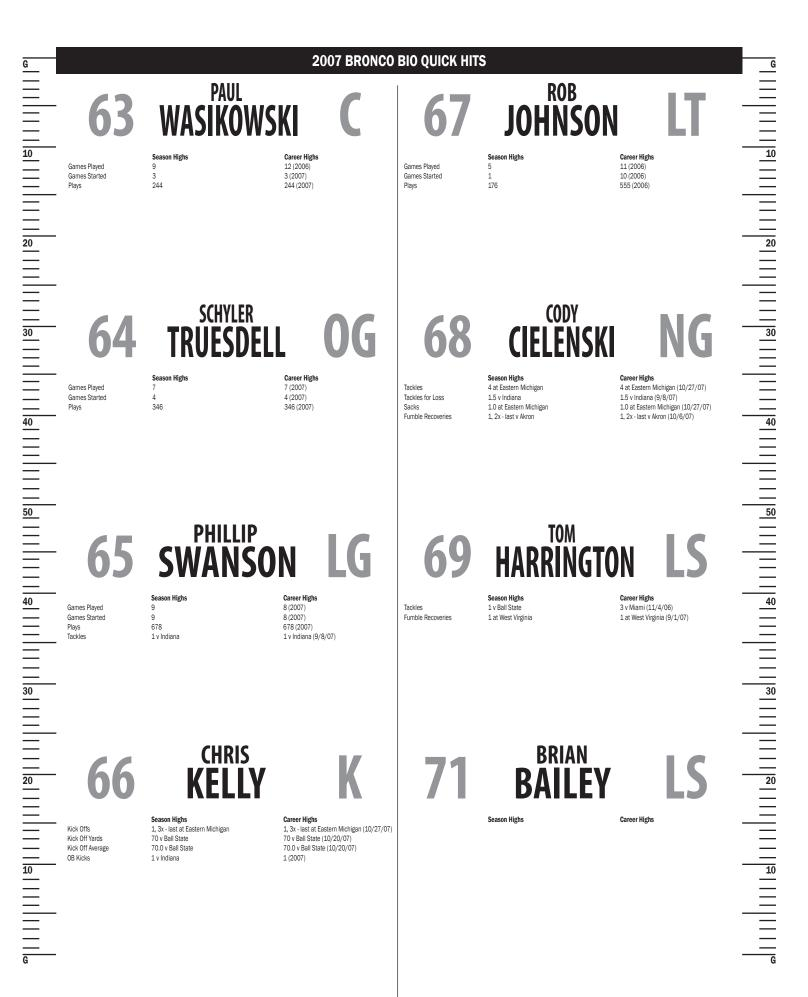
1 at West Virginia

2 at Missouri

32 at Missouri

45 at Missouri





2007 WESTERN MICHIGAN FOOTBALL GAME NOTES

Career Highs

13 (2006)

13 (2006)

852 (2006)

Receptions

Receiving Yards

Receiving TDs

Longest Reception

WEEK 10 • CENTRAL MICHIGAN • NOV. 6 • WALDO STADIUM • ESPN2



82 Season Highs

6 at Missouri 58. 2x - last at Toledo NA 27, 2x - last at Missouri NA NA

Season Highs

4 v Ball State

80 v Ball State

1 v Ball State

50 v Ball State (TD)

- 1. 4x last at Northern Illinois

JORDAN

TF

Career Highs

4 v Ball State (10/20/07)

80 v Ball State (10/20/07)

1 v Ball State (10/20/07)

50 v Ball State (TD) (10/20/07)

9 v Miami (11/4/06) 101 v Miami (11/4/06) 2 v Miami (11/4/06) 1 v Miami (11/4/06)





Career Highs

1 (2007) 15 (2007)

Tackles

QB Hurries

Fumble Recoveries

2007 BRONCO BIO QUICK HITS

Season Highs 4 at Northern Illinois 95 at Northern Illinois 1 v Akron 77 at Northern Illinois

Season Highs

1 at Toledo

1 at Toledo

3 v Central Connecticut State

JUAN NUNEZ

FERNAND

KASHAMA

3 v Central Connecticut State (9/22/07) 1 at Toledo (9/29/07) 1 at Toledo (9/29/07)

Career Highs 4 at Northern Illinois (10/13/07)

95 at Northern Illinois (10/13/07) 1 v Akron (10/6/07) 77 at Northern Illinois (10/13/07)



JAMES

ANTHONY

PARKER

Season Highs

Season Highs

9

718

1 15

Games Played

Games Played

Games Started

Plays

Plays

Receptions Receiving Yards Receiving TDs Longest Reception

Games Played Games Started Plavs

Games Plaved

Games Started

Plays

5 NA 37

Season Highs

STEVE ELLINGSEN

ROBBIE

KRUTILI A

Season Highs

8

8

652

Career Highs 8 (2006) 3 (2x, last - 2006) 311 (2006)





Career Highs

Receptions

Receiving TDs

Receiving Yards

Longest Reception

MATT **STEVENS**

Receptions . Receiving Yards Receiving TDs Longest Reception Tackles

10 10 20

Season Highs 1 at Eastern Michigan 7 at Eastern Michigan NA 7 at Eastern Michigan NA

Career Highs

2 at Ball State (10/21/06) 27 at Ball State (10/21/06) 1 v Northern Illinois (10/14/06) 18 at Ball State (10/21/06) 1 at Florida State (11/18/06)

Season Highs 1, 7x - last at Eastern Michigan 1 v Indiana 15 at Toledo

15 at Toledo

Career Highs

1, 7x - last at Eastern Michigan (10/27/07) 1 v Indiana (9/8/07) 15 at Toledo (9/29/07) 15 at Toledo (9/29/07)

Kickoff Returns Kickoff Return Yards Longest Kickoff Return

Season Highs 1 at Missouri 13 at Missouri 13 at Missouri

JOEL

WORKMAN

KELLY

MARTIN

SCHULTZ

Career Highs 1 at Missouri 13 at Missouri (9/15/07) 13 at Missouri (9/15/07)

Tackles
Tackles for Loss
Sacks
Forced Fumbles
Fumble Recoveries
QB Hurries
Interceptions
Interception Return
Longest Interception
Passes Deflected
Passes Defended

Tackles

Tackles

ZACH DAVIDSON Season Highs Career Highs

GRANT

ANTHONY

MIDDLETON

9, 2x - last at Eastern Michigan 3.0 v Indiana 1.0. 2x - last at Northern Illinois NA

NA 1 at Toledo NA NA NA NA NA

Yards

Return

3.0 v Indiana (9/8/07) 2.5 v Cincinnati (1/6/07) 1, 3x - last v Cincinnati (1/6/07) 1, 2x - last v Cincinnati (1/6/07) 2 v Cincinnati (1/6/07) 1, 2x - last v Central Michigan (11/12/05) 31 v Kent State (10/29/05) 31 v Kent State (TD) (10/29/05) 1 at Central Michigan (11/10/06)

Receptions

Receiving Yards Longest Reception

Season Highs 1 at Missouri 6 at Missouri 6 at Missouri

Career Highs 2 2x - last at Indiana (9/2/06) 17 at Indiana (9/2/06) 11 at Indiana (9/2/06)



Career Highs 2. 2x - last at Eastern Michigan (10/27/07)

Receptions Receiving Yards Receiving TDs Longest Reception Longest Kick Return Tackles

Season Highs 3 v Central Connecticut State 18 v Central Connecticut State 1 v Central Connecticut State 12 v Central Connecticut State NA NA

Career Highs 3, 2x - last v Central Connecticut State (9/22/07) 31 at Ball State (10/21/06) 1, 4x - last v Central Connecticut State (9/22/07)

31 at Ball State (10/21/06) 7 at Indiana (9/2/06) 1 at Akron (11/24/06)



KEVIN

Career Highs 2 v Central Connecticut State (9/22/07)

_____ _____

G

93 Tackles Tackles for Loss Sacks

G

98

Tackles Tackles for Loss Sacks Blocked Kicks Forced Fumbles Passes Deflected Passes Defended

Season Highs 5 v Akron 1.5 at Eastern Michigan 0.5 v Central Connecticut State NA

1. 2x - last at Northern Illinois 1, 2x - last v Akron 1, 2x - last v Akron

JOHN

RUSSELL

CORY

FLOM

NICK VARCADIPANE

Season Highs

NA

NA

2 v Central Connecticut State

Career Highs

3 at Ball State (10/21/06)

1.0 at Ball State (10/21/06)

1.0 at Ball State (10/21/06)

Career Highs 8 at Central Michigan (11/10/06) 1.5,2x - last at Eastern Michigan (10/27/07) 1.0 v Toledo (9/9/06) 2 at Indiana (9/2/06) 1, 3x - last at Northern Illinois (10/13/07) 1, 4x - last v Akron (10/6/07) 1, 4x - last v Akron (10/6/07)

NG

Tackles Tackles for Loss Sacks Interceptions QB Hurries Passes Deflected Passes Defended Fumble Recoveries Blocked Kicks

Season Highs 5 at Northern Illinois 1.0, 2x - last at Northern Illinois 0.5. 2x - last v Ball State NA NA 1, 2x - Indiana 1, 2x - Indiana NA NA

Career Highs

9, 3x - last at Bowling Green (10/22/05) 2.5 v Buffalo (10/1/05) 2.0 v Buffalo (10/1/05) 1 v Central Michigan (11/10/05) 1, 3x - last at Ball State (10/21/06) 1, 6x - last v Indiana (9/8/07) 1, 6x - last v Indiana (9/8/07) 1 v Miami (11/4/06) 1, 3x - last v Eastern Michigan (10/28/06)

WESTERN MICHIGAN FOOTBALL - THE LAST TIME ...

Punt Return (downfield), Touchdown:

WMU: Greg Jennings (93 yards) vs. Northern Illinois, Oct. 23, 2004 Opponent: Chris Garrett (88 yards) at Ohio, Oct. 7, 2006

Kickoff Return, Touchdown:

WMU: Brandon West (98 yards) vs. Indiana, Sept. 8, 2007 Opponent: Andre Jones (89 yards) vs. Akron, Oct. 6, 2007

Interception Return, Touchdown:

WMU: Boston McCornell (32 yards) vs. Central Connecticut State, Sept. 22, 2007 Opponent: Lawrence Timmons (22 yards) at Florida State, Nov. 18, 2006

Fumble Return. Touchdown:

WMU: Paul Tithof (44 yards) vs. Kent State, Oct. 29, 2005 Opponent: Greg Middleton (44 yards) vs. Indiana, Sept. 8, 2007

Safety

10

20

30

40

50

40

30

20

10

WMU: Boston McCornell at Eastern Michigan, Oct. 27, 2007 Opponent: Ross Kolodziej at Wisconsin, Aug. 31, 2000

Blocked Punt:

WMU: Seth Quivey at Temple (0 yards), Sept. 24, 2005 Opponent: Greg Turner vs. Northern Illinois, Oct. 14, 2006

Blocked Field Goal:

WMU: Cory Flom vs. Akron, Nov. 24, 2006 TD – Cory Flom vs. Temple, Sept. 23, 2006 (returned by Londen Fryar) Opponent: Shawn Lauzon at Marshall, Nov. 20, 2004; TD – Chad Brown (68 yards), Toledo, Oct. 10. 1992

Blocked PAT:

WMU: Nick Varcadipane vs. Eastern Michigan, Nov. 5, 2005 Opponent: T.J. Lang vs. Eastern Michigan, Nov. 5, 2005

PAT Return:

WMU: Louis Delmas vs. Ball State (recovered after Cory Flom blocked kick), Oct. 8, 2005 Opponent: Marlon Llewellyn at Ball State (intercepted Tim Lester pass), Nov. 7, 1998

Shutout:

WMU: Akron (17-0), Nov. 24, 2006 Opponent: Bowling Green (52-0), Nov. 6, 2004

Game-Winning Field Goal:

WMU: Nate Meyer (21 yards, 1:13, 4th) vs. Maimi, Nov. 4, 2006 Opponent: Kevin Lovell (33 yards, 6:11, 4th) vs. Cincinnati, Jan. 6, 2007

200-Yard Rusher:

WMU: Phil Reed (226) vs. Northern Illinois, Oct. 26, 2002 Opponent: P.J. Pope (205) at Bowling Green, Nov. 6, 2004

Overtime Game:

WMU: vs. Ball State (60-57, L - 50T), Oct. 8, 2005

600 Yards Total Offense:

WMU: 638 vs. William & Mary, Sept. 6, 2003 Opponent: 619 at Missouri, Sept. 15, 2007

200-Yard Receiver:

WMU: Greg Jennings (244) vs. Ball State, Oct. 8, 2005 Opponent: Jabari Arthur (223) vs. Akron, Oct. 6, 2007

400-Yard Passer:

WMU: Chad Munson (450) vs. William & Mary, Sept. 6, 2003 Opponent: Walt Church (439) vs. Eastern Michigan, Oct. 17, 1998

Four Touchdowns:

WMU: Greg Jennings (all receiving) vs. Ball State, Oct. 8, 2005 Opponent: Steve Slaton (3 rushing, 1 receiving) at West Virginia, Sept. 1, 2007

ONES TO WATCH

Jim Laney, P, Sr. - Ray Guy Anthony Gebhart, FS, Sr. - NFF; Draddy

We will follow their progress throughout the season on their way to helping WMU towards its ultimate goal of a Mid-American Conference Championship.



	196
'ER)HIO	

	AVG.	LG	50+
NVU	50.7	59	4
U	45.8	71	1
VIZZOU	43.0	48	0
CCSU	45.0	58	1
TOLEDO	46.0	51	1
AKRON	41.3	44	0
UIU	42.8	53	1
BSU	48.7	59	3
EMU	41.8	48	0
CMU			
OWA			
EMPLE			
TOTALS	45.7	71	11

ANTHONY GEBHART **SR., FREE SAFETY** ADDISON, ILL. 5-9 · 190



	ТК	TFL/SK	INT
WVU	10	0.0/0.0	0
IU	6	1.0/0.0	0
MIZZOU	15	0.0/0.0	1
CCSU	7	1.0/0.0	0
TOLED0	4	0.0/0.0	0
AKRON	8	0.0/0.0	0
NIU	6	2.0/0.0	0
BSU	6	1.0/0.0	0
EMU	7	0.0/0.0	0
CMU			
IOWA			
TEMPLE			
TOTALS	69	5.0/0.0	1

2007 PRESEASON HONORS & RANKINGS

Branden Ledbetter

Antwain Allen

E.J. Biggers

(Phil Steele's)

(Athlon Sports)

Mark Bonds

(Phil Steele's)

(Athlon Sports)

(Athlon Sports)

Zach Davidson

(Phil Steele's)

Louis Delmas

(Phil Steele's)

(Athlon Sports)

Londen Frvar

(Phil Steele's)

(Athlon Sports)

Tim Hiller

(Phil Steele's)

Robbie Krutilla

(Phil Steele's)

(Athlon Sports)

(The Sporting News)

James Blair

Bill Cubit

10

20

30

40

50

40

30

20

10

G

No. 40 free safety in the nation (Phil Steele's)

Honorable Mention All-Mid-American Conference

All-Mid-American Conference (The Sporting News)

Best Cover Man (The Sporting News)

First-Team All-Mid-American Conference

Third-Team All-Mid-American Conference

Second-Team All-Mid-American Conference

Second-Team All-Mid-American Conference

Best Coach (The Sporting News)

Third-Team All-Mid-American Conference

First-Team All-Mid-American Conference

First-Team All-Mid-American Conference

Projected Defensive Player of the Year

Best Defensive Player (The Sporting News)

First-Team All-Mid-American Conference

No. 21 free safety in the nation (Phil Steele's)

All-Mid-American Conference (Street & Smith's) First-Team All-Mid-American Conference

No. 34 cornerback in the nation (Phil Steele's) All-Mid-American Conference (Blue Ribbon)

No. 32 quarterback in the nation (Phil Steele's)

Second-Team All-Mid-American Conference

Second-Team All-Mid-American Conference

No. 12 center in the nation (Phil Steele's)

Rimington Trophy Watch List

Outland Trophy Watch List

All-Mid-American Conference (Blue Ribbon)

Third-Team All-Mid-American Conference

All-Mid-American Conference (The Sporting News)

Fourth-Team All-Mid-American Conference (Phil Steele's) All-Mid-American Conference (Blue Ribbon) John Mackey Trophy Watch List

Herb Martin

First-Team All-Mid-American Conference (Athlon Sports)

Jamarko Simmons

Second-Team All-Mid-American Conference (Phil Steele's) Most Physical Receiver (The Sporting News)

Nick Varcadipane

First-Team All-Mid-American Conference (Phil Steele's)

Brandon West

Third-Team All-Mid-American Conference (Phil Steele's) First-Team All-Mid-American Conference (Athlon Sports) All-Mid-American Conference (Blue Ribbon)

Matt Williams

Fourth-Team All-Mid-American Conference (Phil Steele's)

C. J. Wilson

Honorable Mention All-Mid-American Conference (Phil Steele's) Second-Team All-Mid-American Conference (Athlon Sports)

Predicted 2007 Finish (by publication)

Blue Ribbon	3rd-West
Street & Smith's	2nd-West
Sporting News	1st-West
Athlon Sports	2nd-West
Lindy's	2nd-West
Phil Steele's	2nd-West
MAC Report Online	1st-West
MNMA	1st-West

Rookie Rankings - Vandelay Sports

Top-Five MAC Recruits by Position:
TE – Anthony Middleton (1)
DL – Andy Wersel (3)
DB – David Lewis (2)

Top-15 MAC JUCO/Transfers/Prep:

WR - Schneider Julien (1)

Top-25 MAC Freshmen:

TE - Anthony Middleton (14) DE - Andy Wersel (16)

Top-30 MAC Freshmen "Sleepers":

DE - Alvin Almicar (9)

ONES TO WATCH

Robbie Krutilla, C, Sr. - Outland; Rimington Branden Ledbetter, TE, Jr. – John Mackey

We will follow their progress throughout the season on their way to helping WMU towards its ultimate goal of a Mid-American Conference Championship.

ROBBIE **KRUTILLA SR., CENTER** SUMMIT, IL 6-3 · 314

	0
	ER
R	
L	

	GS	GP	PLAYS
WVU	1	1	76
IU	1	1	84
MIZZOU	1	1	85
CCSU		DNP	
TOLED0	1	1	92
AKRON	1	1	90
NIU	1	1	87
BSU	1	1	86
EMU	1	1	50
CMU			
IOWA			
TEMPLE			
TOTALS	8	8	652

BRANDEN LEDBETTER JR., TIGHT END FORT LAUDERDALE, FLA. 6-5 · 230



	REC	YDS	TDs
WVU	3	58	0
IU	4	54	1
MIZZOU	6	52	1
CCSU	1	-3	0
TOLEDO	3	58	1
AKRON	5	56	0
NIU	5	33	1
BSU	0	0	0
EMU	1	21	0
CMU			
IOWA			
TEMPLE			
TOTALS	28	329	4

WESTERN MICHIGAN AT NO. 3 WEST VIRGINIA

WESTERN M NO. WEST VIF Mountaineer	RGINIA (2	1-0)		ar Sta	dium	24 62 • Morga	antown, W. Va.
SCORING Western Mich West Virginia	0	6 14	8 14	7 21	3 13	-	24 62
1ST QUARTER WVU 9:35 WMU 4:12 WVU 2:38 2ND QUARTE WVU 14:01 WVU 4:46 WMU 0:18 3RD QUARTE WVU 9:54 WVU 9:54 WVU 8:39 WMU 5:14 WVU 1:59 4TH QUARTER WVU 8:39 WMU 4:26 WVU 1:24	Jalloh Simmo Siaton R White Siaton Hiller 2 R Slaton White Simmo Slaton	ons 14 50 pa 38 rur 1 run 2 run (58 ru 22 rur 0ns 6 p 1 run 20 ru 34 FG	n (McA (McAt (McAt Ledbe n (McA (McAt Dass fr (McAt (McAt (McAt	H. Ma m Wh Afee ki fee kic etter p Afee ki fee kic Afee k	irtin (k ite (M ck) ck) ass fro ick) ck) eregrin k) ick)	Afee kid ick faile cAfee ki om Hille n (Jones	ed) ick) vr)

TEAM STATISTICS

G

	WMU	WVU
FIRST DOWNS	18	25
RUSHES-YARDS	32-32	45-316
PASSING YARDS	245	226
PASS ATT-COMP-INT	43-26-2	22-13-0
PLAYS-TOTAL YARDS	75-277	67-542
PUNTS-AVG	7-50.7	1-6.0
FUMBLES-LOST	3-1	3-2
PENALTIES-YARDS	15-117	6-34
POSSESSION TIME	32:31	27:29
THIRD DOWN CONV.	8-19	7-10

INDIVIDUAL STATISTICS

RUSHING: WMU-Thompson 8-23; West 12-14; Bonds 2-9; Hiller 4-3; Julien 1-minus 3; Simmons 1-minus 3; Peregrin 3-minus 4. WVU-Slaton 16-109; White 9-97; Devine 7-44; Brown 5-41; Sanders 3-13; Schmitt 3-10; Reynaud 1-2.

PASSING: WMU-Hiller 16-25-2-160; Peregrin 9-17-0-71; H. Martin 1-1-0-14. WVU-White 10-18-0-192; Brown 3-4-0-34.

RECEIVING: WMU-Simmons 14-144; West 4-2; Ledbetter 3-58; H. Martin 3-22; Middleton 1-12; White 1-7. WVU-Reynaud 5-92; Jalloh 3-39; Slaton 2-61; Devine 1-19; Sanders 1-13; Davis 1-2.

ATTENDANCE: 60,563 KICK OFF TIME: 3:30 p.m. END OF GAME: 7:03 p.m. ELAPSED TIME: 3:33 TEMPERATURE: 78 WIND: NNE 4mph WEATHER: Clear





GAME NOTES

• WMU's season opener marked the first Tim Hiller saw the field in a game in 647 days

• WVU, ranked third in the Associated Press Poll is the highest ranked team WMU had faced since 1999 (No. 4 Florida) and 2000 (No. 4 Wisconsin)

• Herb Martin threw first touchdown of career with a 14yard throw to Jamarko Simmons in the opening quarter

 Simmons was on the receiving end of both option passes in WMU's International Bowl and 2007 season opener

 Third career 100-yard receiving for Jamarko Simmons (last since 172 yards against Cincinnati in International Bowl)

• Two interceptions mared the first time Tim Hiller had thrown an interception in a game since Kent State (Oct. 29, 2005)

- · First multi-touchdown game of Simmons' career
- Anthony Gebhart recorded career-high 10 tackles

37 27

WESTERN MICHIGAN VS. INDIANA

WES	INDIANA (2-0) 37 WESTERN MICHIGAN (0-2) 27 Waldo Stadium • Kalamazoo, Mich.						
India	RING ana tern Mich	iigan	10 7	21 0	3 7	3 13	-
1ST	QUARTEF	2					
IU	10:53	Starr 2	1 FG				
WMU	J 3:43	Middle	ton 6	pass f	rom H	liller (J	ones kick)
IU 0:10 Sears 24 pass from Lewis (Starr kick)							
2ND	QUARTE	R					
IU	6:21	Middle	ton 44	1 fumb	le rec	covery	(Starr kick)
IU	3:52	Hardy 2	10 pas	ss fron	ו Lew	is (Sta	rr kick)
IU	0:03	Hardy 2	Hardy 11 pass from Lewis (Starr kick)				
3RD	QUARTE	R					
IU	4:57	Starr 2	4 FG				
IU	4:43	West 9	8 kick	returi	n (Jon	es kicl	K)
4TH	QUARTER	2					
WMU	J 14:55	Simmo	ns 7 p	oass fr	om H	iller (Jo	ones kick)
IU	12:36	Starr 4	8 FG				
WMU	J 8:48	Ledbet	ter 27	pass	from	Hiller p	bass failed)

TEAM STATISTICS

10

G

	IU	WMU
FIRST DOWNS	22	19
RUSHES-YARDS	53-221	30-30
PASSING YARDS	221	354
PASS ATT-COMP-INT	40-20-1	54-29-2
PLAYS-TOTAL YARDS	93-442	84-384
PUNTS-AVG	5-33.8	5-45.8
FUMBLES-LOST	2-0	3-3
PENALTIES-YARDS	11-93	12-111
POSSESSION TIME	32:40	27:20
THIRD DOWN CONV.	8-21	9-19

INDIVIDUAL STATISTICS


RUSHING: IU-Thigpen 22-81; McCray 8-75; Lewis 15-59; Sears 7-7; Team 1-minus 1. WMU-West 12-51; Thompson 3-8; Bonds 2-5; Peregrin 1-1; Burdi 2-minus 11; Hiller 10-minus 24.

PASSING: IU-Lewis 20-40-1-221. WMU-Hiller 28-51-1-343; Peregrin 1-2-1-11; Burdi 0-1-0-0.

RECEIVING: IU-Fisher 9-77; Means 3-51; Hardy 3-27; Bailey 3-26; Sears 2-40. WMU-Simmons 14-158; West 5-83; Ledbetter 4-54; H. Martin 3-37; Julien 2-16; Middleton 1-6.

ATTENDANCE: 32,129 KICK OFF TIME: 8 p.m. END OF GAME: 12:07 a.m. ELAPSED TIME: 4:07 TEMPERATURE: 78 WIND: S 5mph WEATHER: Light Clouds





GAME NOTES

• Attendance: 32,129 - ninth largest in school history.

• First thrown TD for Tim Hiller since Nov. 12th, 2005 against CMU to TE Tony Scheffler with 1:25 to go in second quarter. 665 days since his last TD pass.

• 71-yard punt by Jim Laney (career long)

• 98-yard kickoff return for a TD by Brandon West, first ever kickoff return for TD for West. 4:43 left in 3rd quarter.

• Third consecutive game with 10+ receptions dating back to last years bowl game.

 \bullet West- 212 kickoff return yards. Ranks first all-time at WMU and in MAC.

 \bullet West- 346 all purpose yards. Ranks first all-time at WMU.

 \bullet Simmons- 14 receptions for second straigt week (ties season high)

• Hiller- career highs in completions (28), attempts (51), and passing yards (343)

WESTERN MICHIGAN AT MISSOURI

MISSOURI (3-0) 52 Faurot Field/Memorial Stadium • Columbia, Mo.	
SCORING	
	24
Missouri 14 17 7 14 -	52
1ST QUARTER MU 12:55 Maclin 24 pass from Daniel (Wolfert kick) MU 3:23 Temple 1 run (Wolfert kick) 2ND QUARTER MU 10:43 Maclin 17 run (Wolfert kick) WMU 6:11 Jones 25 FG MU 1:00 Saunders 25 pass from Daniel (Wolfert kick) MU 0:03 Wolfert 47 FG 3RD QUARTER WMU 9:16 Wilson 46 interception return (Jones kick) MU 3:02 Temple 2 run (Wolfert kick) 4TH QUARTER WMU 13:49 Bonds 9 run (Jones kick) WMU 10:50 Ledbetter 27 pass from Hiller (Jones kick) MU 8:19 Daniel 35 run (Wolfert kick) MU 1:33 Patton 18 run (Wolfert kick)	

TEAM STATISTICS

10

G

	WMU	MU
FIRST DOWNS	22	32
RUSHES-YARDS	38-132	36-272
PASSING YARDS	240	347
PASS ATT-COMP-INT	43-30-2	51-30-2
PLAYS-TOTAL YARDS	81-372	87-619
PUNTS-AVG	5-37.8	3-31.7
FUMBLES-LOST	1-1	2-0
PENALTIES-YARDS	9-45	3-15
POSSESSION TIME	33:15	26:45
THIRD DOWN CONV.	3-16	11-17

INDIVIDUAL STATISTICS


RUSHING: WMU-Bonds 14-82; West 19-54; H. Martin 1-8; Thompson 1-6; Hiller 1-minus 18. MU-Temple 16-96; Daniel 5-60; Maclin 6-52; Jackson 3-26; Patton 2-21; Washington 3-12; Rucker 1-5.

PASSING: WMU-Hiller 30-43-2-240. MU-Daniel 27-46-2-328; Patton 3-5-0-19.

RECEIVING: WMU-Simmons 10-98; Ledbetter 6-52; West 4-16; H. Martin 2-31; K. Martin 2-12; Bonds 2-4; Schultz 1-10; Thompson 1-8; Nunez 1-6; Middleton 1-3. MU-Rucker 11-115; Maclin 7-96; Saunders 4-38; Franklin 3-56; Coffman 2-31; Perry 2-11; Jackson 1-0.

ATTENDANCE: 53,480 KICK OFF TIME: 1:08 p.m. END OF GAME: 4:23 a.m. ELAPSED TIME: 3:15 TEMPERATURE: 58 WIND: ESE 6mph WEATHER: Partly Sunny





GAME NOTES

• Fourth ever meeting between Western Michigan and a Big 12 opponent

• Four members of the WMU staff (Cubit, Tabor, Ricker, Blecha) had ties to Missouri

• C.J. Wilson broke WMU record for interception returns for TDs with his third against Mizzou, going 46 yards for the score

• Anthony Gebhart registered a career-high 15 tackles to go along with an interception and two pass break ups

 Gebhart's interception snapped the Tigers' Chase Daniel's streak of passes without a pick at a Big-12 best 254 attempts

 WMU stretched streak of games with at least one take away to 29 games

• Jamarko Simmons has hauled in at least 10 passes in the past four games

WESTERN MICHIGAN VS CENTRAL CONNECTICUT STATE

CENTRAL CONNECTICUT STATE (2-2)14WESTERN MICHIGAN (1-3)51Waldo Stadium • Kalamazoo, Mich.							
SCORING Central Conn.	Stato	0	7	0	7		14
Western Mich		-	-	-	14	-	51
1ST QUARTEF WMU 13:20 WMU 6:15 WMU 5:26 2ND QUARTEI CCSU 14:24 WMU 7:18 WMU 0:02 3RD QUARTEI WMU 1:48 4TH QUARTEF WMU 9:43 WMU 7:36 CCSU 4:38	H. Mari Jones 2 McCorr Hull 3 r West 1 Schultz R Bonds R Thomp	23 FG nell 32 run (Bi 0 run 2 pas 5 run 5 run 17 pa	2 intero ien kic (Jones ss fron (kick f run (Jo ass fro	ceptio k) kick n Hillo ailed ones m Bu	on retu) er (Jon) kick) rdi (Joi	Jones kick) rn (Jones kic es kick) nes kick)	k)
TEAM STATISTICS							

FIRST DOWNS	15	23
RUSHES-YARDS	55-196	36-184
PASSING YARDS	27	205
PASS ATT-COMP-INT	8-3-1	34-24-1
PLAYS-TOTAL YARDS	63-223	70-389
PUNTS-AVG	4-44.8	3-45.0
FUMBLES-LOST	7-4	0-0
PENALTIES-YARDS	2-21	5-46
POSSESSION TIME	32:23	27:37
THIRD DOWN CONV.	9-16	6-12

CCSU

WMU

INDIVIDUAL STATISTICS

20

10

G


RUSHING: CCSU-McKenley 16-57; Norris 8-53; Mallory 5-48; Freeman 14-41; Hull 4-15; Woolfolk 1-6; Holmes 6-minus 10; Colagiovanni 1-minus 14. WMU-Bonds 12-66; West 7-49; Thompson 9-42; Hiller 2-16; Crawford 3-6; Peregrin 1-4; Julien 1-1; Burdi 1-0.

PASSING: CCSU-Holmes 1-4-1-11; Norris 2-4-0-16. WMU-Hiller 17-27-1-140; Peregrin 5-5-0-47; Burdi 2-2-0-18.

RECEIVING: CCSU Colagiovanni 3-27. WMU-West 3-41; Simmons 3-33; Murray 3-27; White 3-26; Nunez 3-23; Schultz 3-18; Julien 3-16; H. Martin 2-24; Ledbetter 1-minus 3.

ATTENDANCE: 15,718 KICK OFF TIME: 7 p.m. END OF GAME: 9:45 p.m. ELAPSED TIME: 2:45 TEMPERATURE: 71 WIND: NNW 7mph WEATHER: Clear





GAME NOTES

• First game that center Robbie Krutilla has not started in his career (snaps streak of 38 straight starts)

• A first quarter fumble by CCSU marks 30 straight games that WMU has had a takeaway

 Thirty two-yard interception return for touchdown by linebacker Boston McCornell marks his first career interception and first pick-six of his career

• WMU's 31-7 lead at halftime is the largest first half lead of the season and most first half points for the Bronco's in 2007

• Western Michigan had scored a combined 24 first half points in the previous three games (14 against West Virginia, seven against Indiana, and three against Missouri)

 Jamelle Murray records his first career reception in the third quarter with a 9-yard catch from Drew Burdi (first career TD pass)

• The Bronco's 51-14 win is the first time WMU has scored 50 or more points since 2003 (56 against William & Mary at Waldo).

WESTERN MICHIGAN AT TOLEDO

WESTERN MICHIGAN (2-3, 1-0) TOLEDO (1-4, 0-2) Glass Bowl • Toledo, Ohio							42 28
SCORING Western Mich Toledo	nigan			15 7		- -	42 28
1ST QUARTERUT11:55Moore 28 pass from Opelt (Steigerwald kick)2ND QUARTERWMU 11:49Ledbetter 33 pass from Hiller (Jones kick)UT7:02Cochran 3 run (Steigerwald kick)WMU 4:46Bonds 2 run (kick failed)WMU 0:48West 6 run (Jones kick)3RD QUARTER							
WMU 10:21 WMU 3:02 UT 1:58 4TH QUARTEI WMU 4:47 UT 1:41	Bonds Parmel R	14 ru e 35 ns 17	n (Jon run (S ' pass	es kick teiger from F	k) wald k Hiller	(Jones k	from H. Martin) ick)

TEAM STATISTICS

	WMU	UT
FIRST DOWNS	30	16
RUSHES-YARDS	58-261	36-224
PASSING YARDS	229	158
PASS ATT-COMP-INT	29-21-1	23-9-1
PLAYS-TOTAL YARDS	87-490	59-382
PUNTS-AVG	4-46.0	6-53.8
FUMBLES-LOST	2-1	2-1
PENALTIES-YARDS	7-80	10-112
POSSESSION TIME	37:48	22:12
THIRD DOWN CONV.	7-16	3-12

INDIVIDUAL STATISTICS

RUSHING: WMU-Bonds 26-143; West 25-102; Thompson 3-9; Hiller 3-9; Team 1-minus 2. UT Parmele 20-130; Collins 9-51; Opelt 2-36; Hawkins 2-21; Cochran 3-minus 14.

PASSING: WMU-Hiller 21-29-1-229. UT Cochran 7-12-0-112; Opelt 2-9-1-46; Lenehan 0-2-0-0.

RECEIVING: WMU-H. Martin 7-71; West 5-51; Simmons 4-34; Ledbetter 3-58; Middleton 1-15; Bonds 1-0. UT-Moore 4-110; Williams 4-30; Hopkins 1-18.

ATTENDANCE: 18,542 KICK OFF TIME: 7:07 p.m. END OF GAME: 10:10 p.m. ELAPSED TIME: 3:03 TEMPERATURE: 67 WIND: E 5 mph WEATHER: Clear





GAME NOTES

WMU defeats Toledo at the Glass Bowl for the first time since 1988

 $\bullet\,$ WMU has two 100-yard rushers in Mark Bonds (143) and Brandon West (102)

- Bonds' 143 yards is a single-game career high
- Bonds eclipses 2,000-yard rushing mark and now ranks eighth all-time at WMU (2,068)

• Branden Ledbetter hauls in 11th-career TD reception to move into a tie for third all-time among WMU tight ends (Mobolaji Afariogun)

- WMU compiles a season-high 490 yards of offense
- WMU scores most points in a MAC road game since Oct. 22, 2005 at Bowling Green (45)
- Herb Martin hauls in a career-best seven reception for a career-matching 71 yards

• Tim Hiller throws three TDs in a game for sixth time in career and has multiple TD passes in a game for the ninth time in his career

WESTERN MICHIGAN VS AKRON

AKRON (3-3, 2-0) 39 WESTERN MICHIGAN (2-4, 1-1) 38 Waldo Stadium • Kalamazoo, Mich. 38								
SCO Akro	RING		10	14	0	15		39
/	tern Mich	idan	10	14 7	•		_	39 38
1105		ligan	10	'	14	1	_	50
1ST	QUARTEF	8						
UA	13:20	Iveljic S	51 FG					
WMU	J 10:53	Jones 2	27 FG					
UA	4:12	Arthur	7 pas	s from	n Jacq	uemai	n (Ivelj	ic kick)
WMU	J 2:02	Nunez	25 ра	ss fro	m Hill	er (Joi	nes kic	k)
2ND	QUARTE	R						
WMU	J 11:36	Simmo	ns 15	pass	from	Hiller	(Jones	kick)
UA	9:36	Arthur	35 pa	ss fro	m Jac	quem	ain (lve	eljic kick)
UA	4:32	William	ns 60	pass f	rom J	avque	main (l	lveljic kick)
3RD	QUARTE	R						
WMU	J 9:29	West 1	run (J	lones	kick)			
WMU	J 4:18	Simmo	ns 13	pass	from	Hiller	(Jones	kick)
4TH QUARTER								
WMU	J 12:25	Bonds	7 run	(Jone	s kick)		
UA	4:54	Arthur	51 pa	ss fro	m Jac	quema	ain (Jor	nes kick)
UA	0:15	Team s	afety			-		
UA	0:00	Jones	89 kic	k retu	rn			

TEAM STATISTICS

10

G

	UA	WMU
FIRST DOWNS	22	27
RUSHES-YARDS	31-112	44-116
PASSING YARDS	389	375
PASS ATT-COMP-INT	41-23-1	40-27-0
PLAYS-TOTAL YARDS	72-501	84-491
PUNTS-AVG	2-48.0	3-41.3
FUMBLES-LOST	5-2	2-2
PENALTIES-YARDS	8-68	8-60
POSSESSION TIME	26:27	33:33
THIRD DOWN CONV.	9-16	7-15

INDIVIDUAL STATISTICS


RUSHING: UA-Williams 14-72; Allen 6-27; Jacquemain 8-13; Tuzze 1-3; Kennedy 1-0; Team 1-minus 3. WMU-Bonds 26-83; West 11-65; Simmons 1-minus 5; Team 1-minus 13; Hiller 5-minus 14.

PASSING: UA-Jacquemain 23-41-1-389. WMU-Hiller 27-40-0-375.

RECEIVING: UA-Arthur 15-223; Williams 3-74; Owen 3-58; Kennedy 1-26; Poindexter 1-8. WMU-Simmons 10-172; Ledbetter 5-56; H. Martin 4-66; Nunez 2-45; Julien 2-17; Bonds 2-5; Middleton 1-10; West 1-4.

ATTENDANCE: 25,610 KICK OFF TIME: 7:06 p.m. END OF GAME: 10:36 p.m. ELAPSED TIME: 3:30 TEMPERATURE: 83 WIND: SW 6 mph WEATHER: Partly Clear





GAME NOTES

 $\bullet\,$ Tim Hiller throws for 375 yards and three TDs - the passing yards are a career high and were the 10th most in a single game at WMU

• Hiller has three 300-yard games in his career; all have come at home and all have come in losses

• Londen Fryar set a school record with six pass break ups, three coming on successive plays with Akron in the red zone

• WMU gave up a kick return for a TD for the first time since Sept. 18, 2004 (Pierre Thomas of Illinois - 99 yards)

• Mark Bonds had 83 yards on the ground to raise his career rushing total to 2,151 yards - 233 yards behind Phil Reed for seventh on the all-time list

- Mario Armstrong became the sixth Bronco to record an interception this season with his first career pick
- Juan Nunez registered his first career TD
- Jamarko Simmons tied his career high in receiving yards with 172

WESTERN MICHIGAN AT NORTHERN ILLINOIS

WESTERN MICHIGAN (3-4, 2-1) NORTHERN ILLINOIS (1-6, 0-3) Huskie Stadium • DeKalb, III.							17 13
SCORING Western Mich Northern Illing	0	3 10	7 3		0 0	-	17 13
1ST QUARTER NIU 12:20 Nendick 22 FG WMU 10:40 Jones 21 FG NIU 5:32 Simon 59 pass from Perez (Nendick kick) 2ND QUARTER WMU 8:13 Bonds 1 run (Jones kick) NIU 4:49 Nendick 28 FG 3RD QUARTER WMU 13:10 Ledbetter 7 pass from Hiller (Jones kick)							
TEAM STATIST	TICS						
WMU NIU FIRST DOWNS 18 12 RUSHES-YARDS 48-170 33-130 PASSING YARDS 226 203 PASS ATT-COMP-INT 29-20-1 26-14-0 PLAYS-TOTAL YARDS 77-396 59-333 PUNTS-AVG 8-38.5 7-40.3 FUMBLES-LOST 1-1 3-2 PENALTIES-YARDS 9-70 4-35 POSSESSION TIME 34:00 26:00 THIRD DOWN CONV. 5-16 1-13							

INDIVIDUAL STATISTICS

RUSHING: WMU-Bonds 27-104; West 15-75; Julien 1-13; Simmons 1-0; Team 1minus 2; Hiller 3-minus 20. NIU-Anderson 29-132; Perez 1-7; Larsen 1-2; Crider 1-0; Morris 1-minus 11.

PASSING: WMU-Hiller 20-29-1-226. NIU-Morris 13-25-0-144; Perez 1-1-0-59.

RECEIVING: WMU-Simmons 5-57; Ledbetter 5-33; Nunez 4-95; Bonds 3-25; West 3-16. NIU-Simon 6-160; Anderson 6-30; Perez 1-10; Beal 1-3.

ATTENDANCE: 23,057 KICK OFF TIME: 3:08 p.m. END OF GAME: 6:11 p.m. ELAPSED TIME: 3:03 TEMPERATURE: 57 WIND: SSW 6 mph WEATHER: Cloudy





GAME NOTES

• WMU captures first win at Northern Illinois for the first time since 1999

 WMU opens MAC West schedule with two-straight road wins for the first time since the inception of divisional play in 1997

• Tim Hiller went over 3,000 yards passing for his career with 226 yards

 Jamarko Simmons has surpassed his receiving yards total from 2006 (668) with 696 yards through seven games

• Matt Stevens made season debut after returning from a knee injury suffered during spring practice

• Mark Bonds recorded WMU's third 100-yard rushing effort of the season; his second of the year and the seventh of his career

• Branden Ledbetter hauled in his 12th career TD reception to move into third all-time among tight ends

• Dustin Duclo matched a career high with two fumble recoveries

WESTERN MICHIGAN VS BALL STATE

BALL STATE (5-3, 3-2) WESTERN MICHIGAN (3-5, 2-2) Waldo Stadium • Kalamazoo, Mich.							27 23
SCORING							
Ball State		0	10	3	14	_	27
Western Michi	gan	3	10	0	10	-	23
1ST QUARTER							
	Jones 4	5 FG					
2ND QUARTER	2						
WMU 13:57	Hiller 1	run (Jo	ones k	ick)			
BSU 11:38	Everett	34 pas	ss fror	n Dav	ris (Ho	gue kick)	
BSU 6:44	Hogue 4	l0 FG					
WMU 1:15	Jones 3	3 FG					
3RD QUARTER	2						
BSU 6:25	Hogue 2	22 FG					
4TH QUARTER							
WMU 10:48	Jones 2	9 FG					
BSU 10:01	Johnsor	n 44 pa	ass fro	om Da	avis (H	ogue kick)	
WMU 9:38	White 5	0 pass	s from	Hiller	(Jone	s kick)	
BSU 1:07	Edmond	ls 1 ru	in (Hog	gue ki	ick)		
TEAM STATIST	ICS						

	BSU	WMU
FIRST DOWNS	19	21
RUSHES-YARDS	24-72	44-196
PASSING YARDS	358	237
PASS ATT-COMP-INT	48-25-0	38-21-3
PLAYS-TOTAL YARDS	72-430	82-433
PUNTS-AVG	10-45.3	7-48.7
FUMBLES-LOST	0-0	1-0
PENALTIES-YARDS	9-74	6-51
POSSESSION TIME	28:25	31:35
THIRD DOWN CONV.	4-16	7-19

INDIVIDUAL STATISTICS

20

10


RUSHING: BSU-Edmonds 9-41; Burch 9-27; Love 1-8; Clancy 1-1; Team 1-minus 1; Davis 3-minus 4. WMU-West 21-171; Bonds 7-21; Thompson 4-14; Julien 1-3; Simmons 1-2; Hiller 10-minus 15.

PASSING: BSU-Davis 25-48-0-358; Hiller 21-38-3-237.

RECEIVING: BSU-Love 11-101; Hill 5-82; Johnson 3-110; Edmonds 2-20; Burch 2-8; Everett 1-34; Clancy 1-3. WMU-Simmons 9-110; White 4-80; West 3-18; H. Martin 2-9; Schultz 1-9; Middleton 1-6; Julien 1-5.

ATTENDANCE: 17,892 KICK OFF TIME: 2:06 p.m. END OF GAME: 5:30 p.m. ELAPSED TIME: 3:24 TEMPERATURE: 64 WIND: WSW 19 mph WEATHER: Sunny Clear





GAME NOTES

• Brandon West rushed for a career-high 171 yards lon 21 carries, including a career-long 66-yard run in the second quarter

• Tim Hiller's 34th career TD passes put him in a tie for fifth all-time at Western Michigan

• Mike Jones registered the first multi-field goal game of his career, hitting a career-long 45-yard FG to open the scoring

• Jamarko Simmons registered his fourth 100-yard receiving game of the season and sixth of his career

• WMU's consecutive games with a take away streak ended at 33 games after failing to force a turnover against Ball State

• Jordan White hauled in his first-career TD receptions (50 yards)

 $\bullet\,$ WMU held a team under 100 yards net rushing for the first time in 2007

• Louis Delmas registered his first double-digit tacklet game of this season, leading the team with 10 stops

WESTERN MICHIGAN AT EASTERN MICHIGAN

WESTERN MICHIGAN (3-6, 2-3) EASTERN MICHIGAN (3-6, 2-2) Huskie Stadium • DeKalb, III.							2 19
SCORING Western Michigan Northern Illinois	2 0		0 6	0 10			2 19
1ST QUARTER WMU 0:25 McCornell safety 2ND QUARTER EMU 9:09 Johnson 25 FG 3RD OUARTER							
4TH QUARTER	je 55 run		failed)			
FMII 12.56 Joh	nson 50	F(i					

EMU 12:56Johnson 50 FGEMU 9:26Stone 19 pass from McMahon (Johnson kick)

TEAM STATISTICS

30

20

	WMU	EMU
FIRST DOWNS	13	21
RUSHES-YARDS	23-53	52-255
PASSING YARDS	146	137
PASS ATT-COMP-INT	27-13-3	28-15-1
PLAYS-TOTAL YARDS	50-199	80-392
PUNTS-AVG	6-41.5	5-39.6
FUMBLES-LOST	4-3	0-0
PENALTIES-YARDS	4-40	8-60
POSSESSION TIME	19:31	40:29
THIRD DOWN CONV.	2-10	9-19

INDIVIDUAL STATISTICS

RUSHING: WMU-West 10-37; Bonds 8-24; Simmons 1-8; Hiller 2-minus 7; Peregrin 2-minus 9. EMU-Walker 33-151; Gage 2-66; Schmitt 6-52; White 2-minus 3; Team 2-minus 5; McMahon 7-minus 6.

PASSING: WMU-Hiller 10-18-2-117; Peregrin 3-9-1-29. EMU-McMahon 8-17-1-74; Schmitt 7-11-0-63.

RECEIVING: WMU-Simmons 6-59; H. Martin 2-31; Julien 2-3; Ledbetter 1-21; Stevens 1-7; Middleton 1-5. EMU-Stone 5-70; T. Jones 2-22; J. Jones 2-14; Bohnet 2-13; Lewis 2-6; Walker 1-7; White 1-5.

ATTENDANCE: 7,002 KICK OFF TIME: 3:38 p.m. END OF GAME: 6:28 p.m. ELAPSED TIME: 2:50 TEMPERATURE: 50 WIND: WNW 15 mph WEATHER: Showers





GAME NOTES

· Scott Gajos made first-career start at safety

Matt Stevens came back from knee injury to record first reception of the season

• Jamarko Simmons' sixth reception of the game gave him 75 on the season, which is third all-time at WMU in a season

• Boston McCornell recorded a career-high 12 tackles and WMU's first safety since Oct. 29, 2005 (Louis Delmas vs. Kent State)

Anthony Gebhart had a career-long kick off return of 32 yards and finished the game with a career high in return yards (51)

• Louis Delmas recorded his first interception of the season and the eighth of his career; his last pick also came against Eastern Michigan (Oct. 28, 2007) at Waldo Stadium

This was WMU's first loss to EMU since 2004

WESTERN MICHIGAN COMBINED STATISTICS

Western Michigan Combined Team Statistics (as of Oct 27, 2007) All games

RECORD		-						ERA			HOME	AWAY				EUTR	
ALL GAI							-	-6-			(1-3-0)	(2-3-	-		•	0-0-	-
CONFERI							•	-3-			(0-2-0)	(2-1-	-		-	0-0-	
NON-COI	NF:	ERE	NCI	Ξ	•••	•	(1	-3-	0)		(1-1-0)	(0-2-	-0)		((0-0-0	0)
DATE		ONEN	-			W/1		SCORE		TTEND	TEAM STATISTI				MU		OPI
Sep 01, 2007 at								24-62		60563	FIRST DOWNS				.91		184
9/8/2007		DIANA	-			1	L	27-32	7	32129	Rushing				72		8
Sep 15, 2007 at	Mis	sour	i Tig	jers		1	L	24-52	2	53480	Passing			1	.11		82
9/22/2007	CEN	ITRAL	CONN	I. STA	TE	W		51-14	1 :	15718	-				8		1'
		EDO				W		42-28		18542	RUSHING YARDA				.74		179
	AKF							38-39		25610		d rushing			37		207
*Oct 13, 2007 at				linois		W		17-13		23057		rushing			263		27
		L ST					L	23-27		17892 7002		empts Rush			353		36
*Oct 27, 2007 at	Eas	scern	MICI	iigan			6	2-19	,	7002	-	Game		130	3.3).4		4.9
				Loss		Avg		-	-		TDs Rushing				12		19
											PASSING YARDA				257		206
WEST, Brandon		132			618	4.7	3		68		-	t				287-3	
BONDS, Mark		124			537	4.3	6		59		-	Pass			5.7		7.3
THOMPSON, G.	9 9	28	104		102 14	3.6 3.5	1 0		11 1		-	Catch		250).7		13.0
JULIEN, S. MARTIN, Herb		-	17	3	14	3.5			0			Game			17		229.0
CRAWFORD, Bobby		3		0	6	2.0	0				TOTAL OFFENSE				17		3864
SIMMONS, J.	9		10	8	2	0.4			0						590		652
PEREGRIN, T.						-1.1		-				Play			5.0		5.9
BURDI, Drew	2	3	0		-11	-3.7	0		-5		-	Game		381			429.3
ГЕАМ	4	4	0			-6.0			-6		KICK RETURNS:			13-10			3-87
HILLER, Tim	9	42	67	137	-70	-1.7	2	12	-7	.8	PUNT RETURNS:			17-1	.65	2	6-24
Iotal				263		3.3			130		INT RETURNS:	#-YARDS		7-1	.68	:	15-8
Opponents	9	365	2071	273	1798	4.9	19	58	199	.8	FUMBLES-LOST.			17-			24-1
									_		PENALTIES-YAR			75-6			1-51
PASSING (ΞP			-					-	Avg/G	PUNTS-AVG			18-44			-41.9
				90-300						229.7	TIME OF POSSE 3RD-DOWN CONV			30: 54/1			29:12 1/14
HILLER, Tim PEREGRIN, T.				18-33		54.5				31.6	4TH-DOWN CONV			12/		0.	5/14
		227.		2-3-		66.7				9.0	IIII DONN CONV			14/			2/1
MARTIN, Herb		547.		1-1-		100.0				1.6	INTERCEPTIONS	No. Yds	Avg	TD I	long		
Total	9	126.	61 21	1-337	-15	62.6	2257	17	77	250.8			-		-		
RECEIVING (No.	Yds	Avg	TD	Long i	Avg/0	;			DORCELY, Andy ARMSTRONG, M. WILSON, C.J.	1 7	5.0 7.0 46.0	0	5 7 46		
SIMMONS, J.	9	75	865	11.5	6		96.1				GEBHART, A.	1 24	24.0	0	24		
LEDBETTER, B.	9		329	11.8			36.6				FRYAR, Londen		53.0		53		
WEST, Brandon	9		231	8.2		41					MCCORNELL, B.		32.0		32		
MARTIN, Herb	9			11.6			32.3				Total				53		
NUNEZ, Juan JULIEN, S.	7 9		169 77	16.9 7.7			24.1				Opponents	15 80	5.3	0	23		
WHITE, Jordan	6			14.1			18.8				PUNTING	No. Yds	Ava	Lonc	r TB	FC I	20 B
BONDS, Mark				4.2		14							-	-			
		7		8.1		15	6.3				LANEY, Jim	45 2055	45.7	71	. 7	4	8
SCHULTZ, Keith	9	6	43	7.2	1	12	4.8	3			JONES, Mike	2 51	25.5	30) 0	0	2
MURRAY, Jamelle		3	27	9.0		17	6.8				HILLER, Tim		17.0	17		-	1
THOMPSON, G.			8			8					Total				. 7		TT
STEVENS, Matt							2.3				Opponents	43 1801	41.9	62	2 5	5 3	14
MARTIN, Kelly Iotal												No V-	3	TT -	077		
Opponents											PUNT RETURNS						
					-						JULIEN, S.	17 165	9.7	0	39		
FIELD GOALS P																	
JONES, Mike																	
						PATs		1			KICK RETURNS						
SCORING				ck	Rush	RCV Pa	ass	DXP S		Points	WEST Brandon	30 808	26.9	1	98		
JONES, Mike										50	JULIEN, S. GEBHART, A. SOSNOVICH, G. DELMAS, Louis WORKMAN, Joel	3 69	23.0	õ	32		
STMMONS	6	0-0	0)-0						36	SOSNOVICH, G.	3 66	22.0	0	32		
BONDS, Mark	6	0-0	C			0				36	DELMAS, Louis	2 61	30.5	0	49		
WEST, Brandon	5	0-0	C			0				30	WORKMAN, Joel	1 13	13.0	0	13		
LEDBETTER, B.	4	0-0	C			1 (Tota1	43 1085	25.2	1	98		
HILLER, Tim	2	0-0	C			0					Opponents	43 877	20.4	1	89		
SCHULTZ, Keith						1							_	_			
MCCORNELL, B.	1	0-0	0			0				8	ALL PURPOSE						
MIDDLETON, A.						0					WEST Brandon						
THOMPSON, G. NUNEZ, Juan	1	0-0 0-0)-0)-0		0					WEST, Brandon SIMMONS, J.					0 16	
JUNES, JUdil						0 0				6	BONDS, Mark	J ∠ 0 527	34	0	0	0 5	71
	1	0-0															
MURRAY, Jamelle WILSON, C.J.)-0)-0		0					LEDBETTER, B.	9 0	329	õ	õ	0 3	29

G

WESTERN MICHIGAN DEFENSIVE STATISTICS

Western Michigan Overall Defensive Statistics (as of Oct 27, 2007) All games

					,	Tackles		-Sacks-	lPas	s Def-		-Fumble	s-l	Blkd	
1	DEI	FENSIVE LEADERS	GP	•		Total						Rcv-Yds			Saf
	 43	MCCORNELL, Boston	 9	32		 71	6.5-20	1.5-9	1-32	2	2		2		1
		GEBHART, Anthony	9	39	30	69	5.0-13	,	1-24	3	-		-		-
		DUCLO, Dustin	9	33	27	60	4.5-14	1.0-10	•	2		2-0			
		WILSON, C.J.	9	25	28	53	3.0-6		1-46	4			2		
		FRYAR, Londen	9	29	20	49	2.0-4		1-53	13		1-0			
		DELMAS, Louis	7	31	12	43	2.0-4	•	1-1	1	1	•	•	•	•
9	90	DAVIDSON, Zach	8	17	20	37	8.5-31	2.5-16			2				
2	1	BIGGERS, E.J.	9	23	8	31	1.0-3			5		2-0	1		
!	54	MARSHALL, Greg	9	13	16	29	9.0-51	5.0-42		1	1		3		
		VARCADIPANE, Nick	9	10	16	26	3.0-7	1.0-5		2		•		•	•
9	98	FLOM, Cory	9	10	15	25	4.0-10	0.5-3		2			2		
		CIELENSKI, Cody	9	14	9	23	4.0-14	1.5-10			•	2-0		•	•
!	51	PORTER, Harrison	9	6	16	22					1				
		SOSNOVICH, Garrett	9	8	8	16	0.5-0	•	•	1	1	•	•	•	
	33	ARMSTRONG, Mario	8	6	9	15			1-7			1-0			
		BRASKA, Justin	9	6	8	14	2.0-20	1.0-10			1	•			
	35	PRITCHARD, Austin	1	5	6	11									
9	96	BERGHUIS, Mark	4	6	5	11	2.5-9	0.5-6				•	1		
2	19	ROBINSON, Cornelius	9	3	6	9									
2	15	DORCELY, Andy	7	6	2	8			1-5	1		•			
		KASHAMA, Fernand	8	2	5	7					1	1-0			
9	91	NEMETH, Grant	7	3	4	7						•			
	46	STEPHEN, Desman	5	3	3	6									
:	29	GAJOS, Scott	9	3	3	6	0.5-5	0.5-5				1-0			
!	53	PICKENS, Matt	7	2	2	4						•			
:	2	WEST, Brandon	9	3	1	4									
		THOMPSON, Glenis	9	2	1	3		•	•			•			
9	93	RUSSELL, John	4	2		2									
9	92	CYRILLE, Kevin	3		2	2									
2	17	JONES, Mike	8	1	1	2									
:	27	SIMMONS, Jamarko	9	2		2		•	•			•			
	3	HILLER, Tim	9	2		2		•	•			•			
	7	MARTIN, Herb	9	1		1									
1	11	JULIEN, Schneider	9	1		1		•	•			•			
:	21	ALLEN, Antwain	2		1	1									
	40	ELSWORTH, Kirk	3	1		1		•	•			•			
(65	SWANSON, Phillip	9	1		1									
:	25	LEWIS, David	4	1		1	•								
:	23	SAAD, Nic	9		1	1									
	39	LANEY, Jim	9	1		1									
(69	HARRINGTON, Tom	9	1		1	•		•	•		1-0			
		Total	9	354	324	678	58-211	15-110	7-168	37	10	11-0	11		1
		Opponents	9	404	340	744	55-250	25-158	15-80	34	5	12-49	13		1

G

Western Michigan Red-Zone Results (as of Oct 27, 2007) All games

Western Michigan Inside Opponent Red-Zone

			Times	Times	Total		Rush	Pass	FGs	Fa	ailed	to sco	ore ins	ide RZ	
Date	Opponent	Score	In RZ S	Scored	Pts	TDs	TDs	TDs	Made	FGA 1	Downs	Int	Fumb	Half	Game
Sep 01	at West Virginia L	24-62	4	4	24	3	1	2	1	0	0	0	0	0	0
9/8/2007	Indiana L	27-37	3	2	14	2	0	2	0	0	1	0	0	0	0
Sep 15	at Missouri Tigers L	24-52	4	2	10	1	1	0	1	0	2	0	0	0	0
9/22/200	Central Conn. State W	51-14	7	7	44	6	3	3	1	0	0	0	0	0	0
*09/29/07	at TOLEDO W	42-28	5	5	35	5	3	2	0	0	0	0	0	0	0
*10/6/200	AKRON L	38-39	7	5	31	4	2	2	1	0	1	0	1	0	0
*Oct 13	at Northern Illinois W	17-13	4	3	17	2	1	1	1	1	0	0	0	0	0
*10/20/20	Ball State L	23-27	3	3	13	1	1	0	2	0	0	0	0	0	0
*Oct 27	at Eastern Michigan L	2-19	1	0	0	0	0	0	0	0	0	0	1	0	0
	Totals		38	31	188	24	12	12	7	1	4	0	2	0	0
	31 of 38 (81.6%)														

Opponents Inside Western Michigan Red-Zone

			Times				Rush	Pass	FGs	F					
Date	Opponent	Score	In RZ S	Scored	Pts	TDs	TDs	TDs	Made	FGA 1	Downs	Int	Fumb	Half	Game
Sep 01	at West Virginia L	24-62	5	5	34	5	4	1	0	0	 0	0	0	0	0
9/8/2007	Indiana L	27-37	6	4	20	2	0	2	2	1	1	0	0	0	0
Sep 15	at Missouri Tigers L	24-52	4	4	28	4	4	0	0	0	0	0	0	0	0
9/22/200	Central Conn. State W	51-14	3	2	14	2	2	0	0	0	1	0	0	0	0
*09/29/07	at TOLEDO W	42-28	3	2	14	2	2	0	0	0	0	1	0	0	0
*10/6/200	AKRON L	38-39	4	2	10	1	0	1	1	0	2	0	0	0	0
*Oct 13	at Northern Illinois W	17-13	3	2	6	0	0	0	2	1	0	0	0	0	0
*10/20/20	Ball State L	23-27	3	3	13	1	1	0	2	0	0	0	0	0	0
*Oct 27	at Eastern Michigan L	2-19	3	2	10	1	0	1	1	1	0	0	0	0	0
	Totals		34	 26	149	18	13	5	8	3	4	1	0	0	
	26 of 34 (76.5%)														

WESTERN MICHIGAN BY-QUARTER STATISTICS

Western Michigan By-Quarter Statistics (as of Oct 27, 2007) All games

G

3rd-Down Conversions

Date	Opponent	Score	Overal	11	1st	Qtr	2nd	Qtr	3rd	Qtr	4th	Qtr	OT	Qtr
Sep 01	at West Virginia L	24-62	8-19 4	42.1%	1-4	25.0%	3-6	50.0%	3-5	60.0%	1-4	25.0%		
9/8/2007	Indiana L	27-37	9-19 4	47.4%	3-5	60.0%	1-4	25.0%	1-3	33.3%	4-7	57.1%		
Sep 15	at Missouri Tigers L	24-52	3-16 1	18.8%	1-4	25.0%	1-4	25.0%	1-4	25.0%	0-4	0.0%		
9/22/200	Central Conn. State W	51-14	6-12 5	50.0%	2-4	50.0%	1-3	33.3%	2-2	100.0%	1-3	33.3%		
*09/29/07	at TOLEDO W	42-28	7-16 4	43.8%	0-4	0.0%	3-4	75.0%	3-5	60.0%	1-3	33.3%		
*10/6/200	AKRON L	38-39	7-15 4	46.7%	2-4	50.0%	1-4	25.0%	3-3	100.0%	1-4	25.0%		
*Oct 13	at Northern Illinois W	17-13	5-16 3	31.2%	0-4	0.0%	1-3	33.3%	3-4	75.0%	1-5	20.0%		
*10/20/20	Ball State L	23-27	7-19 3	36.8%	3-6	50.0%	0-3	0.0%	2-4	50.0%	2-6	33.3%		
*Oct 27	at Eastern Michigan L	2-19	2-10 2	20.0%	0-1	0.0%	1-3	33.3%	1-5	20.0%	0-1	0.0%		
	Western Michigan		54-142 3		12-36		12-34	35.3%			11-37	29.7%	0-0	0.0%
	Opponents		61-140 4	43.6%	13-36	36.1%	20-38	52.6%	12-33	36.4%	16-33	48.5%	0-0	0.0%

4th-Down	Conversions
----------	-------------

Date	Opponent	Score	Ove	rall	1st	Qtr	2nd	Qtr	3rd	Qtr	4th	Qtr	OT	Qtr
Sep 01	at West Virginia L	24-62	1-1	100.0%	0-0	0.0%	1-1	100.0%	0-0	0.0%	0-0	0.0%		
9/8/2007	Indiana L	27-37	2-4	50.0%	1-1	100.0%	1-1	100.0%	0-0	0.0%	0-2	0.0%		
Sep 15	at Missouri Tigers L	24-52	3-5	60.0%	0-0	0.0%	1-2	50.0%	0-0	0.0%	2-3	66.7%		
9/22/200	Central Conn. State W	51-14	2-2	100.0%	0-0	0.0%	1-1	100.0%	0-0	0.0%	1-1	100.0%		
*09/29/07	at TOLEDO W	42-28	2-3	66.7%	1-1	100.0%	0-0	0.0%	1-2	50.0%	0-0	0.0%		
*10/6/200	AKRON L	38-39	0-3	0.0%	0-0	0.0%	0-2	0.0%	0-0	0.0%	0-1	0.0%		
*Oct 13	at Northern Illinois W	17-13	0-0	0.0%	0-0	0.0%	0-0	0.0%	0-0	0.0%	0-0	0.0%		
*10/20/20	Ball State L	23-27	2-2	100.0%	0-0	0.0%	1-1	100.0%	0-0	0.0%	1-1	100.0%		
*Oct 27	at Eastern Michigan L	2-19	0-0	0.0%	0-0	0.0%	0-0	0.0%	0-0	0.0%	0-0	0.0%		
	Western Michigan		12-20		2-2	100.0%	5-8	62.5%	1-2	50.0%	4-8	50.0%	0-0	0.0%
	Opponents		5-14	35.7%	4-5	80.0%	1-2	50.0%	0-2	0.0%	0-5	0.0%	0-0	0.0%

Date	Opponent	Score	Overall	1st Qtr	2nd Qtr	3rd Qtr	4th Qtr	OT Qtr
Sep 01	at West Virginia L	24-62	32:31	9:09	9:59	7:55	5:28	
9/8/2007	IndianaL	27-37	27:20	7:51	7:45	5:11	6:33	
Sep 15	at Missouri Tigers L	24-52	33:15	8:49	9:51	8:15	6:20	
9/22/200	Central Conn. State W	51-14	27:37	5:18	7:03	6:10	9:06	
*09/29/07	at TOLEDO W	42-28	37:48	9:58	8:01	10:30	9:19	
*10/6/200	AKRON L	38-39	33:33	7:25	10:34	8:07	7:27	
*Oct 13	at Northern Illinois W	17-13	34:00	6:09	7:29	11:02	9:20	
*10/20/20	Ball State L	23-27	31:35	9:59	5:21	8:06	8:09	
*Oct 27	at Eastern Michigan L	2-19	19:31	5:07	4:28	7:37	2:19	
	Western Michigan	Total	277:10	69:45	70:31	72:53	64:01	0:00
	-	Avg.	30:47	7:45	7:50	8:05	7:06	0:00
	Opponents	Total	262:50	65:15	64:29	62:07	70:59	0:00
		Avg.	29:12	7:15	7:09	6:54	7:53	0:00

Time of Possession

WESTERN MICHIGAN SUPERLATIVE STATISTICS

Western Michigan Game Superlatives (as of Oct 27, 2007) All games

G

INDIVIDUAL GAME HIGHS

Rushes	27	BONDS, Mark at Northern Illinois (Oct 13, 2007)
Yards Rushing	171	WEST, Brandon vs Ball State (10/20/2007)
TD Rushes	2	BONDS, Mark at TOLEDO (09/29/07)
Long Rush	66	WEST, Brandon vs Ball State (10/20/2007)
Pass attempts	51	HILLER, Tim vs Indiana (9/8/2007)
Pass completions	30	HILLER, Tim at Missouri Tigers (Sep 15, 2007)
Yards Passing	375	HILLER, Tim vs AKRON (10/6/2007)
TD Passes	3	HILLER, Tim vs Indiana (9/8/2007)
		HILLER, Tim at TOLEDO (09/29/07)
		HILLER, Tim vs AKRON (10/6/2007)
Long Pass	77	HILLER, Tim at Northern Illinois (Oct 13, 2007)
Receptions	14	SIMMONS, Jamarko at West Virginia (Sep 01, 2007)
		SIMMONS, Jamarko vs Indiana (9/8/2007)
Yards Receiving	172	SIMMONS, Jamarko vs AKRON (10/6/2007)
TD Receptions	2	SIMMONS, Jamarko at West Virginia (Sep 01, 2007)
····		SIMMONS, Jamarko vs AKRON (10/6/2007)
Long Reception	77	NUNEZ, Juan at Northern Illinois (Oct 13, 2007)
Field Goals	3	JONES, Mike vs Ball State (10/20/2007)
Long Field Goal	45	JONES, Mike vs Ball State (10/20/2007)
Punts	7	LANEY, Jim at West Virginia (Sep 01, 2007)
		LANEY, Jim vs Ball State (10/20/2007)
Punting Avg	50.7	LANEY, Jim at West Virginia (Sep 01, 2007)
Long Punt	71	LANEY, Jim vs Indiana (9/8/2007)
Long Punt Return	39	JULIEN, Schneider at TOLEDO (09/29/07)
Long Kickoff Return.	98	WEST, Brandon vs Indiana (9/8/2007)
Tackles	15	GEBHART, Anthony at Missouri Tigers (Sep 15, 2007)
Sacks	2.0	MARSHALL, Greg vs AKRON (10/6/2007)
Tackles For Loss	3.0	DAVIDSON, Zach vs Indiana (9/8/2007)
		MARSHALL, Greg at Eastern Michigan (Oct 27, 2007)
Interceptions	1	DORCELY, Andy vs Indiana (9/8/2007)
		WILSON, C.J. at Missouri Tigers (Sep 15, 2007)
		GEBHART, Anthony at Missouri Tigers (Sep 15, 2007)
		MCCORNELL, Boston vs Central Conn. State (9/22/2007)
		FRYAR, Londen at TOLEDO (09/29/07)
		ARMSTRONG, Mario vs AKRON (10/6/2007)
		DELMAS, Louis at Eastern Michigan (Oct 27, 2007)

Western Michigan Game Superlatives (as of Oct 30, 2007) All games

TEAM GAME HIGHS

Rushes 58 at TOLEDO (09/29/0)7)
Yards Rushing 261 at TOLEDO (09/29/0	
Yards Per Rush 5.1 vs Central Conn. S	,
TD Rushes 3 vs Central Conn. S	State (9/22/2007)
at TOLEDO (09/29/0)7)
Pass attempts 54 vs Indiana (9/8/20)07)
Pass completions 30 at Missouri Tigers	(Sep 15, 2007)
Yards Passing 375 vs AKRON (10/6/200)7)
Yards Per Pass 9.4 vs AKRON (10/6/200)7)
TD Passes 3 vs Indiana (9/8/20)07)
vs Central Conn. S	State (9/22/2007)
at TOLEDO (09/29/0)7)
vs AKRON (10/6/200)7)
Total Plays)7)
Total Offense 491 vs AKRON (10/6/200)7)
Yards Per Play 5.8 vs AKRON (10/6/200)7)
Points 51 vs Central Conn. S	State (9/22/2007)
Sacks By 3 vs Central Conn. S	State (9/22/2007)
First Downs 30 at TOLEDO (09/29/0)7)
Penalties 15 at West Virginia (Sep 01, 2007)
Penalty Yards 117 at West Virginia (Sep 01, 2007)
Turnovers 6 at Eastern Michiga	an (Oct 27, 2007)
Interceptions By 2 at Missouri Tigers	s (Sep 15, 2007)