WESTERN MICHIGAN UNIVERSITY

12 ALL-AMERICANS • 2 MAC CHAMPIONSHIPS • 2 MAC WEST DIVISION CHAMPIONSHIPS • 3 BOWL APPEARANCES

10

20

30

40

50

40

20 20 10

2007 INTERNATIONAL BOWL

WESTERN MICHIGAN UNIVERSITY BRONCOS (4-7, 2-4) VS. TEMPLE UNIVERSITY OWLS (4-7, 4-3)





November 24, 2007 • Waldo Stadium • 2 p.m. • Season Finale

THE GAME • Western Michigan enters the 2007 season finale looking for its secondstraight win after defeating lowa on the road, 28-19. The Broncos are looking for their third victory in as many seasons over the visting Temple Owls. Temple is also coming off a win and looks to finish its first season in the Mid-American Conference with five league wins. WMU and Temple enter the contest with identical 4-7 overall records and a win for either team gives them momentum heading into the off-season.

TELEVISION • The Bronco football program continues to gain regional and national notoriety through television exposure. Western Michigan is scheduled to play on live television at least six times this season. WMU will air on the ESPN family networks twice at home in 2007 and once on the Big Ten Network.

RADIO • This and all Western Michigan football games will be broadcast live on the Bronco Radio Network and its new flagship station, WZUU - 92.5 FM. Robin Hook (play-by-play) and Monty Porter (analysis) will have the call as they have together for the past nine seasons.

WEB SITE • WMU home football games (not televised by the ESPN family of networks) can be seen live via the official athletics web site (www.wmubroncos.com) by subscribing to Bronco Insider, which can be found on the home page of the site. You are able to listen to each Bronco football game on the Internet by signing up with Yahoo Sports through the link at the bottom of the home page. Live Stats are available for FREE for all Bronco home games by clicking the link atop the home football page.

SERIES IN BRIEF • Western Michigan is 5-0-0 all-time against Temple in the series. The Owls defeated WMU, 49-17, in the series opener in 1986 but later had to forfeit the game due to the use of an ineligible participant. All but one of the Broncos' wins over the Owls have come at Waldo Stadium. The lone road victory was in head coach Bill Cubit's first season, 2005. It was a 19-16 win at Lincoln Financial Field.

THE COACHES • Bill Cubit (Delaware, 1975) begins his third season as the head coach of Western Michigan. He is 19-16 overall (.543), 10-5 at Waldo Stadium (.667), at Western Michigan and led the Broncos to their first bowl game since 1988 last season. Al Golden (Penn State, 1991) has turned the Temple football program around. In just his second season, he took a team that captured one win (over Bowling Green) in 2006 to a team on the verge of finishing with five wins overall and in the MAC. The Owls had a season-long three-game win streak earlier in the year, capturing victories vs. Northern Illinois, at Akron and against MAC East champion Miami.

UP NEXT • The Western Michigan football team will close its 102nd season with the annual team banquet at the Radisson Plaza Hotel in downtown Kalamazoo on Sunday, Dec. 9. The coaching staff will then continue the recruiting process and the public will find out the the Class of 2012 on National Signing Day, which is Wednesday, Feb. 6, 2008.

www.wmubroncos.com

	WESTERN MICHIGAN SCHEDULE/RESULTS						
-	Date	Opponent	Result/Time	e Media	Notes		
	S1	at No. 3 West Virginia	L, 62-24	ESPN+ (CW	(7) Second highest ranked opponent in program history		
	S8	INDIANA	L, 37-27	ESPNU	Indiana is the first Big Ten team to play in Waldo Stadium		
-	S15	at Missouri	L, 24-52		Bill Cubit, Chris Tabor and A.J. Ricker have ties to the Tigers		
	S22	CENTRAL CONNECTICUT STATE	W, 51-14		CCSU will be the first Division I-AA opponent for WMU since 2005		
	S29	at Toledo *	W, 42-28	BCSN (Dela	ay) WMU is winless in the Glass Bowl in the last nine games		
-	00		1 20 20				
	06	AKRON *	L, 39-38	0011	WMU held the Zips to minus 13 yards rushing in 2006		
-	013	at Northern Illinois *	W, 17-13	CSN	The 30 combined points in 2006 were fewest since 1992 meeting (20)		
	020	BALL STATE * (HC)	L, 27-23	CL	WMU suffered its first home loss under Bill Cubit to BSU in 2005		
	027	at Eastern Michigan *	L, 19-2	CL WI	MU rallied from 12 points down in the fourth quarter to win the last meeting		
-	N6	CENTRAL MICHIGAN *	L, 34-31	ESPN2	This will be the first nationally televised game from Waldo Stadium		
	N17	at lowa	W, 28-19	BTN	WMU defeated lowa in the teams' only meeting, 27-21, in 2000		
			,	DIN			
	N24	TEMPLE *	2 p.m.		This is the fifth time in six meetings that will be played in Kalamazoo		
_	* Mid-American Conference game HC - Homecoming BTN - Big Ten Network						
		mes are ET and, along with dates, are subject	ct to change	CL - Comcast Local			
	, Banno cu						
- 1							

BRONCO QUICK FACTS

SCHOOL INFORMATION

Head Coach:

Record at WMU/D-

Football Phone:

Bill Miller

Tim Daoust

Grant Heard

Scott Kavanagh

Peter McCarty

Jake Moreland

Steve Morrison

Bob Stanley

Chris Tabor

Matt Ludeman

Tim Knox

A.J. Ricker

Assistant Coache

10

20

30

40

40 40 30

_____ 20 _____

10

SCHOOL IN ON MATION	
Name:	Western Michigan University
Location:	Kalamazoo, Mich.
Founded:	1903
Enrollment:	24,481
Nickname:	Broncos
Mascot:	Buster Bronco
Colors:	Brown & Gold
Affiliation:	NCAA DIvsion I-A
Conference:	Mid-American Conference (West)
Home Venue:	Waldo Stadium (1939)
Surface/Capacity:	Field Turf/30,200
President:	Dr. John M. Dunn
Director of Athletics:	Kathy Beauregard
Football Administrator:	Monty Porter
Senior Associate A.D.:	Dave Corstange
Faculty Athletic Representativ	/e: Fred Sitkins

COACHING INFORMATION

I/MAC/Overall:	Bill Cubit (Delaware, 1975) 19-16/19-16/13-8/53-34-1 269-387-8620
s:	
	Defensive Coord./Secondary
	Secondary
	Receivers
	Quarterbacks
	Defensive Line
	Tight Ends
	Linebackers/Recruitng Coord.
	Offensive Line
	Running Backs/Special Teams
	Director of Football Operations
	Defensive Graduate Asst.
	Offensive Graduate Asst.

ATHLETIC MEDIA RELATIONS

Director of Media Relations/FB SI	D: Mat Kanan
Office Phone:	269-387-4125
Cell Phone:	269-998-2259
E-Mail:	mat.kanan@wmich.edu
Associate Director:	Matt Holmes
Assistant Director:	Kristin Keirns
Media Relations Office:	Read Fieldhouse
	1903 W. Michigan Ave.
Ка	alamazoo, Mich. 49008-5406
Phone:	269-387-3120
Fax:	269-387-4139
Waldo Stadium Press Box Phone:	269-387-3064/3065
Web Site:	www.wmubroncos.com
Bronco Radio Network:	Robin Hook (Play-by-Play)
	Monty Porter (Analysis)
	WZUU - 92.5 FM (Flagship)
	WRCC - 104.9 FM
	WYVN - 92.7 FM
	WBCH - 100.1 FM/1220 AM
	WTKG - 1230 AM
	WTVB - 1590 AM

MEDIA SERVICES

PRACTICES

Players and coaches are available for interviews after practice, Monday through Thursday. Bill Cubit is available the entire week. Media wishing to conduct interviews should call ahead to the Athletic Media Relations Office (269) 387-4125 and arrive a half-hour before practice ends.

Please observe the following rules when attending practices:

- · Photo journalists must shoot from along the sidelines, keeping a safe distance from players
- Shooting team formations is prohibited
- · Do not record audio from team huddles

CREDENTIALS

Requests for single game and season media credentials should be directed to the WMU Athletic Media Relations Office. Seating in the Waldo Press Box is limited, priority will be given to media on deadline.

PHONE LINES

Visiting commercial radio stations will receive a complimentary phone line (269) 387-2266. To order an additional line, contact Dannie Alexander at (269) 387-3346. A number of phones are available in the press box for reporters filing stories. Phones can be accessed by using a calling card. The press box phone numbers are (269) 387-3064 and 387-3065.

GAME DAY

Media parking lots are located at the top of Oliver Street hill. Look for the lot number on your parking pass. A complimentary pre-game meal will be served by The Radisson Hotel. Photographers are allowed to shoot along the sidelines (but not in the bench area) and in the end zones. Passes must be worn at all times. Bronco players and coach Bill Cubit will take part in a post-game news conference in the team meeting room after the visiting team is finished with its interviews. The WMU locker room is closed to the media at all times. Requested players will be brought outside the locker room for interviews. A post-game statistical package will include an Automated Scorebook® statistics print out, quotes and notes.

NEWS CONFERENCES

Bill Cubit addresses the media at a 11:00 a.m. news conference every Tuesday during the season in a conference room located on the second floor of the Radisson Plaza Hotel.

MAC CONFERENCE CALL

Bill Cubit participates in the Mid-American Conference Teleconference every Monday during the season from 9:30-9:38 a.m. To listen in, call (785) 832-1508. A replay of the conference call is available Monday evenings at (402) 530-0420 (West Division) or (402) 530-0419 (East Division).

RADIO/TELEVISION PROGRAMS

Cubit appears on "Bronco Review," a weekly half-hour television show devoted to Bronco Athletics. "Bronco Review" is slotted for Thursdays at 7:30 p.m. on WLLA-TV. The show replays on Saturdays at 10 a.m. Cubit also joins Robin Hook on "Bronco Review," every Thursday evening (6-7 p.m.) from Old Burdicks Grille. The show airs live on WQSN 1660 AM.

WFB SITE

The official WMU Athletic Web Site contains information on all 16 varsity sports. Each sport's home page contains the latest news releases, statistics, roster, and schedule. It is necessary to have Adobe Acrobat Reader installed on your computer to view the PDF formatted news releases.

WHAT'S IN A NAME?

When referencing Western Michigan, please refer to the school as Western Michigan, WMU or the Broncos. Do not use Western. When referring to the Mid-American Conference, please use the Mid-American Conference or the MAC. Do not use the MAC Conference or the M-A-C.

OPPONENT INFORMATION

Iowa Football SID: Cathy Bongiovi Phone: 215-204-1608 E-Mail: cathyb@temple.edu Web Site: www.owlsports.com

TWO FOR THE PRICE OF ONE • Western Michigan football had two of its members earn MAC West weekly awards for the third time this season.

Tim Hiller was named MAC West Offensive Player of the Week for the first time this season and second time in his career. Hiller threw for 367 yards and three TDs on 26-for-45 passing with no interceptions in the win against Iowa. It was his fourth 300-yard passing performance of the season but first outside of Waldo Stadium.

10

20

30

30

20

10

Brandon West was named the MAC West Special Teams Player of the Week for the third time this year. West racked up 291 all-purpose yards (116 rushing, 93 receiving, 82 kick returns) to break the WMU single-season all-purpose yard record. He now stands at 2,065 with a game remaining. West touched the ball 43 times in the Broncos' win at Iowa.

BIG BAD BCS • Western Michigan's win over lowa marks the second time in as many seasons the Broncos have gone on the road and defeated a team from a BCS conference in its own stadium. WMU defeated Virginia on the road, during the Cavaliers' Homecoming) in 2006. This win also marked the only win against a bowl eligible team from a conference with an automatic BCS bowl bid.

SENIOR MOMENTS • Prior to the season finale against Temple, Western Michigan football will say good-bye to 17 seniors that helped the program turn things around during their redshirt freshman season of 2004 to reaching a bowl game during their reshirt junior season of 2006.

1. Brian Bailey, Offensive Guard, Hoyt, Kan./Garden City CC 2. James Blair, Offensive Guard, Detroit, Mich./Pershing HS 3. Mark Bonds, Running Back, Indianapolis, Ind./Warren Central HS 4. Darrell Copeland, Linebacker, Jonesboro, Ga./Jonesboro HS 5. Anthony Gebhart, Free Safety, Addison, III./Lake Forest CC 6. Dezmond Gray, Defensive Tackle, Detroit, Mich./Cass Technical HS 7. Mike Jones, Kicker, Miami Shores, Fla./Monsignor Pace HS 8. Robbie Krutilla. Center. Summit. III./Mount Carmel HS 9. Jim Laney, Punter, Toledo, Ohio/St. Francis de Sales HS 10. Ryan Lecher, Tight End, New Berlin, Wis./Eisenhower HS 11. Herb Martin, Wide Receiver, Lakewood, Calif./Pasadena CC 12. Kelly Martin, Wide Receiver, Lafayette, Ind./McCutcheon HS 13. Thomas Peregrin, Quarterback, Sparks, Nev./Bakersfield CC 14. Nic Saad, Fullback, Clinton Township, Mich./Chippewa Valley HS 15. Keith Schultz, Tight End, Almont, Mich./Almont HS 16. Schvler Truesdell, Offensive Guard, Hazel Crest, III./Mt, Carmel HS 17. Matt Williams, Offensive Guard, Fishers, Ind./Hamilton Southeastern HS

B-MOVIE • Brandon West's sophomore campaign is more like a highlight reel than a movie. The Brunswick, Ga., native registered 82 kick return yards against lowa to break the Western Michigan single-season record for kick return yardage. He bested Rashad McDade's mark of 898 yards set in 1999. McDade also currently holds the conference record but three MAC student-athletes have already eclipsed the mark and now it is a matter of who will be the new record holder.

Team	Name	KR Yards	Game Left
Dontayo Gage	Eastern Michigan	1,016	0
Antonio Brown	Central Michigan	967	2-3
Dante Love	Ball State	950	1-2
Brandon West	Western Michigan	906	1

West has had four games this season with at least 230 all-purpose yards, including a school best 346 yards against Indiana. His 291 all-purpose yards against Iowa rank fourth all-time at Western Michigan.

WMU Single Season All-Purpose Leaders

Brandon West, 2007 (2,065) Shawn Faulkner, 1983 (1,889) Greg Jennings, 2003 (1,734) Robert Sanford, 2000 (1,623) Tony Knox, 1996 (1,576) Jerome Persell, 1976 (1,561) Of West's school-record 2,065 all-purpose yards this season, 1,010 of them have come against teams from BCS conferences.

West Virginia - 141 Indiana - 346 Missouri - 232 Iowa - 291

LIKE TOTALLY • Western Michigan's offense posted 489 total yards against an Iowa team that had been allowing 338.6 yards per game heading into its season finale. The total offensive output matched the most given up by the Hawkeyes in 2007 (Michigan State) and the 367 passing yards allowed was 150.4 yards more than their average of 216.6 heading into the game.

PLAYING WITH THE BIG BOYS • Jamarko Simmons has amassed nearly 1,000 yards this season on the second-best single-season receptions total in school history. He has had some of this biggest games against the biggest competition. Simmons has amassed 490 yards receiving and half of his six receiving TDs against West Virginia, Indiana, Missouri and Iowa. He has hauled in 44 of his 83 receptions against those same four opponents and in those four games has averaged 11.36 yards per catch and 122.50 yards per game.

Simmons continues to climb the receiving yards and receptions ladder in the WMU record book. Listed below is where he currently stands in career receptions, single-season receiving yards and receptions.

WMU Career Receptions Leaders

Greg Jennings, 2002-05 (238 rec.) Steve Neal, 1997-2000 (235) Kendrick Mosley, 1999-2003 (163) Andre Wallace, 1991-94 (157) Josh Bush, 1998-2001 (150) Jamarko Simmons, 2004-present (149) Jake Moreland, 1996-99 (143)

WMU Single Season Receiving Yards Leaders

Greg Jennings, 2005 (1,259 yds.) Steve Neal, 1998 (1,121) Steve Neal, 1999 (1,113) Greg Jennings, 2004 (1,092) Greg Jennings, 2003 (1,050) Kendrick Mosley, 2003 (1,019) Jamarko Simmons, 2007 (977) Jamie Hence, 1987 (858) Steve Neal, 2000 (848)

WMU Single Season Receptions Leaders Greg Jennings, 2005 (98 rec.)

Jamarko Simmos, 2003 (33 fec.) Jamarko Simmos, 2007 (83) Kendrick Mosley, 2003 (77) Greg Jennings, 2004 (74) Steve Neal, 1999 (74) Tony Knox, 1996 (71) Andre Wallace, 1994 (68)

MR. 3000 • There has only been one player to eclipse the 3,000-yard passing mark at Western Michigan uniform and he did so twice. Tim Lester threw for 3,311 yards in 1998 and came back in 1999 to better that mark by over 300 yards, setting the record at 3,639.

Tim Hiller currently has 2,745 yards passing in 2007. He is averaging 249.5 yards passing per game. He has thrown 255 yards or more (the amount needed to join Lester) on four occasions in 2007 but he will be facing the conference's best pass efficiency defense, pass defense and total defense (not to mention the MAC's best rush defense and third-best scoring defense) in Temple.

TEAM RANKINGS

WESTERN MICHIGAN

	NCAA
Rushing Offense	89 (127.55)
Passing Offense	31 (266.82)
Total Offense	57 (394.36)
Scoring Offense	59 (27.91)
Rushing Defense	88 (190.45)
Pass Efficiency Defense	63 (125.38)
Total Defense	87 (422.27)
Scoring Defense	87 (31.27)
Net Punting	35 (36.60)
Punt Returns	60 (8.65)
Kick Off Returns	18 (23.70)
Turnover Margin	87 (-0.45)
Pass Defense	68 (231.82)
Passing Efficiency	43 (131.53)
Sacks	T-61 (2.00)
Tackles for Loss	T-65 (6.27)
Sacks Allowed	T-81 (2.45)

MAC

11

3

5

6

7

4

8

10

6

6

1

11

11

5

3

6

10

TEMPLE

Rus

Pass

Tota

Scor

Rus

Pass

Tota

Scor

Net

Punt

Kick

Turn

Pass

Pass

Sack

Tack

Sack

	NCAA	MAC
hing Offense	107 (96.82)	13
sing Offense	65 (218.09)	8
I Offense	110 (314.91)	12
ring Offense	116 (17.64)	13
hing Defense	71 (164.91)	1
s Efficiency Defense	48 (121.51)	1
I Defense	42 (356.64)	1
ring Defense	62 (27.18)	3
Punting	112 (31.40)	12
t Returns	111 (5.16)	11
Off Returns	112 (18.27)	11
nover Margin	59 (0.00)	8
s Defense	16 (191.73)	1
sing Efficiency	47 (129.36)	6
ks	T-80 (1.73)	7
kles for Loss	T-65 (6.27)	6
ks Allowed	112 (3.55)	13

20/20 • Hiller can also join Lester in the record book in TD passes with one more scoring strike. His next touchdown pass will give him 20 or more in two different seasons, something only Lester has done.

He needs three to join Lester at second on the single-season TD pass list and one more to become only the fourth Bronco to throw 40 or more in a career.

WMU Career Touchdown Pass Leaders

Tim Lester, 1996-99 (87) Brad Tayles, 1989-92 (49) Jay McDonagh, 1993-95 (45) Tim Hiller, 2005-present (39) Norm Harris, 1948-50 (35) Jeff Welsh, 1997-2001 (34)

ADDITIONAL MILESTONES TO WATCH

WMU Career Rushing Yards Leaders Robert Sanford, 1997-2000 (4,219 yds) Jerome Persell, 1976-78 (4,190) Shawn Faulkner, 1980-83 (3,341) Jim Vackaro, 1992-95 (3,045) Bobby Howard, 1977-80 (2,608) Larry Caper. 1979-82 (2.449) Phil Reed, 2000-03 (2,384) Mark Bonds, 2004-present (2,348) Roger Lawson, 1969-71 (2,018) Lewis Howard, 1984-87 (2,010) Dan Matthews, 1973-75 (2,000)

WELCOME TO THE PARTY, PAL • E.J. Biggers and Desman Stephen joined seven other Bronco teammates with at least one interception this season when each recorded their first of the year against lowa. The pick in the end zone gives Biggers four for his career and it was Stephen's second. His first also came on the road in a win against a BCS opponent (Virginia - 2006).

I THINK I'M GOING TO BOSTON • That is the opposite of what opposing offenses are thinking as junior linebacker Boston McCornell is now just seven tackles away from 100 on the season. He registered his third-straight game of 10 tackles or more with 10 against lowa.

THANK YOU FANS • Western Michigan is having one of its best seasons in terms of fan attendance in 2007. Through five games, WMU is averaging 21,660 fans per home game. That is the most since the Broncos averaged 22,395 in five games in 2001. In order for WMU to finish the season with an average of 21,000 fans - 17,699 would need to attend this Saturday's game against Temple. In order for WMU to average 20,000 fans or more for the first time since 2001, there would need to be 11,699 at this Saturday's game.

STUCK IN THE MIDDLE WITH YOU • The string of successful tight ends at Western Michigan under the tutelage of Jake Moreland continues as Anthony Middleton broke out for a career day against lowa. The Deerfield Beach, Fla., native hauled in four

4

catches for 60 yards and two TDs (all career highs) in the win over the Hawkeyes. Middleton's first TD grab came on fourth-and-one from a career-long 35 vards out. Prior to last Saturday, the true freshman had more than one catch in a game only once this season (against Central Michigan the week before).

THE STUDENT BECOMES THE TEACHER • Jake

Moreland made his mark as a player under Bill Cubit en route to becoming WMU's most prolific tight end. Now he is passing that on to his corps of tight ends. During Moreland's reign as the position's coach 43.1 percent of the touchdowns thrown have gone to a tight end (31-of-72).

Year	TD Passes	TD Passes to TE's	Pct.	
2005	30	12	40.0	
2006	20	10	50.0	
2007*	22	9	40.1	
* One game remaining				

WRIGHT PLACE, WRIGHT TIME • Redshirt sophomore back up safety Jonathan Wright had played in 12 career games with six career tackles prior to the lowa game. In the first quarter, after WMU scored an opening drive touchdown. Wright made his firstcareer fumble recovery, jumping on a fumble forced by Louis Delmas at Iowa's 30-yard line. The turnover turned into three points for WMU with 9:09 left in the first quarter.

ON THE TOP OF THE WORLD • Temple has turned itself around in its first full season in the MAC. Heading into the final week of the season, the Owls lead the conference in four statistical categories. Temple ranks first in rushing defense (164.91 ypg), pass efficiency defense (121.51), total defense (356.64 ypg) and pass defense (191.73 ypg). The Owls also rank third in scoring defense (27.18 ppg).

FINISH THEM . Western Michigan has had an abundance of success in home finales during the history of Waldo Stadium. The Broncos are 44-24 (.647) in the final home game of a season at Waldo Stadium and are a perfect 2-0 under Bill Cubit.

When the final home game also happens to be the final game of the regular season, the Brown & Gold are 26-11 (.703) since 1939.

ALL-TIME TEMPLE SERIES

1986	Н	*L, 17-49		
1989	Н	W, 31-24		
1997	Н	W, 34-14		
2005	А	W, 19-16		
2006	Н	W, 41-7		
* Game later forfeited by Temple				

G

A LOOK BACK	(-2006	
SCORING		
Temple	0	0

. op.	•	•	•		•		
Weste	rn Michigan	0	17	14	10		41
	UARTER						
WM	6:49	Ledbette	er 1 pas	s from C	ubit (M	eyer kio	ck)
WM	2:08	Meyer 2	5 field g	joal			
WM	0:00	Fryar 38	blocked	d field go	al retu	m (Mey	er kick)
3RD Q	UARTER						
TU	10:53	Harper 1	L1 run (l	Brownell	kick)		
WM	6:50	Bonds 1	run (M	eyer kick	()		
WM	5:21	Martin 15 pass from Cubit (Meyer kick))		
4TH Q	4TH QUARTER						
WM	14:52	Bonds 1	0 run (N	/leyer kid	ck)		
WM	3:57	Jones 22	2 field g	oal			
TEAM	TEAM STATISTICS						

7 0

7

TU WMU FIRST DOWNS 15 12 34-151 RUSHES-YARDS 29-9 PASSING YARDS 140 143 PASS ATT-COMP-INT 26-15-0 26-12-3 PLAYS-TOTAL YARDS 55-149 60-294 8-41.6 6-36.8 PUNTS-AVG FUMBLES-LOST 6-1 4-1 PENALTIES-YARDS 5-40 7-58 POSSESSION TIME 28:50 31:10 THIRD DOWN CONV. 1-13 2-12

INDIVIDUAL STATISTICS

RUSHING: TU-Harper 14-84; Bundy 2-3; DiMichele 9–35; Charlton 4–43. WM-Bonds 15-87; West 12-58; Simmons 2-10; Elsworth 1-5; Team 1–4; Cubit 3–5.

PASSING: TU-DiMichele 8-18-2-94; Charlton 4-8-1-46. WM-Cubit 15-24-0-143; Peregrin 0-1-0-0; Clark 0-1-0-0.

RECEIVING: TU-Hamilton 4-26; Francis 2-44; Santa Cruz 2-31; Holley 2-17; Maneri 1-13; Harper 1-9. WM-Simmons 4-49; Ledbetter 4-23; Martin, H. 2-31; Maragos 2-15; Chapple 1-18; Bonds 1-4; West 1-3.

ATTENDANCE: 15,739 KICK OFF TIME: 7 p.m. END OF GAME: 9:47 p.m. ELAPSED TIME: 2:47 TEMPERATURE: 68 WEATHER: Light Rain

TEMPLE 2007 RESULTS

8/31	NAVY	L, 30-19
'		1
9/8	BUFFALO *	L, 42-7
9/15	at Connecticut	L, 22-17
9/22	at Bowling Green *	L, 48-35
9/29	at Army	L, 37-21
10/6	NORTHERN ILLINOIS	W, 16-15
10/13	at Akron	W, 24-20
10/20	MIAMI *	W, 24-17
11/2	at Ohio *	L, 23-7
11/10	PENN STATE	L, 31-0
11/17	KENT STATE *	W, 24-14

WHAT TO WATCH FOR • Robbie Krutilla and Branden Ledbetter find their names among the nation's elite in their respective positions. Krutilla has been named to a pair of preseason watch lists and Ledbetter has earned a spot on one. Krutilla is on the Rimington Trophy Watch List (the award for the nation's best center) as well as the Outland Trophy (the award for the nation's best interior lineman). It is the second year he has made it onto the

Rimington preseason list.

Ledbetter finds himself on the John Mackey Award Watch List (the award for the nation's best tight end) for the first time. He was named the Mackey Tight End of the Week once last season after amassing 101 yards receiving against Miami.

Jim Laney was added to the Ray Guy Watch List, the award for the nation's top punter, after the third week of the 2007 season. Anthony Gebhart was nominated for the National Football Foundation Scholar-Athlete Award, which will

CAPTAIN O' CAPTAIN • It looke as if for the first time in program history, Western Michigan football would not have season captains. This season began with the Broncos choosing game captains for its first two games.

 WVU
 Louis Delmas, Anthony Gebhart, Robbie Krutilla

 IU
 Dustin Duclo, Jim Laney, Matt Williams

The team decided the day after the Indiana game to change things up and select team captains for the remainder of the season. There were four Broncos selected:

Louis Delmas, Jr., FS Anthony Gebhart, Sr., FS Robbie Krutilla, Sr., C Jim Laney, Sr., P

FAR EAST MEETS WESTERN MICHIGAN • For the entire 2007 season a Japanese collegiate football coach will be shadowing the Western Michigan program. Masatoshi Isowa spent all of spring and preseason camp in Kalamazoo learning coaching techniques from the staff. He will stay with the program until the conclusion of the season. He is also shadowing math courses in order to bring different teaching techniques back to Japan.

PROFESSOR KNOX • Western Michigan football has infiltrated the world of academia at Western Michigan University as director of football operations Tim Knox taught an undergraduate class in the Health, Physical Education and Recreation department. The class is Football 1350 and equipped future physical education teachers with the ability to relay the techniques of the game to their students. The class takes place during the 2007 Fall semester.

INDIVIDUAL RANKINGS

WESTERN MICHIGAN

Rushing Passing Efficiency Total Offense Rec. Per Game Rec. Yds. Per Game Interceptions Punting Punt Returns Kick Off Returns Field Goals Scoring All-Purpose Runners Sacks Tackles Tackles for Loss	PLAYER West Hiller Simmons Gebhart Laney Julien West Jones Jones West Marshall McCornell Davidson	NCAA 72 (73.27) 40 (133.06) 41 (243.64) 8 (7.55) T-18 (88.82) NR (0.18) 12 (44.19) 52 (8.65) 33 (25.89) T-62 (1.10) NR (6.40) 11 (187.73) T-98 (0.45) T-80 (8.45) T-72 (1.05)	MAC 6 3 4 1 4 7-17 4 4 5 5 12 3 T-8 12 9
TEMPLE			
Rushing Passing Efficiency	PLAYER Harper	NCAA NR (49.64)	MAC 14
Total Offense Rec. Per Game Rec. Yds. Per Game Interceptions Punting Punt Returns Kick Off Returns Field Goals Scoring All-Purpose Runners Sacks Tackles	Galette	NR (49.64) T-81 (4.70) 53 (73.10) T-98 (0.27) 90 (38.87) 79 (5.40) NR (21.61) T-67 (1.09) NR (4.91) NR (89.27) T-50 (0.59)	25 11 8 T-9 8 6 10 T-6 T-21 15 3
Tackles for Loss	Galette	NR (0.82)	17

WMU FOOTBALL BY THE NUMBERS

ASSOCIATED PRESS – Top 25 **WEEK 12**

				l
Rank	Team	Record	Pts	l
1.	LSU (60)	10-1	1,619	l
2.	Kansas (3)	11-0	1,541	l
3.	Missouri (1)	10-1	1,469	l
4.	West Virginia (1)	9-1	1,457	l
5.	Ohio State	11-1	1,341	l
6.	Georgia	9-2	1,246	l
7.	Arizona State	9-1	1,219	l
8.	Virginia Tech	9-2	1,131	l
9.	Oregon	8-2	1,057	l
10.	Oklahoma	9-2	1,031	l
11.	USC	8-2	967	l
12.	Florida	8-3	874	l
13.	Texas	9-2	863	l
14.	Hawaii	10-0	795	l
15.	Boston College	9-2	678	l
16.	Virginia	9-2	614	l
17.	Boise State	10-1	597	l
18.	Illinois	9-3	548	l
19.	Tennessee	8-3	512	l
20.	Connecticut	9-2	327	
21.	Clemson	8-3	294	
22.	Wisconsin	9-3	274	
23.	Brigham Young	8-2	158	
24.	Cincinnati	8-3	149	
25.	Auburn	7-4	100	l

OTHERS RECEIVING VOTES

Texas Tech 89, South Florida 73, Kentucky 38, Michigan 19, Arkansas 9, Air Force 7, California 6, Florida State 6, Oregon State 5, Penn State 4, Utah 4, UCF 2, Tulsa 1, Northern Iowa 1.

DROPPED FROM RANKINGS Kentucky 22, Michigan 23.

WMU opponents ranked/receiving votes:									
3.	Missouri (1)	10-1	1,469						
4.	West Virginia (1)	9-1	1.457						

7	Б	Б	Ν
	J	J	ŀ

1

4

Number of passing yards needed for Tim Hiller to reach 3,000 this season



Number of kick return yards Brandon West needs for 1,000 this season

Number of receiving yards Jamarko Simmons needs for 1,000 this season

Number of receiving yards needed for Branden Ledbetter to reach 1,000 for his careeer

Number of Broncos with at least one interception on the season

Number of tackles needed by Boston McCornell to reach 100 for the season



Number of WMU opponents that are bowl eligible heading into this week

Number of games this season WMU has forced at least three turnovers



Number of turnovers against WMU and number of sacks allowed by WMU at lowa

	G
	_
	_
	10
	\equiv
	_
	—
	\equiv
	—
	20
	=
	_
	_
	=
	_
	30
	=
	\equiv
	_
	=
	—
	40
	—
	=
	_
	—
	50
	50
	50
	50
_	50
	50
_	<u>50</u>
_	
_	
_	

G

USA TODAY COACHES - Top 25

Record

10-1

11-0

9-1

10-1

11-1

9-1

9-2

9-2

9-2

8-2

9-2

8-2

10-0

8-3

9-2

9-2

10-1

9-3

8-3

9-3

9-2

8-3

8-2

8-4

7-4

Pts

1,483 1,441

1.345 1.328

1,276

1,158

1.105

1,019

931

890

883

879

828

736

626

619

593

485

430

343

264

225

161

80

65

1.345

1,328

1

WEEK 12

Rank Team

LSU (51)

Missouri

Georgia

Ohio State

Arizona State

Virginia Tech

Oklahoma

Oregon

Texas

Hawaii

Florida

Virginia

Illinois

Boston College

Boise State

Tennessee

Wisconsin

Clemson

Texas Tech

Connecticut

Brigham Young

OTHERS RECEIVING VOTES

DROPPED FROM RANKINGS

Missouri

Indiana

Cincinnati 63, Air Force 51, Michigan 38,

Kentucky 36, South Florida 32, Arkansas

25, Penn State 22, Florida State 12, UCF

11, Rutgers 7, Troy 2, Michigan State 2,

Oklahoma State 2, Oregon State 1, Fresno State 1, Houston 1, Indiana 1.

Penn State 22, Michigan 23, Cincinnati 25.

WMU opponents ranked/receiving votes:

10-1

7-5

West Virginia (1) 9-1

Kansas (8)

West Virginia (1)

1.

2.

3.

4.

5.

6.

7.

8.

9.

10.

11.

12. USC

13.

14.

15.

16.

17.

18.

19.

20.

21.

22.

23.

24.

25. Auburn

3.

4. NR

-	
G	
	•
10 10 20	•
40	
10	
	•
_	
_	
	•
20	
	•
	•
_	
_	
_	
20 	
	•
	•
	•
40	
40	
	•
	•
_	•
	•
_	
50	
50	•
_	•
_	
_	•
40	
_	•
	•
	•
	•
	-
30	
	•
	•
_	
20	
	•
_	
	•
_	
10	
_	
_	
	•
_	
G	
a	

Leading in Total Yards

SCORING PL	YS													
Орр	Play	Qtr	Time	Орр	Play		Qtr	Ti	me					
West Virginia	Simmons 14 pass from H. Martin	1	4:12	EMU	McCornell safety		1	0	:25	BCS	STANDINGS			
West Virginia	Hiller 2 run	2	0:18							WEE	K 6			
	Simmons 6 pass from Peregrin	3	5:14	CMU	Bonds 3 run		1	10	:33					
West Virginia	Jones 34 FG	4	4:26	CMU	Jones 33 FG		4	14	:55	Rank	Team	Points	Prvs	
				CMU	Ledbetter 3 pass from	n Hiller	4		:39	1.	LSU	.9904	1	
Indiana	Middleton 6 pass from Hiller	1	3:43	CMU	H. Martin 3 pass fror	n Hiller	4		:07	2.	Kansas	.9488	3	
Indiana	West 98 kick return	3	4:43	CMU	West 15 run		4	1	:34	3.	West Virginia	.8878	6	
Indiana	Simmons 7 pass from Hiller	4	14:55							4.	Missouri	.8707	5	
Indiana	Ledbetter 27 pass from Hiller	4	8:48	IOWA	West 32 pass from H	iller	1		:36	5.	Ohio State	.8602	7	
		0	0.44	IOWA	Jones 30 FG		1		:09	6.	Arizona State	.8019	8	
Missouri	Jones 25 FG	2	6:11	IOWA	Jones 23 FG		1		:00	7.	Georgia	.7438	9	
Missouri	Wilson 46 Interception return	3	9:16	IOWA	Middleton 35 pass fr		2		:52	8.	Virginia Tech	.6796	10	
Missouri	Bonds 9 run	4	13:49	IOWA	Middleton 7 pass fro	m Hiller	3		:33	9.	Oregon	.6267	2	
Missouri	Ledbetter 27 pass from Hiller	4	10:50	IOWA	Kelly 30 FG		4	1	:13	9. 10.	Oklahoma	.5816	4	
00011	11 Martin 40 mars from Hiller	4	40.00							10. 11.	USC	.5672	4 11	
CCSU	H. Martin 13 pass from Hiller	1	13:20	SCORING NO		24	up Control Conn	a ation to	Photo					
CCSU	Jones 23 FG	1	6:15	Most Points i	in a Hair	31	vs. Central Conn	IECTICUT	State	12.	Florida	.5432	12	
CCSU	McCornell 32 interception return	1	5:26 7:18	Least Deliste	11-14	0	-1			13.	Texas	.5137	13	
CCSU	West 10 run	2		Least Points	III a Hall	0	at Easte	ern wici	ligari	14.	Boston College	.4848	17	
CCSU	Schultz 2 pass from Hiller	2	0:02	Landaat Caa	ind Drought	45.05	at Fast	orn Mick	iran	15.	Hawaii	.4249	16	
CCSU	Bonds 5 run	3 4	1:48	Longest Scor	ing Drought	45:25	at Easte	ern wici	ligari	16.	Virginia	.4246	14	
CCSU	Thompson 1 run	4	7:36	Quiskast Tim	a Daturaan Caaraa	0.22	un Cant	tral Miak	iran	17.	Illinois	.3208	19	
CCSU	Murray 17 pass from Burdi	4	4:38	Quickest IIm	e Between Scores	0:33	vs. Cent	trai micr	ligan	18.	Tennessee	.3135	20	
UT	Ladhattar 22 naas from Hillor	0	11.10	Maat Dainta i	in First Quarter	17	up Control Conn	a ation to	Photo	19.	Boise State	.2818	18	
UT	Ledbetter 33 pass from Hiller	2	11:49	MOST POINTS I	in First Quarter	17	vs. Central Conn	Iecticut	State	20.	Connecticut	.2520	24	
UT	Bonds 2 run	2 2	4:46	Maat Dainta i	in Cocord Quarter	00		ot To	lada	21.	Wisconsin	.1893	25	
UT	West 6 run West 0 nace from Hiller	2	0:48 10:21	WOST POINTS I	in Second Quarter	20		al IC	oledo	22.	Clemson	.1667	15	
UT	West 9 pass from Hiller	3	3:02	Moot Dointo i	in Third Quartar	15		ot Tr	lada	23.	South Florida	.1232	NR	
UT	Bonds 14 run	3 4	5.02 4:47	WOST POILITS I	in Third Quarter	10		dl Il	oledo	24.	Cincinnati	.0983	22	
UT	Simmons 17 pass from Hiller	4	4.41	Most Doints i	in Fourth Quarter	24	vs. Cent	tral Miał	idan	25.	BYU	.0856	NR	
UA	Jones 27 FG	1	10:53	WIUST FUILIST	in Fourth Quarter	24	VS. 0011		ligali		2.0			
UA	Nunez 25 pass from Hiller	1	2:02	Loact Pointe	in First Quarter	0	2v 1	ast at To	lodo	wmu	opponents ranke	d/rocoivin	a votos.	
UA	Simmons 15 pass from Hiller	2	11:36	Ledst Fullits	III FIISL Qualter	0	ZX - 10	מסנ מנ זו	heuu	3.	West Virginia	.8878	6	
UA	West 1 run	2	9:29	Looot Dointo	in Second Quarter	٥	3x - last vs. Cent	tral Miak	idon		0	.8707		
UA	Simmons 13 pass from Hiller	3	9.29 4:18	Ledst Points	III Second Quarter	0	SX - IdSL VS. UEIIL	uai wiici	ligari	4.	Missouri	.0101	5	
UA	Bonds 7 run	4	4.10	Loget Pointe	in Third Quarter	0	3x, last vs. Cent	tral Mich	hidan					
UN	Donus / Tun	4	12.20	Ledst Fullts	III IIIIu Qualtei	0	JA, Idəl Və. UCIII		iigaii					
NIU	Jones 21 FG	1	10:40	Least Points	in Fourth Quarter	0	2x - last at Easte	ern Mich	nigan					
NIU	Bonds 1 run	2	8:13		(
NIU	Ledbetter 7 pass from Hiller	3	13:10											
BSU	Jones 45 FG	1	7:07											
BSU	Hiller 1 run	2	13:57											
BSU	Jones 33 FG	2	1:15											
BSU	Jones 29 FG	4	10:48											
BSU	White 50 pass from Hiller	4	9:38											
WMU	FOOTBALL'S RECOR			Trailing in Tota	al Yards		0-	-4	Opponent has 3	00Yar	d Passer		0-3	
	er the First Quarter		2-3	More First Do	wns		4-	-2	Committing Less	s Penal	ties		1-2	
	er the First Quarter		2-3	Less First Dov	vns		0-	-5	Committing Mor				3-4	
0	the First Quarter		0-1	Tied in First D	owns		0-	-0	Committing the	Same A	Mount of Penalti	es	0-1	
	er the Second Quarter		3-2	Rushing for 10	00 yards or more		4-	-4	Playing a Day Ga	ame			2-4	
	er the Second Quarter		1-5	Rushing for 99	9 yards or less		0-	-3	Playing a Night G	Game			2-3	
	Second Quarter		0-0	Throwing for 2	250 yards or more	÷	2-	-3	Scoring Less that	an 10 p	oints		0-1	
	er the Third Quarter		4-1	Throwing for 2	249 yards or less		2-	-4	Scoring 11-24 p	oints			1-3	
	er Third Quarter		0-5	Winning the T	urnover Battle		2-		Scoring More that	an 25 p	points		3-3	
	Third Quarter		0-1	Losing the Tur			0-		Scoring First				2-3	
	e Coin Flip		2-3	Tied in Turnov			2-		On Grass				1-0	
Losing the			2-4	0 11	nent Under 100 Y		0		On Artificial Turf				3-7	
Deferring t			1-2		nent Under 250 Y	ards Passi	-		Wearing Black Je				0-2	
Leading in			2-2	Intercepting a			3-		Wearing Black Je				1-2	
Trailing in	-		2-5	-	an Interception		1-		Wearing Black Je				0-0	
Tied in Rus			0-0	Leading in Tea			3-		Wearing White J				3-3	
Leading in	Passing		4-4	Trailing in Tea			1-		Wearing White J	ersey/0	Gold Pants		0-0	
Trailing in	Passing		0-3	Tied in Team S			0-		On Television				3-6	
Tied in Pas	-		0-0	WMU has 100			3-		Against Ranked	Oppone	ents		0-1	
Leading in	Total Yards		4-2	Opponent has	100-Yard Rusher	•	2-	-2						

4-2

7

WMU has 300-Yard Passer

1-3

Oppo

WMU TEAM STATISTIC	S					
2007 STATISTICS All games						
ALL GAMES TEAM STATISTICS SCORING Points Per Game FIRST DOWNS Rushing Passing Penalty RUSHING YARDAGE Yards gained rushing Yards lost rushing Rushing Attempts Average Per Rush Average Per Rush Average Per Game TDs Rushing PASSING YARDAGE Att-Comp-Int Average Per Pass Average Per Pass Average Per Catch Average Per Catch Average Per Pass KICK RETURNS: #YARD KICK RETURNS: #YARD KICK RETURN AVERAGE FUNT RETURN AVERAGE FUNT RETURN AVERAGE FUNT CONVERSI 3rd-Down Pct SACKS BY-YARDS MISC YARDS TOUCHDOWNS SCORE FIELD GOALS-ATTEMP ON-SIDE KICKS RED-ZONE SCORES	RDS S GE GE ONS ONS D TS		WMU 307 27.9 234 87 138 9 1403 1721 318 423 3.3 127.5 14 2935 419-26 7.0 11.1 266.8 22 4338 842 5.2 394.4 54122 20-12 3.3 43.3 10-212 23.7 8.6 21.2 20-12 23.7 8.6 5.9 60-253 43.1 36.6 8 43.1 36.6 8 43.1 36.6 8 43.1 36.6 8 43.1 36.6 8 43.1 36.6 8 43.1 36.6 8 43.1 36.6 8 43.1 22-16 5.9 60-253 43.1 36.6 8 43.1 36.6 8 43.1 36.6 8 43.1 36.6 8 43.1 36.6 8 43.1 36.6 8 43.1 36.6 8 43.1 36.6 8 43.1 36.6 8 43.1 36.6 8 43.1 36.6 8 43.1 36.6 8 43.1 36.6 8 43.1 36.6 8 43.1 36.6 8 43.1 36.6 8 43.1 36.6 8 43.1 37 4 43.1 36.6 8 43.1 37 4 43.1 36.6 8 43.1 37 4 43.1 36.6 8 43.1 37 4 43.1 36.6 8 43.1 37 6 6 9 7 3 9 4 4 3 7 8 6 6 9 7 7 9 9 10-21 2 2 9 10 2 2 10 2 2 12 2 3 2 2 12 2 2 3 2 2 3 2 2 3 2 2 3 2 3	80 3 2 5 87 6 1 80%	0PP 344 31.3 225 101 104 20 2095 2429 334 440 4.8 190.5 22 2550 363.19 7.0 13.1 231.8 20 4645 803 5.5 16-112 19.4 8.1 7.0 27-13 36-555 50.5 56-229 29.02 70/168 42% 5/3% 27-168 7 44 13.18 0-1 35-44 8 25-16 25-168 25-168 27-168	5 6 3 30%
RED-ZONE TOUCHDOWNS PAT-ATTEMPTS ATTENDANCE Games/Avg Per Game Neutral Site Games			29-50 31-35 10830 5/216	89% 1	25-44 § 39-43 § 23322 9 6/3887 0/0)1%)
SCORE BY QUARTERS		Ond	ard	/th	OT	Total
Western Michigan Opponents	1st 67 65	2nd 76 105	3rd 69 61	4th 95 113	OT - -	Total 307 344

2007 (2007 GAME-BY-GAME STARTERS – OFFENSE											
	WR(X)	WR(T)	LT	LG	C	RG	RT	TE	QB	RB	WR(Z)	RB/WR/TE
WVU	H. Martin	Simmons	Johnson	Swanson	Krutilla	M. Williams	Blair	Ledbetter	Hiller		Julien	Nunez
IU	H. Martin	Simmons	Johnson	Swanson	Krutilla	M. Williams	Blair	Schultz	Hiller	West	Julien	
MIZZOU	H. Martin	Simmons	Laue	Swanson	Krutilla	M. Williams	Blair	Ledbetter	Hiller	West	Julien	
CCSU	H. Martin	Simmons	Laue	Swanson	Wasikowski	Truesdell	Blair	Ledbetter	Hiller	West		Schultz
UT	H. Martin	Simmons	Laue	Swanson	Krutilla	Truesdell	Blair	Schultz	Hiller	Thompson		West
UA	H. Martin	Simmons	Laue	Swanson	Krutilla	Truesdell	Blair	Ledbetter	Hiller	West		Middleton
NIU	H. Martin	Simmons	Laue	Swanson	Krutilla	Truesdell	Blair	Ledbetter	Hiller	Bonds	Nunez	
BSU		Simmons	Laue	Swanson	Krutilla	Wasikowski	Blair	Schultz	Hiller	West	Julien	Stevens
EMU	H. Martin	Simmons	Wasikowski	Swanson	Krutilla	Williams	Blair	Stevens	Hiller	West	Julien	
CMU	H. Martin	Simmons	Johnson	Swanson	Krutilla	Truesdell	Blair	Ledbetter	Hiller	West	Julien	
IOWA		Simmons	Johnson	Swanson	Wasikowski	Truesdell	Blair	Ledbetter	Hiller	West	Julien	Middleton
TEMPLE												
2007 G/	AME-BY-G	AME STA	RTERS — D	EFENSE								
	LDE	NG	DT	RDE	WLB	MLB	SLB	HB	FS	SS	CB	DB
WVU	Marshall	Flom	Varcadipane	Davidson		Duclo		Biggers	Delmas	Wilson	Stephen	Fryar
IU	Marshall		Varcadipane	Davidson		Duclo		Biggers	Gebhart	Wilson	Dorcely	Armstrong
MIZZOU	Marshall	Flom	Varcadipane	Davidson	McCornell	Duclo		Biggers	Gebhart	Wilson	Dorcely	Fryar
CCSU	Marshall	Flom	Varcadipane		McCornel	Duclo	Robinso	on Biggers	Gebhart	Wilson	Fryar	
UT	Marshall	Flom	Cielenski	Davidson	McCornell	Duclo		Biggers	Delmas	Wilson	Fryar	Gebhart
UA	Marshall	Cielenski	Varcadipane	Davidson	McCornell	Duclo	Robinso	on Biggers	Delmas	Gebhart	Fryar	
NIU	Marshall	Flom	Varcadipane	Davidson	McCornell	Duclo	Robinso	on Biggers	Delmas	Gebhart	Fryar	
BSU	Marshall	Flom	Varcadipane	Davidson		Dublo		Biggers	Delmas	Wilson	Fryar	Gebhart
EN ALL												
EMU	Marshall	Flom	Cielenski	Davidson		Duclo		Biggers	Delmas	Wilson	Fryar	Gajos
CMU	Marshall Marshall			Davidson Davidson		Duclo Duclo	Robinso	Biggers on Biggers	Delmas Delmas	Wilson Wilson	Fryar Fryar	Gajos
CMU IOWA	Marshall	Cielenski			McCornell		Robinso				,	Gajos Gebhart
CMU	Marshall	Cielenski	Nemeth	Davidson	McCornell	Duclo	Robinso	on Biggers	Delmas	Wilson	Fryar	,



EXPLOSIVE PLAYS - 2007 Тор

Top 10 Explosive Plays – Overall
Pass – Tim Hiller to Juan Nunez 77 yards at Northern Illinois
Rush – Brandon West 66 yards vs. Ball State
Pass – Tim Hiller to Branden Ledbetter 65 yards vs. Central Michigan
Pass – Tim Hiller to Jamarko Simmons 52 yards vs. Akron
Pass – Tim Hiller to Jordan White 50 yards (TD) vs. Ball State
Pass – Tim Hiller to Herb Martin 48 yards at Toledo
Pass – Tim Hiller to Brandon West 41 yards vs. Indiana
Pass – Tim Hiller to Jamarko Simmons 38 yards at Iowa
Pass – Tim Hiller to Schneider Julien 38 yards at Iowa
Pass – Tim Hiller to Anthony Middleton 35 yards (TD) at Iowa

Top 5 Most Explosive Pass Plays (18 yards or more)

Pass - Tim Hiller to Juan Nunez 77 yards at Northern Illinois Pass - Tim Hiller to Branden Ledbetter 65 yards vs. Central Michigan Pass - Tim Hiller to Jamarko Simmons 52 yards vs. Akron Pass - Tim Hiller to Jordan White 50 yards (TD) vs. Ball State Pass - Tim Hiller to Herb Martin 48 yards at Toledo

Top 5 Most Explosive Run Plays (10 yards or more)

Rush - Brandon West 66 yards vs. Ball State Rush - Mark Bonds 32 yards at Northern Illinois Rush - Brandon West 24 yards at Iowa Rush - Brandon West 21 yards vs. Akron Rush - Brandon West 20 yards vs. Ball State

Most Explosive Returns

Brandon West 98-yard kick return (TD) vs. Indiana Londen Fryar 53-yard interception return at Toledo Brandon West 49-yard kick return vs. Ball State Louis Delmas 49-yard kick return at Toledo C.J. Wilson 46-yard interception return (TD) at Missouri Brandon West 39-yard kick return at Missouri E.J. Biggers 38-vard interception return at Iowa Brandon West 32-yard kick return vs. Akron Anthony Gebhart 32-yard kick return at Eastern Michigan Boston McCornell 32-yard interception return (TD) vs. Central Connecticut State Schneider Julien 32-yard punt return vs. Central Conn. State Garrett Sosnovich 32-yard kick return at Missouri Brandon West 32-yard kick off return at West Virginia Brandon West 27-yard kick off return at Iowa Louis Delmas 24-yard kick off return vs. Central Michigan Anthony Gebhart 24-yard interception return at Missouri

Interesting Explosive Stats

· Only two of the top-10 plays overall are running plays · WMU returns multiple inteceptions for TDs for third-straight season . Only one of the top-five pass plays has gone for a TD and no top-five run plays have resulted in a score . One of the top-10 plays overall has come from a running play

Blocked Kicks

· No blocked kicks after 14 blocked kicks over past two seasons

TEMPLE INDIVIDUAL LEADERS

Effic

133.06

92.64

227.07

INT 1 2

0

ΤB

7 0 0

0007 040/				
2007 Statistics All games				
RUSHING Name	No	Yds	Lg	TD
Brandon West	174	806	66	4
Mark Bonds Glenis Thompson	133 34	585 123	32 9	7 1
		120	Ŭ	-
PASSING Name	Att	Comp	Pct	Yds
Tim Hiller	382	243	63.6	2745
Thomas Peregrin	33	18	54.5	158
Drew Burdi	3	2	66.7	18
RECEIVING				
Name Jamarka Simmana	No	Yds	Lg	TD
Jamarko Simmons Brandon West	83 43	977 353	52 41	6 2
Herb Martin	45 35	365	41 48	2
SCORING				
Name	TD	FG	PAT	SAF
Mike Jones	0	11	31	0
Mark Bonds Brondon Woot	7	0	0	0
Brandon West	7	0	0	0
INTERCEPTIONS Name	No	Yds	Avg	TD
Anthony Gebhart	2	24	12.0	0
Londen Fryar	1	53	53.0	0
Louis Delmas	1	1	1.0	0
Andy Dorcely	1	5	5.0	0
E.J. Biggers C.J. Wilson	1 1	38 46	38.0 46.0	0 1
Desman Stephen	1	40	40.0 6.0	0
Mario Armstrong	1	7	7.0	0
Boston McCornell	1	32	32.0	1
DEFENSE				
Name Restor McCornell	ST 42	AT	TT 02	TFL
Boston McCornell Anthony Gebhart	42 48	51 35	93 83	7.5 6.0
Dustin Duclo	36	33	69	7.0
PUNT RETURNS				
Name	No	Yds	Avg	TD
Schneider Julien	20	173	8.6	0
KICK OFF RETURNS				
Name Brandon West	No 35	Yds 906	Avg 25.9	TD 1
Brandon west Louis Delmas	35 5	906 114	25.9 22.8	1
Schneider Julien	4	68	17.0	0
Anthony Gebhart	4	85	21.2	0
PUNTING				
Name	No	Yds	Avg	Lg
Jim Laney Mike Jones	57 2	2519 51	44.2 25.5	71 30
Tim Hiller	2 1	51 17	25.5 17.0	30 17
FIELD GOALS				
Name	FGM	FGA	Pct	Lg
Mike Jones	11	14	78.6	45
	1	1	100.0	30

			-				
2007 Statistics All games							
RUSHING Name Jason Harper Daryl Robinson Travis Shelton	No 154 79 16	Yds 546 334 136	Lg 34 35 31	TD 5 0 0	Avg 3.5 4.2 8.5		
PASSING Name Adam DiMichele Vaughn Charlton Bruce Francis	Att 223 112 2	Comp 138 72 2	Pct 61.9 64.3 100.0	Yds 1595 716 88	TD 12 3 0	Effic 130.75 125.04 469.60	
RECEIVING Name Bruce Francis Dy'Onne Crudup Kevin Anderson	No 47 38 28	Yds 731 367 277	Lg 61 21 45	TD 6 3 1	Avg 15.6 9.7 9.9		
SCORING Name Jake Brownell Jason Harper Bruce Francis	TD 0 7 6	FG 12 0 0	PAT 18 0 0	SAF 0 0 0	Pts 54 42 36		
INTERCEPTIONS Name Dominique Harris Georg Coleman Morris Blueford Jamal Schulters	No 3 2 2 2	Yds 0 24 9 0	Avg 0.0 12.0 4.5 0.0	TD 0 0 0	Lg 0 24 9 0		
DEFENSE Name Dominique Harris Amara Kamara Jamal Schulters	ST 35 25 35	AT 39 41 29	TT 74 66 64	TFL 1.5 2.5 3.5	SK 0.0 0.0 0.0	INT 3 0 2	
PUNT RETURNS Name Marquise Liverpool Daryl Robinson Delano Green	No 15 11 5	Yds 81 23 56	Avg 5.4 2.1 11.2	TD 0 0 0	Lg 16 5 25		
KICK OFF RETURNS Name Travis Shelton Jamal Schulters Daryl Robinson	No 33 7 6	Yds 713 120 80	Avg 21.6 17.1 13.3	TD 0 0	Lg 51 25 26		
PUNTING Name Jeff Wathne	No 60	Yds 2332	Avg 38.9	Lg 67	120 11	TB 4	
FIELD GOALS Name Jake Brownell	FGM 12	FGA 20	Pct 60.0	Lg 41	Blk 0		

TEMPLE TEAM STAT	ISTICS					
2007 STATISTICS ALL GAMES TEAM STATISTICS SCORING Points Per Game FIRST DOWNS Rushing Passing Penalty RUSHING YARDAGE Yards gained rushin Yards lost rushing Rushing Attempts Average Per Game TDS Rushing PASSING YARDAGE Att-Comp-Int Average Per Pass Average Per Catch Average Per Catch Average Per Catch Average Per Game TDS Passing TOTAL OFFENSE Total Plays Average Per Play Average Per Game KICK RETURNS: #YAR KICK RETURNS: #YAR KICK RETURNS: #YAR KICK RETURN AVERAU FUMBLES-LOST PENALTIES-YARDS Average Per Game FUNT RETURN AVERAU	g ARDS ARDS IDS AGE IAGE		7.0 11.3 218.1 15 3464 736 4.7 314.9 55-10 314.9 55-10 31-10 13-5 18.3 5.2 4.1 31-14 65-5 5 5 .0.1 63-23	212-11 1 1 1 1 1 1 1 1 1 1 1 1	6.6 11.2 191.7 15 3924 749 5.2 356.7 37.6 9 24.28 11.15 18.7 11.9 14.4 21.11 66.59 54.3 50.15) 188-13 , 13 36 58 2 77
Average Per Punt Net punt average TIME OF POSSESSIO 3RD-DOWN CONVER		IE	37.2 31.4 30:1 3 55/1		38.3 33.9 29:47 49/1	
3rd-Down Pct 4TH-DOWN CONVER 4th-Down Pct SACKS BY-YARDS	SIONS		34% 9/18 50% 19-12		33% 9/17 53% 39-28	
MISC YARDS Touchdowns Scof Field Goals-Attem On-Side Kicks Red-Zone Scores Red-Zone Touchdo Pat-Attempts Attendance	IPTS		14-38	3 66% 3 37% 9 95%	18-40) 73%) 45% 94%
Games/Avg Per Gan Neutral Site Games	ne		6/28		5/22 0/0	
SCORE BY QUARTER	1 S 1st	2nd	3rd	4th	OT	Total
Temple Opponents	21 86	82 81	32 61	59 71	-	194 299

MID-AMERICAN CONFERENCE

WEST DIVISION

Cent Ball

East

Tole

Wes Nort

Miar Bow

Buff

Tem

Ohic Akro

Kent

_____ _____ <u>30</u>____

_____ ____ _____

50

40

30

20

10 _____

	MAC		0	VERA	LL	
W	L	PCT.	W	L	PCT.	
5	1	.833	6	5	.545	
4	2	.667	6	5	.545	
3	4	.429	4	8	.333	
3	4	.429	5	6	.455	
2	4	.333	4	7	.364	
1	5	.167	2	9	.182	
	5 4 3 3 2	W L 5 1 4 2 3 4 3 4 2 4	W L PCT. 5 1 .833 4 2 .667 3 4 .429 3 4 .429 2 .4 .333	W L PCT. W 5 1 .833 6 4 2 .667 6 3 4 .429 4 3 4 .429 5 2 4 .333 4	W L PCT. W L 5 1 .833 6 5 4 2 .667 6 5 3 4 .429 4 8 3 4 .429 5 6 2 4 .333 4 7	W L PCT. W L PCT. 5 1 .833 6 5 .545 4 2 .667 6 5 .545 3 4 .429 4 8 .333 3 4 .429 5 6 .455 2 4 .333 4 7 .364

EAST DIVISION

	MAC		0	VERA	LL	
W	L	PCT.	W	L	PCT.	
5	1	.833	6	5	.545	
5	2	.714	7	4	.636	
4	3	.571	4	7	.364	
4	3	.571	4	7	.364	
3	4	.429	5	6	.455	
3	4	.429	4	7	.364	
1	6	.143	3	8	.273	
	5 5 4 3 3	W L 5 1 5 2 4 3 4 3 3 4 3 4	5 1 .833 5 2 .714 4 3 .571 4 3 .571 3 4 .429 3 4 .429 3 4 .429	W L PCT. W 5 1 .833 6 5 2 .714 7 4 3 .571 4 4 3 .571 4 3 4 .429 5 3 4 .429 4	W L PCT. W L 5 1 .833 6 5 5 2 .714 7 4 4 3 .571 4 7 4 3 .571 4 7 3 4 .429 5 6 3 4 .429 4 7	W L PCT. W L PCT. 5 1 .833 6 5 .545 5 2 .714 7 4 .636 4 3 .571 4 7 .364 4 3 .571 4 7 .364 3 4 .429 5 6 .455 3 4 .429 4 7 .364

LAST WEEK'S RESULTS

Nov. 13 (Tuesday) Ball State 41, Toledo 20 *

Nov. 14 (Wednesday) Miami 7, Akron 0 *

Nov. 16 (Friday) Eastern Michigan 48, Central Michigan 45 *

Nov. 17 (Saturday) Temple 24, Kent State 14 * Bowling Green 31, Buffalo 17 * Western Michigan 28, Iowa 19 Navy 35, Northern Illinois 24

THIS WEEK'S SCHEDULE

Nov. 23 (Friday) Akron vs. Central Michigan, 11 a.m. * Bowling Green vs. Toledo, 2:30 p.m. *

Nov. 24 (Saturday) Buffalo at Kent State, 1 p.m. * Temple at Western Michigan, 2 p.m. * Miami at Ohio, 2 p.m. * Ball State at Northern Illinois, 3 p.m. *

All times are local to home team and subject to change * Mid-American Conference (MAC) contest





No. 4/3 WEST VIRGINIA (9-1, 4-1 Big East) THIS WEEK: vs. No. 20/21 Connecticut, Nov. 24, 3:30 p.m. (ABC) LAST: No. 24 Cincinnati - W, 28-23 NEXT: vs. Pittsburgh (Dec. 1)



INDIANA (7-5 3-5 Big Ten) THIS WEEK: End of Regular Season LAST: Purdue - W, 27-24

NEXT: Bowl Eligible (TBD)



No. 3/4 MISSOURI (10-1, 6-1 Big 12) THIS WEEK: vs. No. 2 Kansas (Arrowhead Stadium), Nov. 24, 7 p.m. (ABC) LAST: Kansas State - W, 49-32 NEXT: Big 12 Championship Game (Dec. 1)



CENTRAL CONNECTICUT STATE (6-5, 4-2 NEC) THIS WEEK: End of Regular Season LAST: Albany - L, 49-14

NEXT: Possible FCS Playoff Berth (TBD



 TOLEDO (5-6, 3-4 MAC)

 THIS WEEK: at Bowling Green, Nov. 23, 2:30 p.m. (ESPNU)

 LAST: Ball State - L, 41-20

 NEXT: End of Season



AKRON (4-7, 3-4 MAC) THIS WEEK: vs. Central Michigan, Nov. 23, 11 a.m. (ESPNU) LAST: Miami - L, 7-0 NEXT: End of Season



NORTHERN ILLINOIS (2-9, 1-5 MAC) THIS WEEK: vs. Ball State, Nov. 24, 3 p.m. (CSN Chicago) LAST: Navy - L, 35-24 NEXT: End of Season



BALL STATE (6-5, 4-2 MAC) THIS WEEK: at Northern Illinois, Nov. 24, 3 p.m. (CSN Chicago) LAST: Toledo - W, 41-20 NEXT: Bowl Eligible (TBD)



EASTERN MICHIGAN (4-8, 3-4 MAC) THIS WEEK: Open Week LAST: Central Michigan - W, 48-45

NEXT: End of Season



CENTRAL MICHIGAN (6-5, 5-1 MAC) THIS WEEK: at Akron, Nov. 23, 11 a.m. (ESPNU) LAST: Eastern Michigan - L, 48-45

NEXT: vs. Miami (Dec. 1)



IOWA (6-6, 4-4 BIG TEN) THIS WEEK: End of Regular Season LAST: Western Michigan - L, 28-19

NEXT: Bowl Eligible (TBD)



TEMPLE (4-7, 4-3 MAC) THIS WEEK: at Western Michigan, Nov. 24, 2 p.m. LAST: Kent State - W, 24-14

NEXT: End of Season

All times local to home teams National Polls: Associate Press/USA Today

GAME 12 - WESTERN MICHIGAN VS. TEMPLE - DEPTH CHART



56 • Andy Laue • 6-4 • 295 • So.

1

G

65 • Phillip Swanson • 64 • 307 • RFr. 63 • Paul Wasikowski • 63 • 291 • So. 64 • Schvier Truesdell • 63 • 304 • Sr. 75 • James Blair • 64 • 334 • Sr.

61 • Nick Clemens • 6-5 • 307 • RFr. 62 • Matt Williams • 6-3 • 304 • Sr. 63 • Paul Wasikowski • 6-1 • 291 • So. 72 • Anthony Parker • 6-5 • 340 • Fr.

E

82 • Branden Ledbetter • 6-5 • 230 • Jr.

87 • Keith Schultz • 6-3 • 236 • Sr.

88 • Anthony Middleton • 6-4 • 215 • Fr.

7 • Herb Martin • 6-1 • 193 • Sr.


83 • Jordan White • 6-0 • 206 • RFr.

27 · Jamarko Simmons · 6-2 · 234 · Jr. 4 • Jamelle Murray • 5-8 • 167 • RFr.

В

3 • Tim Hiller • 6-5 • 228 • So. 14 • Thomas Peregrin • 6-3 • 200 • Sr. 18 • Drew Burdi • 6-1 • 198 • RFr.

2 • Brandon West • 5-10 • 169 • So. 34 • Mark Bonds • 5-10 • 219 • Sr. 22 • Glenis Thomspon • 5-8 • 210 • So.



91 • Grant Nemeth • 6-2 • 260 • Jr.

92 • Kevin Cyrille • 6-3 • 255 • Fr.

43 • Boston McCornell • 6-1 • 233 • Jr.

51 • Harrison Porter • 6-0 • 220 • Fr.

59 • Dustin Duclo • 5-10 • 225 • Jr.

B 19 · Cornelius Robinson · 6-2 · 211 · Jr.

50 • Garrett Sosnovich • 6-0 • 223 • Jr. 16 • Anthony Williams • 6-3 • 230 • R-Fr.

HB

1 • E.J. Biggers • 6-0 • 180 • Jr. 25 • David Lewis • 5-10 • 170 • Fr.



9 • Louis Delmas • 5-11 • 196 • Jr. 38 • Anthony Gebhart • 5-8 • 190 • Sr.

SS 26 • C.J. Wilson • 6-2 • 206 • Jr. 33 • Mario Armstrong • 6-0 • 188 • Fr.



46 • Desman Stephen • 6-0 • 190 • Jr.

K0

17 • Mike Jones • 6-0 • 184 • Sr. 66 • Chris Kelly • 5-10 • 210 • So.

69 • Tom Harrington • 6-0 • 223 • So.

71 • Brian Bailey • 6-4 • 287 • Jr.

FG 17 • Mike Jones • 6-0 • 184 • Sr. 66 • Chris Kelly • 5-10 • 210 • So.

39 • Jim Lanev • 6-4 • 212 • Sr. 17 • Mike Jones • 6-0 • 184 • Sr. 17 • Mike Jones • 6-0 • 184 • Sr.

66 • Chris Kelly • 5-10 • 210 • So.

2 • Brandon West • 5-10 • 169 • So.

38 • Anthony Gebhart • 5-8 • 190 • Sr. 40 • Kirk Elsworth • 6-0 • 225 • Jr.

D

39 • Jim Laney • 6-4 • 212 • Sr. 17 • Mike Jones • 6-0 • 184 • Sr.



11 • Schneider Julien • 5-10 • 170 • Jr. 1 • E.J. Biggers • 6-0 • 180 • Jr.

Z)

NO N/	AME	POS	HT	WT	ELG/CL	HOMETOWN	LAST SCHOOL	NO	NAME	POS	HT	WT	ELG/CL	HOMETOWN	LAST SO
1 E.	.J. Biggers ••	CB	6-0	180	Jr./Jr.	North Miami Beach, Fla.	North Miami Beach HS	58	Lee Pethan	OL	6-4	285	Fr./Fr.	Hilbert, Wis.	Hilb
2 Br	randon West •	RB	5-10	169	So./So.	Brunswick, Ga.	Camden County HS	59	Dustin Duclo ••	LB	5-11	225	Jr./Sr.	Southgate, Mich.	Anders
3 Ti	im Hiller •	QB	6-5	228	So./Jr.	Orrville, Ohio	Orrville HS								
Ja	amelle Murray	WR	5-8	167	R-Fr./So.	Delray, Fla.	Atlantic HS	60	Nick Mitchell	OL	6-1	290	R-Fr./So.	Palatine, III.	William Frie
	eshon Lawrence	WR	6-0	175	Fr./Fr.	College Park, Ga.	Westlake HS	61	Nick Clemens	OL	6-5	307	R-Fr./So.	Waunakee, Wisc.	Waunał
	onden Fryar ••	CB	5-11	192	Jr./Sr.	Jobstown, N.J.	Holy Cross HS	62	Matt Williams • • •	OG	6-3	304	Sr./Sr.	Fishers, Ind.	Hamilton Southeast
	erb Martin •	WR	6-1	193	Sr./Sr.	Lakewood, Calif.	Pasadena CC	63	Paul Wasikowski •	C	6-3	291	So./Jr.		Cud
					,								,	Cudahy, Wis.	
	arrell Copeland ••	LB	6-1	221	Sr./5th	Jonesboro, Ga.	Jonesboro HS	64	Schyler Truesdell	OG	6-3	304	Sr./Sr.	Hazel Crest, III.	Mt. Car
) Lo	ouis Delmas ••	FS	6-0	196	Jr./Jr.	North Miami Beach, Fla.	North Miami Beach HS	65	Phillip Swanson	OL	6-4	307	R-Fr./So.	Grand Haven, Mich.	Grand Ha
								66	Chris Kelly	Κ	5-10	210	So./So.	Walled Lake, Mich.	Walled Lake Cer
LO De	ennis Reedy	QB	6-3	199	Jr./Sr.	South Lyon, Mich.	South Lyon HS	67	Rob Johnson • •	OT	6-5	338	Jr./Sr.	Grand Blanc, Mich.	Grand Bl
L1 Sc	chneider Julien	WR	5-10	175	Jr./Jr.	Miami, Fla.	Foothill CC	68	Cody Cielenski	DT	6-2	280	So./Jr.	Downers Grove, III.	N
12 Ro	obert Arnheim	QB	6-2	180	Fr./Fr.	Orlando, Fla.	Edgewater HS	69	Tom Harrington •	LS	6-0	223	So./So.	Chicago, III.	St.
L4 Th	homas Peregrin	QB	6-3	200	Sr./Sr.	Sparks, Nev.	Bakersfield CC								
	ndy Dorcely •	СВ	6-0	194	So./So.	Miami, Fla.	North Miami Beach HS	71	Brian Bailey	OG	6-4	287	Sr./Sr.	Hoyt, Kan.	Garden
	nthony Williams	LB	6-3	230	R-Fr./So.	Miami, Fla.	Miami Edison HS	72	Anthony Parker	OL	6-5	305	Fr./Fr.	Miami, Fla.	North Miami Be
	like Jones ••	K	6-0	230 184	Sr./5th	Miami Shores. Fla.		73		OL	6-3	295	Fr./Fr.	Kalamazoo, Mich.	
					,		Monsignor Pace HS		Josh Droppers				,		Portage North
	Irew Burdi	QB	6-1	198	R-Fr./So.	Downers Grove, III.	Downers Grove HS	75	James Blair • • •	0T	6-4	334	Sr./5th	Detroit, Mich.	Pers
) Co	ornelius Robinson ••	LB	6-2	211	Jr./Sr.	Atlanta, Ga.	Booker T. Washington HS	76	Steve Ellingsen ••	OT	6-4	307	Jr./Jr.	Crown Point, Ind.	Crown F
								77	Matt Lochmann	OT	6-4	299	So./Jr.	Hartland, Wis.	Arrowh
	aleb Clark	QB	6-2	212	So./Jr.	Calgary, Alb.	Bow Valley HS	78	Robbie Krutilla •••	С	6-3	314	Sr./5th	Summit, III.	Mount Car
2 GI	ilenis Thompson •	RB	5-8	210	So./So.	West Palm Beach, Fla.	Palm Beach Lake HS	79	Jonathan Jack	0L	6-6	305	Fr./Fr.	Matteson, III.	Marian Catl
3 Ni	lic Saad •••	FB	6-2	219	Sr./5th	Clinton Township, Mich.	Chippewa Valley HS								
	obby Crawford	RB	5-7	191	R-Fr./So.	Lauderdale Lakes, Fla.	Saint Thomas Aquinas HS	80	Fernand Kashama	LB	6-3	221	Jr./Sr.	Toronto, Ontario	Notre D
	avid Lewis	CB	5-10	170	Fr./Fr.	Deerfield Beach, Fla.	Deerfield Beach HS	80	James Randall ^	TE	6-4	254	So./Jr.	Vernon Hills. III.	Vernon
	aleb Morris ^	K	6-0	210	R-Fr./So.	Coudersport, Pa.	Coudersport HS	81	Juan Nunez	WR	6-0	172	50./ J1. Fr./Fr.	Miami, Fla.	Miami Caro
													,	- , -	
	J. Wilson ••	SS	6-2	206	Jr./Sr.	Chicago, III.	North Chicago HS	82	Branden Ledbetter •		6-5	230	Jr./Sr.	Fort Lauderdale, Fla.	St. Thomas Aqu
	amarko Simmons ••	WR	6-2	234	Jr./Sr.	Flint, Mich.	Central HS	83	Jordan White	WR	6-0	206	R-Fr./So.	North Ridgeville, Ohio	North Ridge
	eith Dixson	CB	6-1	185	Fr./Fr.	Flint, Mich.	Harmony PS	84	Matt Stevens •	TE	6-4	243	So./Jr.	Wheaton, III.	Warrenville S
) Sc	cott Gajos	LB	6-0	223	Jr./Sr.	Warren, Mich.	Fitzgerald HS	85	Joel Workman	TE	6-4	210	Fr./Fr.	Howe, Ind.	Lake
								86	Kelly Martin	WR	6-3	180	Sr./5th	Lafayette, Ind.	McCutcl
De	ervon Wallace	CB	6-0	180	Fr./Fr.	Stone Mountain, Ga.	Tower HS	87	Keith Schultz ·	TE	6-3	236	Sr./5th	Almont, Mich.	Alr
Ni	lick Hunter	SS	6-1	210	Fr./Fr.	College Park, Ga.	Benjamin E. Banneker HS	88	Anthony Middleton	TE	6-4	215	Fr./Fr.	Deerfield Beach, Fla.	Mo
	ames O'Neill	TE	6-5	235	R-Fr./So.	Grand Haven, Mich.	Grand Haven HS	89	Kyle McDowell	WR	6-0	185	Fr./Fr.	Doral, Fla.	Christopher Colun
	lario Armstrong	SS	6-0	188	Fr./Fr.	Warner Robbins, Ga.	Northside HS	00	Tyle Mobowell		00	100	11./11.	borai, ma.	onnatopher oolun
	lark Bonds •••	SS RB	6-0 5-10					0.0	Zach Davidson	DE	60	240	Ir /Cr	Paging Wig	Washington
				219	Sr./Sr.	Indianapolis, Ind.	Warren Central HS	90	Zach Davidson ••	DE	6-2		Jr./Sr.	Racine, Wis.	Washington
	lick Davis ^	WR	6-0	168	Fr./Fr.	Kalamazoo, Mich.	Kalamazoo Central HS	91	Grant Nemeth	DT	6-2	270	Jr./Jr.	Wheaton, III.	Warrenville S
	ustin Pritchard ••	LB	6-4	233	Jr./Jr.	Lebanon, Ohio	Lebanon HS	92	Kevin Cyrille	DT	6-3	255	Fr./Fr.	Miami, Fla.	North Miami B
	aron Deshazor	RB	5-8	190	Fr./Fr.	Portage, Mich.	Portage Central HS	93	John Russell	DT	6-3	269	Jr./Jr.	Loganville, Ga.	The Hur
7 Be	en Armer ^	Ρ	5-10	201	Fr./Fr.	Janesville, Wis.	Parker HS	95	Chris Pyant	DT	6-3	269	R-Fr./So.	Farmington Hills, Mich.	Hari
7 Br	rooks Bunbury	Κ	5-8	188	R-Fr./So.	Leland, Mich.	Central HS	97	Andrew Wersel	DE	6-0	240	Fr./Fr.	Mason, Ohio	Mo
8 Ar	nthony Gebhart •	FS	5-9	190	Sr./5th	Addison, III.	Lake Forest College	98	Cory Flom • •	NG	6-4	276	Jr./Sr.	Prior Lake, Minn.	Academy of Hol
	im Laney ••	Ρ	6-4	212	Sr./5th	Toledo, Ohio	St. Francis de Sales HS	99	Nick Varcadipane ••	DT	6-2	285	Jr./Sr.	Totowa, N.J.	Passaic V
) Ki	irk Elsworth ••	RB	6-0	225	Jr./Jr.	Goodrich, Mich.	Goodrich HS	• •	tters earned						
	an Krasinski	LB	6-0	212	So./Jr.	Mattawan, Mich.	Mattawan HS		plicate Number						
	ylan VanFossen ^	K	5-10	165	Fr./Fr.	Lake Orion, Mich.	Lake Orion HS		P	amunity C	olloro: IC	= lunior	22 anallon	= Secondary School; PS = Pre	an School: MS = Milit
	had Baliko	TE	6-3	239	,	Fenton, Mich.		110 -	- Tilgii Joliool, oo - ooli	innunity o	unege, Jo	- Junioi	college, oo	- occorruary ocnoor, r o - r re	5p 301001, 1413 - 141110
					So./Jr.		Brighton HS								
	litch Vorick ^	LB	6-2	220	Fr./Fr.	Mattawan, Mich.	Mattawan HS								
	oston McCornell	LB	6-1	233	Jr./Jr.	Macon, Ga.	Georgia MS								
	esman Stephen •	CB	6-0	190	Jr./Sr.	Flint, Mich.	Central HS								
7 Jo	onathan Wright •	SS	5-10	190	So./Jr.	Grosse Pointe, Mich.	University Liggett HS								
3 Ju	ustin Braska •	DE	6-4	234	So./Jr.	DeWitt, Mich.	DeWitt HS								
0 Ga	arrett Sosnovich •	LB	6-0	223	Jr./Jr.	Clarendon Hills, III.	Hinsdale Central HS								
	arrison Porter	LB	6-0	220	Fr./Fr.	Fort Lauderdale, Fla.	Dillard HS								
	latt Pickens	LB	6-0		R-Fr./So.	Bloomfield, Mich.	Brother Rice HS								
	ireg Marshall ••	DE	6-1	245	Jr./Jr.	Portage, Mich.	Northern HS								
	ezmond Gray	DT	6-4	245 295	Sr./5th	Detroit, Mich.	Cass Technical HS								
	ndy Laue •	OG	6-4	295	So./Jr.	Barrington, III.	Barrington HS								
' Ti	im Balice	Р	5-11	195	R-Fr./So.	Ionia, Mich.	Ionia HS								

								2007	BRONCO ALP	HAB		STEP	,					
G								2001										
—	NO	NAME	POS	HT	WT	ELG/CL	HOMETOWN		LAST SCHOOL	NO	NAME	POS	HT	WT	ELG/CL	HOMETOWN	LAST SCHOOL	
	37 33	Ben Armer	P SS	5-10 6-0	201 188	Fr./Fr.	Janesville, Wis. Warner Robbins.	<u></u>	Parker HS	7	Herb Martin •	WR WR	6-1 6-3	193 180	Sr./Sr.	Lakewood, Calif.	Pasadena CC McCutcheon HS	
_	33 12	Mario Armstrong Robert Arnheim	55 0B	6-0 6-2	188	Fr./Fr. Fr./Fr.	Orlando, Fla.	ud.	Northside HS Edgewater HS	86 43	Kelly Martin Boston McCornell	LB	6-3 6-1	233	Sr./5th Jr./Jr.	Lafayette, Ind. Macon, Ga.	Georgia MS	
	12	Robert Armein	QD.	02	100	,	onunuo, nu.		Eugewater no	89	Kvle McDowell	WR	6-0	185	Fr./Fr.	Doral, Fla.	Christopher Columbus HS	
_	71	Brian Bailey	OG	6-4	287	Sr./Sr.	Hoyt, Kan.		Garden City CC	88	Anthony Middleton	TE	6-4	215	Fr./Fr.	Deerfield Beach, Fla.	Monarc HS	
10	57	Tim Balice	Р	5-11	195	R-Fr./So.	Ionia, Mich.		Ionia HS	60	Nick Mitchell	OL	6-1	290	R-Fr./So.	Palatine, III.	William Friend HS	
	42	Chad Baliko	TE	6-3	239	So./Jr.	Fenton, Mich.		Brighton HS	26	Caleb Morris ^	K	6-0	210	R-Fr./So.	Coudersport, Pa.	Coudersport HS	
—	1 75	E.J. Biggers •• James Blair •••	CB OT	6-0 6-4	180 334	Jr./Jr. Sr./5th	North Miami Bea Detroit, Mich.	ach, Fla.	North Miami Beach HS Pershing HS	4	Jamelle Murray	WR	5-8	167	R-Fr./So.	Delray, Fla.	Atlantic HS	
	34	Mark Bonds •••	RB	5-10	219	Sr./Sr.	Indianapolis, Ind	L	Warren Central HS	91	Grant Nemeth	DT	6-2	270	Jr./Jr.	Wheaton, III.	Warrenville South HS	
	48	Justin Braska •	DE	6-4	234	So./Jr.	DeWitt, Mich.	-	DeWitt HS	81	Juan Nunez	WR	6-0	172	Fr./Fr.	Miami, Fla.	Miami Carol City HS	
_	37	Brooks Bunbury	Κ	5-8	188	R-Fr./So.	Leland, Mich.		Central HS									
10 10 11 10 10 10 10 10 10 10	18	Drew Burdi	QB	6-1	198	R-Fr./So.	Downers Grove,	Ⅲ.	Downers Grove HS	32	James O'Neill	TE	6-5	235	R-Fr./So.	Grand Haven, Mich.	Grand Haven HS	
20	68	Cody Cielenski	DT	6-2	280	So./Jr.	Downers Grove,	Ш	North HS	72	Anthony Parker	OL	6-5	305	Fr./Fr.	Miami, Fla.	North Miami Beach HS	
_	20	Caleb Clark	QB	6-2	212	So./Jr.	Calgary, Alberta		Bow Valley HS	14	Thomas Peregrin	QB	6-3	200	Sr./Sr.	Sparks, Nev.	Bakersfield CC	
_	61	Nick Clemens	ÔL	6-5	307	R-Fr./So.	Waunakee, Wisc		Waunakee HS	58	Lee Pethan	ÖL	6-4	285	Fr./Fr.	Hilbert, Wis.	Hilbert HS	
	8	Darrell Copeland ••	LB	6-1	221	Sr./5th	Jonesboro, Ga.	_	Jonesboro HS	53	Matt Pickens	LB	6-0	215	R-Fr./So.	Bloomfield, Mich.	Brother Rice HS	
	24 92	Bobby Crawford Kevin Cyrille	RB DT	5-7 6-3	191 255	R-Fr./So. Fr./Fr.	Lauderdale Lake Miami, Fla.	es, Fla.	Saint Thomas Aquinas HS North Miami Beach HS	51 35	Harrison Porter Austin Pritchard ••	LB LB	6-0 6-4	220 233	Fr./Fr. Jr./Jr.	Fort Lauderdale, Fla. Lebanon, Ohio	Dillard HS Lebanon HS	
—	52	Revin Cynne	DI	0-3	200	п./п.	widiii, rid.		NULUI MIAIIII DEALII HO	95	Chris Pyant	DT	6-3	255	R-Fr./So.	Farmington Hills, Mich.	Harrison HS	
30	90	Zach Davidson ••	DE	6-2	239	Jr./Sr.	Racine, Wis.		Washington Park HS						, •••			
<u> </u>	35	Nick Davis ^	WR	6-0	168	Fr./Fr.	Kalamazoo, Micl	h.	Kalamazoo Central HS	80	James Randall ^	TE	6-4	254	So./Jr.	Vernon Hills, III.	Vernon Hills HS	
_	9	Louis Delmas ••	FS	6-0	196	Jr./Jr.	North Miami Bea	ach, Fla.	North Miami Beach HS	10	Dennis Reedy	QB	6-3	200	Jr./Sr.	South Lyon, Mich.	South Lyon HS	
	36 28	Jaron Deshazor Keith Dixson	RB CB	5-8 6-1	190 185	Fr./Fr. Fr./Fr.	Portage, Mich. Flint. Mich.		Portage Central HS Harmony PS	19 93	Cornelius Robinson • • John Russell	LB DT	6-2 6-3	211 269	Jr./Sr. Jr./Jr.	Atlanta, Ga. Loganville, Ga.	Booker T. Washington HS The Hun School	
<u> </u>	15	Andy Dorcely •	CB	6-0	105	So./So.	Miami, Fla.		North Miami Beach HS	55	501111103561	DI	0-0	203	JI./ JI.	Loganville, da.	The Hull School	
	73	Josh Droppers	OL	6-3	295	Fr./Fr.	Kalamazoo, Micl	h.	Portage Northern HS	23	Nic Saad •••	FB	6-2	219	Sr./5th	Clinton Township, Mich.	Chippewa Valley HS	
	59	Dustin Duclo ••	LB	5-11	225	Jr./Sr.	Southgate, Mich		Anderson HS	87	Keith Schultz •	TE	6-3	236	Sr./5th	Almont, Mich.	Almont HS	
40	76	Stove Ellipseen	OT	6-4	307	Jr./Jr.	Crown Point. Ind		Crown Doint UC	27 50	Jamarko Simmons • •	WR	6-2 6-0	234 233	Jr./Sr.	Flint, Mich. Clarendon Hills. III.	Central HS	
—	40	Steve Ellingsen •• Kirk Elsworth ••	OT RB	6-0	225	Jr./Jr.	Goodrich. Mich.		Crown Point HS Goodrich HS	50 46	Garrett Sosnovich • Desman Stephen •	LB CB	6-0 6-0	235 190	Jr./Jr. Jr./Sr.	Flint, Mich.	Hinsdale Central HS Central HS	
_	10	Turk Elonorui	no	00	220	51.7 51.	doounon, mion.		dodalointo	84	Matt Stevens •	TE	6-4	243	So./Jr.	Wheaton, III.	Warrenville South HS	
=	98	Cory Flom • •	NG	6-4	276	Jr./Sr.	Prior Lake, Minn		Academy of Holy Angels	65	Phillip Swanson	OL	6-4	307	R-Fr./So.	Grand Haven, Mich.	Grand Haven HS	
—	6	Londen Fryar ••	CB	5-11	192	Jr./Sr.	Jobstown, N.J.		Holy Cross HS		01 · T		- 0		0 10			
50	29	Scott Gajos	LB	6-0	223	Jr./Sr.	Warren, Mich,		Fitzgerald HS	22 64	Glenis Thompson • Schyler Truesdell	RB OG	5-8 6-3	210 304	So./So. Sr./Sr.	West Palm Beach, Fla. Hazel Crest, III.	Palm Beach Lake HS Mt. Carmel HS	
50	38	Anthony Gebhart •	FS	5-9	190	Sr./5th	Addison, III.		Lake Forest College	01		ou	00	001	01.7 01.	nazor orobų m.		
<u> </u>	55	Dezmond Gray	DT	6-4	295	Sr./5th	Detroit, Mich.		Cass Technical HS	41	Dylan VanFossen ^	Κ	5-10	165	Fr./Fr.	Lake Orion, Mich.	Lake Orion HS	
	~~					0 10	01:		0. 5. 10	99	Nick Varcadipane ••	DT	6-2	285	Jr./Sr.	Totowa, N.J.	Passaic Valley HS	
<u> </u>	69 3	Tom Harrington • Tim Hiller •	LS QB	6-0 6-5	223 228	So./So. So./Jr.	Chicago, III. Orrville, Ohio		St. Rita HS Orrville HS	42 30	Mitch Vorick ^ Dervon Wallace	LB CB	6-2 6-0	220 180	Fr./Fr. Fr./Fr.	Mattawan, Mich. Stone Mountain, Ga.	Mattawan HS Tower HS	
_	31	Nick Hunter	SS	6-1	210	Fr./Fr.	College Park, Ga		Benjamin E. Banneker HS	50	Dervorr wallace	CD.	0-0	100	11./11.	Storie wouritain, da.	IOWEI IIO	
_										63	Paul Wasikowski •	С	6-3	291	So./Jr.	Cudahy, Wis.	Cudahy HS	
40	79 67	Jonathan Jack	0L OT	6-6 6-5	305	Fr./Fr.	Matteson, III.	ah	Marian Catholic HS	97	Andrew Wersel	DE	6-0	240	Fr./Fr.	Mason, Ohio	Moeller HS	
40	67 17	Rob Johnson • • Mike Jones • •	OT K	6-0	338 184	Jr./Sr. Sr./5th	Grand Blanc, Mi Miami Shores, F		Grand Blanc HS Monsignor Pace HS	2 83	Brandon West • Jordan White	RB WR	5-10 6-0	169 206	So./So. R-Fr./So.	Brunswick, Ga. North Ridgeville, Ohio	Camden County HS North Ridgeville HS	
_	11	Schneider Julien	WR	5-10	175	Jr./Jr.	Miami, Fla.		Foothill CC	16	Anthony Williams	LB	6-3	230	R-Fr./So.	Miami, Fla.	Miami Edison HS	
_										62	Matt Williams •••	OG	6-3	304	Sr./Sr.	Fishers, Ind.	Hamilton Southeastern HS	
_	80	Fernand Kashama	LB	6-3	221	Jr./Sr.	Toronto, Ontario		Notre Dame SS	26	C.J. Wilson ••	SS	6-2	206	Jr./Sr.	Chicago, III.	North Chicago HS	
—	41 66	Dan Krasinski Chris Kelly	LB K	6-0 5-10	212 210	So./Jr. So./So.	Mattawan, Mich. Walled Lake, Mic		Mattawan HS Walled Lake Central HS	85 47	Joel Workman Jonathan Wright •	TE SS	6-4 5-10	210 190	Fr./Fr. So./Jr.	Howe, Ind. Grosse Pointe, Mich.	Lakeland HS University Liggett HS	
_	78	Robbie Krutilla • • •	C	6-3	314	Sr./5th	Summit, III.	/1.	Mount Carmel HS	41	Jonatian wight *	33	0-10	190	30./ JI.	GIUSSE FUITLE, MICH.	University Liggett HS	
30						,				• Le	tters earned							
	39	Jim Laney ••	P	6-4	212	Sr./5th	Toledo, Ohio		St. Francis de Sales HS		plicate Number			l	0-11 00	Outradie of October 1 PO	Development MO	
	56 5	Andy Laue • Deshon Lawrence	OG WR	6-4 6-0	295 175	So./Jr. Fr./Fr.	Barrington, III. College Park, Ga	1	Barrington HS Westlake HS	H5 =	nigh School; CC = Comr	nunity Ci	niege; JC	– JUNIOľ	college; 55	- Secondary School; PS = I	Prep School; MS = Military School	
	82	Branden Ledbetter • •	TE	6-5	230	Jr./Sr.	Fort Lauderdale,		St. Thomas Aquinas HS									
_	25	David Lewis	CB	5-10	170	Fr./Fr.	Deerfield Beach,		Deerfield Beach HS									
	77	Matt Lochmann	OT	6-4	299	So./Jr.	Hartland, Wis.		Arrowhead HS									
	54	Greg Marshall ••	DE	6-1	245	Jr./Jr.	Portage, Mich.		Northern HS									
20																		
_																		
_																		
_																		
																		_
10	\A/A	IU FOOTBALL PRONU			c			Scott G	aios		GUY•	us	Lee	Petha	an		PET • on	
_			NUATI		E		N1 -		d Kashama		kuh•SHAH•m			Saad			SAD	
20 20 10 10		twain Allen					N•twan		avanagh		KAV•uh•nau				osnovich		SOZ • no • vitch	
		dy Cielenski I Cubit			se	e • uil • Lt	EN•skee O•bit	Robbie	Krutilla		kroo•TILL•	uh			adipane		var•KAD•eh•pain	
		vin Cyrille					sir•ILL	Andy La			Lau•				allace		der • VON	
—		n Daoust					DOWST		Lawrence		deh•SHAV				ikowski	WA	HS•eh•kow•skee	
G		dy Dorcely				D	OR•slee	Grant N			NEh • me		And	Irew W	ersel		WER•sul	
		stin Duclo					000 • klo	Juan N	unez		NOON • y	ez						

	G
_	
	 _
	10
	 _
	20
	 _
	30
	40
	50
	_
	 _
	40
	 _
	30
	 _
	20
	10
	—
	 _
	 =
	 _

G

-		
	WMU FOOTBALL PRONUNCIATION GUIDE	
	Antwain Allen	AN•twan
_	Cody Cielenski	see • uh • LEN • skee
	Bill Cubit	Q•bit
	Kevin Cyrille	sir•ILL
	Tim Daoust	DOWST
	Andy Dorcely	DOR • slee
	Dustin Duclo	D00•klo

Scott Gajos Fernand Kashama Scott Kavanagh Robbie Krutilla Andy Laue Deshon Lawrence Grant Nemeth Juan Nunez Thomas Peregrin

GUY•us kuh•SHAH•muh KAV • uh • naugh kroo•TILL•uh Lau•ee deh•SHAWN NEh • meth NOON • yez PAIR • eh • grin

Lee Pethan Nic Saad Garrett Sosnovich Nick Varcadipane Dervon Wallace Paul Wasikowski Andrew Wersel

Tackles

Sacks

Tackles for Loss

Interceptions

Blocked Kicks

Fumble Recoveries

Forced Fumbles

Passes Deflected

Passes Defended

Receptions

Receiving Yards

Receiving TDs

Rushing Yards

Longest Run

Completions

Tackles

Passing Yards

Longest Reception

Rushing Attempts

Passing Attempts

Longest Completion

Passing Touchdowns

Two-Point Conversion Passes

Interception Return Yards

Longest Interception Yards

Interception Return TDs

LONDEN FRYAR

Season Highs

8 v Akron

NA

NA

NA

NA

6 v Akror

6 v Akron

Season Highs

71 at Toledo

48 at Toledo

8 at at Missouri

8 at at Missouri

1 at West Virginia

1 at West Virginia

14 at West Virginia

1 at West Virginia

1 at West Virginia

1 at Toledo

14 at West Virginia (TD)

7, 2x - last v Central Michigan

1. 2x - last v Central Michigan

1, 2x - last v Central Michigar

2.0 at Toledo

1 at Toledo

53 at Toledo

53 at Toledo

1, 2x - last v Central Michigan



Career Highs

8, 2x - last v Akron (10/6/07) 2.0 at Toledo (9/29/07) 1.0 v Toledo (9/9/06) 2 v Toledo (9/9/06) 106 v Toledo (9/9/06) 92 v Toledo (TD) 9/9/06) 1 v Toledo (9/9/06) 2 at Indiana (9/2/06) 1, 2x - last v Central Michgian (11/6/07) 1 at Florida State (11/18/06) 6 v Akron (10/6/07) 6 v Akron (10/6/07)



Career Highs

7, 2x - last v Central Michigan (11/6/07) 71, 2x - last at Toledo (9/29/07) 1, 6x - last v Central Michigan (11/6/07) 52 at Akron (11/24/06) 1, 5x - last v Central Michigan (11/6/07) 8 at at Missouri (9/15/07) 8 at at Missouri (9/15/07) 1, 2x - last at West Virginia (9/1/07) 1 at West Virginia (9/1/07) 14 at West Virginia (9/1/07) 14 at West Virginia (TD) (9/1/07) 1 at West Virginia (9/1/07) 1, 2x - last at West Virginia (9/1/07) 1 at Toledo (9/29/07)



Career Highs

12 at Bowling Green (10/22/05) 1.0, 6x - last at lowa (11/17/07) 1.0. 2x - last at Iowa (11/17/07) 1, 2x - last v Ball State (10/8/05) 1 at Iowa (11/17/07) 1. 8x - last at Eastern Michigan (10/27/07) 28 v Eastern Michigan (10/28/06) 28 v Eastern Michigan (10/28/06) 1 at Eastern Michigan (10/27/07) 2 at Indiana (9/2/06) 3 at Indiana (9/2/06) 49 at Toledo (9/29/07) 53 v Central Michigan (11/6/07) 1 v Kent State (10/29/05)



Career Highs

2 v Central Michigan (11/6/07) 13 at Northern Illinois (10/13/07) 13 at Northern Illinois (10/13/07) 3 v Central Connecticut State (9/22/07) 41 at Iowa (11/17/07) 38 at Iowa (11/17/07) 19 at Toledo (9/29/07) 36 at Toledo (9/29/07) 39 at Toledo (9/29/07) 53 at Toledo (9/29/07 1 v Ball State (10/20/07

Season Highs Tackles for Loss Passes Deflected Passes Defended Interception Return Yards Longest Interception Return Forced Fumbles Fumble Recoveries Longest Kick Return NA NA Passing Attempts NA NA NA Longest Completion NA

10

20

30

30

_____ ____ 20

Tackles

Interceptions

Completions

Yards Touchdowns


Rushing Attempts **Rushing Yards** Rushing TDs Longest Run 100-yd Rushing Games Receptions . Receiving Yards Receiving TDs Longest Reception Longest Kick Return Kick Return Yards All-Purpose Yards Tackles



Passing Attempts Completions Yards Touchdowns Longest Completion 300-yard passing games Rushing Attempts Rushing Yards Rushing TDs Longest Rur Punts Yards Punt Average Longest Punt Punts Inside 20



Receptions Receiving Yards Receiving TDs Longest Reception





E.J.

BIGGERS

Career Highs

8, 2x - last at Missouri (9/15/07)

1. 5x - last at lowa (11/17/07)

1. 2x - last v Central Connecticut State (9/22/07)

14 at Central Michigan (11/10/06)

1.0 v Indiana (9/8/07)

3 v Indiana (9/8/07)

3 v Indiana (9/8/07)

38 at Iowa (11/17/07)

38 at Iowa (11/17/07)

1 v Indiana (9/8/07)

1 v Cincinnati (1/6/07)

1 v Cincinnati (TD) (1/6/07)

76 v Cincinnati (TD) (1/6/07)

1 v Cincinnati (TD) (1/6/07)

76 v Cincinnati (TD) (1/6/07)

Career Highs

30 at Iowa (11/17/07)

5 (2 - 2006: 3 - 2007)

9 at Iowa (11/17/07)

93 at Iowa (11/17/07)

41 v Indiana (9/8/07)

212 v Indiana (9/8/07)

346 v Indiana (9/8/07)

2 at West Virginia (9/1/07)

98 v Indiana (TD) (9/8/07)

171 v Ball State (10/20/07)

66 v Ball State (10/20/07)

1, 2x - last at Iowa (11/17/07)

1, 7x - last v Central Michigan (11/6/07)

Season Highs 30 at Iowa 171 v Ball State 1, 4x - last v Central Michigan 66 v Ball State 3. last at lowa 9 at Iowa 93 at Iowa 1, 2x - last at lowa 41 v Indiana 98 v Indiana (TD) 212 v Indiana 346 v Indiana 2 at West Virginia

TIM HILLER

JAMELLE

MURRAY

Season Highs 51 v Indiana 28 v Indiana 375 v Akron 3, 4x - last at lowa 77 at Akron 4 - last at lowa 10. 2x - last v Ball State 16 v Central Connecticut State 1. 2x - last v Ball State 12 v Indiana 1 at Missouri 17 at Missouri 17.0 at Missour 17 at Missour 1 at Missouri 1, 2x - last v Ball State

Season Highs

3 v Central Connecticut State

1 v Central Connecticut State

27 v Central Connecticut State

17 v Central Connecticut State (TD)

Career Highs 51 v Indiana (9/8/07) 28 v Indiana (9/8/07) 375 v Akron (10/6/07) 5 v Ball State (10/8/05) 89 at Bowling Green (TD) (10/22/05) 5 (1 - 2005; 4 - 2007) 10. 3x - last v Ball State (10/20/07) 38 at Bowling Green (10/22/05 1. 3x - last v Ball State (10/20/07) 13 v Kent State (10/29/05) 1 at Missouri (9/15/07)

17 at Missouri (9/15/07) 17.0 at Missouri (9/15/07 17 at Missouri (9/15/07) 1 at Missouri (9/15/07) 1, 2x - last v Ball State (10/20/07) Tackles Tackles for Loss Sacks Fumble Recoveries Forced Fumbles Interceptions Interception Return Yards Longest Interception Return QB Hurries Passes Deflected Passes Defended Longest Kick Return Kick Return Yards Record a Safety

Season Highs

2 v Central Michigan 13 at Northern Illinois 13 at Northern Illinois 3 v Central Connecticut State 41 at Iowa 38 at Iowa 19 at Toledo 36 at Toledo 39 at Toledo 53 at Toledo 1 v Ball State



Season Highs 10, 3x - last at lowa 1.0, 2x - last at lowa 1.0 at Iowa NA 1 at Iowa 1 at Eastern Michigan 1 at Eastern Michigan 1 at Eastern Michigan

1 at Eastern Michigan 1, 2x - last at lowa 1. 3x - last at lowa 49 at Toledo 53 v Central Michigan 1 v Kent State

SCHNEIDER JULIEN

Punt Return Yards Tackles

Rushing Attempts

Rushing Yards

Longest Run

Receiving Yards

Longest Reception

Kick Return Yards

Longest Kick Return

Longest Punt Return

Receptions



Career Highs

3 v Central Connecticut State (9/22/07)

27 v Central Connecticut State (9/22/07)

1 v Central Connecticut State (9/22/07)

1 v Central Connecticut State (TD) (9/22/07

Tackles

Tackles for Loss

Passes Deflected

Passes Defended

Passing Attempts Completions Yards Touchdowns Longest Completion Rushing Attempts Longest Run

Tackles

Interceptions Interception Return Yards

Passes Deflected

Passes Defended

Longest Interception Return

10

Season Highs 17 at West Virginia 9 at West Virginia 71 at West Virginia 1 at West Virginia 20 at West Virginia 3 at West Virginia 4, 2x - last v Central Connecticut State

Season Highs

6 v Indiana

1 v Indiana

5 v Indiana

5 v Indiana

1 v Indiana 2 v Indiana THOMAS

PEREGRIN

ANDY

DORCELY

Career Highs

17 at West Virginia (9/1/07) 9, 2x - last at West Virginia (9/1/07) 71 at West Virginia (9/1/07) 2 v Toledo (9/9/06) 20 at West Virginia (9/1/07) 3 at West Virginia (9/1/07) 4, 2x - last v Central Connecticut State (9/22/07)

Tackles Tackles for Loss Sacks **OB** Hurries Interceptions Interception Retur Longest Intercepti

Season Highs 3. 2x - last v Central Michigan

Season Highs

1 v Indiana

NA

NA

NA

	NA
	NA
	NA
n Yards	NA
on Return	NA

CORNELIUS

ROBINSON

Career Highs 4 v Buffalo (10/1/05) 1.0 at Ball State (10/21/06) 1.0 at Ball State (10/21/06) 1 at Temple (9/24/05) 1 at Virginia (TD) (9/3/05) 55 at Virginia (9/3/05) 55 at Virginia (TD) (9/3/05)

ANTWAIN ALLEN

Career Highs 16 at Eastern Michigan (11/5/05) 2 v Ball State (10/8/05)

0.5, 2x - last v Kent State (10/29/05) 2 v Ball State (10/8/05)

Field Goals Points

Longest Field Goal Kick Offs Kick Off Yards Kick Off Average Touchbacks OB Kicks Punts Yards Punt Average Longest Punt Punts Inside 20 Tackles Rushing Attempts

Season Highs 3 v Ball State 11 v Ball State 45 v Ball State 8 v Central Connecticut State 460 v Central Connecticut State 65.3 v Akron 2 at Toledo 1 at Northern Illinois 2 at Northern Illinois 51 at Northern Illinois 25.5 at Northern Illinois 30 at Northern Illinois 2 at Northern Illinois 1, 2x - last at Toledo 1 v Central Michigan

MIKE JONES

Career Highs

Career Highs

6 v Indiana (9/8/07)

1 v Indiana (9/8/07)

5 v Indiana (9/8/07)

5 v Indiana (9/8/07)

1 v Indiana (9/8/07)

2 v Indiana (9/8/07)

3 v Ball State (10/20/07) 11 v Ball State (10/20/07) 45 v Ball State (10/20/07) 8 v Central Connecticut State (9/22/07) 460 v Central Connecticut State (9/22/07) 65.3 v Akron (10/6/07) 12 (2005) 2 (2005) - last at Northern Illinois (10/13/07) 2 at Northern Illinois (10/13/07) 51 at Northern Illinois (10/13/07) 25.5 at Northern Illinois (10/13/07) 30 at Northern Illinois (10/13/07) 2 at Northern Illinois (10/13/07) 1, 4x - last at Toledo (9/29/07) 1 v Central Michigan (11/6/07)

Rushing Attempts Rushing Yards Longest Run Rushing TDs Receptions Receiving Yards

Longest Reception

Tackles

Receptions

Receiving Yards

Receiving TDs

Tackles

Longest Reception

Longest Kick Return



9 v Central Connecticut State 49 v Central Connecticut State 9 v Central Connecticut State 1 v Central Connecticut State 1 at Missouri 8 at Missouri 8 at Missouri 1, 4x - last at lowa

9 v Central Connecticut State (9/22/07) 49 v Central Connecticut State (9/22/07) 15 at Ball State (10/21/06) 1 v Central Connecticut State (9/22/07) 1 at Missouri (9/15/07)

8 at Missouri (9/15/07) 8 at Missouri (9/15/07) 1, 4x - last at lowa (11/17/07)

Career Highs

1, 6x - last at lowa (11/17/07) 18 at Iowa (11/17/07) 18 at Iowa (11/17/07) 1, 2x - last at Central Michigan (11/10/06) 20 at Virginia Tech (9/11/04) 3 v Buffalo (10/5/05)

Passing Attempts Completions Yards Touchdowns Longest Completion

Rushing Attempts

Season Highs

2 v Central Connecticut State 2 v Central Connecticut State 18 v Central Connecticut State 1 v Central Connecticut State 17 v Central Connecticut State (TD) 2 v Indiana

DREW

BURD

Career Highs

2 v Central Connecticut State (9/22/07) 2 v Central Connecticut State (9/22/07) 18 v Central Connecticut State (9/22/07) 1 v Central Connecticut State (9/22/07) 17 v Central Connecticut State (TD) (9/22/07 2 v Indiana (9/8/07)



Season Highs 1 at Iowa 18 at Iowa 18 at Iowa NA NA 1. 2x - last at lowa





BOBBY **CRAWFORD**

Season Highs 3 v Central Connecticut State 6 v Central Connecticut State 3 v Central Connecticut State

Career Highs

3 v Central Connecticut State (9/22/07) 6 v Central Connecticut State (9/22/07) 3 v Central Connecticut State (9/22/07) Tackles Tackles for Loss Sacks

Fumble Recoveries

Season Highs 2 v Central Connecticut State 0.5 v Central Connecticut State 0.5 v Central Connecticut State

1 v Central Connecticut State

SCOTT

GAJOS

MARIO



Career Highs

2 v Central Connecticut State (9/22/07) 0.5 v Central Connecticut State (9/22/07) 0.5 v Central Connecticut State (9/22/07) 1 v Central Connecticut State (9/22/07)

Tackles

Rushing Attempts

Rushing Yards

Longest Run

10

20

30

10



Season Highs 1 v Central Connecticut State 1 v Central Connecticut State (9/22/07)

ARMSTRONG

1 v Akron (10/6/07) 1 v Akron (10/6/07 7 v Akron (10/6/07 7 v Akron (10/6/07)

Tackles Tackles for Loss Forced Fumbles Interceptions Interception Return Yards Longest Interception Yards Interception Return TDs QB Hurries Passes Deflected Passes Defended Forced Fumbles

C.J. WILSON

JAMARKO

SIMMONS

1.0. 2x - last at Eastern Michigan

Season Highs

13 v Indiana

1 at Toledo

1 at Missouri

1 at Missouri

2 v Ball State

2 v Ball State

1 at West Virginia

NA

46 at Missouri (TD)

46 at Missouri (TD)

Career Highs 13 v Indiana (9/8/07) 1.0, 4x - last at Eastern Michigan (10/27/07) 1. 2x - last at Toledo (9/29/07) 1, 6x - last at Missouri (9/15/07) 66 at Ohio (10/7/06) 66 at Ohio (TD) (10/7/06) 1, 3x - last at Missouri (9/15/07) 1 at Bowling Green (10/22/05) 2 v Ball State (10/20/07) 2 v Ball State (10/20/07) 1 at West Virginia (9/1/07)

Tackles

Season Highs

Season Highs

NA

NA

NA

NA

NA

NA

NA

NA

NA

11 at West Virginia

Rushing Attempts Rushing Yards Rushing TDs Longest Run 100-yd Rushing Games Receptions Receiving Yards Longest Reception Longest Kick Return



27 at Northern Illinois 143 at Toledo 2 at Toledo 32 at Northern Illinois 2, last at Northern Illinois 3 at Northern Illinois 25 at Northern Illinois 14 at Northern Illinois NA 1 v Central Michigan

57 v Toledo (9/9/06) 4, 2x - last v Eastern Michigan (10/28/06) 22 at Ball State (10/21/06) 45 at Bowling Green (11/6/04) 1 v Central Michigan (11/6/07)



Career Highs

14 v Ball State (10/8/05) 2.0 v Eastern Michigan (10/28/06) 1.5 v Buffalo (10/1/05) 1, 2x - last v Kent State (10/29/05) 1 v Cincinnati (1/6/07) 1 v Central Michigan (11/12/05) 12 v Central Michigan (11/12/05) 12 v Central Michigan (11/12/05) 1, 2x - last at Central Michigan (11/10/06) 1, 2x - last at Central Michigan (11/10/06)

Receptions Receiving Yards Longest Reception Receiving TDs Rushing Attempts Rushing Yards Longest Run Longest Kick Return Tackles

100-Yd Receiving Games Forced Fumbles Punt Block TD Return

Season Highs 14, 2x - last v Indiana 172 v Akron 52 v Akron 2, 2x - last v Akron 4 - last v Ball State 1. 6x - last at lowa 8 at Eastern Michigan 8 at Eastern Michigan NA 1. 2x - last at Toledo NA NA

Career Highs

14, 2x - last v Indiana (9/8/07) 172. 2x - last v Akron (10/6/07) 76 v Cincinnati (TD) (1/6/07) 2, 2x - last v Akron (10/6/07) 6 (2 - 2006; 4 - 2007) 3 v Kent State (10/29/05) 15, 2x - last at Florida State (11/18/06) 13 at Florida State (11/18/06) 26 at Virginia (9/3/05) 2 v Southern Illinois (9/24/05) 1 at Toledo (9/10/05) 1 at Toledo (9/10/05)

Tackles
Tackles for Loss
Sacks
Forced Fumbles
QB Hurries
Interceptions
Interception Return Yards
Longest Interception Return
Passes Deflected
Passes Defended

35

Career Highs 32 v Northern Illinois (10/14/06) 143 at Toledo (9/29/07) 2. 2x - last at Toledo (9/29/07) 6 (1 - 2005; 4 - 2006; 2 - 2007) 32 v Toledo (9/9/06)





IS

Career Highs

Tackles Fumble Recoveries Interceptions Interception Return Yards Longest Interception Return

33

Season Highs 5 v Akron 1 v Akron 1 v Akron 7 v Akron 7 v Akron

Career Highs 5 v Akron (10/6/07)

ANTHONY GEBHART

Season Highs 15 at Missouri 2.0 at Northern Illinois Tackles for Loss 1, 2x - last v Central Michigan Interception Return Yards 24 at Missouri 24 at Missouri Longest Interception Return Passes Deflected 2 at Missouri Passed Defended 3 at Missouri 2 at Eastern Michigan Kickoff Returns Kickoff Return Yards 51 at Eastern Michigan Longest Kickoff Return 32 at Eastern Michigan

Season Highs

71 v Indiana

2 v Ball State

1 at West Virginia

4 at West Virginia

Season Highs

NA

NA

NA

NA

NA

NA

NA

NA

NA

1 at Missouri

355 at West Virginia

7, 3x - last v Central Michigan

Career Highs

15 at Missouri (9/15/07) 2.0 at Northern Illinois (10/13/07) 1, 3x - last v Central Michigan (11/6/07) 24 at Missouri (9/15/07) 24 at Missouri (9/15/07) 2 at Missouri (9/15/07) 3 at Missouri (9/15/07) 3 at Central Michigan (11/10/06) 51 at Eastern Michigan (10/27/07) 32 at Eastern Michigan (10/27/07)

Career Highs 9 v Kent State (10/29/05)

71 v Indiana (9/8/07)

396 v Kent State (10/29/05)

50.7 at West Virginia (9/1/07)

3, 2x - last at West Virginia (9/1/07)

3, 6x - last v Central Michigan (11/6/07)

2 v Central Michigan (11/12/05)

4 at West Virginia (9/1/07)

Tackles Tackles for Loss Sacks **OB** Hurries Interceptions Interception Return Yards Interception Return TDs Longest Interception Return Forced Fumbles Passes Deflected Passes Defended Record a Safety

Season Highs 12, 2x - last v Central Michigan

2.0 v Central Connecticut State 1.0, 2x - last v Central Michigan 2 at Eastern Michigan 1 v Central Connecticut State 32 v Central Connecticut State (TD) 1 v Central Connecticut State 32 v Central Connecticut State 1, 2x - last v Akron 1, 2x - last v Ball State 1, 3x - last v Ball State 1 at Eastern Michigan

BOSTON

McCORNELL

Career Highs

12. 2x - Central Michigan (11/6/07) 2.0 v Central Connecticut State (9/22/07) 1.0, 2x - last v Central Michigan (11/6/07) 2 at Eastern Michigan (10/27/07) 1 v Central Connecticut State (TD) (9/22/07) 32 v Central Connecticut State (TD) (9/22/07) 1 v Central Connecticut State (9/22/07) 32 v Central Connecticut State (TD) (9/22/07) 1, 2x - last v Akron (10/6/07) 1, 2x - last v Ball State (10/20/07) 1, 3x - last v Ball State (10/20/07) 1 at Eastern Michigan (10/27/07)

Career Highs

4, 2x - last at West Virginia (9/1/07) 1, 2x - last at lowa (11/17/07) 34 at Virginia (TD) (9/16/06) 1 v Virginia (9/16/06) 34 at Virginia (TD) (9/16/06) 1 at Central Michigan (11/10/06) 1, 3x - last at at lowa (11/17/07)



Season Highs

1 at Iowa

6 at lowa

6 at lowa

1 at Iowa

NA

NA

4 at West Virginia

WRIGHT

1, 6x - last at Akron (11/24/06)



1 at Iowa (11/17/07)






Career Highs 4, 2x - last at lowa (11/17/07) 1.0. 5x - at lowa (11/17/07) 1.0, 4x - at Iowa (11/17/07)

DESMAN **STEPHEN**



NA 1 at lowa

Season Highs



2007 WESTERN MICHIGAN FOOTBALL GAME NOTES

Tackles Tackles for Loss Sacks

Season Highs 4, 2x - last at lowa 1.0. 2x - last at lowa 1.0 at Iowa

20

30

Tackles Interceptions Interception Return Yards Intercention Return TDs Longest Interception Return Passes Deflected Passes Defended Tackles Fumble Recoveries

JIM

NFY

Career Highs 10 v Ball State (10/8/05) 29 at Toledo (9/10/05) 28 at Toledo (9/10/05) 3 at Florida State (11/18/06) 9 at Florida State (11/18/06) 8 at Florida State (11/18/06) 45 v Central Michigan (11/12/05) 14 at Toledo (9/10/05) 2 at Toledo (9/10/05) 1 at Toledo (9/10/05)

10

20 20 30

Tackles

Interceptions

4

Punts

Yards Punt Average

Longest Punt

Touchbacks

Fair Catches

Punts 50+

Tackles

Kick Offs Kick Off Yards

Punts Inside 20

Kick Off Average

Rushing Attempts

Longest Reception

Longest Kick Return

Longest Punt Return Tackles

Rushing Yards

Longest Run

Receptions Reception Yards

Season Highs 4 v Akron 177 v Akron 53.0 v Central Connecticut State

Career Highs 4 v Akron (10/6/07) 177 v Akron (10/6/07) 53.0 v Central Connecticut State (9/22/07)

Blocked Kicks



Kick Offs

Kick Off Yards

Kick Off Average

Games Played

Games Started

Plays

GARRETT SOSNOVICH

HARRISON

PORTER

MATT

PICKENS

GREG

Tackles Tackles for Loss QB Hurries Passes Deflected Passes Defended Kick Returns Longest Kick Return Kick Return Yards

G

10

Season Highs 4 2x - last at lowa 0.5 at Eastern Michigan 1 at Eastern Michigan 1. 2x - last at lowa 1. 2x - last at lowa 2 at Missouri 32 at Missouri 45 at Missouri

Career Highs

4 2x - last at lowa (11/17/07) 0.5 at Eastern Michigan (10/27/07) 1 at Eastern Michigan (10/27/07) 1, 2x - last at lowa (11/17/07) 1. 2x - last at lowa (11/17/07) 2 at Missouri (9/15/07) 32 at Missouri (9/15/07 45 at Missouri (9/15/07)

Season Highs 10

527

6

Career Highs 13 (2006) 7 (2007) 527 (2007)

ANDY LAUE

DUSTIN

NICK

MITCHELL



Tackles

Tackles

QB Hurries

Season Highs 5 v Akron 1 at Toledo

Career Highs 5 v Akron (10/6/07) 1 at Toledo (9/29/07)

Tackles Tackles for Loss Sacks Forced Fumbles Fumble Recoveries Interceptions

Passes Deflected

Passes Defended

Plays

Games Played

Plays

59

1 v Central Michigan 2 at Northern Illinois NA 1. 2x - last at Missouri 1, 2x - last at Missouri

Season Highs

13 v Indiana

2.0 v Indiana

1.0 at Toledo

DUCLO

Career Highs 13 v Indiana (9/8/07)

2.5 at Akron (11/24/05) 1.0, 3x - last at Toledo (9/29/07) 1, 4x - last v Central Michigan (11/6/07) 2, 2x - last at Northern Illinois (10/13/07) 2 v Southern Illinois (9/17/05) 1, 5x - last at Missouri (9/15/07) 2 v Southern Illinois (9/17/05)

5

G

Season Highs 3 at Missouri

Career Highs 3 at Missouri (9/15/07)



Season Highs 12

Career Highs 3 (2007) 12 (2007)

Tackles Tackles for Loss Sacks Forced Fumbles

OB Hurries

Passes Deflected

Passes Defended

Season Highs 7, 2x - last v Central Michigan 3.0 at Eastern Michigan 2.0 v Akron 2 v Akron 1 at Toledo 1 v Ball State 1 v Ball State

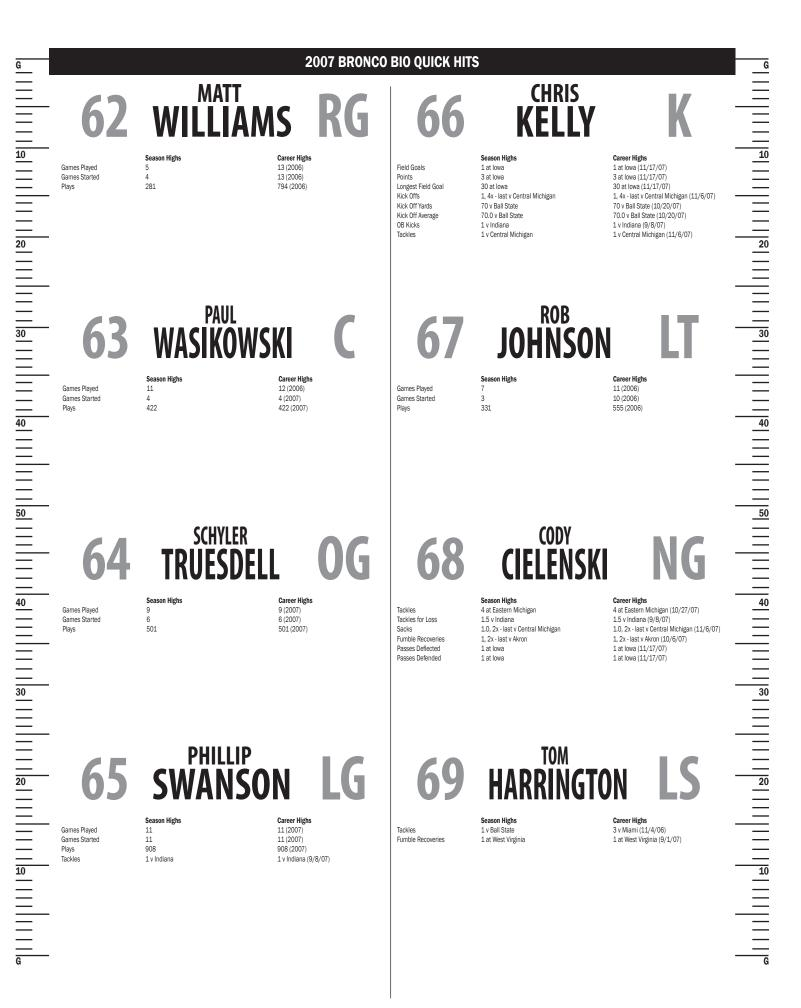
MARSHALL Career Highs 14 at Temple (9/24/05) 3.0 at Eastern Michigan (10/27/07) 2.0 v Akron (10/6/07) 2 v Akron (10/6/07) 1 at Toledo (9/29/07) 1 v Ball State (10/20/07)

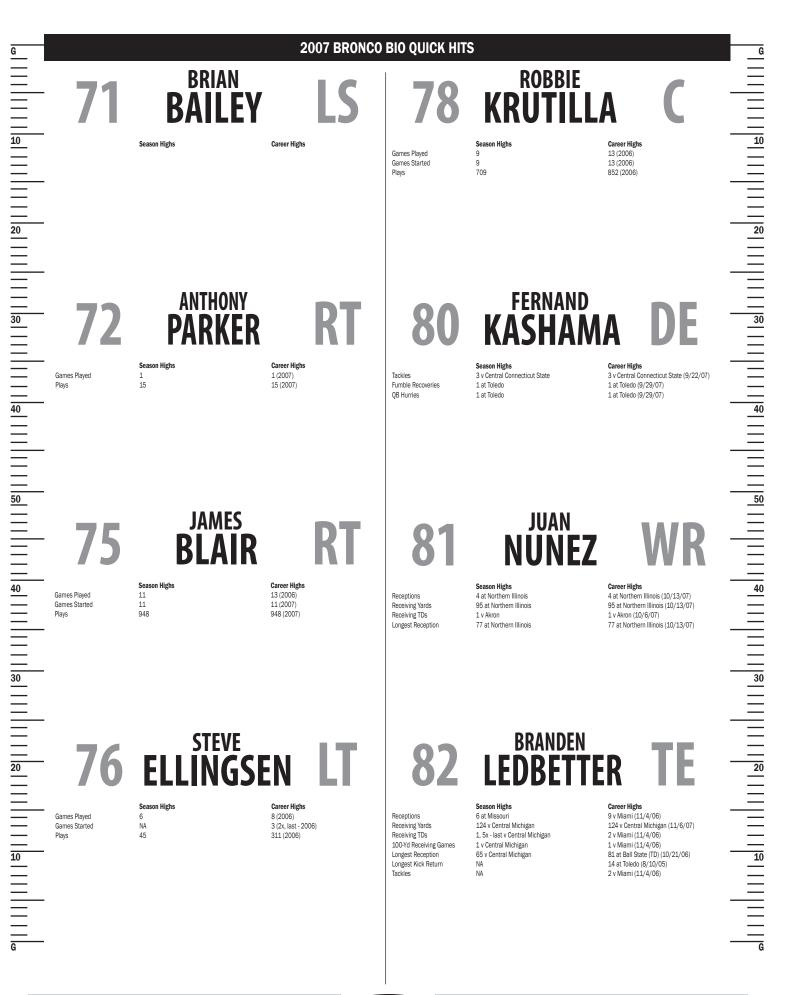
1 v Ball State (10/20/07)

CLEMENS Season Highs 10 95

NICK

Career Highs 10 (2007) 95 (2007)





Receptions

Tackles

Receiving Yards

Receiving TDs

Kickoff Returns

Receptions

Tackles

Tackles

Sacks

Tackles for Loss

Forced Fumbles

QB Hurries

Interceptions

Passes Deflected

Passes Defended

Fumble Recoveries

Receiving TDs

Longest Reception

Longest Kick Return

Kickoff Return Yards

Longest Kickoff Return

KEITH SCHULTZ

ANTHONY

MIDDLETON

3 v Central Connecticut State 18 v Central Connecticut State

3, 2x - last v Central Connecticut State (9/22/07) 31 at Ball State (10/21/06) 1, 4x - last v Central Connecticut State (9/22/07) 31 at Ball State (10/21/06) 7 at Indiana (9/2/06) 1 at Akron (11/24/06) 1 v Central Michigan (11/6/07) 17 v Central Michigan (11/6/07) 17 v Central Michigan (11/6/07)

Career Highs



Receptions Receiving Yards Receiving TDs Longest Reception Tackles Kickoff Returns Kickoff Return Yards Longest Kickoff Return

Receptions

Receiving Yards

Longest Reception

Receiving TDs

Season Highs 1 at Eastern Michigan 7 at Eastern Michigan NA 7 at Eastern Michigan NA

1 v Central Michigan 11 v Central Michigan 11 v Central Michigan

Season Highs

1 at Missouri

13 at Missouri

13 at Missouri

Season Highs

80 v Ball State

1 v Ball State

5 v Central Michigan

50 v Ball State (TD)

JORDAN

MATT

STEVENS

JOEL

WORKMAN

Career Highs

1 at Missouri (9/15/07)

13 at Missouri (9/15/07)

13 at Missouri (9/15/07)

Career Highs

5 v Central Michigan (11/6/07)

50 v Ball State (TD) (10/20/07)

80 v Ball State (10/20/07)

1 v Ball State (10/20/07)

Career Highs 2 at Ball State (10/21/06) 27 at Ball State (10/21/06) 1 v Northern Illinois (10/14/06) 18 at Ball State (10/21/06) 1 at Florida State (11/18/06) 1 v Central Michigan (11/6/07) 11 v Central Michigan (11/6/07) 11 v Central Michigan (11/6/07) Receiving Yards Longest Reception 1 at Iowa

88

Season Highs 4 at Iowa 2 at Iowa 60 at Iowa 35 at Iowa

Season Highs

NA

NA

1 v Central Connecticut State

12 v Central Connecticut State

1 v Central Michigan

17 v Central Michigan

17 v Central Michigan

Career Highs 4 at Iowa (11/17/07) 2 at Iowa (11/17/07) 60 at Iowa (11/17/07) 35 at Iowa (11/17/07)

Career Highs

3.0 v Indiana (9/8/07)

2.5 v Cincinnati (1/6/07)

2 v Cincinnati (1/6/07)

31 v Kent State (10/29/05)

31 v Kent State (TD) (10/29/05)

1 at Central Michigan (11/10/06)

1. 3x - last v Cincinnati (1/6/07)

1, 2x - last v Cincinnati (1/6/07)

1 at Iowa (11/17/07)

ZACH DAVIDSON

GRANT

NEMETH

3.0 v Indiana NA NA 1 at Toledo NA Interception Return Yards NA Longest Interception Return NA NA NA

Season Highs 9, 2x - last at Eastern Michigan

1.0, 4x - last at lowa



Career Highs 2, 2x - last at Eastern Michigan (10/27/07) 1.0 at Iowa (11/17/07) 1.0 at Iowa (11/17/07)

G 10 20 20 30 30 40 50 50 9, 2x - last at Eastern Michigan (10/27/07) 1, 2x - last v Central Michigan (11/12/05) 30 1, 9x - last at Central Michigan (11/10/06) 20

Longest Kickoff Return

Kickoff Return Yards

Kickoff Returns

Receptions Receiving Yards Longest Reception

Season Highs 1 at Missouri 6 at Missouri 6 at Missouri

MARTIN Career Highs 2, 2x - last at Indiana (9/2/06) 17 at Indiana (9/2/06)

11 at Indiana (9/2/06)

Tackles Tacles for Loss Sacks

Season Highs 2, 2x - last at Eastern Michigan 1.0 at lowa 1.0 at Iowa

KELLY



G

Tackles

92

Season Highs 2 v Central Connecticut State

KEVIN

CYRILLE

JOHN RUSSELL

CORY

FLOM

NICK VARCADIPANE

Career Highs 2 v Central Connecticut State (9/22/07)

93 Tackles Tackles for Loss

Sacks

Season Highs 2 v Central Connecticut State NA NA

Career Highs 3 at Ball State (10/21/06) 1.0 at Ball State (10/21/06) 1.0 at Ball State (10/21/06)

Tackles

Passes Deflected

Passes Defended

Tackles for Loss Sacks Blocked Kicks Forced Fumbles Season Highs 5 v Akron

Season Highs

1, 2x - Indiana

1, 2x - Indiana

NA

NA

NA

NA

5 at Northern Illinois 1.0. 2x - last at Northern Illinois

0.5, 2x - last v Ball State

NA 1, 2x - last at Northern Illinois 1, 2x - last v Akron 1. 2x - last v Akron

1.5 at Eastern Michigan 0.5 v Central Connecticut State



Career Highs 8 at Central Michigan (11/10/06) 1.5,2x - last at Eastern Michigan (10/27/07) 1.0 v Toledo (9/9/06) 2 at Indiana (9/2/06) 1, 3x - last at Northern Illinois (10/13/07) 1, 4x - last v Akron (10/6/07) 1, 4x - last v Akron (10/6/07)

Tackles Tackles for Loss Sacks Interceptions

OB Hurries Passes Deflected Passes Defended Fumble Recoveries Blocked Kicks

Career Highs

9, 3x - last at Bowling Green (10/22/05) 2.5 v Buffalo (10/1/05) 2.0 v Buffalo (10/1/05) 1 v Central Michigan (11/10/05) 1, 3x - last at Ball State (10/21/06) 1, 6x - last v Indiana (9/8/07) 1, 6x - last v Indiana (9/8/07) 1 v Miami (11/4/06) 1. 3x - last v Eastern Michigan (10/28/06) G

WESTERN MICHIGAN FOOTBALL - THE LAST TIME ...

Punt Return (downfield), Touchdown:

WMU: Greg Jennings (93 yards) vs. Northern Illinois, Oct. 23, 2004 Opponent: Chris Garrett (88 yards) at Ohio, Oct. 7, 2006

Kickoff Return, Touchdown:

WMU: Brandon West (98 yards) vs. Indiana, Sept. 8, 2007 Opponent: Andre Jones (89 yards) vs. Akron, Oct. 6, 2007

Interception Return, Touchdown:

WMU: Boston McCornell (32 yards) vs. Central Connecticut State, Sept. 22, 2007 Opponent: Lawrence Timmons (22 yards) at Florida State, Nov. 18, 2006

Fumble Return. Touchdown:

WMU: Paul Tithof (44 yards) vs. Kent State, Oct. 29, 2005 Opponent: Greg Middleton (44 yards) vs. Indiana, Sept. 8, 2007

Safety

10

20

30

40

50

40

30

20

10

WMU: Boston McCornell at Eastern Michigan, Oct. 27, 2007 Opponent: Ross Kolodziej at Wisconsin, Aug. 31, 2000

Blocked Punt:

WMU: Seth Quivey at Temple (0 yards), Sept. 24, 2005 Opponent: Greg Turner vs. Northern Illinois, Oct. 14, 2006

Blocked Field Goal:

WMU: Cory Flom vs. Akron, Nov. 24, 2006 TD – Cory Flom vs. Temple, Sept. 23, 2006 (returned by Londen Fryar) Opponent: Bryan Gattas at Iowa, Nov. 17, 2007, Bryan Mattison at Iowa, Nov. 17, 2007; TD - Chad Brown (68 yards), Toledo, Oct. 10. 1992

Blocked PAT:

WMU: Nick Varcadipane vs. Eastern Michigan, Nov. 5, 2005 Opponent: T.J. Lang vs. Eastern Michigan, Nov. 5, 2005

PAT Return:

WMU: Louis Delmas vs. Ball State (recovered after Cory Flom blocked kick), Oct. 8, 2005 Opponent: Marlon Llewellyn at Ball State (intercepted Tim Lester pass), Nov. 7, 1998

Shutout:

WMU: Akron (17-0), Nov. 24, 2006 Opponent: Bowling Green (52-0), Nov. 6, 2004

Game-Winning Field Goal:

WMU: Nate Meyer (21 yards, 1:13, 4th) vs. Miami, Nov. 4, 2006 Opponent: Kevin Lovell (33 yards, 6:11, 4th) vs. Cincinnati, Jan. 6, 2007

200-Yard Rusher:

WMU: Phil Reed (226) vs. Northern Illinois, Oct. 26, 2002 Opponent: P.J. Pope (205) at Bowling Green, Nov. 6, 2004

Overtime Game:

WMU: vs. Ball State (60-57, L - 50T), Oct. 8, 2005

600 Yards Total Offense:

WMU: 638 vs. William & Mary, Sept. 6, 2003 Opponent: 619 at Missouri, Sept. 15, 2007

200-Yard Receiver:

WMU: Greg Jennings (244) vs. Ball State, Oct. 8, 2005 Opponent: Jabari Arthur (223) vs. Akron, Oct. 6, 2007

400-Yard Passer:

WMU: Chad Munson (450) vs. William & Mary, Sept. 6, 2003 Opponent: Walt Church (439) vs. Eastern Michigan, Oct. 17, 1998

Four Touchdowns:

WMU: Greg Jennings (all receiving) vs. Ball State, Oct. 8, 2005 Opponent: Steve Slaton (3 rushing, 1 receiving) at West Virginia, Sept. 1, 2007

Jim Laney, P, Sr. - Ray Guy Anthony Gebhart, FS, Sr. - NFF; Draddy

We will follow their progress throughout the season on their way to helping WMU towards its ultimate goal of a Mid-American Conference Championship.

JIM	1
LANEY	13
SR., PUNTER	14
TOLEDO, OHIO	
6-4 • 212	

I

C

N

F

E C

1

т



AVG.	LG	50+
50.7	59	4
45.8	71	1
43.0	48	0
45.0	58	1
46.0	51	1
41.3	44	0
42.8	53	1
48.7	59	3
41.8	48	0
35.6	46	0
43.0	54	2
44.2	71	13
	45.8 43.0 45.0 46.0 41.3 42.8 48.7 41.8 35.6 43.0	$\begin{array}{cccc} 50.7 & 59 \\ 45.8 & 71 \\ 43.0 & 48 \\ 45.0 & 58 \\ 46.0 & 51 \\ 41.3 & 44 \\ 42.8 & 53 \\ 48.7 & 59 \\ 41.8 & 48 \\ 35.6 & 46 \\ 43.0 & 54 \end{array}$

ANTHONY GEBHART **SR., FREE SAFETY** ADDISON, ILL. 5-9 · 190



	ТК	TFL/SK	INT
WVU	10	0.0/0.0	0
IU	6	1.0/0.0	0
MIZZOU	15	0.0/0.0	1
CCSU	7	1.0/0.0	0
TOLEDO	4	0.0/0.0	0
AKRON	8	0.0/0.0	0
NIU	6	2.0/0.0	0
BSU	6	1.0/0.0	0
EMU	7	0.0/0.0	0
CMU	7	0.0/0.0	1
IOWA	7	1.0/0.0	0
TEMPLE			
TOTALS	83	6.0/0.0	2

2007 PRESEASON HONORS & RANKINGS

Branden Ledbetter

Fourth-Team All-Mid-American Conference (Phil Steele's) All-Mid-American Conference (Blue Ribbon) John Mackey Trophy Watch List

Herb Martin

First-Team All-Mid-American Conference (Athlon Sports)

Jamarko Simmons

Second-Team All-Mid-American Conference (Phil Steele's) Most Physical Receiver (The Sporting News)

Nick Varcadipane

First-Team All-Mid-American Conference (Phil Steele's)

Brandon West

Third-Team All-Mid-American Conference (Phil Steele's) First-Team All-Mid-American Conference (Athlon Sports) All-Mid-American Conference (Blue Ribbon)

Matt Williams

Fourth-Team All-Mid-American Conference (Phil Steele's)

C. J. Wilson

Honorable Mention All-Mid-American Conference (Phil Steele's) Second-Team All-Mid-American Conference (Athlon Sports)

Predicted 2007 Finish (by publication)

Blue Ribbon	3rd-West
Street & Smith's	2nd-West
Sporting News	1st-West
Athlon Sports	2nd-West
Lindy's	2nd-West
Phil Steele's	2nd-West
MAC Report Online	1st-West
MNMA	1st-West

Rookie Rankings - Vandelay Sports

Top-Five MAC Recruits by Position:
TE – Anthony Middleton (1)
DL – Andy Wersel (3)
DB – David Lewis (2)

Top-15 MAC JUCO/Transfers/Prep:

WR - Schneider Julien (1)

Top-25 MAC Freshmen:

TE - Anthony Middleton (14) DE - Andy Wersel (16)

Top-30 MAC Freshmen "Sleepers":

DE - Alvin Almicar (9)

ONES TO WATCH

Robbie Krutilla, C, Sr. - Outland; Rimington Branden Ledbetter, TE, Jr. – John Mackey

We will follow their progress throughout the season on their way to helping WMU towards its ultimate goal of a Mid-American Conference Championship.

ROBBIE **KRUTILLA SR., CENTER** SUMMIT, ILL. 6-3 · 314



	GS	GP	PLAYS
WVU	1	1	76
IU	1	1	84
MIZZOU	1	1	85
CCSU		DNP	
TOLEDO	1	1	92
AKRON	1	1	90
NIU	1	1	87
BSU	1	1	86
EMU	1	1	53
CMU	1	1	54
IOWA		DNP	
TEMPLE			
TOTALS	9	9	709

BRANDEN LEDBETTER JR., TIGHT END FORT LAUDERDALE, FLA. 6-5 · 230



	REC	YDS	TDs
WVU	3	58	0
IU	4	54	1
MIZZOU	6	52	1
CCSU	1	-3	0
TOLEDO	3	58	1
AKRON	5	56	0
NIU	5	33	1
BSU	0	0	0
EMU	1	21	0
CMU	5	124	1
IOWA	1	29	0
TEMPLE			
TOTALS	34	482	5

Antwain Allen

10

20

30

40

50

40

30

 $\frac{-}{20}$

10

G

No. 40 free safety in the nation (Phil Steele's)

E.J. Biggers

Honorable Mention All-Mid-American Conference (Phil Steele's) All-Mid-American Conference (The Sporting News) Best Cover Man (The Sporting News) First-Team All-Mid-American Conference (Athlon Sports)

Mark Bonds

Third-Team All-Mid-American Conference (Phil Steele's) Second-Team All-Mid-American Conference (Athlon Sports)

James Blair

Second-Team All-Mid-American Conference (Athlon Sports)

Bill Cubit

Best Coach (The Sporting News)

Zach Davidson

Third-Team All-Mid-American Conference (Phil Steele's)

Louis Delmas

First-Team All-Mid-American Conference (Phil Steele's) All-Mid-American Conference (The Sporting News) First-Team All-Mid-American Conference (Athlon Sports) Projected Defensive Player of the Year (The Sporting News) Best Defensive Player (The Sporting News) No. 21 free safety in the nation (Phil Steele's)

Londen Frvar

First-Team All-Mid-American Conference (Phil Steele's) All-Mid-American Conference (Street & Smith's) First-Team All-Mid-American Conference (Athlon Sports) No. 34 cornerback in the nation (Phil Steele's) All-Mid-American Conference (Blue Ribbon)

Tim Hiller

Third-Team All-Mid-American Conference (Phil Steele's) No. 32 quarterback in the nation (Phil Steele's)

Robbie Krutilla

Second-Team All-Mid-American Conference (Phil Steele's) Second-Team All-Mid-American Conference (Athlon Sports) No. 12 center in the nation (Phil Steele's) All-Mid-American Conference (Blue Ribbon) **Rimington Trophy Watch List Outland Trophy Watch List**

WESTERN MICHIGAN AT NO. 3 WEST VIRGINIA

WESTERN MICHIGAN (0-1)24NO. WEST VIRGINIA (1-0)62Mountaineer Field at Milan Puskar Stadium• Morgantown, W. Va.							
SCORING Western Mich West Virginia	igan	6 14	8 14	7 21	-		24 62
1ST QUARTER WVU 9:35 WMU 4:12 WVU 2:38 2ND QUARTER WVU 14:01 WVU 4:46 WMU 0:18 3RD QUARTER WVU 9:54 WVU 9:54 WVU 8:39 WMU 5:14 WVU 1:59 4TH QUARTER WVU 8:39 WMU 4:26 WVU 1:24	Jalloh 2 Simmo Slaton R White 3 Slaton Hiller 2 R Slaton White 2 Simmo Slaton	ns 14 50 pa 38 rur 1 run 1 run 2 run 22 rur ns 6 p 1 run 20 run 34 FG	from liss fro (McAt Ledbe n (McAt oass fr (McAt oass fr (McAt	H. Ma m Wh fee kic fee kic etter p Afee ki fee kic fee kic	irtin (k ite (M ck) ck) ass fro ick) ck) eregrin k) ick)	ick faile cAfee k om Hille	ed) ick) er)

TEAM STATISTICS

G

	WMU	WVU
FIRST DOWNS	18	25
RUSHES-YARDS	32-32	45-316
PASSING YARDS	245	226
PASS ATT-COMP-INT	43-26-2	22-13-0
PLAYS-TOTAL YARDS	75-277	67-542
PUNTS-AVG	7-50.7	1-6.0
FUMBLES-LOST	3-1	3-2
PENALTIES-YARDS	15-117	6-34
POSSESSION TIME	32:31	27:29
THIRD DOWN CONV.	8-19	7-10

INDIVIDUAL STATISTICS

RUSHING: WMU-Thompson 8-23; West 12-14; Bonds 2-9; Hiller 4-3; Julien 1-minus 3; Simmons 1-minus 3; Peregrin 3-minus 4. WVU-Slaton 16-109; White 9-97; Devine 7-44; Brown 5-41; Sanders 3-13; Schmitt 3-10; Reynaud 1-2.

PASSING: WMU-Hiller 16-25-2-160; Peregrin 9-17-0-71; H. Martin 1-1-0-14. WVU-White 10-18-0-192; Brown 3-4-0-34.

RECEIVING: WMU-Simmons 14-144; West 4-2; Ledbetter 3-58; H. Martin 3-22; Middleton 1-12; White 1-7. WVU-Reynaud 5-92; Jalloh 3-39; Slaton 2-61; Devine 1-19; Sanders 1-13; Davis 1-2.

ATTENDANCE: 60,563 KICK OFF TIME: 3:30 p.m. END OF GAME: 7:03 p.m. ELAPSED TIME: 3:33 TEMPERATURE: 78 WIND: NNE 4mph WEATHER: Clear





GAME NOTES

• WMU's season opener marked the first Tim Hiller saw the field in a game in 647 days

• WVU, ranked third in the Associated Press Poll is the highest ranked team WMU had faced since 1999 (No. 4 Florida) and 2000 (No. 4 Wisconsin)

• Herb Martin threw first touchdown of career with a 14yard throw to Jamarko Simmons in the opening quarter

 Simmons was on the receiving end of both option passes in WMU's International Bowl and 2007 season opener

 Third career 100-yard receiving for Jamarko Simmons (last since 172 yards against Cincinnati in International Bowl)

• Two interceptions mared the first time Tim Hiller had thrown an interception in a game since Kent State (Oct. 29, 2005)

- · First multi-touchdown game of Simmons' career
- Anthony Gebhart recorded career-high 10 tackles

37 27

WESTERN MICHIGAN VS. INDIANA

INDIANA (2-0) 37 WESTERN MICHIGAN (0-2) 27 Waldo Stadium • Kalamazoo, Mich.							
India	RING ana tern Mich	iigan	10 7	21 0	3 7	3 13	-
1ST	QUARTEF	2					
IU	10:53	Starr 2	1 FG				
WMU	J 3:43	Middle	ton 6	pass f	rom H	liller (J	ones kick)
IU	0:10	Sears 2	24 pas	s from	n Lew	is (Sta	rr kick)
2ND	QUARTE	R					
IU	6:21	Middle	ton 44	1 fumb	le rec	covery	(Starr kick)
IU	3:52	Hardy 2	10 pas	ss fron	ו Lew	is (Sta	rr kick)
IU	0:03	Hardy 2	11 pas	ss fron	n Lew	is (Sta	rr kick)
3RD	QUARTE	R					
IU	4:57	Starr 2	4 FG				
IU	4:43	West 9	8 kick	returi	n (Jon	es kicl	K)
4TH	QUARTER	2					
WMU	J 14:55	Simmo	ns 7 p	oass fr	om H	iller (Jo	ones kick)
IU	12:36	Starr 4	8 FG				
WMU	J 8:48	Ledbet	ter 27	pass	from	Hiller p	bass failed)

TEAM STATISTICS

10

G

	IU	WMU
FIRST DOWNS	22	19
RUSHES-YARDS	53-221	30-30
PASSING YARDS	221	354
PASS ATT-COMP-INT	40-20-1	54-29-2
PLAYS-TOTAL YARDS	93-442	84-384
PUNTS-AVG	5-33.8	5-45.8
FUMBLES-LOST	2-0	3-3
PENALTIES-YARDS	11-93	12-111
POSSESSION TIME	32:40	27:20
THIRD DOWN CONV.	8-21	9-19

INDIVIDUAL STATISTICS


RUSHING: IU-Thigpen 22-81; McCray 8-75; Lewis 15-59; Sears 7-7; Team 1-minus 1. WMU-West 12-51; Thompson 3-8; Bonds 2-5; Peregrin 1-1; Burdi 2-minus 11; Hiller 10-minus 24.

PASSING: IU-Lewis 20-40-1-221. WMU-Hiller 28-51-1-343; Peregrin 1-2-1-11; Burdi 0-1-0-0.

RECEIVING: IU-Fisher 9-77; Means 3-51; Hardy 3-27; Bailey 3-26; Sears 2-40. WMU-Simmons 14-158; West 5-83; Ledbetter 4-54; H. Martin 3-37; Julien 2-16; Middleton 1-6.

ATTENDANCE: 32,129 KICK OFF TIME: 8 p.m. END OF GAME: 12:07 a.m. ELAPSED TIME: 4:07 TEMPERATURE: 78 WIND: S 5mph WEATHER: Light Clouds





GAME NOTES

• Attendance: 32,129 - ninth largest in school history.

• First thrown TD for Tim Hiller since Nov. 12th, 2005 against CMU to TE Tony Scheffler with 1:25 to go in second quarter. 665 days since his last TD pass.

• 71-yard punt by Jim Laney (career long)

• 98-yard kickoff return for a TD by Brandon West, first ever kickoff return for TD for West. 4:43 left in 3rd quarter.

• Third consecutive game with 10+ receptions dating back to last years bowl game.

 \bullet West- 212 kickoff return yards. Ranks first all-time at WMU and in MAC.

 \bullet West- 346 all purpose yards. Ranks first all-time at WMU.

 \bullet Simmons- 14 receptions for second straigt week (ties season high)

• Hiller- career highs in completions (28), attempts (51), and passing yards (343)

WESTERN MICHIGAN AT MISSOURI

WESTERN MICHIGAN (0-3)24MISSOURI (3-0)52Faurot Field/Memorial Stadium • Columbia, Mo.						
SCORING						
	24					
Missouri 14 17 7 14 -	52					
1ST QUARTER MU 12:55 Maclin 24 pass from Daniel (Wolfert kick) MU 3:23 Temple 1 run (Wolfert kick) 2ND QUARTER MU 10:43 Maclin 17 run (Wolfert kick) WMU 6:11 Jones 25 FG MU 1:00 Saunders 25 pass from Daniel (Wolfert kick) MU 0:03 Wolfert 47 FG 3RD QUARTER WMU 9:16 Wilson 46 interception return (Jones kick) MU 3:02 Temple 2 run (Wolfert kick) 4TH QUARTER WMU 13:49 Bonds 9 run (Jones kick) WMU 10:50 Ledbetter 27 pass from Hiller (Jones kick) MU 8:19 Daniel 35 run (Wolfert kick) MU 1:33 Patton 18 run (Wolfert kick)						

TEAM STATISTICS

10

G

	WMU	MU
FIRST DOWNS	22	32
RUSHES-YARDS	38-132	36-272
PASSING YARDS	240	347
PASS ATT-COMP-INT	43-30-2	51-30-2
PLAYS-TOTAL YARDS	81-372	87-619
PUNTS-AVG	5-37.8	3-31.7
FUMBLES-LOST	1-1	2-0
PENALTIES-YARDS	9-45	3-15
POSSESSION TIME	33:15	26:45
THIRD DOWN CONV.	3-16	11-17

INDIVIDUAL STATISTICS


RUSHING: WMU-Bonds 14-82; West 19-54; H. Martin 1-8; Thompson 1-6; Hiller 1-minus 18. MU-Temple 16-96; Daniel 5-60; Maclin 6-52; Jackson 3-26; Patton 2-21; Washington 3-12; Rucker 1-5.

PASSING: WMU-Hiller 30-43-2-240. MU-Daniel 27-46-2-328; Patton 3-5-0-19.

RECEIVING: WMU-Simmons 10-98; Ledbetter 6-52; West 4-16; H. Martin 2-31; K. Martin 2-12; Bonds 2-4; Schultz 1-10; Thompson 1-8; Nunez 1-6; Middleton 1-3. MU-Rucker 11-115; Maclin 7-96; Saunders 4-38; Franklin 3-56; Coffman 2-31; Perry 2-11; Jackson 1-0.

ATTENDANCE: 53,480 KICK OFF TIME: 1:08 p.m. END OF GAME: 4:23 a.m. ELAPSED TIME: 3:15 TEMPERATURE: 58 WIND: ESE 6mph WEATHER: Partly Sunny





GAME NOTES

• Fourth ever meeting between Western Michigan and a Big 12 opponent

• Four members of the WMU staff (Cubit, Tabor, Ricker, Blecha) had ties to Missouri

• C.J. Wilson broke WMU record for interception returns for TDs with his third against Mizzou, going 46 yards for the score

• Anthony Gebhart registered a career-high 15 tackles to go along with an interception and two pass break ups

 Gebhart's interception snapped the Tigers' Chase Daniel's streak of passes without a pick at a Big-12 best 254 attempts

 WMU stretched streak of games with at least one take away to 29 games

• Jamarko Simmons has hauled in at least 10 passes in the past four games

WESTERN MICHIGAN VS CENTRAL CONNECTICUT STATE

CENTRAL CONNECTICUT STATE (2-2)14WESTERN MICHIGAN (1-3)51Waldo Stadium • Kalamazoo, Mich.							
SCORING Central Conn. Western Mich		-	-	-	7 14		14 51
1ST QUARTEF WMU 13:20 WMU 6:15 WMU 5:26 2ND QUARTE CCSU 14:24 WMU 7:18 WMU 0:02 3RD QUARTEI WMU 1:48 4TH QUARTEF WMU 9:43 WMU 7:36 CCSU 4:38	H. Mar Jones 2 McCorn Hull 3 West 1 Schultz Bonds Thomp	23 FG nell 32 run (Bi 0 run 2 pas 5 run 5 run son 1 17 pa	2 intero ien kic (Jones ss fron (kick f run (Jo ass fro	ceptio k) kick n Hill ailed ones m Bu	on retu) er (Jon) kick) rdi (Joi	Jones kick) rn (Jones kid es kick) nes kick)	SK)
TEAM STATISTICS							

FIRST DOWNS	15	23
RUSHES-YARDS	55-196	36-184
PASSING YARDS	27	205
PASS ATT-COMP-INT	8-3-1	34-24-1
PLAYS-TOTAL YARDS	63-223	70-389
PUNTS-AVG	4-44.8	3-45.0
FUMBLES-LOST	7-4	0-0
PENALTIES-YARDS	2-21	5-46
POSSESSION TIME	32:23	27:37
THIRD DOWN CONV.	9-16	6-12

CCSU

WMU

INDIVIDUAL STATISTICS

20

10

G


RUSHING: CCSU-McKenley 16-57; Norris 8-53; Mallory 5-48; Freeman 14-41; Hull 4-15; Woolfolk 1-6; Holmes 6-minus 10; Colagiovanni 1-minus 14. WMU-Bonds 12-66; West 7-49; Thompson 9-42; Hiller 2-16; Crawford 3-6; Peregrin 1-4; Julien 1-1; Burdi 1-0.

PASSING: CCSU-Holmes 1-4-1-11; Norris 2-4-0-16. WMU-Hiller 17-27-1-140; Peregrin 5-5-0-47; Burdi 2-2-0-18.

RECEIVING: CCSU Colagiovanni 3-27. WMU-West 3-41; Simmons 3-33; Murray 3-27; White 3-26; Nunez 3-23; Schultz 3-18; Julien 3-16; H. Martin 2-24; Ledbetter 1-minus 3.

ATTENDANCE: 15,718 KICK OFF TIME: 7 p.m. END OF GAME: 9:45 p.m. ELAPSED TIME: 2:45 TEMPERATURE: 71 WIND: NNW 7mph WEATHER: Clear





GAME NOTES

• First game that center Robbie Krutilla has not started in his career (snaps streak of 38 straight starts)

• A first quarter fumble by CCSU marks 30 straight games that WMU has had a takeaway

 Thirty two-yard interception return for touchdown by linebacker Boston McCornell marks his first career interception and first pick-six of his career

• WMU's 31-7 lead at halftime is the largest first half lead of the season and most first half points for the Bronco's in 2007

• Western Michigan had scored a combined 24 first half points in the previous three games (14 against West Virginia, seven against Indiana, and three against Missouri)

 Jamelle Murray records his first career reception in the third quarter with a 9-yard catch from Drew Burdi (first career TD pass)

• The Bronco's 51-14 win is the first time WMU has scored 50 or more points since 2003 (56 against William & Mary at Waldo).

WESTERN MICHIGAN AT TOLEDO

WESTERN M TOLEDO (1-4, Glass Bowl •	0-2)		1-0)				42 28
SCORING Western Mich Toledo	nigan			15 7		- -	42 28
1ST QUARTER UT 11:55 2ND QUARTE WMU 11:49 UT 7:02 WMU 4:46 WMU 0:48 3RD QUARTE	Moore : R Ledbett Cochra Bonds : West 6 R	ter 33 n 3 ru 2 run run (3 pass un (Ste (kick Jones	from eigerw failed) kick)	Hiller ald ki	,	ick)
WMU 10:21 WMU 3:02 UT 1:58 4TH QUARTEI WMU 4:47 UT 1:41	Bonds Parmel R	14 ru e 35 ns 17	n (Jon run (S ' pass	es kick teiger from F	k) wald k Hiller	(Jones k	from H. Martin) ick)

TEAM STATISTICS

	WMU	UT
FIRST DOWNS	30	16
RUSHES-YARDS	58-261	36-224
PASSING YARDS	229	158
PASS ATT-COMP-INT	29-21-1	23-9-1
PLAYS-TOTAL YARDS	87-490	59-382
PUNTS-AVG	4-46.0	6-53.8
FUMBLES-LOST	2-1	2-1
PENALTIES-YARDS	7-80	10-112
POSSESSION TIME	37:48	22:12
THIRD DOWN CONV.	7-16	3-12

INDIVIDUAL STATISTICS

RUSHING: WMU-Bonds 26-143; West 25-102; Thompson 3-9; Hiller 3-9; Team 1-minus 2. UT Parmele 20-130; Collins 9-51; Opelt 2-36; Hawkins 2-21; Cochran 3-minus 14.

PASSING: WMU-Hiller 21-29-1-229. UT Cochran 7-12-0-112; Opelt 2-9-1-46; Lenehan 0-2-0-0.

RECEIVING: WMU-H. Martin 7-71; West 5-51; Simmons 4-34; Ledbetter 3-58; Middleton 1-15; Bonds 1-0. UT-Moore 4-110; Williams 4-30; Hopkins 1-18.

ATTENDANCE: 18,542 KICK OFF TIME: 7:07 p.m. END OF GAME: 10:10 p.m. ELAPSED TIME: 3:03 TEMPERATURE: 67 WIND: E 5 mph WEATHER: Clear





GAME NOTES

WMU defeats Toledo at the Glass Bowl for the first time since 1988

 $\bullet\,$ WMU has two 100-yard rushers in Mark Bonds (143) and Brandon West (102)

- Bonds' 143 yards is a single-game career high
- Bonds eclipses 2,000-yard rushing mark and now ranks eighth all-time at WMU (2,068)
- Branden Ledbetter hauls in 11th-career TD reception to move into a tie for third all-time among WMU tight ends (Mobolaji Afariogun)
- WMU compiles a season-high 490 yards of offense
- WMU scores most points in a MAC road game since Oct. 22, 2005 at Bowling Green (45)
- Herb Martin hauls in a career-best seven reception for a career-matching 71 yards

• Tim Hiller throws three TDs in a game for sixth time in career and has multiple TD passes in a game for the ninth time in his career

WESTERN MICHIGAN VS AKRON

WES	ON (3-3, 1 TERN M lo Stadiu	ICHÍGAN	• •	,	ch.			39 38
SCO Akro	RING		10	14	0	15		39
/	tern Mich	idan	10	14 7	•		_	39 38
1105		ligan	10	'	14	1	_	50
1ST	QUARTEF	8						
UA	13:20	Iveljic S	51 FG					
WMU	J 10:53	Jones 2	27 FG					
UA	4:12	Arthur	7 pas	s from	n Jacq	uemai	n (Ivelj	ic kick)
WMU	J 2:02	Nunez	25 ра	ss fro	m Hill	er (Joi	nes kic	k)
2ND	QUARTE	R						
WMU	J 11:36	Simmo	ns 15	pass	from	Hiller	(Jones	kick)
UA	9:36	Arthur	35 pa	ss fro	m Jac	quem	ain (lve	eljic kick)
UA	4:32	William	ns 60	pass f	rom J	avque	main (l	lveljic kick)
3RD	QUARTE	R						
WMU	J 9:29	West 1	run (J	lones	kick)			
WMU	J 4:18	Simmo	ns 13	pass	from	Hiller	(Jones	kick)
4TH	QUARTER	7						
WMU	J 12:25	Bonds	7 run	(Jone	s kick)		
UA	4:54	Arthur	51 pa	ss fro	m Jac	quema	ain (Jor	nes kick)
UA	0:15	Team s	afety			-		
UA	0:00	Jones	89 kic	k retu	rn			

TEAM STATISTICS

10

G

	UA	WMU
FIRST DOWNS	22	27
RUSHES-YARDS	31-112	44-116
PASSING YARDS	389	375
PASS ATT-COMP-INT	41-23-1	40-27-0
PLAYS-TOTAL YARDS	72-501	84-491
PUNTS-AVG	2-48.0	3-41.3
FUMBLES-LOST	5-2	2-2
PENALTIES-YARDS	8-68	8-60
POSSESSION TIME	26:27	33:33
THIRD DOWN CONV.	9-16	7-15

INDIVIDUAL STATISTICS


RUSHING: UA-Williams 14-72; Allen 6-27; Jacquemain 8-13; Tuzze 1-3; Kennedy 1-0; Team 1-minus 3. WMU-Bonds 26-83; West 11-65; Simmons 1-minus 5; Team 1-minus 13; Hiller 5-minus 14.

PASSING: UA-Jacquemain 23-41-1-389. WMU-Hiller 27-40-0-375.

RECEIVING: UA-Arthur 15-223; Williams 3-74; Owen 3-58; Kennedy 1-26; Poindexter 1-8. WMU-Simmons 10-172; Ledbetter 5-56; H. Martin 4-66; Nunez 2-45; Julien 2-17; Bonds 2-5; Middleton 1-10; West 1-4.

ATTENDANCE: 25,610 KICK OFF TIME: 7:06 p.m. END OF GAME: 10:36 p.m. ELAPSED TIME: 3:30 TEMPERATURE: 83 WIND: SW 6 mph WEATHER: Partly Clear





GAME NOTES

 $\bullet\,$ Tim Hiller throws for 375 yards and three TDs - the passing yards are a career high and were the 10th most in a single game at WMU

• Hiller has three 300-yard games in his career; all have come at home and all have come in losses

• Londen Fryar set a school record with six pass break ups, three coming on successive plays with Akron in the red zone

• WMU gave up a kick return for a TD for the first time since Sept. 18, 2004 (Pierre Thomas of Illinois - 99 yards)

• Mark Bonds had 83 yards on the ground to raise his career rushing total to 2,151 yards - 233 yards behind Phil Reed for seventh on the all-time list

- Mario Armstrong became the sixth Bronco to record an interception this season with his first career pick
- Juan Nunez registered his first career TD
- Jamarko Simmons tied his career high in receiving yards with 172

WESTERN MICHIGAN AT NORTHERN ILLINOIS

WESTERN MICHIGAN (3-4, 2-1) NORTHERN ILLINOIS (1-6, 0-3) Huskie Stadium • DeKalb, III.								
SCORING Western Mich Northern Illing	0	3 10	7 3		0 0	-	17 13	
1ST QUARTER NIU 12:20 Nendick 22 FG WMU 10:40 Jones 21 FG NIU 5:32 Simon 59 pass from Perez (Nendick kick) 2ND QUARTER WMU 8:13 Bonds 1 run (Jones kick) NIU 4:49 Nendick 28 FG 3RD QUARTER WMU 13:10 Ledbetter 7 pass from Hiller (Jones kick)								
TEAM STATIST	TICS							
FIRST DOWNS RUSHES-YARI PASSING YAR PASS ATT-COM PLAYS-TOTAL PUNTS-AVG FUMBLES-LOS PENALTIES-YA POSSESSION THIRD DOWN	DS DS MP-INT YARDS ST KDS TIME	4 29 7 8	WMU 18 8-170 226 9-20-1 7-396 -38.5 1-1 9-70 84:00 5-16	L		NIU 12 33-130 203 26-14-0 59-333 7-40.3 3-2 4-35 26:00 1-13		

INDIVIDUAL STATISTICS

RUSHING: WMU-Bonds 27-104; West 15-75; Julien 1-13; Simmons 1-0; Team 1minus 2; Hiller 3-minus 20. NIU-Anderson 29-132; Perez 1-7; Larsen 1-2; Crider 1-0; Morris 1-minus 11.

PASSING: WMU-Hiller 20-29-1-226. NIU-Morris 13-25-0-144; Perez 1-1-0-59.

RECEIVING: WMU-Simmons 5-57; Ledbetter 5-33; Nunez 4-95; Bonds 3-25; West 3-16. NIU-Simon 6-160; Anderson 6-30; Perez 1-10; Beal 1-3.

ATTENDANCE: 23,057 KICK OFF TIME: 3:08 p.m. END OF GAME: 6:11 p.m. ELAPSED TIME: 3:03 TEMPERATURE: 57 WIND: SSW 6 mph WEATHER: Cloudy





GAME NOTES

• WMU captures first win at Northern Illinois for the first time since 1999

 WMU opens MAC West schedule with two-straight road wins for the first time since the inception of divisional play in 1997

• Tim Hiller went over 3,000 yards passing for his career with 226 yards

 Jamarko Simmons has surpassed his receiving yards total from 2006 (668) with 696 yards through seven games

• Matt Stevens made season debut after returning from a knee injury suffered during spring practice

Mark Bonds recorded WMU's third 100-yard rushing effort of the season; his second of the year and the seventh of his career

• Branden Ledbetter hauled in his 12th career TD reception to move into third all-time among tight ends

• Dustin Duclo matched a career high with two fumble recoveries

WESTERN MICHIGAN VS BALL STATE

BALL STATE (5 WESTERN MI Waldo Stadiur	CHIGAN	(3-5,	,	ch.			27 23
SCORING Ball State Western Mich	igan	0 3			14 10	_	27 23
1ST QUARTER WMU 7:07 2ND QUARTEI WMU 13:57 BSU 11:38 BSU 6:44 WMU 1:15 3RD QUARTER BSU 6:25 4TH QUARTER BSU 0:25 4TH QUARTER WMU 10:48 BSU 10:01 WMU 9:38 BSU 1:07 TEAM STATIST	Jones 4 Hiller 1 Everett Hogue Jones 3 Hogue Jones 2 Johnso White 5 Edmon	. run (34 p 40 F 33 FG 22 F 29 FG 29 FG n 44 50 pa	Jones ass fro à à pass fi ss fron	om Da rom D n Hille	Davis (I er (Jon	ogue kick) Hogue kick) es kick)	
			BSU			WMU	

	630	VVIVIO
FIRST DOWNS	19	21
RUSHES-YARDS	24-72	44-196
PASSING YARDS	358	237
PASS ATT-COMP-INT	48-25-0	38-21-3
PLAYS-TOTAL YARDS	72-430	82-433
PUNTS-AVG	10-45.3	7-48.7
FUMBLES-LOST	0-0	1-0
PENALTIES-YARDS	9-74	6-51
POSSESSION TIME	28:25	31:35
THIRD DOWN CONV.	4-16	7-19

INDIVIDUAL STATISTICS

10


RUSHING: BSU-Edmonds 9-41; Burch 9-27; Love 1-8; Clancy 1-1; Team 1-minus 1; Davis 3-minus 4. WMU-West 21-171; Bonds 7-21; Thompson 4-14; Julien 1-3; Simmons 1-2; Hiller 10-minus 15.

PASSING: BSU-Davis 25-48-0-358; Hiller 21-38-3-237.

RECEIVING: BSU-Love 11-101; Hill 5-82; Johnson 3-110; Edmonds 2-20; Burch 2-8; Everett 1-34; Clancy 1-3. WMU-Simmons 9-110; White 4-80; West 3-18; H. Martin 2-9; Schultz 1-9; Middleton 1-6; Julien 1-5.

ATTENDANCE: 17,892 KICK OFF TIME: 2:06 p.m. END OF GAME: 5:30 p.m. ELAPSED TIME: 3:24 TEMPERATURE: 64 WIND: WSW 19 mph WEATHER: Sunny Clear





GAME NOTES

• Brandon West rushed for a career-high 171 yards lon 21 carries, including a career-long 66-yard run in the second quarter

• Tim Hiller's 34th career TD passes put him in a tie for fifth all-time at Western Michigan

• Mike Jones registered the first multi-field goal game of his career, hitting a career-long 45-yard FG to open the scoring

• Jamarko Simmons registered his fourth 100-yard receiving game of the season and sixth of his career

• WMU's consecutive games with a take away streak ended at 33 games after failing to force a turnover against Ball State

• Jordan White hauled in his first-career TD receptions (50 yards)

 $\bullet\,$ WMU held a team under 100 yards net rushing for the first time in 2007

• Louis Delmas registered his first double-digit tacklet game of this season, leading the team with 10 stops

WESTERN MICHIGAN AT EASTERN MICHIGAN

WESTERN MICHIGAN (3-6, 2-3) EASTERN MICHIGAN (3-6, 2-2) Rynearson Stadium • Ypsilanti, Mich								2 19
SCORING								
Western Mich	nigan	2		0		-		2
Eastern Mich	igan	0	3	6	10	_		19
1ST QUARTEF WMU 0:25 2ND QUARTE	McCorr	nell sa	fety					
EMU 9:09	Johnso	n 25 F	G					
3RD QUARTE	R							
EMU 7:16	Gage 5	5 run	(kick	failed)			
4TH QUARTER	7							
EMU 12:56	Johnso	n 50 F	G					
EMU 9:26	Stone 1	19 pas	s fror	n McI	Mahon	(Johnso	on kick	()

TEAM STATISTICS

30

20

10

	WMU	EMU
FIRST DOWNS	13	21
RUSHES-YARDS	23-53	52-255
PASSING YARDS	146	137
PASS ATT-COMP-INT	27-13-3	28-15-1
PLAYS-TOTAL YARDS	50-199	80-392
PUNTS-AVG	6-41.5	5-39.6
FUMBLES-LOST	4-3	0-0
PENALTIES-YARDS	4-40	8-60
POSSESSION TIME	19:31	40:29
THIRD DOWN CONV.	2-10	9-19

INDIVIDUAL STATISTICS

RUSHING: WMU-West 10-37; Bonds 8-24; Simmons 1-8; Hiller 2-minus 7; Peregrin 2-minus 9. EMU-Walker 33-151; Gage 2-66; Schmitt 6-52; White 2-minus 3; Team 2-minus 5; McMahon 7-minus 6.

PASSING: WMU-Hiller 10-18-2-117; Peregrin 3-9-1-29. EMU-McMahon 8-17-1-74; Schmitt 7-11-0-63.

RECEIVING: WMU-Simmons 6-59; H. Martin 2-31; Julien 2-3; Ledbetter 1-21; Stevens 1-7; Middleton 1-5. EMU-Stone 5-70; T. Jones 2-22; J. Jones 2-14; Bohnet 2-13; Lewis 2-6; Walker 1-7; White 1-5.

ATTENDANCE: 7,002 KICK OFF TIME: 3:38 p.m. END OF GAME: 6:28 p.m. ELAPSED TIME: 2:50 TEMPERATURE: 50 WIND: WNW 15 mph WEATHER: Showers





GAME NOTES

· Scott Gajos made first-career start at safety

Matt Stevens came back from knee injury to record first reception of the season

• Jamarko Simmons' sixth reception of the game gave him 75 on the season, which is third all-time at WMU in a season

 Boston McCornell recorded a career-high 12 tackles and WMU's first safety since Oct. 29, 2005 (Louis Delmas vs. Kent State)

 Anthony Gebhart had a career-long kick off return of 32 yards and finished the game with a career high in return yards (51)

• Louis Delmas recorded his first interception of the season and the eighth of his career; his last pick also came against Eastern Michigan (Oct. 28, 2007) at Waldo Stadium

• This was WMU's first loss to EMU since 2004

WESTERN MICHIGAN VS CENTRAL MICHIGAN

CENTRAL MICHIGAN (6-4, 5-0) WESTERN MICHIGAN (3-7, 2-4) Waldo Stadium • Kalamazoo, Mich.							
SCORING							
Central Michig	gan	0	3	7	24	-	34
Western Michi	igan	7	0	0	24	-	31
1ST QUARTER WMU 10:33 2ND QUARTEF CMU 4:07 3RD QUARTEF CMU 10:01 4TH QUARTER WMU 14:55	Bonds 3 { Aguila 2 { Hoskin 3	9 FG 3 run (,)		
CMU 11:57	LeFevou	r 5 rur	n (Agu	ila ki	ck)		
WMU 10:39		•				nes kick)	
CMU 6:03		•	s from	LeFe	evour (Aguila kick)	
CMU 3:53	Aguila 2						
WMU 2:07		•			ler (Jo	nes kick)	
WMU 1:34	West 15			,			
CMU 0:12	LeFevou	r 1 rur	n (Agu	ila ki	CK)		

TEAM STATISTICS

10

G

	CMU	WMU
FIRST DOWNS	22	21
RUSHES-YARDS	43-149	35-107
PASSING YARDS	235	311
PASS ATT-COMP-INT	38-23-1	37-27-1
PLAYS-TOTAL YARDS	81-384	72-418
PUNTS-AVG	7-36.7	7-35.6
FUMBLES-LOST	2-1	2-0
PENALTIES-YARDS	2-23	7-65
POSSESSION TIME	30:17	29:43
THIRD DOWN CONV.	3-13	7-16

INDIVIDUAL STATISTICS


RUSHING: CMU-LeFevour 18-72; Hoskins 12-45; Sneed 12-31; Volny 1-1. WMU-West 12-72; Bonds 9-48; Thompson 4-15; H. Martin 1-3; Hiller 5-1; Team 1-minus 3; Jones 1-minus 9; Julien 2-minus 20.

PASSING: CMU-LeFevour 23-38-1-235. WMU-Hiller 27-37-1-311.

RECEIVING: CMU-Anderson 7-120; Brown 5-49; Gardner 3-13; Hoskins 2-20; Brooks 2-11; Sneed 2-10; Watt 1-8; Pitts 1-4. WMU-H. Martin 7-38; West 6-29; Ledbetter 5-124; White 5-51; Middleton 2-47; Simmons 2-22.

ATTENDANCE: 16,952 KICK OFF TIME: 7:36 p.m. END OF GAME: 11:04 p.m. ELAPSED TIME: 3:28 TEMPERATURE: 37 WIND: WNW 17 mph WEATHER: Cloudy, Cold





GAME NOTES

• Branden Ledbetter joined Jake Moreland and Tony Scheffler with the most TD receptions in a career by a tight end at WMU (13)

• WMU scored 14 points in 33 seconds to take a fourpoint lead late in the fourth quarter

• Tim Hiller threw for 311 yards, which was his third 300-yard passing game of the season and the fourth of his career

Boston McCornell matched a season high with 12 tackles

• WMU sacked Dan LeFevour three times, matching the most sacks allowed in a game this season by CMU

Anthony Gebhart recorded his second interception this season and the third of his career

• Second time this season WMU has scored 30 or more points in a losing effort

WESTERN MICHIGAN AT IOWA

WESTERN MI IOWA (6-6) Kinnick Stadi		. ,	, Iowa				28 19
SCORING Western Mich	idan	12	7	6	3		28
Central Michi	0	0	6	7	6	_	28 19
·	5						
1ST QUARTEF	2						
WMU 11:36	West 3	2 pass	from	Hiller	(kick ⁻	failed)	
WMU 9:09	Jones 3	30 FG					
WMU 0:00	Jones 2	23 FG					
2ND QUARTE	R						
WMU 6:52	Middle	ton 35	pass	from H	Hiller (Jones kick)	
IOWA 1:21	Stross	11 pas	s fron	n Chris	stense	en (kick failed	d)
3RD QUARTE	7						
IOWA 8:56	Busch	3 pass	from	Christ	enser	n (Murray kicł	()
WMU 3:33	Middle	ton 7 p	oass fr	om Hi	ller (p	ass failed)	
4TH QUARTER	2						
IOWA 12:14	Myers	3 pass	from	Christ	ensen	(kick failed)	
WMU 1:13	Kelly 3	0 FG					

TEAM STATISTICS

20

10

	WMU	IOWA
FIRST DOWNS	22	19
RUSHES-YARDS	35-122	32-148
PASSING YARDS	367	249
PASS ATT-COMP-INT	45-26-0	38-20-2
PLAYS-TOTAL YARDS	80-489	70-397
PUNTS-AVG	5-43.0	6-39.7
FUMBLES-LOST	1-0	1-1
PENALTIES-YARDS	5-40	3-20
POSSESSION TIME	33:42	26:18
THIRD DOWN CONV.	7-18	6-15

INDIVIDUAL STATISTICS

RUSHING: WMU-West 30-116; Thompson 2-6; Hiller 1-4; Simmons 1-minus 1; Team 1-minus 3. IOWA-Young 17-95; Christensen 12-45; Sims 3-8.

PASSING: WMU-Hiller 26-45-0-367. IOWA-Christensen 20-37-2-249; Team 0-1-0-0.

RECEIVING: WMU-West 9-93; Simmons 6-90; Middleton 4-60; H. Martin 3-36; Julien 2-41; Ledbetter 1-29; Saad 1-18. IOWA-Myers 6-59; Johnson-Koulianos 3-59; Young 3-52; Stross 3-42; Chaney 2-23; Cleveland 2-11; Busch 1-3.

ATTENDANCE: 70,585 KICK OFF TIME: 2:35 p.m. END OF GAME: 5:55 p.m. ELAPSED TIME: 3:20 **TEMPERATURE: 49** WIND: NNE 9 mph WEATHER: Clear & Sunny





GAME NOTES

· Anthony Middleton scored two receiving TDs for the first time in his career, including a career-long 35-yard score

• Tim Hiller records his fourth 300-yard passing game of the season with 367 and three passing TDs

· Brandon West registered 291 all-purpose yards with 116 yards rushing, 93 yards receiving and 82 kick return yards to break the WMU single-season record for all-purpose yards (2,065)

• Brandon West became the WMU and Mid-American Conference record holder for kick return yards in a season with 906

· Boston McCornell had third-straight game with doubledigit tackles (10) and is seven stops away from 100 tackles for the season

· WMU played its first game without allowing a sack or giving up a turnover this season

 WMU had 489 total yards, which matches the most given up by Iowa in 2007

WESTERN MICHIGAN COMBINED STATISTICS

G

Western Michigan Combined Team Statistics (as of Nov 18, 2007) All games

RECORI ALL GA							-	ERA				(OME = 4 - 0)		WAY				EUT		
							•	-7-	-		-	-4-0)	-	-3-	-		•	0-0		-
CONFER NON-CC							-	-4- -3-			•	-3-0) 1-0)	-	-1-	·0) ·0)		-	0-0 0-0		-
					•••					TEND	(1	TEAM STATISTIC	•	-2-	0)		•	,-0		-
DATE						W/1	-)P]
Sep 01, 2007 at 9/8/2007			Virg:	inia				24-62		50563 32129		FIRST DOWNS					234			22: L0:
Sep 15, 2007 at		DIANA	Tio	ora				27-31 24-52		53480		Rushing Passing					87 L38			L0.
9/22/2007		TRAL				w		51-14		L5718		Penalty				-	9			2
	TOL		CONN	• DIA	115	w		42-28		18542		RUSHING YARDAG				14	103		20	
10/6/2007	AKR							38-39		25610		Yards gained					721		24	
Oct 13, 2007 at			т11.	inois		w		17-13		23057		Yards lost r		-			318			33
10/20/2007		L STA						23-27		17892		Rushing Atter	-				123			14
*Oct 27, 2007 at				igan				2-19		7002		Average Per 1	-				3.3			1.
11/6/2007		TRAL				1	L	31-34	1 1	6952		Average Per (7.5		190	
Nov. 17 at						W		28-19	97	70585		TDs Rushing.					14			2
			-									PASSING YARDAG				29	935		25	55
RUSHING	GP	Att G	ain J	Loss	Net	Avg	TD	Long	Avg/	'G		Att-Comp-Int			419	-264-	-16	363-	195-	-1
			· ·									Average Per	Pass			7	7.0		7	7.
WEST, Brandon	11	174	865	59	806	4.6	4	66	73.	. 3		Average Per	Catch.			11	1.1		13	
BONDS, Mark	10	133	593	8	585	4.4	7	32	58.	. 5		Average Per (Game	• • • • •		266	5.8		231	L.8
THOMPSON, G.	11	34	126	3	123	3.6	1	9	11.	. 2		TDs Passing.					22			2
MARTIN, Herb	11	2	11	0	11	5.5			1.			TOTAL OFFENSE.					338		46	
CRAWFORD, Bobby		3	6	0	6	2.0		-	6.			Total Plays.					342			30
SIMMONS, J.			10	9	1				0.			Average Per					5.2			5.
JULIEN, S.	11	6	17	23		-1.0			-0.	-		Average Per (1.4		422	
-	5		9	17		-1.1			-1.			KICK RETURNS:				54-12			5-10	
JONES, Mike	10	1	0	9	-9				-0.			PUNT RETURNS:				20-1			31-2	
BURDI, Drew	2	3				-3.7			-5.			INT RETURNS: #				10-2			16-1	
TEAM	6	6	0		-30				-5.			FUMBLES-LOST				20-			27-	
HILLER, Tim	11	48				-1.4			-5.			PENALTIES-YARD				87-7			66-5	
Total				318			14		127.			PUNTS-AVG				60-43		5	6-41	
Opponents	ΤT	440 2	429	334	2095	4.8	22	58	190.	.5		TIME OF POSSES					:58		29:	
PASSING	GP	Rffi	a Cm	n-2++	-Tnt	Pct	Vde	רויד	Lng	Avg/G		3RD-DOWN CONVER 4TH-DOWN CONVER				68/1	/23		70/1 5/	
												TH-DOWN CONVE	COTONO	• • • • •		14/	25		5/	±.
HILLER, Tim		133.0								249.5		INTERCEPTIONS	No.	Yds	Avq	TD I	Long			
PEREGRIN, T.		92.6					158			31.6										
		227.0					18		17			GEBHART, A.	2	24	12.0	0	24			
MARTIN, Herb				1-1-		100.0						BIGGERS, E.J.	1		38.0		38			
Total	11	131.5	i4 26	4-419	-16	63.0	2935	22	77	266.8		ARMSTRONG, M.	1	7	7.0	0	7			
Opponents	11	125.4	0 19	5-363	-10	53.7	2550	20	70	231.8		MCCORNELL, B.	1	32	32.0	1	32			
												FRYAR, Londen	1	53	53.0	0	53			
RECEIVING	GP	No.	Yds	Avg	TD	Long 2	Avg/G					DORCELY, Andy	1	5	5.0	0	5			
												STEPHEN, Desman	1 1	6	6.0	0	6			
SIMMONS, J.	11			11.8			88.8					WILSON, C.J.	1		46.0		46			
WEST, Brandon	11	43	353	8.2	2	41	32.1					DELMAS, Louis		1	1.0	0	1			
MARTIN, Herb	11			10.4			33.2					Total			21.2		53			
LEDBETTER, B.		34				65						Opponents	. 16	112	7.0	0	32			
MIDDLETON, A.		13				35														
WHITE, Jordan	8			12.6			20.5					PUNTING			Avg	Long	g TB	FC	120	B
JULIEN, S.	11	12		9.8			10.7													
NUNEZ, Juan	7			16.9	_		24.1					LANEY, Jim			44.2			-	13	
BONDS, Mark	10			4.2			3.4					JONES, Mike	2	51	2010	30		-	2	
SCHULTZ, Keith												HILLER, Tim			17.0				1	
MURRAY, Jamelle												Total							16	
SAAD, Nic												Opponents	. 56	2296	41.O	62	<u> </u>	10	тα	
THOMPSON, G.													No	var	×	TT T	077			
STEVENS, Matt MARTIN, Kelly				7.0			1.4					PUNT RETURNS			-		-			
fotal				6.0			3.0					JULIEN, S.								
Opponents							266.8 231.8					Total					39 39			
		2		-7.1	20		0					Opponents								
FIELD GOALS	FGM-	FGA	Pct /	01-19	20-2	9 30-3	39 40	-49 5	50-99	Lg Bll	k			2.71	0.1	5	~~~			
												KICK RETURNS	No.	Yds	Avg	TD I	Long			
						4-	61	-1	0-0	45	2									
KELLY, Chris	1-	1 10	0.0	0-0	0-0) 1-3	1 0	-0	0-0	30	0	WEST, Brandon					98			
												DELMAS, Louis	5	114	22.8	0	49			
						PATs						GEBHART, A. JULIEN, S. SOSNOVICH, G.	4	85	21.2	0	32			
SCORING	TD	FGs	Kid	ck	Rush	RCV Pa	ass	DXP S	Saf P	Points		JULIEN, S.	4	68	17.0	0	19			
			· ·									SOSNOVICH, G.	3	66	22.0	0	32			
JONES, Mike		11-14	31	-35	0-0	0	0-0	0	0	64		SCHULTZ, Keith	1	17	17.0	0	17			
WEST, Brandon				-0	0-0	0	0-0	0	0	42		WORKMAN, Joel STEVENS, Matt	1	13	13.0	0	13			
BONDS, Mark SIMMONS, J.			0.	-0		0			0	42							11			
	6	0-0	0.	-0	0-0	0	0-0	0	0	36		Total					98			
LEDBETTER, B.	5	0-0	0.	-0	0-0	1 (32		Opponents	. 55	1065	19.4	1	89			
MIDDLETON, A.	3		0.		0-0					18										
			~	•	0 0	0 .	1_3	0	0	12		ALL PURPOSE	GR	ush I	Rec			TR	Tot	Α٦
HILLER, Tim MARTIN, Herb		0-0 0-0		-0 -0	0-0 0-0	0 3				12										

WESTERN MICHIGAN DEFENSIVE STATISTICS

Western Michigan Overall Defensive Statistics (as of Nov 18, 2007) All games

,	וקר		дъ						•			•			0.f
		FENSIVE LEADERS	GP	5010	ASt	Total	TFL/Yds	NO-105	Int-Yds	Brup	бвн	RCV-10S	F.F.	KICK	sar
		MCCORNELL, Boston	11	42	51	93	7.5-28	2.5-17	1-32	2	2		2		1
		GEBHART, Anthony	11	48	35	83	6.0-14	2.5 17	2-24	3	-	•	4	•	-
		DUCLO, Dustin	11	36	33	69	7.0-23	1.0-10		2	•	2-0	1	•	•
		WILSON, C.J.	11	34	30	64	3.0-6	1.0 10	1-46	5	•	2.0	2	•	•
		DELMAS, Louis	9	45	16	61	3.0-12	1.0-8	1-1	2	1	•	1	•	•
		FRYAR, Londen	11	38	23	61	2.0-12	1.0-0	1-53	15		2-0	-	•	•
		DAVIDSON, Zach	10	23	23	46	10.5-42	4.5-27			2	2-0	•	•	•
		MARSHALL, Greg	11	17	21	38	9.5-53	5.0-42	•	. 1	1	•	• 3	•	•
		BIGGERS, E.J.	11	29	21	38	1.0-3		1-38	6	-	2-0	1	•	•
		VARCADIPANE, Nick	11	13	16	29	3.0-7	1.0-5	1-30	2	•		-	•	•
		CIELENSKI, Cody	11	17	11	29	5.0-24	2.5-20	•	1	•	2-0	•	•	•
		FLOM, Cory	9	10	15	25	4.0-10	0.5-3	•	2	•		2	•	•
		PORTER, Harrison	10	10	16	23	4.0-10	0.5-5	•	4	1	•	2	•	•
		SOSNOVICH, Garrett	11	9	13	22	0.5-0	•	•	2	1	•	•	•	•
			10	8	11	19	0.5-0	•	•	2	1	1-0	•	•	•
		ARMSTRONG, Mario	11	8	10	19	2 0 20	· · · · ·	1-7	•	1	T=0	•	•	•
		BRASKA, Justin					3.0-30	2.0-20	•	•	T	•	•	•	•
		ROBINSON, Cornelius	11	4	8	12	· · ·	0 5 6	•	•	•	•	•	•	•
		BERGHUIS, Mark	4	6	5	11	2.5-9	0.5-6	•	•	•	•	1	•	•
		PRITCHARD, Austin	1	5	6	11	•	•	•	•	•	•••	•	•	•
		KASHAMA, Fernand	10	2	8	10	• • • •	•	•	•	1	1-0	•	•	•
		NEMETH, Grant	9	4	5	9	1.0-4	1.0-4	·-	•	•	•	•	•	•
		DORCELY, Andy	7	6	2	8	•	•	1-5	1	•	•	•	•	•
		STEPHEN, Desman	7	4	4	8	• • • •	• • • •	1-6	•	•	•	•	•	•
		GAJOS, Scott	11	3	3	6	0.5-5	0.5-5	•	•	•	1-0	•	•	•
		WEST, Brandon	11	4	2	6	•	•	•	•	•	•	•	•	•
		PICKENS, Matt	9	2	2	4	•	•	•	•	•	•	•	•	•
		THOMPSON, Glenis	11	3	1	4	•	•	•	•	•	•	•	•	•
		JONES, Mike	10	1	1	2	•	•	•	•	•	•	•	•	•
		RUSSELL, John	4	2	•	2	•	•	•	•	•	•	•	•	•
		SIMMONS, Jamarko	11	2	•	2	•	•	•	•	•	•	•	•	•
		SAAD, Nic	11	1	1	2	•	•	•	•	•	•	•	•	•
		HILLER, Tim	11	2	•	2	•	•	•	•	•	•	•	•	•
		CYRILLE, Kevin	3	•	2	2	•	•	•	•	•	•	•	•	•
		LEWIS, David	6	1	•	1	•	•	•	•	•	•	•	•	•
		BONDS, Mark	10	1	•	1	•	•	•	•	•	•	•	•	•
		MARTIN, Herb	11	1	•	1	•	•	•	•	•	•	•	•	•
		HARRINGTON, Tom	11	1	•	1	•	•	•	•	•	1-0	•	•	•
		ALLEN, Antwain	2	•	1	1	•	•	•	•	•	•	•	•	•
		SWANSON, Phillip	11	1	•	1	•	•	•	•	•	•	•	•	•
		ELSWORTH, Kirk	5	1	•	1	•	•	•	•	•	•	•	•	•
	39	LANEY, Jim	11	1	•	1	•	•	•	•	•	•	•	•	•
	66	KELLY, Chris	5	1	•	1	•	•	•	•	•	•	•	•	•
;	88	MIDDLETON, Anthony	11	1	•	1	•	•	•	•	•	•	•	•	•
		JULIEN, Schneider	11	1	•	1	•	•	•	•	•	•	•	•	•
	47	WRIGHT, Jonathan	2	•	•	•	•	•	•	•	•	1-0	•	•	•
		Total	11	444	384	828	69-274	22-161	10-212	44	10	13-0	13	•	1
		Opponents	11	479	440	919	67-291	27-168	16-112	38	5	12-49	14	2	1

Western Michigan Red-Zone Results (as of Nov 18, 2007) All games

Western Michigan Inside Opponent Red-Zone

			Times	Times	Total		Rush	Pass	FGs	I	ailed	to sco	ore ins	ide RZ	
Date	Opponent	Score	In RZ	Scored	Pts	TDs	TDs	TDs	Made	FGA	Downs	Int	Fumb	Half	Game
Sep 01	at West Virginia L	24-62	4	4	24	3	1	2	1	0	0	0	0	0	0
9/8/2007	Indiana L	27-37	3	2	14	2	0	2	0	0	1	0	0	0	0
Sep 15	at Missouri Tigers L	24-52	4	2	10	1	1	0	1	0	2	0	0	0	0
9/22/200	Central Conn. State W	51-14	7	7	44	6	3	3	1	0	0	0	0	0	0
*09/29/07	at TOLEDO W	42-28	5	5	35	5	3	2	0	0	0	0	0	0	0
*10/6/200	AKRON L	38-39	7	5	31	4	2	2	1	0	1	0	1	0	0
*Oct 13	at Northern Illinois W	17-13	4	3	17	2	1	1	1	1	0	0	0	0	0
*10/20/20	Ball State L	23-27	3	3	13	1	1	0	2	0	0	0	0	0	0
*Oct 27	at Eastern Michigan L	2-19	1	0	0	0	0	0	0	0	0	0	1	0	0
*11/6/200	Central Michigan L	31-34	6	5	31	4	2	2	1	0	1	0	0	0	0
Nov. 17	at Iowa Hawkeyes W	28-19	6	4	15	1	0	1	3	2	0	0	0	0	0
	Totals		50	40	234	29	14	15	11	3	5	0	2	0	0
	40 of 50 (80.0%)														

Opponents Inside Western Michigan Red-Zone

Date	Ormanant	Score	Times In RZ S		Total Pts	TDs	Rush TDs	Pass TDs	FGs Made		ailed Downs	to sco Int		ide RZ Half	
	Opponent							108		FGA	Downs		Fullio	Hall	Game
Sep 01	at West Virginia L		5	5	34	5	4	1	0	0	0	0	0	0	0
9/8/2007	Indiana L	27-37	6	4	20	2	0	2	2	1	1	0	0	0	0
Sep 15	at Missouri Tigers L	24-52	4	4	28	4	4	0	0	0	0	0	0	0	0
9/22/200	Central Conn. State W	51-14	3	2	14	2	2	0	0	0	1	0	0	0	0
*09/29/07	at TOLEDO W	42-28	3	2	14	2	2	0	0	0	0	1	0	0	0
*10/6/200	AKRON L	38-39	4	2	10	1	0	1	1	0	2	0	0	0	0
*Oct 13	at Northern Illinois W	17-13	3	2	6	0	0	0	2	1	0	0	0	0	0
*10/20/20	Ball State L	23-27	3	3	13	1	1	0	2	0	0	0	0	0	0
*Oct 27	at Eastern Michigan L	2-19	3	2	10	1	0	1	1	1	0	0	0	0	0
*11/6/200	Central Michigan L	31-34	6	6	34	4	3	1	2	0	0	0	0	0	0
Nov. 17	at Iowa Hawkeyes W	28-19	4	3	19	3	0	3	0	0	1	0	0	0	0
	Totals		44	35	202	25	16	9	10	3	5	1	0	0	0

35 of 44 (79.5%)

G

WESTERN MICHIGAN BY-QUARTER STATISTICS

Western Michigan By-Quarter Statistics (as of Nov 18, 2007) All games

3rd-Down Conversions

Date	Opponent	Score	Overa	11	1st	Qtr	2nd	Qtr	3rd	Qtr	4th	Qtr	OT	Qtr
Sep 01	at West Virginia L	24-62	8-19	42.1%	1-4	25.0%	3-6	50.0%	3-5	60.0%	1-4	25.0%		
9/8/2007	Indiana L	27-37	9-19	47.4%	3-5	60.0%	1-4	25.0%	1-3	33.3%	4-7	57.1%		
Sep 15	at Missouri Tigers L	24-52	3-16	18.8%	1-4	25.0%	1-4	25.0%	1-4	25.0%	0-4	0.0%		
9/22/200	Central Conn. State W	51-14	6-12	50.0%	2-4	50.0%	1-3	33.3%	2-2	100.0%	1-3	33.3%		
*09/29/07	at TOLEDO W	42-28	7-16	43.8%	0-4	0.0%	3-4	75.0%	3-5	60.0%	1-3	33.3%		
*10/6/200	AKRON L	38-39	7-15	46.7%	2-4	50.0%	1-4	25.0%	3-3	100.0%	1-4	25.0%		
*Oct 13	at Northern Illinois W	17-13	5-16	31.2%	0-4	0.0%	1-3	33.3%	3-4	75.0%	1-5	20.0%		
*10/20/20	Ball State L	23-27	7-19	36.8%	3-6	50.0%	0-3	0.0%	2-4	50.0%	2-6	33.3%		
*Oct 27	at Eastern Michigan L	2-19	2-10	20.0%	0-1	0.0%	1-3	33.3%	1-5	20.0%	0-1	0.0%		
*11/6/200	Central Michigan L	31-34	7-16	43.8%	3-5	60.0%	1-4	25.0%	1-4	25.0%	2-3	66.7%		
Nov. 17	at Iowa Hawkeyes W	28-19	7-18	38.9%	2-4	50.0%	1-4	25.0%	3-5	60.0%	1-5	20.0%		
	Western Michigan		68-176	38.6%	17-45	37.8%	14-42	33.3%	23-44	52.3%	14-45	31.1%	0-0	0.0%
	Opponents		70-168	41.7%	14-41	34.1%	22-47	46.8%	17-40	42.5%	17-40	42.5%	0-0	0.0%

4th-Down Conversions

Date	Opponent	Score	Ove	rall	1st	Qtr	2nd	Qtr	3rd	Qtr	4th	Qtr	OT	Qtr
Sep 01	at West Virginia L	24-62	1-1	100.0%	0-0	0.0%	1-1	100.0%	0-0	0.0%	0-0	0.0%		
9/8/2007	Indiana L	27-37	2-4	50.0%	1-1	100.0%	1-1	100.0%	0-0	0.0%	0-2	0.0%		
Sep 15	at Missouri Tigers L	24-52	3-5	60.0%	0-0	0.0%	1-2	50.0%	0-0	0.0%	2-3	66.7%		
9/22/200	Central Conn. State W	51-14	2-2	100.0%	0-0	0.0%	1-1	100.0%	0-0	0.0%	1-1	100.0%		
*09/29/07	at TOLEDO W	42-28	2-3	66.7%	1-1	100.0%	0-0	0.0%	1-2	50.0%	0-0	0.0%		
*10/6/200	AKRON L	38-39	0-3	0.0%	0-0	0.0%	0-2	0.0%	0-0	0.0%	0-1	0.0%		
*Oct 13	at Northern Illinois W	17-13	0-0	0.0%	0-0	0.0%	0-0	0.0%	0-0	0.0%	0-0	0.0%		
*10/20/20	Ball State L	23-27	2-2	100.0%	0-0	0.0%	1-1	100.0%	0-0	0.0%	1-1	100.0%		
*Oct 27	at Eastern Michigan L	2-19	0-0	0.0%	0-0	0.0%	0-0	0.0%	0-0	0.0%	0-0	0.0%		
*11/6/200	Central Michigan L	31-34	0-1	0.0%	0-1	0.0%	0-0	0.0%	0-0	0.0%	0-0	0.0%		
Nov. 17	at Iowa Hawkeyes W	28-19	2-2	100.0%	0-0	0.0%	1-1	100.0%	1-1	100.0%	0-0	0.0%		
	Western Michigan		14-23	60.9%	2-3	66.7%	6-9	66.7%	2-3	66.7%	4-8	50.0%	0-0	0.0%
	Opponents		5-15	33.3%	4-5	80.0%	1-2	50.0%	0-2	0.0%	0-6	0.0%	0-0	0.0%

OT Otr Overall 1st Qtr 2nd Qtr 3rd Otr 4th Qtr Date Opponent Score Sep 01 at West Virginia..... L 24-62 32:31 9:09 9:59 7:55 5:28 9/8/2007 Indiana..... L 27-37 27:20 7:51 7:45 5:11 6:33 Sep 15 at Missouri Tigers..... L 24-52 33:15 8:49 9:51 8:15 6:20 9/22/200 Central Conn. State.... W 51-14 27:37 7:03 6:10 9:06 5:18 *09/29/07 at TOLEDO..... W 42-28 37:48 9:58 8:01 10:30 9:19 *10/6/200 AKRON..... L 38-39 7:25 33:33 10:34 8:07 7:27 at Northern Illinois... W 17-13 34:00 6:09 11:02 *Oct 13 7:29 9:20 *10/20/20 Ball State..... L 23-27 31:35 9:59 5:21 8:06 8:09 *Oct 27 at Eastern Michigan.... L 2-19 19:31 5:07 4:28 7:37 2:19 *11/6/200 Central Michigan..... L 31-34 29:43 8:06 7:05 9:37 4:55 Nov. 17 at Iowa Hawkeyes..... W 28-19 33:42 9:07 6:54 9:02 8:39 ----Western Michigan 340:35 86:58 84:30 91:32 77:35 0:00 Total 30:57 7:54 7:40 8:19 7:03 0:00 Avg. Opponents Total 319:25 78:02 80:30 73:28 87:25 0:00 29:02 7:05 7:19 6:40 7:56 0:00 Avq.

Time of Possession

WESTERN MICHIGAN SUPERLATIVE STATISTICS

Western Michigan Game Superlatives (as of Nov 18, 2007) All games

INDIVIDUAL GAME HIGHS

Rushes	30	WEST, Brandon at Iowa Hawkeyes (Nov. 17)
Yards Rushing	171	WEST, Brandon vs Ball State (10/20/2007)
TD Rushes	2	BONDS, Mark at TOLEDO (09/29/07)
Long Rush	66	WEST, Brandon vs Ball State (10/20/2007)
Pass attempts	51	HILLER, Tim vs Indiana (9/8/2007)
Pass completions	30	HILLER, Tim at Missouri Tigers (Sep 15, 2007)
Yards Passing	375	HILLER, Tim vs AKRON (10/6/2007)
TD Passes	3	HILLER, Tim vs Indiana (9/8/2007)
19 100000000000000000000000000000000000	5	HILLER, Tim at TOLEDO (09/29/07)
		HILLER, Tim vs AKRON $(10/6/2007)$
		HILLER, Tim at Iowa Hawkeyes (Nov. 17)
Long Dogg	77	HILLER, Tim at Northern Illinois (Oct 13, 2007)
Long Pass	14	SIMMONS, Jamarko at West Virginia (Sep 01, 2007)
Receptions	14	
Wooda Deservician	1	SIMMONS, Jamarko vs Indiana (9/8/2007)
Yards Receiving	172	SIMMONS, Jamarko vs AKRON (10/6/2007)
TD Receptions	2	SIMMONS, Jamarko at West Virginia (Sep 01, 2007)
		SIMMONS, Jamarko vs AKRON (10/6/2007)
		MIDDLETON, Anthony at Iowa Hawkeyes (Nov. 17)
Long Reception	77	NUNEZ, Juan at Northern Illinois (Oct 13, 2007)
Field Goals	3	JONES, Mike vs Ball State (10/20/2007)
Long Field Goal	45	JONES, Mike vs Ball State (10/20/2007)
Punts	7	LANEY, Jim at West Virginia (Sep 01, 2007)
		LANEY, Jim vs Ball State (10/20/2007)
		LANEY, Jim vs Central Michigan (11/6/2007)
Punting Avg	50.7	LANEY, Jim at West Virginia (Sep 01, 2007)
Long Punt	71	LANEY, Jim vs Indiana (9/8/2007)
Long Punt Return	39	JULIEN, Schneider at TOLEDO (09/29/07)
Long Kickoff Return.	98	WEST, Brandon vs Indiana (9/8/2007)
Tackles	15	GEBHART, Anthony at Missouri Tigers (Sep 15, 2007)
Sacks	2.0	MARSHALL, Greg vs AKRON (10/6/2007)
Tackles For Loss	3.0	DAVIDSON, Zach vs Indiana (9/8/2007)
		MARSHALL, Greg at Eastern Michigan (Oct 27, 2007)
Interceptions	1	DORCELY, Andy vs Indiana (9/8/2007)
-		WILSON, C.J. at Missouri Tigers (Sep 15, 2007)
		GEBHART, Anthony at Missouri Tigers (Sep 15, 2007)
		MCCORNELL, Boston vs Central Conn. State (9/22/2007)
		FRYAR, Londen at TOLEDO (09/29/07)
		ARMSTRONG, Mario vs AKRON (10/6/2007)
		DELMAS, Louis at Eastern Michigan (Oct 27, 2007)
		GEBHART, Anthony vs Central Michigan (Oct 27, 2007)
		BIGGERS, E.J. at Iowa Hawkeyes (Nov. 17)
		STEPHEN, Desman at Iowa Hawkeyes (Nov. 17)
		SIEFREN, DESMAII AL LOWA RAWKEYES (NOV. 1/)

Western Michigan Game Superlatives (as of Nov 18, 2007) All games

TEAM GAME HIGHS

Rushes	58	at TOLEDO (09/29/07)
Yards Rushing	261	at TOLEDO (09/29/07)
Yards Per Rush	5.1	vs Central Conn. State (9/22/2007)
TD Rushes	3	vs Central Conn. State (9/22/2007)
		at TOLEDO (09/29/07)
Pass attempts	54	vs Indiana (9/8/2007)
Pass completions	30	at Missouri Tigers (Sep 15, 2007)
Yards Passing	375	vs AKRON (10/6/2007)
Yards Per Pass	9.4	vs AKRON (10/6/2007)
TD Passes	3	vs Indiana (9/8/2007)
		vs Central Conn. State (9/22/2007)
		at TOLEDO (09/29/07)
		vs AKRON (10/6/2007)
		at Iowa Hawkeyes (Nov. 17)
Total Plays	87	at TOLEDO (09/29/07)
Total Offense	491	vs AKRON (10/6/2007)
Yards Per Play	6.1	at Iowa Hawkeyes (Nov. 17)
Points	51	vs Central Conn. State (9/22/2007)
Sacks By	4	at Iowa Hawkeyes (Nov. 17)
First Downs	30	at TOLEDO (09/29/07)
Penalties	15	at West Virginia (Sep 01, 2007)
Penalty Yards	117	at West Virginia (Sep 01, 2007)
Turnovers	6	at Eastern Michigan (Oct 27, 2007)
Interceptions By	2	at Missouri Tigers (Sep 15, 2007)
		at Iowa Hawkeyes (Nov. 17)

G