# MK484 RADIO IC

## **Description**

The MK484 is a monolithic integrated circuit designed in a TO92 package for use as a one chip radio solution, high sensitivity and high quality AM radio is possible with very few external components.

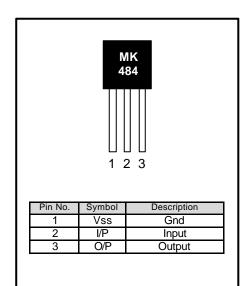
Special features of the circuit include low supply voltage operation, the device is particularly suited to small hand-held radios.

#### <u>Features</u>

- Stable operation with 1.1V
- Low Drain Current
- Small and light weight (TO92 Package)
- Wide AGC Ranging

# Maximum Ratings

Item	Symbol	Rating	Unit
Operating Temperature	$T_{opr}$	-30 to +80	оС
Storage Temperature	$T_{stg}$	-40 to +125	оС
Supply Voltage	V <sub>cc</sub>	1.5	V



### **Electrical Characteristics**

Item	Symbol	Min	Тур	Max	Unit
Supply Voltage	$V_{CC}$	1.1	1.4	1.8	V
Output Voltage	$V_{OUT}$	0.8	•	1.5	mV
Drain Current	lcc	-	0.3	-	mA
Cover Range	$f_{R}$	150	•	3,000	KHz
Input Resistance	$Z_{IN}$	-	4	-	$M\Omega$
Total Harmonic Distortion	-	-	4	-	%
AGC Range	$A_{GC}$	30	-	-	dB
Power Gain	G₽	-	70	-	dB

$$V_{CC} = 1.4V$$
,  $R_{AGC} = 1.5K\Omega$ , = 1,000 $K_{Hz}$   
Modulation 1,000 $Hz$  40%,  $V_{II} = 1mV_{(RMS)}$   
(1)  $R_{AGC} = 100 - 1.5K\Omega$ 

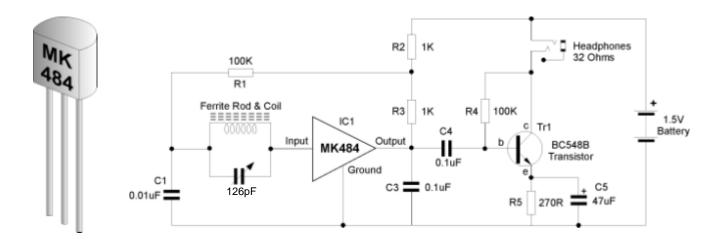
#### **Example Circuit**

This circuit provides a complete RF amplifier, Detection and AGC circuit, which requires only a few external components to give a high quality AM Tuner. Good audio quality can be achieved, and current consumption is extremely low. No setting up or alignment is required and the circuit is completely stable in use.

The MK484 has an input impedance of  $4M\Omega$  and operates over a frequency range of 150KHz to 3MHz. The IC will run off a DC supply of between 1.1V and 1.8V. A current drain of 0.3mA makes it suitable for battery operation. The IC provides an output of 40 to 60 mV.

BSI	MK484 RADIO IC	82-1026	Revision B	
	The enclosed information is believed to be correct, Information may c	15/02/2001		
Certificate No. RS 39019	product improvement. Users should ensure that the product is suitable for their use. E. & O. E.			

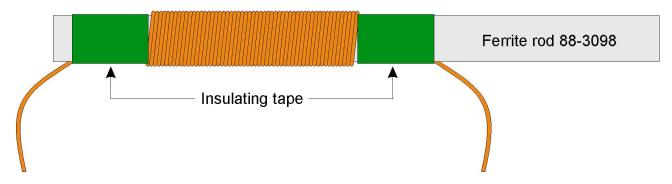
# Cont'd..



The coil needs approximately 55 turns of 0.315mm diameter enamelled copper wire on a 100mm long ferrite rod. A process of trial and error will help you achieve the optimum number of windings on the ferrite rod.

In general the thicker the wire or larger the ferrite rod diameter the fewer the number of turns required.

55turns of 0.315mm dia (30 s.w.g) Enamelled copper wire 05-0215



#### PCB Layout for the above circuit

