Special Education Data Report LEA Performance on State Performance Plan (SPP) Targets School Year 2008-2009

District

1,447

20.4%

295

7.5%

11.9%

13.2%

50.2%

13.2%

State

1,787,35

5.3%

0.0%

9.2%

1.0%

8.1%

1.0%

0.3%

7 0%

51.0%

16.3%

0.3%

0.4%

Enrollment (School Age)

Source: December 1, 2008 Child Count

Race/Ethnicity (School Age)

Indicators 1 and 2: Graduation and Drop Out Rates (Ages14-21)

Everett Area SD

Where this symbol appears (---), the PDE is not displaying these data on this report to guard against improper statistical comparisons due to small group sizes, and to protect the confidentiality of those students with disabilities who comprise this category.

Indicator 3: Participation and Performance in Statewide Assessments Source: 2009 Assessment Results

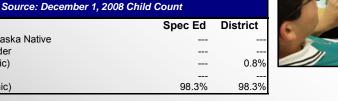
Where * appears less than 40 students in IEP subgroup assessed and/or less than 40 students earned scores at the reported performance levels, and therefore data are not publicly displayed to protect student confidentiality.

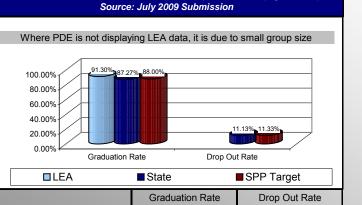
3A: Adequate Yearly Progress (AYP)				
LEA Met NCLB No. of LEAs in PA Needed No. of LEAs that Grade Span AYP Target to Achieve SPP Target SPP Target for A				
3-5	Yes	313	331	
6-8	Yes	291	319	
9-12	*	39	43	

3B: Participation Rate					
Content Area LEA Rate State Rate SPP Target LEA Met SPP Target					
Reading	99.4%	98.6%	95.7%	Yes	
Mathematics	99.4%	98.8%	95.7%	Yes	

ľ	3C: Proficiency Rate					
	Content Area	LEA Rate	State Rate	NCLB Target	LEA Met NCLB Target	
ſ						
	Reading	34.5%	32.7%	63.0%	No	
	Mathematics	46.8%	38.9%	56.0%	No	

Indicator 4A: Discrepancy in Suspension and Expulsion Rates (School Age) Source: July 2009 Submission			
LEA Met SPP Target No. of LEAs in PA Needed to No. of LEAs that met SPP Achieve SPP Target Target			
491 480			





Graduation Rate = #Grads / (#Grads + #Received GED + #Dropouts + #Reached Max Age + #Died) x 100 Drop Out Rate = #Dropouts / (#Grads + #Received GED + #Dropouts + #Reached Max Age + #Died) x 100 ▲ = Total Enrollment pending verification

Yes

Posted: May 28, 2010 by the Pennsylvania State Data Center









Total Enrollment

Deaf-Blindness

Autism

Total Special Ed Enrollment

Emotional Disturbance

Orthopedic Impairment

Traumatic Brain Injury

American Indian/Alaska Native Asian/Pacific Islander

Black (Non-Hispanic)

White (Non-Hispanic)

Hispanic

Other Health Impairment

Specific Learning Disability

Speech or Language Impairment

Visual Impairment Including Blindness

Mental Retardation

Multiple Disabilities

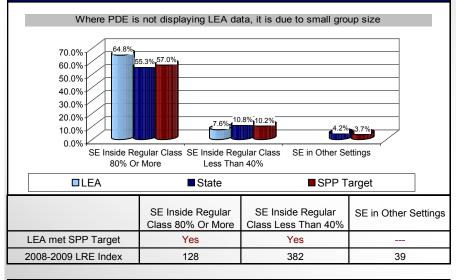
Percent of Special Ed Enrollment by Disability

Hearing Impairment Including Deafness

LEA met SPP Target

Special Education Data Report LEA Performance on State Performance Plan (SPP) Targets School Year 2008-2009

Indicator 5: Educational Environments (Ages 6-21) Source: December 1, 2008 Child Count



Indicator 8: School Facilitated Parent Involvement Source: 2009 Survey Results					
LEA Rate	LEA Rate Confidence Interval State Rate SPP Target LEA Met SPP Target				
		34.50%	34.13%		

Indicator 9: Disproportionate Representation by Race/Ethnicity Source: December 1, 2008 Child Count			
LEA Rate State Rate SPP Target LEA Met SPP Target			
0.00%	0.00%	0.00%	Yes

Indicator 10: Disproportionate Representation by Disability Category Source: December 1, 2008 Child Count				
LEA Rate	LEA Rate SPP Target LEA Met SPP Target			
0.00%	0.00%	0.00%	Yes	

Indicator 11: Timelines for Initial Evaluations (School Age) Source: July 2009 Submission				
LEA Rate State Rate		SPP Target	LEA Met SPP Target	
LEA Not Monitored	97.8%	100.0%	LEA Not Monitored	



Indicator 13: IEP Post-Secondary Transition Goals & Services (Ages 16-21)

Source: Cyclical Monitoring Data 2008-2009

LEA Rate	SPP Target	LEA Met SPP Target
LEA Not Monitored	100%	LEA Not Monitored

Indicator 14: Post-Secondary Employment and/or Education (Ages 16-21)

Source: 2009 Post-School Outcome Survey			
LEA Rate	SPP Target	LEA Met SPP Target	
LEA Not Surveyed	66.3%	LEA Not Surveyed	

Everett Area SD

Posted: May 28, 2010 by the Pennsylvania State Data Center