

1980

ic

10011 02 013 21013130 11004

5

-

TON

university of north dakota 2009–10 men's Hockey Media Guide

OWTHER

(

NCAA CHAMPIONS

1987

TON

ENGELSTAD ARENAL

U.S.

SIOUX IN THE PROS

270

Zach Parise, New Jersey Devils

onathan Toews, Chicago Blackhawks

Jason Blake, **Toronto Maple Leafs**

T.J. Oshie St. Louis Blues

.

Travis Zajac, **New Jersey Devils**

1

Drew Stafford, **Buffalo Sabres**

Matt Greene, Los Angeles Kings

UND NHL Draft Pi	cks under Dave Haks	tol	Į
Player	Team	Round	Overall
2009	a second is	Carlos I	ELC &
Corban Knight	Florida Panthers	5th	135th
Michael Cichy	Montreal Canadiens	7th	199th
2008	NY TOP TO		
David Toews	New York Islanders	3rd	66th
Corey Fienhage	Buffalo Sabres	3rd	81st
Brett Hextall	Phoenix Coyotes	6th	159th
Andrew MacWilliam	Toronto Maple Leafs	7th	188th
Joe Gleason	Chicago Blackhawks	7th	192nd
2007	The second		
Jason Gregoire	New York Islanders	3rd	76th
Matt Frattin	Toronto Maple Leafs	4th	99th
Brad Malone	Colorado Avalanche	4th	105th
Brett Bruneteau	Washington Capitals		108th
Ben Blood	Ottawa Senators	4th	120th
Brad Eidsness	Buffalo Sabres	5th	139th
2006			
Jonathan Toews	Chicago Blackhawks	1st	3rd
Michael Forney	Atlanta Thrashers	3rd	80th
Derrick LaPoint	Florida Panthers	4th	116th
2005	OTAL PROPERTY	1000	
Brian Lee	Ottawa Senators	1st	9th
T.J. Oshie	St. Louis Blues	1st	24th
Joe Finley	Washington Capitals		27th
Taylor Chorney	Edmonton Oilers	2nd	36th
Andrew Kozek	Atlanta Thrashers	2nd	53rd
Chris VandeVelde	Edmonton Oilers	4th	97th
Matt Watkins	Dallas Stars	5th	160th

NHL is a registered trademark and the NHL Shield is a trademark of the National Hockey League. NHL and team marks are the property of the NHL and its teams. © NHL 2006. Used with permission of the National Hockey League. NHL photos courtesy of the the Buffalo Sabres, Columbus Blue Jackets, New Jersey Devils, Los Angeles Kings, Phoenix Coyotes, Chicago Blackhawks, St. Louis Blues, Toronto Maple Leafs and Getty Images.

> Mike Commodore, 2/18 **Columbus Blue Jackets**

Table of Contents1

THE UNIVERSITY

GENERAL/MEDIA INFORMATION

Media Relations26	
Media Information27	
Ouick Facts	

HOCKEY STAFF

Head Coach Dave Hakstol	30-33
Assistant Coaches	34-35
Support Staff	36

2009-10 PREVIEW

Season Outlook	38-40
Roster	41-42

RETURNING PLAYER PROFILES

Blood, Ben
Davidson, Brent
Eidsness, Brad45
Fienhage, Corey46
Genoway, Chay
Gregoire, Jason48
Hextall, Brett49
Lamoureux, Mario50
LaPoint, Derrick51
Malone, Brad52
Marto, Jake53
Toews, David54
Trupp, Evan
VandeVelde, Chris56
Zajac, Darcy57

NEWCOMER PROFILES

Bruneteau, Brett5	8
Cichy, Michael5	8
Dell, Aaron5	9
Gleason, Joe5	9
Hill, Ryan6	0
Knight, Corban6	0
Kristo, Danny6	1
MacWilliam, Andrew6	1
Maris, Tate6	2
Rowney, Carter6	2

OPPONENTS (WCHA)

WCHA Composite Schedule64
Alaska Anchorage65
Colorado College65
Denver
Michigan Tech
Minnesota
Minnesota Duluth
Minnesota State67
St. Cloud State67
Wisconsin

OPPONENTS (NON-CONFERENCE)

Colgate
Cornell
Merrimack
Miami
Niagara
Notre Dame69
Ohio State70
All-Time vs. Opponents 71-79
Career Stats vs. Opponents
REA Attendance, Results 81-82

2008-09 IN REVIEW

Season Recap 84-87
Game-by-Game Results
Individual Statistics
Game-by-Game Scoring
Box Scores 91-98
Game-by-Game Lines
The WCHA 100
WCHA Honors 101
WCHA Leaders 102-103
NCAA Attendance Leaders 104

FIGHTING SIOUX HISTORY

UND Hockey Beginnings 106
UND Hockey Chronology107-112
1959 NCAA Champions 113
1963 NCAA Champions 114
1980 NCAA Champions 115
1982 NCAA Champions 116
1987 NCAA Champions 117
1997 NCAA Champions 118
2000 NCAA Champions 119
UND in the Postseason 120-123
All-Time NCAA Champions 124

HONORS AND AWARDS

Hobey Baker Award	126
UND Honor Roll	127-132
UND in International Play	133
UND Olympians Gallery	134

FIGHTING SIOUX RECORDS

Team136-137
Individual138-139
Career Leaders 140-142
Single-Season Leaders 143-144
The Century Club 145
The Shutout Club 146
All-Time Coaches 147
Year-by-Year Team Leaders 148
Year-by-Year Results149-164
All-Time Roster (Skaters)165-174
All-Time Roster (Goalies)175-176
All-Time Captains 177
All-Time Jersey Numbers 178-182

FIGHTING SIOUX TRADITIONS

2010 NCAA Tournament Bracket.. 200

CREDITS

The 2009-10 University of North Dakota men's hockey media guide is a production of the UND athletics media relations office.

The guide was designed, written and edited by director of media relations Jayson Hajdu, with assistance from assistant media relations director Christy Kramer and student assistant Katie Callison. Research assistance provided by student assistants Ryan Hanson and Lisa Martinez. Special thanks to Frank Wilson.

Cover design and printing by Fine Print Inc, Grand Forks, N.D. Cover photos of Ralph Engelstad Arena by UND photographer Chuck Kimmerle. Front and back action photos by UND athletics photographers Kory Wallen and Matt Clemmetsen. Other photo credits to Shawn Widdell, Joe Pyykkonen, Neil DeKrey, Mike Mohaupt, Scott Gaddini, Chuck Kimmerle, Pat Miller, Dr. Robert Fischer and Caulfield Studios except where noted.

Copies of this publication are available to the general public online at www.fightingsioux.com or by mail order for \$20.00 each. If ordering by mail, please send a check or money order (U.S. funds), payable to UND Athletics, to the UND Athletic Media Relations Office, Hyslop Sports Center Room 120, 2751 2nd Ave. N. Stop 9013, Grand Forks, ND 58202-9013.






Located in Grand Forks in the heart of the Red River Valley, the University of North Dakota is the largest and most diversified institution of higher learning in a threestate region. One of only 47 public institutions with both a law school and a medical school, UND consistently ranks by most measures as one of the top 150

universities in the United States. Its nearly 13,000 students – including about 2,500 graduate students – come from every state in the union and more than 50 countries.

Spreading out from the banks of the scenic English Coulee, the 549-acre University of North Dakota campus has been nationally recognized for its landscaping and beauty. The 223 buildings demonstrate both a classic university-setting architecture blended with more modern-looking facilities in the







Center for Aerospace complex. UND's newest additions are its \$20 million Wellness Center, a \$20 million state-of-the-art residence hall and a \$20 million parking ramp.

With more than 193 fields of study and 2,938 courses, including an internationally recognized aviation and aerospace program, UND has a vast array of educational choices. The University is characterized by a solid foundation of the liberal arts surrounded by a constellation of professional programs, a manageable size, high-quality students and faculty, a varied curriculum, nine colleges and schools, a widely recognized program of graduate education and research, rich cultural resources, and an outstanding record of alumni support.

UND was named 14th in "The Top 25 Most Highly Entrepreneurial Undergraduate Universities" in the country by Forbes.com and The Princeton Review. Forbes.com also ranked UND in the top 20 "most wired campuses" for integrating technology into teaching, research and campus life. UND was named one of the top 70 colleges and universities by the Washington Monthly (2006). Its economic impact on the state of North Dakota and region is nearly \$1 billion.

People:

- 12,748 total enrollment
- 10,129 undergraduate students
- 2,619 graduate and professional (law and medicine) students
- 52% men, 48% women
- 2.7% American Indian, 1.3% African-American, 1.2% Latino-American, and 1.4% Asian-American students
- 50 states and more than 50 countries are represented in the student body
- 2,611 live in UND's 14 residence halls
- 303 tenured and 161 tenure-track
 faculty, of whom 93 percent hold the
 highest degrees in their fields
- 937 professional and scientific staff
- 1151 general staff
- 145,901 degrees granted since 1889
- 96,808 living alumni
- 6,401 students enrolled in distance education courses and 22,430 persons took part in credit and non-credit activities through the Division of Continuing Education in 2008


Quick Facts:

- Founded in 1883, six years before North Dakota became a state
- There are 15 residence halls, 800 student apartment units, 19 fraternities and sororities
- UND has over 200 student organizations
- The Dakota Student, the official publication of UND, was first published in 1888


UND offers 83 graduate programs, including professional programs in law (J.D.) and medicine (M.D.), and undergraduate degrees in 87 fields of study in nine degree-granting colleges:

- College of Arts & Sciences
- College of Business and Public Administration
- College of Education and Human Development
- Graduate School
- The John D. Odegard School of Aerospace Sciences
- College of Nursing
- School Engineering and Mines
- School of Law
- School of Medicine and Health Sciences





Ed Belfour (1986-87) is the third-winningest goalie in National Hockey League history and a two-time Vezina Trophy winner as the league's top goalie.



Jonathan Toews (2005-07) is the third-youngest captain in NHL history and was named to the league's all-rookie team in 2007-08.



Zach Parise (2002-04) was named an NHL secondteam all-star in 2008-09 after placing fifth in the league's scoring race with 94 points.

Tom Amberry, '46 World record holder with 2,750 consecutive free throws

Maxie Anderson, '56 First to cross Atlantic Ocean, North America in balloon

James Maxwell Anderson, '11 Pulitzer Prize-winning playwright

Sam Anderson, '69, '71 Actor, notably in Lost, Forrest Gump, Friends, ER

Ed Belfour, '87 NHL goalie, third all-time in wins

Carla Christofferson, '89 Co-owner of WNBA's Los Angeles Sparks

Ronald Davies, '27, '61 U.S. District Judge, ordered 1957 integration of Little Rock (Ark.) high schools

Byron Dorgan, '64 Current U.S. Senator for North Dakota

Carl Ben Eielson, '21 Aviator, explorer, first to cross Arctic Ocean and Antarctica by plane

Ralph Engelstad, '54 Las Vegas entrepreneur, casino owner

Dick Fontaine, '65 Executive Chairman, GameStop

Terry Ingstad, '67

Known as Shadoe Stevens, replaced Casey Kasem as host of "American's Top 40", announcer for *Hollywood Squares, Late Night with Craig Ferguson*



T.J. Oshie (2005-08) enjoyed a standout rookie season with St. Louis in 2008-09 and was voted the Blues' most popular player by the fans.

NOTABLE ALUMNI

Phil Jackson, '67 NBA coach, Los Angeles Lakers

Chuck Johnson, '48 Sports writer and author, member of the Wisconsin Sports Hall of Fame

Rick Kelleher, '69 Known as Don Bleu, host of *The Gong Show*

Cora Smith King, 1889 One of first graduates; first woman to pass N.D. state medical examination and perform surgery

Chuck Klosterman, '94 Best-selling author

Karen Nyberg, '94 NASA astronaut

Fritz Pollard, Jr., '39 Olympic medalist, 110 hurdles

Sally (Wold) Smith, '80 President and CEO of Buffalo Wild Wings Grill and Bar

Dave St. Peter, '89 President of MLB's Minnesota Twins

Edward K. Thompson, '27, '58 Writer, editor of *Life Magazine*, publisher of *SMITHSONIAN Magazine*

Era Bell Thompson, '29, '69 Author, editor and journalist for *Ebony Magazine*

NOTE: For a complete list of UND alumni in the National Hockey League, past and present, refer to pages 184-194.



Troy Murray (1980-92) won the Frank J. Selke Award with Chicago in 1985-86 as the NHL's Best Defensive Forward.

ABOUT GRAND FORKS



Grand Forks, N.D., is a classic university town. Located in the heart of the Red River Valley on Interstate 29, the largely residential town offers a community environment with all the amenities of a large urban area and the safety and convenience of a small community, and is within driving distance of great amenities in the region.

Grand Forks has outdoor activities for every season:

- 900 acres of park land with trails, sports fields and courts, lakes, playground equipment.
- The Greenway 2,200 acres along the Red River
- Twenty miles from Turtle River State Park.
- Five golf courses including King's Walk, the only PGA-rated golf course in North Dakota.
- One-of-a-kind Japanese Garden at Sertoma Park.

Greater Grand Forks is an impressively cosmopolitan city, boasting a regional population of roughly 75,000 residents and spanning two states. Because of its diversity, there's always live theatre, musical performances, art shows or a concert from rock to the Grand Forks Symphony somewhere in Grand Forks:

- Alerus Center
- Empire Arts Center
- Ralph Engelstad Arena complex
- Fire Hall Theatre
- The North Dakota Museum of Art
- Chester Fritz Auditorium
- Grand Cities Art Fest
- First Night Celebration

Wherever one lives in Grand Forks, great shops and restaurants are always within a short distance. Additional commercial growth has sprouted at the southwest end of the city, anchored by the Columbia Mall and Market Place. However, the heart of the Grand Cities is downtown, which spans the Red River. Downtown features a large variety of options and events, from a Farmer's Market at the Town Square to fine dining.





RALPH ENGELSTAD ARENA

×.

Printers.

14

About the Arena	.6-7
About Ralph Engelstad	8

BR

æ



Since opening its doors on Oct. 5, 2001, the new Ralph Engelstad Arena has become widely regarded as arguably the finest hockey facility in the world. The premiere home to college hockey, the new Engelstad Arena has just about everything.

As soon as fans enter the doors, they know they are in the Fighting Sioux hockey arena.

Fans are greeted in the lobby by a pro shop featuring souvenirs of all kinds. Natural light from the two-story high ceiling atrium illuminates the lobby area.

The lobby also boasts a tribute to former Sioux greats. The NCAA championship trophies are on display, along with an historical photo selection and four video screens playing highlights from great Sioux seasons of hockey.

Throughout the arena are photos of the Sioux All-Americans. Interspersed are great historical photos which show the progression of Sioux hockey from 1929 when two games were played to Sept. 1946, when student John C. "Jamie" Jamieson was hired to coach the hockey team and led his 19-player squad to a 7-6-0 record. The photos lead the fans up to the present day coaches and players.

When fans enter the arena, whether in the bowl or above the suite level, they find distinctive touches of luxury. There are no bleachers in this arena. Each seat in the arena is Sioux-green leather and padded with cherry wood arms and a cup holder. Numerous refreshment stands also circle the main concourse and the upper lever.

As fans look around the bowl, their eyes are attracted by the fascia ring, which is a television screen 900 feet long and three feet high. It runs all the way around the arena, above the suite level, and can show fans anything from hockey footage to advertisements. At center ice, high above center ice, is a Daktronics scoreboard. The eightscreen video scoreboard shows game action, scores from around the country and in-game information. The four top screens are 16' x 12', the four bottom screens are 10' by 12'. The \$2 million dollar scoreboard weighs 30,000 pounds.

Looking high into the rafters at the north and south ends of the arena, fans will see the symbols of what has created the incredible tradition of the Fighting Sioux hockey program. At the south end, the 14 WCHA Championships banners, and at the north end the seven NCAA Championship banners. On the north and south walls toward the ceiling of the arena are the banners which represent the NHL teams for which Sioux players have gone on to play with.

The arena was built for fan enjoyment and spectacular views of the game. The boards surrounding the rink are a seamless, tapered glass that can flex up to three inches upon impact. Each seat in the rink has excellent site lines, with views of the scoreboard and the entire sheet of ice.

The main rink has a 200' x 85' surface with seating for approximately 11,500 fans. The practice rink is an olympic-sized rink measur-

RALPH ENGELSTAD ARENA

The Ralph Engelstad Arena was the most visited tourist destination in the state of North Dakota in 2009, according to Midwest Living magazine's annual Best of the Midwest issue.

With 483,796 visitors annually, Engelstad Arena outranked Theodore Roosevelt National Park, which had long been seen as the state's main tourist destination.

Since it opened in October 2001, the Ralph has had about 3.5 million ticketed visitors.

ing 200' x 100'. The adjacent practice rink has seating for 400-500 spectators.

Opposing teams will enter the arena at the staging area. This area, located at ice level, between the practice rink and the main ice surface, will allow up to four buses to enter and park at one time.

The Sioux training room, located directly across from the locker room, includes an exam room where X-rays can be taken. An underwater treadmill is located inside the training room. It can be used for therapy after injury and includes underwater cameras for monitoring a patient's progress. There is also a whirlpool for the players which can accommodate just about the entire team. The weight room, one of the most talked



The tradition room greets fans as they enter the arena and highlights the tradition of Fighting Sioux hockey.



The state-of-the-art weight room contains 20,000 pounds of weights and an 1,800 square foot, springmounted plyo floor.

about rooms in the arena, will be the envy of just about any team, in any sport, in the nation. The 10,000 square foot world-class facility has 10 platforms with 10 power stations, 24 weight machines, 30 circuit machines, and 30 aerobic pieces (bikes, treadmills, and stair climbers).

The room has 20,000 pounds of weights in it. Included in the room is an 1,800 square foot plyo floor, spring mounted for plyometric workouts. Eight television monitors are placed throughout the room to take athletes step-by-step through their workout programs.

On June 26, 2003, with a unanimous vote by the North Dakota State Board of Higher Education, Ralph Engelstad Arena (REA) and the University of North Dakota started to move forward with construction plans to add the Betty Engelstad Sioux Center to the current REA athletic complex.

The new facility, which is 50,000 square feet and located to the west of the REA Olympic practice rink, opened in August 2004. It is the new home of the Fighting Sioux volleyball and men's and women's basketball teams.

The Betty Engelstad Sioux Center serves as both the practice facility and home court for the volleyball team, with seating for 4,000. The arena floor allows for up to four regulation practice courts. Other spaces exclusive to volleyball will be a players/parents lounge, study classroom, locker room, team room, training room, equipment room and the coaches' offices. For the basketball teams, the facility serves as a practice facility and site for the majority of the teams' non-conference games. Most of the conference basketball games will be played in the main facility at REA.

Similar to volleyball, the structure will allow for four regulation basketball courts. The basketball teams have their own players/parents lounge, study classroom, locker room, team room, training room, equipment room and the coaches' offices.

2	Ice sheets
3	Zambonis
3.2	Miles of brass accents in floors
4	Escalators
5	Elevators
14	Locker rooms
48	Luxury suites
107	Feet from roof to ice
300	Television sets
1,500	Off-site parking spaces
2,500	On-site parking spaces
4,000	Tons of steel
11,634	Hockey seating
12,086	Basketball seating
13,000	Concert seating
400,000	Square feet
500,000	Concrete blocks
\$1 million	Fascia video screen
\$1.1 million	Bricks
\$2 million	Daktronics scoreboard
\$100 million	Estimated total cost


Engelstad Arena By the Numbers





The Fighting Sioux locker room contains 30 stalls, and also features a separate locker area for street clothes.

Veteran gaming executive, entrepreneur and humanitarian Ralph Engelstad is the man behind the finest college hockey facility in the country, the arena which bears his name.



though Even he was an intensely private, shy and reticent individual, Ralph was one of the largest philanthropists in America, and he shunned any recognition for his good deeds.

After 25 years in the "old"

Ralph Engelstad Arena, Ralph built a \$104 million hockey arena for the University of North Dakota (now recognized industry-wide as the top hockey arena in the area) in 2001-02. Recently he built and donated a \$10 million hockey arena to his hometown, Thief River Falls, Minnesota.

In 1998, he donated the General George Patton papers, valued at \$1.45 million to the University of North Dakota Charles Fritz Library. In 2002, he purchased 2,000 wheelchairs for North Dakotans through the Wheelchair Foundation. He also donated the remaining funds needed to complete statuary for the celebration of the Lewis & Clark bicentennial.

Ralph and wife Betty have also contributed generously to charities that benefit children, veterans, seniors and animal causes. The Engelstad family is recognized as one of the top 10 gift givers of all time to higher education in America.

In 1998, when announcing the gift of the hockey arena to the University of North Dakota, where he played hockey during college, he said, "Life is full of its ups and downs in business and personally. I have experienced both, but I have been very fortunate to land on the upper side more times than on the bottom, and it is my desire to share a portion of my good fortune with the UND Hockey Team."

Ralph Engelstad was one of five children born to Christian and Madeline Engelstad in Thief River Falls, Minnesota and the grandson of a Norwegian immigrant who came to that area to farm. Early in his life, Ralph demonstrated that he had the drive and attitude to achieve great things. After working his way through UND with odd jobs and some assistance from a hockey scholarship, Ralph graduated in 1954 with a degree in Business. He soon married his sweetheart, Betty Stocker, and then started his own construction company.

Through his tremendous work ethic, determination and initiative, Ralph began achieving the "American dream." He promised himself that he would become a millionaire by age 30; instead, that dream came true one year earlier while he was still a contractor in Grand Forks.

In 1959, Ralph moved to Las Vegas where his construction company secured government contracts to build FHA homes. Further demonstrating his entrepreneurial successes, he bought then barren land surrounding the North Las Vegas Air Terminal, which he later sold to Howard Hughes.

In 1971, using the profits from his land sale to Howard Hughes, Ralph purchased the nineacre Flamingo-Capri Motel on the Las Vegas Strip. Acting as his own contractor, he built the Imperial Palace, which opened in 1979 with 650 rooms.

Today, the Imperial Palace ranks as the 2nd largest sole proprietorship hotel in the world and boasts 2,700 rooms and 2,600 employees. In 1997, Ralph expanded his casino holdings by building his second Imperial Palace in Biloxi, Mississippi.

The term "innovator" was often applied to Ralph throughout his varied career. For instance, his love of automobiles and racing led him to develop the famed Las Vegas Motor Speedway, which he later sold. He is known internationally for his tremendous car collection, showcased in first-class museums in both the Las Vegas and Biloxi hotels. And when his fleet of antique automobiles needed restor-

ing, he employed 50 Nevada prisoners who accomplished the job while honing their skills for future classic car work.

Ralph introduced several "firsts" in the hotel/casino industry. In 1993, he opened the first medical center in a casino for employees, the Nevada Resorts Medical Center, now the UMC Medical Center. He introduced the first drive-through Race & Sports Book in 1989, and was the first to offer airline baggage check-in service at the hotel in 2000 (unfortunately, this popular Las Vegas service was discontinued after the events of Sept. 11, 2001).

Perhaps one of Ralph's greatest contributions as a humanitarian was his devotion to the handicapped. He has received many state and national awards for hiring the disabled, and approximately 13 percent of his Imperial Palace employees have some form of disability.

In recognition of his unending contributions to the handicapped, Ralph was named "Employer of the Year" by the Nevada Governor's Committee on Employment of People with Disabilities in 1987 and 1989. In 1991, he received the prestigious "National Employer of the Year" award from the President's Committee on Employment of People with Disabilities.

Among other awards, he was also recognized as "Employer of the Year" by the Southwest Business, Industry and Rehabilitation Association and received the "Humanitarian of the Year Award" from the International Gaming & Business Exposition.

His latest recognition came in 2002 when he was inducted into the North Dakota Entrepreneur Hall of Fame and honored for his entrepreneurial success in the construction, casino, entertainment and antique auto industries.

Engelstad passed away on Nov. 26, 2002, after a valiant battle with cancer. He was 72.

Throughout his memorable career, Ralph had two mottos for living that reflected his ambition and drive: "The harder I work, the luckier I get."...and "No dream comes true until you wake up and go to work."



Ralph and Betty Engelstad on opening night at the new Ralph Engelstad Arena.



ALERUS CENTER

North Dakota plays its football home games at the Alerus Center (above and right), a 12,283-seat stadium located just minutes from the UND campus in Grand Forks.

For the 2008 season, more than 100,000 fans turned out to watch the Sioux play at the Alerus, and UND's regular season average attendance of 10,517 was a school record.

NORTH DAKOTA SOFTBAL





BETTY ENGELSTAD SIOUX CENTER

The Betty Engelstad Sioux Center (left and below) opened in August 2004 and is home to the UND volleyball and basketball teams, while also housing the Fighting Sioux women's soccer locker room and offices.

One of the premiere arenas of its kind in the country, the Sioux Center has a capacity of approximately 3,300. There are 2,600 seats with molded chair backs, 700 telescopic bleacher seats and additional seating in the VIP area.



APOLLO SPORTS COMPLEX The North Dakota softball team plays its home games at the Apollo Softball Complex (left), located minutes from campus.



HYSLOP SPORTS CENTER

Over the many years, the Hyslop Sports Center (above and right) has served a number of different functions. Today it houses the athletic administration offices, the athletic academic study center, the swimming and diving pool, weight room, coaching offices and locker room facilities.

BRONSON FIELD

Bronson Field (left) has been the home of North Dakota women's soccer since the team's inception in 1999. The natural grass field is located on campus, west of the UND bookstore and part of the Ralph Engelstad Arena sports complex. A second practice field is located just east of the Ralph Engelstad Arena.



RAY RICHARDS GOLF COURSE

O

Ray Richards Golf Course (above) is home to the UND golf and cross country teams' annual home event, the Ron Pynn Invitational. The course is set up as a 5K for women and 8K for men, providing a challenging route well-known in the Upper Midwest.

CENTER COURT FITNESS CLUB

Center Court Fitness Club (above), which is owned and operated by the Grand Forks Park District, is the home of the UND women's tennis team. The facility has five indoor regulation tennis courts.

KING'S WALK GOLF COURSE

King's Walk Golf Course (left) is the home to the University of North Dakota men's and women's golf teams. The Arnold Palmer-designed course recreates the atmosphere found on the great links courses of Scotland and Ireland.



RALPH ENGELSTAD ARENA

The most visited tourist destination in North Dakota, the new Ralph Engelstad Arena (above and right) has become widely regarded as the finest hockey facility in the world. The premiere home to college hockey, the Engelstad Arena has just about everything.

As soon as fans enter the doors, they know they are in the Fighting Sioux hockey arena. Seven NCAA and 14 WCHA championship banners hang proudly from the rafters.

MEMORIAL STADIUM

Memorial Stadium (left) is the most historic building among the University of North Dakota athletic facilities. It boasts a rich and colorful history that continues today, serving as the practice home and offices for North Dakota football.



The North Dakota baseball team plays its home games at Kraft Field, a facility owned and operated by the Grand Forks Park District that includes bleacher seating for 2,000 in a picturesque setting with evergreens lining the outfield fences.





Amanda Neubauer Director of Academic Services

UND athletics prides itself on the academic excellence of its student-athletes, whose athletic achievements are matched by academic distinction on a yearly basis.

The new athletics study center, which opened in April 2008, serves as an academic center for student-athletes and is conveniently located in the Hyslop Sports Center.

Academic services director Amanda Neubauer oversees the study center, which features 12 state-of-the-art, desktop computers and provides an excellent location for student-athletes to utilize between classes for valuable daytime study. The academic center is also available on demand to student-athletes for evening study table.

UND's student-athletes also have access to a variety of laptop computers for use on road trips, further emphasizing a department-wide commitment to academics.

Pictured at left, UND's Academic Awards Night in February honored 247 student-athletes who achieved either a 3.0 GPA during the fall semester or a cumulative 3.0 through the fall semester.

Pictured below, the study center has been established to provide a comfortable and centrally-located site to aid in the promotion of academics for all studentathletes.

NOTABLE ACADEMIC ACHIEVEMENTS IN 2008-09

• UND had a school-record six student-athletes receive *ESPN The Magazine* Academic All-America honors.

• Eleven student-athletes received *ESPN The Magazine* Academic All-District honors.

• Seniors Amanda Kaler (golf) and Rory Manke (football) each earned NCAA Postgraduate Scholarships.

• Over 80 student-athletes earned academic all-conference honors in 2008-09 from the Great West Conference and Western Collegiate Hockey Association

• Seven student-athletes were named to the 2009 National Football Foundation & College Hall of Fame (NFF) Hampshire Honor Society.

• The women's basketball team finished with the second-highest grade point average (GPA) on the 2008-09 Women's Basketball Coaches Association (WBCA) NCAA Division I Academic Top 25 Team Honor Roll.

• UND's student-athletes combined for a 3.085 grade point average during the 2008-09 academic year, including a 3.112 GPA during the spring semester.

ACADEMIC SUCCESS

ALL-TIME ACADEMIC ALL-AMERICANS

A longtime hallmark of Fighting Sioux athletics has been academic excellence.

UND established its academic reputation with 65 all-time Academic All-Americans at the Division II level, fourth-most among DII schools.

With that foundation to build upon, UND's student-athletes enjoyed arguably their finest year in the classroom in 2008-09, earning a school-record six Academic All-America honors and a pair of NCAA Postgraduate Scholarships:



Former offensive lineman Mitch Braegelmann earned consecutive Academic All-America first team honors in 2007 and 2008.

Volley	ball						
1991	Karla Danielson	2nd Team					
2002	Kate Cahill	3rd Team					
Football							
1975	Fred Slone	2nd Team					
1977	Fred Slone	2nd Team					
1984	Glen Kucera	2nd Team					
1987	Kurt Otto	1st Team					
1988	Chuck Clairmont	1st Team					
	Rusty Ekness	2nd Team					
1000	Matt Gulseth	1st Team					
1992	Mark Ewen	1st Team					
	Tim Gelinske	1st Team					
1996	Tim Tibesar	1st Team					
1998	Marcus McKenzie	2nd Team					
1999	Brant Grimes Mac Schneider	2nd Team					
2001		2nd Team					
2002	Mac Schneider	1st Team					
2003 2005	Jesse Ahlers Jeff Glas	2nd Team 1st Team					
2005		2nd Team					
	Digger Anderson Danny Gagner	2nd Team 2nd Team					
2006	Weston Dressler	1st Team					
2000	Michael Greenwood	1st Team					
2007	Mitch Braegelmann	1st Team					
2007	Weston Dressler	1st Team					
	Rory Manke	2nd Team					
2008	Mitch Braegelmann	1st Team					
2000	Rory Manke	1st Team					
	Andrew Miller	2nd Team					
	Brady Trenbeath	2nd Team					
	•						
Baseb							
1978	Lowell Schweigert	2nd Team					
Golf							
2009	Amanda Kaler	1st Team					
Softba							
2002	Holly Bonk	3rd Team					
2007	Casie Hanson	3rd Team					
2008	Casie Hanson	1st Team					
Wome	n's Basketball						
1985	Lori Carriere	2nd Team					
1992	Jenny Walter	1st Team					
1994	Tracey Pudenz	1st Team					
1999	Jaime Pudenz	3rd Team					
2000	Jaime Pudenz	2nd Team					
2000 2003	Jaime Pudenz						
		2nd Team					

	Wome	en's Tennis	
n	2006	Erin Sullivan	3rd Team
า			
		en's Swimming & Diving	
	1984	Kim Edwards	3rd Team
า	1985	Kim Edwards	2nd Team
٦	1990	Janine Etchepare	2nd Team
n	1991	Janine Etchepare	1st Team
٦	2001	Katie Bjerke	2nd Team
n	2002	Katie Bjerke	1st Team
า	2006	Lauren Mickelson	3rd Team
n			
า		Swimming & Diving	
n	1993	Carlo Waldfried	3rd Team
n	1999	Ryan Requist	2nd Team
n	2000	Ryan Requist	1st Team
n	2001	Ryan Requist	1st Team
n	2002	Sebastian Andersson	3rd Team
n	2004	Sebastian Andersson	2nd Team
า			
n	Wome	en's Track & Field	
า	1984	Kari McIntire	3rd Team
า	1985	Kari McIntire	2nd Team
n	1992	Steph Bruening	2nd Team
า	1993	Steph Bruening	1st Team
n	1994	Steph Bruening	1st Team
n			
า	Men's	Track & Field	
1	1989	Steve Burian	1st Team
1	1990	Steve Burian	1st Team
1	1999	Marc Sondreal	1st Team
1	2002	Mike Backes	1st Team
	Men's	Hockey	
n	2000	Karl Goehring	2nd Team
	2001	Karl Goehring	1st Team
1		Wrestling	
	1990	Kris Presler	1st Team
	1991	Kris Presler	1st Team
٦			
n		Basketball	
า	1977	Fred Lukens	3rd Team
n			
า			
n			
า			
n			
n			
n			

All-Time Postgraduate
Scholarship Recipients

leam			
d Team	1979	Dale Lian	Football
d Team	1980	Todd Thomas	Football
t Team	1981	Doug Moen	Football
d Team	1982	Paul Franzmeier	Football
t Team		Alison Myhra	Tennis
d Team	1984	Glen Kucera	Football
	1988	Kurt Otto	Football
		Matt Gulseth	Football
d Team	1991	Kris Presler	Wrestling
d Team		Steve Burian	Track & Field
t Team	1992	Tim Gelinske	Football
t Team		Jenny Walter	Basketball
d Team	1996	Tim Tibesar	Football
d Team		Tom Langer	Football
	1998	Tiffany Pudenz	Basketball
	2000	Stacy Brown	Swimming
d Team		Jaime Pudenz	Basketball
d Team	2001	Missy Berg	Track & Field
d Team		Karl Goehring	Hockey
t Team		Becky Leppard	Track & Field
t Team		Ryan Requist	Swimming
	2002	Mike Backes	Track & Field
		Katie Bjerke	Swimming
t Team	2003	Kate Cahill	Volleyball
t Team		Kelby Klosterman	Football
t Team		Becky Moen	Basketball
t Team	2004	Jessica Schill	Track & Field
	2007	Michael Greenwood	Football
	2008	Heidi Evans	Track & Field/Cross Country
d Team	2009	Rory Manke	Football
t Team	2009	Amanda Kaler	Golf

All-Time North Central Conference Stan Marshall Award

Winners

(the top student-athlete in the conference)

Men's		
1991	Kris Presler	Wrestling
1993	Tim Gelinske	Football
1996	Tim Tibesar	Football
2003	Kelby Klosterman	Football
2004	Sebastian Andersson	Swimming
Wome	n's	
1985	Kim Edwards	Swimming
1986	Janine Owens	Swimming



勒

		Individual Nation	onal	Champions	
1969	Arjan Gelling	Track & Field (Six Mile)	2002	Fernando Alves	Swimming (400 Medley Relay)
1984	Kim Edwards	Swimming (50 Free)		Sebastian Andersso	n Swimming (400 Medley Relay)
1985	Dave Levos	Track & Field (Shot Put)		Janice Berry	Swimming (400 Indi. Medley, 200 Breaststroke)
	Mary Beth Dunlevy	Swimming (100 Fly, 200 Freestyle Relay)		Andrew Burckhard	Swimming (200 Medley Relay)
	Kim Edwards	Swimming (200 Freestyle Relay)		Rodrigo Cintra	Swimming (1650 Freestyle)
	Janine Owens	Swimming (200 Freestyle Relay)		Mats Liden	Swimming (200 & 400 Medley Relay)
	Peggy Schmidt	Swimming (200 Freestyle Relay)		Jacob Mills	Swimming (200 & 400 Medley Relay)
1986	Dave Levos	Track & Field (Discus)		Beth Morris	Swimming (100 Breaststroke)
1987	Norm McGee	Track & Field (100M, 55M)		Vesa Nurmiviita	Swimming (200 Medley Relay)
1988	Norm McGee	Track & Field (100M, 55M)	2003	Fernando Alves	Swimming (400 Medley Relay)
1989	Norm McGee	Track & Field (100M)		Erin Borgschatz	Diving (1 Meter)
1989	Janine Etchepare	Swimming (200 Medley Relay)		Andrew Burckhard	Swimming (400 Medley Relay)
	Kristin McClocklin	Swimming (200 Medley Relay)		Jacob Mills	Swimming (400 Medley Relay)
	Michelle Puetz	Swimming (200 Medley Relay)		Jeffrey Schnieder	Swimming (400 Medley Relay)
	Jodie Schwartz	Swimming (200 Medley Relay)	2004	Fernando Alves	Swimming (200 Freestyle Relay, 100 Butterfly,
1990	Janine Etchepare	Swimming (50 Freestyle)			200 Butterfly & 400 Freestyle Relay)
1990	Marion Warner	Swimming (110 Breaststroke,		Sebastian Andersso	n Swimming (400 Freestyle Relay)
		100 Butterfly, 200 Medley Relay)		Jenny Bachmeier	Swimming (100 Backstroke)
	Janine Etchepare	Swimming (200 Medley Relay)		Andy Burckhard	Swimming (200 Freestyle Relay)
	Michelle Puetz	Swimming (200 Medley Relay)		Rodrigo Ferreira	Swimming (200 Freestyle Relay, 100 Backstroke)
	Jodie Schwartz	Swimming (200 Medley Relay)		Jason Mraule	Swimming (200 Freestyle Relay, 400 Freestyle Relay)
1991	Shelly Ebbighausen	Swimming (200 Medley Relay)		Kasey Moseley	Diving (1 Meter)
	Janine Etchepare	Swimming (200 Medley Relay)	2005	Fernando Alves	Swimming (100 Butterfly & 200 Freestyle Relay)
	Jodie Schwartz	Swimming (200 Medley Relay)		Rodrigo Ferreira	Swimming (100 Backstroke & 200 Freestyle Relay)
	Marion Warner	Swimming (200 Medley Relay)		Eric Knight	Swimming (200 Freestyle Relay)
1992	Shelly Ebbighausen	Swimming (100 Butterfly)		Jason Mraule	Swimming (200 Freestyle Relay)
1993	Shelly Ebbighausen	Swimming (100 Butterfly)		Rodrigo Cintra	Swimming (500 Freestyle)
1993	Tisha Yantzer	Swimming (200 Breaststroke)	2006	Jeff Schneider	Swimming (200 Medley Relay)
1994	Marie Crep	Track & Field (800 Meter)		Jared Peters	Swimming (200 Medley Relay, 400 Medley Relay)
	Andrea Rudser	Swimming (100 Butterfly, 200 Butterfly)		Eric Knight	Swimming (200 Medley Relay)
1997	Tania Younkin	Swimming (100 Butterfly)		Rodrigo Ferreira	Swimming (100 Backstroke, 400 Freestyle Relay,
1998	Tara Bruels	Swimming (200 Medley Relay)			200 Medley Relay, 400 Medley Relay)
	Sarah Doeden	Swimming (200 Medley Relay)		Pedro Pereira	Swimming (400 Medley Relay)
	Katherine Poole	Swimming (200 Medley Relay)		Per Westergren	Swimming (400 Freestyle Relay, 400 Medley Relay)
	Tania Younkin	Swimming (200 Medley Relay)		Adam Rollins	Swimming (400 Freestyle Relay)
1999	Sarah Doeden	Swimming (200 Medley Relay)		Eric Knight	Swimming (400 Freestyle Relay)
	Rebecca Fischer	Swimming (400 Individual Medley)	2007	Anthony Buhr	Swimming (200 Freestyle Relay)
	Brook McKee	Swimming (200 & 400 Medley Relay)		5	Swimming (100 Backstroke, 200 & 400 Medley Relay
		ning (100 Breaststroke, 200 & 400 Medley Relay)		5	nming (200 Freestyle Relay, 200 & 400 Medley Relay)
	Holly Skarsgard	Swimming (200 & 400 Medley Relay)			nming (200 Freestyle Relay, 200 & 400 Medley Relay)
2000	Trish Stoutenberg Marie Burdkhard	Swimming (400 Medley Relay)		Per Westergren Dan Zabler	Swimming (200 Freestyle Relay, 200 Medley Relay)
2000	Barb Colbert	Swimming (200 Medley Relay) Swimming (200 & 400 Medley Relay)	2008	Carissa Gormally	Swimming (400 Medley Relay) Swimming (50 & 100 Freestyle)
	Brook Mckee	Swimming (200 & 400 Medley Relay) Swimming (200 & 400 Medley Relay)	2008	Heidi Evans	Track (1500M)
	Brook Mickee Beth Morris	Swimming (200 & 400 Medley Relay) Swimming (200 & 400 Medley Relay)			· · · · · · · · · · · · · · · · · · ·
	Trish Stoutenberg	Swimming (200 & 400 Medley Relay) Swimming (400 Medley Relay)		Matt Litzinger	Track (Javelin)
2001	Sebastian Andersson	Swimming (400 Medley Relay)			
2001	Mats Liden	Swimming (200 Medley Relay) Swimming (200 Medley Relay)			
	Jacob Mills	Swimming (200 Medley Relay)			
	Vesa Nurmiviita	Swimming (200 Medley Relay) Swimming (200 Medley Relay)			
	vesa numnivilla	Swithining (200 Medley heldy)			

Team National Champions

1959	Men's Hockey
1963	Men's Hockey
1980	Men's Hockey
1982	Men's Hockey
1987	Men's Hockey
1997	Women's Basketball
1997	Men's Hockey
1998	Women's Basketball
1999	Women's Basketball
2000	Men's Hockey
2001	Football



2009-10 UNIVERSITY OF NORTH DAKOTA MEN'S HOCKEY MEDIA GUIDE -



<u>The Fighting Sioux tradition.</u> The greatest fans in college hockey. The best hockey arena in the world. A gameday experience that is second to NONE.



"Being part of this family means a lot. You are asked to carry on a winning tradition that isn't always an easy task. You must pride yourself on hard work, unselfish play, and a passion for winning."

— Former Sioux captain Chris Porter

YOU'RE IN

SIOUX COUNTRY





Nate Baukol Director of Strength and Conditioning

MISSION

It is our mission to physically and mentally prepare the student-athlete for the rigors of collegiate athletics, by implementing professionally designed, scientifically sound training programs, designed specifically to reduce the incidence of injury and help each team and studentathlete reach their full athletic potential.

PHILOSOPHY

We believe that strength and conditioning is crucial to the complete development of the student-athlete. The philosophy of our strength and conditioning program is based on the belief that what occurs in the weight room and field transfers to the

playing surface. We train sport specifically with the goal of enhancing athleticism. We also believe in the importance of work ethic, attitude, accountability and mental toughness and that these qualities can be developed and enhanced through our strength and conditioning program.

At the University of North Dakota, one program, functioning behind the scenes, but which should not be taken lightly, is the strength and conditioning program. The strength and conditioning program at UND is among the finest in Division I and vital to the success of all UND athletic teams. The strength and conditioning staff commits themselves to the development of size, strength, power, speed, agility, conditioning, and body composition of each student-athlete. The goal of the strength staff is to develop the athlete and team to reach their maximum potential throughout their career while staying injury free.

Nate Baukol, director of strength and conditioning, oversees the program and facilities. Baukol has three full-time assistant coaches and one graduate assistant coach to assist him.

Together they direct and monitor the training of over 500 studentathletes in 20 sports at UND. UND also boasts some of the finest strength training facilities around. The facilities include the Ralph Engelstad Arena weight room, the Memorial Stadium weight room, and the Hyslop Sports Center weight room.

Training has become a year-round activity, with a student athlete spending as much time on physical development as any other part of their sport throughout the year. Student-athletes follow either offseason or in-season programs, which are individualized specific to the athlete and sport. Off-season programs are five days a week, summer months included.

Each athlete receives a comprehensive summer training manual to follow, given that a member of the strength staff won't be supervising them. In-season programs are typically 45-minute sessions, two to three days per week, supervised by the strength and conditioning staff.

The Fighting Sioux volleyball program trains at the Betty Engelstad Sioux Center's Brown and Bender Performance Center, which was graciously donated by Mark Brown and David Bender during the 2005-06 season.









SPORTS MEDICINE



Steve Westereng Director of Sports Medicine

One of the unfortunate aspects of athletics is that injuries do occur. However, every student-athlete from UND athletic teams are under excellent care thanks to the UND Division of Sports Medicine and its umbrella of staff, facilities and training.

With a staff of nine faculty athletic trainers, two graduate assistant athletic trainers and 30 athletic training students headed by director of sports medicine Steve Westereng, UND student-athletes are in good hands, returning them quickly and safely to participation.

The UND Division of Sports Medicine was formed in 1990. Additionally, the bachelor

of science in athletic training degree and the UND Center for Sports Medicine was founded. The athletic training education program was the first program in the nation to be placed directly in a school of medicine and is housed within the Department of Family Medicine, combining the efforts of the UND Athletic Training program and the UND School of Medicine and Health Sciences.

UND's progressive thinking makes the institution a leader in the field of athletic training. Moreover, the program's affiliation with the School of Medicine helps both the athletic training student and the studentathlete. Completion of the bachelor of science in athletic training allows the student to sit for the board of certification exam to become a certified athletic trainer (ATC).

The student-athletes also benefit from having a wealth of competent individuals getting them back into action.

In order to be accepted into the athletic training program, which received a seven-year accreditation in 2001 (note: UND will receive word in August 2008 of re-accreditation) from CAAHEP, a student must complete 100 hours of observation, fill out a formal application, and have a minimum GPA of 2.75.

The Division of Sports Medicine also has an outpatient facility, the UND Center for Sports Medicine, which specializes in rehabilitation of orthopedic injuries. UND student-athletes, as well as the general public, utilize this facility to decrease pain, increase strength, and improve range of motion of injuries. Many of the injuries seen in the Center for Sports Medicine are significant, such as pre- and post-surgical issues. The center is staffed by Cathy Ziegler, PT/ATC, and Robin Tracy, PT/ ATC, who have experience with high school, college, and professional athletes.



Dr. Greg Greek Feam Physician



Dr. William Mann Team Physician





COMMUNITY INVOLVEMENT

Whether it is reading to area school children or lending their time to countless charitable organizations or providing disaster relief, UND's student-athletes pride themselves on their community involvement and have long been looked upon as pillars within the UND and Grand Forks communities.



FIGHTING SIOUX LEGACY WALL Recognizing those who support UND Athletics



ENDOWMENTS

Establishing an endowment through the UND Foundation provides an opportunity to leave a legacy at UND while making an impact on more than 400 studentathletes every year, helping provide scholarship and program support. All endowments of \$25,000 or more are recognized on the Fighting Sioux Legacy Wall at the Ralph Engelstad Arena.

\$1,000,000 +

Ralph & Betty Engelstad

\$250,000 - \$499,999

Charles & Dorothy Gainor Sioux Boosters Mark & Peggy Foss Rodney & Betty Webb Pete & Eunice Kuhn Robert F. & Carol J. Middleton Fritz Mikkelson Memorial Streibel Family Allan J. & Marvel A. Williamson

\$100,000 - \$249,999

Jeff Anderson Joe & Averille Bourne Arnold & Marjorie Haugen Memorial Chuck & Cory Johnson Erwin & Colleen Martens Carol J. Middleton DeWayne "Dewey" Sundby Glenn & Mary Geiger R. Douglas & Sally Larsen Curtis Malm Memorial John P. "Jack" & Ellen Gray James & JoAnn McKay Wilbur J. Gehrke

\$25,000 - \$99,999

Bertha "Pat" Byrne Martinsen-Kremeier Alerus Financial/Grand Forks John W. Behl Robb Wayne Berthiaume Memorial Ray Bostrom Corey Colehour & Dick Kampa Ralph H. Hancock Memorial Havig-Heen Jarrett Memorial Harold "Pinky" Kraft D.R. "Bing" Larson

"Little Big Man" (David & Gay Williamson) Fritz Mikkelson Family Memorial Sandra Modisett Memorial Grant Nelson John H. and Jean C. O'Keefe Grace Osborne Rhonemus Coach Mike Stromberg Todd R. Thomas Voegele/Eider Wood Family Frank Zazula Track Dr. LaVernia Jorgensen Tim J. & Becky A. O'Keefe Scott C Brower Memorial Golden Anniversary Jack & Yvonne Cronquist Bill Ordway Maurice C & Solange A Smith and Family Matthew G Greene Randy Gershman Eugene "Gene" Murphy

IMPACT SCHOLARSHIPS

Increasing the support available immediately for scholarships is a critical during UND Athletics' Division I transition. Impact Scholarships are helping ensure UND Athletics has the resources necessary during its move to recruit the brightest, most talented athletes and continue offering scholarship packages comparable to those being offered by our D-I competitors. Donors who are fund five year full or partial scholarships are recognized on the Fighting Sioux Legacy Wall.

FULL SCHOLARSHIP \$75,000+

Canad Inns Jill & Steve Cholewa David & Gay Williamson Wes & Vivian Rydell Harold & Kathleen Gershman Alerus Financial Franklin G., Jo Andrea & Michael J Larson The Stewart Family Mike & Tanya Kuntz/ICON Architectural Group Lian/Mannanusau/Schmidt Dan & Mary Martinsen Dennis & Carol Buck Terry & Wendy Kremeier Arizona Medical Group of Mesa -Ronald Maurice Smith, MD Fritz Mikkelson Family Howard Dahl & Brian Dahl Dave & Joanna Fennell Forum Communications/ Grand Forks Herald/ WDAZ Mikkelson Consolidated, LLP United Community Bank of ND; DeWayne & Mona Streyle; Keith & Jo Streyle

PARTIAL SCHOLARSHIP \$25,000 - \$74,999

Bremer Bank Jim & Liz Kertz R Douglas & Sally Larsen Swingen Construction Company John Kuklenski Rick & Lori Lee JLG Architects Community Bank of the Red River Valley Jamie Gronowski United Valley Bank Bill & Joan Leifur Sioux Crew Kurt & Tami Lamp Steve & Barb Burian/AE2S

LEAVE YOUR LEGACY

Contact Steve Brekke, Õ34 at 800.543.8764 or steveb@undfoundation.org

UNIVERSITY OF NORTH DAKOTA FOUNDATION WWW.undfoundation.org



MULTIMEDIA

FightingSioux.com is the official source for everything regarding the University of North Dakota athletics department.

124

The website, maintained by the athletics media relations office, offers everything for the fan. Away from home but still want to watch the game live? Watch it on FightingSioux.com.

Missed the game and want to check the score? Find recaps, box scores and on-demand video of highlights and the complete game. Need some new decorations for the dorm room or basement? Buy action images at any size from our photo store.

FightingSioux.com has it all!

- Live video webcast for all home men's and women's hockey, football, men's and women's basketball, and volleyball
- Live audio broadcasts for hockey, football, basketballs, volleyball, soccer, baseball and softball
- Watch every game in our on-demand archive any time you want
- Live stats for all home games
- Follow our staff and student-athletes in our blog section
- Purchase your own piece of Fighting Sioux memorabilia in our store and auctions.
- Get a piece of the action with your own images in the photo store
- Desktop wallpapers
- News sent directly to your phone, inbox or RSS feed
- Download the schedules to your mobile device and calendars

You can also find information about Fighting Sioux athletics through these sources:




Facebook www.facebook.com/UNDAthletics

Twitter www.twitter.com/UNDAthletics



YouTube http://www.youtube.com/SIOUXtra







The Fighting Sioux Sports Radio Network broadcasts home and away Sioux games and features stations in North Dakota, Minnesota and Montana. FSSN also airs the weekly Wednesday night UND Green Mill Coaches Show live from the Green Mill in Grand Forks. The show airs every Wednesday night from September through March from 6:30 to 7:30 p.m.







Herald



The Fighting Sioux Sports Television Network broadcasts

football, men's hockey and men's and women's basketball games nationwide on Fox College Sports and throughout North and South Dakota as well as Northwestern Minnesota through a partnership between Forum Communications, Midcontinent Communications and other cable companies throughout the region. Selected games, as well as the Sunday night Sioux Sports Extra air, on WDAZ in Grand Forks. Those games, along with Sioux Sports Extra, are also seen in southern Manitoba including Winnipeg and Brandon. The Sioux Sports Extra television show is also seen on WDAY in Fargo, KBMY in Bismarck and KMCY in Minot.

The Grand Forks Herald provides Sioux fans with comprehensive coverage, both at home and on the road, led by hockey beat writer Brad Schlossman.







DRFSIDEN Robert Kelley

Dr. Robert Kelley began serving as the 11th president of the University of North Dakota on July 1, 2008.

Kelley served as the Dean of the College of Health Sciences and as professor of medical education and public health at the University of Wyoming, since 1999.

Prior to that, he was associate vice chancellor for research and executive associate dean of the graduate college at the University of Illinois at Chicago, where he was also a professor of biological sciences at the College of Liberal Arts and Sciences and professor of anatomy and cell biology at the College of Medicine.

At the University of New Mexico, he served as chair of anatomy and senior executive associate dean, as well as other faculty capacities. He has also taught at the University of California, Berkeley.

Kelley has served as chair of the Assembly for the Association of American Medical Colleges, chaired the Council of Academic Societies for the AAMC, and was a member of the executive board of the National Board of Medical Examiners, which is responsible for the U.S. medical licensure examination. In addition, he has served the National Institutes of Health (NIH) on several study sections, served on the director's advisory board for NIH strategic planning, and chaired the Minority Biomedical Research Support Program advisory committee in the NIH Division of Research Resources. That program helped support research for historically black universities, tribal colleges, and "minority-majority" institutions. He also recently served as the principal investigator for the University of Wyoming/Northern Rockies INBRE (IDeA Network of Biomedical Research Excellence), an NIH program which promotes biomedical research and connects the state's community colleges with the University of Wyoming.

Kelley earned his bachelor's degree in biology and chemistry from Abilene Christian University in Abilene, Texas, in 1965, and his master's degree in 1966 and doctorate in 1969, both in cell and developmental biology from the University of California, Berkeley.

He and his wife, Marcia Jean, have four children.





Sue Jeno Faculty Athletics Representative

Sue Jeno, an associate professor of physical therapy, serves as the Faculty Athletics Representative (FAR) to the National Collegiate Athletics Association. She has held the position since November 2006.

Jeno has served as a member of the Intercollegiate Athletics Committee for six years and was the chair of the University Senate during the 2005-06 academic year.

Jeno is a former NCAA Division I student-athlete and coach. After competing for the University of Michigan synchronized swimming team, she graduated and served as a coach for the Wolverines for two seasons.

ATHIFTICS DIRECTOR Brian Faison

Brian Faison begins his second year as athletics director at the University of North Dakota. Faison assumed his duties at UND in May of 2008.

Faison's first year was a busy one, leading Fighting Sioux athletics through its first year of transition to NCAA Division I status for all of its sports programs. He secured conference membership for 16 of UND's 18 sports in the Great West Conference, restructured the athletics department and enhanced UND's statewide profile through community outreach initiatives and an expanded Fighting Sioux Sports Network.

North Dakota student-athletes continued their tradition of academic excellence: 12 student-athletes were named academic all-district and a school-record six were named Academic All-Americans by ESPN the Magazine; two student-athletes received NCAA postgraduate scholarships and 80 student-athletes received academic all-conference honors.

Alumni and fan support continued to grow: annual giving to the Fighting Sioux Club set a record; football had the largest opening day crowed in the history of the program and set a single-season attendance record; women's hockey finished seventh in the nation in average attendance; and men's hockey finished second in the nation in average attendance.

Competitively, North Dakota teams also enjoyed outstanding seasons: Men's hockey won the MacNaughton Cup, its league-leading WCHA championship; women's basketball went undefeated at home on its way to an 18-win season; men's basketball had its first winning season in three years and volleyball went from a record of 6-23 the previous year to 24-8 last season.

Prior to joining UND, Faison served as assistant vice president for athletics development (2004-07) and director of athletics (1999-04) at New Mexico State University. Before that, he served as the director of development for the National Children's Cancer Society (1995-1999). Faison gained experience in Division I administration as the director of athletics at Indiana State University (1988-1995), assistant athletics director for development at the University of Louisville (1984-1988) and assistant athletics director for promotions and fund raising at Illinois State University (1979-1984). He also had stints as the assistant manager for athletic public relations at the University of Missouri (1978-1979) and assistant director for alumni activities at the University of Missouri (1974-1978).

Faison received his bachelor's degree in 1972 from the University of Missouri and is also a 1997 graduate of the National Planned Giving Institute.

Faison and his wife, Donna, have three sons: Jonathan, Matthew and Bradley.





(Above) Brian Faison presents former track and field standout Heidi Evans with her national championship ring.

(Left) Brian Faison greets servicemen as they are honored at Military Appreciation Day celebrated during the Aug. 28, 2008 UND football season opener.



ATHLETICS ADMINISTRATION



Daniella Irle Associate Athletics Director, Internal Operations, SWA

Daniella Irle serves as UND's associate athletics director of internal operations and senior woman administrator.

Irle came from the Tulane University, where she served as the assistant athletics director of business and student services.

Prior to that appointment, Irle spent three seasons as the head coach of the Tulane women's swimming and diving team, restarting the program after a 13-year hiatus. She was named Conference USA Coach of the Year in 2004-05 and 2005-06.

Irle also spent 10 years as the Fresno State swimming and diving coach. The Western Athletic Conference Coach of the Year in 1993 and 1995, 79 of her swimmers broke Fresno State school records.



Scott Herring Associate Athletics Director, **Chief Financial Officer**

Scott Herring is UND's associate athletics director and chief financial officer.

Herring most recently served as vicepresident of basketball administration with the NBA's Orlando Magic, for which he was responsible for all day-to-day business and financial matters within basketball operations, as well as the team's salary cap and player contract issues.

Herring joined the Magic as a controller in 1988, one year before the team began play in the NBA as an expansion franchise. He was elevated to director of finance in 1994, senior

director of finance, IT and administration in 1997 and became vicepresident of basketball administration in 1999.



Sean Johnson Associate Athletics Director, **External Operations**

Johnson in a 1983 graduate of the University of Missouri. His other stops have included Lincoln University, the University of Missouri-St. Louis, the University of Arkansas-Little Rock, Angelo State, the University of Idaho and the University of North Texas.

of Texas A&M-Kingsville.

associate athletic director.

athletics.



Mike Schepp Associate Athletics Director, Operations

Mike Schepp serves as the associate athletic director for facilities and operations.

Sean Johnson serves as the associate athletics

director for external operations for UND

Johnson most recently was the associate

athletics director of external operations and

sports information director at the University

Johnson also spent five years at New Mexico

State University, serving as sports information

director, and in the final year and half, the

Schepp is in his 13th year with the University of North Dakota athletic department. He started his first tenure at UND in 1994, starting as the hockey equipment manager under head coach Dean Blais. He served in that role until 1997, when he took a similar position at Colorado College.

Schepp returned to UND in 2000 as the hockey operations manager, and in 2002 assumed the role of director of hockey operations. In 2005 he was promoted to assistant athletic director,

operations, and assumed his current role in 2009.



Kara Helmig Asst. Athletics Director/ Compliance



Lisa Persuitti-Huber



Travis Kahlbaugh Equipment Manage



Nate Baukol Director, Strength and Conditioning



Paul Raiston



Derek Koenen Assistant Director, Media Relations



Steve Brekke Director, Athletics Develop

Brian Strom

Director of Aquatics

Diving Coach



Steve Westereng Director , Sports Medicine



Christy Krame Assistant Director, Media Relations



Jayson Hajdu

Director, Media Relations



Erik Martinson Account Technician



Josh Morton Director, Fighting Sioux Club



Bev Hopman

Office Manage



Rvan Powell Assistant Director Media Relations



Amanda Neubauer Director, Academic Services



Max Huber ame Management, Group Sales



Matt Schill New Media Editor



Head Coaches



Dick Clay Women's CC/Track



Jeff Dodson Baseball





Dan Frei Golf



Kristen Gay Soccer



Mike Grandall Men's CC/Track



Dave Hakstol



ΓД

Ashley Hardee Volleyball



Brian Idalski Women's Hockey



Brian Jones Men's Basketball



Chris Mussman Football



Gene Roebuck Women's Basketball



Steve Parsons Swimming



Sami Strinz

Softball



Tennis

Athletic Department Phone Directory Athletic Department Staff - General phone line: 701-777-2234

Unless noted, all phone numbers begin with 77 followed by the 7-XXXX number, and are all in the 701 area code.

ADMINISTRATION		FOOTBALL		MEDIA RELATIONS	
Athletics Department Phone	7-2234	Mussman, Chris (Head Coach)	7-3176	Hajdu, Jayson (Director)	7-2985
Athletics Department FAX	7-2285	Kelling, John (Asst. Coach)	7-2995	Koenen, Derek (Assistant Director)	7-6743
		Belmore, Tim (Asst. Coach)	7-4193	Kramer, Christy (Assistant Director)	7-4210
Faison, Brian (AD)	7-2993	Mannausau, Mike (Asst. Coach)	7-2996	Powell, Ryan (Assistant Director)	7-2986
Irle, Daniella (Assoc. AD)	7-4036	Breitbach, Greg (Asst. Coach)	7-2997	Schill, Matt (New Media)	7-2668
Johnson, Sean (Assoc. AD)	7-2210	Carey, Rod (Asst. Coach)	7-4192	FAX	7-4352
Schepp, Mike (Assoc. AD)	7-3100	Kotelnicki, Josh (Asst. Coach)	7-4863		
Herring, Scott (Assoc. AD)	7-3481	Kopp, Dallas - Equipment	7-2340	SALES	
Helmig, Kara (Asst. AD, Compliance)	7-5585	Klug, Cindy (Secretary)	7-4191	Ralston, Paul (Director of Sales)	7-3210
Neubauer, Amanda (Dir. Acad. Serv.)	7-2110	Love, George (Intern Coach)	7-2229		
Kaler, Amanda (Academics Intern)	7-2234	Schillinger, Jace (Intern Coach)	7-2229	SOCCER	
Hopman, Bev (Office Manager)	7-2713			Gay, Kristen (Head Coach)	7-3972
Beiswenger, Debbie (Sr Acct. Tech)	7-3366	FSC/ALUMNI		Tiggs, Nichole (Asst. Coach)	7-3684
Kahlbaugh, Travis (Equip. Mgr.)	7-2987	Brekke, Steve (Development Officer)	7-6426	Glasoe, Lisa (Intern Coach)	7-3684
Martinson, Erik (Acct. Tech)	7-0835	Morton, Josh (Director - FSC)	7-4216	Abbott, Thelma (Secretary)	7-3478
Jeno, Sue (Faculty Athletics Rep.)	7-3662				
		GOLF		SOFTBALL	
BASEBALL		Frei, Dan (Head Coach)	7-3036	Strinz, Sami (Head Coach)	7-4952
Dodson, Jeff (Head Coach)	7-4038	Ruppert, Natalie (Intern Coach)	7-3036	Ward, Randy (Asst. Coach)	7-2353
Field, JC (Asst. Coach)	7-2352				
Devillers, Brian (Intern Coach)	7-2937	HOCKEY - MEN'S		STRENGTH TRAINING	
		Hakstol, Dave (Head Coach)	7-3118	Baukol, Nate (Head Coach)	7-4035
BASKETBALL - MEN'S		Eades, Cary (Assoc. Head. Coach)	7-2654	Peterson, Quinn (Asst. Coach)	7-2063
Jones, Brian (Head Coach)	7-2974	Jackson, Dane (Asst. Coach)	7-3117	Schwenzfeier, Aaron (Asst. Coach)	7-3933
Moody, Ryan (Asst. Coach)	7-2976	Swanson, Pat (Operations Mgr)	7-3110	Yow, Matthew (Intern Coach)	7-3933
Martin, Bryan (Asst. Coach)	7-3492	Gilbertson, Cheryl (Secretary)	7-3103		
Foster, Jimmie (Asst. Coach)	7-0483	Training Room	7-6762	SWIMMING	
Abbott, Thelma (Secretary)	7-3478			Parsons, Steve (Head Coach)	7-2766
		HOCKEY - WOMEN'S		Strom, Brian (Director of Aquatics)	7-3050
BASKETBALL - WOMEN'S		Idalski, Brian (Head Coach)	7-6490	Badylak, Stephanie (Asst. Coach)	7-2454
Roebuck, Gene (Head Coach)	7-2980	Lewis, Maria (Asst. Coach)	7-6491	Swim ND	7-4451
Brewster, J. Travis (Assoc. Head Coach)		Drennen, Courtney (Asst. Coach)	7-6492		
Boese, Kristi (Asst. Coach)	7-6069	Vaughan, Kevin (Hockey Ops)	7-6092	TENNIS	
Ulland, Greg (Asst. Coach)	7-3253	Reception	7-6697	Wynne, Tom (Head Coach)	7-4758
Abbott, Thelma (Secretary)	7-3478			Center Court Office 7-	46-2790
		MARKETING - GAME MANAGEMEI			
CHEERTEAM		Persuitti-Huber, Lisa (Dir., Mktg.)	7-2237	TICKET OFFICE	
Eberhardt, Amber 7	40-7377	Huber, Max (Dir., In-Game Mgmt.)	7-4852	Reardon, Heather (Box Off Mgr)	7-4694
		Durale and Alary (Assistent)	7 2704		

Burbach, Alex (Assistant)

TRACK/CROSS COUNTRY

TRACK/CROSS COUNTRY	
Grandall, Mike (Head Coach - Men)	7-2973
Clay, Dick (Head Coach - Women)	7-2979
Cummins, Crystal (Asst. Coach)	7-0446
Rollefstad, Lisa (Asst. Coach)	7-2361
TRAINING ROOM	
Westereng, Steve (Director)	7-3886
Tracy, Robin (Physical Therapist)	7-4845
Poolman, Mark (Asst. AT)	7-3107
Rudd, Jim (Asst. Prof.)	7-3102
Vanderpan, McKynsay (Asst. AT)	7-6147
Ziegler, Cathy (Physical Therapist)	7-4846
Hunt, Erika (Asst. At)	7-0723
Rambough, Audrey (Asst. AT)	7-3177
Flatt, John (Asst. AT)	7-2977
Sand, Erick (Asst. AT)	7-0723
VOLLEYBALL	
Hardee, Ashley (Head Coach)	7-2351
Moffitt, Mike (Asst. Coach)	7-2508
Abbott, Thelma (Secretary)	7-3478
OTHER DEPT NUMBERS	
	43-8764
Facilities	7-2591
Hyslop Conference Room	7-2364
PEXS	7-4324
Pool	7-3254
Pool Hours (Recording)	7-2739
Pride of the North Band	7-4396
Ray Richards Golf Course	7-4340
	17-4689
Security	7-3491
Training Room (Hyslop)	7-2977
Training Room (Football)	7-4487
Weightroom (Stadium)	7-6417



Ticket Office (REA)

REA Ticket Office FAX

7-0855

7-6646

7-2794

📫 🔰 UND MEDIA RELATIONS



Jayson Hajdu Director of Athletics Media Relations

Jayson Hajdu is in his second year as UND's director of media relations after spending six years as an assistant media relations director at UND. He is the primary contact for UND men's hockey, men's and women's cross country and track and field, men's and women's golf and tennis.

A member of the College Sports Information Directors of America (CoSIDA), Hajdu has garnered 22 CoSIDA Publications Awards, includ-

ing seven "Best in the Nation" citations.

In June of 2008, Hajdu was one of UND's 11 recipients of the North Central Conference Legacy Award.

Hajdu served as the print media chairperson for 2005 IIHF World Junior Hockey Championship and was the media chairperson for the 2008 World Curling Federation World Men's Curling Championship. Both events were held in Grand Forks, N.D.

Hajdu is a 2000 graduate of UND with a bachelor's degree in communication and a minor in history.

A native of Regina, Saskatchewan, Hajdu served as a graduate assistant in the UND athletic media relations office in 2000 and 2001.

WCHA SIDs

Alaska Anchorage: Dallas Baldwin o: (907) 786-4625 / c: (774) 239-6809 dallas@uaa.alaska.edu

Colorado College: Dave Moross o: (719) 389-6755 / c: (719) 492-4347 dmoross@coloradocollege.edu

Denver: Erich Bacher o: (303) 871-2390 / c: (720) 318-5538 ebacher@du.edu

Michigan Tech: lan Marks o: (906) 487-2351 imarks@mtu.edu

Minnesota: Jim Strick o: (612) 625-9379 / c: (651) 592-5741 stric085@umn.edu

Minnesota Duluth: Bob Nygaard o: (218) 726-8191 / c: (218) 341-0524 bnygaard@d.umn.edu

Minnesota State: Paul Allan o: (507) 389-2625 / c: (507) 381-7503 paul.allan@mnsu.edu

St. Cloud State: Tom Nelson o: (320) 308-2141 / c: (320) 224-0813 tcnelson@stcloudstate.edu

Wisconsin: Paul Capobianco o: (608) 263-1983 / c: (608) 219-6278 phc@athletics.wisc.edu

Non-Conference SIDs

Colgate: John Gilger o: (315) 228-7860 / c: (607) 643-3351 jgilger@colgate.edu

Cornell: Kevin Zeise o: (607) 255-5627 / c: (603) 748-1268 kjz3@cornell.edu

Merrimack: Brad Davis o: (978) 837-5364 / c: (978) 886-8968 davisb@merrimack.edu

Miami: Casey Hart o: (617) 495-7692 chart@fas.harvard.edu

Niagara: John Sinnett o: (413) 545-1744 / c: (413) 687-2237 jsinnett@admin.umass.edu

Notre Dame: Tim Connor o: (574) 631-7516 / c: (574) 631-7941 connor.21@nd.edu

Ohio State: Leann Parker o: (614) 688-0294 / c: (614) 266-4309 parker.387@osu.edu

UND MEDIA RELATIONS OFFICE

General Fax: 701-777-4352 Address: Hyslop Sports Center Rm 120 2751 2nd Ave N Stop 9013 Grand Forks, ND 58202-9013

Director/Hockey Contact

Jayson Hajdu Office: 701-777-2985 Cell: 701-740-7659 E-mail: jaysonhajdu@mail.und.nodak.edu

Assistant Director

Derek Koenen Office: 701-777-6743 Cell: 507-828-3021 E-mail: derekkoenen@mail.und.nodak.edu

Assistant Director

Christy Kramer Office: 701-777-4210 Cell: 320-266-2420 E-mail: christykramer@mail.und.nodak.edu

Assistant Director

Ryan Powell Office: 701-777-2986 Cell: 701-213-5921 E-mail: ryanpowell@mail.und.nodak.edu

New Media Director

Matt Schill Office: 701-777-2668 Cell: 218-791-9561 E-mail: mattschill@mail.und.nodak.edu

Student Assistants

Katie Callison Jackie DeMolee Emily Green Ryan Hanson Jessica Huss Melissa Jaques Andrew Renfrew Jessica Voll Mallory Youngblut

Hockey Press Box Assistants

Ryan Hanson Emily Jetland Lisa Martinez Erik Martinson Natalie Ruppert Jessica Voll

MEDIA INFORMATION

PRESS BOX

The press box is located on the east side of Ralph Engelstad Arena.

Press may enter the arena at the main entrance (east side) and sign in to pick up their credentials between the Sioux Shop and main office. Media parking will be available in the northeast parking lot. You must have a media parking pass (call in advance) to enter the lot or you will be directed to the general parking lots. Members of the press will be seated in the main press box based on space availability.

MEDIA CREDENTIALS

Credentials will be issued ONLY to working media, sports information personnel, league officials or staff members of competing institutions with a legitimate need for access to the press box. All requests for working media credentials for the 2009-10 season must be made in advance with Jayson Hajdu (701-777-2985) in the UND media relations office.

Please make requests at least one week prior to the game you plan on covering. You may pick up your parking passes in the Ralph Engelstad Arena main office before 4 p.m. on game days.

INTERVIEWS

Requests for interviews with players or members of the coaching staff may be made through the UND media relations office. Players will return phone calls from the media either collect or from the media relations office. Please make arrangements through the media relations office. Mornings are the best time to reach head coach Dave Hakstol. Players and coaches are available for media interviews between 1:30 and 2:30 p.m. each Wednesdays during the season. It would be appreciated if media would call ahead to inform the media relations office of their attendance at practice.

Coach Hakstol will be available for post-game interviews. Players will be available in the media room for post-game interviews only. The locker room and the training room are off limits to the media.

NO media interviews will be conducted with players prior to games.

RADIO AND TELEVISION

The Engelstad Arena press box has two electronic media booths from which on-air radio talent may broadcast games. One is reserved for UND's home radio station and one for the visiting radio station. On-air television talent can also be accommodated. Stations wishing to broadcast games from Engelstad Arena are asked to contact Jayson Hajdu in the UND media relations office at least three weeks in advance of the games you intend to cover.

PHOTOGRAPHERS

Photography credentials are issued to media and departmental photographers only. Photographers must remain in designated areas of the arena. Penalty box space is limited and space will be assigned as available.

PRESS BOX OPERATIONS

Game programs, game notes, line charts, statistics and media guides will be available in the press box prior to all home games.

Shot charts and period statistics will be distributed after each period while a complete game summary will be available following the conclusion of the game.

Remote statistics displays provide radio and television announcers with information on scoring, penalties and other game information.

Media have access to phones (credit card and collect calls), electrical outlets and wireless internet access in the press box.

Cheering and betting in the press box will not be tolerated and violators will be removed from the press box.

ON RADIO AND TELEVISION

The University of North Dakota signed a threeyear contract with an option for a fourth year with Clear Channel Communications (N.D.) in August 2009 to serve as the flagship for Fighting Sioux hockey radio broadcasts.

Eleven stations broadcast Sioux hockey throughout North Dakota, Minnesota, Montana and Canada. The flagship station for Sioux hockey is KQHT "The FOX" 96.1 FM. Play-byplay duties are handled by Tim Hennessy.

Additional Clear Channel stations carrying Sioux hockey include: KDVL Devils Lake 102.5 FM, KTLC Dickinson 1460 AM, KFGO Fargo 790 AM, KYTZ Langdon 106.7 FM, KRJM Mahnomen 101.5 FM, KRRZ Minot 1390 AM, KATQ Plentywood 1070 AM, KRWB Warroad 1410 AM, KDSR Williston 101.1 FM.

All home games can be seen on the Fighting Sioux Network through Midcontinent Cable. Viewers in the Grand Forks area can find the Fighting Sioux Network on Ch. 23.

PRIMARY MEDIA OUTLETS

Grand Forks Herald

Hockey Beat Writer: Brad Schlossman E-mail: bschlossman@gfherald.com Phone: (701) 780-1129

Fargo Forum

Sports Editor: Jason Miller E-mail: sports@forumcomm.com Phone: (701) 241-5546

Bismarck Tribune

Sports Editor: Lou Babiarz E-mail: lou.babiarz@bismarcktribune.com Phone: (701) 223-2500

Minot Daily News

Sports Editor: Michael Linnell E-mail: mlinnell@minotdailynews.com Phone: (701) 857-1900

Dakota Student

E-mail: letters@thedakotastudent.com Phone: (701) 777-2677

Associated Press (N.D.)

Beat Writer: Ryan Bakken E-mail: rbakken@gfherald.com Phone: 800-472-2186

Clear Channel Radio

Sports Director: Tim Hennessy E-mail: cctimh@hotmail.com Phone: (701) 746-1417

KNOX Radio

Sports Director: Jim Bollman E-mail: jcbollman@msn.com Phone: (701) 775-4611

KFGO Radio

Sports Director: Dan Hammer E-mail: hammer@kfgo.com Phone: (701) 237-5346

WDAZ-TV (ABC)

Sports Director: Pat Sweeney E-mail: sports@wdaz.com Phone: (701) 775-2511

KVLY-TV (NBC)

Sports Director: Scott Peters E-mail: scottp@valleynewslive.com Phone: (701) 237-5211

KXJB-TV (CBS) Sports Director: Eric Hanson E-mail: erich@valleynewslive.com Phone: (701) 282-0444

KVRR-TV (FOX) Sports Director: Greg Enkers E-mail: genkers@kvrr.com Phone: (701) 277-1515

FIGHTING SIOUX QUICK FACTS

GENERAL

E

School	North Dakota
Location	Grand Forks, ND (58202)
Founded	
Enrollment	
Nickname	Fighting Sioux
School Colors	Kelly Green & White
National Affiliation	NCAA Division I
Conference Western Colleg	giate Hockey Association (WCHA)
President	Dr. Robert Kelley
Director of Athletics	Brian Faison
Senior Woman Administrator	Daniella Irle
Faculty Athletics Representative	Sue Jeno
Athletic Dept. Phone	
Ticket Office Phone	
Home Arena (Capacity)	Ralph Engelstad Arena (11,634)
Press Box Phone	(701) 777-3571 or 3572

HISTORY

First Year of Hockey	
All-time Record	1,272-862-111
NCAA Championships	
NCAA Tournament Appearances	
WCHA Championships	

HOCKEY STAFF

Head Coach	Dave Hakstol (UND '96)
Record at UND	130-71-19 (.634)/6th year
Career Record as Head Coach	Same
Hakstol's Office Phone	

Associate Head Coach	Cary Eades
Assistant Head Coach	Dane Jackson
Volunteer Assistant Coach	Scott Koberinski
Director of Hockey Operations	Pat Swanson
Athletic Trainer	Mark Poolman
Team Physician	Dr. Greg Greek
Administrative Assistant	Cheryl Gilbertson


TEAM INFORMATION

2008-09 Overall Record	24-15-4
NCAA FinishLost in regional semifinal vs. No	ew Hampshire
2008-09 WCHA Record/Finish	17-7-4/1st
2008-09 Home Record	14-3-2
2008-09 Away Record	
2008-09 Neutral Record	0-6-0
Letterwinners Returning/Lost	

MEDIA RELATIONS

Media Relations Director/Hockey	Contact Jayson Hajdu
Office Phone	
Cell Phone	
Fax	
E-mail	jaysonhajdu@mail.und.nodak.edu

Athletics Website	www.fightingsioux.com
Athletics on Facebook	.www.facebook.com/undathletics
Athletics on Twitter	www.twitter.com/undathletics
	www.twitter.com/undsid
	www.twitter.com/undmhockey



Forward Jason Gregoire hoists the MacNaughton Cup as UND celebrates its WCHA-record 14th conference championship.

UND HOCKEY STAFF Head Coach

1

Dave Hakstol	30-33
Associate Head Coach	
Cary Eades	34
Assistant Coach	
Dane Jackson	35
Support Staff	36

UGHTON CUP CHAM

au

HEAD COACH DAVE HAKSTOL



DAVE HAKSTOL

Years at UND: 6th season as head coach **Hometown:** Warburg, Alberta **Alma Mater:** North Dakota (1996)

In just five seasons as head coach at the University of North Dakota, Dave Hakstol has established himself as one of the most accomplished and well-respected bench bosses in NCAA hockey.

Already a five-time finalist for the prestigious Spencer Penrose Award as the national coach of the year, Hakstol guided the Fighting Sioux to the NCAA Frozen Four in each of his first four seasons and last year led UND to a MacNaughton Cup championship as Western Collegiate Hockey Association regular season champions.

The Fighting Sioux went 24-15-4 overall and 17-7-4 in conference play in 2008-09 en route to their WCHA-leading 14th league championship. Hakstol was recognized as WCHA Coach of the Year for the first time in his career.

UND has moved up in the WCHA regular season standings in each of Hakstol's five seasons, from fifth to fourth to third to second to first last season.

Hakstol joined rare company when he took the Sioux to the Frozen Four in his first four seasons as a collegiate head coach, joining Jack Parker and Doug Woog as the only three coaches to accomplish that feat.

In Hakstol's first season (2004-05) as head coach, he led a team with nine seniors to the Frozen Four. In his second season (2005-06), he led a team with 13 freshmen and just two seniors to the Frozen Four.

In his third season, Hakstol took UND to the Frozen Four yet again, and sophomore forward Ryan Duncan won the Hobey Baker Memorial Award as the best player in college hockey.

In 2007-08, his fourth season, Hakstol led UND to a 28-11-4 overall record and 18-7-3 WCHA mark (second place).

In his five seasons, Hakstol has compiled a record of 130-71-19 (.634) overall and is already the fourth-winningest coach in Sioux history, trailing only John "Gino" Gasparini (392 wins), Dean Blais (262) and Rube Bjorkman (149).

A key in Hakstol's success has been surrounding himself with an outstanding coaching staff. His first two seasons, he was joined by associate head coach Brad Berry and assistant coach Cary Eades. Eades has won championships on every level at which he has played or coached.

Berry's outstanding work at UND resulted in him accepting an assistant coach position in the NHL's Vancouver Canucks organization in the summer of 2006.

To fill the vacancy created by Berry's departure, Eades was promoted to associate head coach and Hakstol hired former Sioux and NHL player Dane Jackson as an assistant coach.

THE DAVE HAKSTOL FILE

Birthdate

- July 30, 1968
- Hometown
- Warburg, Alberta

Education

Bachelor's Degree: Financial Management (UND '96)
Family

Wife, Erinn; daughter, Avery; son, Brenden Coaching

- 2004-present Head Coach University of North Dakota
 2000-04 - Associate Head Coach
- University of North Dakota
- 1996-00 General Manager/Head Coach Sioux City (USHL)
- 1998 Head Coach
- USA/USHL Team, IIHF Four Nations Cup 1998 - Head Coach
- Central District Team USA, National Select 16 Festival

Coaching Awards

- 2008-09 WCHA Coach of the Year
- 2008, 2007, 2006, 2005 Spencer Penrose Award finalist
- 1997-98 USHL Coach of the Year

Playing Career

- 1994-96 Minnesota Moose (IHL)
- 1992-94 Indianapolis Ice (IHL)
- 1989-92 University of North Dakota



Hakstol was named head coach of the Fighting Sioux at a press conference on July 9, 2004.

DAVE HAKSTOL'S COACHING RECORD

WCHA

OVERALL

					WCHA	WCHA					NCAA
VEAD	147		т	DCT			14/		-	DCT	
YEAR	W		-	<u>РСТ.</u>	FINISH	PLAYOFFS	W		<u> </u>	PCT.	TOURN.
2004-05	13	12	3	.611	5th	3rd	25	15	5	.611	Runnerup
2005-06	16	12	0	.571	t-4th	1st	29	16	1	.641	Semifinals
2006-07	13	10	5	.554	3rd	2nd	24	14	5	.616	Semifinals
2007-08	18	7	3	.696	2nd	3rd	28	11	4	.698	Semifinals
<u>2008-09</u>	17	7	4	.679	1st	4th	24	15	4	.605	Regionals
TOTALS	77	48	15	.604			130	71	19	.634	
Years at UI	ND: 5										
NCAA App	earan	ces: 5									
NCAA Frozen Four Appearances: 4											
NCAA Cha	mpion	ship	Game	e Appea	rances: 1						
WCHA Final Five Appearances: 5											
WCHA Final Five Championship Appearances: 2											
WCHA Final Five Championships: 1											
WCHA MacNaughton Cup Championships: 1											
											

Jackson, who had an 11-year career as a professional hockey player, has became an integral part of the coaching staff the past two seasons by working individually with each Fighting Sioux player on developing their skills.

Postseason Excellence

The trademark of the Fighting Sioux during Hakstol's first five seasons has been UND's ability to play its best hockey at the most crucial time of the year – in the playoffs.

During his first five years, Hakstol has led the Sioux to an overall postseason record of 25-12 (.676) that includes a 16-7 WCHA playoff record and 9-5 NCAA playoff mark. UND's 16 WCHA playoff wins the last five seasons are more than any other WCHA team and the Sioux have advanced to the NCAA postseason nine straight years, tied for the second-longest current streak in the nation.

Player Development

UND has developed a reputation for doing an outstanding job in preparing players for professional hockey careers and careers beyond hockey. In 2008-09, 17 former Fighting Sioux played in the National Hockey League, the program's most since the 1993-94 season. Thirteen of those players were coached by Hakstol during his nine seasons on the UND staff.

In the last three seasons alone, seven of Hakstol's former UND players have debuted the NHL the year after completing their collegiate careers.

Last season, T.J. Oshie and Chris Porter of the St. Louis Blues and Taylor Chorney of the

Edmonton Oilers made their NHL debuts in the year following their departures from UND.

In 2007-08, Jonathan Toews made the jump directly to the NHL's Chicago Blackhawks after playing two years at UND. He was a finalist for the NHL's Rookie of the Year Award and in the summer of 2008 was named the captain of the Blackhawks, becoming the third-youngest captain in NHL history. Toews was 20 years and 79 days old when he assumed the role as Chicago's captain. Last year, Toews captained the Blackhawks to the Western Conference finals.

Defenseman Brian Lee debuted with Ottawa in 2007-08 after playing two seasons for UND. Two players who completed their Fighting Sioux careers in 2005-06 – Travis Zajac and Drew Stafford – made their NHL debuts the very next season (2006-07).

In the last six seasons, 31 UND players have been selected in the NHL Entry Draft, including six in both the 2007 and 2008 NHL Drafts, and two more in the 2009 draft.

UND men's hockey players are also outstanding students. In 2008-09, 11 Sioux were named to the WCHA All-Academic team, including a league-leading five who were honored for the third time. One of those players, junior defenseman Chay Genoway, was named to the *ESPN the Magazine* Academic All-America third team.

In 2007-08, 10 UND men's hockey players earned WCHA All-Academic honors, most in the league. In 2006-07, 11 Fighting Sioux were named to the WCHA All-Academic team, tying for the WCHA league high.

HAKSTOL IN THE POSTSEASON

Since Dave Hakstol was named UND's head coach, the Fighting Sioux lead all WCHA teams in conference playoff wins and overall playoff wins over the past five seasons. UND also leads all NCAA DI programs in number of Frozen Four appearances during Hakstol's tenure:

WCHA Playoff Records (League only)

<u>Wins</u>	<u>Team</u>		
16-7	North Dakota		
14-8	Minnesota		
12-5	Denver		
12-7	Wisconsin		
8-8	Minnesota Duluth		
8-10	St. Cloud State		
7-9	Colorado College		
3-10	Michigan Tech		
2-10	Alaska Anchorage		
2-10	Minnesota State		
WCHA Playoff Records (Overall)			
<u>Wins</u>	Team		

25-12	North Dakota
17-8	Wisconsin
16-7	Denver
15-11	Minnesota
9-9	Minnesota Duluth
9-12	Colorado College
8-12	St. Cloud State
3-10	Michigan Tech
2-10	Alaska Anchorage
2-10	Minnesota State

NCAA DI Playoff Records (2005-09)

Wins* Team

- 11-3 Boston College (3 Frozen Fours)
- 9-5 North Dakota (4 Frozen Fours)
- 6-2 Michigan State (1 Frozen Four)
- 5-2 Wisconsin (1 Frozen Four)
- 5-4 Miami (1 Frozen Four)
- 4-2 Denver (1 Frozen Four)
- 4-3 Boston University (1 Frozen Four)
- 4-3 Notre Dame (1 Frozen Four)
- 4-3 Maine (2 Frozen Fours)
- 3-4 Minnesota (1 Frozen Four)
- 3-5 Michigan (1 Frozen Four)
- 2-1 Vermont (1 Frozen Four)
- 2-2 Bemidji State (1 Frozen Four)
- 2-3 Cornell
- 2-3 Colorado College (1 Frozen Four)
- 2-5 New Hampshire
- 1-1 Clarkson
- 1-1 Holy Cross
- 1-1 Massachusetts

* All teams with at least one win listed



A Prestigious Coaching Position

Hakstol, 35 years old when he was named UND's head men's hockey coach on July 9, 2004, is just the 15th head men's hockey coach in school history and only the fourth Fighting Sioux head coach in the past 36 years. Hakstol, a Sioux player from 1989-92, is also just the fifth former UND player to also become head coach at North Dakota.

Taking over a tradition-rich program that is synonymous with the word "excellence" was no small task, but Hakstol's background prepared him for the challenge. Prior to taking over as UND's head coach, the former Sioux captain was a member of Dean Blais's coaching staff for four seasons and in that stint helped coach the Sioux to a 101-47-19 (.662) overall record and 63-33-16 (.634) WCHA record.

During Hakstol's four years under Blais, UND won two WCHA titles, made three NCAA appearances and finished as the 2001 national runner-up.

Named a UND assistant coach on July 1, 2000, Hakstol was elevated to associate head coach in December 2000, and he served as the team's recruiting coordinator in his four seasons working under Blais.

In that capacity, Hakstol played a vital role in helping attract topcaliber student-athletes to UND. Eleven UND players or recruits were drafted by National Hockey League teams while Hakstol and former associate head coach Brad Berry were Sioux assistants.

1998 USHL Coach of the Year

Prior to joining the UND staff on July 1, 2000, Hakstol spent four seasons (1996-2000) as the general manager and head coach of the Sioux City Musketeers of the United States Hockey League, posting winning seasons in his last three seasons. Overall, Hakstol had a 101-109-13 record with the Musketeers. He was named the USHL Coach of the Year in 1997-98, when he led Sioux City to a 32-21-3 record.

While coaching at Sioux City, Hakstol also coached the 1998 USA/ USHL hockey team at the IIHF Four Nationals Cup in Oslo, Norway, and he was the head coach of the Central District team (USA Hockey) at the National Select 16 Festival in Ann Arbor, Mich., in 1998.





Hakstol congratulates UND sophomore Ryan Duncan at a news conference in St. Louis, Mo., after Duncan was named the 2007 Hobey Baker Memorial Award winner in 2007.



Above: Hakstol is interviewed on the Fighting Sioux Sports Network. Left: Hakstol meets with the media following a game.



DAVE HAKSTOL VS. OPPONENTS

Alaska Anchorage	9-6-1	Michigan	2-0-0
Bemidji State	9-0-1	Michigan State	1-2-0
Boston College	1-4-1	Michigan Tech	14-5-1
Boston University	1-1-0	Minnesota	11-6-1
Canisius	2-0-0	Minnesota Duluth	11-4-2
Colorado College	8-8-1	Minnesota State	16-3-2
Cornell	1-1-0	New Hampshire	2-1-1
Dartmouth	1-0-0	Northeastern	3-0-1
Denver	7-9-1	Princeton	1-0-0
Harvard	3-1-0	Quinnipiac	2-0-0
Holy Cross	1-0-0	St. Cloud State	12-5-5
Maine	2-2-0	St. Lawrence	1-0-0
Massachusetts	0-1-0	Wisconsin	8-11-1
Miami	1-0-0		

Playing experience

Before beginning his coaching career, Hakstol played professional hockey with the IHL's Minnesota Moose from 1994-96, serving as team captain for two years, and with the IHL's Indianapolis Ice from 1992-1994, serving as team captain for one season. In five professional seasons, Hakstol played in 250 games, scoring 12 goals and recording 37 assists. He also accumulated 455 penalty minutes.


As a defenseman on the Sioux hockey team from 1989-92, Hakstol was a three-year letterwinner and served as team captain from 1990 to 1992. He played in 107 games for UND, scoring 10 goals and adding 36 assists for 46 points. He had 77 penalties for 191 minutes.

Family

Hakstol and his wife, Erinn, have two children: daughter, Avery, and son, Brenden.



Hakstol played in 250 games in the International Hockey League and served as team captain of the Minnesota Moose for two years.



Hakstol served as captain of the Fighting Sioux in his of his last two seasons.

ASSOCIATE HEAD COACH CARY EADES



CARY EADES Associate Head Coach

Years at UND: 12th season Hometown: Burnaby, British Columbia Alma Mater: North Dakota (1984)

Cary Eades is in his 12th season on the Fighting Sioux coaching staff., having served two different stints under head coaches Dave Hakstol and John "Gino" Gasparini.

Eades was promoted to associate head coach prior to the 2006-07 season after serving as an assistant in his first year.

Involved in all aspects of the Sioux program, Eades' responsibilities with UND include coaching the power play, an area in which he has a great deal of expertise as both a coach and player. In 2007-08, UND led all WCHA teams in overall power play percentage (23.9 percent), and the Sioux finished second nationally in NCAA power play percentage.

In addition to his UND coaching duties, Eades is heavily involved with USA Hockey. He has worked numerous national festivals and in August 2006, he was named head coach for USA Hockey's Under-17 team that participated in the Three Nation's Tournament in Rochester, N.Y.

Prior to joining the UND staff in 2004, Eades spent the previous 11 seasons (from 1994 to 2004) as head coach of the boys hockey team at Warroad (Minn.) High School. A former UND player, Eades led Warroad to three Minnesota state class "A" championships and posted a 237-62-6 (.787) overall record.

This is Eades' second stint on the UND coaching staff. Eades previously was an assistant coach for the 1987 NCAA and WCHA champion Sioux while serving as a member of former UND head coach Gino Gasparini's staff for seven seasons (1984-91).

Prior to that, Eades played hockey at North Dakota for four seasons (1978-82), playing on two UND national championship teams (1980 and 1982) and three WCHA championship teams (1979, 1980, 1982). He was UND's team captain his senior season (1981-82).

Eades played in 144 games for the Sioux, scoring 85 goals and 79 assists for 164 points. His 85 career goals are tied for ninth on the all-time Sioux list. UND compiled a 117-47-3 record during Eades four years of college. After his college playing career, Eades played professional hockey for two seasons in the St. Louis Blues organization.

At Warroad, Eades led his team to seven Section 8 championships and two state runnerup finishes in addition to the three state championships. He was the 1996 Minnesota State High School Coach of the Year and a three-time Section 8 Coach of the Year.

Prior to taking over at Warroad, Eades spent two seasons as general manager and coach of the Dubuque Fighting Saints of the United States Hockey League. The Saints qualified for the national junior tournament both seasons under Eades and were the 1993 national junior champions. At Dubuque, Eades posted an overall win/loss record of 86-46-7 (.647).

Eades' family includes his wife, Dana, and his children, Alexandra (16), Edward (13) and Erica (11).

THE CARY EADES FILE

Birthdate

- Oct. 29, 1959
- Hometown
- Burnaby, British Columbia

Education

- Bachelor's Degree: Physical Education (UND '84)
- Master's Degree: Education (UND '86)

Family

- Wife, Dana;
- daughters, Alexandra (16) & Erica (11); son, Edward (13)


Coaching

- 2006-present Associate Head Coach University of North Dakota
- 2005-06 Assistant Head Coach University of North Dakota
- 1993-04 Head Coach Warroad (Minn.) High School
- 1991-93 General Manager/Head Coach
- Dubuque (USHL)
- 1984-91 Assistant Coach University of North Dakota

Playing Career

- 1982-84 Salt Lake City (CHL), Montana (CHL)
- 1978-82 University of North Dakota

Notable: Played on two UND NCAA championship teams, team captain of 1982 team; played on one CHL championship team and two BCJHL championship teams; coached Warroad HS to three state championships.



A standout forward on two of UND's NCAA championship teams, Cary Eades is in his 12th season as a member of the Sioux coaching staff.



DANE JACKSON

Assistant Head Coach

Years at UND: 4th season Hometown: Burnaby, British Columbia Alma Mater: North Dakota (1984)

Dane Jackson is in his fourth season as an assistant coach on the UND men's hockey coaching staff.

His responsibilities include working with the team's penalty killing units. Last season, seven different Sioux skaters notched at least one shorthanded goal as UND finished second in the WCHA with eight shorthanded goals.

Jackson joined UND in 2006 after serving as head coach and player personnel director for the Adirondack Frostbite of the United Hockey League.

Adirondack went 25-12-3 under Jackson and finished in the league's top five in both the penalty kill and power play.

Prior to coaching at Adirondack, Jackson spent two seasons as an assistant coach for the American Hockey League's Manchester Monarchs. The Monarchs posted 102- and 109-point seasons during Jackson's two seasons there.

Jackson, a native of Castlegar, British Columbia, played for the Fighting Sioux from 1988-92.

During Jackson's UND playing career, he scored 103 points (59 goals, 44 assists) in 150 career games and served as an alternate captain as a senior.

After finishing his UND career, Jackson went on to an 11-year professional playing career in the AHL, that included stints in the NHL during four seasons. Jackson played in the NHL for the Vancouver Canucks, Buffalo Sabres and New York Islanders, recording 18 points (12 goals, six assists) in 45 career games. He added another 449 points in 716 career AHL games.

Jackson was a captain five times during his professional playing career and won community service awards in two separate cities (Syracuse, N.Y. and Hamilton, Ontario) and was honored with the Rochester Americans' Leadership and Dedication Award in 2000-01.

Jackson graduated from UND in 1992 with a bachelor's degree in business administration. He was a WCHA All-Academic selection in 1989-90 and in 1988-89 was honored with UND's Tom Hoghaug Memorial Scholarship, which is given annually to a freshman hockey player who has demonstrated initiative, character and a sense of responsibility.

Jackson and his wife, Carrie, have three children: son Dillon (5) and twin daughters Dallas and Lila (11/2).

THE DANE JACKSON FILE

Birthdate

- May 17, 1970
- Hometown
- Castlegar, British Columbia

Education

Bachelor's Degree: Business Administration (UND '92)

Family

- Wife, Carrie;
- son, Dillon (5); daughters, Dallas (11/2) & Lila (11/2)

Coaching

- 2006-present Assistant Head Coach University of North Dakota
- Jan. 2005 May 2005 Head Coach Adirondack (UHL)
- 2003-05 Assistant Coach Manchester (AHL)

NHL Playing Career

- 1997-98 New York Islanders
- 1995-96 Buffalo Sabres
- 1993-95 Vancouver Canucks

AHL Playing Career

- 2001-03 Manchester Monarchs
- 1999-01 Rochester Americans
- 1998-99 Lowell Lock Monsters
- 1995-98 Rochester Americans
- 1994-95 Syracuse Crunch
- 1992-94 Hamilton Canucks
- 1988-92 University of North Dakota

Notable: Selected in the third round (44th overall) by the Vancouver Canucks in the 1988 NHL Entry Draft; five-time team captain in AHL; one-time AHL All-Star.; played on 1996 Calder Cup champions.



Dane Jackson, a team captain at virtually every stop during his playing career, is in his fourth season as an assistant coach with the Fighting Sioux.

SUPPORT STAFF



SCOTT KOBERINSKI Volunteer Assistant Coach

Years at UND: 5th season

Hometown: North Battleford, Saskatchewan

Alma Mater: North Dakota (1989)

Scott Koberinski is in his fifth season as UND's volunteer assistant coach.

Koberinski works as the hockey coordinator for the Grand Forks Park District.


A native of North Battleford, Saskatchewan, Koberinski was a four-year letterwinner for the Fighting Sioux from 1985-89 and was a sophomore on UND's 1987 national championship team. He set career highs that season in points (46), goals (19) and assists (27).

Koberinski is tied for 36th on UND's all-time scoring list with 136 points (48 goals, 88 assists) in 160 career games.

After his UND career, Koberinski played for three seasons with the Swindon Wildcats of the British Hockey League and one year with the Fargo-Moorhead Express of the American Hockey Association.

He was head coach of Waterloo in the USHL from 1999-2002.

Koberinski and his wife, Debbie, have two daughters, Taylor (16) and Riley (12).



PAT SWANSON Hockey Operations Manager

Years at UND: 5th season Hometown: Detroit Lakes, Minn.

Alma Mater: North Dakota (2002)

Pat Swanson is in his fifth season as UND's hockey operations manager. Swanson oversees all team travel and equipment needs.

Swanson is a 2002 graduate of UND with a bachelor's degree in business management. From 1998 to 2002 he was a student manager with the UND men's hockev team.

After graduating from UND, Swanson was the head equipment manager for the Rockford IceHogs (United Hockey League) in 2002-03 and with the Cincinnati Mighty Ducks (American Hockey League) in 2003-2004.

While with Cincinnati, Swanson worked the NHL rookie and pro training camp for the NHL's Anaheim Mighty Ducks.

Swanson and his wife, Amy, were married in May of 2009.




DR. GREG GREEK Team Physician

Years at UND: 18th season Hometown: Mohall, N.D. Alma Mater: North Dakota

Dr. Greg Greek is in his 18th year as the UND team physician for the men's hockey team. Greek is also in his 17th year as a faculty member for the UND Family Practice Center, where he has served as program director for the past three years.

A native of Mohall, N.D., Greek received a bachelor's degree in medical technology from UND and also a master's in microbiology and medical doctorate degree from UND. He did his residency in family practice at UND and also has a certificate of equivalency in sports medicine.

Greek and his wife, Colette, have four children: Mike (30), Katy (28), Kristen (26) and Matt (21).



Years at UND: 15th season Hometown: Warren, Minn. Alma Mater: North Dakota (1992)

Mark Poolman, ATC, is in his 15th season as the athletic trainer for the Sioux hockey program.

Poolman is a 1992 graduate of UND with bachelor degrees in physical education and athletic training. Poolman completed his master's degree in exercise physiology at UND in 1997.

A native of Warren, Minn., Poolman was a three-year letterwinner on the gridiron and served as UND team captain during his senior season. He was also a first-team all-North Central Conference wide receiver for the Fighting Sioux in 1988. Poolman ranks 10th on UND's career regular season receptions list.

Poolman and his wife, LeAnne, have three sons: Tucker (16), Colton (14) and Mason (7).



Cheryl Gilbertson is in her ninth year as the administrative assistant in the Fighting Sioux men's hockey office. Her office is located in Ralph Engelstad Arena.

Gilbertson is a Grand Forks, N.D., native and a graduate of Grand Forks Central High School. She attended UND and is a graduate of a business college.

Gilbertson's family includes her husband, Ron, and their two sons, Paul and Chad.



Makoto Tsuchiya is in his fourth season as UND's team video coordinator. Tsuchiya has worked since 1995 for UND's Division of Sports Medicine, where he is an assistant professor/instructional technology coordinator/ assistant athletic trainer.

Tsuchiya previously worked at Northeastern University (1990-1994) as an assistant professor and clinical coordinator for athletic training. He has also worked as head athletic trainer at Hampden-Sydney College (1988-1990) and Salem College (1985-88) and an assistant trainer at Kansas State (1985).

Tsuchiya received a bachelor's degree in physical education with an emphasis in athletic training from West Virginia University in 1984. He received a master's degree in exercise physiology from West Virginia in 1986.



2009-10 SEASON PREVIEW

40
42
57
62

by

TOEWS

XTALL

TRUPP

OIT

45

2009-10 SEASON OUTLOOK



The Fighting Sioux men's hockey team enters the 2009-10 season with one eye on defending its MacNaughton Cup as WCHA champion and the other on a fifth NCAA Frozen Four berth in the past six seasons.

However, before either of those goals can come to fruition, one key question must be answered: Who will fill the shoes of UND's eight graduated seniors?

Replacing a senior class is hardly exclusive to UND. It is a fact of life for every team in the nation. But head coach Dave Hakstol is replacing more than just goals and assists; he is replacing a group of young men that won 105 games and advanced to three Frozen Fours, often relying more on savvy than skill.

"I think that is the big challenge for us," said Hakstol. "The outgoing class brought a lot of different things to the table, a lot of intangibles that helped win hockey games. The experience those guys brought to our team was invaluable.

"How quickly our sophomores and juniors can step up into those leadership roles is the big question we have to answer."

The 2009-10 Sioux will not be lacking in talent. Fifteen National Hockey League draft picks dot the roster, one that includes 15 returning letterwinners. UND also welcomes an incoming class of 10 freshmen, including last season's Alberta Junior Hockey League rookie of the year and United States Hockey League playoff most valuable player.

"As young as we are," Hakstol said, "I think we have a great mix of energy and excitement that youth brings, combined with great experience and character in our returning players. "This is a team that I'm very excited about. We're looking forward to getting into the process of building the team throughout the year."

BETWEEN THE PIPES

After an early transition period as a freshman, **Brad Eidsness** (Chestermere, Alberta) quickly established himself as one of the top goaltenders in the WCHA, leading the conference in victories and narrowly missing out on the league's goaltending title. He also became college hockey's "iron man," starting the final 33 games of the season.

"I thought he handled everything in a very professional way," Hakstol said. "Brad has proven he can play a lot of minutes at this level. His challenge is to elevate his game from his freshman year consistently throughout the season."

Although Eidsness thrived with a heavy workload, earning all-conference and allrookie honors, Hakstol sees freshman **Aaron Dell** (Airdrie, Alberta) easing Eidsness' burden.

"I'm sure first and foremost on Aaron's mind is to take some of those minutes and challenge for the No. 1 job," Hakstol said.

"We brought Aaron here for a reason. Depending on the transition period, I think he's capable of pushing for minutes every week."

Freshman **Tate Maris** (Denver, Colo.) was added to the team late in the summer and will complement Eidsness and Dell.



Brad Eidsness was named to the All-WCHA third team and the WCHA All-Rookie team after leading the conference in victories as a freshman.



All-American and WCHA Defensive Player of the Year Chay Genoway will captain the Sioux in 2009-10.

ON THE BLUELINE

The Sioux return five defensemen from last season in senior **Chay Genoway** (Morden, Manitoba), juniors **Derrick LaPoint** (Eau Claire, Wis.) and **Jake Marto** (Grand Forks, N.D.) and sophomores **Ben Blood** (Plymouth, Minn.) and **Corey Fienhage** (Apple Valley, Minn.).

Genoway was the group's workhorse, anchoring UND's power-play and penalty kill units while regularly logging the most minutes on the squad. One of the top offensive defensemen in the country, he also collected a career-high 32 points.


After a season in which he was named a second team All-American and the WCHA Defensive Player of the Year, Genoway will wear the captain's "C" in 2009-10.

"Chay is not only one of the most dynamic players in the country," Hakstol said, "he's also one of the most competitive.

"That should serve us well in the leadership role he'll play."

Marto broke out as a top WCHA defenseman last season, particularly down the stretch, picking up all of his career-high 17 points over the final 29 games.

"Jake seems to be the guy on our blueline who doesn't garner a lot of attention," Hakstol said. "But he is very well-respected as a leader off the ice and his value on the ice in all situations does not go unnoticed by his teammates."



Junior Derrick LaPoint returns as one of UND's top defensemen and penalty killers.

LaPoint emerged as a reliable defenseman as a sophomore last season and had cemented himself as one of UND's top penalty killers.

A season-ending injury suffered in February derailed LaPoint's season, but Hakstol expects him to pick up right where he left off.

"Derrick is the ultimate defenseman in terms of efficiency in all areas of the game," Hakstol said. "He also possesses one of the best sticks in college hockey."

Much like teammates Marto and LaPoint, Blood showed marked improvement as the season went on and ended up leading the Sioux with a +11 plus/minus rating, a number that also paced all WCHA rookie defensemen.

"Ben is ready to be a top-3, top-4 defenseman for us and that's what we expect out of him," Hakstol said of the 6-4, 220-pound Blood.

"We expect him to be a physical leader, a leader in all defensive situations and bring a real tone and poise to our blueline."

Fienhage saw limited playing time amidst a veteran defensive corps, but Hakstol believes the 6-3, 215-pound Fienhage is not only ready, but hungry to step into a significant role.

New to the fold are three talented freshmen in **Joe Gleason** (Edina, Minn.), **Andrew MacWilliam** (Calgary, Alberta) and **Ryan Hill** (Hermantown, Minn.), each of whom brings a different skill set to the table.

Gleason, according to Hakstol, possesses "some of the best skating ability of any defenseman coming into the league this year." MacWilliam, who checks in at 6-foot-2 and 213 pounds, plays with an edge and a physical presence.

Hill is a solid defensive defenseman who is constantly pushing himself to improve and brings what Hakstol describes as a "great level of character" to the locker room.

With five returning veterans and three talented freshmen, Hakstol likes his blend on the blueline.

"We have a couple of offensive guys that can bring the puck and bring a real skill level offensively," Hakstol said, "and we have a bunch of guys that bring size and physicality.

"What I'm looking for out of the big guys is a higher level of physicality. We need to be tougher to play against and we need more of a mean streak."

UP FRONT

UND relied on a balanced scoring attack in 2008-09, with 13 players scoring at least 17 points. With the graduation of scoring leader and 2007 Hobey Baker Award winner Ryan Duncan, the scoring-by-committee approach will again be front and center.

"We have a lot of people to do that (provide scoring) and who will get the opportunity," Hakstol said.

One player UND will lean heavily on is senior assistant captain **Chris VandeVelde** (Moorhead Minn.), who elected to return for a final season despite the opportunity to begin his professional career with the NHL's Edmonton Oilers.



Senior forward Chris VandeVelde is UND's top returning scorer after reaching career highs in goals (18) and points (35).



Big things are expected from sophomore Ben Blood, who led UND in plus/minus as a freshman.

The 6-2, 207-pound VandeVelde is poised for a dominant season after scoring a career-high 18 goals and 35 points last season.

"Chris is one of, if not the top, power forwards in the country," Hakstol said. "Chris is coming back with some real goals individually and team-wise and I expect to see No. 29 being driven toward those goals."

Hakstol added that VandeVelde often turned in dominant late-season performances despite playing with a significant injury over the final six weeks of the season.

"Through some tough physical times, he grew an awful lot as a player down the stretch," Hakstol said. "I see a young man who wants to solidify himself not only in the WCHA, but at a national level.

"The sky is the limit for Chris."

To aid VandeVelde in the scoring effort, Hakstol cites the likes of juniors **Evan Trupp** (Anchorage, Alaska) and **Brad Malone** (Miramichi, New Brunswick), along with sophomores **Jason Gregoire** (Winnipeg, Manitoba), **Brett Hextall** (Manhattan Beach, Calif.) and **David Toews** (Winnipeg, Manitoba) as players capable of elevating their offensive games.

Trupp scored a career-high 20 points last season and has shown flashes of being a game-breaker.

"Evan can be one of the most dynamic players in the country," Hakstol said. "He needs to stay healthy and raise his consistency level. If he does that, he'll be a high-impact player in the





Junior forward Evan Trupp will be expected to be a significant offensive contributor in 2009-10.

WCHA this year."

The 6-2, 210-pound Malone spent the bulk of his first two seasons developing as a reliable two-way forward in a checking role. After a strong showing in the playoffs last season, Hakstol says this may be Malone's "breakout year."

"Now it's time for his natural ability, his hockey sense, his playmaking and goal-scoring ability (to emerge)," Hakstol said. "You're going to see Brad burst onto the scene in the WCHA."

Gregoire quietly put together one of the top freshman seasons in the country last year, establishing himself as a strong three-zone player.

"There are very few weaknesses to Jason's game," Hakstol said. "He's able to do everything well. He seems to go about his business in a quiet way but at the end of the night he's had a big impact on the game."

It didn't take long for Hextall to take his place as a fan favorite, one who is equally adept at irritating the opponent as he is scoring or setting up a key goal. He finished his freshman campaign with 12 goals and 91 penalty minutes.

"Brett is a skilled player who is extremely difficult to play against," Hakstol said. "He is highly competitive and hates to lose, but his game is truly mature beyond his years."

Toews, according to Hakstol, has the tools to be an offensive contributor after an upand-down freshman campaign that included injury and inconsistency. "David is a player who we foresee stepping into a large role for us," Hakstol said. "He is coming off of a real good summer."

Also returning is senior assistant captain **Darcy Zajac** (Winnipeg, Manitoba), arguably one of the most underrated players in the conference.

A top penalty killer and faceoff man, Zajac is UND's active leader in games played (125) and the Sioux have never lost when he scores a goal (13-0-2).

"The consummate professional," Hakstol said. "Darcy is a guy that will provide tremendous leadership. As a senior, I expect him to have his best offensive season, all the while continuing to be one of the top two-way forwards in the WCHA."

Junior **Brent Davidson** (Morden, Manitoba) and sophomore **Mario Lamoureux** (Grand Forks, N.D.) both emerged as valuable role players in 2008-09 and will push for increased playing time.

Hakstol describes Lamoureux as "a pit bull" on the ice who will provide whatever the team needs. Davidson, according to Hakstol, has "proven what Sioux hockey is all about" and is on the brink of a breakthrough season.

Five highly-decorated freshman forwards will also be in the hunt for significant minutes this season: **Brett Bruneteau** (Omaha, Neb.), **Michael Cichy** (New Hartford, Conn.), **Corban Knight** (High River, Alberta), **Danny Kristo** (Eden Prairie, Minn.) and **Carter Rowney** (Sexsmith, Alberta).



Sophomore forward Mario Lamoureux had three goals and three assists in 24 games.

Cichy, Knight and Kristo are all described by Hakstol as "dynamic" and should be contributors sooner than later. Cichy was the USHL playoff MVP last season and Knight was named the rookie of the year in the AJHL. Kristo, according to Hakstol, is one of the "most exciting players coming into college hockey."

Not to be lost in the shuffle, Hakstol emphasizes, are Bruneteau and Rowney.

"Brett has the ability to be either a very good role player, as well as fill a skilled role if need be," Hakstol said.

"Carter is a complete, two-way forward," Hakstol said. "He has tremendous offensive ability and is extremely responsible defensively. We hope he can develop into a real two-way force for us."

THE SCHEDULE

In addition to the always-grueling WCHA schedule, UND faces another daunting non-conference schedule in 2009-10.

The Sioux will host the Subway Holiday Classic in Grand Forks Nov. 27-28, a tournament that will feature 2009 NCAA Frozen Four participants Bemidji State and Miami, as well as perennial national contender Ohio State.

UND will also compete in Notre Dame's Shillelagh Tournament Jan. 2-3, which also features Niagara and Colgate.

The Sioux will open the regular season Oct. 9-10 at home against Merrimack, and will travel to Cornell Jan. 22-23.

For Hakstol, putting together a strong nonconference schedule is key for three reasons.

"First, you always consider national positioning," Hakstol said. "This is a schedule, albeit a tough one, that gives us the opportunity to play a nice mix from different leagues around the country.

"Second, we want to play a strong enough schedule that it will challenge us to build and improve our team.

"Third, we have the best fans in college hockey. They sell our building out every night. We want to put a good product on the ice, including the opposition."

2009-10 ROSTER

NO	NAME (NHL rights)	POS.	YR.	HT.	WT.	S/C	BORN	HOMETOWN	PREVIOUS TEAM
2	Andrew MacWilliam (TOR)	D	Fr.	6-2	213	L	3/25/90	Calgary, Alberta	Camrose (AJHL)
3	Derrick LaPoint (FLA)**	D	Jr.	6-3	195	L	5/13/88	Eau Claire, Wis.	Green Bay (USHL)
4	Corey Fienhage (BUF)*	D	So.	6-3	215	R	5/04/90	Apple Valley, Minn.	Indiana (USHL)
5	Chay Genoway ***	D	Sr.	5-9	174	L	12/20/86	Morden, Manitoba	Vernon (BCHL)
7	Danny Kristo (MTL)	F	Fr.	5-11	180	R	6/18/90	Eden Prairie, Minn.	Omaha (USHL)
8	Michael Cichy (MTL)	F	Fr.	5-11	180	L	7/08/90	New Hartford, Conn.	Indiana (USHL)
9	Mario Lamoureux*	F	So.	5-9	187	L	6/18/88	Grand Forks, N.D.	Tri-City (USHL)
10	Corban Knight (FLA)	F	Fr.	6-1	180	R	9/10/90	High River, Alberta	Okotoks (AJHL)
11	Darcy Zajac***	F	Sr.	6-1	196	R	9/23/86	Winnipeg, Manitoba	Salmon Arm (BCHL)
13	Brett Bruneteau (WSH)	F	Fr.	5-10	186	L	1/02/89	Omaha, Neb.	Des Moines (USHL)
15	Brent Davidson**	F	Jr.	6-4	209	L	12/17/86	Morden, Manitoba	Neepawa (MJHL)
17	Jason Gregoire (NYI)*	F	So.	5-11	196	L	2/24/89	Winnipeg, Manitoba	Lincoln (USHL)
18	David Toews (NYI)*	F	So.	5-11	191	R	6/07/90	Winnipeg, Manitoba	Shattuck-St. Mary's
19	Evan Trupp**	F	Jr.	5-8	164	L	11/12/86	Anchorage, Alaska	Penticton (BCHL)
20	Joe Gleason (CHI)	D	Fr.	5-9	181	R	4/01/90	Edina, Minn.	Des Moines (USHL)
22	Brad Malone (COL)**	F	Jr.	6-2	210	L	5/20/89	Miramichi, New Brunswick	Sioux Falls (USHL)
24	Ben Blood (OTT)*	D	So.	6-4	220	L	3/15/89	Plymouth, Minn.	Indiana (USHL)
25	Jake Marto **	D	Jr.	5-11	172	L	8/11/86	Grand Forks, N.D.	Omaha (USHL)
26	Brett Hextall (PHO)*	F	So.	5-10	186	R	4/02/88	Manhattan Beach, Calif.	Penticton (BCHL)
27	Carter Rowney	F	Fr.	6-2	195	R	5/10/90	Sexsmith, Alberta	Grande Prairie (AJHL)
28	Ryan Hill	D	Fr.	6-3	192	L	4/19/88	Hermantown, Minn.	Sioux Falls (USHL)
29	Chris VandeVelde (EDM)***	F	Sr.	6-2	207	L	3/15/87	Moorhead, Minn.	Lincoln (USHL)
31	Brad Eidsness (BUF)*	G	So.	6-0	175	L	6/02/89	Chestermere, Alberta	Okotoks (AJHL)
32	Aaron Dell	G	Fr.	6-0	185	L	5/04/89	Airdrie, Alberta	Calgary (AJHL)
35	Tate Maris	G	Fr.	5-10	165	L	11/18/88	Denver, Colo.	Bozeman (NPHL)

* -- Indicates letters earned

STAFF

Head Coach	Dave Hakstol
Associate Head Coach	Cary Eades
Assistant Coach	Dane Jackson
Volunteer Assistant Coach	Scott Koberinski
Hockey Operations Manager	Pat Swanson
Athletic Trainer	Mark Poolman
Team Physician	Dr. Greg Greek
Video Coordinator	Makoto Tsuchiya
Administrative Assistant	Cheryl Gilbertson
Media Relations Director	Jayson Hajdu

PRONUNCIATION GUIDE

Bruneteau	BREW-nuh-toe
Cichy	SEE-chee
Eidsness	IDES-ness
Fienhage	fin-AH-ghee
Genoway	GHEN-o-way
Gregoire	greg-WAHR
Lamoureux, Mario	MAR-ee-oh LAM-er-oo
Rowney	RAU-knee
Toews	TAVES
VandeVelde	VAN-da-vel-dee

NHL DRAFT PICKS (Chronological)										
Player	Team	Year	Rd.	Pick						
Corban Knight	Florida	2009	5th	135th						
Michael Cichy	Montreal	2009	7th	199th						
Danny Kristo	Montreal	2008	2nd	56th						
David Toews	N.Y. Islanders	2008	3rd	66th						
Corey Fienhage	Buffalo	2008	5th	139th						
Brett Hextall	Phoenix	2008	6th	159th						
Andrew MacWilliam	Toronto	2008	7th	188th						
Joe Gleason	Chicago	2008	7th	192nd						
Jason Gregoire	N.Y. Islanders	2007	3rd	76th						
Brad Malone	Colorado	2007	4th	105th						
Brett Bruneteau	Washington	2007	4th	108th						
Ben Blood	Ottawa	2007	4th	120th						
Brad Eidsness	Buffalo	2007	5th	139th						
Derrick LaPoint	Florida	2006	4th	116th						
Chris VandeVelde	Edmonton	2005	4th	97th						

2009-10 ROSTER

THE SIOUX BY CLASS

Seniors (3)

- 5 Chay Genoway (D)
- 29 Chris VandeVelde (F)
- 11 Darcy Zajac (F)

Juniors (5)

- Brent Davidson (F) 15
- 3 Derrick LaPoint (D)
- 22 Brad Malone (F)
- 25 Jake Marto (D)
- 19 Evan Trupp (F)

Sophomores (7)

- Ben Blood (D) 24
- 31 Brad Eidsness (G)
- Corey Fienhage (D) 4
- 17 Jason Gregoire (F)
- Brett Hextall (F) 26
- 9 Mario Lamoureux (F)
- 18 David Toews (F)

Freshmen (10)

- 13 Brett Bruneteau (F)
- 8 Michael Cichy (F)
- 32 Aaron Dell (G)
- 20 Joe Gleason (D)
- Ryan Hill (D) 28
- 10 Corban Knight (F)
- 7 Danny Kristo (F)
- 2 Andrew MacWilliam (D)
- 35 Tate Maris (G)
- 27 Carter Rowney (F)

THE SIOUX BY POSITION

Forwards (13)

- 7 Danny Kristo
- Michael Cichy 8
- 9 Mario Lamoureux
- Corban Knight 10
- Darcy Zajac 11
- **Brett Bruneteau** 13
- 15 **Brent Davidson**
- 17 Jason Gregoire
- **David Toews** 18
- Evan Trupp 19
- **Brad Malone** 22 26 Brett Hextall
- **Carter Rowney** 27
- Chris VandeVelde 29
- Defensemen (8)
- 2 Andrew MacWilliam
- Derrick LaPoint 3
- 4 **Corey Fienhage**
- Chay Genoway 5
- 20 Joe Gleason
- Ben Blood 24
- Jake Marto 25
- Ryan Hill 28

Goalies (3)

Δ2

- 31 **Brad Eidsness**
- Aaron Dell 32
- 35 Tate Maris

THE SIOUX GEOGRAPHICALLY

Minnesota (6)

- Ben Blood (Plymouth) 24
- 4 Corey Fienhage (Apple Valley)
- 20 Joe Gleason (Edina)
- Ryan Hill (Hermantown) 28
- 7 Danny Kristo (Eden Prairie)
- 29 Chris VandeVelde (Moorhead)

Alberta (5)

- 32 Aaron Dell (Airdrie)
- 31 Brad Eidsness (Chestermere)
- 10 Corban Knight (High River)
- 2 Andrew MacWilliam (Calgary)
- 27 Carter Rowney (Sexsmith)

Manitoba (5)

- 15 Brent Davidson (Morden)
- Chay Genoway (Morden) 5
- 17 Jason Gregoire (Winnipeg)
- 18 David Toews (Winnipeg)
- 11 Darcy Zajac (Winnipeg)

North Dakota (2)

- 9 Mario Lamoureux (Grand Forks)
- 25 Jake Marto (Grand Forks)

Alaska (1)

19 Evan Trupp (Anchorage)

California (1)

26 Brett Hextall (Manhattan Beach)

Colorado (1)

35 Tate Maris (Denver)

Connecticut (1)

8 Michael Cichy (New Hartford)

Nebraska (1)

13 Brett Bruneteau (Omaha)

New Brunswick (1)

22 Brad Malone (Miramichi)

Wisconsin (1)

3 Derrick LaPoint (Eau Claire)

2009-10 UNIVERSITY OF NORTH DAKOTA MEN'S HOCKEY MEDIA GUIDE -

THE SIOUX BY LEAGUE

USHL (13)

4

7

8

9

13

17

20

22

24

25

28

29

2

27

31

5

11

19

26

AJHL (5)

BCHL (4)

MJHL(1)

NPHL(1)

Prep School (1)

3 Derrick LaPoint (Green Bay) Corey Fienhage (Indiana)

Danny Kristo (Omaha)

Michael Cichy (Indiana)

Jason Gregoire (Lincoln)

Joe Gleason (Des Moines)

Brad Malone (Sioux Falls)

Chris VandeVelde (Lincoln)

Andrew MacWilliam (Camrose)

Carter Rowney (Grande Prairie)

Ben Blood (Indiana)

Jake Marto (Omaha)

Ryan Hill (Sioux Falls)

10 Corban Knight (Okotoks)

32 Aaron Dell (Calgary)

Brad Eidsness (Okotoks)

Chay Genoway (Vernon)

Evan Trupp (Penticton)

Brett Hextall (Penticton)

15 Brent Davidson (Neepawa)

18 David Toews (Shattuck-St. Mary's)

35 Tate Maris (Bozeman)

Darcy Zajac (Salmon Arm)

Mario Lamoureux (Tri-City)

Brett Bruneteau (Des Moines)





BEN BLOOD Defenseman

Year: Sophomore Height: 6-4 Weight: 220 Shoots: Left Hometown: Plymouth, Minn. Previous Team: Indiana (USHL) NHL Rights: Ottawa (2007, 4th round) Major: Undeclared

2008-09 (Freshman): Named UND's Most Improved Player ... Appeared in 31 games and topped all WCHA rookie defensemen with a +11 plus/ minus rating ... Also led the Sioux in plus/minus ... Collected his first collegiate point with an assist against Michigan Tech in the opening round of the WCHA playoffs (March 13) ... Made his collegiate debut in the season opener at No. 9 Boston University (Oct. 10) at the Ice Breaker Invitational ... Earned first letter.

Before UND: Drafted by the Ottawa Senators in the fourth round (120th overall) of the 2007 NHL Entry Draft ... A 2007 graduate of Shattuck-St. Mary's ... Split the 2007-08 season with Des Moines and Indiana of the USHL ... Played 11 games in Des Moines and collected seven assists before being traded to Indiana ... Scored 10 goals and added six assists in 46 games with Indiana ... Spent the 2006-07 season at Shattuck-St. Mary's and won a national championship ... Recorded 36 points (11g, 23a) and 144 penalty minutes in 63 games as a senior ... Appeared in 73 games for Shattuck-St. Mary's in 2005-06 and notched 25 points (3g, 22a).

Personal: Undecided on a major ... Son of Mike and Carol Blood.



Career Statistics

+/-
+11
+11
+/-
+7
+7

Career Game Highs

Goals: None Assists: 1 3/13/09 vs Mi

Assists: 1, 3/13/09 vs. Michigan Tech (WCHA Playoffs) Points: 1, 3/13/09 vs. Michigan Tech (WCHA Playoffs) Plus/Minus: +3, 3/13/09 vs. Michigan Tech (WCHA Playoffs) Longest Point Streak: None

Career Firsts

Game: 10/10/08 at Boston University (Ice Breaker Invitational) Goal: n/a Assist: 3/13/09 vs. Michigan Tech (WCHA Playoffs)



BRENT DAVIDSON

Year: Junior Height: 6-4 Weight: 209 Shoots: Left Hometown: Morden, Manitoba Previous Team: Neepawa (MJHL) NHL Rights: Free Agent Major: Entrepreneurship

2008-09 (Sophomore): Named to All-WCHA Academic team ... Appeared in games and scored two goals, personal highs in both ... Scored his first career goal – the game-winning – in a 3-1 win at then-top-ranked Colorado College (Nov. 7) ... Also scored in a 5-0 win at Michigan Tech (Jan. 17) ... Earned second letter.

2007-08 (Freshman): Named UND's Most Improved Player ... Appeared in five games ... Made his collegiate debut on Nov. 30 at Denver ... Earned first letter.

Before UND: Played the previous three seasons in the Manitoba Junior Hockey League (MJHL), tallying 145 points (55g, 90a) in 172 games ... Spent his first year-and-a-half with the Winnipeg Saints before getting traded to the Neepawa Natives in November 2005 ... Led Neepawa in scoring in 2006-07 with 79 points (36 goals, 43 assists) in the regular season ... Scored 22 PPG that season ... Had 15 points (6g, 9a) in 13 playoff games in 2006-07 ... Played in his first MJHL All-Star Game as a member of the Sher-Wood Division ... A 2004 graduate of Morden Collegiate Institute (MCI) in Morden, Manitoba ... Also played golf, badminton and basketball in high school and was on the Honor Roll his last two years.

Personal: Majoring in entrepreneurship ...Son of Larry and Heather Davidson.



Career Statistics

Overall									
Year	GP	G	Α	PTS	PEN	PP	SH	GW	+/-
2007-08	5	0	0	0	2/4	0	0	0	E
2008-09	10	2	0	2	1/10	0	0	1	+2
Totals	15	2	0	2	3/18	0	0	1	+2
WCHA									
Year	GP	G	Α	PTS	PEN	PP	SH	GW	+/-
2007-08	4	0	0	0	2/4	0	0	0	Е
2008-09	5	2	0	2	0/0	0	0	1	+1
Totals	9	2	0	2	2/4	0	0	1	+1

Career Game Highs

Goals: 1 (2x). Most recent 1/17/09 at Michigan Tech Assists: None Points: 1 (2x). Most recent 1/17/09 at Michigan Tech Longest Point Streak: None Plus/Minus: +1 (3x). Most recent 1/17/09 at Michigan Tech

Career Firsts

Game: 11/30/07 at Denver Goal: 11/07/08 at Colorado College Assist: None



BRAD EIDSNESS Goalie

Year: Sophomore Height: 6-0 Weight: 175 Catches: Left Hometown: Chestermere, Alberta Previous Team: Okotoks (AJHL) NHL Rights: Buffalo (2007, 5th round) Major: Entrepreneurship

Enters the season having started 33 consecutive games, the third-longest streak in school history behind Jean-Philippe Lamoureux (55) and Al Finkelstein (40) ...Ranks fifth in UND history in career save percentage (.906) and sixth in goals against average (2.56).

2008-09 (Freshman): Named to All-WCHA third team and All-WCHA rookie team ... A two-time Hockey Commissioner's Association Rookie of the Month honorable mention (Dec., Feb.) ... Named UND's Male Rookie of the Year (all sports) ... Also earned team rookie of the year honors ... Earned WCHA Rookie of the Week honors a league-leading three times (Nov. 18, Dec. 9 and Feb. 17) ... Led the WCHA in wins (24), winning percentage (.650) and conference winning percentage (.731) ... Joined Ed Belfour (1986-87) and Karl Goehring (1998) as the only freshman goaltenders in UND history to win 20 games ... Only Belfour (29) won more as a Sioux freshman ... Set UND freshman records for consecutive appearances (40) and consecutive starts (34) ... Both streaks remain intact heading into the 2009-10 season ... Appeared in 41 total games, one shy of the school record set by Jean-Philippe Lamoureux in 2007-08 ... His 24 wins rank fourth all-time in UND singleseason history ... His 2.56 goals against average is the eighth-best in school history by a freshman and his .906 save percentage ranks ninth ... Became just the fourth goalie in UND history to record at least 1,000 saves in a season ... Finished second in the WCHA goals against average race (conference games) by .0002 ... His conference mark of 2.3934 was second only to Minnesota Duluth's Alex Stalock (2.3932) ... Recorded his first career shutout with 14 saves in a 5-0 win at Michigan Tech (Jan. 17) ... Made a season-high 39 saves in a 10-1 win at Harvard (Dec. 5) ... Earned first letter.

Before UND: Drafted by the Buffalo Sabres in the fifth round (139th overall) of the 2007 NHL Entry Draft ... A 2007 graduate of Holy Trinity Academy ... Spent the previous three seasons with the Okotoks Oilers of the AJHL ... Named the 2008 AJHL Most Valuable Player after leading the league in wins (29) and save percentage (.933) ... His .933 save percentage tied the AJHL single-season record ... Went 29-4-4 with a 2.12 goals against average ... Named to the 2008 AJHL All-League team and participated in the 2008 Rogers AJHL All-Star game ... Received the 2008 Enerflex AJHL Scholarship ... Appeared in 48 games in 2006-07 and went 24-18-2 with a 2.87 goals against average and .904 save percentage ... Led the Oilers to the AJHL semifinals that year with a 2.87 goals against average and .907 save percentage in 16 playoff games ... Named to the 2007 CJAHL West Prospect team ... Represented Canada and captured the gold medal at the 2007 World Junior A Challenge in November as a member of Team Canada West.

Personal: Majoring in entrepreneurship ... Son of Bryce and Karen Eidsness.



Career Statistics

Overall								
Year	GP	MIN	GA	GAA	SVS	SV%	SO	W-L-T
2008-09	41	2441:11	104	2.56	1001	.906	1	24-12-4
Totals	41	2441:11	104	2.56	1001	.906	1	24-12-4
WCHA								
Year	GP	MIN	GA	GAA	SVS	SV%	SO	W-L-T
2008-09	27	1604:24	64	2.39	640	.909	1	17-5-4
Totals	27	1604:24	64	2.39	640	.909	1	17-5-4

Career Game Highs

Goals Allowed (Fewest): 0, 1/17/09 at Michigan Tech (14 saves) Most Saves: 39, 12/05/08 at Harvard

Most Minutes: 65:00 (4x). Most recent 2/28/09 vs. Colorado College Winning Streak: 5 games, 1/03/09 at Bemidji State to 1/23/09 vs. Denver Unbeaten Streak: 9 games (8-0-1), 1/31/09 at St. Cloud State to 3/06/09 at Wisconsin

Career Firsts

Game: 11/17/06 at Alaska Anchorage Win: 2/24/08 vs. Bemidji State Shutout: 2/24/08 vs. Bemidji State





COREY FIENHAGE Defenseman

Year: Sophomore Height: 6-3 Weight: 215 Shoots: Right Hometown: Apple Valley, Minn. Previous Team: Eastview High School NHL Rights: Buffalo (2008, 3rd round) Major: Management

2008-09 (Freshman): Appeared in nine games ... Made his collegiate debut against Massachusetts at the Ice Breaker Invitational (Oct. 11) ... Collected his first career point with an assist at Harvard (Dec. 5) ... Earned his first letter.

Before UND: Drafted by the Buffalo Sabres in the third round (81st overall) of the 2008 NHL Entry Draft ... A 2008 graduate of Eastview High School ... A Minnesota Mr. Hockey finalist for Eastview in 2007-08 after notching 16 points (6g, 10a) and 87 penalty minutes in 26 games ... A three-year all-conference performer who was a two-time team captain ... Finished the 2007-08 season with Indiana of the USHL ... Had a goal and two assists and 12 penalty minutes in 12 games ... An all-conference honorable mention in football as a prep.

Personal: Majoring in management ... Son of Mike and Billie Fienhage.



Career Statistics

Overall									
Year	GP	G	Α	PTS	PEN	PP	SH	GW	+/-
2008-09	9	0	1	1	10/28	0	0	0	-4
Totals	9	0	1	1	10/28	0	0	0	-4
WCHA									
Year	GP	G	Α	PTS	PEN	PP	SH	GW	+/-
2008-09	5	0	0	0	5/10	0	0	0	-4
Totals	5	0	0	0	5/10	0	0	0	-4

Career Game Highs

Goals: None Assists: 1, 12/05/08 at Harvard Points: 1, 12/05/08 at Harvard Plus/Minus: +1, 12/06/08 at Harvard Longest Point Streak: None

Career Firsts

Game: 10/11/08 vs. Massachuesetts (Ice Breaker Invitational, Boston) Goal: n/a Assist: 12/05/08 at Harvard



CHAY GENOWAY Defenseman

Year: Senior Height: 5-9 Weight: 174 Shoots: Left Hometown: Morden, Manitoba Previous Team: Vernon (BCHL) NHL Rights: Free Agent Major: Management

Leads all active WCHA defensemen in scoring with 80 career points.

2008-09 (Junior): Earned AHCA All-America second team honors ... Also named to the All-College Hockey News second team for the second straight year ... Named WCHA Defensive Player of the Year and earned All-WCHA first team honors ... Selected to ESPN the Magazine Academic All-America third team to join Karl Goehring (2001, 2000) as the only Academic All-Americans in Sioux hockey history ... Named a WCHA Scholar-Athlete for the second straight year and was also named to second straight All-WCHA Academic team ... Received UND's Cliff "Fido" Purpur Award given to the player who demonstrates hard work, determination and being a creator of excitement on the ice ... Also received UND's Archie Krum Memorial Scholarship for the second straight year, given to the player who demonstrates leadership qualities, high academic standards and athletic excellence ... Notched career highs in points (32) and assists (29) ... Tied for 12th nationally in points per game among defensemen (0.78) and ranked 24th overall in assists per game (0.71) ... Tied for sixth in the WCHA in assists and ranked sixth in points among defensemen ... Enjoyed a four-assist, five-point game in a 7-3 win over No. 12 Cornell (Nov. 28), career highs in both ... Also scored the game-winning goal in that game ... His five-point game was the first by a Sioux defenseman since Travis Roche recorded six on Nov. 10, 2000 against Minnesota ... Matched his career-long point streak when he reached the scoresheet in six straight games from Nov. 21 to Dec. 6 ... Amassed two goals and nine assists during that stretch ... Recorded seven multi-point games ... Scored or assisted on seven game-winning goals (2g, 5a), second-most on the team ... Scored the overtime winner in 2-1 win at Alaska Anchorage (Feb. 20) ... Earned third letter.

2007-08 (Sophomore): Named to All-College Hockey News second team ... Earned All-WCHA second team honors ... Named to NCAA Midwest Regional all-tournament team ... Co-recipient of UND's Archie Krum Memorial Scholarship for leadership qualities, high academic standards and athletic excellence ... Received WCHA Scholar-Athlete Award ... Named to All-WCHA Academic team ... Named WCHA Defensive Player of the Week on Feb. 19 ... Appeared in 38 games and led all Sioux defensemen in points (29), goals (eight), power-play goals (four), game-winning goals (three) and shorthanded goals (one) ... His three-game winners tied the single-season record by a Sioux defenseman ... Ranked fourth overall in team scoring ... Tied for the team lead among rearguards with 21 assists ... Ranked third on the team with a +17 plus/minus rating ... Ranked second among all WCHA defensemen in scoring (all games) ... Tied for 18th in the overall league scoring race ... Tied for 10th in overall assists ... Tied for lead among WCHA defensemen in game-winning goals ... Scored 18 points (5g, 13a) during conference play to rank second in the WCHA ... Enjoyed six multi-point games, including a career-high three points (1g, 2a) against Princeton in the NCAA Midwest Region semifinal (March 29) ... Put together a career-long six-game scoring streak (3g, 4a) from Jan. 5 to Jan. 25 ... Enjoyed a three-game goal-scoring streak within that stretch ... Was a season-high +4 in a 6-2 win at St. Cloud State (Jan. 5) ... Earned second letter.

2006-07 (Freshman): Played in all 43 UND games ... Played 13 games at forward and 30 at defense ... Genoway's 13 games as a forward all came in UND's first 17 games; he played defense in each of UND's last 26 games, beginning Dec. 16 against Michigan Tech ... Had five goals and 14 assists for 19 points on the season ... Scored eight points (3g, 5a) as a forward and 11 points (2g, 9a) as a defenseman ... Had six multi-point games, including back-to-back two-point games in sweep at Minnesota State on Oct. 27-28 ... Scored first goal of career on Oct. 27 at Minnesota State ... Had three-game goal-scoring streak from Nov. 24-Dec. 8 ... Scored first game-winning goal in 7-2 win at St. Cloud State on March 3 ... Had a +13 plus/minus rating on the season ... Finished 12th in WCHA scoring in league games (0.50 points per game) among league rookies ... Named UND's Rookie of the Year... Received honorable mention by College Hockey News when it named its national all-rookie team ... Earned first letter.

Before UND: Spent the 2005-06 season playing for the Vernon Vipers of the BCHL ... Scored 17 goals and had 40 assists for 57 points in 66 games for Vernon ... A 2005 graduate of Shattuck-St. Mary's ... In his senior year of high school, he had 21 goals and 47 assists for 68 points in 68 games for Shattuck-St. Mary's ... Member of 2004-05 Shattuck-St. Mary's national midget championship team.

Personal: Majoring in management ... Son of Kathy Fisher and Bob Genoway ... Brother, Colby, played forward for the Fighting Sioux from 2002-05 and most recently played for the AHL's Manitoba Moose.



Career Statistics

Overall									
Year	GP	G	Α	PTS	PEN	PP	SH	GW	+/-
2006-07	43	5	14	19	17/42	3	0	1	+13
2007-08	38	8	21	29	19/46	4	1	3	+17
2008-09	42	3	29	32	23/46	1	0	2	+5
Totals	123	16	64	80	59/134	8	1	6	+35
WCHA									
Year	GP	G	Α	PTS	PEN	PP	SH	GW	+/-
Year 2006-07	GP 28	G 5	A 9	PTS 14	PEN 10/28	PP 3	SH 0	GW 1	+/- +6
		-						GW 1 2	-
2006-07	28	5	9	14	10/28	3	0	1	+6
2006-07 2007-08	28 23	5 5	9 13	14 18	10/28 12/32	3	0 0	1 2	+6 +14

Career Game Highs

Goals: 1 (16x). Most recent 2/20/09 at Alaska Anchorage

Assists: 4, 11/28/08 vs. Cornell

Points: 5 (1g, 4a), 11/28/08 vs. Cornell

Plus/Minus: +4, 1/05/08 at St. Cloud State

Longest Point Streak: 6 games (2x). Most recent (2g, 9a) 11/21/08 vs. Cornell to 12/06/08 at Harvard

Career Firsts

Game: 10/06/06 vs. Quinnipiac Goal: 10/27/06 at Minnesota State Assist: 10/27/06 at Minnesota State





JASON GREGOIRE

Year: Sophomore Height: 5-11 Weight: 196 Shoots: Left Hometown: Winnipeg, Manitoba Previous Team: Lincoln (USHL) NHL Rights: N.Y. Islanders (2007, 3rd round) Major: Undeclared

2008-09 (Freshman): Appeared in 42 games and led all Sioux freshmen with 29 points ... Tied for the team lead among rookies with 12 goals and three game-winning goals ... Ranked second among WCHA freshmen in game-winners, tied for fifth in goals and sixth in points ... All three of his game-winning goals came during conference play, tying him for second in the league (all players) ... His three-game winners tied for eighth in UND freshman single-season history ... Game-winners came against Wisconsin (Oct. 31), Minnesota (Jan. 9) and Minnesota State (Feb. 14) ... Named Hockey Commissioner's Association Rookie of the Month for January after collecting a team-leading six goals and 10 points in 10 games ... Named WCHA Rookie of the Week on Jan. 13 after a four-point weekend (3g, 1a) in a sweep of No. 3 Minnesota ... Scored twice, including the game-winner, in a 6-3 win in the first game of that series ... Scored first career shorthanded goal in 4-3 overtime win over Bemidji State (Jan. 3) ... Collected a career-high three assists in a 7-3 win over No. 12 Cornell (Nov. 28) ... Was also a +3 in that game ... Put together a season-long five-game point streak from Jan. 2 to Jan. 19, amassing five goals and three assists during that stretch ... Earned first letter.

Before UND: Drafted by the New York Islanders in the third round (76th overall) of the 2007 NHL Entry Draft ... A 2007 graduate of Vincent Massey Collegiate ... Spent the previous two seasons with the Lincoln Stars of the USHL ... Named the 2008 B2 Networks USHL Player of the Year and the CCM Forward of the Year ... Named to 2008 CCM All-USHL First Team ... Appeared in 54 games in 2007-08 and led Lincoln in points (69) and goals (37) ... His 37 goals rank as the second-highest single-season total in Lincoln history ... Added another three goals and nine assists in eight playoff games ... Appeared in the 2008 USHL Prospects/All-Star Game ... Scored 36 points (16g, 20a) in 32 games for Lincoln in 2006-07 before suffering a season-ending injury.

Personal: Undecided on a major ... Son of Norm and Lee Gregoire.



Career Statistics

Overall									
Year	GP	G	Α	PTS	PEN	PP	SH	GW	+/-
2008-09	42	12	17	29	14/28	5	1	3	+3
Totals	42	12	17	29	14/28	5	1	3	+3
WCHA									
Year	GP	G	Α	PTS	PEN	PP	SH	GW	+/-
2008-09	27	10	10	20	11/22	5	0	3	+1
Totals	27	10	10	20	11/22	5	0	3	+1

Career Game Highs

Goals: 2, 1/09/09 vs. Minnesota

Assists: 3, 11/28/08 vs. Cornell

Points: 3 (2x). Most recent (2g, 1a) 1/09/09 vs. Minnesota

Plus/Minus: +3 (2x). Most recent 3/13/09 vs. Michigan Tech (WCHA playoffs) **Longest Point Streak:** 5 games (5g, 3a), 1/02/09 at Bemidji State to 1/16/09 at Michigan Tech

Career Firsts

Game: 10/10/08 at Boston University (Ice Breaker Invitational, Boston) Goal: 10/31/08 vs. Wisconsin Assist: 10/18/08 at Minnesota State



BRETT HEXTALL

Year: Sophomore Height: 5-10 Weight: 186 Shoots: Right Hometown: Manhattan Beach, Calif. Previous Team: Penticton (BCHL) NHL Rights: Phoenix (2008, 6th round) Major: Entrepreneurship

First California product ever to play for the Fighting Sioux.

2008-09 (Freshman): Appeared in 42 games and tied for the team lead among freshmen with 12 goals ... Led all Sioux rookies with six power-play goals and tied for the freshman lead with three gamewinners ... His three-game winners tied for eighth in UND freshman single-season history ... Tied for third among WCHA freshmen in powerplay goals ... Tied for eighth in the WCHA rookie scoring race ... Finished ninth among WCHA freshmen with 19 points during league play ... Twice named WCHA Rookie of the Week ... Was honored on March 3 after a four-point weekend (3g, 1a) against No. 13 Colorado College ... Also honored Dec. 16 after a three-point weekend in a sweep over No. 17 St. Cloud State ... Scored his first career goal in a 3-1 win at No. 1 Colorado College (Nov. 7) ... Had been held without a point in his first six collegiate games prior to that goal ... Added a goal and an assist the next night for the first multi-point game of his career ... Scored the overtime winner against Bemidji State (Jan. 3) ... Also scored gamewinners against Alaska Anchorage (Feb. 15) and St. Cloud State (Dec. 13) ... Led the team with 91 penalty minutes ... Earned first letter.

Before UND: Drafted by the Phoenix Coyotes in the sixth round (159th overall) of the 2008 NHL Entry Draft ... A 2006 graduate of Northwood High School ... Spent the previous two seasons with the Penticton Vees of the BCHL ... Was the BCHL finalist for the 2008 RBC-Canadian Junior A Hockey League Player of the Year award ... Named Penticton's Most Inspirational Player and Fan Favorite ... Scored a team-leading 72 points (24g, 48a) in 54 games in 2007-08 and captained the Vees to a BCHL championship ... Also led the team and ranked eighth in the BCHL in assists ... Appeared in 59 games in 2006-07 and was named Penticton's rookie of the year after collecting 45 points (18g, 27a) and a team-leading 156 penalty minutes ... Won a gold medal at the 2007 World Junior A Challenge with Team Canada West.

Personal: Majoring in entrepreneurship ... Son of Ron and Diane Hextall ... Father played 13 seasons in the NHL with Philadelphia, Quebec and the New York Islanders and won the Vezina (best goaltender) and Conn Smythe (playoff MVP) trophies as a rookie in 1986-87 ... Father is currently the assistant general manager of the Los Angeles Kings ... Great uncle, Dennis Hextall, lettered in hockey at UND from 1964-66 and scored 101 points in 63 career games ... Grandfather, Bryan Hextall, Jr., spent nine seasons in the NHL for the New York Rangers, Pittsburgh, Atlanta, Detroit and Minnesota ... Great grandfather, Bryan Hextall, Sr., played 11 seasons with the New York Rangers.



Career Statistics

Overall									
Year	GP	G	Α	PTS	PEN	PP	SH	GW	+/-
2008-09	42	12	14	26	36/91	6	0	3	+4
Totals	42	12	14	26	36/91	6	0	3	+4
WCHA									
Year	GP	G	Α	PTS	PEN	PP	SH	GW	+/-
2008-09	27	9	10	19	25/69	4	0	2	+6
Totals	27	9	10	19	25/69	4	0	2	+6

Career Game Highs

Goals: 2, 2/28/09 vs. Colorado College

Assists: 2, 1/10/09 vs. Minnesota

Points: 2 (4x). Most recent (2g) 2/28/09 vs. Colorado College

Plus/Minus: +2 (2x). Most recent 2/28/09 vs. Colorado College

Longest Point Streak: 5 games (2g, 4a), 12/28/08 vs. Michigan Tech to 1/10/09 vs. Minnesota

Career Firsts

Game: 10/10/08 at Boston University (Ice Breaker Invitational, Boston) Goal: 11/07/08 at Colorado College Assist: 11/08/08 at Colorado College



MARIO LAMOUREUX

Year: Sophomore Height: 5-9 Weight: 187 Shoots: Left Hometown: Grand Forks, N.D. Previous Team: Tri-City (USHL) NHL Rights: Free Agent Major: Entrepreneurship

2008-09 (Freshman): Appeared in 24 games and tallied three goals and three assists ... Five of his six points came during WCHA play ... UND went 3-0-0 when Lamoureux scored a goal ... Recorded a plus or even plus/minus rating in 21 of his 24 games ... Scored his first career goal – the game-winner – in a 3-2 win over No. 17 St. Cloud State (Dec. 12) ... That goal was also his first collegiate point ... Enjoyed his first multipoint game with a goal and an assist in a 4-2 win at St. Cloud State (Jan. 31) ... Made his collegiate debut against Massachusetts (Oct. 11) at the Ice Breaker Invitational in Boston ... Earned first letter.

Before UND: A 2007 graduate of Grand Forks Central High School ... Spent the previous four seasons with the Tri-City Storm of the USHL ... The franchise's all-time leading scorer with 129 points in 236 career games ... Appeared in 60 games in 2007-08 and collected 41 points (9g, 32a) and 152 penalty minutes ... Scored a career-high 15 goals in 60 games in 2006-07 ... Added 19 assists and 100 penalty minutes ... Scored another two goals and two assists in nine playoff games in 2006-07.

Personal: Majoring in entrepreneurship ... Son of Pierre and Linda Lamoureux ... Father was a goaltender and three-time letterwinner at UND from 1979-82 and played on UND's 1980 and 1982 NCAA championship teams ... Sisters, Monique and Jocelyne, are sophomore forwards at UND and both earned All-WCHA first team honors at Minnesota last season ... Brother, Jean-Philippe, was a goaltender for the Sioux from 2004-08 and is tied for first on the school's all-time list with a 2.14 career goals against average ... Brother, Jacques, is a sophomore forward at Air Force and was a Hobey Baker Award finalist in 2008-09 ... Brother, Pierre-Paul, is a student assistant coach on the UND coaching staff.



Career Statistics

Overall									
Year	GP	G	Α	PTS	PEN	PP	SH	GW	+/-
2008-09	24	3	3	6	9/18	0	0	1	+3
Totals	24	3	3	6	9/18	0	0	1	+3
WCHA									
Year	GP	G	Α	PTS	PEN	PP	SH	GW	+/-
2008-09	17	2	3	5	9/18	0	0	1	+3
Totals	17	2	3	5	9/18	0	0	1	+3

Career Game Highs

Goals: 1 (3x). Most recent 3/13/09 vs. Michigan Tech (WCHA playoffs) Assists: 1 (3x). Most recent 3/07/09 at Wisconsin Points: 2 (1g, 1a), 1/31/09 at St. Cloud State Plus/Minus: +1 (5x). Most recent 3/13/09 vs. Michigan Tech (WCHA playoffs) Longest Point Streak: 2 games (1g, 1a), 3/07/09 at Wisconsin to 3/13/09 vs.

Career Firsts

Michigan Tech

Game: 10/11/09 vs. Massachusetts (Ice Breaker Invitational, Boston) Goal: 12/12/08 vs. St. Cloud State Assist: 1/16/09 at Michigan Tech



DERRICK LAPOINT Defenseman

Year: Junior Height: 6-3 Weight: 195 Shoots: Left Hometown: Eau Claire, Wis. Previous Team: Green Bay (USHL) NHL Rights: Florida (2006, 4th round) Major: Geography

2008-09 (Sophomore): Named to All-WCHA Academic team ... Appeared in career-high 32 games before suffering season-ending injury against Minnesota State (Feb. 14) ... Finished the season with a goal and four assists ... Recorded a +11 plus/minus rating in his last 22 games after posting a -11 in his first 10 games ... Notched a +2 in three of his last seven games ... Lone goal of the season was an empty-netter in a 7-4 win over St. Cloud State (Dec. 13) ... Earned second letter.

2007-08 (Freshman): Appeared in 31 games ... Scored two goals and five assists ... Made his collegiate debut in the season opener against Michigan State (Oct. 13) and was a +2 in UND's 6-0 win ... Collected his first career point with the game-winning goal against Colorado College (Nov. 2) ... Scored five points (2g, 3a) during WCHA games to tie for fifth among rookie defensemen ... Earned first letter.

Before UND: Drafted in the fourth round (116th overall) by the Florida Panthers in the 2006 NHL Entry Draft ... Spent the 2006-07 season with the Green Bay Gamblers of the United States Hockey League, scoring 13 goals and recording 36 assists in 59 regular season games ... Named first team All-USHL and to the USHL All-Rookie Team ... A 2006 graduate of Eau Claire North High School in Eau Claire, Wis. ... 2006 Wisconsin high school player of the year ... Two-time all-state player and team MVP for his Eau Claire North team ... Had 11 goals and 33 assists in 23 games as a high school senior ... Also played golf in high school.

Personal: Majoring in geography ... Son of Scott and Patty LaPoint ... Older brother, Nate, is the head equipment manager for the University of Wisconsin's men's hockey team.



Career Statistics

Year C	GΡ	G	Α	PTS	PEN	PP	SH	GW	+/-
2007-08	31	2	5	7	13/34	0	0	1	+6
2008-09	32	1	4	5	6/12	0	0	0	-1
Totals	63	3	9	12	19/46	0	0	1	+5
WCHA									
Year C	GP	G	Α	PTS	PEN	PP	SH	GW	+/-
2007-08	21	2	3	5	12/32	0	0	1	E
2008-09	22	1	3	4	4/8	0	0	0	+1
Totals 4	43	3	6	9	16/40	0	0	1	+1

Career Game Highs

Goals: 1, (3x). Most recent 12/13/08 vs. St. Cloud State Assists: 1, (9x). Most recent 1/24/09 vs. Denver Points: 1, (12x). Most recent 1/24/09 vs. Denver Plus/Minus: +2 (3x). Most recent 1/31/09 at St. Cloud State Longest Point Streak: 2 games (2a), 12/29/07 vs. New Hampshire to 1/05/08 at St. Cloud State

Career Firsts

Game: 10/13/07 vs. Michigan State Goal: 11/2/07 vs. Colorado College Assist: 12/1/07 at Denver



BRAD MALONE

Year: Junior Height: 6-2 Weight: 210 Shoots: Left Hometown: Miramichi, New Brunswick Previous Team: Sioux Falls (USHL) NHL Rights: Colorado (2007, 4th round) Major: Entrepreneurship

First New Brunswick native ever to play for the Fighting Sioux.

2008-09 (Sophomore): Achieved career highs in games (41), points (17), goals (five), assists (12) and penalty minutes (75) ... Increased his point production by 14 from the previous season, the highest improvement on the team ... Had a goal and an assist in NCAA Northeast Region semifinal against New Hampshire (March 28) ... Enjoyed his first career two-point game with a pair of assists in a 5-0 win at Michigan Tech (Jan. 17) ... Scored the game-winning goal – the first game-winner of his career – in a 6-2 win at Alaska Anchorage (Feb. 21) ... Scored his first career shorthanded goal in 3-1 win vs. UAA (Feb. 15) ... Posted a +11 plus/minus rating over his final 20 games ... Put together a career-best four-game points streak from Dec. 5 to Dec. 13, accounting for a goal and three assists during that stretch ... Earned second letter.

2007-08 (Freshman): Appeared in 34 games and scored a goal and two assists ... Made his collegiate debut in the season opener against Michigan State (Oct. 13) and collected his first career point with an assist ... Scored his first career goal against Minnesota (Dec. 7) in a 4-2 win ... Led all Sioux freshmen with 44 penalty minutes ... Earned first letter.

Before UND: Drafted in the fourth round (105th overall) by the Colorado Avalanche in the 2007 NHL Entry Draft ... Spent the 2006-07 season with the Sioux Falls Stampede in the United States Hockey League ... Scored 14 goals and had 19 assists along with 134 penalty minutes in 57 regular season games ...Had three goals with one assist in eight games in 2006-07 playoffs ... Previously played for Cushing Academy (Mass.) Prep School ... Was a member of Team Atlantic, comprised of players from each of Canada's four Atlantic provinces that represented Atlantic Canada at 2006 World Under-17 Hockey Challenge, held in December 2005-January 2006 in Regina, Saskatchewan ... A 2007 graduate of O'Gorman High School in Sioux Falls, S.D.

Personal: Majoring in entrepreneurship ... Son of Jim and Vicky Malone ... Father was 1980 first round pick (14th overall) of the New York Rangers ... Cousin, Ryan Malone, played college hockey at St. Cloud State and currently plays for the NHL's Tampa Bay Lightning ... Uncle Greg Malone, a scout for the Phoenix Coyotes, was a 1976 second round choice of the Pittsburgh Penguins and spent 11 seasons in the NHL.



Career Statistics

Overall									
Year	GP	G	Α	PTS	PEN	PP	SH	GW	+/-
2007-08	34	1	2	3	18/44	0	0	0	E
2008-09	41	5	12	17	32/75	0	1	1	+5
Totals	75	6	14	20	50/119	0	1	1	+5
WCHA									
Year	GP	G	Α	PTS	PEN	PP	SH	GW	+/-
2007-08	23	1	0	1	17/42	0	0	0	-2
2008-09	26	3	9	12	21/53	0	0	0	+9
Totals	49	4	9	13	38/95	0	0	0	+7

Career Game Highs

Goals: 1 (6x). Most recent 3/28/09 vs. New Hampshire (NCAA regionals) Assists: 2, 1/17/09 at Michigan Tech Points: 2 (2x). Most recent (2a) 1/17/09 at Michigan Tech Plus/Minus: +3, 1/10/09 vs. Minnesota Longest Point Streak: 4 games (1g, 3a), Dec. 5 at Harvard to Dec. 13 vs. St. Cloud State

Career Firsts

Game: 10/13/07 vs. Michigan State **Goal:** 12/7/07 vs. Minnesota **Assist:** 10/13/07 vs. Michigan State

JAKE MARTO Defenseman

Year: Junior Height: 5-11 Weight: 172 Shoots: Left Hometown: Grand Forks, N.D. Previous Team: Omaha (USHL) NHL Rights: Free Agent Major: Recreation & Tourism

2008-09 (Sophomore): Named to All-WCHA Academic team ... Appeared in all 43 games and registered career highs in points (17), goals (six) and assists (11) ... Ranked third on the team with a +9 plus/ minus rating ... Notched all 17 of is points in the final 29 games after opening the season without a point in the first 14 games ... Was a teamleading +16 over the final 19 games ... Scored all 17 of his points and was a team-leading +26 in UND's 24 wins ... Held without a point and was a team-worst -18 in UND's 15 losses ... Named WCHA Defensive Player of the Week on Jan. 20 after scoring three goals in a win and a tie at Michigan Tech (Jan. 16-17) ... Tallied the first two power-play goals of his career in that series, scoring in each game ... Had a goal and two assists the following week in an 8-3 win over No. 4 Denver (Jan. 23) ... Also had a goal and two assists in a 6-2 win at Alaska Anchorage (Feb. 21) ... Was also a +4 in that game and scored the game-winning goal ... Was also a +4 in a 10-1 win at Harvard (Dec. 5) ... Earned second letter.

2007-08 (Freshman): Received UND's Tom Hoghaug Memorial Scholarship, awarded to the freshman hockey player who demonstrates initiative, determination and excitement ... Appeared in 28 games and registered two goals and eight assists ... Owned a +3 plus/minus rating ... Made his collegiate debut in UND's 3-0 win at Northeastern (Oct. 20) ... Collected his first career point with a goal at St. Cloud State (Jan. 4) ... Enjoyed his first multi-point game with a pair of assists in the WCHA Final Five third place game against Colorado College (March 22) ... Scored UND's lone goal in NCAA Frozen Four semifinal against Boston College (Apr. 10) ... Earned first letter.

Before UND: Played the previous two seasons for the Omaha Lancers of the United States Hockey League ... In 2006-07, scored five goals and added 18 assists in 60 regular season games and had two assists in five playoff games ... In 2005-06, he had one goal and 21 assists in 54 regular season games and two assists in five playoff games ... A 2005 graduate of Grand Forks Central High School ... Mr. Hockey in North Dakota as a high school senior in 2005 ... Three-year letterwinner in hockey and football and four-year letterwinner in baseball ... All-state in all three sports.

Personal: Majoring in recreation and tourism ... Son of Perry and Priscilla Marto.



Career Statistics

Overall									
Year	GP	G	Α	PTS	PEN	PP	SH	GW	+/-
2007-08	28	2	6	8	2/4	0	0	0	+3
2008-09	43	6	11	17	10/20	2	0	0	+9
Totals	71	8	17	25	12/24	2	0	0	+12
WCHA									
Year	GP	G	Α	PTS	PEN	PP	SH	GW	+/-
2007-08	17	1	1	2	2/4	0	0	0	-5
2008-09	28	6	7	13	10/20	2	0	0	+10
Totals	45	7	8	15	12/24	2	0	0	+5

Career Game Highs

Goals: 2, 1/17/09 at Michigan Tech Assists: 2 (2x). Most recent 2/21/09 at Alaska Anchorage Points: 3 (2x). Most recent (2a) 2/21/09 at Alaska Anchorage Plus/Minus: +4 (2x). Most recent 2/21/03 at Alaska Anchorage Longest Point Streak: 3 games (2x). Most recent (4g, 2a) 1/16/09 at Michigan Tech to 1/23/09 vs. Denver

Career Firsts

Game: 10/20/07 at Northeastern Goal: 1/04/08 at St. Cloud State Assist: 1/11/08 vs. Michigan Tech



DAVID TOEWS

Year: Sophomore Height: 5-10 Weight: 191 Shoots: Right Hometown: Winnipeg, Manitoba Previous Team: Shattuck-St. Mary's NHL Rights: N.Y. Islanders (2008, 3rd) Major: Undeclared

2008-09 (Freshman): Appeared in 23 games and collected five goals and six assists ... Tied for 21st in the WCHA rookie scoring race ... Put together a four-game point streak from Jan. 10-23, collecting two goals and three assists during that stretch ... Was a +5 during that streak ... Enjoyed his first multi-point game with a goal and an assist at Harvard (Dec. 6) ... Notched his first career power-play goal in that game ... Also had a goal and an assist in a 6-1 win over No. 6 Minnesota (Jan. 10) ... Made his collegiate debut in the WCHA opener at Minnesota State (Oct. 17) ... Collected his first career point with an assist in a 7-4 loss at top-ranked Colorado College (Nov. 8) ... Earned first letter.

Before UND: Drafted by the New York Islanders in the third round (66th overall) of the 2008 NHL Entry Draft ... A 2008 graduate of Shattuck-St. Mary's in Faribault, Minn. ... Spent the previous two seasons at Shattuck-St. Mary's and led the team to back-to-back national championships ... Scored 100 points (44g, 56a) in 51 games in 2007-08, tying for the team lead in goals ... Scored 34 goals and a team-leading 47 assists for 81 points in 61 games in 2006-07.

Personal: Undecided on a major ... Son of Bryan Toews and Andree Gilbert ... Older brother, Jonathan, was a forward at UND from 2005-07 and was a first team All-American in 2007 ... Currently captains the NHL's Chicago Blackhawks and was named to the NHL All-Rookie team in 2007-08.



Career Statistics

Overall									
Year	GP	G	Α	PTS	PEN	PP	SH	GW	+/-
2008-09	23	5	6	11	2/4	1	0	0	-1
Totals	23	5	6	11	2/4	1	0	0	-1
WCHA									
Year	GP	G	Α	PTS	PEN	PP	SH	GW	+/-
2008-09	18	3	5	8	2/4	0	0	0	Е
Totals	18	3	5	8	2/4	0	0	0	Е
lotais	18	5	2	8	2/4	U	U	U	E

Career Game Highs

Goals: 1 (5x). Most recent 1/23/09 vs. Denver Assists: 1 (6x). Most recent 1/17/09 at Michigan Tech Points: 2 (2x). Most recent (1g, 1a) 1/10/09 vs. Minnesota Plus/Minus: +2, 1/23/09 vs. Denver Longest Point Streak: 4 games (2g, 3a), 1/10/09 vs. Minnesota to 1/23/09 vs. Denver

Career Firsts

Game: 10/17/08 at Minnesota State Goal: 12/05/08 at Harvard Assist: 11/08/08 at Colorado College

EVAN TRUPP Forward



Year: Junior Height: 5-8 Weight: 164 Shoots: Left Hometown: Anchorage, Alaska Previous Team: Penticton (BCHL) NHL Rights: Free Agent Major: Recreation & Tourism

2008-09 (Sophomore): Achieved career highs in games (38), points (20) and assists (13) ... Enjoyed a pair of three-point games ... Had a goal and an assist in a 7-3 win over Nov. 12 Cornell (Nov. 28) and in a 4-3 win at Bemidji State (Jan. 3) ... Picked up his first career shorthanded goal and added an assist in a 6-3 win over No. 3 Minnesota (Jan. 9) ... Was a +3 in UND's two-game sweep of Michigan Tech in the first round of the WCHA playoffs (March 13-14) ... Scored a goal and was a +2 in game one ... Put together a career-long six-game scoring streak from Jan. 9 to Jan. 24, collecting two goals and six assists during that stretch ... Earned second letter.

2007-08 (Freshman): Named UND's Rookie of the Year ... Missed the final 11 games of the season due to injury ... Appeared in 32 games and led all Sioux freshmen in goals (eight) and points (13) ... Tied for the WCHA lead (w/ four others) with five game-winning goals ... His five game-winners are tied for the fourth-most by a Sioux freshman (w/ Brandon Bochenski) in team history ... Also scored a pair of game-winning goals ... Enjoyed the first multi-point game of his career with a goal and an assist in 4-1 win over Denver (Feb. 16) ... Boasted a plus or even plus/minus rating in 28 of his 32 games ... Earned first letter.

Before UND: Played the previous two seasons for the Penticton Vees of the British Columbia Hockey League ... In 2006-07 he had 20 goals and 30 assists in 35 regular season games ... Was BCHL Interior Conference Rookie of the Year in 2005-06, when he scored 29 goals and had 50 assists in 59 games as a league rookie ... Also played in BCHL all-star game for Interior Conference ... A 2006 graduate of South Anchorage High School ... Won three high school state championships in Anchorage, Alaska, including two at Service High (2003 and 2004) and one at South (2005) ... Was 2004-05 Anchorage Daily News/State Hockey Coaches Player of the Year as a junior after scoring 37 points (14g, 23a).

Personal: Majoring in recreation and tourism ... Son of Rick and Brenda Trupp ... Father played college hockey at Alaska-Fairbanks.



Career Statistics

Overall									
Year	GP	G	Α	PTS	PEN	PP	SH	GW	+/-
2007-08	32	8	5	13	11/30	2	0	5	+6
2008-09	38	7	13	20	12/24	0	1	0	E
Totals	70	15	18	33	23/54	2	1	5	+6
WCHA									
Year	GP	G	Α	PTS	PEN	PP	SH	GW	+/-
2007-08	25	6	3	9	8/24	2	0	4	+2
2008-09	25	3	9	12	8/16	0	1	0	-5
Totals	50	9	12	21	16/40	2	1	4	-3

Career Game Highs

Goals: 1, (15x). Most recent 3/13/09 vs. Michigan Tech (WCHA playoffs) Assists: 2 (3x). Most recent 1/23/09 vs. Denver Points: 3 (2x). Most recent (1g, 2a) 1/02/09 at Bemidji State Plus/Minus: +3, 11/28/08 vs. Cornell Longest Point Streak: 6 games (2g, 6a), 1/09/09 vs. Minnesota to 1/24/09 vs. Denver

Career Firsts

Game: 10/13/07 vs. Michigan State Goal: 11/23/07 vs. Minnesota Duluth Assist: 10/13/07 vs. Michigan State



CHRIS VANDEVELDE

Year: Senior Height: 6-2 Weight: 207 Shoots: Left Hometown: Moorhead, Minn. Previous Team: Lincoln (USHL) NHL Rights: Edmonton (2005, 4th round) Major: Recreation & Tourism

2008-09 (Junior): Achieved career highs in points (35), goals (18), powerplay goals (eight), game-winning goals (two) and penalty minutes (69) ... Led the team in faceoff percentage (.555) and ranked second in points, goals, power-play goals and plus/minus rating (+10) ... Earned WCHA Offensive Player of the Week honors a league-leading three times (Jan. 6, Feb. 17 and Feb. 24) ... Scored a pair of goals in NCAA Northeast Region semifinal against New Hampshire (March 28) ... Collected four points in UND's two-game sweep of Michigan Tech in the first round of the WCHA playoffs (March 13-14) ... Had a goal and an assist in each game and was a +4 in the series ... Also won 22 of 33 faceoffs in that series ... Scored the game-winning and MacNaughton Cup-clinching goal with 5:59 remaining in UND's 2-1 win at Wisconsin (March 6) ... Finished the season with 14 points (9g, 5a) in his last 11 games ... Recorded his first collegiate hat trick in a 6-2 win at Alaska Anchorage (Feb. 21) ... Scored game-winning, unassisted shorthanded goal with 8.6 seconds remaining in the third period of a 4-3 win at No. 15 Minnesota State (Oct. 18) ... Was held without a point in just two regular season series ... Matched his career high with a five-game point streak from Dec. 28 to Jan. 10 ... Scored four goals and three assists during that stretch.

2007-08 (Sophomore): Appeared in all 43 games and achieved career highs in points (32), goals (15), assists (17), power-play goals (six), plus/minus (+10) and penalty minutes (38) ... Tied for seventh in the WCHA scoring race with 24 points (12g, 12a) during conference games ... Tied for fifth in the WCHA with 12 goals during league play ... Scored four power-play goals in 28 league games to tie for eighth in the WCHA ... Finished 11th in overall scoring race and tied for 11th in overall goals ... Ranked third on the team in scoring ... Tied for second on the Sioux in power-play goals ... Led the team in shooting percentage (17.2 percent) ... Matched his career-high with three points (1g, 2a) in 5-1 win over Bemidji State (Feb. 23) ... Enjoyed nine multipoint games ... Had a goal and an assist in UND's 4-2 win over Colorado College in the WCHA Final Five third place game ... Scored overtime game-winning goal at Minnesota Duluth (March 1) ... Earned second letter.

2006-07 (Freshman): Named UND's Most Improved Player at season's end ... Scored seven (3g, 4a) of his nine points on the season in UND's final nine games ... Scored a career-high three points (2g, 1a) in a 6-2 win over St. Cloud State in the WCHA Final Five semifinals on March 16 ... Picked up his first career game-winning goal in the Final Five win over St. Cloud State ... Scored his first career goal in a 3-3 overtime time at St. Cloud State on March 2 ... Had an assist in UND's 8-5 win over Michigan in the NCAA West Region semifinals and another assist in UND's 6-4 loss to Boston College in the NCAA Frozen Four semifinals ... Earned first letter.

Before UND: Drafted in the fourth round (97th overall) by the Edmonton Oilers in the 2005 NHL Entry Draft ... Spent the 2005-06 season playing for the Lincoln Stars of the USHL ... Scored 16 goals and had 20 assists in 56 games ... A 2005 graduate of Moorhead (Minn.) High School ... Threeyear hockey letterwinner in high school and helped the Spuds to three consecutive Minnesota High School state tournament appearances ... Team MVP as senior and all-state and all-tournament selection ... Had 77 points in his senior season ... High school teammate of former UND and defenseman and current Ottawa Senator Brian Lee ... Also lettered two years in football and baseball.

Personal: Majoring in recreation and tourism ... Son of Mark and Janine VandeVelde ... Grandfather played baseball for the Cincinnati Reds.



Career Statistics

Overall									
Year	GP	G	Α	PTS	PEN	PP	SH	GW	+/-
2006-07	38	3	6	9	13/37	0	0	1	+4
2007-08	43	15	17	32	19/38	6	0	1	+10
2008-09	43	18	17	35	25/69	8	1	2	+10
Totals	124	36	40	76	57/144	14	1	4	+24
WCHA									
Year	GP	G	Α	PTS	PEN	PP	SH	GW	+/-
2006-07	24	1	3	4	9/18	0	0	0	+2
2007-08	28	12	12	24	14/28	4	0	1	+11
2008-09	28	10	11	21	19/46	5	1	2	+9
Totals	52	13	15	28	23/46	4	0	1	+22

Career Game Highs

Goals: 3, 2/21/09 at Alaska Anchorage

Assists: 2, (2x). Most recent 2/23/08 vs. Bemidji State

Points: 3, (3x). Most recent (3g) 2/21/09 at Alaska Anchorage

Plus/Minus: +3 (3x). Most recent 3/13/09 vs. Michigan Tech (WCHA playoffs) **Longest Point Streak:** 5 games (3x). Most recent (4g, 3a) 12/28/08 vs. Michigan Tech to 1/10/09 vs. Minnesota

Career Firsts

Game: 10/06/06 vs. Quinnipiac Goal: 3/2/07 at St. Cloud State Assist: 10/27/06 at Minnesota State



DARCY ZAJAC

Year: Senior Height: 6-1 Weight: 196 Shoots: Right Hometown: Winnipeg, Manitoba Previous Team: Salmon Arm (BCHL) NHL Rights: Free Agent Major: Physical Education & Exercise Science

Leads all active Sioux with 125 career games played ... UND is 13-0-2 alltime when Zajac scores a goal.

2008-09 (Junior): Named to second consecutive All-WCHA Academic team ... Appeared in all 43 games and established career highs in points (17) and assists (12) ... Scored overtime goal in 4-3 win over No. 13 Colorado College (March 1), a victory that put the Sioux in first place in the WCHA for the first time all season ... Tallied one goal in each game of that series ... Scored his first career shorthanded goal in a 5-1 game one win over Michigan Tech (March 13) in the first round of the WCHA playoffs ... Enjoyed a pair of two-assist games to establish a personal high – Dec. 5 at Harvard and Dec. 12 vs. St. Cloud State ... Won 393 faceoffs to rank second on the team ... Posted a .505 faceoff percentage ... Named to the Ice Breaker Invitational All-Tournament team in Boston (Oct. 10-11) ... Earned third letter.

2007-08 (Sophomore): Named to All-WCHA Academic team ... Appeared in 41 games ... Scored three goals and a career-high five assists ... Recorded a career-high 46 penalty minutes, all of which came in his 26 WCHA games ... Scored the first playoff goal of his career in the WCHA Final Five third place win over Colorado College (March 22) ... Picked up an assist one day earlier in the semifinal against Denver (March 21) ... Owned a plus or even plus/minus rating in 35 of his 41 games ... Earned second letter.

2006-07 (Freshman): Played in 41 of UND's 43 games ... Scored eight goals and had two assists for 10 points ... His eight goals led all UND freshmen ... Had two multi-goal games, including two in the season-opening 6-1 win over Quinnipiac on Oct. 6 in his college debut ... In his third collegiate game, he scored dramatic overtime game winner that beat Wisconsin 3-2 on Oct. 13 in Madison ... Scored two goals in a 7-2 win on March 3 at St. Cloud State ... Recipient of UND's Tom Hoghaug Memorial Scholarship, awarded to a freshman hockey player who has demonstrated initiative, character and a sense of responsibility ... Earned first letter.

Before UND: Spent the 2005-06 season playing for the Salmon Arm Silverbacks of the BCHL ... Finished seventh in league scoring with 80 points in 57 games ... Was second on Salmon Arm in assists (43) and third in goals (37), while tying for the team lead in power-play goals (18) and shorthanded goals (2) ... Added another five goals and six assists for 11 points in 10 playoff games ... A 2004 graduate of West Kildonan Collegiate.

Personal: Majoring in physical education and exercise science ... Son of Tom and Trish Zajac ... Father played hockey at the University of Denver ... Older brother, Travis, played forward and lettered for the Fighting Sioux from 2004-06 and currently plays for the NHL's New Jersey Devils.



Career Statistics

Overall									
Year	GP	G	Α	PTS	PEN	PP	SH	GW	+/-
2006-07	41	8	2	10	9/18	1	0	1	+2
2007-08	41	3	5	8	16/46	0	0	0	+5
2008-09	43	5	12	17	16/32	0	1	1	+3
Totals	125	16	19	35	41/96	1	1	2	+10
WCHA									
Year	GP	G	Α	PTS	PEN	PP	SH	GW	+/-
2006-07	26	6	0	6	8/16	0	0	1	E
2007-08	26	0	3	3	16/46	0	0	0	+1
2008-09	28	4	8	12	11/22	0	0	1	Е
Totals	80	10	11	21	35/84	0	0	2	+1

Career Game Highs

Goals: 2, (2x). Most recent 3/03/07 at St. Cloud State Assists: 2 (2x). Most recent 12/12/08 vs. St. Cloud State

Points: 2, (4x). Most recent (2a) 12/12/08 vs. St. Cloud State

Plus/Minus: +3, 12/05/08 at Harvard

Longest Point Streak: 3 games (2g, 1a), 2/21/09 at Alaska Anchorage to 3/01/09 vs. Colorado College

Career Firsts

Game: 10/06/06 vs. Quinnipiac Goal: 10/06/06 vs. Quinnipiac Assist: 1/19/07 at Bemidji State



BRETT BRUNETEAU Forward

Year: Freshman Height: 5-10 Weight: 186 Shoots: Left Hometown: Omaha, Neb. Previous Team: Des Moines (USHL) NHL Rights: Washington (2007, 4th) Major: Undeclared

Before UND: Drafted by the Washington Capitals in the fourth round (108th overall) of the 2007 NHL Entry Draft ... Spent the 2008-09 season with Des Moines of the USHL and finished third on the team in scoring with 43 points in 57 games ... Scored 15 goals and ranked second on the team with 28 assists ... Tied for fourth on the team with four powerplay goals ... Enjoyed eight multi-point games, including a pair of threepoint performances ... Was a teammate of fellow Sioux freshman Joe Gleason ... Split the 2007-08 season with Des Moines (21 games) and Indiana (14 games) and scored 17 points in 35 games ... Spent the 2005-06 and 2006-07 campaigns with Omaha of the USHL ... A 2007 graduate of Milland North High School.

Personal: Undecided on a major ... Son of Dr. Rick and Mitzi Bruneteau ... Grandfather, Ed Bruneteau, was a forward with the Detroit Red Wings from 1940-49 ... Great Uncle, Modere "Mud" Bruneteau, was a right winger with Detroit from 1936-46.

Junior S	Junior Statistics													
Year	Team	GP	G	Α	PTS	PIM	PP	SH	GW					
2005-06	Omaha	54	7	12	19	31	1	0	1					
2006-07	Omaha	55	12	28	40	55	2	2	1					
2007-08	Indiana/Des Moines	35	5	12	17	21	2	0	2					
2008-09	Omaha	57	15	28	43	65	4	0	0					
Totals		201	39	80	119	172	9	2	4					



Just the second Connecticut native ever to play for the Sioux and the first since Frank Morgan in 1951-52.

Before UND: Drafted by the Montreal Canadiens in the seventh round (199th overall) of the 2009 NHL Entry Draft ... Led the Indiana Ice to a USHL championship in 2008-09 ... Was named most valuable player of the USHL playoffs after collecting a league-leading 25 points in 16 games, including a USHL playoff-record 16 assists ... Scored 47 points (24 goals, 23 assists) in 30 regular season games with Indiana after being acquired from Tri-City ... Had collected 29 points (10 goals, 19 assists) in 26 games with Tri-City ... Totalled 76 points in 56 games between the two teams to tie for second in the league's regular season scoring race ... Led the USHL with 17 power-play goals and tied for fifth with five game-winners ... Enjoyed 23 multi-point games, including a trio of four-point games ... Selected to play in the 2009 USHL Prospects/ All-Star Game ... Invited to 2009 U.S. National Junior Evaluation Camp in Lake Placid, N.Y. ... Earned tournament MVP honors at the 2008 World Junior 'A' Challenge in Camrose, Alberta after leading the United States to a gold medal ... Was a teammate of fellow Sioux freshman Danny Kristo at that tournament ... Spent the 2007-08 season with Tri-City and scored a team-leading 45 points (16 goals, 29 assists) in 59 games ... In 2006-07, played in 39 games with the U.S. National Under-17 team and recorded six goals and nine assists ... Spent the 2005-06 season with the Boston Jr. Bruins of the Empire Junior Hockey League (Tier III, Junior B) and recorded 123 points (67 goals, 56 assists) ... A 2008 graduate of Kearney (Neb.) High School.

Personal: Majoring in entrepreneurship ... Son of Gerald Higney and Donna Cichy.

Junior S	tatistics								
Year	Team	GP	G	Α	PTS	PIM	PP	SH	GW
2007-08	Tri-City	59	16	29	45	45	2	2	2
2008-09	Tri-City/Indiana	56	34	42	76	23	17	0	5
Totals		115	50	71	121	68	19	2	7

FRESHMAN PROFILES



AARON DELL Goalie

Year: Freshman Height: 6-0 Weight: 185 Catches: Left Hometown: Airdrie, Alberta Previous Team: Calgary (AJHL) NHL Rights: Free Agent Major: Music

Before UND: Spent the past two seasons with the Calgary Canucks of the Alberta Junior Hockey League ... Appeared in a league-leading 51 games in 2008-09 and went 25-17-8 with a 2.53 goals against average and a .924 save percentage ... Finished second in the AJHL in save percentage and logged a league-leading 2,986 minutes in goal ... Posted a pair of shutouts ... Unanimous selection to the 2009 AJHL All-League South Division team ... Named player of the game of the 2009 AJHL All-Star Game after stopping all 15 shots he faced in his one period of action ... Appeared in 23 games in 2007-08 and went 5-11-2 with a 3.13 goals against average and a .892 save percentage ... A 2008 graduate of The Centre for Learning at Home.

Personal: Majoring in music ... Son of Phil Dell and Laurie Sears.

Junior S	statistics								
Year	Team	GP	MIN	GA	GAA	SVS	SV%	SO	W-L-T
2007-08	Calgary	23	1245	65	3.13	534	.892	0	5-11-2
2008-09	Calgary	51	2986	126	2.53	1524	.924	3	25-17-8
Totals		74	4231	191	2.71	2058	.915	3	30-28-10





Before UND: Drafted by Chicago in the seventh round (192nd overall) of the 2008 NHL Entry Draft ... Spent the 2008-09 season with Des Moines of the USHL ... Led all Buccaneers' defensemen in scoring with 20 points (five goals, 15 assists) in 59 games ... Was a teammate of fellow Sioux freshman Brett Bruneteau ... A 2008 graduate of Edina (Minn.) High School ... Was a Minnesota Mr. Hockey finalist as a senior after leading Edina to a state runner-up finish ... Earned all-state tournament honors ... Appeared in 31 games as a senior and collected 43 points (10 goals, 33 assists) and a +66 plus/minus rating ... Named to the *St. Paul Pioneer Press* All-State first team ... Named to *Minneapolis Star Tribune* All-Metro second team and Associated Press All-State second team ... Garnered all-conference honors ... Attended the USA Hockey Select 17 camp during the summer of 2007.

Personal: Undecided on a major ... Son of Bob Gleason and Lynn Starkman ... Father played hockey at St. John's (Minn.).

Junior S	Junior Statistics Year Team GP G A PTS PIM PP SH GW													
Year	Team	GP	G	Α	PTS	PIM	PP	SH	GW					
2008-09	Des Moines	59	5	16	21	40	2	0	1					
Totals		115	50	71	121	68	19	2	7					



RYAN HILL Defenseman

Year: Freshman Height: 6-3 Weight: 192 Shoots: Left Hometown: Hermantown, Minn. Previous Team: Sioux Falls (USHL) NHL Rights: Free Agent Major: Entrepreneurship

Before UND: Split the 2008-09 season between Sioux Falls and Waterloo of the USHL ... Collected three assists in 22 games with Waterloo before being traded to Sioux Falls ... Added three more assists in 29 games with the Stampede ... Logged 83 penalty minutes in 51 games between the two teams ... Spent the 2007-08 season with Trail of the BCHL and picked up seven assists in 38 games ... In 2006-07, had a goal and three assists in 56 games with Ohio of the USHL ... Also appeared in two games with Green Bay in 2006-07 ... A 2006 graduate of Hermantown (Minn.) High School ... Captained Hermantown to a third-place finish at the 2006 Minnesota Class A state tournament as a senior, earning all-state, all-section and all-conference honors ... Scored 11 goals and 23 assists in 31 gaems during senior year ... Also lettered three times in football and baseball ... Was an all-conference defensive back in football.

Personal: Majoring in entrepreneurship ... Son of Randy and Vicki Hill ... Father played baseball at the University of Minnesota Duluth.

Junior 9	Statistics								
Year	Team	GP	G	Α	PTS	PIM	PP	SH	GW
2006-07	Ohio/Green Bay	58	1	3	4	67	1	0	0
2007-08	Trail	38	0	7	7	44	0	0	0
2008-09	Sioux Falls/Waterloo	51	0	6	6	83	0	0	0
Totals		147	1	16	17	194	1	0	0



Before UND: Drafted by the Florida Panthers in the fifth round (135th overall) of the 2009 NHL Entry Draft ... Spent the 2008-09 season with the Okotoks Oilers of the AJHL ... Was named the AJHL Rookie of the Year after leading all rookies with 72 points (34 goals, 38 assists) in 61 games ... Added 10 goals and two assists in nine playoff games ... Named to 2008-09 AJHL South Division All-Star team ... Finished eighth in the league's overall scoring race ... Led Okotoks in points, goals, assists, power-play goals (12) and game-winning goals (six) ... Participated in the 2007-08 season with the UFA Bisons Midget AAA Hockey Club and scored a league-leading 65 points ... Finished the 2007-08 season with Okotoks and scored one goal in four games.

Personal: Undecided on a major ... Son of Jack and Laurie Knight.

Junior Statistics

Junior J	ausues								
Year	Team	GP	G	Α	PTS	PIM	PP	SH	GW
2008-09	Okotoks	61	34	38	72	55	12	1	6
Totals		61	34	38	72	55	12	1	6

FRESHMAN PROFILES



DANNY KRISTO Forward


Year: Freshman Height: 5-11 Weight: 180 Shoots: Right Hometown: Eden Prairie, Minn. Previous Team: Omaha (USHL) NHL Rights: Montreal (2008, 2nd) Major: Undeclared

Before UND: Selected by Montreal in the second round (56th overall) of the 2008 NHL Entry Draft ... Spent the 2008-09 season with the Omaha Lancers of the USHL ... Ranked third on the team in scoring with 57 points (22 goals, 35 assists) in 50 games ... Led the team in assists and ranked third on the squad with eight power-play goals ... Selected to play in the 2009 USHL Prospects/All-Star Game ... Enjoyed 16 multipoint games ... Scored 15 points (seven goals, eight assists) in his last seven regular season games ... Had three goals in three playoff games ... Invited to 2009 U.S. National Junior Evaluation Camp in Lake Placid, N.Y. ... Represented the United States at the 2009 World Junior Hockey Championship in Ottawa, Ontario, and had one goal in six games ... Led the United States to a gold medal at the 2008 World Junior 'A' Challenge in Camrose, Alberta, where he was a teammate of fellow UND freshman Michael Cichy ... Spent the previous two seasons with the USA Hockey National Team Development Program ... In 2007-08, played in 56 games for the Under-18 team and notched 21 goals and 17 assists for 38 points ... Finished second on the team in goals ... Led USA to a first-place finish at the 2008 Under-18 Five Nations tournament ... Also led USA to a bronze medal at the 2008 IIHF World Under-18 Championship ... In 2006-07, appeared in 59 games with the Under-17 team and posted 12 goals and 16 assists.

Personal: Undecided on a major ... Son of Mark and Mary Kristo ... Father played hockey at Bemidji State ... Second cousin of UND sophomore defenseman Ben Blood.

Junior Stat	istics
-------------	--------

Year	Team	GP	G	Α	PTS	PIM	PP	SH	GW
2008-09	Omaha	50	22	35	57	18	8	1	1
Totals		50	22	35	57	18	8	1	1



ANDREW MACWILLIAM Defenseman Year: Freshman Height: 6-2 Weight: 213 Shoots: Left Hometown: Calgary, Alberta Previous Team: Camrose (AJHL) NHL Rights: Toronto (2008, 7th)

Before UND: Selected by Toronto in the seventh round (188th overall) of the 2008 NHL Entry Draft ... Spent the past two seasons with Camrose of the AJHL and appeared in the AJHL All-Star Game each season ... Appeared in 57 games in 2008-09 and led all Kodiak defensemen with 21 assists ... Also added eight goals for 29 points ... Ranked second on the team and eighth in the AJHL with 220 penalty minutes ... Added four assists in 11 playoff games ... Captained Team Canada West team to silver medal at 2008 World Junior A Challenge ... Was named to the all-tournament team ... Appeared in 54 games with Camrose in 2007-08 and collected 13 assists and 130 penalty minutes while leading the Kodiaks to an AJHL championship, the team's second straight league title ... Led team to RBC Cup silver medal ... Was named to 2008 AJHL South Division All-Rookie team ... Competed in 2008 AJHL All-Star game ... Helped lead Canada to a gold medal at the 2007 World Junior A Challenge ... Spent the 2006-07 with the Calgary Royals of the Alberta Midget Hockey League and was named team's most valuable player ... Also served as team captain and was named a South Division first-team all-star ... Led Team Alberta to a bronze medal at the 2007 Canada Winter Games ... A graduate of the National Sports Academy at Central Memorial.

Personal: Majoring in entrepreneurship ... Son of Alex and Paula Mac-William.

Jun	ior	Sta	tis	tics
JUI	IIVI.	Jua	13	1123

Jumor J	ausues								
Year	Team	GP	G	Α	PTS	PIM	PP	SH	GW
2006-07	Camrose	2	0	0	0	0	0	0	0
2007-08	Camrose	54	0	13	13	130	0	0	0
2008-09	Camrose	57	8	21	29	220	2	1	1
Totals		113	8	34	42	350	2	1	1



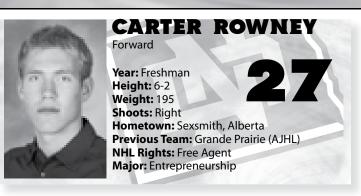
TATE MARIS Goalie

Year: Freshman Height: 5-10 Weight: 165 Catches: Left Hometown: Denver, Colo. Previous Team: Bozeman (NPHL) NHL Rights: Free Agent Major: Accounting

Before UND: Did not play in 2008-09 ... Spent the 2007-08 season with the Bozeman Icedogs of the Northern Pacific Hockey League ... Appeared in 23 games and went 18-5-0 with a 2.53 goals against average and a .918 save percentage ... A 2007 graduate of Cherry Creek High School in Englewood, Colo. ... Played his high school hockey with Kent Denver School, also in Englewood ... A three-year letterwinner who earned all-state honors in each of his three seasons ... Named All-Colorado goaltender as a senior ... A first-team academic all-conference selection in 2007 as a senior and a second team honoree in 2005 as a sophomore.

Personal: Majoring in accounting ... Son of Richard and Alane Maris ... Father played basketball at Colorado University and Colorado State University.

Junior S	Statistics								
Year	Team	GP	MIN	GA	GAA	SVS	SV%	SO	W-L-T
2007-08	Bozeman	23	1400:22	59	2.53	659	.918	0	18-5-0
Totals		23	1400:22	59	2.53	659	.918	0	18-5-0



Before UND: Spent the past three seasons with Grande Prairie of the AJHL ... Led the Storm to an AJHL championship in 2008-09 and was named was named most valuable player of the playoffs after scoring 18 points (12 goals, six assists) in 19 games ... Led the playoffs in goals and power-play goals (seven) ... Named to the 2009 AJHL All-League North Division team after leading Grande Prairie in regular season scoring with 78 points (35 goals, 43 assists) in 62 games ... Also led the team in assists and power-play goals (18) ... Finished fifth in the AJHL scoring race, fourth in goals and second in power-play goals ... Participated in the 2009 AJHL All-Star game ... Played in 52 games in 2007-08 and scored 16 goals and 15 assists ... A 2007 graduate of Sexsmith (Alberta) Secondary School.

Personal: Majoring in entrepreneurship ... Son of Brian and Tracy Rowney.

Junior S	tatistics								
Year	Team	GP	G	Α	PTS	PIM	PP	SH	GW
2005-06	Grande Prairie	1	0	1	1	0	0	0	0
2006-07	Grande Prairie	42	7	12	19	28	2	0	0
2007-08	Grande Prairie	52	16	15	31	47	7	0	2
2008-09	Grande Prairie	62	35	43	78	71	18	1	6
Totals		157	58	71	129	146	27	1	8

2009-10 OPPONENTS

WCHA Composite Schedule	64
WCHA Opponents	65-67
Non-Conference Opponents	68-70
All-Time vs. Opponents	71
Series Breakdowns	72-79
Career Stats vs. Opponents	80
Game-by-Game at REA	81-82

0:26.8

Herald

2009-10 WCHA COMPOSITE SCHEDULE

- OCTOBER SAIT Poly. @ Alaska Anchorage (x) Fri/2 Sat/3 Ryerson Univ. @ Michigan Tech (x) British Columbia @ Minn. Duluth (x) Lethbridge @ Minnesota State (x) Calgary @ Colorado College (x) Sun/4 British Columbia @ Minnesota (x) Lethbridge @ St. Cloud State (x) Manitoba @ North Dakota (x) Calgary @ Denver (x) Fri/9 No. Michigan @ Michigan Tech (nc) (Superior Cup) St. Cloud State @ Miami (nc) Lake Superior St. @ Minn. Duluth (nc) (Superior Cup) Bowling Green @ Minnesota St. (nc) Merrimack @ North Dakota (nc) Fri/27 Vermont @ Denver (nc) Northeastern @ Colorado College (nc) Kendall Hockey Classic @ Sullivan Árena, Anchorage, AK Michigan vs Alaska Fairbanks (nc) Mercyhurst vs Alaska Anchorage (nc) Sat/10 St. Cloud State @ Miami (nc) Bowling Green @ Minnesota St. (nc) Merrimack @ North Dakota (nc) Vermont @ Denver (nc) Northeastern @ Colorado College (nc) Sat/28 Minnesota @ Michigan State (nc) Kendall Hockey Classic @ Sullivan Árena, Anchorage, AK Mercyhurst vs Alaska Fairbanks (nc) Michigan vs Alaska Anchorage (nc) Sun/11 Lake Superior St. @ Michigan Tech (nc) (Superior Cup) No. Michigan @ Minn. Duluth (nc) (Superior Cup) Thu/15 Denver @ Ohio State (nc) Fri/16 Colorado College @ Wisconsin Minnesota St. @ Minnesota Duluth Union College @ St. Cloud State (nc) Fri/4 Minnesota @ North Dakota Brice Alaska Goal Rush Tournament @ Fairbanks, AK Rensselaer vs Alaska Anchorage (nc) Robert Morris vs Alaska Fairbanks (nc) Sat/5 Sat/17 Denver @ Ohio State (nc) Colorado College @ Wisconsin Minnesota St. @ Minnesota Duluth Union College @ St. Cloud State (nc) Minnesota @ North Dakota Fri/11 Brice Alaska Goal Rush Tournament @ Fairbanks, AK Robert Morris vs Alaska Anchorage (nc) Rensselaer vs Alaska Fairbanks (nc) Fri/23 Denver @ Minnesota (WCHA) Minnesota Duluth @ St. Cloud State Wisconsin @ Minnesota State Michigan Tech @ Colorado College North Dakota @ Alaska Anchorage Sat/24 Denver @ Minnesota Fri/18 Minnesota Duluth @ St. Cloud State Wisconsin @ Minnesota State Michigan Tech @ Colorado College North Dakota @ Alaska Anchorage St. Cloud State @ Michigan Tech Fri/30 New Hampshire @ Wisconsin (nc) Clarkson @ Minnesota Duluth (nc) Alaska Anchorage @ Minnesota Minnesota State @ Denver Sat/31 St. Cloud State @ Michigan Tech New Hampshire @ Wisconsin (nc) Clarkson @ Minnesota Duluth (nc) Minnesota State @ Denver NOVEMBER Sun/1 Alaska Anchorage @ Minnesota Fri/6 North Dakota @ Michigan Tech Minnesota @ Wisconsin Minn. Duluth @ Colorado College Denver @ Alaska Anchorage Sat/7 North Dakota @ Michigan Tech Minnesota @ Wisconsin Minn. Duluth @ Colorado College Fri/1 Denver @ Alaska Anchorage
- Fri/13 Alaska Anchorage @ Wisconsin Michigan Tech @ Minnesota Duluth Colorado College @ Minnesota State St. Cloud State @ North Dakota

Sat/14 Alaska Anchorage @ Wisconsin Michigan Tech @ Minnesota Duluth Bemidji State @ Minnesota (nc) Colorado College @ Minnesota State St. Cloud State @ North Dakota Sun/15 Bemidji State @ Minnesota (nc) Fri/20 Minnesota Duluth @ Minnesota Wisconsin @ St. Cloud State Sat/2 North Dakota @ Denver Robert Morris @ Colorado College (nc) Minnesota St. @ Alaska Anchorage Sat/21 Minnesota Duluth @ Minnesota Wisconsin @ St. Cloud State North Dakota @ Denver Robert Morris @ Colorado College (nc) Minnesota St. @ Alaska Anchorage Wisconsin @ Michigan State (nc) (College Hockey Showcase) Minnesota @ Michigan (nc) (College Hockey Showcase) Michigan Tech @ Minnesota State Subway Holiday Classic @ Engelstad Arena, Grand Forks Miami vs Bemidji State (nc) Ohio State vs North Dakota (nc) St. Cloud State @ Denver Alaska Anchorage @ Colorado College (College Hockey Showcase) Wisconsin @ Michigan (nc) (College Hockey Showcase) Michigan Tech @ Minnesota State Sun/3 Subway Holiday Classic @ Engelstad Arena, Grand Forks Ohio State vs Bemidji State (nc) Miami vs North Dakota (nc) St. Cloud State @ Denver Alaska Anchorage @ Colorado College DECEMBER Michigan Tech @ Wisconsin North Dakota @ Minnesota Duluth Fri/8 Minnesota State @ Minnesota Denver @ Colorado College St. Cloud State @ Alaska Anchorage Michigan Tech @ Wisconsin North Dakota @ Minnesota Duluth Sat/9 Minnesota @ Minnesota State Colorado College @ Denver St. Cloud State @ Alaska Anchorage Minnesota @ Michigan Tech Denver @ Minnesota Duluth Colorado College @ St. Cloud State Minnesota State @ Bemidji State (nc) Wisconsin @ North Dakota Sat/12 Minnesota @ Michigan Tech Denver @ Minnesota Duluth Colorado College @ St. Cloud State Minnesota State @ Bemidji State (nc) Wisconsin @ North Dakota Michigan Tech @ No. Michigan (nc) Nebraska Omaha @ Minnesota St. (nc) Sat/19 U.S. Under-20 @ North Dakota (x) Minnesota St. @ Nebraska Omaha (nc) Fri/22 Tue/29 Great Lakes Invitational @ Joe Louis Arena, Detroit, MI Rensselaer vs Michigan (nc) Michigan State vs Michigan Tech (nc) Florida College Hockey Classic @ Germain Arena, Estero, FL Maine vs Princeton (nc) Colorado College vs Cornell (nc) Wed/30 Great Lakes Invitational Fri/29 @ Joe Louis Arena, Detroit, MI Third Place Game (nc) Championship Game (nc) Florida College Hockey Classic @ Germain Arena, Estero, FL Third Place Game (nc) Championship Game (nc) JANUARY Catamount Cup @ Gutterson Fieldhouse, Burlington, VT Minnesota Duluth vs Mercyhurst Fri/5 TBA vs Vermont

Niagara vs North Dakota (nc) Colgate vs Notre Dame (nc) RIT @ Minnesota State (nc) Wells Fargo Denver Cup @ Magness Arena, Denver, CO St. Lawrence vs Boston College (nc) Nebraska Omaha vs Denver (nc) Catamount Cup @ Gutterson Fieldhouse, Burlington, VT Third Place Game Championship Game Shillelagh Tournament @ Sears Centre Arena, Hoffman Estates, IL North Dakota/Niagara vs Colgate (nc) Niagara/North Dakota vs Notre Dame (nc) Badger Hockey Showdown @ Kohl Center, Madison, WI Ferris State vs Yale (nc) Merrimack vs Wisconsin (nc) Dodge Holiday Classic @ Mariucci Arena, Minneapolis Northern Michigan vs Clarkson (nc) Bowling Green vs Minnesota (nc) Brown @ St. Cloud State (nc) RIT @ Minnesota State (nc) Wells Fargo Denver Cup @ Magness Arena, Denver, CO St. Lawrence vs Neb. Omaha (nc) Boston College vs Denver (nc) Badger Hockey Showdown @ Kohl Center, Madison, WI Merrimack vs Ferris State/Yale (nc) Ferris State/Yale vs Wisconsin (nc) Dodge Holiday Classic @ Mariucci Arena, Minneapolis Bowling Green vs N. Michigan/Clarkson (nc) N. Michigan/Clarkson vs Minnesota (nc) Brown @ St. Cloud State (nc) Colorado College @ Minn. Duluth Harvard @ Minnesota (nc) Michigan Tech @ St. Cloud State Minnesota State @ North Dakota Alaska Anchorage @ Denver U.S. Under-18 Team @ Wisconsin (x) Colorado College @ Minn. Duluth Harvard @ Minnesota (nc) Michigan Tech @ St. Cloud State Minnesota State @ North Dakota Alaska Anchorage @ Denver Tue/12 No. Michigan @ Michigan Tech (nc) Fri/15 St. Cloud State @ Quinnipiac (nc) Alaska Anchorage @ Michigan Tech North Dakota @ Minnesota Minnesota Duluth @ Minnesota St. Wisconsin @ Colorado College Sat/16 St. Cloud State @ Quinnipiac (nc) Alaska Anchorage @ Michigan Tech North Dakota @ Minnesota Minnesota Duluth @ Minnesota St. Wisconsin @ Colorado College North Dakota @ Cornell (nc) Denver @ Wisconsin Minnesota @ St. Cloud State Minn, Duluth @ Bemidii State (nc) Colorado College @ Alaska Anchorage Sat/23 North Dakota @ Cornell (nc) Denver @ Wisconsin St. Cloud State @ Minnesota Minnesota Duluth @ Bemidji St. (nc) Colorado College @ Alaska Anchorage Minnesota State @ Michigan Tech Wisconsin @ Minnesota Duluth Denver @ North Dakota St. Cloud State @ Colorado College Minnesota @ Alaska Anchorage Sat/30 Minnesota State @ Michigan Tech Wisconsin @ Minnesota Duluth Denver @ North Dakota St. Cloud State @ Colorado College Minnesota @ Alaska Anchorage FEBRUARY Minnesota Duluth @ Michigan Tech (Winter Carnival) Alaska Anchorage @ St. Cloud State

Sat/6 Minnesota Duluth @ Michigan Tech (Winter Carnival) Michigan @ Wisconsin (nc)

(Camp Randall Hockey Classic) (U.S. Hockey Hall of Fame Game) Alaska Anchorage @ St. Cloud State Denver @ Air Force (nc) Mercyhurst @ Colorado College (nc) Minnesota State @ Wisconsin North Dakota @ St. Cloud State Minnesota @ Denver Sat/13 Minnesota State @ Wisconsin North Dakota @ St. Cloud State Minnesota @ Denver

Fri/12

Fri/19 St. Cloud State @ Wisconsin Colorado College @ Minnesota Alaska Anchorage @ Minnesota St. Minnesota Duluth @ North Dakota Michigan Tech @ Denver

Sat/20 St. Cloud State @ Wisconsin Colorado College @ Minnesota Alaska Anchorage @ Minnesota St. Minnesota Duluth @ North Dakota Michigan Tech @ Denver Fri/26 Wisconsin @ Michigan Tech Minnesota @ Minnesota Duluth Denver @ Minnesota State North Dakota @ Colorado College

Alaska Fairbanks @ Alaska Anchorage (nc) Sat/27 Wisconsin @ Michigan Tech Minnesota @ Minnesota Duluth Denver @ Minnesota State North Dakota @ Colorado College

Alaska Anchorage @ Alaska Fairbanks (nc) MARCH

Wisconsin @ Minnesota Fri/5 @ Target Center, Minneapolis, MN St. Cloud State @ Minnesota State Michigan Tech @ North Dakota Colorado College @ Denver Minn. Duluth @ Alaska Anchorage

Sat/6 Minnesota State @ St. Cloud State Michigan Tech @ North Dakota Denver @ Colorado College Minn. Duluth @ Alaska Anchorage Sun/7 Wisconsin @ Minnesota (WCHA)

WCHA Playoffs/1st Round Fri/12 - Sun/14

2010 Red Baron™ WCHA Final Five @ Xcel Energy Center, Saint Paul, MN Thu/18 No. 5 vs No. 4 Fri/19 Semi-Final #1

- Semi-Final #2
- Sat/20 Third Place Game Championship Game

2010 NCAA Division I Men's Tournament NCAA East Regional @ Times Union Center, Albany, NY Fri/26 Semi-Final #1 Semi-Final #2 Sat/27 Championship Game

- NCAA West Regional @ Xcel Energy Center, St. Paul, MN Semi-Final #1 Fri/26 Semi-Final #2 Sat/27 Championship Game NCAA Northeast Regional @ DCU Center, Worcester, MA Sat/27 Semi-Final #1
- Semi-Final #2 Sun/28 Championship Game NCAA Midwest Regional @ Allen County War Memorial Coliseum. Fort Wayne, IN
- Sat/27 Semi-Final #1 Semi-Final #2
- Sun/28 Championship Game

APRIL 2010 NCAA Men's Frozen Four

- @ Ford Field, Detroit, MI Thu/8 Semi-Final #1
 - Semi-Final #2
- Sat/10 National Championship Game

Mercyhurst @ Denver (nc)

Air Force @ Colorado College (nc)

Shillelagh Tournament

@ Sears Centre Arena,

Hoffman Estates, IL



ALASKA ANCHORAGE

Oct. 23-24 • Anchorage, Alaska

COLORADO COLLEGE

Feb. 26-27 • Colorado Springs, Colo.

DENVER

Nov. 20-1 • Denver, Colo. Jan. 29-30 • Ralph Engelstad Arena



Head Coach Dave Shyiak



Forward Kevin Clark

SCHOOL INFORMATION

Location	Anchorage, Alaska
Enrollment	
Nickname	Seawolves
Colors	Green & Gold
	WCHA
Chancellor	Fran Ulmer
Athletics Director	Dr. Steve Cobb
Arena	Sullivan Arena (6,251)
Press Box Phone	(907) 279-2071

TEAM INFORMATION

Dave Shyiak
Northern Michigan/1993
(907) 786-1227
40-86-19/5th year
Same
Campbell Blair
Maine/1991
Regg Simon
Alaska Anchorage/2001.
14-17-5
9-14-5 (9th)
18 (10F, 5D, 3G)
6 (3F, 3D, 0G)

MEDIA RELATIONS

SID	Dallas Baldwin
E-Mail	dallas@uaa.alaska.edu
Office Phone	(907) 786-4625
Cell Phone	(774) 239-6809
Fax	(907) 563-4565
Website	GoSeawolves.com

KEY RETURNEES

Kevin Clark, F, (34 GP, 13-18--31) Tommy Grant, F, (32 GP, 15-10--25) Josh Lunden, F (34 GP, 14-6--20) Bryce Christianson, G (8-8-4, 2.60, .893)

KEY LOSSES

Paul Crowder, F (35 GP, 14-19--33) Mat Robinson, D (35 GP, 3-12--15)



Head Coach Scott Owens

SCHOOL INFORMATION

Location	Colorado Springs, Colo.
Enrollment	
Nickname	Tigers
Colors	Black & Gold
Conference	WCHA
President	Richard F. Celeste
Athletics Director	Ken Ralph
Arena Colorado Spi	rings World Arena (7,343)
Press Box Phone	(719) 540-6520

Forward

Bill Sweatt

TEAM INFORMATION

Scott Owens
Colorado College/1979
(719) 389-6480/477-2181
239-133-35/10th year
Same
Joe Bonnett
Western Michigan/1993
Mike Guentzel
Minnesota/1987
12-9-7 (t-3rd)
g 19 (12 F, 6 D, 1 G)

MEDIA RELATIONS

SID	Dave Moross
E-Mail dmor	oss@coloradocollege.edu
Office Phone	(719) 389-6755
Cell Phone	(719) 492-4347
Fax	(719) 389-6256
Website	CCTigers.com

KEY RETURNEES

Bill Sweatt, F (37 GP, 12-11--23) Stephen Schultz, F (35 GP, 10-4--14) Andreas Vlassopoulos, F (31 GP, 3-9--12) Nate Prosser, D (38 GP, 5-8--13) Gabe Guentzel, D (36 GP, 3-14--17)

KEY LOSSES

Chad Rau, F (38 GP, 18-19--37) Eric Walsky, F (38 GP, 12-24--36) Brian Connelly, D (38 GP, 3-24--27) Richard Bachman, G (14-11-10, 2.63, .914)



Head Coach George Gwozdecky



Forward Rhett Rakhshani

SCHOOL INFORMATION

Location	Denver, Colo.
Enrollment	11,328
Nickname	Pioneers
Colors	Crimson & Gold
Conference	WCHA
Chancellor	Robert D. Coombe
Athletics Director	Peg Bradley-Doppes
Arena	Magness Arena (6,026)
Press Box Phone	(303) 871-3922

TEAM INFORMATION

Head Coach	George Gwozdecky
Alma Mater/Year	Wisconsin/1978
Office Phone	(303) 871-3397
Record at DU	346-217-46/16th year
Career Record	429-311-65/21st year
Assistant Coach	Steve Miller
Alma Mater/Year	St. Mary's/1988
Assistant Coach	Derek Lalonde
Alma Mater/Year	Cortland State/1995
2008-09 Overall Record	23-12-5
2008-09 WCHA Record	16-8-4 (2nd)
Letterwinners Returning	21 (12 F, 7 D, 2 G)
Letterwinners Lost	6 (2 F, 3 D, 1 G)

MEDIA RELATIONS

SID	Erich Bacher
E-Mail	ebacher@du.edu
Office Phone	(303) 871-2390
Cell Phone	(720) 318-5538
Fax	(303) 871-3890
Website	DenverPioneers.com

KEY RETURNEES

Anthony Maiani, F (40 GP, 11-30-41) Rhett Rakhshani, F (38 GP, 15-22--37) Patrick Wiercioch, D (36 GP, 12-23--35) Joe Colborne, F (40 GP, 10-21--31) Kyle Ostrow, F (40 GP, 14-14--28) Tyler Ruegsegger, F (35 GP, 15-11--26) Marc Cheverie, G (23-12-5, 2.34, .921)

KEY LOSSES

Patrick Mullen, D/F (38 GP, 4-21--25) Tyler Bozak, F (19 GP, 8-15--23)



MICHIGAN TECH

Nov. 6-7 • Houghton, Mich, Mar. 5-6 • Ralph Engelstad Arena



Head Coach Jamie Russell



Forward Malcolm Gwilliam

SCHOOL INFORMATION

Location	Houghton, Mich.
Enrollment	
Nickname	Huskies
Colors	Silver, Gold & Black
Conference	WCHA
President	Dr. Glenn Mroz
Athletics Director	Suzanne Sanregret
Arena John J. Ma	acInnes Ice Arena (4,128)
Press Box Phone	(906) 487-2337

TEAM INFORMATION

TEAM INFORMATION	Tool
Head Coach	Jamie Russell
Alma Mater/Year	Michigan Tech/1989
Office Phone	(906) 487-2104
Record at MTU	61-137-32/7th year
Career Record	Same
Assistant Coach	Chris Tok
Alma Mater/Year	Wisconsin/1996
Assistant Coach	Pat Mikesch
Alma Mater/Year	Michigan Tech/1996
2008-09 Overall Record	6-25-7
2008-09 WCHA Record	2-19-7 (10th)
Letterwinners Returning	18 (10 F, 6 D, 2 G)
Letterwinners Lost	

MEDIA RELATIONS

SID	lan Marks
E-Mail	imarks@mtu.edu
Office Phone	(906) 487-2351
Fax	(906) 487-3062
Website	. MichiganTechHuskies.com

KEY RETURNEES

Jordan Baker, F (38 GP, 16-11--27) Brett Olson, F (38 GP, 10-13--23) Drew Dobson, D/F (37 GP, 5-14--19) Deron Cousens, D (38 GP, 5-11--16) Malcolm Gwilliam, F (9 GP, 2-5--7)

KEY LOSSES

Geoff Kinrade, D (38 GP, 3-13--16) Rob Nolan, G (2-17-5, 3.09, .894)

MINNESOTA

Oct. 10-16 • Ralph Engelstad Arena Jan. 15-16 • Minneapolis, Minn.



Head Coach Don Lucia

SCHOOL INFORMATION

Location	Minneapolis, Minn.
Enrollment	50,402
Nickname	Golden Gophers
Colors	Maroon & Gold
Conference	WCHA
President	Robert Bruininks
Athletics Director	Joel Maturi
Arena	Mariucci Arena (10,000)
Press Box Phone	(612) 626-0844

Forward

Jordan Schroeder

TEAM INFORMATION

Head Coach	Don Lucia
Alma Mater/Year	Notre Dame/1981
Office Phone	(612) 625-2886
Record at UM	256-126-45/11th year
Career Record	535-281-74/23rd year
Assistant Coach	John Hill
Alma Mater/Year	Alaska Anchorage/1988
Assistant Coach	Grant Potulny
Alma Mater/Year	Minnesota/2004
2008-09 Overall Record	17-13-7
2008-09 WCHA Record	12-11-5 (5th)
Letterwinners Returning	20 (12 F, 6 D, 2 G)
Letterwinners Lost	4 (3 F, 1 D)

MEDIA RELATIONS

SID	Jim Strick
E-Mail	stric085@umn.edu
Office Phone	(612) 625-9379
Cell Phone	(651) 592-5741
Fax	(612) 625-0359
Website	GopherSports.com

KEY RETURNEES

Jordan Schroeder, F (35 GP, 13-32--45) Jay Barriball, F (34 GP, 11-23--34) Cade Fairchild, D (35 GP, 9-24--33) Alex Kangas, G (17-11-6, 2.79, .901)

KEY LOSSES

Ryan Stoa, F (36 GP, 24-22--26) Justin Bostrom, F (37 GP, 5-4--9) R.J. Anderson, D (37 GP, 0-4--4)

MINNESOTA DULUTH

Dec. 4-5 • Duluth, Minn. Feb. 19-20 • Ralph Engelstad Arena



Head Coach Scott Sandelin



Forward Justin Fontaine

SCHOOL INFORMATION

Location	Duluth, Minn.
Enrollment	11,300
Nickname	Bulldogs
Colors	Maroon & Gold
Conference	WCHA
Chancellor	Dr. Kathryn Martin
Athletics Director	Bob Nielson
Arena Duluth Entertainment and	d Convention Center (5,294)
Press Box Phone	(218) 727-7939

TEAM INFORMATION

Hea	ad Coach	Scott Sandelin
Alm	na Mater/Year	North Dakota/1986
Offi	ice Phone	(218) 726-8579
Rec	ord at UMD	144-173-45/10th year
Car	eer Record	Same
Ass	istant Coach	Steve Rohlik
Alm	na Mater/Year	Wisconsin/1990
Ass	istant Coach	Brett Larson
Alm	na Mater/Year	Minnesota Duluth/2004
200	8-09 Overall Record	22-13-8
200	8-09 WCHA Record	10-11-7 (7th)
Let	terwinners Returning	. 17 (10 F, 6 D, 1 G)
Let	terwinners Lost	

MEDIA RELATIONS

SID	Bob Nygaard
E-Mail	bnygaard@d.umn.edu
Office Phone	(218) 726-8191
Cell Phone	(218) 341-0524
Fax	(218) 726-6529
Website	UMDBulldogs.com

KEY RETURNEES

Justin Fontaine, F (43 GP, 15-33--48) Mike Connolly, F (43 GP, 13-29--42) Jack Connolly, F (43 GP, 10-19--29) Jordan Fulton, F (42 GP, 12-5--17)

KEY LOSSES

MacGregor Sharp, F (43 GP, 26-24--50) Josh Meyers, D (43 GP, 10-18--28) Alex Stalock, G (21-13-8, 2.13, .924, 5 SO)

MINNESOTA STATE

Jan. 8-9 • Ralph Engelstad Arena

ST. CLOUD STATE

Nov. 13-14 • Ralph Engelstad Arena Feb. 12-13 • St. Cloud, Minn.

WISCONSIN

Dec. 11-12 • Ralph Engelstad Arena



Head Coach Troy Jutting



Defenseman Kurt Davis

SCHOOL INFORMATION

Location	Mankato, Minn.
Enrollment	
	Mavericks
Colors	Purple & Gold
Conference	WCHA
President	Dr. Richard Davenport
Athletics Director	Kevin Buisman
Arena	Alltel Center (4,832)
Press Box Phone	

TEAM INFORMATION

Head Coach	Troy Jutting
Alma Mater/Year	Minnesota State/1987
Office Phone	(507) 389-5196
Record at MSU	142-162-44/10th year
Career Record	Same
Assistant Coach	Darren Blue
Alma Mater/Year	. Minnesota State/1996
Assistant Coach	Todd Knott
Alma Mater/Year	Bemidji State/2002
2008-09 Overall Record	15-17-6
2008-09 WCHA Record	11-13-4 (8th)
Letterwinners Returning	18 (13 F, 5 D)
Letterwinners Lost	6 (2 F, 2 D, 2 G)

MEDIA RELATIONS

SID	Paul Allan
E-Mail	paul.allan@mnsu.edu
Office Phone	(507) 389-2625
Cell Phone	(507) 381-7503
Fax	(507) 389-1923
Website	MSUMavericks.com

KEY RETURNEES

Kurt Davis, D (38 GP, 6-25--31) Kael Mouillierat, F (30 GP, 17-13--30) Geoff Irwin, F (38 GP, 12-16--28) Rylan Galiardi, F (8-20--28) Mike Louwerse, F (36 GP, 13-13--26)

KEY LOSSES

Mick Berge, F (38 GP, 7-24--31) Trevor Bruess, F (35 GP, 12-5--17) Mike Zacharias, G (14-14-6, 2.99, .911)



Head Coach Bob Motzko

SCHOOL INFORMATION

Location	St. Cloud, Minn.
Enrollment	
Nickname	Huskies
Colors	Cardinal & Black
Conference	WCHA
President	Dr. Earl H. Potter III
Athletics Director	Dr. Morris Kurtz
Arena	National Hockey Center (5,371)
Press Box Phone	(320) 308-5227

TEAM INFORMATION

Bob Motzko
St. Cloud State/1987
(320) 308-4806
81-60-19/5th year
Same
Eric Rud
. Colorado College/1997
Mike Gibbons
Bemidji State/1981
18-17-3
13-13-2 (6th)
22 (12 F, 8 D, 2 G)
5 (3 F, 1 D, 1 G)
Tom Nelson
nelson@stcloudstate.edu
(320) 308-2141
(320) 224-0813
(320) 308-2099
StCloudState.edu

KEY RETURNEES

Garrett Roe, F (38 GP, 17-31--48) Ryan Lasch, F (38 GP, 18-24--42) Garrett Raboin, D (38 GP, 10-23--38) Aaron Marvin, F (38 GP, 10-17--27)

KEY LOSSES


John Swanson, F (37 GP, 9-17--26) David Carlisle, D (30 GP, 2-5--7) Jase Weslosky, G (16-13-2, 2.70, .913)



Forward Ryan Lasch



Head Coach Mike Eaves



Defenseman Ryan McDonagh

SCHOOL INFORMATION

Location	Madison, Wis.
Enrollment	42,041
Nickname	Badgers
Colors	Cardinal & White
Conference	WCHA
Chancellor	Carolyn "Biddy" Martin
Athletics Director	Barry Alvarez
Arena	Kohl Center (15,237)
Press Box Phone	(608) 265-4336

TEAM INFORMATION

Head Coach	Mike Eaves
Alma Mater/Year	Wisconsin/1978
Office Phone	(608) 262-3932
Record at UW	143-111-34/7th year
Career Record	Same
Associate Head Coach	Mark Osiecki
Alma Mater/Year	Wisconsin/1994
Assistant Coach	Kevin Patrick
Alma Mater/Year	Notre Dame/1992
2008-09 Overall Record	
2008-09 WCHA Record	14-11-3 (t-3rd)
Letterwinners Returning	21 (13 F, 7 D, 1 G)
Letterwinners Lost	

MEDIA RELATIONS

SID	Paul Capobianco
E-Mail	phc@athletics.wisc.edu
Office Phone	(608) 263-1983
Cell Phone	(608) 219-6278
Fax	(608) 262-8184
Website	UWBadgers.com

KEY RETURNEES

Derek Stepan, F (9-24--33) Blake Geoffrion, F (15-13--28) John Mitchell, F (15-11--26) Brendan Smith, D (9-14--23) Ryan McDonagh, D (5-11--16) Jake Gardiner, D (3-18--21)

KEY LOSSES

Jamie McBain, D (7-30--37) Tom Gorowsky, F (12-18--30) Shane Connelly, G (19-14-4, 2.51, .913)

MERRIMACK

Oct. 9-10 • Ralph Engelstad Arena

COLGATE

CORNELL

Jan. 22-23 • Ithaca, N.Y.

Jan. 3 • Hoffman Estates, III. (Notre Dame Shillelagh Tournament)



Head Coach Don Vaughan



Forward David McIntyre

SCHOOL INFORMATION

Location	Hamilton, N.Y.
Enrollment	
Nickname	Raiders
Colors	Maroon, Gray & White
Conference	ECAC Hockey
President (interim)	Lyle Roelofs
Athletics Director	David Roach
Arena	Starr Rink (2,246)
Press Box Phone	(315) 228-6820

TEAM INFORMATION

Don Vaughan
St. Lawrence/1984
(315) 315-7572
269-253-59/17th year
Same
Brad Dexter
Colgate/1996
Jason Lefevre
Colgate/2002
12-18-7
7-12-5 (10th)
17 (12 F, 2 D, 3 G)

MEDIA RELATIONS

SID	John Gilger
E-Mail	jgilger@colgate.edu
Office Phone	(315) 228-7860
Cell Phone	(607) 643-3351
Fax	(315) 228-7977
Website	

KEY RETURNEES

David McIntyre, F (37 GP, 21-22--43) Austin Smith, F (37 GP, 17-14--31) Brian Day, F (34 GP, 14-13--27) Kevin McNamara, D (42 GP, 2-15--17) Charles Long, G (10-10-6, 2.52, .909)

KEY LOSSES

Nick St. Pierre, D (36 GP, 4-13--17) Jason Fredricks, D (37 GP, 5-11--17)



Head Coach Mike Schafer

SCHOOL INFORMATION

Location	Ithaca, N.Y.
Enrollment	
Nickname	Big Red
Colors	Carnelian Red & White
Conference	ECAC Hockey/lvy League
President	Dr. David J. Skorton
Athletics Director	J. Andrew Noel, Jr.
Arena	James Lynah Rink (4,267)
Press Box Phone	(607) 255-3533

Forward

Colin Greening

TEAM INFORMATION

Head Coach	Mike Schafer
Alma Mater/Year	Cornell/1986
Office Phone	(607) 255-6674
Record at Cornell	276-149-49/15th year
Career Record	Same
Associate Head Coach	Casey Jones
Alma Mater/Year	Cornell/1990
Assistant Coach	Scott Garrow
Alma Mater/Year	Western Michigan/1992
2008-09 Overall Record	22-10-4
2008-09 ECAC Record	13-6-3 (2nd)
2008-09 Ivy League Reco	ord5-4-1 (3rd)
Letterwinners Returning	g 18 (11 F, 5 D, 2 G)
Letterwinners Lost	

MEDIA RELATIONS

SID	Kevin Zeise
E-Mail	kjz3@cornell.edu
Office Phone	(607) 255-5627
Cell Phone	(603) 748-1268
Fax	(607) 255-9791
Website	CornellBigRed.com

KEY RETURNEES

Riley Nash, F (36 GP, 13-22--35) Colin Greening, F (36 GP, 15-16--31) Blake Gallagher, F (35 GP, 7-21--28) Brendon Nash, D (34 GP, 2-16--28) Ben Scrivens, G (22-10-4, 1.81, .931, 7 SO)

KEY LOSSES

Evan Barlow, F (35 GP, 13-15--28) Michael Kennedy, F (32 GP, 10-10--20)



Head Coach Mark Dennehy



Defenseman Pat Bowen

SCHOOL INFORMATION

Location	North Andover, Mass.
Enrollment	
Nickname	Warriors
Colors	Blue & Gold
Conference	Hockey East
President	Dr. Ronald Champagne
Athletics Director	Glenn Hofmann
Arena	. J. Thom Lawler Arena (3,000)
Press Box Phone	(978) 837-5397

TEAM INFORMATION

Head Coach	Mark Dennehy
Alma Mater/Year	Boston College/1991
Office Phone	(978) 837-5341
Record at Merrimack	
Career Record	Same
Assistant Coach	Phil Roy
Alma Mater/Year	Clarkson/2000
Assistant Coach	TBA
2008-09 Overall Record	
2008-09 HEA Record	5-19-3 (9th)
Letterwinners Returning	22 (14 F, 6 D, 2 G)
Letterwinners Lost	6 (4 F, 2 D)

MEDIA RELATIONS

SID	Brad Davis
E-Mail	davisb@merrimack.edu
Office Phone	
Cell Phone	(978) 886-8968
Fax	(978) 837-5079
Website	MerrimackAthletics.com

KEY RETURNEES

Rob Ricci, F (31 GP, 11-12--23) Chris Barton, F (34 GP, 9-14--23) Jesse Todd, F (34 GP, 7-16--23) Karl Stollery, D (34 GP, 5-11--16) Joe Cannata, G (7-11-4, 2.35, .918)

KEY LOSSES

Grant Farrell, D (25 GP, 0-5--5)



ΜΙΑΜΙ

Nov. 28 • Ralph Engelstad Arena (Subway Holiday Classic)

Location Oxford, Ohio Enrollment 18,937 Nickname RedHawks Colors Red & White Conference CCHA President Dr. David C. Hodge Athletics Director Brad Bates Arena Steve Cady Arena (3,462) Press Box Phone (513) 529-1427

Head CoachEnrico BlasiAlma Mater/YearMiami/1994Office Phone(513) 529-9800Record at Miami210-151-29/11th yearCareer RecordSameAssistant CoachBrent BrekkeAlma Mater/YearWestern Michigan/1994Assistant CoachChris BergeronAlma Mater/YearMiami/19932008-09 Overall Record23-13-12008-09 CCHA Record17-7-4 (3rd)Letterwinners Returning17 (10 F, 5 D, 2 G)Letterwinners Lost6 (4 F, 2 D)

 SID
 Jim Stephan

 E-Mail
 stephajr@muohio.edu

 Office Phone
 (513) 529-4330

 Cell Phone
 (513) 330-1939

 Fax
 (513) 529-9832

 Website
 MURedhawks.com



Head Coach Enrico Blasi

SCHOOL INFORMATION

TEAM INFORMATION

MEDIA RELATIONS

KEY RETURNEES



Forward Carter Camper

Head Coach Dave Burkholder



Forward

Chris Moran

า der

NIAGARA

Jan. 2 • Hoffman Estates, III.

(Notre Dame Shillelagh Tournament)



SCHOOL INFORMATION

Location	Niagara University, N.Y.
Enrollment	
Nickname	Purple Eagles
Colors	Purple & White
Conference	CHA
President	Rev. Joseph L. Levesque, C.M.
Athletics Director	Ed McLaughlin
Arena	Dwyer Arena (2,100)
Press Box Phone	(716) 286-8794

TEAM INFORMATION

Head Coach	Dave Burkholder
Alma Mater/Year	RIT/1984
Office Phone	(716) 286-8239
Record at Niagara	144-121-28/9th year
Career Record	Same
Associate Coach	Tim Madsen
Alma Mater/Year	Niagara/2008
Assistant Coach	Greg Gardner
Alma Mater/Year	Niagara/2000
2008-09 Overall Record	
2008-09 CHA Record	9-5-4 (2nd)
Letterwinners Returning	16 (11 F, 4 D, 1 G)
Letterwinners Lost	

MEDIA RELATIONS

SID	Chris Smith
E-Mail	csmith@niagara.edu
Office Phone	(716) 286-8724
Cell Phone	(716) 628-0833
Fax	(716) 286-8582
Website	PurpleEagles.com

KEY RETURNEES

Chris Moran, F, Sr. (36 GP, 12-19--31) Egor Mironov, F, Sr. (35 GP, 16-12--28) Ryan Annesley, D, Sr. (34 GP, 2-10--12)

KEY LOSSES

Vince Rocco, F (36 GP, 12-19--31) Ted Cook, F (29 GP, 7-11--18) Juliano Pagliero, G (16-13-3, 2.38, .924)

NOTRE DAME

Jan. 3 • Hoffman Estates, III. (Notre Dame Shillelagh Tournament)



Head Coach Jeff Jackson



Defenseman Kyle Lawson

SCHOOL INFORMATION

Location	Notre Dame, Ind.
Enrollment	
Nickname	Fighting Irish
Colors	Gold & Blue
Conference	CCHA
President F	Rev. John I. Jenkins, C.S.C.
Athletics Director	Jack Swarbrick
Arena	Joyce Center (2,713)
Press Box Phone	(574) 631-4899

TEAM INFORMATION

Head Coach	Jeff Jackson
Alma Mater/Year	Michigan State/1978
Office Phone	(574) 631-3630
Record at Notre Dame	103-48-14/5th year
Career Record	285-100-39/11th year
Associate Head Coach	Paul Pooley
Alma Mater/Year	Ohio State/1984
Associate Coach	Andy Slaggert
Alma Mater/Year	Notre Dame/1989
2008-09 Overall Recor	'd 31-6-3
2008-09 CCHA Record	21-4-3 (1st)
Letterwinners Returni	ng 15 (9 F, 5 D, 1 G)
Letterwinners Lost	6 (4 F, 1 D, 1 G)

MEDIA RELATIONS

SID	Tim Connor
E-Mail	connor.21@nd.edu
Office Phone	(574) 631-7516
Fax	(574) 631-7941
Website	UND.com

KEY RETURNEES

Calle Ridderwall, F (40 GP, 17-15--32) Kevin Deeth, F (40 GP, 4-27--31) Billy Maday, F (39 GP, 16-14--30) Ian Cole, D (38 GP, 6-20--26) Kyle Lawson, D (40 GP, 4-19--23)

KEY LOSSES

Erik Condra, F (40 GP, 13-25--38) Christian Hanson, F (40 GP, 16-15--31) Jordan Pearce, G (30-6-3, 1.68, .931, 8 SO)

KEY LOSSES

Brian Kaufman, F (41 GP, 10-12--22) Justin Mercier, F (40 GP, 14-15-29)

Carter Camper, F, Jr. (40 GP, 20-22--42)

Chris Wideman, D, So. (39 GP, 0-26--26)

Connor Knapp, G, So. (13-5-3, 2.09, .904)

Cody Reichard, G, So. (10-8-2, 2.11, .914)

Pat Cannone, F, Jr. (41 GP, 11-24--35)

Andy Miele, F, Jr. (41 GP, 15-15--30)

OHIO STATE

Nov. 27 • Ralph Engelstad Arena (Subway Holiday Classic)



斡



Head Coach John Markell

Forward John Albert

SCHOOL INFORMATION

Location	Columbus, Ohio
Enrollment	53,715
Nickname	Buckeyes
Colors	Scarlet & Gray
Conference	CCHA
President	Gordon Gee
Athletics Director	Eugene Smith
Arena	Value City Arena (17,500)
Press Box Phone	(614) 688-5330 or 5331
	UNSUN

TEAM INFORMATION

Head Coach	John Markell
Alma Mater/Year	Bowling Green/1979
Office Phone	(614) 292-0820
Record at OSU	. 265-249-50/16th year
Career Record	Same
Assistant Coach	Jason Lammers
Alma Mater/Year	Geneseo/1998
Assistant Coach	Steve Brent
Alma Mater/Year	Ohio State/1998
2008-09 Overall Record	23-15-4
2008-09 CCHA Record	13-11-4 (5th)
Letterwinners Returning	21 (14 F, 7 D, 2 G)
Letterwinners Lost	3 (2 F, 1 D)

MEDIA RELATIONS

SID	Leann Parker
E-Mail	parker.387@osu.edu
Office Phone	(614) 688-0294
Cell Phone	(614) 266-4309
Fax	(614) 292-8547
Website	OhioStateBuckeyes.com

KEY RETURNEES

John Albert, F (42 GP, 11-28--39) Hunter Bishop, F (42 GP, 14-17--31) Peter Boyd, F (42 GP, 13-18--31) Shane Sims D (42 GP, 7-17--24) Dustin Carlson, G (21-12-3, 2,50, .917)

KEY LOSSES

Corey Elkins, F (42 GP, 18-23--41)



Chay Genoway (5), Evan Trupp (19) and Chris VandeVelde (29) celebrate after a goal against Minnesota on Jan. 9, 2009.



ALL-TIME RECORD VS. OPPONENTS

Opponent	Series	w	L	т	Pct.	GF	GA
Air Force	1980-88	3	0	0	1.000	23	3
Alabama-Huntsville	1989	2	0	0	1.000	23	11
University of Alberta	1965-76	5	1	0	.833	32	12
Alaska Anchorage	1984-09	39	16	3	.698	226	144
Alaska-Fairbanks	1990-94	4 1	2 0	0 0	.667	33 7	21 3
Army Bemidji State	1966 1970-09	17	1	1	1.000 .921	7 85	3 45
Boston College	1970-09	11	10	1	.523	81	75
Boston University	1982-08	11	7	1	.605	83	68
Bottineau (ND) Ind.	1948	1	0	0	1.000	7	4
Bowling Green State	1980-93	6	3	0	.667	48	33
Brandon (Man.) Univ.	1950	2	0	0	1.000	10	5
Brandon (Man.) Wheat Kings	1950-64	3	3	0	.500	32	19
Univ. of British Col.	1977-82	1	3	0	.250	14	17
Brown	1965-02	2	0	0	1.000	14	7
Univ. of Calgary Canisius	1974 2002-05	1 5	1 0	0 0	.500 1.000	12 31	11 4
Clarkson	1982-00	6	0	0	1.000	28	11
Colgate	1983	Ő	1	õ	.000	20	3
Colorado College	1948-09	131	75	10	.630	1016	803
Cornell	1967-08	4	2	0	.667	22	10
Crookston Cathedral	1947	1	1	0	.500	4	4
Crookston Pirates	1949	1	0	0	1.000	12	4
Dartmouth	1979-07	5	0	0	1.000	26	9
Denver	1950-09	129	110	8	.538	1010	939
Des Moines Oak Leafs	1962	0	1	0	.000	3	11
Estevan (Sask.) Bruins Fargo Flyers	1960 1947	1 2	0 1	0 0	1.000 .667	6 9	1 5
Fargo Independents	1947	2	1	0	.007	3	9
Ferris State	1981-03	5	1	0	.833	32	20
Findlay	2003	1	0	0	1.000	3	1
Flin Flon (Man.) Bombers	1952	0	1	0	.000	6	7
Fort Frances (Ont.) Canadians	1953	1	3	0	.250	13	16
Grand Forks Amerks	1947-51	4	2	3	.611	48	44
Grand Forks Legion	1947	1	2	0	.333	13	16
Harvard	1951-08	8	2	1	.773	53	22
Holy Cross	2004-06	2 2	0 0	0	1.000	8 14	2 5
Lake Superior State Maine	1973 1983-07	11	6	0 1	1.000 .639	72	63
U. of Manitoba	1949-79	5	1	0	.833	53	19
Massachusetts	2008	0	1	õ	.000	2	3
MassLowell	1985-92	5	4	0	.556	30	25
Miami (Ohio)	1999-05	2	0	0	1.000	8	2
Michigan	1948-07	40	45	4	.472	358	401
Michigan State	1950-08	62	36	2	.630	454	361
Michigan Tech	1948-09	136	90	9	.598	955	780
Minnesota Minnesota	1948-09	124	130	12	.489	921	920
Minnesota Duluth Minnesota Nationals	1954-09 1967	128 0	72 1	8 0	.635 .000	945 3	693 4
Minnesota State	1997	31	10	7	.000	204	130
Univ. of Montreal	1959	1	0	0	1.000	5	130
New Hampshire	1971-09	10	4	2	.688	83	46
Niagara	2000-02	3	0	0	1.000	15	8
North Dakota Freshman	1953	1	0	0	1.000	8	7
North Dakota State	1948	1	0	0	1.000	17	6
Northeastern	1982-08	9	5	3	.618	75	58
Northern Arizona	1978-86	8	0	0	1.000	72	18
Northern Michigan	1977-96	27	23	3	.538	234	202
Northwest (MN) Ag. Coll. Notre Dame	1947	2	0 16	0 1	1.000	19 143	4 137
Ohio State	1971-99 1979	15 2	0	0	.484 1.000	145	4
Princeton	2002-08	2	0	0	1.000	10	3
Providence	1981-89	8	5	õ	.615	58	42
Quinnipiac	2006	2	0	0	1.000	10	3
Univ. of Regina	1982	2	0	0	1.000	13	4
Regina (Sask.) Pats	1955	1	0	1	.750	9	8
Rensselaer	1960-90	7	1	0	.875	38	31
Rochester (MN) Mustangs	1964	0	1	0	.000	4	6
Russian Nationals	1960	0	1	0	.000	3	4
Univ. of Saskatchewan	1947-76	8	2	2	.750	71	43
Sioux City (IA) Suhawks	1951	0	2	0	.000	12	15 14
So. St. Paul (MN) Steers	1964-65	2	1	1	.625	19	14

Opponent	Series	w	L	т	Pct.	GF	GA
St. Boniface (Man.) Canadiens	1953-63	8	5	0	.615	87	62
St. Cloud State	1947-09	50	27	10	.632	316	269
St. John's (MN) Univ.	1950	1	0	0	1.000	11	2
St. Lawrence	1959-07	11	1	0	.917	55	27
St. Louis University	1973-75	2	5	0	.286	18	35
Swedish Nationals	1962	0	1	0	.000	2	8
Thief River Falls Thieves	1947-51	3	2	0	.600	23	21
Univ. of Toronto	1952-81	4	0	0	1.000	18	6
U.S. College All Stars	1968	1	0	1	.750	10	9
U.S. International	1981-86	6	2	0	.750	40	22
U.S. Nationals	1958-71	1	5	2	.250	21	35
U. S. Olympic Team	1955-88	0	6	2	.125	20	49
Vermont	1981-00	2	0	0	1.000	15	5
Warroad Lakers	1956-64	3	4	0	.429	33	39
Waterloo Black Hawks	1964	1	0	0	1.000	7	0
Wayne State	2003	1	0	0	1.000	8	2
Western Michigan	1997	4	0	0	1.000	28	12
Western Ontario Univ.	1967	1	0	0	1.000	3	2
Wichita (Kan.) Flyers	1948	1	0	0	1.000	13	5
Winnipeg Army	1949	1	0	0	1.000	10	3
Winnipeg Barons	1953-56	3	1	0	.750	28	9
Winnipeg Black Hawks	1950-51	6	0	0	1.000	10	3
Winnipeg Canadians	1950	1	1	0	.500	11	10
Winnipeg Drewrys	1956	2	0	0	1.000	12	6
Winnipeg Maroons	1952-63	4	3	2	.556	31	29
Winnipeg Monarchs	1957-62	3	0	0	1.000	21	5
Winnipeg Rangers	1961-62	4	0	0	1.000	37	8
Univ. of Winnipeg	1975	2	0	0	1.000	17	1
Wisconsin	1968-09	60	83	10	.425	516	576
Yale	1960-04	5	0	0	1.000	46	11

The above listing includes games counted in season records and does not include international exhibition games.

Bold indicates 2009-10 opponents.

Most Wins Against: Michigan Tech (136) Most Losses To: Minnesota (130) Most Total Games Against: Minnesota (266)

A

* Conference games	1-7-56* A L 5-8	12-10-83* H W 5-1	Denver
Playoff games denoted as WCHA or NCAA	1-9-56* A L 2-7	2-10-84* A W 8-0	UND leads 129-110-8
	2-8-57* H W 6-3	2-11-84* A W 7-4	Home: 79-39-5
Alaska Anchorage	2-9-57* H W 5-4	1-18-85* A L 3-4 ot	Away: 49-64-3
	2-19-57* A L 4-6	1-19-85* A W 5-2	Neutral: 1-7-0
Home: 24-3-3 Away: 14-13-0	2-20-57* A L 6-7 2-7-58* A L 1-7 2-8-58* A L 2-9	2-15-85* H W 4-1 2-16-85* H W 6-1 2-14-86* H W 6-3	DateSiteW-L-TScorePlayoffs2-1-50AW18-3
Neutral: 1-0-0 Date <u>Site W-L-T</u> <u>Score</u> <u>Playoffs</u>	2-9-59 H W 6-4 2-10-59 H W 4-2	2-14-60" H W 0-5 2-15-86* H W 9-6 11-21-86* H W 7-3	No meetings in 1950-51 2-19-52* A W 5-4
1-8-84 A W 3-2 ot	3-2-59 A W 7-2	11-22-86* H W 11-2	2-20-52* A L 0-6
12-20-85 H W 5-0	3-3-59 A L 5-9	12-5-86* A W 4-3 ot	1-8-53* H W 4-3
12-21-85 H W 3-2	1-11-60* H W 7-2	12-6-86* A L 2-3	1-9-53* H W 2-1
10-30-87 H W 4-3	1-12-60* H W 5-1	3-6-87 H W 6-2 WCHA	12-25-53* A W 9-5
10-31-87 H W 4-2	1-29-60* A W 8-2	3-7-87 H L 1-2 WCHA	12-26-53* A W 7-2
1-18-91 H W 6-5	1-30-60* A W 7-5	11-6-87* A T 3-3 ot	12-13-54* H L 4-8
1-19-91 H W 7-3	1-9-61* H L 4-9	11-7-87* A W 5-2	12-14-54* H W 4-3
11-20-92 A L 2-3	1-10-61* H W 10-5	2-5-88* H W 6-1	2-5-55* A L 2-9
11-21-92 A L 3-4	1-16-61* A L 4-9	2-6-88* H W 9-3	2-7-55* A L 1-7
12-2-94 A L 4-8	1-17-61* A W 5-2	10-21-88* A W 6-5 ot	1-5-56* A L 3-6
12-3-94 A L 5-6 ot	12-18-61* H W 9-4	10-22-88* A W 5-2	1-6-56* A L 1-3
1-14-94* A L 1-2	12-19-61* H W 8-1	12-16-88* H W 3-2	2-6-56* H W 6-2
1-15-94* A L 2-4	2-13-63* A W 7-1	12-17-88* H W 5-1	2-7-56* H W 8-6
3-3-95* H W 4-3	2-16-63* A W 7-6	11-24-89* H W 5-4	1-18-57* H W 2-1
3-4-95* H W 6-4	1-10-64* H W 7-2	11-25-89* H T 1-1 ot	1-19-57* H W 7-1
11-17-95* A L 2-4	1-11-64* H W 5-3	1-19-90* A W 7-2	2-22-57* A W 5-2
11-18-95* A L 3-7	12-28-65 N W 11-3	1-20-90* A W 5-4	2-23-57* A L 1-3
1-12-96* H W 6-4	2-16-65* A W 8-2	11-9-90* H W 6-4	2-3-58* H W 9-0
1-13-96* H W 7-6	2-20-65* A W 7-6 ot	11-10-90* H W 2-1 ot	2-4-58* H W 2-1
11-22-96* A L 2-3	1-18-66* H W 6-4	1-11-91* A W 3-2	3-5-58* A L 3-4
11-23-96* A W 5-3	1-19-66* H W 8-1	1-12-91* A L 4-6	3-7-58* A W 4-1
2-21-97* H W 2-0	12-28-67 N W 3-2 ot	10-25-91* H W 5-4	3-15-58 N L 2-6 NCAA
2-22-97* H W 4-0	1-31-67* A W 6-2	10-26-91* H L 4-5	12-15-58 H W 4-3 ot
2-6-98* A W 4-1	2-4-67* A W 4-2	1-17-92* A L 2-5	12-16-58 H W 4-3
2-7-98* A W 6-1	11-28-67* H W 9-0	1-18-92* A L 1-6	2-27-59 A W 6-4
2-19-99* H W 8-0	11-29-67* H W 7-0	12-19-92* H W 8-5	2-28-59 A L 2-6
2-20-99* H W 4-3	2-5-69* A W 5-4	12-20-92* H W 3-1	12-11-59* H L 3-6
11-12-99* A W 7-1	2-8-69* A W 5-4	1-22-93* A L 4-6	12-12-59* H L 2-5
11-13-99* A W 3-0	3-7-69 N L 4-5 WCHA	1-23-93* A W 5-4	1-26-60* A W 6-5
2-11-00* H W 2-1	1-16-70* H W 8-4	11-26-93* H L 3-5	1-27-60* A L 1-8
2-12-00* H W 6-3 12-1-00* A W 4-2	1-17-70* H W 6-2 2-5-71* A L 3-6	11-27-93* H L 2-5 2-25-94* A L 1-5	12-12-60* H L 2-7 12-13-60* H L 1-5 1-13-61* A L 1-15
12-2-00* A W 3-0 1-11-02* H L 1-2	2-6-71* A W 7-2 1-21-72* H W 8-7 ot	2-26-94* A T 5-5 ot 10-29-94* A L 2-8	1-13-61* A L 1-15 1-14-61* A L 2-6 1-5-62* A L 3-4
1-12-02* H T 4-4 11-15-02* H W 4-2	1-22-72* H W 4-2 11-10-72* H W 5-4	10-30-94* A L 0-6 2-17-95* H W 5-3	1-5-62* A L 5-4 1-6-62* A L 2-4 1-12-62* H W 4-2
11-16-02* H W 1-0 1-17-03* A W 11-2	11-11-72* H W 8-6 2-23-73* A L 2-4	2-18-95* H L 2-3 11-24-95* A L 5-9	1-12-02" H U 4-2 1-13-62* H L 4-5 ot 1-25-63* H W 7-4
1-18-03* A W 3-0	2-24-73* A L 1-3	11-25-95* A L 3-6	1-26-63* H W 3-1
3-19-04 N W 4-2 WCHA	12-7-73* A L 4-5 ot	12-6-96* H T 5-5 ot	2-12-63* A L 1-3
1-9-04* H W 6-2	12-8-73* A L 4-10	12-7-96* H W 7-3	2-15-63* A L 2-3
1-10-04* H T 2-2	1-18-74* H W 4-3	1-25-97* A W 3-0	3-9-63 A L 4-5 ot WCHA
12-3-04* H W 4-2 ot	1-19-74* H W 2-0	1-26-97* A L 3-8	3-16-63 N W 6-5 NCAA
12-4-04* H L 1-2	12-27-74* H W 8-7 ot	3-14-97 N W 5-1 WCHA	12-7-63* H T 1-1 ot
2-18-05* A W 6-3	12-28-74* H L 2-4	3-27-97 N W 6-2 NCAA	12-8-63* H L 1-6
2-19-05* A L 2-5	2-21-75* A L 3-4	11-7-97* A T 3-3	1-31-64* A L 1-2
1-6-06* A L 3-5 1-7-06* A W 5-0 11-17-06* A L 2-6	2-22-75* A L 2-9 11-14-75* A L 4-7	11-8-97* A W 4-2 1-9-98* H W 4-1	2-1-64* A L 2-4 3-12-64 A L 2-6 WCHA
11-18-06* A L 2-4	11-15-75* A L 4-5	1-10-98* H W 6-1	3-13-64 A T 3-3 WCHA
	1-16-76* H W 4-2	11-20-98* H L 4-5	1-15-65* H W 4-2
1-12-07* H T 3-3 ot 1-13-07* H W 4-0 1-25-08* H W 3-1	1-17-76* H W 3-2 11-5-76* A W 4-3	11-21-98* H W 5-4 ot 1-15-99* A W 5-4	1-16-65* H W 5-4 2-17-65* A L 4-5
1-26-08* H W 3-1 11-14-08* H L 2-3	11-6-76* A L 3-5 2-18-77* H W 5-4	1-16-99* A W 5-1 1-7-00* H T 1-1 1-8-00* H W 4-0	2-19-65* A W 5-3 12-17-65* A W 4-3
11-15-08* H W 3-1 2-20-09* A W 2-1 ot	2-19-77* H W 11-2 11-18-77* H L 3-6 11-19-77* H W 6-5	12-8-00* A L 4-6	12-18-65* A W 4-3 2-25-66* H L 2-7
2-21-09* A W 6-2	11-19-77* H W 6-5 1-13-78* A L 3-9 1-14-78* A W 9-4	3-16-01 N W 2-1 WCHA	2-26-66* H W 9-1 3-5-66 A L 4-5 ot WCHA
Colorado College	11-10-78* H W 6-1 11-11-78* H W 10-0	3-24-01 N W 4-1 NCAA 10-12-01* H W 6-2 10-13-01* H W 2-0	12-9-66* H W 5-3 12-10-66* H L 2-4
UND leads 132-75-10	2-16-79* A W 3-1	1-18-02* A L 5-6	2-1-67* A W 4-3
Home: 80-19-6	2-17-79* A W 6-1	1-19-02* A L 1-3	2-2-67* A L 4-9
Away: 45-55-4	3-6-79 H W 6-3 WCHA	1-3-03* H T 4-4 ot	3-11-67 A W 3-2 WCHA
Neutral: 7-1-0	3-7-79 H W 7-3 WCHA	1-4-03* H T 4-4 ot	11-17-67* H L 1-5
DateSiteW-L-TScorePlayoffs2-10-48AW8-4	10-26-79* H L 2-3	1-31-03* A L 3-5	11-18-67* H W 3-1
	10-27-79* H W 9-4	2-1-03* A L 1-4	2-16-68* A L 0-7
2-13-48 A L 3-6	1-25-80* A L 8-9 ot	2-13-04* H W 5-2	2-17-68* A L 2-8
12-10-48 A L 4-12	1-26-80* A W 7-3	2-14-04* H L 1-4	3-16-68 N L 0-4 NCAA
12-11-48 A L 4-12	11-14-80* A W 8-7 ot	11-5-04* H L 2-3 ot	11-15-68* H W 4-3
12-29-48 H W 5-3	11-15-80* A W 5-3	11-6-04* H W 2-1	11-16-68* H W 7-6
12-30-48 H W 6-3	1-23-81* H W 12-5	1-14-05* A L 1-2	2-4-69* A L 0-6
2-3-50 A L 5-8	1-24-81* H L 5-6	1-15-05* A L 0-1	2-7-69* A L 3-4
2-4-50 A T 3-3	11-13-81* A W 5-4	2-3-06* A W 4-2	12-19-69* H W 3-2 ot
2-19-51 H L 3-10	11-14-81* A L 2-3	2-4-06* A L 2-3	12-20-69* H W 3-2 ot
2-20-51 H L 3-7	1-15-82* A L 2-6	11-24-06* H L 3-4	1-9-70* A L 2-6
2-23-52* A L 5-9	1-16-82* A W 6-3	11-25-06* H W 5-2	1-10-70* A W 6-5
2-24-52* A L 2-9	2-5-82* H W 6-1	1-5-07* A L 0-1	12-4-70* H L 2-4
2-10-53* H W 12-4	2-6-82* H W 5-2	1-6-07* A W 2-1	12-5-70* H W 10-4
2-11-53* H W 10-3	11-12-82* A W 8-2	11-2-07* H W 6-2	1-1-71* A W 6-3
2-18-54* A L 3-5	11-13-82* A L 3-4	11-3-07* H L 1-4	1-2-71* A L 6-7
2-19-54* A L 1-2	1-14-83* H W 9-3	3-22-08 N W 4-2 WCHA	12-3-71* H W 8-4
2-3-55* A L 3-4	1-15-83* H W 8-1	11-7-08* A W 3-1	12-4-71* H W 5-3
2-4-55* A L 1-7 2-11-55* H W 4-3	2-4-83* H W 8-2 2-5-83* H W 5-3	11-8-08* A L 4-7 2-28-09* H T 4-4 ot	2-4-72* A W 4-3 ot 2-5-72* A L 3-7 12-2-72* A W 5-4
2-12-55* H L 3-4 12-13-55* H L 2-4	11-4-83* A W 5-2 11-5-83* A W 4-2	3-1-09* H W 4-3	12-3-72* A L 1-6
12-14-55* H W 5-4	12-9-83* H W 4-3		1-19-73* H L 5-10

NORTH DAKOTA

A

1-7-78* 12-178* 12-78* 12-78* 1-12-79* 1-10-79* 2-8-80* 1-9-81* 1-10-61* 2-13-81* 2-13-81* 2-13-81* 2-14-81* 11-28-81* 1-28-81* 1-28-81* 1-28-81* 1-28-81* 1-28-81* 1-28-81* 1-28-81* 1-28-81* 1-28-81* 1-28-81* 1-28-82* 12-10-82* 12-28-83* 12-29-83* 12-29-83* 12-29-93* 10-39-93* 10-39-93* 12-39-93* 10-39-93* 12-39-93* 10-39-93* 10-39-93* 10-39-93* 10-39-93* 10-39-93* 10-39-93* 10-39-93* 10-39-93* 10-39-93* 10-39-93	12-1-78* 12-2-78* 1-12-79* 1-13-79* 11-9-79* 11-10-79* 2-8-80* 2-9-80*
H H A A A A A H H A A A A H H H A A A A	H H A A A H H
L	W W W W W W W
$\begin{array}{cccccccccccccccccccccccccccccccccccc$	2-7 V 3-10 3-8 8-6 3-4 ot 7-3 8-5 4-5 11-5 4-3 3-0 7-1 5-2
WCHA WCHA WCHA WCHA WCHA	WCHA WCHA
12-11-99* H L 3-10-00** H W 3-12-00** H W 3-12-00** H W 11-4-00* A W 11-4-00* A W 2-16-01* H T 2-17-01* H W 3-10-02* H W 2-17-01* H W 3-2-02* H W 2-15-03* A L 3-14-03 H L 3-14-03 H W 3-12-03* A W 1-21-03* N L 2-4-05* H L 2-505* H L 2-24-05* A L 2-24-06* A W 2-24-07* A W 2-15-08	3-10-00** H W 3-11-00** H L 3-12-00** H W 11-3-00* A W 11-4-00* A W 2-16-01* H T 2-17-01* H W 3-1-02* H L
6-7 ot 7-3 5-4 5-2 3-6 2-5 6-5 5-4 5-3 5-2 5-4 8-4 5-2 5-4 8-4 5-2 11-2 9-1 10-0 7-2 5-4 ot 6-5 ot 5-0 4-0 7-0 3-1 1-1 ot 4-3 ot 3-5 2-5 2-6 4-5 ot	4-0 WCHA 1-2 WCHA 9-4 WCHA 5-2 7-4 3-3 ot 3-0 3-4 ot
$\begin{array}{cccccccccccccccccccccccccccccccccccc$	$\begin{array}{cccccccccccccccccccccccccccccccccccc$
$ \begin{bmatrix} 1 & 1-2 \\ 1 & 2-3 & ot \\ 2-6 \\ 1 & 2-6 \\ 1 & 0-3 & ot \\ 1 & 0-3 & 0t \\ 1 & 1-2 & 0t & 0t \\ 1 & 0-3 & 0t \\ 1 & 1-2 & 0t & 0t \\ 1 & 3-6 & 0t & 0t \\ 1 & 3-6 & 0t & 0t \\ 1 & 3-7 & 0t & 0t \\ 1 & 3-6 & 0t & 0t \\ 1 & 3-7 & 0t & 0t \\ $	L 2-3 ot L 2-6 N 4-2 T 3-3 ot L 0-3 L 1-5 N 2-0 WCF
IA 1-13-89* A 1-14-89* A 1-14-89* A 1-14-89* A 1-14-89* A 1-1-3-90* H 2-16-90* H 1-1-3-90* A 1-1-2-90* H 1-12-90* H 1-12-91* H 1-12-91* H 1-12-91* H 1-12-91* H 1-31-92* A 2-192* A 2-26-93* A 2-24-93* A 1-2-39* H 1-6-95* A 1-2-25-96* H 1-0-25-96* A 1-2-93* A 2-22-96* H 1-0-25-96* A 1-2-93* A 2-22-96* H 1-0-25-96* A 1-2-90* A 2-2-29-97* H 2-2-29-97* H 2-2-2-96* </td <td>IA 10-26-85* A 11-7-86* A 11-8-86* A 1-23-87* H 10-9-87* H 10-10-87* A 10-10-87* H 12-11-87* H 12-26-88 A 2-26-88 A 11-19-88* H IA 11-19-88*</td>	IA 10-26-85* A 11-7-86* A 11-8-86* A 1-23-87* H 10-9-87* H 10-10-87* A 10-10-87* H 12-11-87* H 12-26-88 A 2-26-88 A 11-19-88* H IA 11-19-88*
WWLLWLWWWWWWWWWWWWWWWWWWWWWWWWWWWWWWWW	W L W L W W W W
4-3 ot 5-4 WCHA 3-6 WCHA 3-6 WCHA 2-1 WCHA 2-1 WCHA 2-1 WCHA 2-1 WCHA 2-1 WCHA 3-5 WCHA 3-5 S 9-2 Y 7-3 Y 4-2 Y 2-6 Y 3-5 S 6-1 S 5-2 S 6-1 S 5-2 S 1-4 S 5-5 S 5-6 S 5-7 S 4-3 S 4-3 S 5-6 S 3-7 S 5-6 S 3-7 S 4-3 WCHA 4-2 WCHA 3-5 S 5-1 WCHA 5-2 S 3-3 S <t< td=""><td>5-2 3-4 4-5 ot 5-4 WCHA 3-6 WCHA 4-3 WCHA 2-1 10-2</td></t<>	5-2 3-4 4-5 ot 5-4 WCHA 3-6 WCHA 4-3 WCHA 2-1 10-2

NORTH DAKOTA

A

B-BB H L B-BB H L B-BB H L B-BB H C B-BB H L L B-BB H L L B-BB H L L B-BB H L B-BB H L L B-BB H L B-BB H <th></th> <th></th> <th></th> <th></th> <th></th> <th>I</th> <th></th> <th></th> <th></th> <th></th> <th>1</th> <th></th> <th></th> <th></th> <th></th> <th>1</th> <th></th> <th></th> <th></th>						I					1					1			
Distant N N Distant N <															WCHA				
L120 A W C4 <	12-28-08	N	L	2-1		12-21-68	N	W	5-4 50	:	11-30-90*	H W		6-1		1-10-58	Н	W	5-1
bito H W bito H W<			-					w											
Nume Display A U S 2 A L S 3 Display Display<					WCHA			w											
Numerical 2000 Discrete 2000 Discree 2000 Discrete 2000 Discrete	3-14-09	н	W	4-3	WCHA													_	
NUMBER 0000: NUMBER 000: NUMBER 0000: NUMBER 000: NUMBER 000: <td></td>																			
Description Description <thdescription< th=""> <thdescription< th=""></thdescription<></thdescription<>							н	w	5-3		3-7-92*	Н	L	3-5		12-1-62	Н		7-1
Amery Tory 5 Ib 201 A L So do Ib 202 A L So do Ib 202 A L So do			-12															L	
Deta: Mit: Victor Parter No. Control Parter No. Parter Parter No. Parter	Away: 51-	70-5																	
12-36 H W 5-3 VI.L 5-3 WU.N 2-2237 H L 16 2-2237 H W 6-3 WU.N 2-237 H L 16 2-237 H W 6-3 WU.N 5-3 M 10-24 A W 5-3 M 10-24 M </td <td></td> <td></td> <td>W-L-T</td> <td>Score</td> <td>Playoffs</td> <td></td>			W-L-T	Score	Playoffs														
11-100 M M 4 2 L<		Н		5-3	<u>,</u>					WCHA									
12249 M W 64 22522 H W 6.2 21522 A L 6.5 0.1 10.1															14/5114				
12430 A L 5-12 23.27 H L 1-5 11-12 H W 9-3 1-5.90 A W 6-3 X 23.27 H W 7-3 X N W 9-3 1-5.90 A U 3-3 C 1-35 C 1-13.28 H W 7-3 X 1-13.28 H W 7-3 X 1-13.28 H W 7-3 X I-13.28 H W X X																			
16-50 A W 6.3 11/2/2/2 A L 2.3 P S P S P S P S P S P S P S P S P S S P S								L											
1530 N W 6 5 29.77 A L 23 C 24 C 23 C 24 C 23 C 24 C 23 C 24 24 C 24 C 24 <th< td=""><td></td><td></td><td></td><td></td><td></td><td></td><td></td><td></td><td></td><td></td><td></td><td></td><td></td><td></td><td></td><td></td><td></td><td></td><td></td></th<>																			
1 1460 H W 65 116/29 Å L 371 1 147 H L 371 12/260 Å W 63 3 231 A L 331 A L 331 A L 331 A L 332 3 231 A L 333 A L 334 A L 357 A L 357 A L 353 A L 334 A L 335 <						2-9-73*	А	L	2-3		2-12-94*	Н	L	2-7		2-11-66*	Н	L	2-3 ot
2253 H W B 117,20° A L 511 22409° A T 53 112,00° A W 52 3353 H L 123 H L 123 H L 123 H L 23 3353 H L 112,00° A L 123 WCIN 11240° H L 23 3353 H L 112,00° A L 123 WCIN 11240° A L 23 12452° H L 123,00° A L 23 1130° A								_											
3251 A L 23 1:627 II 1:627 II 1:627 II 1:627 III 1:627 III 1:627 A L 63 1:237 A U 63 13557 H H I 135 III 1277 A L 65 III 12907 A L 63 III 13907 A L 63 III 13907 A L 63 IIII 13907 A L 63 IIIII 13907 A L 63 IIIII 1110907 A L 23 1110907 A L 23 1110907 A L 23 1110907 A L 23 1110907 A L 23<									3-11			А							6-2
353 A L 233 Tip2/2* A L 45 L 54 Tip2/2* A U 43 2352** H L L D3 2227** H L D3 2232** H W 53 1124/2** A W 43 2352** H L D3 2242** H W 53 1124/2** A W 43 2352** H L D3 12257* A U 233** H L C D3 1124/** A W 43 2453** H L D3 1100/** W 43 D3															WCHA			_	
126527 A L 2357 H L 0.7 22.567 H W 6.3 21537 A W 9.5 10.5277 A W 2.4 11.4897 A L 2.3 11.4897 A U 2.3 11.4897 H U 2.3 11.4997 H W 6.4 11.4997 H W 6.4 11.4997 H W 6.4 11.4997 H W 6.4 1.4997 H W 6.4 1.4997 H W 6.4 1.4997 H W 6.4 1.11977 A L 2.3 11.4997 A W 2.4 1.25497 A L 2.3 11.4997 A W 2.2 11.4997 A L 2.3 11.25497 A L 2.5 11.25497 A L 2.5 11.25497 A L	3-3-51	Α	L	2-3											WCHA				
215427 A L 2.95 3.550 H W 7.55 3.520 11.99.07 A W 7.55 3.550 H W 7.55 11.99.07 A L 2.33 11.99.07 A L 2.33 11.99.07 A L 2.35 11.99.07 A <								L										w	
2162 A W 6.4 19.673* A L 2.4 19.693* A L 2.4 19.693* A L 2.3 11.283* A W 6.4 Y 7.4 Y																		w	
2558* H L 0.3 36.70* H W 5.1 21.97* H W 6.3 11.97* A L 2.5 11.97* A L 2.6 11.97* A L 2.5 11.97* A L 2.6 11.97* A L 2.6 11.97* A L 2.6 11.97* A L 2.6 2.6 11.97* A L 2.6 2.								VV L											
17-54 H T 2.2 11/22/02 A L 2.3 11/22/02 A L 0.3 24.54 A L 0.3 35/77 H L 6.8 11/22/02 A L 2.5 24.54 A L 0.3 35/77 H L 6.8 11/14/27 A L 2.5 24.57 A U 0.3 3.5/77 H L 6.8 11/14/27 A L 2.5 18.55 H U 0.6 3.5/77 H U 6.2 11/14/27 A L 2.5 3.536 H W 2.0 12.507 H W 4.6 11/12/77 A L 2.3 2.35/77 A W 2.3 2.12/77 A						3-6-76*	н		5-1		2-1-97*	H W	/	6-2			н		5-4
16.84 N L 0.5 34.77 H L 0.47 N W 5.2 12.260 A L 2.5 25.34 A L 2.5 33.77 H L 0.6 2.15.98 H W 7.3 11.307 H L 6.8 25.35 H U 0.6 3.3.77 H L 2.6 11.307 H U 2.6 34.35 H U 0.6 3.3.77 H U 2.4 11.307 H U 2.4 17.577 H U 3.4 14.3 3.4 11.307 H U 3.4 11.307 H U 3.4 11.307 H U 3.4 11.307 A U 3.3 11.307 <th< td=""><td></td><td></td><td></td><td></td><td></td><td></td><td></td><td></td><td></td><td></td><td></td><td></td><td></td><td></td><td>WCHA</td><td></td><td></td><td></td><td></td></th<>															WCHA				
2554* A L 28 111777* A L 78 C 21598* H W 53 112070* H W 63 12438* A W 54 3178* H W 62 3178* H W 63 12438* A W 54 3178* H W 64 11239* H W 63 1238* H W 40 12167* H L 24 1329* H W 54 2207* H W 63 1238* H W 40 320* 320* A L 25 11020* H W 63 1257* A L 21680* A W 63 111100* H W 150 11077* A U 21027* H W 42 1257* H L 12107* H W 75 1107** A W 52 12557* H L 1	1-8-54*	н		0-5			н	_	4-7			A W	/	3-2			Α	_	2-5
$ \begin{array}{cccccccccccccccccccccccccccccccccccc$																		_	
3-459 H L 0.6 3-479 H L 2.4 12.299 H W 6.4 2.297 A L 3.23 1-27.56 H W 4.0 12.16.78 H L 3.6 11.19.77 H W 4.1 3.199 N W 6.5 11.19.77 H L 3.23 A L 1.0.23.77 A L 3.19 A L 2.17.27 A L 3.19 A V 4.3 C 1.0.23.77 A L 2.17.27 A L 2.17.27 A V 3.4 1.1.10.77 H L 2.3.77 A L 2.1.7.27 A V 4.2 1.1.10.77 H W 4.2 1.1.10.77 H V 4.2 <td>1-7-55*</td> <td>А</td> <td>W</td> <td>6-4</td> <td></td>	1-7-55*	А	W	6-4															
3555 H W 40 12/578 H W 41 36 119/27 H L 23 12/556 H L 36 32.72* A L 23 119/27* H W 43 12/557 H L 32.72* A L 23 119/27* A L 23 23/567 A L 32.72* A L 23 119/27* A L 34 11/57* A W 32.07* H W 42 11100* H V 75 1110/27* A W 36 12/57* H U 14 21.560* A W 53 111100* H V 75 1110/27* H W 43 12/57* H W 43 110/26* H W 23 0 11100* H 12 12/17* H W 43 12/57* H W 43 110/27* H W 43<																			
$ \begin{array}{cccccccccccccccccccccccccccccccccccc$		н	w															L	
$ \begin{array}{cccccccccccccccccccccccccccccccccccc$															WCHA				
3-3-56* A L D-1 L D-1 1-17/27 A L L D-1 11-157* A L 3-4 N L 3-4 N L D-10 H W 1-0 11-17/27 A L L D-10 H W 7-5 D-10 D-10 H W 7-5 D-10 D-10 H W 7-5 D-10 D-10 H W 4-3 D-17/27 H W 4-3 D-17/27 H W 4-3 D-10 D-10 D-10 H W 4-3 D-10/27 A L 2-3 D-10/27 H W 2-3 D-10/27 A <td< td=""><td></td><td></td><td></td><td></td><td></td><td></td><td></td><td></td><td></td><td></td><td></td><td></td><td></td><td></td><td></td><td></td><td></td><td></td><td></td></td<>																			
$\begin{array}{cccccccccccccccccccccccccccccccccccc$						3-24-79	N			NCAA	1-21-00*					11-17-72*	А	_	1-6
12557 H W 7.1 21680° A W 5.3 111.100° H T 5.5 or 12.17.2° H W 4.2 117.567 A W 5.3 10.24.80° H L 8.9° 113.01° A W 1.1 1.100° H L 1.5 1.21.72° H W 4.3 117.58° A W 5.3 10.24.80° H L 3.4 W 4.1 1.21.72° H W 4.2 214.58° H W 4.1 1.30.81° A W 2.1 1.500° A W 4.1 L 2.4 1.4 1.4 1.4 1.4 1.4 1.4 L 2.1 1.4 1.4 1.4 1.4 L 2.1 1.4 1																			
$ \begin{array}{cccccccccccccccccccccccccccccccccccc$						2-15-80*	Α	W	5-3		11-11-00*	Н	Т	5-5 ot		12-17-72*	н	W	4-2
$ \begin{array}{cccccccccccccccccccccccccccccccccccc$																			
$ \begin{array}{cccccccccccccccccccccccccccccccccccc$	1-18-58*	Α						_											
$ \begin{array}{cccccccccccccccccccccccccccccccccccc$																			
$ \begin{array}{cccccccccccccccccccccccccccccccccccc$	1-30-59	Α	L	3-4															
$ \begin{array}{cccccccccccccccccccccccccccccccccccc$								-							MCLIA			. ^т	
$ \begin{array}{cccccccccccccccccccccccccccccccccccc$				5-2		-							L					w	
$ \begin{array}{cccccccccccccccccccccccccccccccccccc$																			
$ \begin{array}{cccccccccccccccccccccccccccccccccccc$																			
$\begin{array}{cccccccccccccccccccccccccccccccccccc$								L											
$3-561^*$ A L 46 1-20-84^* A W 3-1 $3-20-04$ N L 4.5 WCHA $1-22-77^*$ A L 3-7 $3-601^*$ A L 1.4 2-17.84* H L 4.5 10-23.204* H W 4.2 WCHA 2-3.78* H L 4.5 11-4.77* A L 4.5 02.304* H L 0.6 11-5.77* A L 4.5 02.304* H L 0.6 11-5.77* A L 4.5 02.304* H L 0.6 12-7.9* A L 4.5 02.378* H W 4.1 12-0.95* H L 3.4 11-3.78* A L 4.5 02.478* H W 4.1 12-4.94* H W 4.1 12-0.95* H L 3.4 11-4.78* A L 4.5 0.4 12-7.9* H L 4.5 0.4 11-14.78* A L 4.5 0.4 12-7.9* A L								L											
$ \begin{array}{cccccccccccccccccccccccccccccccccccc$						1-20-84*	Α		3-1		3-20-04	Ν	L	4-5	WCHA	1-22-77*	Α		3-7
$\begin{array}{cccccccccccccccccccccccccccccccccccc$																			
$\begin{array}{cccccccccccccccccccccccccccccccccccc$	2-10-62*					2-18-84*	н	L	3-6		3-19-05	N W	/	4-2		2-3-78*	н	L	4-5
$ \begin{array}{cccccccccccccccccccccccccccccccccccc$															NCAA				
$\begin{array}{cccccccccccccccccccccccccccccccccccc$	1-11-63*	Α	W	6-4		12-14-84*	н	W	4-1		12-10-05*	Н	L	3-4		11-4-78*	Α	L	2-4
$\begin{array}{cccccccccccccccccccccccccccccccccccc$																			
$\begin{array}{cccccccccccccccccccccccccccccccccccc$	2-23-63*	н	W	4-3		2-23-85*	Α	L	2-5		1-26-07*	A W	/	5-3		12-7-79*	Α	L	4-5 ot
$\begin{array}{cccccccccccccccccccccccccccccccccccc$															WCHA				
$\begin{array}{cccccccccccccccccccccccccccccccccccc$	3-6-64*	Α	L	3-5				L											
$ \begin{array}{cccccccccccccccccccccccccccccccccccc$																			
$\begin{array}{cccccccccccccccccccccccccccccccccccc$	1-30-65*	Α	W	3-1															
$\begin{array}{cccccccccccccccccccccccccccccccccccc$						1-9-87*					2-2-08*	A		1-1 ot		2-28-81*	Α	L	6-7
$\begin{array}{c c c c c c c c c c c c c c c c c c c $		N	L							WCHA									
$\begin{array}{c ccccccccccccccccccccccccccccccccccc$						3-14-87	н	W	5-3							12-11-81*	Н	W	4-1
$ \begin{array}{c ccccccccccccccccccccccccccccccccccc$								_			Minne	sota [Dulu	th					
1-6-67*AW5-4 ot10-29-88*AL1-2Away: 52-37-510-20-82*HL2-41-7-67*AW3-210-30-88*AL1-7Neutral: 1-2-11-21-83*AL0-32-10-67*HW3-22-10-89*HW9-0DateMutral: 1-2-11-21-83*AL0-32-11-67*HW3-22-11-89*HL3-911-26-54HW11-02-18-83*AL2-53-767AW7-2WCHA10-27-89*HL5-611-27-54HW8-22-19-83*AW5-21-568*AW4-110-28-89*HT4-4 ot12-29-54AW15-210-28-83*HW6-41-668*AW5-11-26-90*AL4-512-30-54AW9-210-29-83*HW7-2	2-19-66*	Α	L	1-6	MCLIA	1-8-88*	А	Ĺ	3-4							2-13-82*	Α	W	11-3
$1-7-67^*$ AW $3-2$ $10-30-88^*$ AL $1-7$ Neutral: $1-2-1$ $1-21-83^*$ AL $0-3$ $2-10-67^*$ HW $3-2$ $2-10-89^*$ HW $9-0$ DateSiteW-L-TScorePlayoffs $1-21-83^*$ AL $0-3$ $2-11-67^*$ HW $3-2$ $2-11-89^*$ HL $3-9$ $11-26-54$ HW $11-0$ $1-21-83^*$ AW $3-2$ $2-11-67^*$ HW $3-2$ $2-11-89^*$ HL $3-9$ $11-26-54$ HW $11-0$ $2-18-83^*$ AU $2-5$ $3-7-67$ AW $7-2$ WCHA $10-27-89^*$ HL $5-6$ $11-27-54$ HW $8-2$ $2-19-83^*$ AW $5-2$ $1-568^*$ AW $4-1$ $10-28-89^*$ HT $4-4$ ot $12-29-54$ AW $15-2$ $10-29-83^*$ HW $7-2$ $1-6-68^*$ AW $5-1$ $1-26-90^*$ AL $4-5$ $12-30-54$ AW $9-2$ $10-29-83^*$ HW $7-2$					WCHA			L											
2-11-67* H W 3-2 2-11-89* H L 3-9 11-26-54 H W 11-0 2-18-83* A L 2-5 3-7-67 A W 7-2 WCHA 10-27-89* H L 5-6 11-27-54 H W 8-2 2-19-83* A L 2-5 1-5-68* A W 4-1 10-28-89* H T 4-4 ot 12-29-54 A W 15-2 10-28-83* H W 6-4 1-6-68* A W 5-1 1-26-90* A L 4-5 12-30-54 A W 9-2 10-29-83* H W 6-4 1-6-68* A W 5-1 1-26-90* A L 4-5 W 9-2 10-29-83* H W 7-2	1-7-67*	Α	W	3-2		10-30-88*	Α	L	1-7		Neutral: 1-2	2-1			DI- "	1-21-83*	Α	L	0-3
3-7-67 A W 7-2 WCHA 10-27-89* H L 5-6 11-27-54 H W 8-2 2-19-83* A W 5-2 1-5-68* A W 4-1 10-28-89* H T 4-4 ot 12-29-54 A W 15-2 10-28-83* H W 6-4 1-6-68* A W 5-1 1-26-90* A L 4-5 12-30-54 A W 9-2 10-29-83* H W 7-2															<u>Playoffs</u>				
1-6-68* A W 5-1 1-26-90* A L 4-5 12-30-54 A W 9-2 10-29-83* H W 7-2	3-7-67	А	W	7-2	WCHA	10-27-89*	н	L	5-6		11-27-54	H W	/	8-2		2-19-83*	Α	w	5-2
						1	•				I					1			

办

		l		
1-27-84* A L	1-4	2-16-07* H T 2-2 ot	11-26-94* H W 2-0	3-10-79 H W 4-2 WCHA 3-11-79 H T 7-7 WCHA
1-28-84* A T 3-10-84 A L	4-4 ot 1-8 WCHA	2-17-07* H W 1-0 11-23-07* H W 8-3	1-20-95* A L 2-9 1-21-95* A W 5-4	3-11-79 H T 7-7 WCHA 2-29-80* A W 8-1
3-11-84 A W	5-4 WCHA	11-23-07* H L 2-4	3-10-95 A W 3-2 WCHA	3-1-80* A W 4-3
3-22-84 N L	1-2 ot NCAA	3-1-08* A W 2-0	3-11-95 A W 5-2 WCHA	2-6-81* H L 1-10
12-7-84* H L	3-4	3-2-08* A W 2-1 ot	11-10-95* H W 3-2	2-7-81* H L 4-5
12-8-84* H W	6-5	11-21-08* A T 2-2 ot	11-11-95* H T 4-4	1-29-82* A W 3-0
3-8-85 A T	4-4 WCHA	11-22-08* A L 1-3	1-5-96* A W 4-2	1-30-82* A L 0-3
3-9-85 A L	4-6 WCHA	3-20-09 N L 0-3 WCHA	1-6-96* A W 6-3	2-19-82* H W 5-4 ot
10-18-85* H L	4-5		11-15-96* H L 2-5	2-20-82* H W 3-1
10-19-85* H L	1-4	Minnocoto Stato	11-16-96* H W 5-3	3-13-82 H L 0-9 WCHA
1-10-86* A L	3-4	Minnesota State	1-10-97* A L 5-3	3-14-82 H L 1-3 WCHA
1-11-86* A W	8-7 ot	UND leads 31-10-7	1-11-97* A W 6-1	3-27-82 N W 5-2 NCAA
10-10-86* A W	6-2	Home: 19-6-3	12-12-97* H W 2-1	11-19-82* H W 6-2
10-11-86* A W	7-1	Away: 12-4-4 Neutral: 0-0-0	12-13-97* H L 2-5	11-20-82* H W 4-0
2-6-87* H W	5-0	Date Site W-L-T Score Playoffs	1-23-98* A L 2-6	1-28-83* A T 2-2
2-7-87* H W 2-28-87 H W	9-3 5-3 WCHA	1-31-98 H W 6-3	1-24-98* A W 6-2 3-20-98 N W 4-3 WCHA	1-29-83* A W 3-1 3-4-83 H T 1-1 WCHA
2-28-87 H W 3-1-8 H W	8-1 WCHA	2-1-98 H W 8-6	3-20-98 N W 4-3 WCHA 11-27-98* A W 4-3	3-4-83 H T 1-1 WCHA 3-5-83 H L 5-6 3ot WCHA
10-23-87* A L	4-6	3-13-98 H W 5-2 WCHA	11-28-98* A W 7-4	10-20-83* A W 5-2
10-24-87* A L	5-8	3-14-98 H W 5-4 WCHA	3-5-99* H W 4-2	10-21-83* A W 3-2
2-19-88* H W	4-3 ot	1-8-99 A W 5-4	3-6-99* H W 5-2	2-3-84* H T 3-3 ot
2-20-88* H W	6-3	1-9-99 A W 5-2	11-5-99* H W 6-0	2-4-84* H L 4-6
3-7-88 N W	6-0 WCHA	3-12-99 H L 2-3 ot WCHA	11-6-99* H W 4-3	11-30-84* A L 5-6 ot
10-8-88 N T	2-2	3-13-99 H W 3-2 WCHA	2-4-00* A L 0-3	12-1-84* A L 2-3
11-4-88* H W	4-1	3-14-99 H W 10-0 WCHA 11-19-99* H W 5-1	2-5-00* A T 1-1 ot	11-22-85* A L 1-8
11-5-88* H L	2-4	11-19-99* H W 5-1 11-20-99* H L 5-6	3-17-00 N W 7-3 WCHA	11-23-85* A L 2-6
2-3-89* A W 2-4-89* A L	5-4 ot 2-5	2-25-00* A T 3-3 ot	1-26-01* H W 4-3 1-27-01* H W 4-3	1-17-86* H W 8-2 1-18-86* H W 6-4
11-10-89* H W	3-2 ot	2-26-00* A T 1-1 ot	3-17-01 N L 5-6 ot WCHA	3-1-86 A L 2-6 WCHA
11-11-89* H W	6-4	10-27-00* A L 2-6	11-2-01* A L 4-8	3-2-86 A L 5-6 WCHA
2-9-90* A W	5-3	10-28-00* A W 6-1	11-3-01* A L 1-6	10-31-86* H W 9-4
2-10-90* A W	5-4	11-16-01* A W 6-3	11-8-02* A L 3-7	11-1-86* H W 6-2
3-1-90 H W	11-3 WCHA	11-17-01* A T 2-2 ot	11-9-02* A W 3-2 ot	1-30-87* A W 5-4
3-2-90 H W	2-1 WCHA	11-30-01* H L 4-6	12-6-02* H W 4-3	1-31-87* A W 2-1
11-16-90* A L	4-6	12-1-01* H L 0-6	12-7-02* H W 5-4	11-13-87* H W 4-3
11-17-90* A W	5-3	1-19-01* H T 3-3 ot	11-14-03* H L 1-2	11-14-87* H L 4-5
2-15-91* H W	11-2	1-20-01* H W 5-1 11-29-02* H T 6-6 ot	11-15-03* H W 2-1	1-29-88* A L 3-4
2-16-91* H W	4-3 ot	11-30-02* H W 5-4	1-2-04* A T 4-4 ot	1-30-88* A L 4-5 ot
11-15-91* A L	3-7 2-4	2-21-03* A L 1-2	1-3-04* A W 3-1 11-19-04* H W 4-1	3-6-88 N L 1-2 WCHA 11-11-88* A L 2-5
11-16-91* A L 2-14-92* H W	10-7	2-22-03* A L 4-5	11-19-04* H W 4-1 11-20-04* H W 3-1	11-11-88* A L 2-5 11-12-88* A L 2-5
2-14-92 H L	5-7	2-20-04* A W 6-3	3-4-05* A T 2-2 ot	1-27-89* H L 2-3
11-6-92* A L	2-5	2-21-04* A W 10-1	3-5-05* A W 2-0	1-28-89* H L 2-4
11-7-92* A L	5-6	10-15-04* A T 2-2 ot	11-18-05* A L 2-3	12-1-89* H L 5-7
1-29-93* H W	6-2	10-16-04* A W 2-1	11-19-05* A W 3-2	12-2-89* H W 9-5
1-30-93* H L	1-5	1-7-05* H W 3-2	1-27-06* H L 1-2	2-23-90* A T 5-5 ot
11-19-93* A W	6-5	1-8-05* H L 3-4	1-28-06* H L 1-2 ot	2-24-90* A L 5-4 ot
11-20-93* A T	4-4 ot	1-20-06* H W 6-3 1-21-06* H W 4-2	3-18-06 N W 5-3 WCHA	1-23-90* A W 4-2
3-4-94* H W	5-3	3-10-06 H L 2-3 ot WCHA	11-3-06* H W 3-1	11-24-90* A L 2-6
3-5-94* H L 11-18-94* A W	3-5	3-11-06 H W 4-1 WCHA	11-4-06* H T 2-2 ot 3-2-07* A T 3-3 ot	12-29-90 N L 2-3 2-1-91* H L 3-5
11-18-94* A W 11-19-94* A W	6-5 9-7	3-12-06 H W 3-0 WCHA	3-2-07* A T 3-3 ot 3-3-07* A W 7-2	2-1-91* H L 3-5 2-2-91* H W 6-2
1-27-95* H L	4-6	10-27-06* A W 5-4	3-16-07 N W 6-2 WCHA	3-11-91 N W 5-2 WCHA
1-28-95* H L		10-28-06* A W 8-5	1-4-08* A L 2-3	
1-28-95* H L 11-3-95* H L	3-6 3-5	10-28-06* A W 8-5 2-9-07* H W 8-4	1-4-08* A L 2-3 1-5-08* A W 6-2	
	3-6	2-9-07* H W 8-4 2-10-07* H T 4-4 ot		1-3-92* H L 4-9
11-3-95* H L	3-6 3-5	2-9-07* H W 8-4 2-10-07* H T 4-4 ot 3-9-07 H W 5-2 WCHA	1-5-08* A W 6-2 3-7-08* H T 1-1 ot 3-8-08* H T 2-2 ot	1-3-92* H L 4-9 1-4-92* H W 5-2 2-28-92* A L 2-8 2-29-92* A L 2-4
11-3-95* H L 11-4-95* H W 1-26-96* A L 1-27-96* A L	3-6 3-5 5-3 1-3 2-3	2-9-07* H W 8-4 2-10-07* H T 4-4 ot 3-9-07 H W 5-2 WCHA 3-10-07 H W 2-1 WCHA	1-5-08* A W 6-2 3-7-08* H T 1-1 ot 3-8-08* H T 2-2 ot 12-12-08* H W 3-2 ot	1-3-92* H L 4-9 1-4-92* H W 5-2 2-28-92* A L 2-8 2-29-92* A L 2-4 12-4-92* A W 3-2
11-3-95* H L 11-4-95* H W 1-26-96* A L	3-6 3-5 5-3 1-3	2-9-07* H W 8-4 2-10-07* H T 4-4 ot 3-9-07 H W 5-2 WCHA 3-10-07 H W 2-1 WCHA 1-18-08* A W 2-1	1-5-08* A W 6-2 3-7-08* H T 1-1 ot 3-8-08* H T 2-2 ot 12-12-08* H W 3-2 ot 12-13-08* H W 7-4 ot	1-3-92* H L 4-9 1-4-92* H W 5-2 2-28-92* A L 2-8 2-29-92* A L 2-4
11-3-95* H L 11-4-95* H W 1-26-96* A L 1-27-96* A L 11-29-96* A W 11-30-96* A W	3-6 3-5 5-3 1-3 2-3 8-4 4-3	2-9-07* H W 8-4 2-10-07* H T 4-4 ot 3-9-07 H W 5-2 WCHA 3-10-07 H W 2-1 WCHA 1-18-08* A W 2-1 Image: Constraint of the state o	1-5-08* A W 6-2 3-7-08* H T 1-1 ot 3-8-08* H T 2-2 ot 12-12-08* H W 3-2 ot 12-13-08* H W 7-4 ot 1-30-09* A L 0-3 ot	1-3-92* H L 4-9 1-4-92* H W 5-2 2-28-92* A L 2-8 2-29-92* A L 2-4 12-4-92* A W 3-2 12-5-92* A L 2-10 1-15-93* H L 2-3
11-3-95* H L 11-4-95* H W 1-26-96* A L 1-27-96* A L 11-29-96* A W 11-30-96* A W 11-30-96* A W 11-14-97* H W	3-6 3-5 5-3 1-3 2-3 8-4 4-3 8-0	2-9-07* H W 8-4 2-10-07* H T 4-4 ot 3-9-07 H W 5-2 WCHA 3-10-07 H W 2-1 WCHA 1-18-08* A W 2-1 1 1-19-08* A W 5-3 1 10-17-08* A L 1-5 1	1-5-08* A W 6-2 3-7-08* H T 1-1 ot 3-8-08* H T 2-2 ot 12-12-08* H W 3-2 12-13-08*	1-3-92* H L 4-9 1-4-92* H W 5-2 2-28-92* A L 2-8 2-29-92* A L 2-4 12-4-92* A W 3-2 12-5-92* A L 2-10 1-15-93* H L 2-3 1-16-93* H L 2-5
11-3-95* H L 11-4-95* H W 1-26-96* A L 1-27-96* A L 11-29-96* A W 11-30-96* A W 11-14-97* H W 11-15-97* H L	3-6 3-5 5-3 1-3 2-3 8-4 4-3 8-0 3-4	2-9-07* H W 8-4 2-10-07* H T 4-4 ot 3-9-07 H W 5-2 WCHA 3-10-07 H W 2-1 WCHA 1-18-08* A W 2-1 Incomparison 10-17-08* A W 5-3 Incomparison 10-17-08* A L 1-5 Incomparison 10-18-08* A W 4-3 Incomparison	1-5-08* A W 6-2 3-7-08* H T 1-1 ot 3-8-08* H T 2-2 ot 12-12-08* H W 3-2 1 12-13-08* H W 7-4 1-30-09* A L 0-3 1-31-09* A W 4-2 L 1-3 L L L L	$\begin{array}{cccccccccccccccccccccccccccccccccccc$
11-3-95* H L 11-4-95* H W 1-26-96* A L 1-27-96* A L 11-29-96* A W 11-30-96* A W 11-30-96* A W 11-15-97* H L 2-27-98* A W	3-6 3-5 5-3 1-3 2-3 8-4 4-3 8-0 3-4 6-3	2-9-07* H W 8-4 2-10-07* H T 4-4 ot 3-9-07 H W 5-2 WCHA 3-10-07 H W 2-1 WCHA 1-18-08* A W 2-1 1 1-19-08* A W 5-3 1 10-17-08* A L 1-5 1	1-5-08* A W 6-2 3-7-08* H T 1-1 ot 3-8-08* H T 2-2 ot 12-12-08* H W 3-2 ot 12-13-08* H W 7-4 ot 1-30-09* A L 0-3 ot	$\begin{array}{cccccccccccccccccccccccccccccccccccc$
11-3-95* H L 11-4-95* H W 1-26-96* A L 1-27-96* A W 11-30-96* A W 11-30-96* A W 11-14-97* H W 2-27-98* A W 2-28-98* A L	3-6 3-5 5-3 1-3 2-3 8-4 4-3 8-0 3-4 6-3 0-7	$\begin{array}{cccccccccccccccccccccccccccccccccccc$	1-5-08* A W 6-2 3-7-08* H T 1-1 ot 3-8-08* H T 2-2 ot 12-12-08* H W 3-2 1 12-13-08* H W 7-4 1-30-09* A L 0-3 1-31-09* A W 4-2 L 1-3 L L L L	$\begin{array}{cccccccccccccccccccccccccccccccccccc$
11-3-95* H L 11-4-95* H W 1-26-96* A L 1-27-96* A L 11-29-96* A W 11-30-96* A W 11-30-96* A W 11-15-97* H L 2-27-98* A W	3-6 3-5 5-3 1-3 2-3 8-4 4-3 8-0 3-4 6-3	$\begin{array}{cccccccccccccccccccccccccccccccccccc$	1-5-08* A W 6-2 3-7-08* H T 1-1 ot 3-8-08* H T 2-2 ot 12-12-08* H W 3-2 12 12-13-08* H W 7-4 1-30-09* 1-30-09* A L 0-3 1-31-09* Wisconsin W 4-2 Image: Constant State S	$\begin{array}{cccccccccccccccccccccccccccccccccccc$
11-3-95* H L 11-4-95* H W 1-26-96* A L 1-27-96* A L 11-29-96* A W 11-30-96* A W 11-14-97* H W 11-15-97* H L 2-27-98* A L 10-30-98* H W	3-6 3-5 5-3 1-3 2-3 8-4 4-3 8-0 3-4 6-3 0-7 3-0	2-9-07* H W 8-4 2-10-07* H T 4-4 ot 3-9-07 H W 5-2 WCHA 3-9-07 H W 2-1 WCHA 3-10-07 H W 2-1 WCHA 1-18-08* A W 2-1 Incomparent of the	1-5-08* A W 6-2 3-7-08* H T 1-1 ot 3-8-08* H T 2-2 ot 12-12-08* H W 3-2 12-13-08* H W 3-2 12-13-08* H W 7-4 1-30-09* A L 0-3 1-31-09* A W 4-2 Wisconsin UND trails 60-83-10 Home: 30-35-7 Away: 25-44-3	$\begin{array}{cccccccccccccccccccccccccccccccccccc$
11-3-95* H L 11-4-95* H W 1-26-96* A L 1-27-96* A L 11-29-96* A W 11-29-96* A W 11-14-97* H W 11-15-97* H L 2-27-98* A L 10-30-98* H W 10-31-98* H W 1-29-99* A W	3-6 3-5 5-3 1-3 2-3 8-4 4-3 8-0 3-4 6-3 0-7 3-0 4-1 4-3 2-2	2-9-07* H W 8-4 2-10-07* H T 4-4 ot 3-9-07 H W 5-2 WCHA 3-10-07 H W 2-1 WCHA 1-18-08* A W 2-1 Incomparent of the	1-5-08* A W 6-2 3-7-08* H T 1-1 ot 3-8-08* H T 2-2 ot 12-12-08* H W 3-2 12-13-08* H W 7-4 1-30-09* A L 0-3 1-31-09* A W 4-2 Wisconsin UND trails 60-83-10 Home: 30-35-7 Away: 25-44-3 Neutral: 5-4-0	$\begin{array}{cccccccccccccccccccccccccccccccccccc$
11-3-95* H L 11-4-95* H W 1-26-96* A L 1-27-96* A L 11-29-96* A W 11-29-96* A W 11-29-96* A W 11-14-97* H W 11-15-97* H L 2-27-98* A W 10-30-98* H W 10-31-98* H W 1-39-99* A T 1-20-99* A W	3-6 3-5 5-3 1-3 2-3 8-4 4-3 8-0 3-4 6-3 0-7 3-0 4-1 4-3 2-2 6-3	2-9-07* H W 8-4 2-10-07* H T 4-4 ot 3-9-07 H W 5-2 WCHA 3-10-07 H W 2-1 WCHA 1-18-08* A W 2-1 IVCHA 1-19-08* A W 5-3 IVCHA 10-17-08* A L 1-5 IVCHA 10-18-08* A W 4-3 2-13-09* H W 4-1 2-14-09* H W 4-3 UND leads 50-27-10 HOME: 26-11-5 UND leads 50-27-10	1-5-08* A W 6-2 3-7-08* H T 1-1 ot 3-8-08* H T 2-2 ot 12-12-08* H W 3-2 12-13-08* H W 7-4 1-30-09* A L 0-3 1-31-09* A W 4-2 Wisconsin UND trails 60-83-10 Home: 30-35-7 Away: 25-44-3 Neutral: 5-4-0 Date Site W-L-T Score Playoffs	$\begin{array}{cccccccccccccccccccccccccccccccccccc$
11-3-95* H L 11-4-95* H W 1-26-96* A L 1-27-96* A L 11-29-96* A W 11-30-96* A W 11-14-97* H L 2-27-98* A W 11-15-97* H L 2-27-98* A W 10-30-98* H W 10-31-98* H W 1-29-99* A W 1-29-99* A W 1-29-99* A W	3-6 3-5 5-3 1-3 2-3 8-4 4-3 8-0 3-4 6-3 0-7 3-0 4-1 4-3 2-2 6-3 5-4	$\begin{array}{cccccccccccccccccccccccccccccccccccc$	1-5-08* A W 6-2 3-7-08* H T 1-1 ot 3-8-08* H T 2-2 ot 12-12-08* H W 3-2 12-13-08* H W 7-4 1-30-09* A L 0-3 1-31-09* A W 4-2 Wisconsin UND trails 60-83-10 Home: 30-35-7 Away: 25-44-3 Neutral: 5-4-0 Date Site W-L-T Score Playoffs 12-13-68 A L 5-7	$\begin{array}{cccccccccccccccccccccccccccccccccccc$
11-3-95* H L 11-4-95* H W 1-26-96* A L 1-27-96* A L 11-29-96* A W 11-30-96* A W 11-14-97* H W 11-14-97* H W 12-27-98* A L 2-28-98* A L 10-30-98* H W 1-29-99* A W 1-20-99* A W 1-20-99* A W 1-20-99* A W 1-20-90* H W	3-6 3-5 5-3 1-3 2-3 8-4 4-3 8-0 3-4 6-3 0-7 3-0 4-1 4-3 2-2 6-3 5-4 10-0	2-9-07* H W 8-4 2-10-07* H T 4-4 ot 3-9-07 H W 5-2 WCHA 3-10-07 H W 2-1 WCHA 1-18-08* A W 2-1 1-19-08* A W 5-3 10-17-08* A L 1-5 10-18-08* A W 4-3 2-13-09* H W 4-1 2-14-09* H W 4-3 St. Cloud State UND leads 50-27-10 Home: 26-11-5 Neutral: 4-1-0	1-5-08* A W 6-2 3-7-08* H T 1-1 ot 3-8-08* H T 2-2 ot 12-12-08* H W 3-2 12-13-08* H W 3-2 12-13-08* H W 7-4 1-30-09* A L 0-3 1-31-09* A W 4-2 Wisconsin UND trails 60-83-10 Home: 30-35-7 Away: 25-44-3 Neutral: 5-4-0 Date Site W-L-T Score Playoffs 12-13-68 A L 5-7 12-14-68 A L 7-11	$\begin{array}{cccccccccccccccccccccccccccccccccccc$
11-3-95* H L 11-4-95* H W 1-26-96* A L 1-27-96* A L 11-29-96* A W 11-29-96* A W 11-14-97* H W 11-15-97* H L 2-27-98* A W 10-30-98* H W 10-31-98* H W 1-39-99* A T 12-3-99* A W 2-18-00* H W	3-6 3-5 5-3 1-3 2-3 8-4 4-3 8-0 3-4 6-3 0-7 3-0 4-1 4-3 2-2 6-3 5-4 10-0 4-1	$\begin{array}{cccccccccccccccccccccccccccccccccccc$	1-5-08* A W 6-2 3-7-08* H T 1-1 ot 3-8-08* H T 2-2 ot 12-12-08* H W 3-2 12-13-08* H W 7-4 1-30-09* A L 0-3 1-31-09* A W 4-2 Wisconsin UND trails 60-83-10 Home: 30-35-7 Away: 25-44-3 Neutral: 5-4-0 Date Site W-L-T Score Playoffs 12-13-68 A L 5-7 12-14-68 A L 7-11 11-14-69 H L 4-8	$\begin{array}{cccccccccccccccccccccccccccccccccccc$
11-3-95* H L 11-4-95* H W 1-26-96* A L 1-27-96* A L 11-29-96* A W 11-29-96* A W 11-29-96* A W 11-14-97* H W 11-15-97* H L 2-27-98* A W 2-28-98* A L 10-30-98* H W 10-30-98* H W 12-3-99* A W 12-4-99* A W 2-18-00* H W 2-19-00* H W	3-6 3-5 5-3 1-3 2-3 8-4 4-3 8-0 3-4 6-3 0-7 3-0 4-1 4-3 2-2 6-3 5-4 10-0 4-1 5-3	2-9-07* H W 8-4 2-10-07* H T 4-4 ot 3-9-07 H W 5-2 WCHA 3-10-07 H W 2-1 WCHA 1-18-08* A W 2-1 WCHA 1-18-08* A W 5-3 10-17-08* 10-17-08* A L 1-5 10-18-08* 10-18-08* A W 4-3 2-13-09* 2-13-09* H W 4-3 2-14-09* St. Cloud State UND leads 50-27-10 Home: 26-11-5 Away: 20-15-5 Neutral: 4-1-0 Date Site W-L-T Score Playoffs	1-5-08* A W 6-2 3-7-08* H T 1-1 ot 3-8-08* H T 2-2 ot 12-12-08* H W 3-2 12-13-08* H W 7-4 1-30-09* A L 0-3 1-31-09* A W 4-2 Wisconsin UND trails 60-83-10 Home: 30-35-7 Away: 25-44-3 Neutral: 5-40 Date Site W-L-T Score Playoffs 12-13-68 A L 5-7 12-14-68 A L 5-7 12-14-68 A L 7-11 11-14-69 H L 4-8 11-15-69 H L 4-7	$\begin{array}{cccccccccccccccccccccccccccccccccccc$
11-3-95* H L 11-4-95* H W 1-26-96* A L 1-27-96* A L 11-29-96* A W 11-30-96* A W 11-14-97* H W 11-14-97* H W 11-15-97* H L 2-27-98* A L 2-28-98* A L 10-30-98* H W 1-29-99* A W 1-29-90* H W 12-4-99* A W 2-18-00* H W 11-17-00* H W	3-6 3-5 5-3 1-3 2-3 8-4 4-3 8-0 3-4 6-3 0-7 3-0 4-1 4-3 2-2 6-3 5-4 10-0 4-1 5-3 5-2	2-9-07* H W 8-4 2-10-07* H T 4-4 ot 3-9-07 H W 5-2 WCHA 3-10-07 H W 2-1 WCHA 1-18-08* A W 2-1 WCHA 1-18-08* A W 5-3 10-17-08* 10-17-08* A L 1-5 10-18-08* A W 4-3 2-13-09* H W 4-3 2-13-09* H W 4-3 2-14-09* H W 4-3 St. Cloud State UND leads 50-27-10 Home: 26-11-5 Away: 20-15-5 Neutral: 4-1-0 Date Site W-L-T 1-6-47 H L 1-8 12-8-89 H 12-9-89 H T 4-4 ot	1-5-08* A W 6-2 3-7-08* H T 1-1 ot 3-8-08* H T 2-2 ot 12-12-08* H W 3-2 12-13-08* H W 7-4 1-30-09* A L 0-3 1-31-09* A W 4-2 Wisconsin UND trails 60-83-10 Home: 30-35-7 Away: 25-44-3 Neutral: 5-40 Date Site W-L-T Score Playoffs 12-13-68 A L 5-7 12-14-68 A L 5-7 12-14-68 A L 7-11 11-14-69 H L 4-8 11-15-69 H L 4-7	$\begin{array}{cccccccccccccccccccccccccccccccccccc$
$\begin{array}{cccccccccccccccccccccccccccccccccccc$	3-6 3-5 5-3 1-3 2-3 8-4 4-3 8-0 3-4 6-3 0-7 3-0 4-1 4-3 2-2 6-3 5-4 10-0 4-1 5-2 6-2	2-9-07* H W 8-4 2-10-07* H T 4-4 ot 3-9-07 H W 5-2 WCHA 3-10-07 H W 2-1 WCHA 1-18-08* A W 2-1 WCHA 1-19-08* A W 5-3 10-17-08* 10-17-08* A L 1-5 10-18-08* 10-18-08* A W 4-3 2-13-09* 2-13-09* H W 4-1 2-14-09* UND leads 50-27-10 Home: 26-11-5 Away: 20-15-5 Neutral: 4-1-0 Date Site <u>W-L-T</u> Score Playoffs 1-6-47 H L 1-8 12-989 H W 7-4 12-9-89 H W 7-4 12-989 H 0t	1-5-08* A W 6-2 3-7-08* H T 1-1 ot 3-8-08* H T 2-2 ot 12-12-08* H W 3-2 12-13-08* H W 3-2 12-13-08* H W 7-4 1-30-09* A L 0-3 1-31-09* A W 4-2 Wisconsin UND trails 60-83-10 Home: 30-35-7 Away: 25-44-3 Neutral: 5-4-0 Date Site W-L-T Score Playoffs 12-13-68 A L 5-7 12-14-68 A L 5-7 12-14-68 A L 5-7 12-14-68 A L 7-11 11-14-69 H L 4-8 11-15-69 H L 4-7 3-6-71* A L 1-12	$\begin{array}{cccccccccccccccccccccccccccccccccccc$
11-3-95* H L 11-4-95* H W 1-26-96* A L 1-27-96* A L 11-29-96* A W 11-30-96* A W 11-14-97* H W 11-14-97* H W 11-15-97* H L 2-27-98* A L 2-28-98* A L 10-30-98* H W 1-29-99* A W 1-29-90* H W 12-4-99* A W 2-18-00* H W 11-17-00* H W	3-6 3-5 5-3 1-3 2-3 8-4 4-3 8-0 3-4 6-3 0-7 3-0 4-1 4-3 2-2 6-3 5-4 10-0 4-1 5-3 5-2	2-9-07* H W 8-4 2-10-07* H T 4-4 ot 3-9-07 H W 5-2 WCHA 3-907 H W 2-1 WCHA 3-10-07 H W 2-1 WCHA 1-18-08* A W 2-1 WCHA 1-19-08* A W 5-3 10-17-08* 10-17-08* A L 1-5 10-18-08* A W 4-3 2-13-09* H W 4-3 2-14-09* H W 4-3 St. Cloud State UND leads 50-27-10 Home: 26-11-5 Home: 26-11-5 Neutral: 4-1-0 Date Site W-L-T 1-6-47 H L 1-8 12-8-89 H W 7-4 12-29-89 H T 4-4 ot 12-29-89 H T 4-4 ot 12-30-89 A W 8-5	1-5-08* A W 6-2 3-7-08* H T 1-1 ot 3-8-08* H T 2-2 ot 12-12-08* H W 3-2 12-13-08* H W 3-2 12-13-08* H W 7-4 1-30-09* A L 0-3 1-31-09* A W 4-2 Wisconsin UND trails 60-83-10 Home: 30-35-7 Away: 25-44-3 Neutral: 5-4-0 Date Site W-LT Score Playoffs 12-13-68 A L 5-7 12-14-68 A L 5-7 14-14 A 2-4 14-14-68 A L 5-7 14-14 A 2-4 14-14 A 2-4	$\begin{array}{cccccccccccccccccccccccccccccccccccc$
11-3-95* H L 11-4-95* H W 1-26-96* A L 1-27-96* A L 11-29-96* A W 11-29-96* A W 11-29-96* A W 11-14-97* H W 11-15-97* H L 2-27-98* A W 2-28-98* A L 10-30-98* H W 1-39-99* A W 1-30-99* A W 1-23-99* A W 2-18-00* H W 2-19-00* H W 2-19-00* H W 2-201* A W 3-01* A W	3-6 3-5 5-3 1-3 2-3 8-4 4-3 8-0 3-4 6-3 0-7 3-0 4-1 4-3 2-2 6-3 5-4 10-0 4-1 5-2 6-2 4-3 2-3 WCHA 6-2 WCHA	2-9-07* H W 8-4 2-10-07* H T 4-4 ot 3-9-07 H W 5-2 WCHA 3-10-07 H W 2-1 WCHA 1-18-08* A W 2-1 WCHA 1-18-08* A W 5-3 10-17-08* 10-17-08* A L 1-5 10-18-08* 10-17-08* A L 1-5 10-18-08* A W 4-3 2-13-09* H W 4-3 2-13-09* H W 4-3 St. Cloud State UND leads 50-27-10 Home: 26-11-5 Naway: 20-15-5 Neutral: 4-1-0 Date Site W-L-T 1-6-47 H L 1-8 1-2-9-89 H T 4-4 ot 12-29-89 H W 6-1 12-30-89 A 10-26-90* H W 6-2 4-3 4-3	1-5-08* A W 6-2 3-7-08* H T 1-1 ot 3-8-08* H T 2-2 ot 12-12-08* H W 3-2 it 12-12-08* H W 3-2 it 12-13-08* H W 3-2 it 12-13-08* H W 3-2 it 12-13-08* H W 3-2 it 1-30-09* A L 0-3 it 1-31-09* A W 4-2 it Wisconsin UND trails 60-83-10 Home: 30-35-7 Away: 25-44-3 Neutral: 5-40 It it Date Site W-L-T Score Playoffs 12-13-68 A L 5-7 it 12-14-68 A L 7-11 it 11-15-69 H L 4-8 it 11-15-69 H L 2-4 it 11-17-71* A L <t< td=""><td>$\begin{array}{cccccccccccccccccccccccccccccccccccc$</td></t<>	$\begin{array}{cccccccccccccccccccccccccccccccccccc$
$\begin{array}{cccccccccccccccccccccccccccccccccccc$	3-6 3-5 5-3 1-3 2-3 8-4 4-3 8-0 3-4 4-3 8-0 3-4 6-3 0-7 3-0 4-1 4-3 2-2 6-3 5-4 10-0 4-1 5-3 5-2 6-2 4-3 WCHA 6-2 WCHA 4-0 WCHA	2-9-07* H W 8-4 2-10-07* H T 4-4 ot 3-9-07 H W 5-2 WCHA 3-10-07 H W 2-1 WCHA 1-18-08* A W 2-1 1-19-08* A W 2-1 1-19-08* A L 1-5 10-17-08* A L 1-5 10-17-08* A U 4-3 2-13-09* H W 4-3 2-13-09* H W 4-3 St. Cloud State UND leads 50-27-10 Home: 26-11-5 Away: 20-15-5 Neutral: 4-1-0 Date Site W-L-T Score 1-6-47 H L 1-8 12-8-89 H W 7-4 12-29-89 A W 6-1 12-30-89 A W 8-5 10-26-90* H W 9-3	1-5-08* A W 6-2 3-7-08* H T 1-1 ot 3-8-08* H T 2-2 ot 12-12-08* H W 3-2 it 12-12-08* H W 3-2 it 12-13-08* H W 3-2 it 12-13-08* H W 7-4 it 1-30-09* A L 0-3 it 1-31-09* A W 4-2 it Wisconsin UND trails 60-83-10 Home: 30-35-7 Away: 25-44-3 Neutraits 54-0 Date Site Date Site W-L-T Score Playoffs 12-13-68 A L 7-11 it 11-14-69 H L 4-8 it 11-15-69 H L 4-7 3-7.71* 3-7.71* A L 2-4 it 11-26-71* H W 2-1 it 3-10-72 A T	$\begin{array}{cccccccccccccccccccccccccccccccccccc$
11-3-95* H L 11-4-95* H W 1-26-96* A L 1-27-96* A L 11-29-96* A W 11-14-97* H L 2-27-98* A W 2-28-98* A L 10-30-98* H W 10-31-98* H W 12-3-99* A W 12-3-99* A W 2-18-00* H W 2-19-00* H W 2-201* A W 2-3-01* A W 2-3-01* A W 3-10-01 H W 3-11-01 H W	3-6 3-5 5-3 1-3 2-3 8-4 4-3 8-0 3-4 6-3 0-7 3-0 4-1 4-3 2-2 6-3 5-4 10-0 4-1 5-3 5-2 6-2 4-3 2-3 WCHA 4-0 WCHA 2-3	2-9-07* H W 8-4 2-10-07* H T 4-4 ot 3-9-07 H W 5-2 WCHA 3-10-07 H W 2-1 WCHA 1-18-08* A W 2-1 1-19-08* A W 5-3 10-17-08* A L 1-5 10-18-08* A W 4-3 2-13-09* H W 4-1 2-14-09* H W 4-3 St. Cloud State UND leads 50-27-10 Home: 26-11-5 Away: 20-15-5 Neutral: 4-1-0 Date Site W-L-T Score 1-6-47 H L 1-8 12-8-89 H W 7-4 12-9-89 H T 4-4 ot 12-29-89 A W 6-1 12-30-89 A W 8-5 10-27-90* H W 9-3 1-25-91* A W 4-3	1-5-08* A W 6-2 3-7-08* H T 1-1 ot 3-8-08* H T 2-2 ot 12-12-08* H W 3-2 12-13-08* H W 3-2 12-13-08* H W 7-4 1-30-09* A L 0-3 1-31-09* A W 4-2 Wisconsin UND trails 60-83-10 Home: 30-35-7 Away: 25-44-3 Neutral: 5-4-0 Date Site W-L-T Score Playoffs 12-13-68 A L 5-7 12-14-68 A L 5-7 12-14-7 3-6-71* A L 1-12 3-70-71* H W 2-1 11-26-71* H W 2-1 11-26-73* A L 1-5 WCHA	$\begin{array}{cccccccccccccccccccccccccccccccccccc$
11-3-95* H L 11-4-95* H W 1-26-96* A L 1-27-96* A L 11-29-96* A W 11-29-96* A W 11-29-96* A W 11-14-97* H W 11-15-97* H L 2-27-98* A L 10-30-98* H W 1-29-99* A W 2-18-00* H W 2-18-00* H W 2-19-00* H W 2-11-100* H W 3-10-01 H W 3-10-01 H W 3-10-01 H W 2-2202* A<	3-6 3-5 5-3 1-3 2-3 8-4 4-3 8-0 3-4 4-3 8-0 3-4 6-3 0-7 3-0 4-1 4-3 2-2 6-3 5-4 10-0 4-1 5-3 5-2 6-2 4-3 2-3 WCHA 6-2 WCHA 4-0 WCHA 2-3 5-3 VCHA	2-9-07* H W 8-4 2-10-07* H T 4-4 ot 3-9-07 H W 5-2 WCHA 3-9-07 H W 5-2 WCHA 3-10-07 H W 2-1 WCHA 1-18-08* A W 2-1 WCHA 1-18-08* A W 5-3 10-17-08* 10-17-08* A L 1-5 10-18-08* 10-17-08* A W 4-3 2-13-09* H W 4-3 St. Cloud State UND leads 50-27-10 Home: 26-11-5 Naway: 20-15-5 Neutral: 4-1-0 Date Site W-L-T 1-6-47 H L 1-8 1-2-8-98 H W 7-4 12-29-89 A W 6-1 12-29-89 A W 6-2 10-26-90* H W 6-2 10-27-90* H W 9-3 1-25-91* A	1-5-08* A W 6-2 3-7-08* H T 1-1 ot 3-8-08* H T 2-2 ot 12-12-08* H W 3-2 it 12-13-08* H W 3-2 it 1-30-09* A L 0-3 it 1-31-09* A W 4-2 it Wisconsin UND trails 60-83-10 Home: 30-35-7 Away: 25-44-3 Neutral: 5-4-0 E 5-7 12-13-68 A L 5-7 it 12-14-68 A L 5-7 it it 12-13-68 A L 5-7 it it it 12-14-68 A L 5-7 it it it it 3-6-71* A L 1-12 <	$\begin{array}{cccccccccccccccccccccccccccccccccccc$
11-3-95* H L 11-4-95* H W 1-26-96* A L 1-27-96* A L 11-29-96* A W 11-29-96* A W 11-14-97* H W 11-14-97* H L 2-27-98* A W 2-28-98* A L 10-30-98* H W 10-31-98* H W 1-30-99* A T 12-3-99* A W 2-18-00* H W 2-19-00* H W 2-19-00* H W 2-19-00* H W 2-20-0* A W 3-10-01 H W 3-11-01 H W 2-22-02* A L 2-23-02* A L 3-10-03* H T	3-6 3-5 5-3 1-3 2-3 8-4 4-3 8-0 3-4 4-3 8-0 3-4 6-3 0-7 3-0 4-1 4-3 2-2 6-3 5-4 10-0 4-1 5-2 6-2 4-3 5-2 6-2 4-3 5-2 6-2 4-3 5-2 5-3 3-3 ot	2-9-07* H W 8-4 2-10-07* H T 4-4 ot 3-9-07 H W 5-2 WCHA 3-10-07 H W 2-1 WCHA 3-10-07 H W 2-1 WCHA 1-18-08* A W 2-1 WCHA 1-18-08* A W 5-3 10-17-08* 10-17-08* A L 1-5 10-18-08* 10-17-08* A L 1-5 10-18-08* 2-13-09* H W 4-3 2-13-09* H W 4-3 Content of the W 4-3 Content of the W 4-3 Content of the W 4-3 UND leads 50-27-10 Home: 26-11-5 Newtrait 4-1-0 Date Site W-LT Score Playoffs 1-6-47 H L 1-8 1-8 1-8 12-29-89 A W 6-1 12-29-89 A 8-5 10-26-90* 1	$\begin{array}{cccccccccccccccccccccccccccccccccccc$	$\begin{array}{cccccccccccccccccccccccccccccccccccc$
11-3-95* H L 11-4-95* H W 1-26-96* A L 1-27-96* A L 11-29-96* A W 11-14-97* H L 2-27-98* A W 2-28-98* A L 10-30-98* H W 10-31-98* H W 1-23-99* A W 1-30-99* A W 2-4-99* A W 2-19-00* H W 2-19-00* H W 2-2-01* A W 2-2-01* A W 3-10-01 H W 3-10-01 H W 2-22-02* A L 2-22-02* A<	3-6 3-5 5-3 1-3 2-3 8-4 4-3 8-0 3-4 6-3 0-7 3-0 4-1 4-3 2-2 6-3 5-4 10-0 4-1 5-3 5-2 6-2 4-3 2-3 WCHA 2-3 3-3 3-3 3-3 3-3 3-3 3-3 3-3 3-3 3-3 4-0 WCHA 2-3	2-9-07* H W 8-4 2-10-07* H T 4-4 ot 3-9-07 H W 5-2 WCHA 3-10-07 H W 2-1 WCHA 3-10-07 H W 2-1 WCHA 1-18-08* A W 2-1 WCHA 1-18-08* A W 5-3 10-17-08* 10-17-08* A L 1-5 10-18-08* 10-17-08* A W 4-3 2-13-09* H W 4-3 2-13-09* H W 4-3 Content State UND leads 50-27-10 Home: 26-11-5 Away: 20-15-5 Neutral: 4-1-0 Date Site W-L-T Score 1-6-47 H L 1-8 12-8-89 H W 7-4 12-9-89 A W 6-1 12-9-89 H W 6-2 10-26-90* H W 6-2 10-26-90*	$\begin{array}{cccccccccccccccccccccccccccccccccccc$	$\begin{array}{cccccccccccccccccccccccccccccccccccc$
11-3-95* H L 11-4-95* H W 1-26-96* A L 1-27-96* A L 11-29-96* A W 11-30-96* A W 11-27-96* A W 11-29-96* A W 11-14-97* H W 2-27-98* A L 2-28-98* A L 10-30-98* H W 1-29-99* A W 2-18-00* H W 2-19-00* H W 2-19-00* H W 2-20-01* A W 3-10-01 H W 3-10-01 H W 3-10-01 H W 2-22-02* A<	3-6 3-5 5-3 1-3 2-3 8-4 4-3 8-0 3-4 6-3 0-7 3-0 4-1 4-3 5-4 10-0 4-1 5-3 5-2 6-2 4-3 2-3 WCHA 6-2 WCHA 2-3 5-4 3-5-3 3-3 3-3 3-1-2	2-9-07* H W 8-4 2-10-07* H T 4-4 ot 3-9-07 H W 5-2 WCHA 3-9-07 H W 5-2 WCHA 3-10-07 H W 2-1 WCHA 1-18-08* A W 2-1 WCHA 1-18-08* A W 5-3 10-17-08* 10-17-08* A L 1-5 10-18-08* 10-17-08* A W 4-3 2-13-09* 2-13-09* H W 4-3 2-13-09* VID leads 50-27-10 Home: 26-11-5 Naway: 20-15-5 Neutral: 4-1-0 Date Site W-L-T 12-8-89 H W 7-4 12-9-89 12-29-89 A W 6-1 12-29-89 12-29-89 A W 6-2 10-27-90* 10-26-90* H W 6-2 10-27-90* 1-26-91* A W 8-1 3-1-91 1-26-91* <td>$\begin{array}{cccccccccccccccccccccccccccccccccccc$</td> <td>$\begin{array}{cccccccccccccccccccccccccccccccccccc$</td>	$\begin{array}{cccccccccccccccccccccccccccccccccccc$	$\begin{array}{cccccccccccccccccccccccccccccccccccc$
11-3-95* H L 11-4-95* H W 1-26-96* A L 1-27-96* A L 11-29-96* A W 11-14-97* H L 2-27-98* A W 2-28-98* A L 10-30-98* H W 10-31-98* H W 1-23-99* A W 1-30-99* A W 2-4-99* A W 2-19-00* H W 2-19-00* H W 2-2-01* A W 2-2-01* A W 3-10-01 H W 3-10-01 H W 2-22-02* A L 2-22-02* A<	3-6 3-5 5-3 1-3 2-3 8-4 4-3 8-0 3-4 4-3 8-0 3-4 4-3 8-0 -7 3-0 4-1 4-3 2-2 6-3 5-4 10-0 4-1 5-3 5-2 6-2 4-3 2-3 WCHA 6-2 WCHA 2-3 5-3 3-3 ot 2-3 v	2-9-07* H W 8-4 2-10-07* H T 4-4 ot 3-9-07 H W 5-2 WCHA 3-9-07 H W 5-2 WCHA 3-10-07 H W 2-1 WCHA 1-18-08* A W 2-1 WCHA 1-18-08* A W 5-3 10-17-08* 10-17-08* A L 1-5 10-18-08* W 4-3 2-13-09* H W 4-3 2-13-09* H W 4-3 St. Cloud State UND leads 50-27-10 Home: 26-11-5 Away: 20-15-5 Neutral: 4-1-0 Date Site W-L-T Score Playoffs 1-6-47 H L 1-8 12-39-89 A W 6-1 12-29-89 H T 4-4 ot 12-29-89 A W 6-2 10-26-90* H W 6-2 10-27-90* H 9-3 1-26-91* A W 3-1	$\begin{array}{cccccccccccccccccccccccccccccccccccc$	$\begin{array}{cccccccccccccccccccccccccccccccccccc$
$\begin{array}{cccccccccccccccccccccccccccccccccccc$	3-6 3-5 5-3 1-3 2-3 8-4 4-3 8-0 3-4 6-3 0-7 3-0 4-1 5-3 5-4 10-0 4-1 5-2 6-2 4-3 2-3 WCHA 4-0 WCHA 2-3 3-3 3-3 3-3 3-3 3-2	$\begin{array}{cccccccccccccccccccccccccccccccccccc$	$\begin{array}{cccccccccccccccccccccccccccccccccccc$	$\begin{array}{cccccccccccccccccccccccccccccccccccc$
11-3-95* H L 11-4-95* H W 1-26-96* A L 1-27-96* A L 11-29-96* A W 11-29-96* A W 11-29-96* A W 11-14-97* H W 11-14-97* H L 2-27-98* A L 10-30-98* H W 12-29-99* A W 1-29-99* A W 2-19-00* H W 2-19-00* H W 2-19-00* H W 2-19-00* H W 3-10-01 H W 3-10-01 H W 3-10-01 H W 3-10-03 H L 3-2-0-03 </td <td>3-6 3-5 5-3 1-3 2-3 8-4 4-3 8-0 3-4 6-3 0-7 3-0 4-1 5-3 5-4 10-0 4-1 5-3 5-2 6-2 WCHA 4-0 WCHA 2-3 3-3 3-3 3-4 6-5 WCHA 2-3 WCHA 2-3 WCHA 2-3 WCHA 2-3 WCHA 3-3 3-4 1-2 WCHA 3-2 5-4 6-3 4-1 3-2 5-4 6-3 4-1 </td> <td>2-9-07* H W 8-4 2-10-07* H T 4-4 ot 3-9-07 H W 5-2 WCHA 3-9-07 H W 5-2 WCHA 3-10-07 H W 2-1 WCHA 1-18-08* A W 2-1 IVCHA 1-18-08* A W 5-3 IVCHA 10-17-08* A L 1-5 IVCHA 10-17-08* A W 4-3 IVCHA 2-13-09* H W 4-3 IVCHA 2-14-09* H W 4-3 IVCHA St. Cloud State UND leads 50-27-10 Home: 26-11-5 Naway: 20-15-5 Neutral: 4-1-0 Date Site W-L-T Score Playoffs 1-6-47 H L 1-8 I I I 12-29-89 A W 6-1 I I I 12-30-89 A W 6-2 I I I I</td> <td>$\begin{array}{cccccccccccccccccccccccccccccccccccc$</td> <td>$\begin{array}{cccccccccccccccccccccccccccccccccccc$</td>	3-6 3-5 5-3 1-3 2-3 8-4 4-3 8-0 3-4 6-3 0-7 3-0 4-1 5-3 5-4 10-0 4-1 5-3 5-2 6-2 WCHA 4-0 WCHA 2-3 3-3 3-3 3-4 6-5 WCHA 2-3 WCHA 2-3 WCHA 2-3 WCHA 2-3 WCHA 3-3 3-4 1-2 WCHA 3-2 5-4 6-3 4-1 3-2 5-4 6-3 4-1	2-9-07* H W 8-4 2-10-07* H T 4-4 ot 3-9-07 H W 5-2 WCHA 3-9-07 H W 5-2 WCHA 3-10-07 H W 2-1 WCHA 1-18-08* A W 2-1 IVCHA 1-18-08* A W 5-3 IVCHA 10-17-08* A L 1-5 IVCHA 10-17-08* A W 4-3 IVCHA 2-13-09* H W 4-3 IVCHA 2-14-09* H W 4-3 IVCHA St. Cloud State UND leads 50-27-10 Home: 26-11-5 Naway: 20-15-5 Neutral: 4-1-0 Date Site W-L-T Score Playoffs 1-6-47 H L 1-8 I I I 12-29-89 A W 6-1 I I I 12-30-89 A W 6-2 I I I I	$\begin{array}{cccccccccccccccccccccccccccccccccccc$	$\begin{array}{cccccccccccccccccccccccccccccccccccc$
$\begin{array}{cccccccccccccccccccccccccccccccccccc$	3-6 3-5 5-3 1-3 2-3 8-4 4-3 8-0 3-4 6-3 0-7 3-0 4-1 4-3 2-2 6-3 5-4 10-0 4-1 5-3 5-2 6-3 5-4 10-0 4-1 5-3 5-2 6-2 4-3 2-3 WCHA 2-3 3-3 1-2 WCHA 2-3 2-3 WCHA 2-3 4-1 2-3 WCHA 3-3 1-2 WCHA 3-3 1-2 8-3 4-1 2-1	2-9-07* H W 8-4 2-10-07* H T 4-4 ot 3-9-07 H W 5-2 WCHA 3-9-07 H W 5-2 WCHA 3-10-07 H W 2-1 WCHA 3-10-07 H W 2-1 WCHA 1-18-08* A W 2-1 Insection 10-17-08* A L 1-5 Insection 10-17-08* A L 1-5 Insection 10-17-08* A L 1-5 Insection 10-17-08* A W 4-3 Insection 2-13-09* H W 4-3 Insection St. Cloud State UND leads 50-27-10 Home: 26-11-5 Nave: 20-15-5 Neutral: 4-1-0 Date Site W-L-T Score 12-8-89 H T 4-4 ot 12-9-89 A W 6-1 Insection 12-29-89 A W 6-2 Incecey H W	$\begin{array}{cccccccccccccccccccccccccccccccccccc$	$\begin{array}{cccccccccccccccccccccccccccccccccccc$
$\begin{array}{cccccccccccccccccccccccccccccccccccc$	3-6 3-5 5-3 1-3 2-3 8-4 4-3 8-0 3-4 6-3 0-7 3-0 4-1 4-3 2-2 6-3 5-4 10-0 4-1 5-3 5-2 6-2 WCHA 6-2 WCHA 4-0 2-3 5-3 5-3 5-4 10-0 4-1 5-3 5-2 6-2 WCHA 2-3 5-3 3-5 1-2 WCHA 3-2 5-4 6-3 4-1 2-1 5-1	$\begin{array}{cccccccccccccccccccccccccccccccccccc$	$\begin{array}{cccccccccccccccccccccccccccccccccccc$	$\begin{array}{cccccccccccccccccccccccccccccccccccc$
$\begin{array}{cccccccccccccccccccccccccccccccccccc$	3-6 3-5 5-3 1-3 2-3 8-4 4-3 8-0 3-4 6-3 0-7 3-0 4-1 4-3 2-2 6-3 5-4 10-0 4-1 5-3 5-4 10-0 4-1 5-3 5-2 6-2 4-3 2-3 WCHA 4-0 WCHA 3-2 5-3 3-3 ot 2-3 WCHA 3-2 5-3 3-3 ot 2-3 WCHA 3-2 5-3 3-3 ot 2-3 WCHA 3-2 5-3 3-3 0t 2-3 WCHA 3-2 5-3 3-3 0t 2-3 WCHA 3-2 5-3 3-3 0t 2-3 WCHA 3-2 5-3 3-3 0t 2-3 WCHA 3-2 5-3 3-3 0t 2-3 WCHA 3-2 5-3 3-3 0t 2-3 WCHA 3-2 5-3 3-3 0t 2-3 WCHA 3-2 5-3 3-3 0t 2-3 WCHA 3-2 5-3 3-3 0t 2-3 WCHA 3-2 5-3 3-3 0t 2-3 WCHA 3-2 3-3 3-3 0t 2-3 3-3 0t 3-2 3-3 3-3 0t 3-2 3-3 3-3 0t 3-2 5-1 3-3 3-3 0t 3-2 5-1 3-3 3-3 0t 3-2 5-1 3-3 3-3 0t 3-2 5-1 3-3 3-3 0t 3-2 5-1 3-3 3-3 0t 3-2 5-1 3-3 3-3 0t 3-3 3-3 0t 3-3 3-3 0t 3-3 3-3 0t 3-3 3-3 0t 3-3 3-3 0t 3-3 3-3 0t 3-3 3-3 0t 3-3 3-3 0t 3-1 3-3 3-3 0t 3-1 3-1 3-1 3-3 3-3 0t 3-1 3-1 3-1 3-1 3-1 3-1 3-1 3-1	$\begin{array}{cccccccccccccccccccccccccccccccccccc$	$\begin{array}{cccccccccccccccccccccccccccccccccccc$	$\begin{array}{cccccccccccccccccccccccccccccccccccc$
$\begin{array}{cccccccccccccccccccccccccccccccccccc$	3-6 3-5 5-3 1-3 2-3 8-4 4-3 8-0 3-4 6-3 0-7 3-0 4-1 4-3 2-2 6-3 5-4 10-0 4-1 5-3 5-2 6-3 5-4 10-0 4-1 5-3 5-2 6-2 WCHA 4-3 2-3 WCHA 2-3 3-3 1-2 WCHA 6-3 3-3 1-2 WCHA 6-3 3-4 1 2-3 WCHA 6-3 4-1 2-1 5-1 3-2 8-2 WCHA	$\begin{array}{cccccccccccccccccccccccccccccccccccc$	$\begin{array}{cccccccccccccccccccccccccccccccccccc$	$\begin{array}{cccccccccccccccccccccccccccccccccccc$
$\begin{array}{cccccccccccccccccccccccccccccccccccc$	3-6 3-5 5-3 1-3 2-3 8-4 4-3 8-0 3-4 6-3 0-7 3-0 4-1 4-3 2-2 6-3 5-4 10-0 4-1 5-3 5-2 6-3 5-4 10-0 4-1 5-3 5-2 6-2 WCHA 6-3 3-3 1-2 WCHA 3-3 1-2 WCHA 3-3 1-2 WCHA 6-3 4-1 2-3 5-4 6-3 4-1 2-3 5-4 6-3 4-1 2-1 5-1 3-2	$\begin{array}{cccccccccccccccccccccccccccccccccccc$	$\begin{array}{cccccccccccccccccccccccccccccccccccc$	$\begin{array}{cccccccccccccccccccccccccccccccccccc$
11-3-95* H L 11-4-95* H W 1-26-96* A L 1-27-96* A L 11-29-96* A W 11-29-96* A W 11-29-96* A W 11-14-97* H W 11-15-97* H L 2-27-98* A U 2-28-98* A L 10-30-98* H W 1-29-99* A W 1-29-99* A W 1-29-99* A W 1-29-99* A W 2-3-99* A W 2-18-00* H W 2-18-00* H W 2-19-00* H W 2-19-00* H W 3-10-01 H W 3-10-01 H W 3-10-01 H W 3-20-03 N L 3-20-03 N L 3-20-03*	3-6 3-5 5-3 1-3 2-3 8-4 4-3 8-0 3-4 6-3 0-7 3-0 4-1 4-3 2-2 6-3 5-4 10-0 4-1 5-3 5-2 6-3 5-4 10-0 4-1 5-3 5-2 6-2 WCHA 4-3 2-3 WCHA 2-3 3-3 1-2 WCHA 6-3 3-3 1-2 WCHA 6-3 3-4 1 2-3 WCHA 6-3 4-1 2-1 5-1 3-2 8-2 WCHA	$\begin{array}{cccccccccccccccccccccccccccccccccccc$	$\begin{array}{cccccccccccccccccccccccccccccccccccc$	$\begin{array}{cccccccccccccccccccccccccccccccccccc$
11-3-95* H L 11-4-95* H W 1-26-96* A L 1-27-96* A L 11-29-96* A W 11-29-96* A W 11-29-96* A W 11-14-97* H W 11-14-97* H L 2-27-98* A L 10-30-98* H W 12-29-99* A W 1-29-99* A W 1-29-99* A W 1-29-99* A W 1-29-99* A W 2-29-09* A W 2-18-00* H W 2-19-00* H W 2-19-00* H W 2-19-00* H W 3-10-01 H W 3-10-01 H W 3-10-03* H L 3-20-03 N L 10-4-03 H W 2-27-04* </td <td>3-6 3-5 5-3 1-3 2-3 8-4 4-3 8-0 3-4 6-3 0-7 3-0 4-1 4-3 2-2 6-3 5-4 10-0 4-1 5-3 5-2 6-2 4-3 2-3 WCHA 6-2 WCHA 4-0 WCHA 6-3 3-3 1-2 WCHA 3-2 5-4 6-3 4-1 2-1 5-2 6-3 4-1 2-3 WCHA 6-3 4-1 2-1 5-4 8-2 WCHA 6-3 4-1 2-1 3-4 <tr td=""></tr></td> <td>$\begin{array}{cccccccccccccccccccccccccccccccccccc$</td> <td>$\begin{array}{cccccccccccccccccccccccccccccccccccc$</td> <td>$\begin{array}{cccccccccccccccccccccccccccccccccccc$</td>	3-6 3-5 5-3 1-3 2-3 8-4 4-3 8-0 3-4 6-3 0-7 3-0 4-1 4-3 2-2 6-3 5-4 10-0 4-1 5-3 5-2 6-2 4-3 2-3 WCHA 6-2 WCHA 4-0 WCHA 6-3 3-3 1-2 WCHA 3-2 5-4 6-3 4-1 2-1 5-2 6-3 4-1 2-3 WCHA 6-3 4-1 2-1 5-4 8-2 WCHA 6-3 4-1 2-1 3-4 <tr td=""></tr>	$\begin{array}{cccccccccccccccccccccccccccccccccccc$	$\begin{array}{cccccccccccccccccccccccccccccccccccc$	$\begin{array}{cccccccccccccccccccccccccccccccccccc$
$\begin{array}{cccccccccccccccccccccccccccccccccccc$	3-6 3-5 5-3 1-3 2-3 8-4 4-3 8-0 3-4 6-3 0-7 3-0 4-1 4-3 2-2 6-3 0-7 3-0 4-1 4-3 2-2 6-3 5-4 10-0 4-1 5-3 5-4 10-0 4-1 5-3 5-2 6-2 4-1 5-3 5-4 WCHA 4-0 WCHA 2-3 3-3 1-2 WCHA 3-3 1-2 3-3 1-2 3-4 2-1 5-4 6-3 4-1 2-1 5-4 6-3 <td>$\begin{array}{cccccccccccccccccccccccccccccccccccc$</td> <td>$\begin{array}{cccccccccccccccccccccccccccccccccccc$</td> <td>$\begin{array}{cccccccccccccccccccccccccccccccccccc$</td>	$\begin{array}{cccccccccccccccccccccccccccccccccccc$	$\begin{array}{cccccccccccccccccccccccccccccccccccc$	$\begin{array}{cccccccccccccccccccccccccccccccccccc$
11-3-95* H L 11-4-95* H W 1-26-96* A L 1-27-96* A L 11-29-96* A W 11-29-96* A W 11-14-97* H W 11-14-97* H L 2-27-98* A W 2-28-98* A L 10-30-98* H W 10-31-98* H W 1-39-99* A T 12-3-99* A W 2-18-00* H W 2-19-00* H W 2-19-00* H W 2-19-00* H W 2-10-00* H W 3-10-01 H W 2-20-1* A W 2-20-1* A L 2-20-2* A L 3-10-01 H W 3-10-11 H W 2-20-2* A L 3-10-3	3-6 3-5 5-3 1-3 2-3 8-4 4-3 8-0 3-4 6-3 0-7 3-0 4-1 4-3 2-2 6-3 5-4 10-0 4-1 5-3 5-4 10-0 4-1 5-3 5-2 6-3 5-4 10-0 4-1 5-3 5-2 6-3 2-3 WCHA 2-3 3-3 3-3 3-3 3-4-1 2-3 5-4 6-3 3-3 3-4-1 2-1 5-1 3-2 5-1 3-2 4-1 5-3 7-4 4-0 </td <td>$\begin{array}{cccccccccccccccccccccccccccccccccccc$</td> <td>$\begin{array}{cccccccccccccccccccccccccccccccccccc$</td> <td>$\begin{array}{cccccccccccccccccccccccccccccccccccc$</td>	$\begin{array}{cccccccccccccccccccccccccccccccccccc$	$\begin{array}{cccccccccccccccccccccccccccccccccccc$	$\begin{array}{cccccccccccccccccccccccccccccccccccc$

NORTH DAKOTA ф

HISTORY VS. NON-CONFERENCE OPPONENTS

12.0.01*		I	_									11 20 75*			2.0	
12-8-01* A L 11-22-02* H W	1-3 2-0	Ferris		te			2-14-75* 2-15-75*	A A	L	1-7 3-4		11-29-75* 2-13-76*	H A	L W	3-8 6-2	
11-23-02* H W	3-2	UND leads				•	11-7-75*	A	Ĺ	1-11		2-14-76*	A	Ľ	1-7	
3-7-03* A W	5-2	Home: 4-0 Date	Site	iy: 0-0-0, N <u>W-L-T</u>	leutral: 1-1 <u>Score</u>	-0 Playoffs	11-8-75*	А	L	4-5 ot		11-26-76*	Н	W	6-2	
3-8-03* A W	5-0	12-18-81	H	W	5-2	riayons	1-30-76"	н	L	1-2		11-27-76*	н	W	5-4	
2-6-04* A L 2-7-04* A L	3-4 ot 2-5	12-19-81	н	Ŵ	6-2		1-31-76* 1-28-77*	н Н	W W	6-2		2-25-77* 2-26-77*	A	W	6-3	
2-7-04* A L 11-12-04* A L	2-5 0-1	12-18-94	н	W	8-6		1-28-77*	н	W	6-1 8-2		2-26-77*	A H	L	2-3 3-5	
11-12-04* A L	2-5	12-19-94	н	W	5-2		1-29-77*	A	W	12-10		10-28-77*	Н	w	3-5 8-4	
2-26-05* H W	4-2	12-28-97		NW NL	6-3 2-5	NCAA	1-21-78*	А	L	2-5		2-10-78*	А	W	4-2	
2-27-05* H T	1-1 ot	3-28-03		N L	2-5	NCAA	1-19-79*	Н	W	5-1		2-11-78*	А	L	3-5	
3-17-05 N W	3-2 WCHA		-	• •			1-20-79*	н	W	9-8 ot		11-24-78*	A	L	2-4	
11-4-05* H L 11-5-05* H L	2-4 1-4	Lake		erior S	State		2-22-80* 2-23-80*	н н	W	5-2 4-3 ot		11-25-78* 2-23-79*	A H	W W	6-1 7-2	
3-17-06 N W	4-3 WCHA	UND leads					12-5-80*	A	Ŵ	5-1		2-23-79*	н	L	5-6	
10-13-06* A W	3-2		0-0, Awa <u>Site</u>	iy: 0-0-0, N <u>W-L-T</u>	leutral: 0-0	-0 <u>Playoffs</u>	10 C 00*	A	 L	2-8		11-23-79*	A	w	9-2	
10-14-06* A L	0-1	Date 12-14-73	H	W-L-1	7-3	Playons	12-30-88	N	I L	5-6 2ot		11-24-79*	А	L	4-5 of	t
12-8-06* H L	3-4	12-15-73	н	Ŵ	7-2		3-28-98	Α	L	3-4	NCAA	3-7-80	н	W	8-1	WCHA
12-9-06* H L	2-4						10-7-00	A	Т			3-8-80	н.	W	5-3	WCHA
11-9-07* A L 11-10-07* A W	0-4 3-1	Miam		hia)			12-28-01 10-12-02	N		5-4 ot 5-4 ot		10-31-80* 11-1-80*	A A	W W	6-3 7-4	
3-30-08 A W	3-2 ot NCAA	UND leads		110)			3-24-06	н	Ŵ	5-4 00	NCAA	11-21-80*	нŶ	Ŵ	6-4	
10-31-08* H W	3-2			v: 0-0-0. N	leutral: 2-0	-0	3-24-07		I W	8-5	NCAA	11-22-80*	н	Ŵ	5-2	
11-1-08* H L	2-5	Date	Site	<u>W-L-T</u>		Playoffs						3-24-84	N	W	6-5 ot	t NCAA
3-6-09* A W	2-1	12-27-99	1	N W	5-2		Michi	idan	Stat	<u>م</u>		3-28-87	N		5-3	NCAA
3-7-09* A L	1-4 1.4 WCHA	10-8-05	I	N W	3-0		UND lead			~		12-29-88	N		7-3	
3-21-09 N L	1-4 WCHA								-	21-1, Neutral:	6-4-0	4-5-01 12-29-01	N N		2-0 5-4 ot	NCAA
		Michi	gan				Date	Site		<u>Score</u>	Playoffs	12-29-01	N		0-3	•
ATLANTIC F	IOCKEY	UND trails		4			2-10-50	А	W	14-1		10-13-07	н	w	6-0	
					2-1, Neutra		2-11-50	Α	W	12-3		12-27-08	N	L	1-2	
Air Force		Date 1.0.48	Site	<u>W-L-T</u>		<u>Playoffs</u>	1-4-51 1-5-51	н Н	W W	5-4 7-3						
UND leads 3-0-0		1-9-48 1-10-48	A A	WL	6-5 2-5		1-5-51	A	W	7-3 7-2		North	iern l	Michi	gan	
UND leads 3-0-0 Home: 3-0-0, Away: 0-0-0, Net	utral: 0-0-0	12-26-48		N L	2-5 1-8		1-12-52*	A	Ľ	3-4		UND leads	5 27-23-3		-	
	Score Playoffs	12-27-48		N L	4-11		12-26-52*	н	W	5-4		Home: 19-		•		
11-28-80 H W	7-1	2-11-49	Α	L	7-14		12-27-52*	H,	W	5-4 ot		Date	<u>Site</u>	<u>W-L-T</u>		<u>Playoff</u>
11-29-80 H W	8-1	2-12-49	A	L	4-10		3-4-54* 3-5-54*	A A	WL	6-5 1-2 ot		12-28-77 12-29-77	H H	W L	8-4 4-5	
11-24-88 H W	8-1	12-29-49 12-30-49	H H	L	4-8 0-6		3-5-54" 12-3-54*	A	L	1-2 ot 2-6		12-29-77	A	L	4-5 2-4	
		12-30-49 2-23-51	н	L	0-6 4-11		12-4-54*	Â	w	4-3		1-5-80	Â	Ĺ	3-4 of	t
Army		2-24-51	A	Ĺ	4-12		2-18-55*	н	W	3-2 ot		3-28-80	N	W	5-2	NCAA
UND leads 1-0-0		1-4-52*	Н	Ĺ	2-4		2-19-55*	н	L	1-2		2-1-85*	A	L	4-5 of	t
Home: 0-0-0, Away: 0-0-0, Ne		1-5-52*	н	W	4-2		12-2-55* 12-3-55*	н Н	W W	3-1 5-4		2-2-85* 11-1-85*	A H	L W	2-6 5-4	
Date Site W-L-T Site 12-28-66 N W W W	Score Playoffs 7-3	2-19-53* 2-20-53*	A A	L	3-5 3-8		11-30-56*	н	Ŵ	4-1		11-2-85*	н	L	5-4 6-7	
.2.20.00 IN W	, ,	12-18-53*	н	w	3-8 10-3		12-1-56*	н	w	1-0		10-24-86*	н	w	8-4	
Canicius		12-19-53*	Н	W	5-3		3-8-57*	A	L	2-4		10-25-86*	н.	w.	6-4	
		2-25-55*	Α	L	0-7		3-9-57*	LA	W	3-0		2-20-87*	A	L	3-6	
UND leads 5-0-0 Home: 4-0-0, Away: 0-0-0, New	utral: 1-0-0	2-26-55*	A	L	2-7 1-5		1-24-58* 1-25-58*	н Н	W W	5-2 6-3		2-21-87* 12-4-87*	A H	W W	5-0 5-3	
	Score Playoffs	12-9-55* 12-10-55*	H H	W	1-5 4-2		2-21-58*	A	Ŵ	3-1		12-5-87*	н	Ľ	3-8	
12-13-02 H W	6-0	3-4-57*	A	Ľ	1-7		2-22-58*	А	W	3-2		2-12-88*	А	W	6-2	
12-14-02 H W	8-2	3-5-57*	А	L	2-3 ot		12-5-58	A	L	0-6		2-13-88*	A	L	4-5	
10-11-02 N W	8-0 5 1	12-13-57*	Н	L	1-3		12-6-58	LA	w	5-4		10-14-88*	Н	W W	2-1	
12-17-04 H W 12-18-04 H W	5-1 4-1	12-14-57*	H,	w	4-0		2-13-59 2-14-59	н Н	W	2-3 4-2		10-15-88* 2-17-89*	H A	w	5-4 3-2	
.21007 II W		1-17-59 1-16-59	A A	W	2-4 6-1		3-14-59	п N		4-2 4-3 ot	NCAA	2-17-89*	A	L	3-2 1-7	
Holy Cross		3-4-60*	нÂ	Ŵ	4-2		11-27-59*	н	Т	2-2 ot		10-20-89*	А	Ĺ	4-5	
Holy Cross UND leads 2-0-0		3-5-60*	H.	W	4-3 ot		11-28-59*	Η	W	5-1 6-5		10-21-89*	А	L W	2-3	
Home: 1-0-0, Away: 0-0-0, Net	utral: 1-0-0	12-9-60*	A	L	2-6		1-8-60* 1-9-60*	A	W	6-5 3-4 ot		2-2-90* 2-3-90*	н Н	W	10-4 5-2	
Date Site W-L-T	Score <u>Playoffs</u>	12-10-60* 12-16-60*	A H	L	5-6 2-2 ot		2-10-61*	нŶ	w	6-3		3-12-90	N		6-5	WCHA
3-26-04 N W	3-0 NCAA	12-17-60*	н	Ľ	2-2 00		2-11-61*	Н	W	4-3		10-19-90*	А	L	0-6	
3-25-06 H W	5-2 NCAA	12-15-61*	A	Ĺ	2-5		2-24-61*	A	W.	4-2		10-20-90*	Α	T	5-5 ot	t
		12-16-61*	Α	L	1-6		2-25-61*	A	L	1-6		12-16-90*	н	L	3-5	
	_	3-1-63* 3-2-63*	H H	W T	2-2 ot 6-5		12-1-61* 12-2-61*	H H	W	3-5 6-4		12-17-90* 3-10-91	H N	L	4-7 4-8	WCHA
CCH/	1	1-8-65*	A	W	7-3		12-7-62*	A	w	11-4		1-10-92*	A	Ĺ	3-7	
		1-9-65*	A	w	4-2		12-8-62*	A	L	5-6		1-11-92*	Α	Т	6-6 01	t
		1-21-66*	н	W	6-4		3-5-65	Н	w	7-1	WCHA	2-7-92*	Н	W	7-6	
Alaska-Fairbank	(S	1-22-66*	н	W	7-4 1-2		3-6-65 12-3-65*	H A	L	4-6 5-11	WCHA	2-8-92* 12-11-92*	н Н	W T	6-3 2-2 ot	t
UND leads 4-2-0		2-24-67* 2-25-67*	A A	W	1-2 4-1		12-3-05	Â	w	5-3		12-11-92	н	w	6-5	-
Home: 2-2-0, Away: 2-0-0, Ne		2-23-68*	нŶ	Ŵ	3-2		12-27-66	N	I L	2-4		1-8-93*	А	L	2-4	
Date Site W-L-T		2-24-68*	н	w	5-2		2-17-67*	н	W	4-3		1-9-93*	Α	L	4-5	
1-5-90 H W 1-6-90 H W	6-1 8-2	2-21-69*	Α	L	3-7		2-18-67*	Н	W	5-1		1-7-94*	Н	w	3-2	
11-1-91 A W	6-4	2-22-69*	A	L	2-6		3-18-67 12-8-67*	A	I L T	1-6 2-2 ot	NCAA	1-8-94* 1-13-95*	н Н	L	2-3 4-5	
11-2-91 A W	5-3	12-12-69* 12-13-69*	A A	W	5-6 ot 8-7 ot		12-9-67*	Â	w	6-2		1-14-95*	н	w	4-2	
1-2-94 H L	5-6 ot	1-2-70*	нŶ	Ľ	2-9		3-5-68*	Н	W	5-2		10-13-95*	А	W	4-3	
1-3-94 H L	3-5	1-3-70*	Н	w	5-1		11-22-68*	н	W	4-3		10-14-95*	Α	W	5-2	
		11-27-70*	н	w.	6-5 ot		11-23-68*	H A	WL	7-4 3-8		12-1-95*	H H	W W	11-4 4-1	
Bowling Green		11-28-70* 1-15-71*	H A	L	1-2 1-5		11-28-69* 11-29-69*	A	w	3-8 4-2		12-2-95* 11-1-96*	н Н	W	4-1 3-2	
UND leads 6-3-0		1-15-71*	A	w	3-1		11-13-70*		Ŵ	4-3 ot		11-2-96*	н	Ŵ	5-0	
Home: 3-1-0, Away: 2-2-0, Net <u>Date</u> <u>Site</u> <u>W-L-T</u>	utral: 1-0-0 <u>Score Playoffs</u>	12-10-71*	A	Ľ	6-9		11-14-70*	Н	W	7-5		2-14-97*	Α	L	1-2	
<u>Date Site W-L-I 1</u> 12-19-80 H W	9-3	12-11-71*	Α	L	2-4		1-7-72*	A	L	1-7		2-15-97*	Α	W	5-3	
	4-1	3-7-72	Н	W	5-1 10-2	WCHA	1-8-72* 11-24-72*	A H	L	1-4 2-4						
12-20-80 H W	6-4	3-8-72 1-28-72*	H H	W	10-2 9-1	WCHA	11-24-72	н	w	7-1						
12-20-80 H W 10-16-81 A W		0 / 2		Ŵ	10-1		1-25-74*	A	L	4-7		1				
12-20-80 H W 10-16-81 A W 10-17-81 A W	6-3	1-29-72*	Н				. 25 / .									
12-20-80 H W 10-16-81 A W 10-17-81 A W 12-7-90 A L	5-7	1-29-72* 11-3-72*	A	Ľ	7-9		1-26-74*	А	L	5-6						
12-20-80 H W 10-16-81 A W 10-17-81 A W 12-7-90 A L 12-8-90 A L	5-7 3-4	11-3-72* 11-4-72*	A A	L W	7-9 6-0		1-26-74* 11-15-74*	А	L	5-6 4-7						
12-20-80 H W 10-16-81 A W 10-17-81 A W 12-7-90 A L	5-7	11-3-72* 11-4-72* 3-2-73*	A A H	W T	7-9 6-0 4-4 ot		1-26-74* 11-15-74* 11-16-74*	A A	L	5-6 4-7 2-6						
12-20-80 H W 10-16-81 A W 10-17-81 A W 12-7-90 A L 12-8-90 A L 12-28-90 N W	5-7 3-4 8-2	11-3-72* 11-4-72* 3-2-73* 3-3-73*	A A H H	W T L	7-9 6-0 4-4 ot 2-3		1-26-74* 11-15-74* 11-16-74* 1-3-75*	А	L	5-6 4-7						
12-20-80 H W 10-16-81 A W 10-17-81 A W 12-7-90 A L 12-8-90 A L 12-290 N W 12-29 H L	5-7 3-4 8-2 1-4	11-3-72* 11-4-72* 3-2-73*	A A H	W T	7-9 6-0 4-4 ot		1-26-74* 11-15-74* 11-16-74*	A A H	L L L	5-6 4-7 2-6 4-5						

HISTORY VS. NON-CONFERENCE OPPONENTS

Notro Damo

Notre Dame									
UND trails									
Home: 9-7									
Date	Site	<u>W-L-T</u>	Score	<u>Playoffs</u>					
1-22-71	Α	L	5-6 c	ot					
1-23-71	Α	W	7-1						
11-12-71*	н	L	4-5						
11-13-71*	н	W	6-5						
3-5-73	Α	L	0-5	WCHA					
3-6-73	Α	L	3-8	WCHA					
2-2-73*	Α	L	3-9						
2-3-73*	Α	W	3-2						
2-1-74*	н	W	7-5						
2-2-74*	н	L	3-7						
11-22-74*	н	L	3-5						
11-23-74*	н	L	2-3						
1-24-75*	Α	W	2-1						
1-25-75*	Α	L	2-5						
1-2-76*	н	L	3-5						
1-3-76*	н	L	3-5						
2-11-77*	Α	L	5-6						
2-12-77*	Α	L	5-10						
12-10-77*	Α	L	3-4						
12-11-77*	Α	L	4-5 c	ot					
2-27-78*	н	W	5-3						
2-28-78*	н	W	4-2						
1-5-79*	Α	W	9-4						
1-6-79*	Α	W	6-4						
3-14-80	н	W	10-4	WCHA					
3-15-80	н	W	7-4						
1-11-80*	н	W	7-4						
1-12-80*	н	W	3-1						
1-16-81*	Α	W	7-3						
1-17-81*	Α	Т	1-1 c	ot					
1-2-99	н	W	8-1						
1-3-99	н	L	3-4						

Ohio State

UND leads 2-0-0									
Home: 2-0-0, Away: 0-0-0, Neutral: 0-0-0									
Date	Site	<u>W-L-T</u>	Score	Playoffs					
12-21-79	н	w	7-2	-					

12-21-79	Н	W	7-2	
12-22-79	Н	W	8-2	

Western Michigan

UND leads 4-0-0 Home: 2-0-0, Away: 2-0-0, Neutral: 0-0-0									
Date	Site	W-L-T	Score	Playoffs					
1-3-97	Α	W	6-3	-					
1-4-97	Α	W	5-3						
1-2-98	н	W	12-5						
1-3-98	н	W	5-1						

CHA

Alabama-Huntsville UND leads 2-0-0

Home: 2-0-0, Away: 0-0-0, Neutral: 0-0-0									
Date	Site	<u>W-L-T</u>	Score	Playoffs					
10-13-89	н	W	12-6						
10-14-89	н	W	11-5						

Bemidji State

UND leads 15-1-1								
Home: 10-1-1, Away: 4-1-0, Neutral: 0-0-0								
Date	<u>Site</u>	W-L-T	<u>Score</u>	Playoffs				
2-6-70	н	W	7-4	-				
2-7-70	н	L	5-7					
12-12-70	н	W	4-3					
1-19-71	н	W	3-2	ot				
3-3-00	н	W	9-2					
3-4-00	н	W	6-3					
3-2-01	Α	W	5-1					
3-3-01	Α	W	6-3					
12-28-02	н	W	4-3					
1-28-05	н	Т	3-3	ot				
1-29-05	н	W	3-1					
12-16-05	Α	W	2-1					
12-17-05	н	W	5-1					
1-19-07	Α	W	3-2					
1-20-07	н	W	6-3					
2-23-08	н	W	5-1					
2-24-08	н	W	1-0					
1-2-09	Α	W	4-3					
1-3-09	н	W	4-3	ot				

Niagara

UND leads							
Home: 2-0-0, Away: 0-0-0, Neutral: 1-0-0							
Date	<u>Site</u>	<u>W-L-T</u>	Score	<u>Playoffs</u>			
3-25-00	N	W	4-1	NCAA			
10-25-02 10-26-02	н	W	6-4				
10-26-02	н	W	5-3				

Wayne State (Mich.) UND leads 1-0-0

Home: 1-0-0, Away: 0-0-0, Neutral: 0-0-0
 Date
 Site
 W-L-T
 Score

 12-28-03
 H
 W
 8-2
 <u>Playoffs</u>

ECAC

Brown UND leads 2-0-0 Home: 1-0-0, Away: 0-0-0, Neutral: 1-0-0 <u>Date</u> 3-20-65 Site W-L-T Score N W 9-5 12-27-02 H W 5-2

Clarkson

Clairs	3011								
UND leads 6-0-0									
Home: 4-0-0, Away: 2-0-0, Neutral: 0-0-0									
Date	Site	W-L-T	Score	<u>Playoffs</u>					
3-19-82	н	W	5-1	NCAA					
3-20-82	н	W	2-1	NCAA					
11-6-98	н	W	6-2						
11-7-98	н	W	5-1						
10-29-99	Α	W	4-1						
10-30-99	Α	W	6-5						

Colgate

UND trails 0-1-0 Home: 0-0-0, Away: 0-0-0, Neutral: 0-1-0 Site <u>W-L-T</u> Score N L 2-3 **Playoffs** Date 12-30-83

Cornell

Connen									
UND leads 4-2-0									
Home: 1-1-0, Away: 0-0-0, Neutral: 3-1-0									
Date	Site	W-L-T	Score	<u>Playoffs</u>					
3-16-67	N	L	0-1	NCAA					
3-15-68	N	W	3-1	NCAA					
3-23-97	N	W	6-2	NCAA					
12-27-97	N	W	5-1						
11-28-08	н	W	7-3						
11-29-08	н	L	1-2						

Dartmouth U

UND leads 5-0-0								
Home: 2-0	-0, Awa	iy:	1-0-0, N	eutral:	2-0-0			
Date	Site		W-L-T	<u>Score</u>	<u>Playoffs</u>			
3-23-79	1	Ν	W	4-2	NCAA			
3-27-80	1	Ν	W	4-1	NCAA			
12-19-95	Н		W	8-2				
12-20-95	Н		W	6-3				
12-29-06	Α		W	4-1				
Harvard UND leads 8-2-1 Home: 3-2-0, Away: 2-0-0, Neutral: 3-0-1								
		ıy:	2-0-0, N	eutral:	3-0-1			
		ıy:	2-0-0, N <u>W-L-T</u>	eutral: <u>Score</u>	3-0-1 <u>Playoffs</u>			
Home: 3-2	-0, Awa	ıy:						
Home: 3-2- Date	-0, Awa <u>Site</u>	ıy:	<u>W-L-T</u>	<u>Score</u>				
Home: 3-2- Date 1-1-51	-0, Awa <u>Site</u> H	ıy:	<u>W-L-T</u> L	<u>Score</u> 2-5				
Home: 3-2 Date 1-1-51 1-2-51	- 0, Awa <u>Site</u> H H H	ny: N	<u>W-L-T</u> L W	<u>Score</u> 2-5 5-3				
Home: 3-24 Date 1-1-51 1-2-51 1-1-58	-0, Awa Site H H H		<u>W-L-T</u> L W W	<u>Score</u> 2-5 5-3 5-1				
Home: 3-2 Date 1-1-51 1-2-51 1-1-58 3-14-58	-0, Awa Site H H H	N	<u>W-L-T</u> L W W W	<u>Score</u> 2-5 5-3 5-1 9-1	<u>Playoffs</u>			
Home: 3-2 Date 1-1-51 1-2-51 1-1-58 3-14-58 12-27-67	-0, Awa Site H H H	N	W-L-T L W W W W	Score 2-5 5-3 5-1 9-1 8-1	<u>Playoffs</u>			

Princeton

А W

А w

12-30-05 н

12-5-08

12-6-08

UND leads 3-0-0							
Home: 0-0-0, Away: 1-0-0, Neutral: 2-0-0							
Date	Site	<u>W-L-T</u>	Score	<u>Playoffs</u>			
12-30-00	N	W	4-1				
11-1-02	Α	W	5-2				
3-29-08	N	W	5-1	NCAA			

W

3-2

10-1

4-3

Quinnipiac

	UND leads 2-0-0								
Home: 2-0-0, Away: 0-0-0, Neutral: 0-0-0									
	Date	Site	W-L-T	Score	<u>Playoffs</u>				
	10-6-06	Н	W	6-1					
	<u>Date</u> 10-6-06 10-7-06	н	W	4-2					

Rensselaer Polytechnic

Institute

	UND leads	/-1-0				5		
	Home: 3-1-0, Away: 4-0-0, Neutral: 0-0-0							
	Date	Site	W-L-T	Score	Playoffs	3-2		
	1-2-60	Α	W	8-3	•	10		
1	12-30-81	Α	W	5-4				
	11-23-84	н	W	7-6 ot		*И		
	11-24-84	н	L	2-8		19		
	3-16-84	Α	W	5-4	NCAA			
	3-17-84	Α	W	4-2	NCAA	N.		
	1-12-90	Н	W	2-1				
	1-13-90	н	W	5-3		U		

St. Lawrence

<u>Playoffs</u> NCAA

5 ti =u		~~								
UND leads	11-1-0									
Home: 6-0-0, Away: 2-1-0, Neutral: 3-0-0										
Date	Site	W-L-T	<u>Score</u>	<u>Playoffs</u>						
3-13-59	N	W	4-3 ot	NCAA						
11-16-79	Н	W	4-3							
11-17-79	Н	W	7-0							
12-29-81	Α	L	5-7							
12-29-83	N	W	5-2							
3-20-87	Н	W	3-1	NCAA						
3-21-87	Н	W	6-3	NCAA						
11-24-00	Н	W	6-1							
11-25-00	Н	W	4-2							
12-14-01	А	W	2-1							
12-15-01	Α	W	5-2							
12-30-06	N	W	4-2							
Yale										
UND leads	5-0-0									
Home: 3-0-	-0, Away:	: 1-0-0, N	eutral: 1-0-	0						
Date	Site	W-L-T	<u>Score</u>	<u>Playoffs</u>						

Date	Sile	AA-F-I	Score	Flayons
1-1-60	N	W	15-0	
11-30-86	н	W	6-4	
11-30-86 11-2-02	Α	W	7-3	
10-31-03 11-1-03	н	W	8-4	
11-1-03	н	W	10-0	

HOCKEY EAST

Boston College

UND leads 11-10-1							
Home: 4-2-	0, A	w	ay:	4-2-1,	Neutral:	3-6-	0
Date	Sit	e		W-L-T	Score		<u>Playoffs</u>
12-29-59		A		W	5-3		
3-14-63		A		W	8-2		NCAA
3-18-65			Ν	L	3-4		NCAA
1-5-84			Ν	W	4-3	ot	
10-26-84*	1	Α		W	7-5		
10-28-84*	1	A		L	3-4		
12-27-85*	Н			L	2-3		
12-28-85*	Н			W	4-3		
1-2-87*	н			W	7-5		
1-14-88*	1	A		W	2-1		
1-7-89*	Н			W	3-1		
3-28-99			Ν	L	1-3		NCAA
4-8-00			Ν	W	4-3		NCAA
4-7-01			Ν	L	2-3	ot	NCAA
10-17-03	Н			W	6-4		
10-18-03	Н			L	1-2		
10-29-04	1	A		L	3-5		
3-26-05			Ν	W	6-3		NCAA
4-6-06			Ν	L	5-6		NCAA
4-5-07			Ν	L	4-6		NCAA
10-19-07**	1	A		Т	0-0		
4-10-08			Ν	L	1-6		NCAA
*WCHA-HEA games counted in WCHA standings from 1984-85 through 1988-89 seasons. **Game called after two periods due to poor ice conditions.							
Posto	~ I			ivor	city		

Boston University UND leads 11-7-1

. Hon Dat

me: 5-0-1, Away: 4-6-0, Neutral: 2-1-0									
te	Site	W-L-T	Score	<u>Playoffs</u>					
-82	Α	W	3-2 ot						
-85*	н	W	9-3						
-85*	н	W	5-2						
4-86*	A	W	7-4						

ŝ					
	1-25-86*	А	W	8-3	
	1-4-87*	н	W	4-3	
	1-16-88*	А	L	2-4	
	1-9-89*	н	W	7-3	
	3-16-90	Α	W	8-5	NCAA
	3-17-90	А	L	3-5	NCAA
	3-18-90	Α	L	0-5	NCAA
	10-23-93	Α	L	3-6	
	10-20-95	Α	L	5-8	
	12-27-96	н	W	6-4	
	12-28-96	н	Т	2-2 ot	
	3-29-97	١	N W	6-4	NCAA
	12-29-00	١	N L	3-4	
	3-25-05	١	N W	4-0	NCAA
	10-10-08	Α	L	1-5	

L A

*WCHA-HEA games counted in WCHA standings from 1984-85 through 1988-89 seasons

Maine

UND leads	11-6-1			
Home: 6-3-	0, Away	4-3-1, N	leutral: 1-	0-0
Date	Site	W-L-T	Score	<u>Playoffs</u>
11-25-83	н	W	5-1	
11-26-83	н	W	7-4	
12-28-84*	А	W	7-4	
12-29-84*	А	L	5-6	
11-29-85*	н	W	5-4 c	ot
11-30-85*	н	W	6-3	
12-27-86*	Α	L	4-5	
1-4-88*	н	W	8-6	
12-4-88*	Α	L	4-7	
4-6-00	N	W	2-0	NCAA
10-13-00	Α	Т	1-1 c	ot
10-14-00	Α	W	4-2	
10-19-01	н	W	3-2	
10-20-01	н	L	1-5	
10-8-04	Α	W	4-3 c	ot
10-9-04	Α	W	3-1	
10-20-06	н	L	2-6	

*WCHA-HEA games counted in WCHA standings from 1984-85 through 1988-89 seasons

1-3

L

Massachusetts UND trails 0-1-0

10-21-06 H

Home: 0-0-0, Away: 0-0-0, Neutral: 0-1-0 Site <u>W-L-T</u> Score N L 2-3 Date <u>Playoffs</u> 10-11-08

Massachusetts-Lowell UND leads 5-4-0 1.2.0. Noutral: 0.0.0

Home: 4-1-0, Away: 1-3-0, Neutral: 0-0-0							
Date	Site	W-L-T	<u>Score</u>	<u>Playoffs</u>			
1-11-85*	н	W	2-1				
1-12-85*	н	W	3-2				
12-6-85*	Α	L	1-3				
12-7-85*	Α	W	3-2				
12-28-86*	Α	L	1-4				
1-2-88*	н	L	4-6				
12-2-88*	Α	L	2-3	ot			
12-28-91	н	W	6-1				
12-29-91	н	W	8-4				

*WCHA-HEA games counted in WCHA standings from 1984-85 through 1988-89 seasons

New Hampshire UND leads 10-4-2

Home: 5-1-	0, Away	: 5-2-1, N	leutral: 0	-1-1
Date	Site	W-L-T	Score	<u>Playoffs</u>
12-29-71	Α	W	9-3	
12-30-71	Α	L	2-3	
11-16-84*	н	W	4-3	
11-17-84*	н	W	11-0	
11-8-85*	Α	W	4-2	
11-9-85*	Α	W	7-4	
11-28-86*	н	W	10-0	
1-17-88*	Α	W	6-2	
1-6-89*	н	W	8-2	
11-28-99	Α	L	2-6	
10-6-00	N	Т	2-2	ot
10-21-05	Α	W	3-2	
10-22-05	Α	Т	3-3	
12-28-07	н	W	3-1	
12-29-07	н	L	4-7	
3-28-09	N	L	5-6	ot NCAA

*WCHA-HEA games counted in WCHA standings from 1984-85 through 1988-89 seasons

1-2 1-4 1-5 1-2 24

Northeastern

UND leads	0 5 3			
Home: 4-3-				
Date	Site	<u>W-L-T</u>	Score	<u>Playoffs</u>
3-25-82	N	W	6-2	NCAA
11-9-84*	н	W	5-3	
11-10-84*	Н	W	4-1	
1-6-84	N	W	8-5	
1-3-86*	Α	L	5-7	
1-4-86*	Α	Т	4-4	ot
1-18-87*	Α	W	4-1	
11-27-87*	н	L	4-5	ot
1-22-89*	Α	Т	2-2	ot
10-22-93	Α	L	4-6	
10-21-94	н	L	3-7	
10-22-94	н	L	5-6	
10-21-95	Α	W	7-5	
10-30-04	Α	Т	3-3	ot
10-14-05	н	W	6-0	
10-15-05	н	W	2-1	
10-20-07	А	W	3-0	

*WCHA-HEA games counted in WCHA standings from 1984-85 through 1988-89 seasons

Providence

UND leads	UND leads 8-5-0							
Home: 5-2	Home: 5-2-0, Away: 3-3-0, Neutral: 0-0-0							
Date	Site	W-L-T	Score	<u>Playoffs</u>				
10-30-81	н	W	6-0					
10-31-81	Н	L	5-6	ot				
10-22-82	Α	L	3-6					
10-23-82	Α	W	6-2					
10-14-83	н	W	6-2					
10-15-83	н	L	2-4					
10-12-84	Α	L	4-5					
10-13-84	Α	L	3-7					
1-31-86*	н	W	4-1					
2-1-86*	Н	W	5-2					
1-16-87*	Α	W	5-1					
11-29-87*	н	W	6-4					
1-20-89*	А	W	3-2					

*WCHA-HEA games counted in WCHA standings from 1984-85 through 1988-89 seasons

Vermont

UND leads 2-0-0 Home: 0-0-0, Away: 0-0-0, Neutral: 2-0-0						
Date	Site	W-L-T	Score	Playoffs 199		
1-2-81	N	W	7-5			
11-27-99	N	W	8-0			

OTHER OPPONENTS

U. of Alberta

UND leads 5-1-0								
Home: 5-1-0, Away: 0-0-0, Neutral: 0-0-0								
Date	<u>Site</u>	<u>W-L-T</u>	Score	<u>Playoffs</u>	U			
2-3-65	н	W	7-2	-	Ho			
2-4-65	н	W	8-2		Da			
12-29-72	Н	W	5-3		12			
12-30-72	н	W	5-1					
10-22-76	Н	W	7-3		-			
10-23-76	Н	L	0-1					

Bottineau Ind.

UND leads 1-0-0 Home: 0-0-0, Away: 1-0-0, Neutral: 0-0-0 Site <u>W-L-T</u> Score A W 7-4 Date 2-23-47

Brandon College

UND leads 2-0-0							
Home: 2-0-0, Away: 0-0-0, Neutral: 0-0-0							
Date	Site	W-L-T	Score	<u>Playoffs</u>			
12-8-50	н	W	5-1				
12-9-50	н	W	5-4				

Brandon Wheat Kings

Series tied 3-3-0 Home: 3-3-0, Away: 0-0-0, Neutral: 0-0-0						
Date	Site	<u>W-L-T</u>	Score	Playoffs		
3-3-50	н	L	5-7	-		
3-4-50	н	L	5-7			
11-29-63	н	W	4-1			
11-30-63	н	L	2-4			
11-20-64	н	W	13-1			
11-21-64	Н	W	5-1			

U. of British Columbia UND trails 1-3-0 Home: 0-3-0, Away: 1-0-0, Neutral: 0-0-0

5	Date	Site	<u>W-L-T</u>	Score	<u>Playoffs</u>	
	10-21-77	Α	W	5-4		
	10-22-77	н	L	5-7		
	10-8-82 10-9-82	н	L	3-4	ot	
	10-9-82	Н	L	1-2		

U. of Calgary Series tied 1-1-0

Home: 1-1-0, Away: 0-0-0, Neutral: 0-0-0
 Date
 Site
 W-L-T
 Score
 Playoffs

 10-25-74
 H
 L
 3-7

 10-26-74
 H
 W
 9-4

Crookston Cathedral HS

Series tied 1-1-0 Home: 1-0-0, Away: 0-1-0, Neutral: 0-0-0 SiteW-L-TScorePlayoffsHW3-2 Date 2-10-47 L 2-13-47 А 1-2

Crookston Pirates

UND leads 1-0-0 Home: 0-0-0, Away: 1-0-0, Neutral: 0-0-0 Playoffs Site <u>W-L-T</u> Score A W 12-4 Date 1-17-49

Des Moines

UND trails 0-1-0 Home: 0-0-0, Away: 0-1-0, Neutral: 0-0-0 DateSiteW-L-TScore1-1-62AL3-11 <u>Playoffs</u>

Estevan Bruins

UND leads 1-0-0 Home: 1-0-0, Away: 0-0-0, Neutral: 0-0-0
 Date
 Site
 W-L-T
 Score

 11-19-60
 H
 W
 6-1
 Playoffs

Fargo Flyers

UND leads 2-1-0 Home: 1-1-0, Away: 1-0-0, Neutral: 0-0-0							
Date	Site	W-L-T	Score	<u>Playoffs</u>			
1-18-47	Α	W	5-1				
1-20-47	н	L	1-2				
2-19-47	Н	W	3-2				

Fargo Independents UND trails 0-1-0

Home: 0-0-0, Away: 0-0-0, Neutral: 0-1-0 <u>Site W-L-T Score</u> N L 3-9 <u>Playoffs</u> Date 2-22-47

indlay IND leads 1-0-0

ome: 1-0-0, Away: 0-0-0, Neutral: 0-0-0 Date <u>Site <u>W-L-T</u> <u>Score</u> 2-27-03 H W 3-1</u> <u>Playoffs</u>

Flin Flon Bombers

UND trails 0-1-0 Home: 0-1-0, Away: 0-0-0, Neutral: 0-0-0 <u>Site <u>W-L-T</u> <u>Score</u> H L 6-7</u> Date Playoffs 2-2-52

Fort Frances

	UND trails 1-3-0 Home: 1-1-0, Away: 0-2-0, Neutral: 0-0-0						
	Date	Site	W-L-T	<u>Score</u>	<u>Playoffs</u>		
		н	L	2-3			
	12-15-53	н	W	2-1			
5	12-29-53	Α	L	4-6			
	12-30-53	Α	L	5-6			

Grand Forks Amerks UND leads 4-2-3

Home: 3-1-3, Away: 0-0-0, Neutral: 1-1-0						
Date	Site		W-L-T	Score	<u>Playoffs</u>	
12-10-47	Н		W	8-0		
12-6-48	Н		W	5-2		
12-22-49	Н		Т	4-4		
12-23-49	Н		W	5-3		
12-19-50	Н		Т	8-8		
2-15-51		Ν	L	3-10		
2-9-51	н		Т	6-6		
1-10-51	Н		L	2-7		

-51	Ν	w	5-4 ot

Grand Forks Legion UND trails 1-2-0

Home: 1-2-0, Away: 0-0-0, Neutral: 0-0-0					
Date	Site	W-L-T	<u>Score</u>		<u>Playoffs</u>
2-28-47	н	W	4-3	ot	
3-1-47	н	L	2-5		
3-5-47	н	L	7-8		

U. of Manitoba LIND loads 5-1-0

1-29-

Home: 5-1-0, Away: 0-0-0, Neutral: 0-0-0					
2-25-49	н	W	7-4		
2-26-49	н	L	2-4		
12-8-72	н	W	9-0		
12-9-72	н	W	11-2		
12-28-78	н	W	14-5		
12-29-78	н	W	10-4		
(NOTE: Exh	ibition ga	ames not li	sted)		

Minnesota Nationals

UND trails 0-1-0 Home: 0-1-0, Away: 0-0-0, Neutral: 0-0-0
 Date
 Site
 W-L-T
 Score

 12-15-67
 H
 L
 3-4
 Playoffs

U. of Montreal

UND leads 1-0-0 Home: 0-0-0, Away: 0-0-0, Neutral: 1-0-0
 Date
 Site
 W-L-T
 Score

 12-30-59
 N
 W
 5-1
 Playoffs

UND Freshmen

UND leads 1-0-0 Home: 1-0-0, Away: 0-0-0, Neutral: 0-0-0 DateSiteW-L-TScorePlayoffs12-11-53HW8-7

North Dakota State

UND leads 1-0-0 Home: 1-0-0, Away: 0-0-0, Neutral: 0-0-0
 Date
 Site
 W-L-T
 Score

 2-27-48
 H
 W
 17-6
 <u>Playoffs</u>

Northern Arizona

UND leads 8-0-0 Home: 6-0-0, Away: 1-0-0, Neutral: 1-0-0 e <u>W-L-T</u> <u>Score</u> N W 10-2 <u>Site</u> <u>Playoffs</u> Date 12-8-78 12-9-78 А w 12-2 10-23-81 H W 10-2 10-24-81 H w 8-2 W 10-19-84 н 9-3 10-20-84 н w 6-2

W Northwest Ag. College

W

12-1

5-4

UND leads 1-0-0 Home: 1-0-0, Away: 0-0-0, Neutral: 0-0-0

 Date
 Site
 W-L-T
 Score

 1-19-47
 H
 W
 10-1
 Playoffs

U. of Regina

Н

12-13-85

12-14-85 н

UND leads 2-0-0 Home: 2-0-0, Away: 0-0-0, Neutral: 0-0-0
 Date
 Site
 W-L-T
 Score

 10-15-82
 H
 W
 7-2
 <u>Playoffs</u> 10-16-82 H w 6-2

Regina Pats บทุกโ ads 1-0-1

Home: 1-0-1, Away: 0-0-0, Neutral: 0-0-0						
Date	Site	W-L-T	<u>Score</u>	<u>Playoffs</u>		
11-18-55	н	Т	5-5			
11-19-55	н	W	4-3			

Rochester Mustangs

Date	Site	W-L-T	leutral: 0- Score	Plavoffs
		WV-L-I		riayons
12-30-64	A	L	4-6	

Russian Nationals

UND trails 0-1-0 Home: 0-1-0, Away: 0-0-0, Neutral: 0-0-0
 Date
 Site
 W-L-T
 Score

 12-30-60
 H
 L
 3-4
 Playoffs

U. of Saskatchewan

UND leads 8-2-2						
Home: 8-2-2, Away: 0-0-0, Neutral: 0-0-0						
Date	Site	W-L-T	Score	<u>Playoffs</u>		
12-17-48	н	L	3-12			
12-18-48	н	Т	3-3			
12-15-49	н	W	8-3			
12-16-49	н	L	3-4			
12-21-51	н	W	6-0			
12-22-51	н	Т	4-4			
12-19-52	н	W	8-2			
12-20 -52	н	W	6-3			
12-10-65	н	W	6-4			
12-11-65	н	W	3-1			
12-29-76	н	W	11-5			
12-30-76	н	W	11-2			

Sioux City Suhawks UND trails 0-2-0

Home: 0-0-0, Away: 0-2-0, Neutral: 0-0-0 <u>Site</u><u>W-L-T</u><u>Score</u> A L 7-9 Date <u>Playoffs</u> L 12-7-51 12-8-51 Α 1 5-6

South St. Paul Steers

UND leads 2-1-1 Home: 2-1-1, Away: 0-0-0, Neutral: 0-0-0					
Site	W-L-T	<u>Score</u>	Playoffs 1 2 1		
н	W	6-4			
н	W	7-1			
н	Т	5-5			
н	L	1-4			
	-1, Awa <u>Site</u> H H H	-1, Away: 0-0-0, N <u>Site W-L-T</u> H W H W H T	-1, Away: 0-0-0, Neutral: 0 <u>Site W-L-T Score</u> H W 6-4 H W 7-1 H T 5-5		

St. Boniface UND loads 9 5 0

JND leads 8-5-0							
Home: 8-5	lome: 8-5-0, Away: 0-0-0, Neutral: 0-0-0						
Date	Site	W-L-T	Score	<u>Playoffs</u>			
11-28-53	н	L	5-6				
11-29-53	н	W	7-6				
2-11-54	н	W	8-6				
2-12-54	н	L	3-8				
12-17-54	н	W	4-3				
12-18-54	н	L	5-6				
12-16-55	н	W	7-4				
12-17-55	н	L	5-9				
11-23-56	н	W	7-6				
11-24-56	н	L	2-4				
12-20-57	н	W	12-1				
12-21-57	н	W	12-1				
1-17-63	н	W	10-2				

St. John's University

JND leads 1-0-0							
Home: 1-0-0, Away: 0-0-0, Neutral: 0-0-0							
Date	Site	<u>W-L-T</u>	Score	Playoffs			
2-25-50	н	W	11-2				

St. Louis University

ND trails 2-5-0							
lome: 1-3-0, Away: 1-2-0, Neutral: 0-0-0							
)ate	Site	W-L-T	Score	<u>Playoffs</u>			
1-2-73	н	L	2-7				
1-3-73	н	L	3-4	ot			
2-26-73	Α	L	2-4				
2-6-74	Α	W	5-3				
2-8-74	Α	L	0-5				
0-24-75	н	L	1-8				
0-25-75	н	W	5-4				

Swedish Nationals

UND leads 0-1-0								
Home: 0-1-0, Away: 0-1-0, Neutral: 0-0-0								
Date	<u>Site</u>	<u>W-L-T</u>	Score	<u>Playoffs</u>				
2-27-62	Н	L	2-8					

Thief River Falls

UND leads 3-2-0							
Home: 1-1-0, Away: 1-1-0, Neutral: 1-0-0							
Date	Site	W-L-T	Score	<u>Playoffs</u>			
12-17-47	Α	W	6-4				
12-20-47	Α	L	1-3				
1-5-48	н	W	7-4				
12-19-49	N	W	6-4				
2-17-51	н	L	3-6				



U. of Toronto

UND leads	4-0-0				U		
Home: 2-0-0, Away: 0-0-0, Neutral: 2-0-0							
Date	Site	W-L-T	Score .	<u>Playoffs</u>	Da		
12-28-52	Н	W	7-1		2-		
12-29-52	н	W	6-3				
12-20-68	N	W	2-0				
1-3-81	N	W	3-2 ot		V		

U.S. College All-Stars

UND lead	12-3-53	Н	W				
Home: 1-0	12-4-53	Н	L				
Date	Site	W-L-T	Score	<u>Playoffs</u>	12-7-56	н	W
12-6-68	н	Т	3-3				
12-7-68	н	W	7-6		12-8-56	Н	W

U.S. International

UND lea Home:

Winnipeg Blackhawks

UND leads	UND leads 6-2-0			UND leads	s 6-0-0				
Home: 5-1-0, Away: 1-1-0, Neutral: 0-0-0			Home: 6-0-0, Away: 0-0-0, Neutral: 0-0-0				0-0		
Date	Site	W-L-T	Score	<u>Playoffs</u>	Date	Site	W-L-T	Score	<u>Playoffs</u>
12-5-81	Α	W	5-2		1-20-50	н	W	8-5	
12-6-81	Α	L	1-3		1-21-50	н	W	4-2	
11-26-82	н	W	5-3		12-15-50	н	W	4-2	
11-27-82	н	W	6-1		12-16-50	н	W	5-1	
12-16-83	н	W	7-4		12-14-51	н	W	5-0	
12-17-83	н	W	7-1		12-15-51	н	W	7-3	
12-12-86	н	L	3-5						
12-13-86	Н	W	6-3		Winn	inaa	C	ممدناه	
12-17-83 12-12-86	H H	W L	7-1 3-5			н	W	7-3	

U.S. Nationals

UND trails 1-5-2

UND trails	1-3-2						
Home: 0-5-1, Away: 0-0-1, Neutral: 1-0-0							
Date	Site	W-L-T	Score	<u>Playoffs</u>			
1-14-58	н	L	1-4				
12-19-58	н	Т	4-4	ot			
12-20-58	н	L	4-6				
1-20-61	н	L	3-9				
1-21-61	н	L	1-3				
11-19-66	н	L	2-4				
12-30-69		W W	2-1				

2-1

4-4

U.S. Olympic Team

N W A T

UND trails 0-6-2

12-30-69

2-28-71

Home: 0-4	Home: 0-4-2, Away: 0-0-0, Neutral: 0-2-0							
Date	Site	1	W-L-T	Score		<u>Playoffs</u>		
12-30-55	Н		L	0-8				
12-31-55	Н		L	3-6				
2-1-60	Н		L	2-7				
2-2-60	Н		Т	8-8	ot			
12-16-63	Н		L	1-3				
1-20-68	Н		Т	3-3				
11-5-71		Ν	L	1-8				
11-6-71		Ν	L	2-6				
12-4-79	Н		L	1-6				
1-11-88	Н		L	2-12				
Exhibition of	games	(do	not cour	nt in reco	rd)			

Warroad Lakers UND trails 2.4.0

UND trails	3-4-0						
Home: 3-4-0, Away: 0-0-0, Neutral: 0-0-0							
Date	Site	W-L-T	Score	<u>Playoffs</u>			
12-29-56	н	L	4-8				
12-27-58	н	L	3-4				
1-5-61	н	W	7-5				
2-14-62	н	L	3-5				
2-15-62	н	L	6-11				
1-8-64	н	W	6-4				
1-28-64	н	W	4-2				

Waterloo Blackhawks

UND leads 1-0-0

Home: 0-0-0, Away: 1-0-0, Neutral: 0-0-0
 Date
 Site
 W-L-T
 Score

 12-29-64
 A
 W
 7-0

Western Ontario

UND leads 1-0-0 Home: 0-0-0, Away: 0-0-0, Neutral: 1-0-0
 Date
 Site
 W-L-T
 Score

 12-20-67
 N
 W
 3-2
 Playoffs

Wichita Flyers

UND leads 1-0-0 Home: 0-0-0, Away: 1-0-0, Neutral: 0-0-0 <u>Date</u> 2-10-48 Site W-L-T Score A W 13-5 <u>Playoffs</u>

Winn UND lead Home: 1-0	Winnipeg Army UND leads 1-0-0 Home: 1-0-0, Away: 0-0-0, Neutral: 0-0-0					
Date	Site		Score	Playoffs		
<u>Date</u> 2-5-49	н	W	10-3			

Ninnipeg Barons

UND leads 3-1-0 Home: 3-1-0, Away: 0-0-0, Neutral: 0-0-0								
12-3-53	н	W	6-1					
12-4-53	н	L	3-5					
12-7-56	н	W	8-1					
12-8-56	н	W	11-2					

Winnipeg Canadians U

UND trails						
Home: 1-1-0, Away: 0-0-0, Neutral: 0-0-0						
Date	<u>Site</u>	W-L-T	Score	<u>Playoffs</u>		
<u>Date</u> 12-11-50	н	W	6-3			
12-12-50	н	L	5-7			

Winnipeg Drewrys

UND leads 2-0-0							
Home: 2-0-0, Away: 0-0-0, Neutral: 0-0-0							
Date	Site	W-L-T	Score	<u>Playoffs</u>			
12-21-56	н	W	6-4				
12-22-56	н	W	6-2				

Winnipeg Maroons

UND leads 4-3-2										
Home: 4-2-2, Away: 0-0-0, Neutral: 0-1-0										
Date	Site	<u>W-L-T</u>	Score	<u>Playoffs</u>						
2-8-52	н	L	4-6							
2-9-52	н	w	5-2							
11-29-57	н	w	3-0							
11-30-57	н	т	2-2							
11-28-58	н	w	5-3							
11-29-58	н	w	5-3							
11-25-61	н	L	2-4							
12-9-61		N L	3-7							
2-2-63	н	Т	2-2							

Winnipeg Monarchs

UND leads	; 3-0-0			
Home: 3-0	-0, Awa	y: 0-0-0, N	leutral: 0-	0-0
Date	Site	W-L-T		<u>Playoffs</u>
11-22-57	н	W	4-2	
11-23-57	н	W	10-1	
11-24-62	Н	W	7-2	
	Home: 3-0 <u>Date</u> 11-22-57	Home: 3-0-0, Awa	Date Site W-L-T 11-22-57 H W	Home: 3-0-0, Away: 0-0-0, Neutral: 0-1 Date Site W-L-T Score 11-22-57 H W 4-2

Winnipeg Rangers

UND leads		-		
Home: 4-0	-0, Awa	y: 0-0-0, N	leutral: 0-	0-0
Date	Site	W-L-T	Score	<u>Playoffs</u>
11-17-61	Н	W	9-3	
11-18-61	Н	W	6-3	
12-14-62	Н	W	12-1	
12-15-62	н	W	10-1	

Playoffs U. of Winnipeg

UND leads Home: 2-0	2-0-0 -0. Away	v: 0-0-0. N	leutral: 0-	0-0
		<u>W-L-T</u>		Playoffs
<u>Date</u> 12-26-75	н	W	10-1	
12-27-75	н	W	7-0	

NO	Ru	í.
ĐΑ	(0)	Α.

ГГД

VS. 2009-10 WCHA OPPONENTS

Player	vs. UAA GP-G-A-Pts	vs. CC GP-G-A-Pts	vs. DEN GP-G-A-Pts	vs. MTU GP-G-A-Pts	vs. MINN GP-G-A-Pts	vs. UMD GP-G-A-Pts	vs. MSU GP-G-A-Pts	vs. SCSU GP-G-A-Pts	vs. WIS GP-G-A-Pts
Blood	4-0-0-0	4-0-0-0	1-0-0-0	2-0-1-1	-	3-0-0-0	4-0-0-0	3-0-0-0	5-0-0-0
Davidson	2-0-0-0	3-1-0-1	1-0-0-0	2-1-0-1	-	-	1-0-0-0	-	1-0-0-0
Fienhage	_	1-0-0-0	-	-	-	-	2-0-0-0	-	2-0-0-0
Frattin	6–1-1-2	6-0-2-2	7–2-0-2	11–5-5-10	6-0-2-2	7–2-1-3	6-0-3-3	8–0-1-1	8-0-2-2
Genoway	10–1-3-4	10-3-2-5	7–1-3-4	13–1-9-10	10–1-5-6	9–0-4-4	12–3-5-8	12–1-7-8	12–1-5-6
Gregoire	4-0-4-4	3–1-1-2	2-0-0-0	4–1-2-3	2–3-1-4	3–1-0-1	4–1-1-2	4–1-2-3	5-2-1-3
Hextall	4–3-1-4	4–5-2-7	2-0-0-0	4–0-1-1	2-0-3-3	3–0-1-1	3–0-1-1	4–1-2-3	5-0-1-1
Lamoureux	3-0-0-0	3-0-0-0	1-0-0-0	3–1-1-2	-	3-0-0-0	3–0-0-0	3–2-1-3	3–0-1-1
LaPoint	4-0-0-0	4-1-0-1	6-0-2-2	7–0-1-1	4-0-0-0	6–1-0-1	5-0-0-0	7–1-3-4	5-0-0-0
Malone	6–2-0-2	3–0-2-2	7–0-1-1	9–0-2-2	6–1-1-2	7–0-0-0	6–0-1-1	7–0-3-3	8-1-0-1
Marto	4–1-2-3	6–0-2-2	6–1-3-4	6–3-2-5	5-0-0-0	5-0-0-0	5-0-2-2	7–2-1-3	8-0-0-0
Toews	2–0-1-1	2-0-1-1	2–1-0-1	2-0-2-2	2–1-1-2	2-0-0-0	2-0-0-0	3–1-0-1	1-0-0-0
Trupp	5–1-0-1	6-0-0-0	6–2-3-5	8–2-3-5	6–2-3-5	6–1-0-1	6–2-0-2	4–0-1-1	7–0-2-2
VandeVelde	9–4-2-6	11–2-5-7	7–2-3-5	13–4-6-10	10–3-3-6	8–3-2-5	12–3-4-7	12–2-3-5	11–2-1-3
Zajac	10–0-1-1	10–5-1-6	7–0-3-3	11–2-0-2	10–1-2-3	9–0-0-0	11–1-2-3	13–3-3-6	12–1-1-2
Eidsness	4–3-0-0	4-2-1-1	2–1-0-1	4–3-0-1	2-2-0-0	3–0-2-1	3-3-0-0	4-3-1-0	5-2-3-0

VS. 2009-10 NON-CONFERENCE OPPONENTS

	vs. COL	vs. COR	vs. MER	vs. MIA	vs. NIA	vs. ND	vs. OSU
	GP-G-A-Pts						
Blood	-	1-0-0-0	-	-	-	-	-
Davidson	-	-	-	-	-	-	-
Fienhage	-	1-0-0-0	-	-	-	-	-
Frattin	-	2–3-1-4	-	-	-	-	-
Genoway	-	2–1-5-6	-	-	-	-	-
Gregoire	-	2-0-3-3	-	-	-	-	-
Hextall	-	2-1-0-1	-	-	-	-	-
Lamoureux	-	-	-	-	-	-	-
LaPoint	-	2-0-0-0	-	-	-	-	-
Malone	-	2-0-0-0	-	-	-	-	-
Marto	-	2-0-0-0	-	-	-	-	-
Toews	-	1-0-0-0	-	-	-	-	-
Trupp	-	2–1-2-3	-	-	-	-	-
VandeVelde	-	2-0-1-1	-	-	-	-	-
Zajac	-	2-0-0-0	-	-	-	-	-
Eidsness	-	2–1-1-0	-	-	-	-	-

* GP/W-L-T listed for Eidsness

办

P

	2 Home Dates		-				5 Home Dates				
Date	Opponent	W/L/T	Score	Attend.	c	Date	Opponent	W/L/T	Score	Attend.	
Oct. 5	Minnesota%	L	5-7	11,690	Capacity	Oct. 22	#7 Minnesota*	W	4-2	11,203	
Oct. 12	Colorado College*	W	6-2	11,520		Oct. 23	#7 Minnesota*	L	0-6	11,411	
Oct. 13	Colorado College*	W	2-0	11,547		Nov. 5	#7 Colorado College*	L	2-3 (ot)	10,728	
Oct. 19 Oct. 20	Maine Maine	W	3-2 1-5	11,599 11,538		Nov. 6 Nov. 19	#7 Colorado College* St. Cloud State*	W	2-1 4-1	11,054	
Oct. 20 Oct. 26	Wisconsin*	L	1-5 2-3	,		Nov. 19 Nov. 20	St. Cloud State*	W	4-1 3-1	10,961	
Oct. 26 Oct. 27	Wisconsin*	W	2-3 6-4	11,547		Dec. 3		W	3-1 4-2	11,387	
Nov. 30	Minnesota State*	L	6-4 4-6	11,470 11,688	Capacity	Dec. 3 Dec. 4	Alaska Anchorage* Alaska Anchorage*	L	4-2 1-2	10,284 10,752	
Dec. 1	Minnesota State*	L	4-0 0-6	11,580	Capacity	Dec. 4 Dec. 17	Canisius	W	5-1	9,791	
Jan. 11	Alaska Anchorage*	L	1-2	11,303		Dec. 17 Dec. 18	Canisius	Ŵ	4-1	10,125	
Jan. 12	Alaska Anchorage*	T	4-4 (ot)	11,492		Jan. 7	Minnesota State*	Ŵ	3-2	9,392	
Feb. 8	Minnesota*	Ĺ	4-6	11,815	Capacity	Jan. 8	Minnesota State*	L	3-4	10,106	
Feb. 9	Minnesota*	L	4-0 3-4	12,189	Capacity	Jan. 28	Bemidji State	T	3-4 3-3 (ot)	10,100	
Feb. 15	Michigan Tech*	Ŵ	12-2	10,115	cupacity	Jan. 29	Bemidji State	w	3-1	11,185	
Feb. 16	Michigan Tech*	Ŵ	4-3	10,115		Feb. 4	#4 Denver*	L	2-4	10,908	
Mar. 1	Denver*	L	3-4 (ot)	11,450		Feb. 5	#4 Denver*	L	2-4	11,228	
Mar. 2	Denver*	Ŵ	4-1	11,752	Capacity	Feb. 26	#6 Wisconsin*	Ŵ	4-2	11,483	
Totals	17 dates	7-9-1		194,745	cupacity	Feb. 27	#6 Wisconsin*	т	1-1 (ot)	10,653	
Average: 11						Mar. 11	Minnesota Duluth\$	Ŵ	8-2	9,455	
,	.,					Mar. 12	Minnesota Duluth\$	Ŵ	6-1	9,784	
2002.03	B Home Dates					Totals	20 dates	12-6-2		,	nd in NCAA)
		M/1 /T	6	6 44 a.u. d		Average: 1				, .,	
Date	Opponent	W/L/T	Score	Attend.							
Oct. 25	Niagara	W	6-4 5-3	10,701		2005-0	6 Home Dates				
Oct. 26	Niagara	W		10,889				M// /T	6	A 44 a m d	
Nov. 15 Nov. 16	Alaska Anchorage* Alaska Anchorage*	W	4-2 1-0	10,953 11,288		Date Oct. 14	Opponent Northeastern	W/L/T W	Score 6-0	Attend. 10,175	
Nov. 16 Nov. 22	Wisconsin*	W	2-0			Oct. 14 Oct. 15	Northeastern	W	8-0 2-1	10,175	
		W		11,331					2-1 3-1		
Nov. 23 Nov. 29	Wisconsin*		3-2 6-6	11,426		Oct. 28 Oct. 29	#9 Denver* #9 Denver*	W L	3-1 2-7	11,045	
	MSU, Mankato*	T (ot)		11,431						11,261	
Nov. 30	MSU, Mankato*	W	5-4	11,151		Nov. 4	#9 Wisconsin*	L	2-4	10,972	
Dec. 6	St. Cloud State*	W	4-3 5-4	11,274		Nov. 5	#9 Wisconsin*	L	1-4	11,224	Consister
Dec. 7	St. Cloud State*			11,487		Dec. 9	#8 Minnesota*	L	3-4	11,710	Capacity
Dec. 13	Canisius	W	6-0	10,643		Dec. 10	#8 Minnesota*	L	3-4	11,723	Capacity
Dec. 14	Canisius	W	8-2	10,985		Dec. 17	#19 Bemidji State	W	5-1	11,664	Capacity
Dec. 27	Brown#	W	5-2	11,413		Dec. 29	#16 Harvard	L	0-1	10,748	
Dec. 28	Bemidji State#	W	4-3	11,164		Dec. 30	#16 Havard	W	3-2	10,598	
Jan. 3	Colorado College*	T (ot)	4-4	11,298	c	Jan. 20	Minnesota State*	W	6-3	11,309	
Jan. 4	Colorado College*	T (ot)	4-4	11,641	Capacity	Jan. 21	Minnesota State*	W	4-2	11,536	
Feb. 7	Michigan Tech*	W	8-0	11,401	- ·	Jan. 27	St. Cloud State*	L	1-2	11,458	
Feb. 8	Michigan Tech*	L	2-5	11,659	Capacity	Jan. 28	St. Cloud State*	L	1-2 (ot)	11,645	Capacity
Mar. 1	Minnesota-Duluth*	T (ot)	3-3	11,472		Feb. 17	Minnesota-Duluth*	W	4-0	10,976	
Mar. 2	Minnesota-Duluth*	L	2-3	11,449		Feb. 18	Minnesota-Duluth*	W	5-1	11,619	
Mar. 14	Denver\$	L	1-4	10,264		Mar. 3	Michigan Tech*	W	4-0	11,005	
Mar. 15	Denver\$	W (ot)	3-2	10,597		Mar. 4	Michigan Tech*	W	6-0	11,393	
Mar. 16	Denver\$	W (ot)	3-2	10,674		Mar. 10	Minnesota State\$	L	2-3 (ot)	8,048	
Totals	23 dates	16-3-4		256,591 (led NCAA)	Mar. 11	Minnesota State\$	W	4-1	9,258	
Average: 11	1,156					Mar. 12	Minnesota State\$	W	3-0	9,371	
						Mar. 24	#11 Michigan&	W	5-1	11,153	
2003-04	l Home Dates					Mar. 25	#19 Holy Cross&		5-2	11,492	
Date	Opponent	W/L/T	Score	Attend.		Totals Average: 1	24 dates	15-9-0		201,075 (2	nd in NCAA)
Oct. 4	Minnesota Duluth%	W	3-2	11,155		Average.	10,911				
Oct. 17	Boston College	W	6-4	10,397		* - WCHA g	lames				
Oct. 18	Boston College	L	1-2	11,675	Capacity		ckey Hall of Fame game				
Oct. 31	Yale	W	8-4	9,946			y Holiday Classic				
Nov. 1	Yale	W	10-0	10,513			blayoffs (first round)				
Nov. 7	Minnesota*	W	7-3	11,875	Capacity		Vest Regional				
Nov. 8	Minnesota*	W	5-3	11,986	Capacity						
Nov. 14	St. Cloud State*	L	1-2	11,107		NOTE: Exh	ibition games are not listed ar	nd are not in	cluded in a	ny totals	
Nov. 15	St. Cloud State*	W	2-1	11,240			isition games are not isited a	ia ale not in	ciudeu iir a		
Dec.12	Minnesota Duluth*	W	5-4	10,918							
Dec. 13	Minnesota Duluth*	W	6-3	11,371						(continued	on next page)
Dec. 27	Findlay#	W	3-1	9,410						(continued	on next page)
Dec. 28	Wayne State#	W	8-2	9,475							
Jan. 9	Alaska Anchorage*	W	6-2	9,801							
Jan. 10	Alaska Anchorage*	T (ot)	2-2	10,759							
Jan. 30	Denver*	W	6-1	11,295	-						
Jan. 31	Denver*	T (ot)	1-1	11,668	Capacity						
Feb. 13	Colorado College*	W	5-2	11,162							
Feb. 14	Colorado College*	L	1-4	11,303		1					
Mar. 5	Michigan Tech*	W	5-1	11,399							
Mar. 6	Michigan Tech*	W	5-1	11,512							
Mar. 12	Michigan Tech\$	W	6-2	9,837							
Mar. 13	Michigan Tech\$	W(ot)	4-3	10,215							
Totals	23 dates	18-3-2		250,019 (2	nd in NCAA)						
Average: 10	J,87U					I					

2007-08 Home Dates

Opponent

Michigan State

#15 Minnesota*

#15 Minnesota*

#10 New Hampshire

#10 New Hampshire

#18 Michigan Tech*

#18 Michigan Tech*

Alaska Anchorage*

Alaska Anchorage*

#11 St. Cloud State*

#11 St. Cloud State*

Michigan Tech\$

Michigan Tech\$

Michigna Tech\$

22 dates

#6 Denver*

#6 Denver*

Bemidji State

Bemidji State

#9 Colorado College*

#9 Colorado College*

#15 Minnesota Duluth*

#15 Minnesota Duluth*

Date

Oct. 13

Nov. 2

Nov. 3

Nov. 23

Nov. 24

Dec. 7

Dec. 8

Dec. 28

Dec. 29

Jan. 11

Jan. 12 Jan. 25

Jan. 26

Feb. 15

Feb. 16

Feb. 23

Feb. 24

Mar. 7

Mar. 8

Mar. 14

Mar. 15

Mar. 16

Totals

Average: 11, 709

2006-07 Home Dates								
Date	Opponent	W/L/T	Score	Attend.				
Oct. 6	Quinnipiac	W	6-1	11,089				
Oct. 7	Quinnipiac	W	4-2	11,342				
Oct. 20	#4 Maine	L	2-6	11,603				
Oct. 21	#4 Maine	L	1-3	11,599				
Nov. 3	#17 St. Cloud State*	W	3-1	11,197				
Nov. 4	#17 St. Cloud State*	Т	2-2 (ot)	11,597				
Nov. 24	#19 Colorado College*	L	3-4	10,940				
Nov. 25	#19 Colorado College*	W	5-2	10,498				
Dec. 8	Wisconsin*	L	3-4	11,311				
Dec. 9	Wisconsin*	L	2-4	11,582				
Dec. 15	Michigan Tech*	L	1-3	10,321				
Dec. 16	Michigan Tech*	L	2-3	11,671	Capacity			
Jan. 12	Alaska Anchorage*	Т	3-3 (ot)	11,042				
Jan. 13	Alaska Anchorage*	W	4-0	11,368				
Jan. 20	Bemidji State	W	6-3	11,633				
Feb. 9	Minnesota State*	W	8-4	11,164				
Feb. 10	Minnesota State*	Т	4-4 (ot)	11,637	Capacity			
Feb. 16	Minnesota Duluth*	Т	2-2 (ot)	11,651	Capacity			
Feb. 17	Minnesota Duluth*	W	1-0	11,818	Capacity			
Mar. 9	Minnesota State\$	W	5-2	9,963				
Mar. 10	Minnesota State\$	W	2-1	10,288				
Totals	21 dates	10-7-4		235,314 (2)	nd in NCAA)			
Average: 11,2	05							

W/L/T

w

W

L

W

L

w

L

W

L

w

W

W

W

W

W

w

W

Т

Т

W

L

w

15-5-2

Score

6-0

6-2

1-4

8-3

2-4

4-2

3-4

3-1

4-7

4-1

4-1

3-1

3-1

5-4

4-1

5-1

1-0

4-0

2-1

1-1 (ot)

2-2 (ot)

2-3 (ot)

Attend.

11,738

11,824

11,803

11,791

11,674

11,834

11,857

11,721

11,735

11,730

11,693

11,549

11,779

11,793

11,926

11,842

11,043

11,644

11,774

11,572

11,638

11,639

257,599 (2nd in NCAA)

Capacity

2008-09 Home Dates

Date	Opponent	W/L/T	Score	Attend.				
Oct. 31	Wisconsin*	W	3-2	11,684	Capacity			
Nov. 1	Wisconsin*	L	2-5	11,748	Capacity			
Nov. 14	Alaska Anchorage*	L	2-3	11,772	Capacity			
Nov. 15	Alaska Anchorage*	W	3-1	11,865	Capacity			
Nov. 28	#12 Cornell	W	7-3	11,363				
Nov. 29	#12 Cornell	L	1-2	11,450				
Dec. 12	#17 St. Cloud State*	W	3-2	11,674	Capacity			
Dec. 13	#17 St. Cloud State*	W	7-4	11,757	Capacity			
Jan. 3	Bemidji State	W	4-3 (ot)	11,394				
Jan. 9	#3 Minnesota*	W	6-3	11,764	Capacity			
Jan. 10	#3 Minnesota*	W	6-1	11,838	Capacity			
Jan. 23	#4 Denver*	W	8-3	11,748	Capacity			
Jan. 24	#4 Denver*	т	2-2 (ot)	11,856	Capacity			
Feb. 13	Minnesota State*	W	4-1	11,844	Capacity			
Feb. 14	Minnesota State*	W	4-3	11,842	Capacity			
Feb. 28	#13 Colorado College*	т	4-4 (ot)	11,885	Capacity			
Mar. 1	#13 Colorado College*	W	4-3 (ot)	11,772	Capacity			
Mar. 13	Michigan Tech\$	W	5-1	11,680	Capacity			
Mar. 14	Michigan Tech\$	W	4-3	11,719	Capacity			
Totals	19 dates	14-3-2		222,655 (2	nd in NCAA)			
Average: 11,719 (school record)								

* – WCHA games

\$ - WCHA playoffs (first round)

Eight-season totals (2001-2009)

Seating Capacity: 11,634 Total Home Dates: 169 Home Record: 107-45-17 (.683) Total Attendance: 1,891,216 Average Attendance: 11,190 Capacity Crowds: 54 Largest Attendance: 12,189 (Feb. 9, 2002 vs. Minnesota) Lowest Attendance: 8,048 (March 10, 2006 vs. Minn. State)

NOTE: Exhibition games are not listed and are not included in any totals.



A capacity crowd takes part in a Sioux "white out" against Minnesota on Jan. 9, 2009.

2008-09 SEASON IN REVIEW

Season Recap	84-87
Game-by-Game Results	88
Statistics	89
Game-by-Game Scoring	90
Box Scores	91-98
Game-by-Game Lines	
The WCHA	100
WCHA Recap	101-103
NCAA Attendance Leaders .	104

M

H



A fter four consecutive trips to the NCAA Frozen Four, the Fighting Sioux made the 2008-09 season one to remember for a different reason: a stirring MacNaughton Cup championship as Western Collegiate Hockey Association regular season champions.

For UND, which finished 24-15-4 overall and 17-7-4 in WCHA play, it was a league-record 14th MacNaugton Cup and first since 2002-03.

The road to the title, however, was a hardly a smooth one. UND opened the season with three straight losses for the first time in 1994-95 and at one point were 5-8-1 and seemingly out of the MacNaughton Cup race.

However, the Sioux came flying out of the gates once the calendar turned to 2009, rattling off a 13-2-3 tear to close out the regular season.

On March 1 against Colorado College, in UND's final regular season home game, junior forward **Darcy Zajac** (Winnipeg, Manitoba) scored at 3:25 of overtime to give the Sioux a 4-3 win and, most importantly, vaulted UND into first place in the WCHA for the first time all season.

The following Friday at Wisconsin, in the penultimate game of the regular season, junior forward **Chris VandeVelde** (Moorhead, Minn.) scored late in the third period to secure a 2-1 win for the Sioux, a victory that clinched the MacNaughton Cup championship.

UND would celebrate with the Cup in front of its home fans following a two-game sweep of Michigan Tech in the first round of the WCHA playoffs the following weekend.

Although the Sioux would have their season ended by New Hampshire in the first round of

the NCAA playoffs, the 2008-09 season will always be remembered for an amazing secondhalf turnaround that climaxed with a Cup celebration in front of the home fans.

WITH HONORS

Junior D **Chay Genoway** (Morden, Manitoba) was named a second-team All-American by the American Hockey Coaches Association. He was also named WCHA Defensive Player of the Year, joining Matt Henderson (1997-98) and Brad Williamson (1998-99) as the only players in Sioux history to win the award. Genoway was also named to the All-College Hockey News second team for the second straight year and was an All-WCHA first team selection.

Genoway was also named to the *ESPN the Magazine* Academic All-America third team, joining former goalie Karl Goehring as the only Academic All-Americans in team history.

For the third straight season, senior F **Ryan Duncan** (Calgary, Alberta) was named to the All-WCHA team, earning second team honors after leading the Fighting Sioux in nearly every offensive category this season. Duncan was also named to the Inside College Hockey All-America third team.

Freshman G **Brad Eidsness** (Chestermere, Alberta) was named to both the All-WCHA third team and the All-WCHA rookie team. He became UND's first all-rookie selection since 2005-06 and joined Karl Goehring (1997-98) and Toby Kvalevog (1993-94) as the only Sioux goalies ever to be named to the squad.

Head coach **Dave Hakstol** was named WCHA Coach of the Year for the first time in his career, the first Sioux coach to win the award since Dean Blais in 2000-01.

Additionally, for the fifth time in his five seasons as UND head coach, Hakstol was named a finalist for the Spencer Penrose Award as national coach of the year after guiding the Sioux to a WCHA regular season title and a berth in the NCAA tournament.

Hakstol won his 200th game as Sioux head coach when UND defeated Minnesota 6-3 on Jan. 10 and will enter the 2009-10 season with 130 career wins, fourth-most in program history.

POLL POSITION

UND was ranked No. 7 in the final USCHO.com/ CBS College Sports Poll, which was released prior to the NCAA tournament.

The Sioux were ranked 13th in both the USA Today/USA Hockey Magazine poll and the Inside College Hockey power rankings, both of which were released following the NCAA Frozen Four.

HOME SWEET HOME

The Fighting Sioux set a team record by averaging 11,719 fans in the 11,634-seat Ralph Engelstad Arena, surpassing the previous record of 11,709 set in 2007-08.


UND sold out 16 of its 19 home games in 2008-09, including every home WCHA game, and won its 100th game in the new Engelstad Arena when it defeated Minnesota 6-3 on Friday, Jan. 10.

UND finished 14-3-2 at home and went unbeaten in their last 13 games (11-0-2) at Ralph Engelstad Arena.

Since January 2008, the Sioux are 24-4-4 (.813) in the friendly confines of "The Ralph."



Forward Ryan Duncan, the 2007 Hobey Baker Award winner, led the Sioux in scoring in 2008-09 and earned his third straight All-WCHA nod.



Defenseman Zach Jones played in more games (168) than any defenseman in Sioux hockey history.

THE GRADUATES

UND graduated eight seniors following the 2008-09 season, a group that went 105-56-14 and advanced to three NCAA Frozen Fours:

<u>Ryan Duncan (175 GP, 85 G, 85 A, 172 Pts.)</u>

- 2007 Hobey Baker Award winner
- 3-time All-WCHA
- 3-time All-WCHA Academic team
- Tied former teammate Chris Porter's NCAA record with 175 consecutive GP
- Just the fifth player in UND history with 85 career goals and 85 career assists
- Only the fourth player in program history to lead the team in goals three times
- Tied for 13th on UND's all-time scoring list with 172 points
- Tied for ninth on UND's all-time goals list with 85
- Ranks second all-time in game-winning goals (17) and third in power-play goals (37)

Joe Finley (154 GP, 7 G, 28 A, 35 Pts.)

- 3-time All-WCHA Academic selection
- Led team in plus/minus as a junior and sophomore
- Ranks sixth all-time at UND with 303 penalty minutes

Zach Jones (168 GP, 1 G, 10 A, 11 Pts.)

- Played more games (168) than any other defenseman in Sioux history
- Tied for third on UND's career games played list with teammate Matt Watkins
- Scored his first career goal in Dec. 5 win at Harvard, snapping the longest goalscoring drought (143 games in school history)

<u>Andrew Kozek (167 GP, 38 G, 27 A, 65 Pts.)</u>

- Tied for fifth on UND's career games played list (167)
- Tied for team lead with 18 goals as a junior
- Scored overtime goal in NCAA Midwest Region final against host Wisconsin

Ryan Martens (98 GP, 14 G, 27 A, 41 Pts.)

- HCA Derek Hines National Unsung Hero Award honorable mention as a senior
- 3-time All-WCHA Academic selection
- Achieved career highs in every offensive category as a senior
- Scored 22 points as a senior after a massing
 19 in his first three years combined

Brad Miller (128 GP, 21 G, 48 A, 69 Pts.)


- Switched from forward to defense as a senior and scored career-high 35 points
- Tied for team lead with 29 assists as a senior, which was tied for second among WCHA defensemen
- Led WCHA with five assists during the first round of the WCHA playoffs

Aaron Walski (6 GP, 1-3-0, 2.87, .842)

- 3-timeAll-WCHAAcademicteamselection
- Matt Watkins (168 GP, 26 G, 32 A, 58 Pts.)
- Tied for third all-time at UND with 168 career games played
- 3-time All-WCHA Academic selection



Goalie Aaron Walski was a three-time All-WCHA Academic team selection.



Forward Andrew Kozek is tied for fifth all-time at UND with 167 career games played.

EIDS WIDE SHUT

Freshman G **Brad Eidsness** (Chestermere, Alberta) emerged as one of the top goalies in the WCHA in 2008-09, earning All-WCHA third team and All-WCHA Rookie team honors.

Eidsness went 24-12-4 to join Ed Belfour (29, 1986-87) and Karl Goerhing (23, 2007-08) as the only rookie goalies in Sioux history to win 20 games. He appeared in the final 40 games of the season and started the last 34, both UND freshman records.

Eidsness' 41 total appearances were one shy of the school record set in 2007-08 by Jean-Philippe Lamoureux.

Eidsness led the WCHA in wins (24), overall winning percentage (.650) and WCHA winning percentage (.731).

SECOND HALF SURGE

North Dakota continued its trend under head coach Dave Hakstol of strong second half play.

During Hakstol's tenure, the Sioux have a .702 winning percentage (77-28-13) in games played after Jan. 1:

2004-05: 12-8-3 2005-06: 16-8-0 2006-07: 15-4-4 2007-08: 19-4-3 2008-09: 15-5-3

UND has a .554 winning percentage (53-42-6) in games played prior to Jan. 1 under Hakstol.

2008-09 SEASON RECAP



Ryan Martens was the second member of his family to play at UND, following in the footsteps of his uncle, Erwin Martens (1976-80).

TITLE TIDBITS

UND's WCHA regular season championship was the 14th in program history, the most of any team in the conference.

It was the first MacNaughton Cup for the Sioux since 2003-04, when head coach Dean Blais won it with a team that featured seven future NHLers: Brandon Bochenski, Matt Greene, Matt Jones, Zach Parise, Chris Porter, Matt Smaby and Drew Stafford.

The 2008-09 title was also the first under fifth-year head coach Dave Hakstol. UND has finished progressively higher in the WCHA standings each year under Hakstol, placing fifth in his first season in 2004-05, fourth in 2005-06. third in 2006-07 and second in 2007-08 before claiming the championship last season.

ZA WHAT?!

The Sioux went 4-0-1 when junior F Darcy Zajac (Winnipeg, Manitoba) scored a goal and remained unbeaten all time when the 6-1, 195-pounder finds the net, running their record to 13-0-2 during games in which Zajac scores a goal.

Zajac scored a career-high 17 points in 2008-09, including a career-high 12 assists.

WE ARE FAMILY

UND's 2008-09 roster included an astounding eight players who have had family members previously play for the Fighting Sioux: defensemen Chay Genoway (Jr., Morden, Manitoba) and Zach Jones (Sr., Lisle, III.) and forwards Ryan Martens (Sr., Selkirk, Manitoba), Mario Lamoureux (Fr., Grand Forks), Darcy Zajac (Jr., Winnipeg, Manitoba),

Ryan Duncan (Sr., Calgary, Alberta), David Toews (Fr., Winnipeg, Manitoba) and Brett Hextall (Fr., Manhattan Beach, Calif.).

- Duncan's father, Bob, was a forward at UND from 1968-71 and scored 76 points in 88 career games.
- Genoway's brother, Colby, was a forward at UND from 2002-05 and scored 81 points in 115 career games. He most recently played for Manitoba American Hockey League. of the
- Hextall's great uncle, Dennis, was a forward at UND from 1964-66 and scored 101 career points in 63 career games. Hextall's hockey bloodlines extend to his father (Ron), grandfather (Bryan Jr.) and great grandfather (Bryan Sr.), each of whom enjoyed lengthy NHL careers.
- Jones' brother, Matt, was a defenseman for the Sioux from 2002-05 and scored 52 points in 162 career games. He now plays in the Phoenix Coyotes' system.
- Lamoureux's brother, Jean-Pierre, was a goalie at UND from 2004-08 and is the school's all-time co-leader in goals against average (2.14). His father, Pierre, was a goalie for the Sioux from 1979-82 and was a member of UND's NCAA championship 1982 team.
- Martens' uncle, Erwin, scored 99 points in 151 career games from 1976-80 and played on UND's 1980 NCAA championship team.
- Toews' brother, Jonathan, was a forward at UND from 2005-07, scoring 85 points in 76 career games and earning All-America honors in 2007. He is now the captain of the Chicago Blackhawks and was elected a starter in the 2009 NHL All-Star Game.
- Zajac's brother, Travis, scored 96 points in 91 games from 2004-06 and currently plays for the New Jersey Devils.

FROM SEA TO SHINING SEA

So much for the notion that hockey is a "regional sport."

Feshman F Brett Hextall (Manhattan Beach, Calif.) became the first-ever California native to play hockey for UND in 2008-09.

A pair of Hextall's Sioux teammates already held similar distinctions. Senior D Brad Miller (Alpharetta, Ga.) was the first-ever Georgia native to play hockey for the Fighting Sioux and sophomore F Brad Malone (Miramichi, New Brunswick) was the first Sioux to hail from New Brunswick.

2008-09 UND Team Rankings

<u>Category</u>	<u>Final</u>	WCHA	<u>NCAA</u>
Goals per game	3.40	1st	7th
Goals against per game	2.74	5th	25th
Penalty Minutes per game	17.7	6th	17th
Power play percentage	17.2	7th	24th
Penalty kill percentage	84.3	5th	25th

Individual Awards & Honors

Spencer Penrose Award Finalist Dave Hakstol

ESPN the Magazine Academic All-America Team Chay Genoway, D, Jr. (3rd team)

AHCA All-America Team Chay Genoway, D, Jr. (2nd team)

Inside College Hockey All-America Team Ryan Duncan, F, Sr. (2nd team)

All-College Hockey News Team Chay Genoway, D, Jr. (2nd team)

WCHA Defensive Player of the Year Chay Genoway, D, Jr.

All-WCHA Team

Chay Genoway, D, Jr. (1st team) Ryan Duncan, F, Sr. (2nd team) Brad Eidsness, G, Fr. (3rd team)

All-WCHA Rookie Team Brad Eidsness, G

WCHA Scholar Athlete Chay Genoway, D, Jr.

All-WCHA Academic Team (* - repeat selection)


Brent Davidson, F. So. Rvan Duncan, F, Sr.** Joe Finley, D, Sr.*** Matt Frattin, F, So. Chay Genoway, D, Jr.** Derrick LaPoint, D, So. Ryan Martens, F, Sr.*** Jake Marto, D, So. Aaron Walski, G, Sr.*** Matt Watkins, F, Sr.*** Darcy Zajac, F, Jr.**

WCHA Players of the Week

- Nov 18: Brad Eidsness (Rookie) Dec. 2: Matt Frattin (Offensive) Dec. 9: Brad Eidsness (Rookie) Dec. 16: Brett Hextall (Rookie) Chris VandeVelde (Offensive) Jan. 6: Jan. 13: Ryan Duncan (Co-Offensive) Jan. 13: Jason Gregoire (Rookie) Jan. 20: Jake Marto (Defensive) Feb. 17: Chris VandeVelde (Co-Offensive) Feb. 17: Brad Eidsness (Rookie) Chris VandeVelde (Offensive) Feb. 24: Mar. 3:
 - Brett Hextall (Rookie)

HCA National Rookie of the Month Jason Gregoire, F, Fr. (January)





Forward Matt Watkins played in 168 career games, tied for third all-time at UND, and was a three-time All-WCHA Academic selection.

LEADERS OF THE PACK

served as captain of the 2008-09 Fighting Dormund. Sioux.

Senior F Matt Watkins Saskatchewan) and senior D Joe Finley (Edina, with Dallas' new AHL affiliate in Austin, Texas. Minn.) and Zach Jones (Lisle, III.) served as The ECHL affiliate of the Stars is the Idaho assistant captains.

FEELING A DRAFT

Eidsness (Buffalo), defensemen Joe Finley of press time. (Washington), Derrick LaPoint (Florida), Corey Fienhage (Buffalo) and Ben Blood (Ottawa) and forwards Andrew Kozek (Atlanta), Jason Gregoire (New York Islanders), David Toews (New York Islanders), Matt Watkins (Dallas), Matt Frattin (Toronto), Brad Malone (Colorado), Brett Hextall (Phoenix) and Chris VandeVelde (Edmonton).

A total of 21 Fighting Sioux have been drafted during the tenure of fifth-year head coach Dave Hakstol, including first-rounders Finley (2005), Brian Lee (Ottawa, 2005) and T.J. Oshie (2005) and Jonathan Toews (Chicago, 2006).

ON THEIR WAY

Three members of UND's 2009 senior class signed professional contracts following the season, and all three made their professional debuts in the American Hockey League by the end of the year.

Senior D Joe Finley (Edina, Minn.) signed with the Washington Capitals, who drafted Finley in the first round (27th overall) of the 2005 NHL

Entry Draft. Finley reported to the Capitals' AHL affiliate in Hershey (Penn.) and made his pro debut with the Bears on April 12.

Senior F Ryan Duncan (Calgary, Alberta), an undrafted free agent, signed an amateur tryout agreement with the Bridgeport Sound Tigers, the AHL affiliate of the New York Islanders. Duncan appeared in two regular season games.

Senior F Andrew Kozek (Sicamous, British Columbia), a second-round draft pick (53rd overall) of the Atlanta Thrashers in 2005, inked an amateur tryout agreement with the AHL's Chicago Wolves. Kozek appeared in five games with the Wolves and scored two goals in his third professional game.


During the offseason, three more graduated seniors inked professional contracts.

Defenseman Zach Jones (Lisle, III.) signed with the South Carolina Stingrays of the East Coast Hockey League.

Forward Ryan Martens (Selkirk, Manitoba) Senior F Ryan Duncan (Calgary, Alberta) signed a deal to play in Germany with EHC

> Defenseman Brad Miller (Alpharetta, Ga.) (Aylesbury, signed a two-way AHL-ECHL contract to play Steelheads.

Forward Matt Watkins (Aylesbury, UND's 2008-09 roster included 13 players Saskatchewan), a fifth-round draft pick of who have been drafted by National Hockey Dallas in 2005, became a free agent during the League teams. The group included goalie Brad summer and had not yet signed a contract as



Brad Miller, who scored a career-high 35 points as a senior after switching from forward to defense, is the only Georgia native ever to play hockey at UND.

USCHO.com/CBS College Sports Poll

Rk	Team (1st votes)	W-L-T	Pts.	PR
1.	Boston University (27)	31-6-4	977	2
2.	Notre Dame (23)	31-5-3	973	1
3.	Michigan	29-11-0	882	3
4.	Denver	23-11-5	832	4
5.	Yale	24-7-2	803	7
6.	Northeastern	25-11-4	727	5
7.	North Dakota	24-14-4	661	6
8.	Minnesota Duluth	21-12-8	621	17
9.	Cornell	21-9-4	578	9
10.	Princeton	22-11-1	541	8
11.	Vermont	20-11-5	506	10
12.	New Hampshire	19-12-5	465	11
13.	Miami	20-12-5	399	12
14.	Ohio State	23-14-4	243	18
15.	St. Lawrence	21-12-5	239	14
16.	MassLowell	20-16-2	228	19
17.	Wisconsin	20-16-4	201	16
18.	Air Force	27-10-2	192	NR
19.	Minnesota	17-13-7	175	13
20.	Boston College	18-14-5	150	15

Others receiving votes: Alaska 40, Air Force 37, Northern Michigan 21, St. Cloud State 11, RIT 7, Minnesota State 4, Bemidji State 2.

USA Today/USA Hockey Magazine

Rk	Team (1st votes)	Pts.	PR	W-L-T
1.	Boston University (34)	510	1	35-6-4
2.	Miami	456	4	23-13-5
3.	Vermont	402	3	22-12-5
4.	Notre Dame	374	2	31-6-3
5.	Michigan	334	5	29-12-0
6.	New Hampshire	290	6	20-13-5
7.	Denver	280	7	23-12-5
8.	Minnesota Duluth	258	8	22-13-8
9.	Bemidji State	226	12	20-16-1
10.	Yale	194	13	24-8-2
11.	Northeastern	190	11	25-12-4
12.	Cornell	184	9	22-10-4
13.	North Dakota	178	10	24-15-4
14.	Air Force	100	14	28-11-2
15.	Princeton	92	15	22-12-1

Others receiving votes: Ohio State 6, St. Lawrence 4, Mass.-Lowell 2.

INCH Power Rankings

Rk	Team	W-L-T	Preseason
1.	Boston University	35-6-4	6
2.	Miami	23-13-5	14
3.	Vermont	22-12-5	28
4.	Notre Dame	31-6-3	3
5.	Michigan	29-12-0	2
6.	Denver	23-12-5	5
7.	Minnesota Duluth	22-13-8	30
8.	New Hampshire	20-13-5	7
9.	Bemidji State	20-16-1	36
10.	Yale	24-8-2	27
11.	Cornell	22-10-4	17
12.	North Dakota	24-15-4	18
13.	Northeastern	25-12-4	19
14.	Air Force	28-11-2	20
15.	Princeton	22-12-1	9
16.	Ohio State	23-15-4	26
17.	St. Lawrence	21-12-5	42
18.	MassLowell	20-16-2	25
19.	Wisconsin	20-16-4	13
20.	Boston College	18-14-5	1
DI	- b la li el e vez Mina e e e e		inen Aleelie

Bubble-licious: Minnesota, Northern Michigan, Alaska



2008-09 RESULTS

政

Team Record	W-L-T	Attendance	Dates	Total	Average
Overall :	24-15-4	Overall:	43	392,111	9,119
WCHA:	17-7-4	Home:	19	222,655	11,719
Home:	14-3-2	Away:	18	99,732	5,541
Away:	10-6-2	Neutral:	6	69,724	11,621
Neutral:	0-6-0				
Overtime:	3-1-4				

Date	Opponent	W/L	Score	Shots	Overall	WCHA	Time	Attend.	Goalie
Oct. 10	at #9 Boston University^	L	1-5	23/33	0-1-0	0-0-0	2:13	3,753	Brad Eidsness (0-1-0)
Oct. 11	vs. Massachusetts^	L	2-3	42/16	0-2-0	0-0-0	2:09	4,207	Aaron Walski (0-1-0)
Oct. 17	at #15 Minnesota State*	L	1-5	35/22	0-3-0	0-1-0	2:20	5,004	Aaron Walski (0-2-0)
Oct. 18	at #15 Minnesota State*	W	4-3	41/28	1-3-0	1-1-0	2:14	4,956	Brad Eidsness (1-1-0)
Oct. 31	Wisconsin*	W	3-2	45/22	2-3-0	2-1-0	2:09	11,684	Brad Eidsness (2-1-0)
Nov. 1	Wisconsin*	L	2-5	33/32	2-4-0	2-2-0	2:15	11,748	Brad Eidsness (2-2-0)
Nov. 7	at #1 Colorado College*	W	3-1	29/30	3-4-0	3-2-0	2:11	7,311	Brad Eidsness (3-2-0)
Nov. 8	at #1 Colorado College*	L	4-7	47/37	3-5-0	3-3-0	2:21	7,327	Brad Eidsness (3-3-0)
Nov. 14	Alaska Anchorage*	L	2-3	21/18	3-6-0	3-4-0	2:19	11,772	Aaron Walski (0-3-0)
Nov. 15	Alaska Anchorage*	W	3-1	27/24	4-6-0	4-4-0	2:25	11,865	Brad Eidsness (4-3-0)
Nov. 21	at Minnesota Duluth*	Т	ot 2-2	33/35	4-6-1	4-4-1	2:45	4,680	Brad Eidsness (4-3-1)
Nov. 22	at Minnesota Duluth*	L	1-3	38/29	4-7-1	4-5-1	2:10	5,037	Brad Eidsness (4-4-1)
Nov. 28	#12 Cornell	W	7-3	36/24	5-7-1	4-5-1	2:10	11,363	Brad Eidsness (5-4-1)
Nov. 29	#12 Cornell	L	1-2	23/30	5-8-1	4-5-1	2:15	11,450	Brad Eidsness (5-5-1)
Dec. 5	at Harvard	W	10-1	37/40	6-8-1	4-5-1	2:16	2,109	Brad Eidsness (6-5-1)
Dec. 6	at Harvard	W	4-3	26/36	7-8-1	4-5-1	2:10	2,167	Brad Eidsness (7-5-1)
Dec. 12	#17 St. Cloud State*	W	3-2	46/35	8-8-1	5-5-1	2:13	11,674	Brad Eidsness (8-5-1)
Dec. 13	#17 St. Cloud State*	W	7-4	27/23	9-8-1	6-5-1	2:10	11,757	Brad Eidsness (9-5-1)
Dec. 27	vs Michigan State#	L	1-2	39/30	9-9-1	6-5-1	2:10	13,017	Brad Eidsness (9-6-1)
Dec. 28	vs Michigan Tech#	L	1-2	30/20	9-10-1	6-5-1	2:13	12,634	Brad Eidsness (9-7-1)
Jan. 2	at Bemidji State	W	4-3	40/25	10-10-1	6-5-1	2:18	2,414	Brad Eidsness (10-7-1)
Jan. 3	Bemidji State	W	ot 4-3	40/20	11-10-1	6-5-1	2:20	11,394	Brad Eidsness (11-7-1)
Jan. 9	#3 Minnesota*	W	6-3	45/24	12-10-1	7-5-1	2:23	11,764	Brad Eidsness (12-7-1)
Jan. 10	#3 Minnesota*	W	6-1	28/25	13-10-1	8-5-1	2:25	11,838	Brad Eidsness (13-7-1)
Jan. 16	at Michigan Tech*	Т	ot 3-3	41/22	13-10-2	8-5-2	2:27	2,784	Brad Eidsness (13-7-2)
Jan. 17	at Michigan Tech*	W	5-0	33/14	14-10-2	9-5-2	2:12	2,888	Brad Eidsness (14-7-2)
Jan. 23	#4 Denver*	W	8-3	30/28	15-10-2	10-5-2	2:30	11,748	Brad Eidsness (15-7-2)
Jan. 24	#4 Denver*	т	ot 2-2	25/40	15-10-3	10-5-3	2:30	11,856	Brad Eidsness (15-7-3)
Jan. 30	at St. Cloud State*	L	0-3	36/18	15-11-3	10-6-3	2:20	6,108	Brad Eidsness (15-8-3)
Jan. 31	at St. Cloud State*	W	4-2	31/27	16-11-3	11-6-3	2:15	6,170	Brad Eidsness (16-8-3)
Feb. 13	Minnesota State*	W	4-1	40/26	17-11-3	12-6-3	2:22	11,844	Brad Eidsness (17-8-3)
Feb. 14	Minnesota State*	W	4-3	42/24	18-11-3	13-6-3	2:24	11,842	Brad Eidsness (18-8-3)
Feb. 20	at Alaska Anchorage*	W	ot 2-1	22/26	19-11-3	14-6-3	2:13	3,679	Brad Eidsness (19-8-3)
Feb. 21	at Alaska Anchorage*	W	6-2	25/19	20-11-3	15-6-3	2:14	3,929	Brad Eidsness (20-8-3)
Feb. 28	#13 Colorado College*	Т	ot 4-4	36/28	20-11-4	15-6-4	2:26	11,885	Brad Eidsness (20-8-4)
Mar. 1	#13 Colorado College*	W	ot 4-3	25/25	21-11-4	16-6-4	2:19	11,772	Brad Eidsness (21-8-4)
Mar. 6	at #19 Wisconsin*	W	2-1	23/23	22-11-4	17-6-4	2:10	14,179	Brad Eidsness (22-8-4)
Mar. 7	at #19 Wisconsin*	L	1-4	39/36	22-12-4	17-7-4	2:10	15,237	Brad Eidsness (22-9-4)
Mar. 13	Michigan Tech&	W	5-1	36/21	23-12-4	17-7-4	2:18	11,680	Brad Eidsness (23-9-4)
Mar. 14	Michigan Tech&	W	4-3	19/27	24-12-4	17-7-4	2:17	11,719	Brad Eidsness (24-9-4)
Mar. 20	vs Minnesota Duluth%	L	0-3	31/24	24-13-4	17-7-4	2:20	17,729	Brad Eidsness (24-10-4)
Mar. 21	vs #16 Wisconsin%	L	1-4	36/38	24-14-4	17-7-4	2:25	15,254	Brad Eidsness (24-11-4)
Mar. 28	vs #3 New Hampshire!	L	ot 5-6	45/34	24-15-4	17-7-4	3:04	6,883	Brad Eidsness (24-12-4)

Home games in **bold**

* – WCHA games

& – WCHA playoffs (first round)

% – WCHA Final Five (St. Paul)

^ – Ice Breaker Invitational (Boston)

- Great Lakes Invitational (Detroit)

! - NCAA Northeast Regional (Manchester, N.H.)

NORTI DAKOT

2008-09 STATISTICS

ф (

			OVE	RALL	_										,	∧сна				
Name	GP	G	Α	Pts	+/-	Pen	PIM	PP	SH	GW	GP	G	Α	Pts	+/-	Pen	PIM	PP	SH	GW
Ryan Duncan, F, Sr.	43	20	19	39	+4	11	22	9	2	4	28	13	15	28	+7	5	10	5	2	3
Chris VandeVelde, F, Jr.	43	18	17	35	+10	25	69	8	1	2	28	10	11	21	+9	19	46	5	1	2
Brad Miller, D, Sr.	41	6	29	35	+7	15	30	3	0	2	27	4	15	19	+5	9	18	3	0	1
Chay Genoway, D, Jr.	42	3	29	32	+5	23	46	1	0	2	27	1	17	18	+1	19	38	0	0	1
Jason Gregoire, F, Fr.	42	12	17	29	+3	14	28	5	1	3	27	10	10	20	+1	11	22	5	0	3
Brett Hextall, F, Fr.	42	12	14	26	+4	36	91	6	0	3	27	9	10	19	+6	25	69	4	0	2
Matt Frattin, F, So.	42	13	12	25	Е	20	48	5	0	3	27	6	5	11	Е	15	38	2	0	1
Ryan Martens, F, Sr.	40	10	12	22	-3	6	12	4	0	1	26	5	8	13	-3	6	12	1	0	0
Andrew Kozek, F, Sr.	38	8	12	20	+5	20	40	1	0	0	24	7	8	15	+4	14	28	1	0	0
Evan Trupp, F, So.	38	7	13	20	Е	12	24	0	1	0	25	3	9	12	-5	8	16	0	1	0
Jake Marto, D, So.	43	6	11	17	+9	10	20	2	0	0	28	6	7	13	+10	10	20	2	0	0
Brad Malone, F, So.	41	5	12	17	+5	32	75	0	1	1	26	3	9	12	+9	21	53	0	1	1
Darcy Zajac, F, Jr.	43	5	12	17	+3	16	32	0	1	1	28	4	8	12	Е	11	22	0	0	1
Matt Watkins, F, Sr.	41	7	7	14	-6	16	40	1	1	0	27	5	4	9	-3	8	16	0	1	0
David Toews, F, Fr.	23	5	6	11	-1	2	4	1	0	0	18	3	5	8	Е	2	4	0	0	0
Joe Finley, D, Sr.	27	2	8	10	+5	24	56	1	0	0	16	2	7	9	+8	14	28	1	0	0
Mario Lamoureux, F, Fr.	24	3	3	6	+3	9	18	0	0	1	17	2	3	5	+3	8	16	0	0	1
Derrick LaPoint, D, So.	32	. 1	4	5	-1	6	12	0	0	0	22	1	3	4	+1	4	8	0	0	0
Brent Davidson, F, So.	10	2	0	2	+2	1	10	0	0	1	5	2	0	2	+1	0	0	0	0	1
Zach Jones, D, Sr.	39) 1	1	2	+1	12	32	1	0	0	24	0	1	1	+6	8	24	0	0	0
Corey Fienhage, D, Fr.	9	0	1	1	-4	10	28	0	0	0	5	0	0	0	-4	5	10	0	0	0
Ben Blood, D, Fr.	31	0	1	1	+11	6	12	0	0	0	22	0	0	0	+7	5	10	0	0	0
Aaron Walski, G, Sr.	3	0	0	0	-	0	0	0	0	0	2	0	0	0	-	0	0	0	0	0
Brad Eidsness, G, Fr.	41	0	0	0	-	0	0	0	0	0	27	0	0	0	-	0	0	0	0	0
TEAM						5	10					3	6							
Total	43	146	240	386	+62	331	759	48	8	24	28		155	251		230	514	29	6	17
Opponents	43	118	197	315	-	397	932	35	10	15	28	74	120	194	-	272	639	22	8	7
* Bold indicates team lea	ıder																			
Goaltenders																				
Name GP		W-L-T	sc)	Min	GA	GAA	S١	/S	Sv%	GP	W-L	-Т 3	SO	Min	GA	GAA	S	VS	Sv%
Brad Eidsness, Fr. 41	24	I-12-4	ŀ.	1 24	141:11	104	2.56	100	01	.906	27	17-5	-4	1	1603:44	65	2.43	8 6	640	.908
Aaron Walski, Sr. 3		0-3-0) () 1	50:16	10	3.99	3	39	.796	2	0-2-	-0	0	91:40	7	4.58	3	26	.788
EMPTY 27	,				13:31	4					16				7:33	2				
Total 43	24	-15-4	ŀ.	l 26	04:58	118	2.72	104	10	.898	28	17-7-	-4	11	702:57	74	2.61	6	66	.900
Opponents 43	15	5-24-4	1	2 26	504:58	146	3.36	130	00	.899	28	7-17	-4	1	1702:57	96	3.38	8 8	847	.898

TEAM STATS (OVERALL)						TEAM STATS (WCHA)						
Goals by Period	1	2	3	от	Total	Goals by Period	1	2	3	ОТ		
North Dakota	48	42	53	3	146	North Dakota	34	26	34	2		
Opponents	35	41	41	1	118	Opponents	19	26	29	0		
Shots by Period	1	2	3	от	Total	Shots by Period	1	2	3	от		
North Dakota	486	505	439	16	1446	North Dakota	326	318	284	15		
Opponents	361	403	383	11	1158	Opponents	234	246	250	10		
Power-Play	Goals	Ch	ances	Pct.		Power-Play	Goals	Ch	ances	Pct.		
North Dakota	48		277	17.3		North Dakota	29		178	16.3		
Opponents	35		222	15.8		Opponents	22		147	15.0		
Penalty Kill	Kills	Ch	ances	Pct.		Penalty Kill	Kills	Ch	ances	Pct.		
North Dakota	188		223	84.3		North Dakota	126		148	85.1		
Opponents	231		279	82.8		Opponents	151		180	83.9		

NORTH DAKOTA

2008-09 GAME-BY-GAME SCORING

2 3 4	5	6 8	9	10	11	14	15
Opponent Date Score FINLEY,JOE LAPOINT,DER FIENHAGE, at BU Oct 10 1-5 L 0 - 1 - 1 0 - 0 - 0 0 - 0 - 0	0-1-1 (NES,ZACH MARTENS,RY	DNP	KOZEK,ANDR 0 - 0 - 0	0 - 0 - 0	MILLER,BRA 1 - 0 - 1	DAVIDSON,B 0 - 0 - 0
vs UMASS Oct 11 2-3 L 0-0-0 0-0-0 0-0-0 at MSU Oct 17 1-5 L DNP 0-0-0 0-0-0	0-0-0 0	0 - 0 - 0 1 - 0 - 1) - 0 - 0 0 - 0 - 0	0 - 0 - 0 DNP	0 - 0 - 0 0 - 0 - 0	0 - 1 - 1 0 - 0 - 0	DNP DNP	DNP DNP
at MSU Oct 18 4-3 W DNP 0-0-0 0-0-0 UW Oct 31 3-2 W DNP 0-0-0 0-0-0		D-0-0 1-1-2 D-0-0 0-0-0	0 - 0 - 0 DNP	1 - 0 - 1 1 - 0 - 1	0 - 0 - 0 0 - 1 - 1	0 - 1 - 1 1 - 0 - 1	DNP DNP
UW Nov 01 2-5 L DNP 0 - 0 - 0 0 - 0 - 0 at CC Nov 07 3-1 W DNP 0 - 0 - 0 DNP		D-0-0 DNP D-0-0 0-1-1	DNP 0 - 0 - 0	0 - 0 - 0 0 - 1 - 1	0 - 0 - 0 1 - 0 - 1	0 - 0 - 0 0 - 0 - 0	DNP 1 - 0 - 1
at CC Nov 08 4-7 L DNP 0-0-0 0-0-0	DNP () - 0 - 0 - 0 - 0	DNP	0 - 0 - 0	0 - 0 - 0	0 - 2 - 2	0 - 0 - 0
UAA Nov 14 2-3 L DNP 0 - 0 - 0 DNP UAA Nov 15 3-1 W DNP 0 - 0 - 0 DNP	0-0-0 (0 - 0 - 0 0 - 0 - 0 0 - 0 - 0	DNP 0 - 0 - 0	0 - 0 - 0 DNP	0 - 0 - 0 0 - 0 - 0	0 - 1 - 1 0 - 1 - 1	DNP 0 - 0 - 0
at UMD Nov 21 2-2 t DNP 0-0-0 DNP at UMD Nov 22 1-3 L DNP 0-0-0 DNP		D-0-0 DNP D-0-0 0-0-0	0 - 0 - 0 0 - 0 - 0	0 - 0 - 0 0 - 0 - 0	0 - 0 - 0 0 - 0 - 0	0 - 0 - 0 1 - 0 - 1	DNP DNP
COR Nov 28 7-3 W DNP 0 - 0 - 0 0 - 0 - 0 COR Nov 29 1-2 L DNP 0 - 0 - 0 DNP		D - O - O 1 - O - 1 D - O - O 0 - O - O	DNP DNP	0 - 0 - 0 0 - 0 - 0	0 - 0 - 0 0 - 0 - 0	0 - 1 - 1 0 - 1 - 1	DNP DNP
at HARV Dec 05 10-1 W DNP 0-1-1 0-1-1	0-1-1 1	1 - 0 - 1 2 - 3 - 5	DNP	1 - 2 - 3	0 - 2 - 2	1 - 3 - 4	0 - 0 - 0
at HARV Dec 06 4-3 W DNP 0 - 0 - 0 0 - 0 - 0 SCSU Dec 12 3-2 W DNP 0 - 0 - 0 DNP	0-0-0 0	D - O - O O - O - O D - O - O 2 - O - 2	DNP 1 - 0 - 1	0 - 0 - 0 0 - 0 - 0	0 - 0 - 0 0 - 2 - 2	0 - 1 - 1 0 - 0 - 0	0 - 0 - 0 DNP
SCSU Dec 13 7-4 W DNP 1-0-1 DNP vs MICHST Dec 27 1-2 L 0-0-0 0-0-0 DNP		D-0-0 0-1-1 D-0-0 0-0-0	0 - 0 - 0 DNP	0 - 1 - 1 0 - 0 - 0	1 - 0 - 1 0 - 0 - 0	0 - 3 - 3 0 - 1 - 1	DNP DNP
vs MTU Dec 28 1-2 L 0-0-0 0-0-0 DNP at BSU Jan 02 4-3 W 0-0-0 0-0-0 DNP		D - O - O D - O - O D - O - O 1 - O - 1	DNP DNP	0 - 0 - 0 0 - 1 - 1	0 - 0 - 0 0 - 0 - 0	0 - 0 - 0 0 - 0 - 0	0 - 0 - 0 DNP
BSU Jan 03 4-3 W 0-0-0 0-0-0 DNP	0 - 2 - 2 () - 0 - 0 - 0 - 0	DNP	DNP	0 - 1 - 1	0 - 2 - 2	DNP
MINN Jan 09 6-3 W 0 - 1 - 1 0 - 0 - 0 DNP MINN Jan 10 6-1 W 0 - 1 - 1 0 - 0 - 0 DNP	0 - 2 - 2 0	0 - 0 - 0 1 - 0 - 1) - 0 - 0 0 - 0 - 0	DNP DNP	1 - 0 - 1 1 - 1 - 2	0 - 1 - 1 0 - 0 - 0	0 - 0 - 0 0 - 1 - 1	DNP DNP
at MT Jan 16 3-3 t 1-0-1 0-0-0 DNP at MT Jan 17 5-0 W 0-0-0 0-1-1 DNP		D-0-0 0-1-1 D-0-0 0-1-1	0 - 1 - 1 DNP	DNP DNP	0 - 0 - 0 0 - 0 - 0	0 - 0 - 0 0 - 1 - 1	DNP 1 - 0 - 1
DU Jan 23 8-3 W 1 - 3 - 4 0 - 0 - 0 DNP DU Jan 24 2-2 t 0 - 0 - 0 0 - 1 - 1 DNP		DNP 1-0-1 D-0-0 0-0-0	DNP 0 - 0 - 0	0 - 1 - 1 DNP	0 - 1 - 1 0 - 1 - 1	0 - 0 - 0 0 - 0 - 0	DNP DNP
at SCSU Jan 30 0-3 L 0-0-0 0-0-0 DNP	0 - 0 - 0	DNP 0-0-0)-0-0 0-0-0	DNP	0 - 0 - 0 1 - 1 - 2	0 - 0 - 0 0 - 0 - 0	0 - 0 - 0 0 - 0 - 0	DNP
MSU Feb 13 4-1 W 0 - 1 - 1 0 - 0 - 0 DNP	0 - 0 - 0	DNP 0-0-0	1 - 1 - 2 0 - 0 - 0	1 - 0 - 1	0 - 0 - 0	2 - 0 - 2	DNP
MSU Feb 14 4-3 W 0 - 0 - 0 0 - 0 - 0 DNP at UAA Feb 20 2-1 W 0 - 0 - 0 DNP DNP		DNP 0 - 2 - 2) - 0 - 0 0 - 0 - 0	0 - 0 - 0 0 - 0 - 0	0 - 1 - 1 0 - 0 - 0	0 - 1 - 1 0 - 0 - 0	0 - 0 - 0 0 - 1 - 1	DNP DNP
at UAA Feb 21 6-2 W 0 - 0 - 0 DNP DNP CC Feb 28 4-4 t 0 - 1 - 1 DNP DNP		D-0-0 0-1-1 D-1-1 0-0-0	0 - 0 - 0 0 - 0 - 0	0 - 0 - 0 0 - 1 - 1	0 - 1 - 1 1 - 0 - 1	0 - 2 - 2 0 - 1 - 1	DNP DNP
CC Mar 01 4-3 W 0 - 0 - 0 DNP DNP	0-0-0 (D - O - O D - O - O D - O - O O - O - O	0 - 0 - 0 0 - 0 - 0	1 - 1 - 2 0 - 0 - 0	1 - 0 - 1 0 - 0 - 0	0 - 0 - 0 0 - 0 - 0	0 - 0 - 0 DNP
at UW Mar 07 1-4 L 0-0-0 DNP DNP	0-0-0 () - 0 - 0 0 - 0 - 0	0 - 1 - 1	0 - 0 - 0	0 - 0 - 0	0 - 1 - 1	DNP
MTU Mar 13 5-1 W 0 - 0 - 0 DNP DNP MTU Mar 14 4-3 W 0 - 0 - 0 DNP DNP		0 - 0 - 0 0 - 0 - 0 0 - 0 - 0	1 - 0 - 1 0 - 0 - 0	0 - 0 - 0 0 - 0 - 0	1 - 0 - 1 0 - 0 - 0	0 - 3 - 3 0 - 2 - 2	DNP DNP
vs UMD Mar 20 0-3 L 0-0-0 DNP DNP vs UW Mar 21 1-4 L 0-0-0 DNP DNP) - O - O) - O - O) - O - O	0 - 0 - 0 0 - 0 - 0	0 - 0 - 0 0 - 0 - 0	0 - 0 - 0 0 - 0 - 0	0 - 0 - 0 0 - 0 - 0	DNP 0 - 0 - 0
vs UNH Mar 28 5-6 L 0-0-0 DNP DNP	0-0-0	0 - 0 - 0 0 - 0 - 0	0 - 0 - 0	0 - 1 - 1	0 - 0 - 0	0 - 0 - 0	0 - 0 - 0
16 17 18 Opponent Date Score DUNCAN,RYA GREGOIRE,J TOEWS,DA		20 21 TKINS,MA FRATTIN,MAT		24 BLOOD,BEN		26 HEXTALL,BR	
at BU Oct 10 1-5 L 0 - 0 - 0 0 - 0 - 0 DNP vs UMASS Oct 11 2-3 L 0 - 1 - 1 0 - 0 - 0 DNP		D-0-0 0-0-0 D-1-1 0-0-0	0 - 0 - 0 0 - 0 - 0	0 - 0 - 0 DNP	0 - 0 - 0 0 - 0 - 0	0-0-0	0 - 0 - 0 1 - 0 - 1
vs UMASS Oct 11 2-3 L 0-1-1 0-0-0 DNP				DIM	0-0-0	0 - 0 - 0	
at MSU Oct 17 1-5 L 0-0-0 0-0-0 0-0-0	0-0-0 1	1-0-1 0-0-0	0 - 0 - 0	0 - 0 - 0	0 - 0 - 0	0 - 0 - 0	0 - 0 - 0 1 - 0 - 1
at MSU Oct 17 1-5 L 0-0-0 0-0-0 0-0-0 at MSU Oct 18 4-3 W 1-1-2 0-1-1 DNP UW Oct 31 3-2 W 0-0-0 1-0-1 DNP	0 - 0 - 0 1 0 - 0 - 0 0 - 1 - 1 0	1 - 0 - 1 0 - 0 - 0 DNP 0 - 0 - 0 D - 0 - 0 0 - 0 - 0	0 - 0 - 0 0 - 0 - 0 0 - 0 - 0	0 - 0 - 0 0 - 0 - 0 0 - 0 - 0	0 - 0 - 0 0 - 0 - 0 0 - 0 - 0	0 - 0 - 0 0 - 0 - 0 0 - 0 - 0	1 - 0 - 1 0 - 0 - 0
at MSU Oct 17 1-5 L 0-0-0 0-0-0 0-0-0 at MSU Oct 18 4-3 W 1-1-2 0-1-1 DNP UW Oct 31 3-2 W 0-0-0 1-0-1 DNP UW Nov 01 2-5 L 1-0-1 1-0-1 0-0-0 at CC Nov 07 3-1 W 0-1-1 0-0-0 0-0-0	0 - 0 - 0 1 0 - 0 - 0 0 - 1 - 1 0 0 - 1 - 1 0 0 - 0 - 0 0	1 - 0 - 1 0 - 0 - 0 DNP 0 - 0 - 0 0 - 0 - 0 0 - 0 - 0 0 - 0 - 0 0 - 0 - 0 0 - 0 - 0 0 - 1 - 1 0 - 1 - 1 DNP	0 - 0 - 0 0 - 0 - 0 0 - 0 - 0 0 - 0 - 0 DNP	0 - 0 - 0 0 - 0 - 0 0 - 0 - 0 0 - 0 - 0 0 - 0 -	0 - 0 - 0 0 - 0 - 0 0 - 0 - 0 0 - 0 - 0 0 - 0 -	0 - 0 - 0 0 - 0 - 0 0 - 0 - 0 0 - 0 - 0 1 - 0 - 1	1 - 0 - 1 0 - 0 - 0 0 - 1 - 1 0 - 1 - 1
at MSU Oct 17 1-5 L 0-0-0 0-0-0 0-0-0 at MSU Oct 18 4-3 W 1-1-2 0-1-1 DNP UW Oct 31 3-2 W 0-0-0 1-0-1 DNP UW Nov 01 2-5 L 1-0-1 1-0-1 0-0-0 at CC Nov 07 3-1 W 0-1-1 0-0-0 0-0-0 at CC Nov 08 4-7 L 1-1-2 1-0-1 0-1-1 UAA Nov 14 2-3 L 1-0-1 0-0-0 0-0-0	0 - 0 - 0 1 0 - 0 - 0 0 0 - 1 - 1 0 0 - 1 - 1 0 0 - 0 - 0 0 0 - 0 - 0 0 0 - 0 - 0 0	1 - 0 - 1 0 - 0 - 0 DNP 0 - 0 - 0 0 - 0 0 - 0 0 - 0 0 - 1 - 1 0 - 1 - 1 DNP 0 - 0 0 - 1 - 1 0 - 0 0 - 1 - 1 0 - 0 0 - 1 - 1	0 - 0 - 0 0 - 0 - 0 0 - 0 - 0 DNP DNP 0 - 0 - 0	0 - 0 - 0 0 - 0 - 0	$\begin{array}{c} 0 - 0 - 0 \\ 0 - 0 - 0 \\ 0 - 0 - 0 \\ 0 - 0 -$	0 - 0 - 0 0 - 0 - 0 0 - 0 - 0 1 - 0 - 1 1 - 1 - 2 1 - 0 - 1	1 - 0 - 1 0 - 0 - 0 0 - 1 - 1 0 - 1 - 1 1 - 1 - 2 0 - 1 - 1
at MSU Oct 17 1-5 L 0-0-0 0-0-0 0-0-0 at MSU Oct 18 4-3 W 1-1-2 0-1-1 DNP UW Oct 31 3-2 W 0-0-0 1-0-1 DNP UW Nov 01 2-5 L 1-0-1 1-0-1 0-0-0 at CC Nov 07 3-1 W 0-1-1 0-0-0 0-0-0 at CC Nov 08 4-7 L 1-1-2 1-0-1 0-1-1	0 - 0 - 0 1 0 - 0 - 0 0 - 1 - 1 0 0 - 1 - 1 0 0 - 0 - 0 - 0 - 0 - 0 0 0 - 0 - 0 - 0 0 0 - 0	1 - 0 - 1 0 - 0 - 0 DNP 0 - 0 - 0 0 - 0 - 0 0 - 0 - 0 0 - 0 - 0 0 - 1 - 1 0 - 1 - 1 DNP 0 - 0 - 0 0 - 1 - 1	0 - 0 - 0 0 - 0 - 0 0 - 0 - 0 0 - 0 - 0 DNP DNP	0 - 0 - 0 0 - 0 - 0 0 - 0 - 0 0 - 0 - 0 0 - 0 -	0 - 0 - 0 0 - 0 - 0 0 - 0 - 0 0 - 0 - 0 0 - 0 -	0 - 0 - 0 0 - 0 - 0 0 - 0 - 0 1 - 0 - 1 1 - 1 - 2	1 - 0 - 1 0 - 0 - 0 0 - 1 - 1 0 - 1 - 1 1 - 1 - 2
at MSU Oct 17 1-5 L 0-0-0 0-0-0 0-0-0 at MSU Oct 18 4-3 w 1-1-2 0-1-1 DNP UW Oct 31 3-2 W 0-0-0 1-0-1 DNP UW Nov 01 2-5 L 1-0-1 1-0-1 0-0-0 at CC Nov 07 3-1 W 0-1-1 0-0-0 0-0-0 at CC Nov 08 4-7 L 1-1-2 1-0-1 0-1-1 UAA Nov 14 2-3 L 1-0-1 0-0-0 0-0-0 UAA Nov 15 3-1 W 0-1-1 0-1-1 0-1-1 UAA Nov 12 2-2 t 0-1-1 0-1-1 0-0-0 at UMD Nov 21 2-2 t 0-1-1 0-0-0 0-0-0 at UMD Nov 22 1-3 L 0-0-0 0-0-0 0-0-0	0-0-0 1 0-0-0 0 0-1-1 0 0-0-0 0 0-0-0 0 DNP 0 0-0-0 0 0-0-0 0	1 - 0 - 1 0 - 0 - 0 DNP 0 - 0 - 0 0 - 0 - 0 0 - 0 - 0 0 - 0 - 0 0 - 1 - 1 0 - 1 - 1 DNP 0 - 0 - 0 0 - 1 - 1 0 - 0 - 0 0 - 1 - 1 0 - 0 - 0 0 - 0 - 0 0 - 0 - 0 0 - 0 - 0 0 - 0 - 0 1 - 0 - 1 0 - 0 - 0 1 - 0 - 1 0 - 0 - 0 0 - 0 - 0	0 - 0 - 0 0 - 0 - 0 0 - 0 - 0 DNP DNP 0 - 0 - 0 1 - 0 - 1 0 - 0 - 0 0 - 0 - 0	$\begin{array}{c} 0 & - & 0 & - & 0 \\ 0 & - & 0 & - & 0 \\ 0 & - & 0 & - & 0 \\ 0 & - & 0 & - & 0 \\ 0 & - & 0 & - & 0 \\ 0 & - & 0 & - & 0 \\ 0 & - & 0 & - & 0 \\ 0 & - & 0 & - & 0 \\ 0 & - & 0 & - & 0 \\ 0 & - & 0 & - & 0 \end{array}$	$\begin{array}{c} 0 & - & 0 & - & 0 \\ 0 & - & 0 & - & 0 \\ 0 & - & 0 & - & 0 \\ 0 & - & 0 & - & 0 \\ 0 & - & 0 & - & 0 \\ 0 & - & 0 & - & 0 \\ 0 & - & 0 & - & 0 \\ 0 & - & 0 & - & 0 \\ 0 & - & 0 & - & 0 \\ 0 & - & 0 & - & 0 \end{array}$	$\begin{array}{c} 0 - 0 - 0 \\ 0 - 0 - 0 \\ 0 - 0 - 0 \\ 1 - 0 - 1 \\ 1 - 1 - 2 \\ 1 - 0 - 1 \\ 1 - 0 - 1 \\ 1 - 0 - 1 \\ 0 - 1 - 1 \\ 0 - 1 - 1 \\ 0 - 0 - 0 \end{array}$	$\begin{array}{c} 1 \cdot 0 \cdot 1 \\ 0 \cdot 0 \cdot 0 \\ 0 \cdot 1 \cdot 1 \\ 0 \cdot 1 \cdot 1 \\ 1 \cdot 1 \cdot 2 \\ 0 \cdot 1 \cdot 1 \\ 0 \cdot 0 \cdot 0 \\ 0 \cdot 0 \cdot 0 \\ 0 \cdot 0 - 1 \cdot 1 \end{array}$
at MSU Oct 17 1-5 L 0-0-0 0-0-0 0-0-0 at MSU Oct 18 4-3 W 1-1-2 0-1-1 DNP UW Oct 31 3-2 W 0-0-0 1-0-1 DNP UW Oct 31 3-2 W 0-0-0 1-0-1 DNP UW Nov 01 2-5 L 1-0-1 1-0-1 0-0-0 at CC Nov 07 3-1 W 0-1-1 0-0-0 0-0-0 at CC Nov 08 4-7 L 1-1-2 1-0-1 0-1-1 UAA Nov 14 2-3 L 1-0-1 0-1-1 0-1-1 UAA Nov 15 3-1 W 0-1-1 0-1-1 0-1-1 at UMD Nov 21 2-2 t 0-1-1 0-1-1 0-0-0 at UMD Nov 22 1-3 L 0-0-0 0-0-0 0-0-0 COR Nov 28 7-3 W 1-0-1 0-3-3	0 - 0 - 0 1 0 - 0 - 0 0 0 - 1 - 1 0 0 - 0 - 0 0 0 - 2 - 3 0 0 - 0 - 0 0 0 - 0 0 0 - 0 0 - 0 0 0 - 0 0 0 0 0 0 0 0 - 0 0 0 0 0 0 0 0 0 - 0 0 0 0 0 0 0 0 0 0 0 - 0 0 0 0 0 0 0 0 0 0 0 0 0 0 0 0 0 0	$\begin{array}{ccccc} 1 & -0 & -1 & & 0 & -0 & -0 \\ DNP & & 0 & 0 & -0 \\ 0 & -0 & -0 & & 0 & -0 \\ 0 & -0 & 0 & 0 & -1 & -1 \\ 0 & -1 & & & DNP \\ 0 & -0 & 0 & 0 & -1 & -1 \\ 0 & -0 & 0 & 0 & -0 & -0 \\ 0 & -0 & 0 & 1 & 0 & -1 \\ 0 & 0 & 0 & 1 & 0 & -1 \\ 0 & 0 & 0 & 0 & -0 & -0 \\ 0 & -0 & 0 & 0 & -0 & 0 \\ 0 & -0 & 0 & 0 & -0 \\ 0 & -0 & 0 & 0 & -0 \\ \end{array}$	0 - 0 - 0 0 - 0 - 0 0 - 0 - 0 DNP DNP 0 - 0 - 0 1 - 0 - 1 0 - 0 - 0 0 - 0 - 0	0 - 0 - 0 0 - 0 - 0 DNP 0 - 0 - 0	$\begin{array}{c} 0 & - 0 & - 0 \\ 0 & 0 & - 0 \\ 0 & - 0 & - 0 \\ 0 & - 0 & - 0 \\ 0 & 0 & - 0 \\ 0 & - 0 & - 0 \\ 0 & - 0 & - 0 \\ 0 & 0 & - 0 \\ 0 & 0 & - 0 \\ 0 & 0 & - 0 \\ 0 & 0 & - 0 \\ 0 & - 0 & - 0 \\ 0 & - 0 & - 0 \\ 0 & - 0 & - 0 \end{array}$	$\begin{array}{c} 0 \cdot 0 \cdot 0 \\ 0 \cdot 0 \cdot 0 \\ 0 \cdot 0 \cdot 0 \\ 0 \cdot 0 \cdot$	$\begin{array}{c} 1 \cdot 0 \cdot 1 \\ 0 \cdot 0 \cdot 0 \\ 0 \cdot 1 \cdot 1 \\ 1 \cdot 1 \cdot 2 \\ 0 \cdot 1 \cdot 1 \\ 0 \cdot 0 \cdot 0 \\ 0 \cdot 0 \cdot 0 \\ 0 \cdot 1 \cdot 1 \\ 0 \cdot 0 \cdot 0 \end{array}$
at MSU Oct 17 1-5 L 0-0-0 0-0-0 0-0-0 at MSU Oct 18 4-3 w 1-1-2 0-1-1 DNP UW Oct 31 3-2 W 0-0-0 1-0-1 DNP UW Oct 31 3-2 W 0-0-0 1-0-1 DNP UW Nov 01 2-5 L 1-0-1 1-0-0 0-0-0 at CC Nov 07 3-1 W 0-1-1 0-0-0 0-0-0 at CC Nov 08 4-7 L 1-1-2 1-0-1 0-1-0 UAA Nov 14 2-3 L 1-0-1 0-0-0 0-0-0 UAA Nov 15 3-1 W 0-1-1 0-1-1 0-1-1 at UMD Nov 22 1-3 L 0-0-0 0-0-0 0-0-0 COR Nov 28 7-3 W 1-0-1 0-3-3 DNP COR Nov 29 1-2 L 0-0-0 0-0-0	0-0-0 1 0-0-0 0 0-1-1 0 0-0-0 0 0-0-0 0 DNP 0 0-0-0	$\begin{array}{cccccc} 1 & -0 & -1 & & 0 & -0 & -0 \\ DNP & & 0 & 0 & -0 \\ 0 & -0 & 0 & & 0 & -0 \\ 0 & -0 & 0 & & 0 & -1 & -1 \\ 0 & -1 & & & DNP \\ 0 & -0 & 0 & & 0 & -1 & -1 \\ 0 & -0 & & 0 & 0 & -0 & -0 \\ 0 & -0 & & 1 & -0 & -1 \\ 0 & -0 & & 0 & -0 & -0 \\ 0 & -0 & & 3 & -1 & -1 \\ 0 & -0 & & 0 & -0 & -0 \\ 0 & -0 & & 0 & -0 & -$	0 - 0 - 0 0 - 0 - 0 0 - 0 - 0 DNP DNP 0 - 0 - 0 1 - 0 - 1 0 - 0 - 0 0 - 0 - 0 0 - 0 - 0 0 - 0 - 0 0 - 0 - 0 1 - 0 - 1 0 - 1 - 1 0 - 1 - 1	0 - 0 - 0 0 - 0 - 0 DNP 0 - 0 - 0 DNP	$\begin{array}{c} 0 \cdot 0 \cdot 0 \\ 0 & 0 - 0 \\ 0 & 0 - 0 \\ 0 & 0 - 0 \\ 0 & 0 - 1 \\ 0 & 1 - 1 \end{array}$	$\begin{array}{c} 0 - 0 - 0 \\ 0 - 0 - 0 \\ 0 - 0 - 0 \\ 0 - 0 -$	$\begin{array}{c} 1 \cdot 0 \cdot 1 \\ 0 \cdot 0 \cdot 0 \\ 0 \cdot 1 \cdot 1 \\ 1 \cdot 1 \cdot 2 \\ 0 \cdot 1 \cdot 1 \\ 1 \cdot 1 \cdot 2 \\ 0 \cdot 1 \cdot 1 \\ 0 \cdot 0 \cdot 0 \\ 0 \cdot 0 \cdot 0 \\ 0 \cdot 1 \cdot 1 \\ 0 \cdot 1 \cdot 1 \\ 0 \cdot 1 \cdot 1 \\ 0 \cdot 0 \cdot 0 \\ 0 \cdot 0 \cdot 0 \\ 0 \cdot 0 \cdot 1 \cdot 1 \end{array}$
at MSU Oct 17 1-5 L 0-0-0 0-0-0 0-0-0 at MSU Oct 18 4-3 W 1-1-2 0-1-1 DNP UW Oct 31 3-2 W 0-0-0 1-0-1 DNP UW Nov 01 2-5 L 1-0-1 1-0-1 0-0-0 at CC Nov 07 3-1 W 0-1-1 0-0-0 0-0-0 at CC Nov 08 4-7 L 1-1-2 1-0-1 0-1-0 dt CC Nov 14 2-3 L 1-0-1 0-1-0 0-0-0 UAA Nov 15 3-1 W 0-1-1 0-1-1 0-1-1 dt MD Nov 21 2-2 t 0-1-1 0-1-1 0-1-0 at UMD Nov 22 1-3 L 0-0-0 0-0-0 0-0-0 COR Nov 28 7-3 W 1-0-1 0-3-3 DNP COR Nov 29 1-2 L 0-0-0 0-0	0-0-0 1 0-0-0 0 0-1-1 0 0-0-0 0 0-0-0 0 DNP 0 0-0-0 0 0-0-0 0 0-0-0 0 0-0-0 0 0-0-0 0 DNP 0 DNP 0 DNP 0 DNP 0 DNP 0 DNP 0	$\begin{array}{ccccccc} 1 & -0 & -1 & & 0 & -0 & -0 \\ DNP & & 0 & 0 & -0 \\ 0 & -0 & 0 & & 0 & -0 \\ 0 & -1 & -1 & & DNP \\ 0 & -0 & 0 & 0 & -1 & -1 \\ 0 & -1 & -1 & & DNP \\ 0 & -0 & 0 & 0 & -0 & -0 \\ 0 & -0 & 0 & 1 & 0 & -1 \\ 0 & -0 & 0 & 0 & -0 & -0 \\ 0 & -0 & 0 & -0 & -$	0 - 0 - 0 0 - 0 - 0 0 - 0 - 0 DNP DNP 0 - 0 - 0 1 - 0 - 1 0 - 0 - 0 0 - 0 - 0 0 - 0 - 0 0 - 0 - 0 1 - 0 - 1 0 - 0 - 0 1 - 0 - 1 0 - 0 - 0 1 - 0 - 1 0 - 1 - 1 0 - 1 - 1 0 - 1 - 1 0 - 1 - 1	0 - 0 - 0 0 - 0 - 0 DNP DNP 0 - 0 - 0 DNP DNP 0 - 0 - 0 0 - 0 - 0 DNP 0 - 0 - 0 0 - 0 - 0 DNP 0 - 0 - 0 0 - 0	$\begin{array}{c} 0 \cdot 0 \cdot 0 \\ 0 & 0 & 0 \\ 0 & 0 & 0 \\ 0 & 0 & 0 \\ 0 & 0 &$	$\begin{array}{c} 0 - 0 - 0 \\ 0 - 0 - 0 \\ 0 - 0 - 0 \\ 1 - 0 - 1 \\ 1 - 1 - 2 \\ 1 - 0 - 1 \\ 1 - 1 - 2 \\ 1 - 0 - 1 \\ 0 - 1 - 1 \\ 0 - 1 - 1 \\ 0 - 0 - 0 \\ 1 - 0 - 0 \\ 1 - 0 - 1 \\ 0 - 0 - 0 \\ 1 - 0 - 1 \\ 0 - 0 - 0 \\ 0 - 0 - 0 \\ 0 - 1 - 1 \\ 1 - 1 - 2 \end{array}$	$\begin{array}{c} 1 \cdot 0 \cdot 1 \\ 0 \cdot 0 \cdot 0 \\ 0 \cdot 1 \cdot 1 \\ 1 \cdot 1 \cdot 2 \\ 0 \cdot 1 \cdot 1 \\ 1 \cdot 1 \cdot 2 \\ 0 \cdot 1 \cdot 1 \\ 0 \cdot 0 \cdot 0 \\ 0 \cdot 0 \cdot 0 \\ 0 \cdot 1 \cdot 1 \\ 0 \cdot 0 \cdot 0 \\ 0 \cdot 0 \cdot 0 \\ 0 \cdot 0 \cdot 0 \\ 0 \cdot 1 \cdot 1 \\ 0 \cdot 0 \cdot 0 \\ 1 \cdot 0 \cdot 0 \\ 1 \cdot 0 \cdot 1 \end{array}$
at MSU Oct 17 1-5 L 0-0-0 0-0-0 0-0-0 at MSU Oct 18 4-3 W 1-1-2 0-1-1 DNP UW Oct 31 3-2 W 0-0-0 1-0-1 DNP UW Nov 01 2-5 L 1-0-1 1-0-1 0-0-0 at CC Nov 07 3-1 W 0-1-1 0-0-0 0-0-0 at CC Nov 08 4-7 L 1-1-2 1-0-1 0-1-0 uAA Nov 14 2-3 L 1-0-1 0-1-1 0-1-1 UAA Nov 15 3-1 W 0-1-1 0-1-1 0-1-1 at UMD Nov 22 1-3 L 0-0-0 0-0-0 0-0-0 at UMD Nov 22 1-3 L 0-0-0 0-0-0 0-0-0 COR Nov 29 1-2 L 0-0-0 0-0-0 0-0-0 at HARV Dec 05 10-1 W 0-1-1 <	0-0-0 1 0-0-0 1 0-1-1 0 0-1-1 0 0-0-0 0 0-0-0 0 DNP 0 0-0-0 0 0-0-0 0 0-0-0 0 DNP 2 DNP 2 DNP 2 DNP 0 DNP 0 DNP 0 DNP 0 0-0-0 0	$\begin{array}{cccccc} 1 & -0 & -1 & & 0 & -0 & -0 \\ DNP & 0 & 0 & -0 & -0 \\ 0 & -0 & 0 & & 0 & -0 & -$	$\begin{array}{c} 0 \cdot 0 \cdot 0 \\ 0 & 0 \cdot 0 \\ 0 \cdot 0 \cdot 0 \\ 0 \cdot 0 - 0 \\ DNP \\ DNP \\ 0 \cdot 0 \cdot 0 \\ 1 \cdot 0 - 1 \\ 0 \cdot 0 - 0 \\ 1 \cdot 0 - 1 \\ 0 \cdot 1 - 1 \\ 0 \cdot 1 - 1 \end{array}$	0 - 0 - 0 0 - 0 - 0 DNP 0 - 0 - 0 DNP DNP 0 - 0 - 0	$\begin{array}{c} 0 \cdot 0 \cdot 0 \\ 0 & 0 \cdot 0 \\ 0 & 0 \cdot 0 \\ 0 \cdot 0 & 0 \\ 0 & 0 & 0 \\ 0 \cdot 1 & 1 \\ 0 \cdot 1 & 1 \\ 0 \cdot 0 & 0 \end{array}$	$\begin{array}{c} 0 - 0 - 0 \\ 0 - 0 - 0 \\ 0 - 0 - 0 \\ 0 - 0 -$	$\begin{array}{c} 1 \cdot 0 \cdot 1 \\ 0 \cdot 0 \cdot 0 \\ 0 \cdot 1 \cdot 1 \\ 1 \cdot 1 \cdot 2 \\ 0 \cdot 1 \cdot 1 \\ 1 \cdot 1 \cdot 2 \\ 0 \cdot 0 \cdot 0 \\ 0 \cdot 0 \cdot 0 \\ 0 \cdot 0 \cdot 0 \\ 0 \cdot 1 \cdot 1 \\ 0 \cdot 1 \cdot 1 \\ 0 \cdot 0 \cdot 0 \\ 0 \cdot 0 \cdot 0 \\ 0 \cdot 0 \cdot 0 \\ 0 \cdot 1 \cdot 1 \\ 0 \cdot 0 \cdot 0 \\ 1 \cdot 0 \cdot 0 \\ 0 \cdot 0 \cdot 0 \\ 0 \cdot 0 \cdot 0 \\ 0 \cdot 0 \cdot$
at MSU Oct 17 1-5 L 0-0-0 0-0-0 0-0-0 at MSU Oct 18 4-3 W 1-1-2 0-1-1 DNP UW Oct 31 3-2 W 0-0-0 1-0-1 DNP UW Nov 01 2-5 L 1-0-1 1-0-1 0-0-0 at CC Nov 07 3-1 W 0-1-1 0-0-0 0-0-0 at CC Nov 08 4-7 L 1-1-2 1-0-1 0-1-1 UAA Nov 14 2-3 L 1-0-1 0-0-0 0-0-0 uAA Nov 12 2-2 t 0-1-1 0-1-1 0-1-1 uAA Nov 21 2-2 t 0-1-1 0-1-0 0-0-0 at UMD Nov 22 1-3 L 0-0-0 0-0-0 0-0-0 COR Nov 28 7-3 W 1-0-1 0-3-3 DNP COR Nov 29 1-2 L 0-0-0 0-0-0 </td <td>0-0-0 1 0-0-0 0 0-1-1 0 0-0-0 0 0-0-0 0 DNP 0 0-0-0 0 0-0-0 0 0-0-0 0 DNP 2 DNP 0 DNP 0 DNP 0 DNP 0 DNP 0 DNP 0 0-0-0 0 DNP 0 DNP 0 0-0-0 0 0-0-0</td> <td>$\begin{array}{ccccccc} 1 & 0 & -1 & 0 & -0 & -0 \\ DNP & 0 & 0 & -0 & 0 \\ 0 & -0 & 0 & 0 & -0 & 0 \\ 0 & -0 & 0 & 0 & -1 & -1 \\ 0 & -1 & -1 & DNP \\ 0 & -0 & 0 & 0 & -1 & -1 \\ 0 & -0 & 0 & 0 & -0 & -0 \\ 0 & -0 & 1 & 0 & -1 & -1 \\ 0 & -0 & 0 & 0 & -0 & -0 \\ 0 & -0 & 0 & -1 & -1 \\ 0 & -0 & 0 & 0 & -0 & -0 \\ 0 & -0 & 0 & -1 & -1 \\ 0 & -0 & 0 & 0 & -0 & -0 \\ 0 & -1 & -1 & 0 & -1 \\ 0 & -0 & 0 & -0 & -0 \\ 0 & -1 & -1 & 0 & -0 \\ 0 & -1 & -1 & 0 & -0 \\ 0 & -1 & -1 & 0 & -0 \\ 0 & -0 & 1 & -1 & -1 \\ 0 & -0 & 0 & -0 & -0 \\ 0 & -0 & 0 & -0 & -$</td> <td>$\begin{array}{c} 0 \cdot 0 \cdot 0 \\ 0 \cdot 0 \cdot 0 \\ 0 \cdot 0 \cdot 0 \\ 1 \cdot 0 \\ 1 \\ 0 \cdot 0 \\ 0 \\ 0 \cdot 0 \\ 0 \cdot 1 \\ 1 \end{array}$</td> <td>0 - 0 - 0 0 - 0 - 0 DNP 0 - 0 - 0 DNP DNP 0 - 0 - 0 0 - 0 - 0 DNP 0 - 0 - 0 0 - 0 - 0 DNP 0 - 0 - 0 0 - 0 - 0 DNP 0 - 0 - 0 DNP 0 - 0 - 0 DNP 0 - 0 - 0 DNP 0 - 0 - 0 0 - 0 - 0 DNP 0 - 0 - 0 DNP 0 - 0 - 0 0 - 0 - 0 DNP 0 - 0 - 0 DNP 0 - 0 - 0 0 - 0 - 0 0 - 0 - 0 DNP 0 - 0 - 0 0 - 0 - 0 DNP 0 - 0 - 0 0 - 0 - 0 DNP 0 - 0 - 0 0 - 0 - 0 - 0 0 - 0 - 0 - 0 0 - 0 -</td> <td>$\begin{array}{c} 0 \cdot 0 \cdot 0 \\ 0 & 0 - 0 \\ 0 & 1 - 1 \\ 0 \cdot 1 - 1 \\ 0 \cdot 0 - 0 \\ 1 - 1 - 2 \\ 0 & 0 - 0 \\ \end{array}$</td> <td>$\begin{array}{c} 0 - 0 - 0 \\ 0 - 0 - 0 \\ 0 - 0 - 0 \\ 0 - 0 -$</td> <td>$\begin{array}{c} 1 \cdot 0 \cdot 1 \\ 0 \cdot 0 \cdot 0 \\ 0 \cdot 1 \cdot 1 \\ 1 \cdot 1 \cdot 2 \\ 0 \cdot 1 \cdot 1 \\ 1 \cdot 1 \cdot 2 \\ 0 \cdot 1 \cdot 1 \\ 0 \cdot 0 \cdot 0 \\ 0 \cdot 0 \cdot 0 \\ 0 \cdot 0 \cdot 0 \\ 0 \cdot 1 \cdot 1 \\ 0 \cdot 0 \cdot 0 \\ 0 \cdot 0 \cdot 0 \\ 0 \cdot 1 \cdot 1 \\ 0 \cdot 0 \cdot 0 \\ 1 \cdot 0 \cdot 1 \\ 0 \cdot 0 \cdot 0 \\ 1 \cdot 0 \cdot 1 \\ 1 \cdot 1 \cdot 2 \end{array}$</td>	0-0-0 1 0-0-0 0 0-1-1 0 0-0-0 0 0-0-0 0 DNP 0 0-0-0 0 0-0-0 0 0-0-0 0 DNP 2 DNP 0 DNP 0 DNP 0 DNP 0 DNP 0 DNP 0 0-0-0 0 DNP 0 DNP 0 0-0-0	$\begin{array}{ccccccc} 1 & 0 & -1 & 0 & -0 & -0 \\ DNP & 0 & 0 & -0 & 0 \\ 0 & -0 & 0 & 0 & -0 & 0 \\ 0 & -0 & 0 & 0 & -1 & -1 \\ 0 & -1 & -1 & DNP \\ 0 & -0 & 0 & 0 & -1 & -1 \\ 0 & -0 & 0 & 0 & -0 & -0 \\ 0 & -0 & 1 & 0 & -1 & -1 \\ 0 & -0 & 0 & 0 & -0 & -0 \\ 0 & -0 & 0 & -1 & -1 \\ 0 & -0 & 0 & 0 & -0 & -0 \\ 0 & -0 & 0 & -1 & -1 \\ 0 & -0 & 0 & 0 & -0 & -0 \\ 0 & -1 & -1 & 0 & -1 \\ 0 & -0 & 0 & -0 & -0 \\ 0 & -1 & -1 & 0 & -0 \\ 0 & -1 & -1 & 0 & -0 \\ 0 & -1 & -1 & 0 & -0 \\ 0 & -0 & 1 & -1 & -1 \\ 0 & -0 & 0 & -0 & -0 \\ 0 & -0 & 0 & -0 & -$	$\begin{array}{c} 0 \cdot 0 \cdot 0 \\ 0 \cdot 0 \cdot 0 \\ 0 \cdot 0 \cdot 0 \\ 1 \cdot 0 \\ 1 \\ 0 \cdot 0 \\ 0 \\ 0 \cdot 0 \\ 0 \cdot 1 \\ 1 \end{array}$	0 - 0 - 0 0 - 0 - 0 DNP 0 - 0 - 0 DNP DNP 0 - 0 - 0 0 - 0 - 0 DNP 0 - 0 - 0 0 - 0 - 0 DNP 0 - 0 - 0 0 - 0 - 0 DNP 0 - 0 - 0 DNP 0 - 0 - 0 DNP 0 - 0 - 0 DNP 0 - 0 - 0 0 - 0 - 0 DNP 0 - 0 - 0 DNP 0 - 0 - 0 0 - 0 - 0 DNP 0 - 0 - 0 DNP 0 - 0 - 0 0 - 0 - 0 0 - 0 - 0 DNP 0 - 0 - 0 0 - 0 - 0 DNP 0 - 0 - 0 0 - 0 - 0 DNP 0 - 0 - 0 0 - 0 - 0 - 0 0 - 0 - 0 - 0 0 - 0 -	$\begin{array}{c} 0 \cdot 0 \cdot 0 \\ 0 & 0 - 0 \\ 0 & 0 - 0 \\ 0 & 0 - 0 \\ 0 & 0 - 0 \\ 0 & 0 - 0 \\ 0 & 0 - 0 \\ 0 & 0 - 0 \\ 0 & 1 - 1 \\ 0 \cdot 1 - 1 \\ 0 \cdot 0 - 0 \\ 1 - 1 - 2 \\ 0 & 0 - 0 \\ 0 & 0 - 0 \\ 0 & 0 - 0 \\ 0 & 0 - 0 \\ 0 & 0 - 0 \\ 0 & 0 - 0 \\ 0 & 0 - 0 \\ \end{array}$	$\begin{array}{c} 0 - 0 - 0 \\ 0 - 0 - 0 \\ 0 - 0 - 0 \\ 0 - 0 -$	$\begin{array}{c} 1 \cdot 0 \cdot 1 \\ 0 \cdot 0 \cdot 0 \\ 0 \cdot 1 \cdot 1 \\ 1 \cdot 1 \cdot 2 \\ 0 \cdot 1 \cdot 1 \\ 1 \cdot 1 \cdot 2 \\ 0 \cdot 1 \cdot 1 \\ 0 \cdot 0 \cdot 0 \\ 0 \cdot 0 \cdot 0 \\ 0 \cdot 0 \cdot 0 \\ 0 \cdot 1 \cdot 1 \\ 0 \cdot 0 \cdot 0 \\ 0 \cdot 0 \cdot 0 \\ 0 \cdot 1 \cdot 1 \\ 0 \cdot 0 \cdot 0 \\ 1 \cdot 0 \cdot 1 \\ 0 \cdot 0 \cdot 0 \\ 1 \cdot 0 \cdot 1 \\ 1 \cdot 1 \cdot 2 \end{array}$
at MSU Oct 17 1-5 L 0-0-0 0-0-0 0-0-0 at MSU Oct 18 4-3 W 1-1-2 0-1-1 DNP UW Oct 31 3-2 W 0-0-0 1-0-1 DNP UW Nov 01 2-5 L 1-0-1 1-0-1 0-0-0 at CC Nov 07 3-1 W 0-1-1 0-0-0 0-0-0 at CC Nov 08 4-7 L 1-1-2 1-0-1 0-1-0 at CC Nov 04 2-3 L 1-0-1 0-0-0 0-0-0 dt CC Nov 14 2-3 L 1-0-1 0-1-1 0-1-1 uAA Nov 15 3-1 W 0-1-1 0-1-1 0-1-0 at UMD Nov 22 1-3 L 0-0-0 0-0-0 0-0-0 cOR Nov 28 7-3 W 1-0-1 0-3-3 DNP COR Nov 29 1-2 L 0-0-0 0-0	0-0-0 0-1-1 0-1-1 0-1-1 0-0-0 0-	$\begin{array}{ccccccc} 1 & -0 & -1 & & 0 & -0 & -0 \\ DNP & & 0 & 0 & -0 \\ 0 & -0 & 0 & & 0 & -0 \\ 0 & -0 & 0 & & 0 & -1 & -1 \\ 0 & -1 & & & DNP \\ 0 & -0 & 0 & 0 & -1 & -1 \\ 0 & -0 & 0 & 0 & -0 & -1 \\ 0 & -0 & 0 & 0 & -0 & -1 \\ 0 & -0 & 0 & 0 & -0 & -1 \\ 0 & -0 & 0 & 0 & -0 & -0 \\ 0 & -0 & 0 & 0 & -0 & -$	$\begin{array}{c} 0 \cdot 0 \cdot 0 \\ 0 & 0 & 0 \\ 0 & 0 & 0 \\ 0 & 0 & 0 \\ \end{array} \\ \begin{array}{c} DNP \\ DNP \\ 0 \cdot 0 & 0 \\ 1 & 0 & 1 \\ 0 & 0 & 0 \\ 1 & 0 & 1 \\ 0 & 0 & 0 \\ 1 & 0 & 1 \\ 0 & 1 & -1 \\ 0 & 1 & -1 \\ 0 & 1 & -1 \\ 0 & 1 & -1 \\ 0 & 1 & -1 \\ 0 & 0 & 0 \\ 0 & 0 & 0 \\ 0 & 0 & 0 \\ \end{array}$	0 - 0 - 0 0 - 0 - 0 DNP 0 - 0 - 0 DNP DNP 0 - 0 - 0 DNP DNP DNP 0 - 0 - 0 DNP DNP DNP 0 - 0 - 0 DNP DNP DNP 0 - 0 - 0 DNP DNP DNP 0 - 0 - 0 DNP DNP DNP DNP DNP DNP DNP DNP	$\begin{array}{c} 0 \cdot 0 - 0 \\ 0 & 0 & 0 \\ 0 & 0 & 0 \\ 0 & 0 & 0 \\ 0 & 0 &$	$\begin{array}{c} 0 - 0 - 0 \\ 0 - 0 - 0 \\ 0 - 0 - 0 \\ 1 - 0 - 1 \\ 1 - 1 - 2 \\ 1 - 0 - 1 \\ 1 - 0 - 1 \\ 0 - 1 - 1 \\ 0 - 1 - 1 \\ 0 - 0 - 1 \\ 0 - 0 - 0 \\ 1 - 0 - 1 \\ 0 - 0 - 0 \\ 0 - 0 - 1 \\ 1 - 0 - 1 \\ 0 - 0 - 0 \\ 0 - 1 - 1 \\ 1 - 1 \\ 1 - 0 - 1 \\ 0 - 1 \\ 0 - 1 \\ 0 - 1 \\ 0 - 1 \\ 0 - 1 \\ \end{array}$	$\begin{array}{c} 1 \cdot 0 \cdot 1 \\ 0 \cdot 0 \cdot 0 \\ 0 \cdot 1 \cdot 1 \\ 1 \cdot 1 \cdot 2 \\ 0 \cdot 1 \cdot 1 \\ 1 \cdot 1 \cdot 2 \\ 0 \cdot 1 \cdot 1 \\ 1 \cdot 1 \cdot 2 \\ 0 \cdot 1 \cdot 1 \\ 0 \cdot 0 \cdot 0 \\ 0 \cdot 0 \cdot 0 \\ 0 \cdot 1 \cdot 1 \\ 0 \cdot 1 \cdot 1 \\ 0 \cdot 0 \cdot 0 \\ 0 \cdot 0 \cdot 0 \\ 0 \cdot 0 \cdot 0 \\ 0 \cdot 1 \cdot 1 \\ 0 \cdot 0 \cdot 0 \\ 0 \cdot 1 \cdot 1 \\ 1 \cdot 1 \cdot 2 \\ 2 \cdot 0 \cdot 2 \\ 0 \cdot 1 \cdot 1 \end{array}$
at MSU Oct 17 1-5 L 0-0-0 0-0-0 0-0-0 at MSU Oct 18 4-3 w 1-1-2 0-1-1 DNP UW Oct 31 3-2 w 0-0-0 1-0-1 DNP UW Nov 01 2-5 L 1-0-1 1-0-1 0-0-0 at CC Nov 07 3-1 W 0-1-1 0-0-0 0-0-0 at CC Nov 08 4-7 L 1-1-2 1-0-1 0-1-0 UAA Nov 14 2-3 L 1-0-1 0-0-0 0-0-0 UAA Nov 15 3-1 W 0-1-1 0-1-1 0-1-1 at UMD Nov 22 1-3 L 0-0-0 0-0-0 0-0-0 COR Nov 28 7-3 W 1-0-1 0-0-0 0-0-0 COR Nov 29 1-2 L 0-0-0 0-0-0 0-0-0 COR Nov 29 1-2 L 0-0-0 0-0-0	0 - 0 - 0 1 0 - 0 - 0 0 1 0 - 1 - 1 0 0 - 1 - 1 0 0 - 0 - 0 - 0 0 0 - 0 - 1 - 1 0 0 - 0 - 1 - 1 0 0 - 0 - 1 - 1 0 - 0 0 0 - 0 - 0 - 0 - 0 - 0 - 0 - 0 - 0 - 0 -	$\begin{array}{cccccccc} 1 & 0 & -1 & 0 & -0 & -0 & 0 \\ DNP & 0 & 0 & -0 & 0 & -0 & 0 \\ 0 & -0 & 0 & 0 & 0 & -1 & -1 & 0 \\ 0 & -1 & 0 & 0 & 0 & -1 & -1 & 0 \\ 0 & -0 & 0 & 0 & -1 & -1 & 0 \\ 0 & -0 & 0 & 0 & -0 & -0 & -1 & -1 \\ 0 & -0 & 0 & 0 & -0 & -0 & 0 \\ 0 & -0 & 0 & 0 & -0 & -$	$\begin{array}{c} 0 \cdot 0 \cdot 0 \\ 0 & 0 \\ 0 & 0 \\ 0 & 0 \\ 0 & 0 \\ 0 & 0 \\ 0 & 0 \\ 0 & 0 \\ 0 & 0 \\ 0 & 0 \\ 0 & 0 \\ 0 & 0 \\ 0 & 0 \\ 0 & 0 \\ 0 & 0 \\ 0 & 0 \\ 0 \\$	0 - 0 - 0 0 - 0 - 0 DNP 0 - 0 - 0 DNP DNP 0 - 0 - 0 DNP DNP DNP DNP DNP DNP DNP DNP	$\begin{array}{c} 0 \cdot 0 \cdot 0 \\ 0 & 1 \cdot 1 \\ 0 \cdot 0 \cdot 0 \\ 1 & 1 \cdot 2 \\ 0 \cdot 0 & 0 \\ 0 & 0 \cdot 0 \\ 1 & 0 \cdot 0 \\ 0 & 0 \cdot 0 \\ 1 & 0 \cdot 0 \\ 1 & 0 \cdot 0 \\ 0 & 0 & 0 \\ 1 & 0 \cdot 0 \\ 1 & 0 & 0 \\$	$\begin{array}{c} 0 - 0 - 0 \\ 0 - 0 - 0 \\ 0 - 0 - 0 \\ 0 - 0 -$	$\begin{array}{c} 1 \cdot 0 \cdot 1 \\ 0 \cdot 0 \cdot 0 \\ 0 \cdot 1 \cdot 1 \\ 1 \cdot 1 \cdot 2 \\ 0 \cdot 1 \cdot 1 \\ 1 \cdot 1 \cdot 2 \\ 0 \cdot 1 \cdot 1 \\ 0 \cdot 0 \cdot 0 \\ 0 \cdot 0 \cdot 0 \\ 0 \cdot 0 \cdot 0 \\ 0 \cdot 1 \cdot 1 \\ 0 \cdot 1 \cdot 1 \\ 0 \cdot 0 \cdot 0 \\ 0 \cdot 0 \cdot 0 \\ 0 \cdot 1 \cdot 1 \\ 0 \cdot 0 \cdot 0 \\ 1 \cdot 0 \cdot 1 \\ 0 \cdot 0 \cdot 0 \\ 0 \cdot 1 \cdot 1 \\ 1 \cdot 1 \cdot 2 \\ 2 \cdot 0 \cdot 2 \\ 0 \cdot 1 \cdot 1 \\ 1 \cdot 0 \cdot 1 \\ 0 \cdot 0 \cdot 0 \\ 0 \cdot 0 \cdot 0 \end{array}$
at MSU Oct 17 1-5 L 0 - 0 - 0 0 - 0 - 0 0 - 0 - 0 at MSU Oct 18 4-3 W 1 - 1 - 2 0 - 1 - 1 DNP UW Oct 31 3-2 W 0 - 0 - 0 1 - 0 - 1 DNP UW Nov 01 2-5 L 1 - 0 - 1 1 - 0 - 1 0 - 0 - 0 at CC Nov 07 3-1 W 0 - 1 - 1 0 - 0 - 0 0 - 0 - 0 at CC Nov 08 4-7 L 1 - 1 - 2 1 - 0 - 1 0 - 1 - 1 UAA Nov 14 2-3 L 1 - 0 - 1 0 - 1 - 1 0 - 1 - 1 UAA Nov 15 3-1 W 0 - 1 - 1 0 - 1 - 1 0 - 1 - 1 at UMD Nov 22 1-3 L 0 - 0 - 0 0 - 0 - 0 0 - 0 - 0 at UMD Nov 22 1-3 L 0 - 0 - 0 0 - 0 - 0 0 - 0 - 0 COR Nov 29 1-2 L 0 - 0 - 0 0 - 0 - 0 0 - 0 - 0 <tr< td=""><td>0-0-0 0-0-0 0-1-1 0-1-1 0-0-0 0-0-1 0-0-1-1 0-0-1-1 0-0-1-1 0-1-1-1 0-1-1-1 0-1-1-1 0-1-1-1 0-0-1-1 0-</td><td>$\begin{array}{ccccccc} 1 & 0 & -1 & 0 & -0 & -0 & 0 \\ DNP & 0 & 0 & -0 & 0 & -0 & 0 \\ 0 & -0 & 0 & 0 & 0 & -1 & -1 & 0 \\ 0 & -1 & -1 & DNP & 0 & -0 & 0 & -1 & -1 \\ 0 & -0 & 0 & 0 & -1 & -1 & -1 & -1 & 0 & -0 & 0 & -0 & -$</td><td>$\begin{array}{c} 0 \cdot 0 \cdot 0 \\ 0 & 0 & 0 \\ 0 & 0 & 0 \\ 0 & 0 & 0 \\ 0 & 0 &$</td><td>0 - 0 - 0 0 - 0 - 0 DNP 0 - 0 - 0 DNP DNP 0 - 0 - 0 DNP DNP DNP 0 - 0 - 0 DNP DNP DNP DNP DNP DNP DNP DNP</td><td>$\begin{array}{c} 0 \cdot 0 \cdot 0 \\ 0 & 1 \cdot 1 \\ 0 & 0 \cdot 0 \\ 1 & 1 \\ 0 & 0 \cdot 0 \\ 1 & 1 \\ 0 & 0 \cdot 0 \\ 0 & 0 & 0 \\ 0 & 0 & 0 \\ 0 & 0 & 0 \\ 0 & 0 &$</td><td>$\begin{array}{c} 0 - 0 - 0 \\ 0 - 0 - 0 \\ 0 - 0 - 0 \\ 1 - 0 - 1 \\ 1 - 1 - 2 \\ 1 - 0 - 1 \\ 1 - 1 - 2 \\ 1 - 0 - 1 \\ 1 - 0 - 1 \\ 0 - 1 - 1 \\ 0 - 0 - 0 \\ 0 - 0 - 0 \\ 1 - 0 - 1 \\ 0 - 0 - 0 \\ 0 - 0 - 0 \\ 0 - 1 - 1 \\ 1 - 1 - 2 \\ 0 - 0 - 0 \\ 0 - 1 - 1 \\ 1 - 0 - 1 \\ 1 - 0 - 1 \\ 0 - 1 - 1 \\ 0 - 2 - 2 \end{array}$</td><td>$\begin{array}{c} 1 \cdot 0 \cdot 1 \\ 0 \cdot 0 \cdot 0 \\ 0 \cdot 1 \cdot 1 \\ 1 \cdot 1 \cdot 2 \\ 0 \cdot 1 \cdot 1 \\ 1 \cdot 1 \cdot 2 \\ 0 \cdot 1 \cdot 1 \\ 0 \cdot 0 \cdot 0 \\ 0 \cdot 0 \cdot 0 \\ 0 \cdot 1 \cdot 1 \\ 0 \cdot 1 \cdot 1 \\ 0 \cdot 0 \cdot 0 \\ 0 \cdot 0 \cdot 0 \\ 0 \cdot 0 \cdot 0 \\ 0 \cdot 1 \cdot 1 \\ 0 \cdot 0 \cdot 0 \\ 1 \cdot 0 \cdot 1 \\ 1 \cdot 1 \cdot 2 \\ 2 \cdot 0 \cdot 2 \\ 0 \cdot 1 \cdot 1 \\ 1 \cdot 0 \cdot 1 \\ \end{array}$</td></tr<>	0-0-0 0-0-0 0-1-1 0-1-1 0-0-0 0-0-1 0-0-1-1 0-0-1-1 0-0-1-1 0-1-1-1 0-1-1-1 0-1-1-1 0-1-1-1 0-0-1-1 0-	$\begin{array}{ccccccc} 1 & 0 & -1 & 0 & -0 & -0 & 0 \\ DNP & 0 & 0 & -0 & 0 & -0 & 0 \\ 0 & -0 & 0 & 0 & 0 & -1 & -1 & 0 \\ 0 & -1 & -1 & DNP & 0 & -0 & 0 & -1 & -1 \\ 0 & -0 & 0 & 0 & -1 & -1 & -1 & -1 & 0 & -0 & 0 & -0 & -$	$\begin{array}{c} 0 \cdot 0 \cdot 0 \\ 0 & 0 & 0 \\ 0 & 0 & 0 \\ 0 & 0 & 0 \\ 0 & 0 &$	0 - 0 - 0 0 - 0 - 0 DNP 0 - 0 - 0 DNP DNP 0 - 0 - 0 DNP DNP DNP 0 - 0 - 0 DNP DNP DNP DNP DNP DNP DNP DNP	$\begin{array}{c} 0 \cdot 0 \cdot 0 \\ 0 & 1 \cdot 1 \\ 0 & 0 \cdot 0 \\ 1 & 1 \\ 0 & 0 \cdot 0 \\ 1 & 1 \\ 0 & 0 \cdot 0 \\ 0 & 0 & 0 \\ 0 & 0 & 0 \\ 0 & 0 & 0 \\ 0 & 0 &$	$\begin{array}{c} 0 - 0 - 0 \\ 0 - 0 - 0 \\ 0 - 0 - 0 \\ 1 - 0 - 1 \\ 1 - 1 - 2 \\ 1 - 0 - 1 \\ 1 - 1 - 2 \\ 1 - 0 - 1 \\ 1 - 0 - 1 \\ 0 - 1 - 1 \\ 0 - 0 - 0 \\ 0 - 0 - 0 \\ 1 - 0 - 1 \\ 0 - 0 - 0 \\ 0 - 0 - 0 \\ 0 - 1 - 1 \\ 1 - 1 - 2 \\ 0 - 0 - 0 \\ 0 - 1 - 1 \\ 1 - 0 - 1 \\ 1 - 0 - 1 \\ 0 - 1 - 1 \\ 0 - 2 - 2 \end{array}$	$\begin{array}{c} 1 \cdot 0 \cdot 1 \\ 0 \cdot 0 \cdot 0 \\ 0 \cdot 1 \cdot 1 \\ 1 \cdot 1 \cdot 2 \\ 0 \cdot 1 \cdot 1 \\ 1 \cdot 1 \cdot 2 \\ 0 \cdot 1 \cdot 1 \\ 0 \cdot 0 \cdot 0 \\ 0 \cdot 0 \cdot 0 \\ 0 \cdot 1 \cdot 1 \\ 0 \cdot 1 \cdot 1 \\ 0 \cdot 0 \cdot 0 \\ 0 \cdot 0 \cdot 0 \\ 0 \cdot 0 \cdot 0 \\ 0 \cdot 1 \cdot 1 \\ 0 \cdot 0 \cdot 0 \\ 1 \cdot 0 \cdot 1 \\ 1 \cdot 1 \cdot 2 \\ 2 \cdot 0 \cdot 2 \\ 0 \cdot 1 \cdot 1 \\ 1 \cdot 0 \cdot 1 \\ \end{array}$
at MSU Oct 17 1-5 L 0 - 0 - 0 0 - 0 - 0 0 - 0 - 0 at MSU Oct 18 4-3 W 1 - 1 - 2 0 - 1 - 1 DNP UW Oct 31 3-2 W 0 - 0 - 0 1 - 0 - 1 DNP UW Nov 01 2-5 L 1 - 0 - 1 1 - 0 - 1 0 - 0 - 0 at CC Nov 07 3-1 W 0 - 1 - 1 0 - 0 - 0 0 - 0 - 0 at CC Nov 08 4-7 L 1 - 1 - 2 1 - 0 - 1 0 - 1 - 1 UAA Nov 14 2-3 L 1 - 0 - 1 0 - 1 - 1 0 - 1 - 1 at UMD Nov 21 2-2 t 0 - 1 - 1 0 - 1 - 1 0 - 1 - 1 at UMD Nov 22 1 - 3 L 0 - 0 - 0 0 - 0 - 0 0 - 0 - 0 at UMD Nov 22 1 - 3 L 0 - 0 - 0 0 - 0 - 0 0 - 0 - 0 cOR Nov 29 1 - 2 U - 0 - 0 0 - 0 - 0 0 - 0 - 0 0 - 0 - 0	0-0-0 0-1-1 0-1-1 0-1-1 0-1-1 0-0-0 0-0-1 0-1-1 0-1-1 0-2-2 0-1-0 0-2-2 0-0-0 0-2-2 0-0-0 0-0-0 0-2-2 0-0-0 0-	$\begin{array}{cccccccc} 1 & 0 & -1 & 0 & -0 & -0 \\ DNP & 0 & 0 & -0 & 0 \\ 0 & -0 & 0 & 0 & -0 & 0 \\ 0 & -0 & 0 & 0 & -1 & -1 \\ 0 & -1 & 1 & DNP \\ 0 & 0 & 0 & 0 & -1 & -1 \\ 0 & -0 & 0 & 0 & -1 & -1 \\ 0 & -0 & 0 & 0 & -0 & -1 \\ 0 & -0 & 0 & 0 & -0 & -0 \\ 0 & -0 & 0 & -1 & 0 & -1 \\ 0 & -0 & 0 & 0 & -0 & -0 \\ 0 & -0 & 0 & 0 & -0 & -$	$\begin{array}{c} 0 \cdot 0 \cdot 0 \\ 0 &$	0 - 0 - 0 0 - 0 - 0 DNP 0 - 0 - 0 DNP DNP 0 - 0 - 0 DNP DNP DNP DNP DNP DNP DNP DNP	$\begin{array}{c} 0 \cdot 0 \cdot 0 \\ 0 & 1 \cdot 1 \\ 0 & 0 \cdot 0 \\ 0 & 1 \cdot 1 \\ 0 & 0 \cdot 0 \\ 0 & 1 \cdot 1 \\ 0 & 0 \cdot 0 \\ 0 & 0 - 0 \\ 0 & 0 - 0 \\ 0 & 0 - 0 \\ 1 & 0 - 1 \\ 2 & 0 \cdot 2 \\ 1 & 2 \cdot 3 \\ 0 & 0 \cdot 0 \\ \end{array}$	$\begin{array}{c} 0 - 0 - 0 \\ 0 - 0 - 0 \\ 0 - 0 - 0 \\ 0 - 0 -$	$\begin{array}{c} 1 \cdot 0 \cdot 1 \\ 0 \cdot 0 \cdot 0 \\ 0 \cdot 1 \cdot 1 \\ 0 \cdot 1 \cdot 1 \\ 1 \cdot 1 \cdot 2 \\ 0 \cdot 1 \cdot 1 \\ 1 \cdot 1 \cdot 2 \\ 0 \cdot 1 \cdot 1 \\ 0 \cdot 0 \cdot 0 \\ 0 \cdot 0 \cdot 0 \\ 0 \cdot 1 \cdot 1 \\ 0 \cdot 1 \cdot 1 \\ 0 \cdot 0 \cdot 0 \\ 0 \cdot 0 \cdot 0 \\ 0 \cdot 0 \cdot 0 \\ 0 \cdot 0 \cdot$
at MSU Oct 17 1-5 L 0 - 0 - 0 0 - 0 - 0 0 - 0 - 0 at MSU Oct 18 4-3 W 1 - 1 - 2 0 - 1 - 1 DNP UW Oct 31 3-2 W 0 - 0 - 0 1 - 0 - 1 DNP UW Nov 01 2-5 L 1 - 0 - 1 1 - 0 - 1 0 - 0 - 0 at CC Nov 07 3 - 1 W 0 - 1 - 1 0 - 0 - 0 0 - 0 - 0 at CC Nov 08 4-7 L 1 - 1 - 2 1 - 0 - 1 0 - 1 - 1 UAA Nov 14 2-3 L 1 - 0 - 1 0 - 1 - 1 0 - 1 - 1 at UMD Nov 21 2-2 t 0 - 1 - 1 0 - 1 - 1 0 - 0 - 0 at UMD Nov 22 1-3 L 0 - 0 - 0 0 - 0 - 0 0 - 0 - 0 at UMD Nov 28 7-3 W 1 - 0 - 1 0 - 0 - 0 0 - 0 - 0 at MARV Dec 05 10 - 1 W 0 - 1 - 1 0 - 0 - 0 0 - 0	0-0-0 0-0-0 0-1-1 0-1-1 0-1-1 0-0-0 0-1-1 0-1-1 0-1-1 0-1-1 0-1-1 0-1-1 0-0-1-1 0-0-1-1 0-0-1-1 0-0-1-1 0-0-1-1 0-0-1-1 0-0-1-1 0-0-1-1 0-0-1-1 0-0-1-1 0-0-1-1 0-0-1-1 0-0-1-1 0-0-0-0 0-0-0 0-0-0 0-0-0 0-0-0 0-0-0 0-0-0 0-0-1 0-0-1-1 0-0-1-1 0-0-1-1 0-0-1-1 0-0-0-0 0-0-0-0 0-0-0-0 0-0-0-0 0-0-0-0 0-0-0-0 0-0-0-0 0-0-0-0 0-0-0-0 0-0-0-0 0-0-0-0-	$\begin{array}{cccccccccccccccccccccccccccccccccccc$	$\begin{array}{c} 0 \cdot 0 \cdot 0 \\ 0 & 0 & 0 \\ 0 & 0 & 0 \\ 0 & 0 & 0 \\ 0 & 0 &$	0 - 0 - 0 0 - 0 - 0 DNP 0 - 0 - 0 DNP 0 - 0 - 0 DNP DNP 0 - 0 - 0 DNP 0 - 0 - 0 DNP DNP 0 - 0 - 0 DNP DNP 0 - 0 - 0 DNP DNP 0 - 0 - 0 DNP DNP 0 - 0 - 0 DNP 0 - 0 - 0 DNP DNP 0 - 0 - 0 DNP DNP 0 - 0 - 0 DNP DNP DNP DNP DNP DNP DNP DNP	$\begin{array}{c} 0 \cdot 0 \cdot 0 \\ 0 & 0 & 0 \\ 0 & 0 & 0 \\ 0 & 0 & 0 \\ 0 & 0 &$	$\begin{array}{c} 0 - 0 - 0 \\ 0 - 0 - 0 \\ 0 - 0 - 0 \\ 1 - 0 - 1 \\ 1 - 1 - 2 \\ 1 - 0 - 1 \\ 1 - 1 - 2 \\ 1 - 0 - 1 \\ 1 - 0 - 1 \\ 1 - 0 - 1 \\ 1 - 0 - 1 \\ 0 - 0 - 0 \\ 1 - 0 - 1 \\ 1 - 0 - 0 \\ 0 - 0 \\ 0 - 1 - 1 \\ 1 - 1 \\ 2 \\ 0 - 0 - 0 \\ 0 - 1 - 1 \\ 1 - 0 - 1 \\ 1 - 0 - 1 \\ 1 - 0 - 1 \\ 1 - 0 - 1 \\ 1 - 0 - 1 \\ 1 - 0 - 1 \\ 1 - 0 - 1 \\ 1 - 0 - 1 \\ 1 - 0 - 1 \\ 0 - 1 - 1 \\ 0 - 1 - 1 \\ 0 - 1 - 1 \\ 0 - 0 - 0 \\ 0 - 0 - 0 \\ 0 - 0 - 0 \\ 0 - 0 -$	$\begin{array}{c} 1 \cdot 0 \cdot 1 \\ 0 \cdot 0 \cdot 0 \\ 0 \cdot 1 \cdot 1 \\ 1 \cdot 1 \cdot 2 \\ 0 \cdot 1 \cdot 1 \\ 1 \cdot 1 \cdot 2 \\ 0 \cdot 0 \cdot 0 \\ 0 \cdot 0 \cdot 0 \\ 0 \cdot 0 \cdot 0 \\ 0 \cdot 1 \cdot 1 \\ 0 \cdot 0 \cdot 0 \\ 0 \cdot 0 \cdot 0 \\ 0 \cdot 1 \cdot 1 \\ 0 \cdot 0 \cdot 0 \\ 0 \cdot 0 \cdot 0 \\ 0 \cdot 1 \cdot 1 \\ 0 \cdot 0 \cdot 0 \\ 0 \cdot 1 \cdot 1 \\ 1 \cdot 1 \cdot 2 \\ 2 \cdot 0 \cdot 2 \\ 0 \cdot 1 \cdot 1 \\ 1 \cdot 0 \cdot 1 \\ 0 \cdot 0 \cdot 0 \\ 0 \cdot 0 \cdot 0 \\ 1 \cdot 1 - 2 \\ 2 \cdot 0 \cdot 2 \\ 0 \cdot 1 \cdot 1 \\ 1 \cdot 0 \cdot 0 \\ 0 \cdot 0 \cdot 0 \\ 1 \cdot 1 - 2 \\ 0 \cdot 1 \cdot 1 \\ 0 \cdot 0 \cdot 0 \\ 0 \cdot 0 \cdot 0 \\ 1 \cdot 1 - 2 \\ 0 \cdot 1 \cdot 1 \\ 0 \cdot 0 \cdot 0 \\ 0 \cdot 0 \cdot 0 \\ 0 \cdot 0 \cdot 0 \\ 0 \cdot 0 \cdot$
at MSU Oct 17 1-5 L 0 - 0 - 0 0 - 0 - 0 0 - 0 - 0 at MSU Oct 18 4-3 W 1 - 1 - 2 0 - 1 - 1 DNP UW Oct 31 3-2 W 0 - 0 - 0 1 - 0 - 1 DNP UW Nov 01 2-5 L 1 - 0 - 1 1 - 0 - 1 0 - 0 - 0 at CC Nov 07 3-1 W 0 - 1 - 1 0 - 0 - 0 0 - 0 - 0 at CC Nov 08 4-7 L 1 - 1 - 2 1 - 0 - 1 0 - 1 - 1 UAA Nov 14 2-3 L 1 - 0 - 1 0 - 1 - 1 0 - 1 - 1 at UMD Nov 21 2-2 t 0 - 1 - 1 0 - 1 - 1 0 - 1 - 1 at UMD Nov 22 1 - 3 L 0 - 0 - 0 0 - 0 - 0 0 - 0 - 0 at UMD Nov 22 1 - 3 L 0 - 0 - 0 0 - 0 - 0 0 - 0 - 0 at UMD Nov 29 1 - 2 L 0 - 0 - 0 0 - 0 - 0 0 - 0 - 0 <	0-0-0 0-1-1 0-1-1 0-1-1 0-1-1 0-1-1 0-0-0 0-1-1 0-1-1 0-1-1 0-1-1 0-0-1-1 0-0-2-2 0-1-1 0-0-0	$\begin{array}{cccccccccccccccccccccccccccccccccccc$	$\begin{array}{c} 0 \cdot 0 \cdot 0 \\ 0 & 0 & 0 \\ 0 & 0 & 0 \\ 0 & 0 & 0 \\ 0 & 0 &$	0 - 0 - 0 0 - 0 - 0 DNP 0 - 0 - 0 DNP DNP 0 - 0 - 0 DNP DNP DNP DNP DNP DNP DNP DNP	$\begin{array}{c} 0 \cdot 0 \cdot 0 \\ 0 & 1 \cdot 1 \\ 0 & 0 \cdot 0 \\ 0 & 1 \cdot 1 \\ 0 & 0 \cdot 0 \\ 0 & 0 - 0 \\ 1 & 0 \cdot 1 \\ 2 & 0 \cdot 2 \\ 1 & 2 \cdot 3 \\ 0 & 0 \cdot 0 \\ 0 & 0 - 0 \\ 0 & 0 - 0 \\ 0 & 0 - 0 \\ 0 & 0 - 0 \\ 0 & 0 - 0 \\ 0 & 0 - 0 \\ 0 & 0 - 1 \\ 1 \\ 0 & 1 - 1 \\ 0 \cdot 1 - 1 \\ \end{array}$	0 - 0 - 0 0 - 0 - 0 0 - 0 - 0 1 - 0 - 1 1 - 1 - 2 1 - 0 - 1 1 - 0 - 1 1 - 0 - 1 0 - 1 - 1 0 - 0 - 0 0 - 0 - 0 1 - 0 - 1 0 - 0 - 0 0 - 0 - 0 0 - 0 - 0 0 - 0 - 1 1 - 1 - 2 0 - 0 - 0 0 - 1 - 1 1 - 0 - 1 1 - 0 - 1 1 - 0 - 1 0 - 1 - 1 0 - 0 - 0 0 - 1 - 1 1 - 0 - 1 0 - 1 - 1 0 - 0 - 0 0 - 1 - 1 1 - 0 - 1 0 - 1 - 1 0 - 0 - 0 0 - 0 - 0	$\begin{array}{c} 1 \cdot 0 \cdot 1 \\ 0 \cdot 0 \cdot 0 \\ 0 \cdot 1 \cdot 1 \\ 0 \cdot 1 \cdot 1 \\ 1 \cdot 1 \cdot 2 \\ 0 \cdot 1 \cdot 1 \\ 1 \cdot 1 \cdot 2 \\ 0 \cdot 1 \cdot 1 \\ 0 \cdot 0 \cdot 0 \\ 0 \cdot 0 \cdot 0 \\ 0 \cdot 1 \cdot 1 \\ 0 \cdot 1 \cdot 1 \\ 0 \cdot 0 \cdot 0 \\ 0 \cdot 0 \cdot 0 \\ 0 \cdot 0 \cdot 0 \\ 0 \cdot 1 \cdot 1 \\ 0 \cdot 0 \cdot 0 \\ 0 \cdot 1 \cdot 1 \\ 1 \cdot 1 \cdot 2 \\ 2 \cdot 0 \cdot 2 \\ 0 \cdot 1 \cdot 1 \\ 1 \cdot 0 \cdot 1 \\ 0 \cdot 0 \cdot 0 \\ 0 \cdot 1 \cdot 1 \\ 1 \cdot 0 \cdot 1 \\ 0 \cdot 0 \cdot 0 \\ 0 \cdot 1 \cdot 1 \\ 1 \cdot 0 \cdot 1 \\ 0 \cdot 0 \cdot 0 \\ 0 \cdot 1 \cdot 1 \\ 1 \cdot 0 \cdot 0 \\ 0 \cdot 0 \cdot 0 \\ 1 \cdot 1 \cdot 2 \\ 0 \cdot 1 \cdot 1 \\ 1 \cdot 1 \cdot 2 \end{array}$
at MSU Oct 17 1-5 L 0 - 0 - 0 0 - 0 - 0 0 - 0 - 0 at MSU Oct 18 4-3 W 1 - 1 - 2 0 - 1 - 1 DNP UW Oct 31 3-2 W 0 - 0 - 0 1 - 0 - 1 DNP UW Nov 01 2-5 L 1 - 0 - 1 1 - 0 - 1 0 - 0 - 0 at CC Nov 07 3 - 1 W 0 - 1 - 1 0 - 0 - 0 0 - 0 - 0 at CC Nov 08 4-7 L 1 - 1 - 2 1 - 0 - 1 0 - 0 - 0 dt CC Nov 08 4-7 L 1 - 1 - 2 1 - 0 - 1 0 - 0 - 0 dt AA Nov 14 2-3 L 1 - 0 - 1 0 - 1 - 1 0 - 1 - 1 dt MD Nov 22 1 - 3 L 0 - 0 - 0 0 - 0 - 0 0 - 0 at UMD Nov 28 7 - 3 W 1 - 0 - 1 0 - 0 - 0 0 - 0 dt MD Nov 29 1 - 2 L 0 - 0 - 0 0 - 0 0 - 0	$\begin{array}{c} 0 - 0 - 0 & 0 & 1 \\ 0 - 0 - 0 & 0 & 0 \\ 0 - 1 - 1 & 0 & 0 \\ 0 - 1 - 1 & 0 & 0 \\ 0 - 0 - 0 & 0 & 0 & 0 \\ 0 - 0 - 0 & 0 & 0 & 0 \\ 0 - 0 - 0 & 0 & 0 & 0 \\ 0 - 0 - 0 & 0 & 0 & 0 \\ 0 - 0 - 0 & 0 & 0 & 0 \\ 0 - 0 - 0 & 0 & 0 & 0 \\ 0 - 0 - 0 & 0 & 0 & 0 \\ 0 - 0 - 0 & 0 & 0 & 0 \\ 0 - 0 - 0 & 0 & 0 & 0 \\ 0 - 0 - 0 & 0 & 0 & 0 \\ 0 - 0 - 0 & 0 & 0 & 0 \\ 0 - 0 - 0 & 0 & 0 & 0 \\ 0 - 0 - 0 & 0 & 0 & 0 \\ 0 - 1 - 1 & 0 & 0 \\ 0 - 1 - 1 & 0 & 0 \\ 0 - 1 - 1 & 0 & 0 \\ 0 - 1 - 1 & 0 & 0 \\ 0 - 1 - 1 & 0 & 0 \\ 0 - 1 - 1 & 0 & 0 \\ 0 - 1 - 1 & 0 & 0 \\ 0 - 0 - 0 & 0 & 0 \\ 0 - 0 - 0 & 0 & 0 \\ 0 - 0 - 0 & 0 & 0 \\ 0 - 0 - 0 & 0 & 0 \\ 0 - 0 - 0 & 0 & 0 \\ 0 - 0 - 0 & 0 & 0 \\ 0 - 0 - 0 & 0 & 0 \\ \end{array}$	$\begin{array}{cccccccccccccccccccccccccccccccccccc$	$\begin{array}{c} 0 \cdot 0 \cdot 0 \\ 0 & 0 & 0 \\ 0 & 0 & 0 \\ 0 & 0 & 0 \\ 0 & 0 &$	0 - 0 - 0 0 - 0 - 0 DNP 0 - 0 - 0 DNP DNP 0 - 0 - 0 DNP 0 - 0 - 0 DNP DNP 0 - 0 - 0 DNP 0 - 0 - 0 0 - 0 - 0 - 0 0 - 0 - 0 - 0 - 0 - 0 - 0 -	$\begin{array}{c} 0 \cdot 0 \cdot 0 \\ 0 \cdot 0 \cdot 0 \\ 0 \cdot 0 \cdot 0 \\ 0 \cdot 0 \cdot$	$\begin{array}{c} 0 - 0 - 0 \\ 0 - 0 - 0 \\ 0 - 0 - 0 \\ 0 - 0 -$	$\begin{array}{c} 1 \cdot 0 \cdot 1 \\ 0 \cdot 0 \cdot 0 \\ 0 \cdot 1 \cdot 1 \\ 1 \cdot 1 \cdot 2 \\ 0 \cdot 1 \cdot 1 \\ 1 \cdot 1 \cdot 2 \\ 0 \cdot 0 \cdot 0 \\ 0 \cdot 0 \cdot 0 \\ 0 \cdot 0 \cdot 0 \\ 0 \cdot 1 \cdot 1 \\ 0 \cdot 0 \cdot 0 \\ 0 \cdot 1 \cdot 1 \\ 0 \cdot 0 \cdot 0 \\ 0 \cdot 1 \cdot 1 \\ 0 \cdot 0 \cdot 0 \\ 0 \cdot 1 \cdot 1 \\ 0 \cdot 0 \cdot 0 \\ 0 \cdot 1 \cdot 1 \\ 1 \cdot 1 \cdot 2 \\ 2 \cdot 0 \cdot 2 \\ 0 \cdot 1 \cdot 1 \\ 1 \cdot 0 \cdot 1 \\ 0 \cdot 0 \cdot 0 \\ 0 \cdot 1 \cdot 1 \\ 1 \cdot 1 \cdot 2 \\ 2 \cdot 0 \cdot 2 \\ 0 \cdot 1 \cdot 1 \\ 1 \cdot 0 \cdot 1 \\ 0 \cdot 0 \cdot 0 \\ 0 \cdot 0 \cdot 0 \\ 1 \cdot 1 \cdot 2 \\ 0 \cdot 1 \cdot 1 \\ 1 \cdot 0 \cdot 0 \\ 0 \cdot 0 \cdot 0 \\ 0 \cdot 0 \cdot 0 \\ 0 \cdot 0 \cdot$
at MSU Oct 17 1-5 L 0 - 0 - 0 0 - 0 - 0 0 - 0 - 0 at MSU Oct 18 4-3 W 1 - 1 - 2 0 - 1 - 1 DNP UW Oct 31 3-2 W 0 - 0 - 0 1 - 0 - 1 DNP UW Nov 01 2-5 L 1 - 0 - 1 1 - 0 - 1 0 - 0 - 0 at CC Nov 07 3 - 1 W 0 - 1 - 1 0 - 0 - 0 0 - 0 - 0 at CC Nov 08 4-7 L 1 - 1 - 2 1 - 0 - 1 0 - 0 - 0 dt CC Nov 14 2-3 L 1 - 0 - 1 0 - 1 - 1 0 - 1 - 1 UAA Nov 15 3 - 1 W 0 - 1 - 1 0 - 1 - 1 0 - 1 - 1 at UMD Nov 22 1 - 3 L 0 - 0 - 0 0 - 0 - 0 0 - 0 - 0 dt MD Nov 22 1 - 3 L 0 - 0 - 0 0 - 0 - 0 0 - 0 - 0 dt MD Nov 29 1 - 2 L 0 - 0 - 0 0 - 0 - 0 0 - 0 - 0	$\begin{array}{c} 0 - 0 - 0 & 0 & 1 \\ 0 - 0 - 0 & 0 & 0 \\ 0 - 1 - 1 & 0 & 0 \\ 0 - 1 - 1 & 0 & 0 \\ 0 - 0 - 0 & 0 & 0 & 0 \\ 0 - 0 - 0 & 0 & 0 & 0 \\ 0 - 0 - 0 & 0 & 0 & 0 \\ 0 - 0 - 0 & 0 & 0 & 0 \\ 0 - 0 - 0 & 0 & 0 & 0 \\ 0 - 0 - 0 & 0 & 0 & 0 \\ 0 - 0 - 0 & 0 & 0 & 0 \\ 0 - 0 - 0 & 0 & 0 & 0 \\ 0 - 0 - 0 & 0 & 0 & 0 \\ 0 - 0 - 0 & 0 & 0 & 0 \\ 0 - 0 - 0 & 0 & 0 & 0 \\ 0 - 0 - 0 & 0 & 0 & 0 \\ 0 - 0 - 0 & 0 & 0 & 0 \\ 0 - 1 - 1 & 0 & 0 \\ 0 - 1 - 1 & 0 & 0 \\ 0 - 1 - 1 & 0 & 0 \\ 0 - 1 - 1 & 0 & 0 \\ 0 - 1 - 1 & 0 & 0 \\ 0 - 1 - 1 & 0 & 0 \\ 0 - 1 - 1 & 0 & 0 \\ 0 - 1 - 1 & 0 & 0 \\ 0 - 1 - 1 & 0 & 0 \\ 0 - 0 - 0 & 0 & 0 \\ 0 - 0 - 0 & 0 & 0 \\ 0 - 0 - 0 & 0 & 0 \\ 0 - 0 - 0 & 0 & 0 \\ 0 - 0 - 0 & 0 & 0 \\ 0 - 0 - 0 & 0 & 0 \\ 0 - 0 - 0 & 0 & 0 \\ \end{array}$	$\begin{array}{cccccccccccccccccccccccccccccccccccc$	$\begin{array}{c} 0 \cdot 0 \cdot 0 \\ 0 & 0 & 0 \\ 0 & 0 & 0 \\ 0 & 0 & 0 \\ 1 & 0 & 1 \\ 0 & 0 & 0 \\ 0 & 0 & 0 \\ 0 & 0 & 0 \\ 0 & 0 &$	0 - 0 - 0 0 - 0 - 0 DNP 0 - 0 - 0 DNP DNP 0 - 0 - 0 0 - 0 - 0 DNP DNP 0 - 0 - 0 DNP DNP DNP 0 - 0 - 0 DNP DNP 0 - 0 - 0 DNP DNP DNP 0 - 0 - 0 DNP DNP DNP 0 - 0 - 0 DNP DNP DNP 0 - 0 - 0 DNP DNP DNP 0 - 0 - 0 DNP DNP 0 - 0 - 0 DNP DNP 0 - 0 - 0 DNP 0 - 0 - 0 DNP	$\begin{array}{c} 0 \cdot 0 \cdot 0 \\ 0 \cdot 0 \cdot 0 \\ 0 \cdot 0 \cdot 0 \\ 0 \cdot 0 \cdot$	0-0-0 0-0-0 0-0-0 1-0-1 1-1-2 1-0-1 1-0-1 0-1-1 0-1-1 0-0-0 0-0-0 1-0-1 1-0-1 1-1-2 0-0-0 0-1-1 1-1-2 0-0-0 0-1-1 1-0-1 1-0-1 1-0-1 1-0-1 1-0-1 1-0-1 1-0-1 1-0-1 1-0-1 0-0-0-0 0-0-0-0 0-0 0-0 0-0-0 0-00	$\begin{array}{c} 1 \cdot 0 \cdot 1 \\ 0 \cdot 0 \cdot 0 \\ 0 \cdot 1 \cdot 1 \\ 0 \cdot 1 \cdot 1 \\ 1 \cdot 1 \cdot 2 \\ 0 \cdot 1 \cdot 1 \\ 1 \cdot 1 \cdot 2 \\ 0 \cdot 1 \cdot 1 \\ 0 \cdot 0 \cdot 0 \\ 0 \cdot 0 \cdot 0 \\ 0 \cdot 1 \cdot 1 \\ 0 \cdot 1 \cdot 1 \\ 0 \cdot 0 \cdot 0 \\ 0 \cdot 0 \cdot 0 \\ 0 \cdot 0 \cdot 0 \\ 0 \cdot 0 \cdot$
at MSU Oct 17 1-5 L 0 - 0 - 0 0 - 0 - 0 0 - 0 - 0 at MSU Oct 18 4-3 W 1 - 1 - 2 0 - 1 - 1 DNP UW Oct 31 3-2 W 0 - 0 - 0 1 - 0 - 1 DNP UW Nov 01 2-5 L 1 - 0 - 1 1 - 0 - 1 0 - 0 - 0 at CC Nov 08 4-7 L 1 - 1 - 2 1 - 0 - 1 0 - 0 - 0 at CC Nov 08 4-7 L 1 - 1 - 2 1 - 0 - 1 0 - 1 - 1 UAA Nov 15 3 - 1 W 0 - 1 - 1 0 - 1 - 1 0 - 1 - 1 at UMD Nov 21 2-2 t 0 - 1 - 1 0 - 1 - 1 0 - 0 - 0 at UMD Nov 22 1 - 3 L 0 - 0 - 0 0 - 0 - 0 0 - 0 - 0 at UMD Nov 29 1 - 2 L 0 - 0 - 0 0 - 0 - 0 0 - 0 - 0 at HARV Dec 05 10 - 1 W 1 - 1 - 1 1 - 1 - 2 1 - 1 <	$\begin{array}{c} 0 - 0 - 0 & 0 & 1 \\ 0 - 0 - 0 & 0 & 0 \\ 0 - 1 - 1 & 0 & 0 \\ 0 - 1 - 1 & 0 & 0 \\ 0 - 0 - 0 & 0 & 0 & 0 \\ 0 - 0 - 0 & 0 & 0 & 0 \\ 0 - 0 - 0 & 0 & 0 & 0 \\ 0 - 0 - 0 & 0 & 0 & 0 \\ 0 - 0 - 0 & 0 & 0 & 0 \\ 0 - 0 - 0 & 0 & 0 & 0 \\ 0 - 0 - 0 & 0 & 0 & 0 \\ 0 - 0 - 0 & 0 & 0 & 0 \\ 0 - 0 - 0 & 0 & 0 & 0 \\ 0 - 0 - 0 & 0 & 0 & 0 \\ 0 - 0 - 0 & 0 & 0 & 0 \\ 0 - 0 - 0 & 0 & 0 & 0 \\ 0 - 0 - 0 & 0 & 0 & 0 \\ 0 - 1 - 1 & 0 & 0 \\ 0 - 1 - 1 & 0 & 0 \\ 0 - 1 - 1 & 0 & 0 \\ 0 - 1 - 1 & 0 & 0 \\ 0 - 1 - 1 & 0 & 0 \\ 0 - 1 - 1 & 0 & 0 \\ 0 - 1 - 1 & 0 & 0 \\ 0 - 1 - 1 & 0 & 0 \\ 0 - 1 - 1 & 0 & 0 \\ 0 - 0 - 0 & 0 & 0 \\ 0 - 0 & 0 & 0 \\$	$\begin{array}{cccccccccccccccccccccccccccccccccccc$	$\begin{array}{c} 0 \cdot 0 \cdot 0 \\ 0 & 0 \\ 0 & 0 \\ 0 & 0 \\ 0 & 0 \\ 0 & 0 \\ 0 & 0 \\ 0 & 0 \\ 0 & 0 \\ 0 & 0 \\ 0 & 0 \\ 0 & 0 \\ 0 \\$	0 - 0 - 0 0 - 0 - 0 DNP 0 - 0 - 0 DNP DNP 0 - 0 - 0 0 - 0 - 0 DNP DNP 0 - 0 - 0 0 - 0 - 0 DNP DNP 0 - 0 - 0 0 - 0 - 0 DNP DNP 0 - 0 - 0 DNP DNP 0 - 0 - 0 0 - 0 - 0 DNP 0 - 0 - 0 0 - 0 - 0 DNP 0 - 0 - 0 0 - 0 - 0 0 - 0 - 0 DNP 0 - 0 - 0 0 - 0 - 0 DNP 0 - 0 - 0 0 - 0 - 0 DNP 0 - 0 - 0 0 - 0 - 0 - 0 - 0 0 - 0	$\begin{array}{c} 0 \cdot 0 \cdot 0 \\ 0 \cdot 0 \cdot 0 \\ 0 \cdot 0 \cdot 0 \\ 0 \cdot 0 \cdot$	0-0-0 0-0-0 0-0-0 1-0-1 1-1-2 1-0-1 1-1-2 1-0-1 1-0-1 0-1-1 0-1-1 0-0-0 0-0-0 1-0-1 1-0-1 1-1-2 0-0-0 0-1-1 1-1-2 0-0-0 0-1-1 1-0-1 1-0-1 1-0-1 1-0-1 1-0-1 1-0-1 1-0-1 0-0-0 0-	$\begin{array}{c} 1 \cdot 0 \cdot 1 \\ 0 \cdot 0 \cdot 0 \\ 0 \cdot 1 \cdot 1 \\ 0 \cdot 1 \cdot 1 \\ 1 \cdot 1 \cdot 2 \\ 0 \cdot 1 \cdot 1 \\ 1 \cdot 1 \cdot 2 \\ 0 \cdot 1 \cdot 1 \\ 0 \cdot 0 \cdot 0 \\ 0 \cdot 0 \cdot 0 \\ 0 \cdot 1 \cdot 1 \\ 0 \cdot 1 \cdot 1 \\ 0 \cdot 0 \cdot 0 \\ 0 \cdot 0 \cdot 0 \\ 0 \cdot 0 \cdot 0 \\ 0 \cdot 0 \cdot$
at MSU Oct 17 1-5 L 0 - 0 - 0 0 - 0 - 0 0 - 0 - 0 at MSU Oct 18 4-3 W 1 - 1 - 2 0 - 1 - 1 DNP UW Oct 31 3-2 W 0 - 0 - 0 1 - 0 - 1 DNP UW Nov 01 2-5 L 1 - 0 - 1 1 - 0 - 1 0 - 0 - 0 at CC Nov 07 3-1 W 0 - 1 - 1 0 - 0 - 0 0 - 0 - 0 at CC Nov 08 4-7 L 1 - 1 - 2 1 - 0 - 1 0 - 1 - 1 UAA Nov 14 2-3 L 1 - 0 - 1 0 - 1 - 1 0 - 1 - 1 at UMD Nov 21 2-2 t 0 - 1 - 1 0 - 1 - 1 0 - 0 - 0 at UMD Nov 22 1-3 L 0 - 0 - 0 0 - 0 - 0 0 - 0 - 0 at UMD Nov 22 1-3 L 0 - 0 - 0 0 - 0 - 0 0 - 0 - 0 at UMD Nov 22 1-3 L 0 - 0 - 0 0 - 0 - 0 0 - 0 - 0	$\begin{array}{c} 0 - 0 - 0 & 0 & 1 \\ 0 - 0 - 0 & 0 & 0 \\ 0 - 1 - 1 & 0 & 0 \\ 0 - 1 - 1 & 0 & 0 \\ 0 - 0 - 0 & 0 & 0 & 0 \\ 0 - 0 - 0 & 0 & 0 & 0 \\ 0 - 0 - 0 & 0 & 0 & 0 \\ 0 - 0 - 0 & 0 & 0 & 0 \\ 0 - 0 - 0 & 0 & 0 & 0 \\ 0 - 0 - 0 & 0 & 0 & 0 \\ 0 - 0 - 0 & 0 & 0 & 0 \\ 0 - 0 - 0 & 0 & 0 & 0 \\ 0 - 0 - 0 & 0 & 0 & 0 \\ 0 - 0 - 0 & 0 & 0 & 0 \\ 0 - 0 - 0 & 0 & 0 & 0 \\ 0 - 0 - 0 & 0 & 0 & 0 \\ 0 - 1 - 1 & 0 & 0 \\ 0 - 1 - 1 & 0 & 0 \\ 0 - 1 - 1 & 0 & 0 \\ 0 - 1 - 1 & 0 & 0 \\ 0 - 1 - 1 & 0 & 0 \\ 0 - 0 - 0 &$	$\begin{array}{cccccccccccccccccccccccccccccccccccc$	$\begin{array}{c} 0 \cdot 0 \cdot 0 \\ 0 \cdot 0 \cdot 0 \\ 0 \cdot 0 \cdot 0 \\ 0 \cdot 0 \cdot$	$\begin{array}{c} 0 \cdot 0 \cdot 0 \\ 0 \cdot 0 - 0 \\ 0 \cdot 0 \\ 0 \\$	$\begin{array}{c} 0 \cdot 0 \cdot 0 \\ 0 \cdot 0 - 0 \\$	$\begin{array}{c} 0 - 0 - 0 \\ 0 - 0 - 0 \\ 0 - 0 - 0 \\ 0 - 0 -$	$\begin{array}{c} 1 \cdot 0 \cdot 1 \\ 0 \cdot 0 \cdot 0 \\ 0 \cdot 1 \cdot 1 \\ 1 \cdot 1 \cdot 2 \\ 0 \cdot 1 \cdot 1 \\ 1 \cdot 1 \cdot 2 \\ 0 \cdot 1 \cdot 1 \\ 1 \cdot 1 \cdot 2 \\ 0 \cdot 1 \cdot 1 \\ 1 \cdot 1 \cdot 2 \\ 0 \cdot 1 \cdot 1 \\ 0 \cdot 0 \cdot 0 \\ 0 \cdot 0 \cdot 0 \\ 0 \cdot 1 \cdot 1 \\ 0 \cdot 0 \cdot 0 \\ 0 \cdot 0 \cdot 0 \\ 0 \cdot 1 \cdot 1 \\ 1 \cdot 0 \cdot 0 \\ 0 \cdot 0 \cdot 0 \\ 0 \cdot 1 \cdot 1 \\ 1 \cdot 0 \cdot 1 \\ 0 \cdot 0 \cdot 0 \\ 0 \cdot 1 \cdot 1 \\ 1 \cdot 0 \cdot 1 \\ 0 \cdot 0 \cdot 0 \\ 0 \cdot 0 \cdot 1 \\ 1 \cdot 0 \cdot 1 \\ 0 \cdot 0 \cdot 0 \\ 0 \cdot 0 \cdot 1 \\ 1 \cdot 1 \cdot 2 \\ 0 \cdot 1 \cdot 1 \\ 1 \cdot 0 \cdot 0 \\ 0 \cdot 0 \cdot 0 \\ 1 \cdot 1 \cdot 2 \\ 0 \cdot 0 \cdot 0 \\ 0 \cdot 1 \cdot 1 \\ 1 \cdot 1 \cdot 2 \\ 0 \cdot 0 \cdot 0 \\ 0 \cdot 0 \cdot 0 \\ 0 \cdot 0 \cdot 0 \\ 0 \cdot 1 \cdot 1 \\ 1 \cdot 0 \cdot 1 \\ 0 \cdot 0 \cdot 0 \\ 0 \cdot 1 \cdot 1 \\ 1 \cdot 0 \cdot 1 \\ 0 \cdot 0 \cdot 0 \\ 1 \cdot 1 \cdot 2 \\ \end{array}$
at MSU Oct 17 1-5 L 0 - 0 - 0 0 - 0 - 0 0 - 0 - 0 at MSU Oct 18 4-3 W 1 - 1 - 2 0 - 1 - 1 DNP UW Oct 31 3-2 W 0 - 0 - 0 1 - 0 - 1 DNP UW Nov 01 2-5 L 1 - 0 - 1 1 - 0 - 1 0 - 0 - 0 at CC Nov 07 3 - 1 W 0 - 1 - 1 0 - 0 - 0 0 - 0 - 0 at CC Nov 08 4-7 L 1 - 1 - 2 1 - 0 - 1 0 - 0 - 0 dt CC Nov 08 4-7 L 1 - 0 - 1 0 - 0 - 0 0 - 0 - 0 dt AA Nov 14 2-3 L 1 - 0 - 1 0 - 1 - 1 0 - 1 - 1 dt MD Nov 22 1-3 L 0 - 0 - 0 0 - 0 - 0 0 - 0 - 0 at MARV Dec 05 10 - 1 W 0 - 1 - 1 0 - 0 - 0 0 - 0 dt MD Nov 29 1 - 2 L 0 - 0 - 0 0 - 0 0 - 0 <t< td=""><td>$\begin{array}{c} 0 - 0 - 0 & 0 & 1 \\ 0 - 0 - 0 & 0 & 0 \\ 0 - 1 - 1 & 0 & 0 \\ 0 - 1 - 1 & 0 & 0 \\ 0 - 0 - 0 & 0 & 0 & 0 \\ 0 - 0 - 0 & 0 & 0 & 0 \\ 0 - 0 - 0 & 0 & 0 & 0 \\ 0 - 0 - 0 & 0 & 0 & 0 \\ 0 - 0 - 0 & 0 & 0 & 0 \\ 0 - 0 - 0 & 0 & 0 & 0 \\ 0 - 0 - 0 & 0 & 0 & 0 \\ 0 - 0 - 0 & 0 & 0 & 0 \\ 0 - 0 - 0 & 0 & 0 & 0 \\ 0 - 0 - 0 & 0 & 0 & 0 \\ 0 - 0 - 0 & 0 & 0 & 0 \\ 0 - 0 - 0 & 0 & 0 & 0 \\ 0 - 0 - 0 & 0 & 0 & 0 \\ 0 - 1 - 1 & 0 & 0 \\ 0 - 1 - 1 & 0 & 0 \\ 0 - 1 - 1 & 0 & 0 \\ 0 - 1 - 1 & 0 & 0 \\ 0 - 1 - 1 & 0 & 0 \\ 0 - 1 - 1 & 0 & 0 \\ 0 - 1 - 1 & 0 & 0 \\ 0 - 1 - 1 & 0 & 0 \\ 0 - 0 - 0 & 0 & 0 \\ 0 - 0 & 0 & 0 & 0 \\ 0 - 0 & 0 & 0 & 0 \\ 0 - 0 & 0 & 0 & 0 \\ 0 - 0 & 0 & 0 & 0 \\ 0 - 0 & 0 & 0 & 0 \\ 0 - 0 & 0 & 0 & 0 \\ 0 - 0 & 0 & 0 & 0 \\ 0 - 0 & 0 & 0 & 0 \\ 0 - 0 & 0 & 0 & 0 \\ 0 - 0 & 0 & 0 & 0 \\ 0 - 0 & 0 & 0 & 0 \\ 0 - 0 & 0 & 0 & 0 \\ 0 - 0 &$</td><td>$\begin{array}{cccccccccccccccccccccccccccccccccccc$</td><td>$\begin{array}{c} 0 \cdot 0 \cdot 0 \\ 0 \cdot 0 \cdot 0 \\ 0 \cdot 0 \cdot 0 \\ 0 \cdot 0 \cdot$</td><td>0 - 0 - 0 0 - 0 - 0 DNP DNP 0 - 0 - 0 DNP 0 - 0 - 0 0 - 0 - 0 DNP 0 - 0 - 0 0 - 0 - 0 DNP 0 - 0 - 0 DNP 0 - 0 - 0 0 - 0 - 0 DNP 0 - 0 - 0 0 - 0 - 0 - 0 0 - 0 - 0 - 0 -</td><td>$\begin{array}{c} 0 \cdot 0 \cdot 0 \\ 0 \cdot 0 \cdot 0 \\ 0 \cdot 0 \cdot 0 \\ 0 \cdot 0 \cdot$</td><td>$\begin{array}{c} 0 - 0 - 0 \\ 0 - 0 - 0 \\ 0 - 0 - 0 \\ 0 - 0 -$</td><td>$\begin{array}{c} 1 \cdot 0 \cdot 1 \\ 0 \cdot 0 \cdot 0 \\ 0 \cdot 1 \cdot 1 \\ 1 \cdot 1 \cdot 2 \\ 0 \cdot 1 \cdot 1 \\ 1 \cdot 1 \cdot 2 \\ 0 \cdot 0 \cdot 0 \\ 0 \cdot 0 \cdot 0 \\ 0 \cdot 0 \cdot 0 \\ 0 \cdot 1 \cdot 1 \\ 0 \cdot 0 \cdot 0 \\ 0 \cdot 1 \cdot 1 \\ 0 \cdot 0 \cdot 0 \\ 0 \cdot 1 \cdot 1 \\ 0 \cdot 0 \cdot 0 \\ 0 \cdot 1 \cdot 1 \\ 0 \cdot 0 \cdot 0 \\ 0 \cdot 1 \cdot 1 \\ 0 \cdot 0 \cdot 0 \\ 0 \cdot 1 \cdot 1 \\ 1 \cdot 1 \cdot 2 \\ 2 \cdot 0 \cdot 2 \\ 0 \cdot 1 \cdot 1 \\ 1 \cdot 1 \cdot 2 \\ 2 \cdot 0 \cdot 2 \\ 0 \cdot 1 \cdot 1 \\ 1 \cdot 0 \cdot 1 \\ 0 \cdot 0 \cdot 0 \\ 0 \cdot 0 \cdot 0 \\ 1 \cdot 1 - 2 \\ 0 \cdot 1 \cdot 1 \\ 1 \cdot 0 \cdot 1 \\ 0 \cdot 0 \cdot 0 \\ 0 \cdot 0 \cdot 0 \\ 0 \cdot 1 \cdot 1 \\ 1 \cdot 1 \cdot 2 \\ 0 \cdot 0 \cdot 0 \\ 0 \cdot 0 \cdot 0 \\ 0 \cdot 0 \cdot 0 \\ 0 \cdot 0 \cdot$</td></t<>	$\begin{array}{c} 0 - 0 - 0 & 0 & 1 \\ 0 - 0 - 0 & 0 & 0 \\ 0 - 1 - 1 & 0 & 0 \\ 0 - 1 - 1 & 0 & 0 \\ 0 - 0 - 0 & 0 & 0 & 0 \\ 0 - 0 - 0 & 0 & 0 & 0 \\ 0 - 0 - 0 & 0 & 0 & 0 \\ 0 - 0 - 0 & 0 & 0 & 0 \\ 0 - 0 - 0 & 0 & 0 & 0 \\ 0 - 0 - 0 & 0 & 0 & 0 \\ 0 - 0 - 0 & 0 & 0 & 0 \\ 0 - 0 - 0 & 0 & 0 & 0 \\ 0 - 0 - 0 & 0 & 0 & 0 \\ 0 - 0 - 0 & 0 & 0 & 0 \\ 0 - 0 - 0 & 0 & 0 & 0 \\ 0 - 0 - 0 & 0 & 0 & 0 \\ 0 - 0 - 0 & 0 & 0 & 0 \\ 0 - 1 - 1 & 0 & 0 \\ 0 - 1 - 1 & 0 & 0 \\ 0 - 1 - 1 & 0 & 0 \\ 0 - 1 - 1 & 0 & 0 \\ 0 - 1 - 1 & 0 & 0 \\ 0 - 1 - 1 & 0 & 0 \\ 0 - 1 - 1 & 0 & 0 \\ 0 - 1 - 1 & 0 & 0 \\ 0 - 0 - 0 & 0 & 0 \\ 0 - 0 & 0 & 0 & 0 \\ 0 - 0 & 0 & 0 & 0 \\ 0 - 0 & 0 & 0 & 0 \\ 0 - 0 & 0 & 0 & 0 \\ 0 - 0 & 0 & 0 & 0 \\ 0 - 0 & 0 & 0 & 0 \\ 0 - 0 & 0 & 0 & 0 \\ 0 - 0 & 0 & 0 & 0 \\ 0 - 0 & 0 & 0 & 0 \\ 0 - 0 & 0 & 0 & 0 \\ 0 - 0 & 0 & 0 & 0 \\ 0 - 0 & 0 & 0 & 0 \\ 0 - 0 &$	$\begin{array}{cccccccccccccccccccccccccccccccccccc$	$\begin{array}{c} 0 \cdot 0 \cdot 0 \\ 0 \cdot 0 \cdot 0 \\ 0 \cdot 0 \cdot 0 \\ 0 \cdot 0 \cdot$	0 - 0 - 0 0 - 0 - 0 DNP DNP 0 - 0 - 0 DNP 0 - 0 - 0 0 - 0 - 0 DNP 0 - 0 - 0 0 - 0 - 0 DNP 0 - 0 - 0 DNP 0 - 0 - 0 0 - 0 - 0 DNP 0 - 0 - 0 0 - 0 - 0 - 0 0 - 0 - 0 - 0 -	$\begin{array}{c} 0 \cdot 0 \cdot 0 \\ 0 \cdot 0 \cdot 0 \\ 0 \cdot 0 \cdot 0 \\ 0 \cdot 0 \cdot$	$\begin{array}{c} 0 - 0 - 0 \\ 0 - 0 - 0 \\ 0 - 0 - 0 \\ 0 - 0 -$	$\begin{array}{c} 1 \cdot 0 \cdot 1 \\ 0 \cdot 0 \cdot 0 \\ 0 \cdot 1 \cdot 1 \\ 1 \cdot 1 \cdot 2 \\ 0 \cdot 1 \cdot 1 \\ 1 \cdot 1 \cdot 2 \\ 0 \cdot 0 \cdot 0 \\ 0 \cdot 0 \cdot 0 \\ 0 \cdot 0 \cdot 0 \\ 0 \cdot 1 \cdot 1 \\ 0 \cdot 0 \cdot 0 \\ 0 \cdot 1 \cdot 1 \\ 0 \cdot 0 \cdot 0 \\ 0 \cdot 1 \cdot 1 \\ 0 \cdot 0 \cdot 0 \\ 0 \cdot 1 \cdot 1 \\ 0 \cdot 0 \cdot 0 \\ 0 \cdot 1 \cdot 1 \\ 0 \cdot 0 \cdot 0 \\ 0 \cdot 1 \cdot 1 \\ 1 \cdot 1 \cdot 2 \\ 2 \cdot 0 \cdot 2 \\ 0 \cdot 1 \cdot 1 \\ 1 \cdot 1 \cdot 2 \\ 2 \cdot 0 \cdot 2 \\ 0 \cdot 1 \cdot 1 \\ 1 \cdot 0 \cdot 1 \\ 0 \cdot 0 \cdot 0 \\ 0 \cdot 0 \cdot 0 \\ 1 \cdot 1 - 2 \\ 0 \cdot 1 \cdot 1 \\ 1 \cdot 0 \cdot 1 \\ 0 \cdot 0 \cdot 0 \\ 0 \cdot 0 \cdot 0 \\ 0 \cdot 1 \cdot 1 \\ 1 \cdot 1 \cdot 2 \\ 0 \cdot 0 \cdot 0 \\ 0 \cdot 0 \cdot 0 \\ 0 \cdot 0 \cdot 0 \\ 0 \cdot 0 \cdot$

~ Game 1 ~ Oct. 10, 2008 (Ice Breaker Invitational) Boston, Mass. (Agganis Arena) Boston University 5, North Dakota 1

Goals by Period	1	2	3	от	F
#5 North Dakota	2	1	4	-	7
#9 Boston University	2	0	1	-	3

1st period - 1, BU, Shattenkirk, Kevin/1 (Bonino, Nick/1, Cohen, Colby/1) 18:29. Penalties - Strait, Brian, BU (boarding) 8:40: Shattenkirk, Kevin, BU (hooking) 11:37; Ryan Duncan, UND (hooking) 15:07; Zach Jones, UND (hitting from behind) 16:47; Yip, Brandon, BU (slashing) 18:13.

2nd period - 2, UND, Brad Miller/1 (Joe Finley/1, Chay Genoway/1) :21. 3, BU, Lawrence, Jason/1 (Wilson, Colin/1, Higgins, Chris/1) :38. 4, BU, Bonino, Nick/1 (Connolly, Chris/1, Yip, Brandon/1) :59. 5, BU, Wilson, Colin/1 (Lawrence, Jason/1, Higgins, Chris/2) 8:10. Penalties - Shattenkirk, Kevin, BU (hitting after whistle) 3:29; Chris VandeVelde, UND (hitting after whistle) 3:29; Joe Finley, UND (cross-checking) 10:57; Popko, Luke, BU (interference) 14:03; Popko, Luke, BU (o hooking) 16:49; Lawrence, Jason, BU (slashing) 18:35; Brad Malone, UND (interference) 19:42.

3rd period - 6, BU, Bonino, Nick/2 10:16. Penalties - Higgins, Chris, BU (hooking) 4:09; Derrick LaPoint, UND (tripping) 13:19; Pereira, Joe, BU (hitting after whistle) 15:43; Brett Hextall, UND (hitting from behind) 18:42.

Shots on goal - UND 7-9-7 23; BU 7-16-10 33.

Power plays - UND 7-9-7 23; BU 7-16-10 33. Penalties - UND 7 (14 min); BU 9 (18 min).

Goalies - COR, Scrivens 4-1-2 (47:17 minutes, 26 shots-21 saves), Garman (12:43, 10-8); UND, Eidsness 5-4-1 (60:00, 24-21). Goalies - UND, Brad Eidsness 0-1-0 (59:56 minutes, 33 shots-28 saves), EMPTY NET (00:04, 0-0); BU, Millan, Kieran 1-0-0 (59:56, 23-22), EMPTY NET (00:04, 0-0).

A- 3753 T- 2:13

Three stars: 1. None 2. None 3. None

Referee: Tom Fyrer, S. Hansen Linesman: Chris Aughe; Glen Cooke Win- Millan, Kieran (1-0-0). Loss- Brad Eidsness (0-1-0).

Duncan Watkins Gregoire Davidson	Finley Jones Blood	LINEUP VandeVelde Malone Trupp Zajac Eidsness Walski	Genoway Marto LaPoint	Miller Frattin Kozek Hextall
		Walski		

~ Game 2 ~ Oct. 11, 2008 (Ice Breaker Invitational)

Boston, Mass. (Agganis Arena) Massachusetts 3, North Dakota 2

Goals by Period	1	2	3	ОТ	F	
#5 North Dakota	1	0	1	-	2	
Massachusetts	2	1	0	-	3	

1st period - 1, UMASS, Bevis, Topher/1 (Quirk, Cory/1, Berry, Alex/1) 3:57. 2, UND, Ryan Martens/1 (Matt Watkins/1, Darcy Zajac/1) 8:40. 3, UMASS, Marcou, James/1 (Berry, Alex/2, Braun, Justin/1) 13:55 (pp). Penalties - Evan Trupp, UND (interference) 5:06; Andrew Kozek, UND (slashing) 13:05; Virtue, Jordan, UMASS (hooking) 14:01. 2nd period - 4, UMASS, Marcou, James/2 (Quirk, Cory/2, Berry,

Alex/3) 14:07 (pp). Penalties - Berry, Alex, UMASS (hitting after whistle) 2:57; Joe Finley, UND (boarding) 6:30; Davis, Chris, UMASS (tripping) 11:10; Chris VandeVelde, UND (slashing) 13:23; Virtue, Jordan, UMASS (holding) 17:13.

3rd period - 5, UND, Chris VandeVelde/1 (Chay Genoway/2, Ryan Duncan/1) 7:22 (pp). Penalties - Kessler, Kevin, UMASS (elbowing) 5:26; Quirk, Cory, UMASS (o-interference) 15:28. Shots on goal - UND 7-16-19 42; UMASS 7-5-4 16.

Power plays - UND 1 of 6; UMASS 2 of 4.

Penalties - UND 4 (8 min); UMASS 6 (12 min).

Goalies - UND, Aaron Walski 0-1-0 (58:36 minutes, 16 shots-13 saves), EMPTY NET (01:24, 0-0); UMASS, Meyers, Dan 1-1-0 (60:00, 42-40).

A- 4207 T- 2:09

Referee: Gravallese, Benedetto Linesmen: Christopher Millea: Tim Low

Win- Meyers, Dan (1-1-0). Loss- Aaron Walski (0-1-0).

		LINEUP		
Duncan		VandeVelde		Hextall
Watkins		Zajac		Martens
Gregoire		Trupp		Kozek
Lamoureux		Malone		Frattin
	Finley		Genoway	
	Jones		Marto	
	LaPoint		Fienhage	
		Walski		
		Eidsness		

~ Game 3 ~ Oct. 17, 2008 Mankato, Minn. (Alltel Center) Minnesota State 5, North Dakota 1

Goals by Period	1	2	3	от	F
#13 North Dakota	1	0	0	-	1
#15 Minnesota State	2	1	2	-	5

1st period - 1, UND, Matt Watkins/1 4:36. 2, MSU, Geoff Irwin/3 (Mick Berge/5, Brian Kilburg/1) 6:16, 3, MSU, Kael Mouillierat/1 (Kurt Davis/4, Mick Berge/6) 7:23 (pp). Penalties - Ben Youds, MSU (tripping) 1:10; Channing Boe, MSU (interference) 1:13; Matt Frattin, UND (roughing) 6:31; Chris VandeVelde, UND (holding) 7:52; Evan Trupp, UND (interference) 16:13: Trevor Bruess, MSU (roughing) 16:42; Derrick LaPoint, UND (roughing) 16:42; Zach Harrison, MSU (goaltender interference) 18:11.

2nd period - 4, MSU, Zach Harrison/3 (Jerad Stewart/1) 8:25 (sh). Penalties - TEAM, UND (too many players on ice) :52; Andrew Sackrison, MSU (kneeing) 2:10; Geoff Irwin, MSU (hooking) 7:01; Zach Harrison, MSU (interference) 17:31; Jason Gregoire, UND (slashing) 17:31.

3rd period - 5, MSU, Zach Harrison/3 :53 (sh). 6, MSU, Zach Harrison/4 18:19 (empty net) (sh). Penalties - Trevor Bruess, MSU (holding) :35; Corey Fienhage, UND (roughing) 5:52; Mike Louwerse, MSU (roughing) 7:34; Matt Watkins, UND (roughing) 7:34; Mike Louwerse, MSU (is) 7:34; Ben Youds, MSU (roughing) 15:54; Chay Genoway, UND (roughing) 15:54; Ben Youds, MSU (checking) 15:54; Chay Genoway, UND (checking) 15:54; Geoff Irwin, MSU (hooking) 16:57; Trevor Bruess, MSU (holding the stick) 17:48. Shots on goal - UND 11-13-11 35; MSU 10-4-8 22.

Power plays - UND 0 of 8; MSU 1 of 5.

Penalties - UND 10 (20 min); MSU 14 (28 min).

Goalies - UND, Aaron Walski 0-2-0 (58:39 minutes, 21 shots-17 saves), EMPTY NET (01:21, 0-0); MSU, Mike Zacharias 3-0-0 (60:00, 35-34) A- 5004 T- 2:20

Three stars: 1. Zach Harrison 2. Mike Zacharias 3. Kurt Davis Referee: Marco Hunt Linesmen: Jarod Moen; Chris Olson Win- Mike Zacharias (3-0-0), Loss- Aaron Walski (0-2-0),

		LINEUP		
Gregoire		VandeVelde		Duncan
Watkins		Zajac		Martens
Kozek		Trupp		Toews
Hextall		Malone		Frattin
	Blood		Genoway	
	Jones		Marto	
	LaPoint		Fienhage	
		Walski	-	
		Eidsness		

~ Game 4 ~ Oct. 18, 2008 Mankato, Minn. (Alltel Center) North Dakota 4, Minnesota State 3

Goals by Period	1	2	3	от	F
#13 North Dakota	0	0	4	-	4
#15 Minnesota State	1	1	1	-	3

1st period - 1, MSU, Jason Wiley/2 (Andrew Sackrison/2) 1:31 Penalties - Chay Genoway, UND (boarding) 4:23: Brad Malone, UND (interference) 4:23; Mike Louwerse, MSU (checking) 6:34; Kurt Davis, MSU (hooking) 7:36; Kael Mouillierat, MSU (interference) 12:44; Jason Gregoire, UND (checking from behind) 13:35; Zach Jones, UND (interference) 14:43; Trevor Bruess, MSU (roughing) 15:27; Chay Genoway, UND (roughing) 15:27.

2nd period - 2, MSU, Trevor Bruess/2 (Kael Mouillierat/1, Mick Berge/6) 9:31 (pp). Penalties - Corey Fienhage, UND (checking) 2:59; Andrew Sackrison, MSU (tripping) 3:37; Blake Friesen, MSU (interference) 5:42; Chay Genoway, UND (interference) 8:08; Blake Friesen, MSU (holding) 10:03; Geoff Irwin, MSU (hooking) 14:49; Blake Friesen, MSU (checking) 17:50.

3rd period - 3, UND, Andrew Kozek/1 (Jason Gregoire/1) 9:11 (pp). 4, UND, Ryan Duncan/1 (Brad Miller/1, Ryan Martens/1) 10:20 (pp). 5, UND, Ryan Martens/2 (Ryan Duncan/2) 14:42 (pp). 6, MSU, Trevor Bruess/3 (Kael Mouillierat/2, Kurt Davis/5) 15:18.7, UND, Chris VandeVelde/2 19:51 (sh). Penalties - Mario Lamoureux, UND (tripping) 4:32; Mike Louwerse, MSU (hooking) 7:12; Trevor Bruess, MSU (goaltender interference) 9:36; Brett Hextall, UND (hooking) 11:38; Ben Youds, MSU (roughing) 13:53; Ryan Duncan, UND (hooking) 18:34; Kael Mouillierat, MSU (goaltender interference) 20:00; Kael Mouillierat, MSU (roughing) 20:00; Geoff Irwin, MSU (checking) 20:00; Geoff Irwin, MSU (roughing) 20:00; Zach Harrison, MSU (roughing) 20:00; Chris VandeVelde, UND (holding the stick) 20:00; Chris VandeVelde, UND (roughing) 20:00; Brett Hextall, UND (roughing) 20:00.

Shots on goal - UND 15-12-14 41; MSU 9-8-11 28. Power plays - UND 3 of 11; MSU 1 of 9.

Penalties - UND 13 (26 min); MSU 17 (34 min).

Goalies - UND. Brad Eidsness 1-1-0 (60:00 minutes, 28 shots-25 saves); MSU, Mike Zacharias 3-1-0 (59:51, 41-37), EMPTY NET (00:09, 0-0).

A- 4956 T- 2:14

Three stars: 1. Chris VandeVelde 2. Trevor Bruess 3. Rvan Duncan Referee: Derek Shepherd Linesmen: Jarod Moen; Chris Olson Win- Brad Eidsness (1-1-0). Loss- Mike Zacharias (3-1-0).

		LINEUP		
Duncan		VandeVelde		Frattin
Lamoureux		Zajac		Kozek
Trupp		Malone		Hextall
Gregoire		Martens		Miller
	Blood		Genoway	
	Jones		Marto	
	LaPoint		Fienhage	
		Eidsness		
		Walski		

~ Game 5 ~ Oct. 31, 2008 Grand Forks, N.D. (Ralph Engelstad Arena) North Dakota 3, Wisconsin 2

Goals by Period	1	2	3	от	F
Wisconsin	0	1	1	-	2
#18 North Dakota	0	1	2	-	3

1st period - No scoring. Penalties - Corey Fienhage, UND (roughing) 6:39; Eric Springer, UW (interference) 10:47; Sean Dolan, UW (hooking) 13:42.

2nd period - 1, UW, Derek Stepan/1 (Patrick Johnson/2) 1:54. 2, UND, Brad Miller/2 (Chay Genoway/3) 6:53. Penalties - Brendan Smith, UW (holding) 3:12; Podge Turnbull, UW (roughing) 13:47; Ben Blood, UND (holding) 16:41; Blake Geoffrion, UW (roughing) 20:00; Darcy Zajac, UND (roughing) 20:00.

3rd period - 3, UW, Brendan Smith/3 (Michael Davies/4, Jamie McBain/4) 2:00 (pp). 4, UND, Andrew Kozek/2 (Darcy Zajac/2) 3:54. 5, UND, Jason Gregoire/1 (Evan Trupp/1) 14:45 (pp). Penalties - Derrick LaPoint, UND (high sticking) 1:05; Brendan Smith, UW (interference) 8:03; Ryan Martens, UND (hooking) 10:59; Patrick Johnson, UW (tripping) 13:49; Blake Geoffrion, UW (slashing) 16:16. Shots on goal - UW 11-5-6 22; UND 17-12-16 45.

Power plays - UW 1 of 4; UND 1 of 7.

Penalties - UW 8 (16 min); UND 5 (10 min).

Goalies - UW, Shane Connelly 0-4-1 (59:42 minutes, 45 shots-42 saves), EMPTY NET (00:18, 0-0); UND, Brad Eidsness 2-1-0 (60:00, 22-20).

A- 11684 T- 2:09

Three stars: 1. None 2. None 3. None

Referee: B. Thul, S. Bokal Linesmen: Nathan Freeman; Brian Novlesky Win- Brad Eidsness (2-1-0). Loss- Shane Connelly (0-4-1).

		LINEUP		
Duncan		VandeVelde		Hextall
Watkins		Zajac		Kozek
Trupp		Malone		Frattin
Gregoire		Martens		Miller
	Blood		Genoway	
	Jones		Marto	
	LaPoint		Fienhage	
		Eidsness		
		Walski		

	~ Game 6 ~
	Nov. 1, 2008
Grand F	orks, N.D. (Ralph Engelstad Arena)
Wise	consin 5, North Dakota 2

Goals by Period	1	2	3	от	F
Wisconsin	0	0	5	-	5
#18 North Dakota	0	2	0	-	2

1st period - No scoring. Penalties - Podge Turnbull, UW (tripping) 5:59; Brad Malone, UND (roughing) 11:49; Brendan Smith, UW (roughing) 11:49; Brendan Smith, UW (high sticking) 11:49; Tom Gorowsky, UW (roughing) 18:20; Corey Fienhage, UND (roughing) 18:20. 2nd period - 1, UND, Ryan Duncan/2 (Chris VandeVelde/1) 14:23 (sh). 2, UND, Jason Gregoire/2 (Evan Trupp/2, Matt Frattin/1) 17:59. Penalties - Chay Genoway, UND (interference) 3:49; Blake Geoffrion, UW (tripping) 4:34; Jake Marto, UND (interference) 13:40; Andy Bohmbach, UW (hooking) 15:53; Zach Jones, UND (slashing) 18:23;

Chay Genoway, UND (holding) 19:45. **3rd period** - 3, UW, Derek Stepan/2 (Jamie McBain/5, John Mitchell/1) :56 (pp). 4, UW, Blake Geoffrion/2 (Jake Gardiner/6, Derek Stepan/3) 1:48 (pp). 5, UW, Tom Gorowsky/2 (Jamie McBain/6, Sean Dolan/3) 2:17. 6, UW, Tom Gorowsky/3 13:42. 7, UW, Blake Geoffrion/2 17:41 (empty net) (sh). **Penalties -** Corey Fienhage, UND (interference) 1:34; Ryan McDonagh, UW (interference) 16:22.

Shots on goal - UW 8-10-14 32; UND 15-11-7 33. **Power plays** - UW 2 of 5; UND 0 of 5. **Penalties** - UW 7 (14 min); UND 7 (14 min).

Goalies - UW, Shane Connelly 1-4-1 (59:57 minutes, 33 shots-31 saves), EMPTY NET (00:03, 0-0); UND, Brad Eidsness 2-2-0 (59:45, 31-27), EMPTY NET (00:15, 0-0).

A- 11748 T- 2:15

Referee: S. Bokal, B. Thul Linesmen: Nathan Freeman; Brian Novlesky Win- Shane Connelly (1-4-1). Loss- Brad Eidsness (2-2-0).



Nov. 7, 2008 Nov. 7, 2008 Colorado Springs, Colo. (Colorado World Arena) North Dakota 3, Colorado College 1

Goals by Period	1	2	3	от	F	
North Dakota	1	2	0	-	3	
#1 Colorado College	0	0	1	-	1	

1st period - 1, UND, Darcy Zajac/1 (Matt Watkins/2, Andrew Kozek/1) 9:53. Penalties - Nate Prosser, CC (slashing) 5:05; Matt Overman, CC (tripping) 12:56; Andrew Kozek, UND (hooking) 16:52. 2nd period - 2, UND, Brent Davidson/1 (Ryan Martens/2) 8:14.3, UND, Brett Hextall/1 (Ryan Duncan/3, Chris VandeVelde/2) 8:28. Penalties - Kris Fredheim, CC (hooking) 1:19; Chris VandeVelde, UND (holding the stick) 3:32; Ryan Duncan, UND (interference) 11:12; Ryan Duncan, UND (tripping) 16:01; Stephen Schultz, CC (charging) 16:26.

3rd period - 4, CC, Bill Sweatt/3 (Tyler Johnson/1, Brian Connelly/5) 18:33. **Penalties** - Andrew Kozek, UND (interference) 1:14; Jake Marto, UND (tripping) 3:10; Brett Hextall, UND (hooking) 5:43; Darcy Zajac, UND (tripping) 6:19; Darcy Zajac, UND (holding) 17:18; Perion McAtillia, CC (interference) 1:718.

Brian McMillin, CC (interference) 17:18. Shots on goal - UND 9-16-4 29; CC 8-8-14 30.

Power plays - UND 0 of 4; CC 0 of 8.

Penalties - UND 9 (18 min); CC 5 (10 min).

Goalies - UND, Brad Eidsness 3-2-0 (60:00 minutes, 30 shots-29 saves); CC, Richard Bachman 4-1-3 (59:00, 29-26), EMPTY NET (01:00, 0-0).

A- 7311 **T-** 2:11

Three stars: 1. Brad Eidsness 2. Brent Davidson 3. Darcy Zajac Referee: D.Adam/P.Friesema Linesmen: Stephen Stankevich; Scott Staudte

Win- Brad Eidsness (3-2-0). Loss- Richard Bachman (4-1-3).

		LINEUP		
Duncan		VandeVelde		Hextall
Kozek		Zajac		Watkins
Davidson		Lamoureux		Martens
Gregoire		Trupp		Toews
	LaPoint		Genoway	
	Jones		Marto	
	Blood		Miller	
		Eidsness		
		Walski		

~ Game 8 ~
Nov. 8, 2008
Colorado Springs, Colo. (Colorado World Arena)
Colorado College 7 North Dakota 4

Goals by Period	1	2	3	от	F
North Dakota	2	2	0	-	4
#1 Colorado College	2	3	2	-	7

1st period - 1, CC, Nate Prosser/2 (Bill Sweatt/4, Brian Connelly/6) 9:34 (pp). 2, UND, Brett Hextall/2 (Brad Miller/2) 12:36 (pp). 3, UND, Ryan Duncan/3 (Chris VandeVelde/3, Brett Hextall/1) 17:49. 4, CC, Eric Walsky/4 (Bill Sweatt/4, Chad Rau/7) 19:00 (pp). **Penalties** -Andreas Vlassopoulos, CC (hooking) 4:41; Chris VandeVelde, UND (hooking) 8:03; Nate Prosser, CC (holding the stick) 11:00; Jason Gregoire, UND (roughing) 12:14; Brian Connelly, CC (roughing) 12:14; Nick Dineen, CC (checking from behind) 14:27; Brett Hextall, UND (checking from behind) 17:49; Brett Hextall, UND (game misconduct) 17:49.

2nd period - 5, CC, Scott McCulloch/3 (Brian Connelly/7, Andreas Vlassopoulos/4) 1:36 (pp). 6, UND, Chris VandeVelde/3 (Ryan Duncan/4, Matt Frattin/2) 3:23. 7, UND, Jason Gregoire/3 (David Toews/1, Brad Miller/3) 10:46 (pp). 8, CC, Eric Walsky/5 (Scott McCulloch/1, Nick Dineen/2) 13:36. 9, CC, Eric Walsky/6 14:04. Penalties - Bill Sweatt, CC (holding) 6:54; Andreas Vlassopoulos, CC (hooking) 7:22; TEAM, CC (too many players on ice) 9:20; Bill Sweatt, CC (tripping) 9:20; Arthur Bidwell, CC (high sticking) 16:33; Chris VandeVelde, UND (hooking) 18:13.

VandeVelde, UND (hooking) 18:13. **3rd period** - 10, CC, Eric Walsky/7 (Chad Rau/8) 8:51. 11, CC, Stephen Schultz/3 14:57 (empty net). **Penalties** - Brian Connelly, CC (hooking) :32; Matt Frattin, UND (holding) 3:25; Gabe Guentzel, CC (tripping) 14:57; David Toews, UND (tripping) 19:18. **Shots on goal** - UND 23-17-7 47; CC 15-12-10 37.

Power plays - UND 2 of 10; CC 3 of 7.

Penalties - UND 7 (25 min); CC 11 (22 min).

Goalies - UND, Brad Eidsness 3-3-0 (58:32 minutes, 36 shots-30 saves), EMPTY NET (01:28, 0-0); CC, Richard Bachman 5-1-3 (60:00, 47-43).

A- 7327 **T-** 2:21

Dur

Gree

Dav

Ко

Three stars: 1. Eric Walsky 2. Ryan Duncan 3. Nate Prosser D. Adam/P. Friesema Linesmen: Stephen Stankevich; Scott Staudte Win- Richard Bachman (5-1-3). Loss- Brad Eidsness (3-3-0).

		LINEUP		
ncan		VandeVelde		Hextall
ozek		Zajac		Watkins
goire		Trupp		Frattin
idson		Martens		Toews
	Jones		Marto	
	LaPoint		Fienhage	
	Blood		Miller	
		Eidsness		

Walski

~ Game 9 ~ Nov. 14, 2008 Grand Forks, N.D. (Ralph Engelstad Arena) Alaska Anchorage 3, North Dakota 2

Goals by Period	1	2	3	от	F
Alaska Anchorage	1	2	0	0	3
#18 North Dakota	0	0	2	0	2

1st period - 1, UAA, Backstrom, Nils/1 (Hunt, Trevor/2, Haddad Nick/2) 1:07. Bearleing - Backstrom Nils (UAA (trinning) 7:2

Haddad,Nick/2) 1:07. **Penalties** - Backstrom,Nils, UAA (tripping) 7:35; Backstrom,Nils, UAA (slashing) 13:56. **2nd period** - 2, UAA, Leinweber,Curtis/1 (Vidmar,Luka/3,

Tuton,Jarda 2), 6:58. 3, UAA, Wiles,Sean/1 (Crowder,Paul/8, Grant,Tommy/4) 13:01. **Penalties** - Ryan Martens, UND (tripping) 3:09; Brad Miller, UND (hooking) 8:23; Lafranchise,Kane, UAA (checking from behind) 14:33; Clark,Kevin, UAA (slashing) 17:01; Parkinson,Craig, UAA (delay of game) 18:30.

3rd period - 4, UND, Ryan Duncan/4 (Chay Genoway/4, Chris VandeVelde/4) 17:56 (pp). 5, UND, Brett Hextall/3 (Chay Genoway/5, Brad Miller/4) 19:17. **Penalties** - Portwood, Jade, UAA (game misconduct) 3:17; Portwood, Jade, UAA (checking from behind) 3:17; Brad Malone, UND (holding) 8:49; Ben Blood, UND (boarding) 15:17;

Hunt,Trevor, UAA (charging) 17:48. Shots on goal - UAA 9-4-5 18; UND 6-4-11 21.

Power plays - UAA 0 of 4; UND 1 of 7.

Penalties - UAA 8 (27 min); UND 4 (8 min).

Goalies - UAA, Olthuis, Jon 3-3-0 (60:00 minutes, 21 shots-19 saves); UND, Aaron Walski 0-3-0 (33:01, 12-9), Brad Eidsness (25:31, 6-6), EMPTY NET (01:28, 0-0).

A- 11772 **T-** 2:19

Three stars: 1. None 2. None 3. None Referee: Mason, Klosowski Linesmen: Mike Eslinger; Andy Carton Win- Olthuis, Jon (3-3-0). Loss- Aaron Walski (0-3-0).

		LINEUP		
Duncan		VandeVelde		Hextall
Kozek		Zajac		Watkins
Gregoire		Trupp		Frattin
Malone		Martens		Toews
	LaPoint		Genoway	
	Jones		Marto	
	Blood		Miller	
		Walski		

Eidsness

~ Game 10 ~
Nov. 15, 2008
Grand Forks, N.D. (Ralph Engelstad Arena)
North Dakota 3, Alaska Anchorage 1

Goals by Period	1	2	3	ОТ	F
Alaska Anchorage	0	1	0	-	1
#18 North Dakota	0	0	2	-	2

1st period - 1, UND, Matt Frattin/1 (Jason Gregoire/2, David Toews/2) 12:47 (pp). Penalties - Brad Malone, UND (slashing) 1:51; Grant, Tommy, UAA (holding the stick) 2:35; Matt Watkins, UND (unsportsmanlike conduct) 2:35: Lunden Josh, UAA (unsportsmanlike conduct) 2:35; Haddad, Nick, UAA (roughing) 5:43; Brad Miller, UND (roughing) 5:43; Vidmar,Luka, UAA (roughing) 5:43; Brad Malone, UND (roughing) 5:43; Lovdahl, Shane, UAA (roughing) 5:43; Matt Frattin, UND (roughing) 5:43; Clark, Kevin, UAA (high sticking) 5:43; Bales, Brian, UAA (tripping) 8:12; Brett Hextall, UND (roughing) 9:29; Grant, Tommy, UAA (holding) 12:38; Matt Frattin, UND (tripping) 14:28; Chris VandeVelde, UND (high sticking) 19:01. 2nd period - 2, UAA, Lafranchise, Kane/1 (Clark, Kevin/8, Vidmar,Luka/4) 11:06. Penalties - Backstrom,Nils, UAA (holding) 4:00; Grant, Tommy, UAA (cross-checking) 6:33; David Toews, UND (tripping) 9:02; Wiles, Sean, UAA (slashing) 12:53. 3rd period - 3, UND, Brett Hextall/4 (Brad Miller/5, Ryan Duncan/5) 10:29 (pp). 4, UND, Brad Malone/1 12:31 (sh). Penalties - Jake Marto, UND (roughing) 3:59; Lunden, Josh, UAA (roughing) 3:59; Clark, Kevin, UAA (tripping) 10:11; Derrick LaPoint, UND (tripping) 10:49; Mario Lamoureux, UND (hooking) 14:45; Chay Genoway, UND (crosschecking) 19:26; Parkinson, Craig, UAA (diving) 19:26; Grant, Tommy, UAA (hooking) 19:49.

Shots on goal - UAA 9-10-5 24; UND 8-11-8 27.

Power plays - UAA 0 of 7; UND 2 of 9. Penalties - UAA 15 (30 min): UND 13 (26 min).

Goalies - UAA, Christianson,Bryce 3-1-2 (58:22 minutes, 27 shots-24 saves), EMPTY NET (01:38, 0-0); UND, Brad Eidsness 4-3-0 (59:48, 24-23), EMPTY NET (00:12, 0-0). A - 11865 T- 2:25

Three stars: 1. None 2. None 3. None

Referee: Mason, Klosowski Linesmen: Mike Eslinger; Andy Carton Win- Brad Eidsness (4-3-0). Loss- Christianson, Bryce (3-1-2).

		LINEUP		
Duncan		VandeVelde		Hextall
Watkins		Zajac		Toews
Gregoire		Malone		Frattin
Davidson		Lamoureux		Martens
	LaPoint		Genoway	
	Jones		Marto	
	Blood		Miller	
		Eidsness		
		Walski		

~ Game 11 ~	
Nov. 21, 2008	
Duluth, Minn. (DECC)	
North Dakota 2, Minnesota Duluth 2 ot	

Goals by Period	1	2	3	от	F
#20 North Dakota	1	0	1	-	2
Minnesota Duluth	1	0	1	-	2

1st period - 1, UND, Matt Frattin/2 (Ryan Duncan/6, Chay Genoway/6) 6:39 (pp). 2, UMD, MacGregor Sharp/6 (Justin Fontaine/8, Josh Meyers/5) 9:17 (pp). **Penalties** - Brad Miller, UND (slashing) 3:07; Michael Gergen, UMD (interference) 4:43; Trent Palm, UMD (holding) 4:43; Andrew Carroll, UMD (hooking) 7:07; Brett Hextall, UND (charging) 9:11; Jay Cascalenda, UMD (hooking) 10:38; Brad Malone, UND (elbowing) 14:52; Chris VandeVelde, UND (interference) 15:14.

2nd period - No scoring. Penalties - Trent Palm, UMD (hooking) 5:50; Andrew Kozek, UND (elbowing) 9:06; Chad Huttel, UMD (holding) 14:31.

3rd period - 3, UND, Jason Gregoire/4 (Brett Hextall/7, Chay Genoway/7) 4:26 (pp). 4, UMD, Josh Meyers/5 (MacGregor Sharp/8, Evan Oberg/8) 18:30 (pp). **Penalties** - Trent Palm, UMD (roughing) 1:30; Ben Blood, UND (roughing) 1:30; Drew Akins, UMD (roughing) 1:30; Darcy Zajac, UND (roughing) 1:30; Andrew Carroll, UMD (roughing) 1:30; Andrew Kozek, UND (roughing) 1:30; Matt Greer, UMD (roughing) 1:30; Matt Watkins, UND (roughing) 1:30; Matt Greer, UMD (tripping) 1:30; Andrew Kozek, UND (hitting after whistle) 1:30; Travis Oleksuk, UMD (slashing) 2:53; Jack Connolly, UMD (checking from behind) 9:46; Jack Connolly, UMD (game misconduct) 9:46; Jake Marto, UND (roughing) 9:46; Derrick LaPoint, UND (tripping) 10:15; Evan Oberg, UMD (tripping) 14:57; Brett Hextall, UND (tripping) 15:49; Chris VandeVelde, UND (tripping) 16:39.

OT period - No scoring. Penalties - None.

Shots on goal - UND 12-5-15-1 33; UMD 10-12-10-3 35.

Power plays - UND 2 of 9; UMD 2 of 8.

Penalties - UND 14 (28 min); UMD 15 (41 min)

Goalies - UND, Brad Eidsness (65:00 minutes, 35 shots-33 saves); UMD, Alex Stalock (65:00, 33-31).

A- 4680 **T-** 2:45

Three stars: 1. None 2. None 3. None Referee: M Hunt/D Shepherd Linesmen: Tony Czech; Jonathan Morrison

North Dakota- Brad Eidsness (4-3-1). Minnesota Duluth- Alex Stalock (4-4-4).

		LINEUP		
Duncan		VandeVelde		Hextall
Kozek		Zajac		Watkins
Gregoire		Trupp		Frattin
Lamoureux		Malone		Toews
	LaPoint		Genoway	
	Jones		Marto	
	Blood		Miller	
		Eidsness		
		Walski		

~ Game 12 ~
Nov. 22, 2008
Duluth, Minn. (DECC)
Minnesota Duluth 3, North Dakota 1

Goals by Period	1	2	3	от	F
#20 North Dakota	0	0	1	-	1
Minnesota Duluth	1	1	1	-	3

1st period - 1, UMD, Michael Gergen/3 (Trent Palm/2, Jack Connolly/7) 6:27 (pp), Penalties - Matt Frattin, UND (interference) :50; Josh Meyers, UMD (tripping) 2:05; Evan Trupp, UND (hooking) 4:56; Matt Greer, UMD (interference) 6:45; Jordan Fulton, UMD (slashing) 8:46; Brett Hextall, UND (checking from behind) 12:15; Chay Genoway, UND (roughing) 14:33; Mike Connolly, UMD (roughing) 14:33; Mike Connolly, UMD (interference) 14:33; Brad Malone, UND (cross-checking) 14:33; MacGregor Sharp, UMD (roughing) 14:33; Brett Hextall, UND (roughing) 14:33; Andrew Kozek, UND (charging) 18:34; Michael Gergen, UMD (interference) 19:34. 2nd period - 2, UMD, Jordan Fulton/3 (Justin Fontaine/9, Jack Connolly/8) 18:37. **Penalties** - Evan Oberg, UMD (hooking) 2:44; Nick Kemp, UMD (roughing) 10:24; Brad Malone, UND (roughing) 10:24; Evan Oberg, UMD (roughing) 13:08; Brad Miller, UND (slashing the goalie) 13:08; Trent Palm, UMD (hooking) 14:08; Chay Genoway, UND (hooking) 19:16.

3rd period - 3, UMD, MacGregor Sharp/7 (Mike Connolly/7, Josh Meyers/6) :52 (pp). 4, UND, Brad Miller/3 (Chris VandeVelde/3, Chay Genoway/8) 12:32 (pp). Penalties - Michael Gergen, UMD (tripping) 2:46; Evan Oberg, UMD (slashing) 8:26; Trent Palm, UMD (holding) 11:25.

Shots on goal - UND 9-16-13 38; UMD 12-10-7 29.

Power plays - UND 1 of 9; UMD 2 of 5.

Penalties - UND 10 (20 min); UMD 14 (28 min).

Goalies - UND, Brad Eidsness 4-4-1 (59:12 minutes, 29 shots-26 saves), EMPTY NET (00:48, 0-0); UMD, Alex Stalock 5-4-4 (59:57, 38-37), EMPTY NET (00:03, 0-0).

A- 5037 T- 2:10

Three stars: 1. None 2. None 3. None

Referee: M Hunt/D Shepherd Linesmen: Tony Czech; Jonathan Morrison

Win- Alex Stalock (5-4-4). Loss- Brad Eidsness (4-4-1).

LINFUP

			LINEOT		
	Duncan		VandeVelde		Hextall
١	Natkins		Malone		Toews
(Gregoire		Trupp		Frattin
	Kozek		Zajac		Martens
		LaPoint		Genoway	
		Jones		Marto	
		Blood		Miller	
			Eidsness		
			Walski		

~ Game 13 ~ Nov. 28, 2008 Grand Forks, N.D. (Ralph Engelstad Arena) North Dakota 7, Cornell 3

Goals by Period	1	2	3	ОТ	F
#12 Cornell	2	0	1	-	3
North Dakota	2	1	4	-	7

1st period - 1, COR, Jillson, Locke/1 (Kennedy, Michael/1, Seminoff, Jared/3) 2:43. 2, UND, Matt Frattin/3 (Chay Genoway/9, Evan Trupp/3) 3:55. 3, COR, Greening, Colin/3 (Barlow, Evan/3, Nash, Riley/2) 6:28. 4, UND, Ryan Martens/3 (Matt Frattin/3, Jason Gregoire/3) 17:08 (pp). Penalties - Ryan Duncan, UND (interference) 10:03; Seminoff, Jared, COR (o-hooking) 16:33; Brad Miller, UND (interference) 17:26.

2nd period - 5, UND, Ryan Duncan/5 (Brad Miller/6, Chay Genoway/10) 6:07 (pp). **Penalties** - Roeszler, Tyler, COR (hooking) 3:21; Davenport, Taylor, COR (boarding) 5:15; Nash, Brendon, COR (holding) 5:42; Corey Fienhage, UND (high sticking) 10:44; Nash, Riley, COR (tripping) 12:03; Brett Hextall, UND (cross-checking) 17:00. 3rd period - 6, UND, Chay Genoway/1 (Chris VandeVelde/6):51. 7, COR, Nash, Riley/3 (Nash, Brendon/1, Krueger, Justin/1) 4:47. 8, UND, Matt Frattin/4 (Jason Gregoire/4, Chay Genoway/11) 7:17. 9 UND, Evan Trupp/1 (Jason Gregoire/5) 15:01. 10, UND, Matt Frattin/5 (Chay Genoway/12, Evan Trupp/4) 18:56 (pp). **Penalties** - Davenport, Taylor, COR (hooking) 2:09; Barlow, Evan, COR (roughing) 18:08. Shots on goal - COR 13-6-5 24; UND 11-10-15 36. Power plays - COR 0 of 4; UND 3 of 7.

Penalties - COR 7 (14 min); UND 4 (8 min).

Goalies - COR, Scrivens, Ben 4-1-2 (47:17 minutes, 26 shots-21 saves), Garman, Mike (12:43, 10-8); UND, Brad Eidsness 5-4-1 (60:00, 24-21).

A- 11363 **T-** 2:10

Three stars: 1. None 2. None 3. None

Referee: Beaurline, Shepherd Linesmen: Freeman; Novlesky Win- Brad Eidsness (5-4-1). Loss- Scrivens, Ben (4-1-2).

Kozek	
Duncan	
Gregoire	
amoureux	
	LaPoint
	Jones
	Marto

La

VandeVelde Genoway Miller Fienhage Watkins

Hextall

Frattin

Martens

Eidsness Walski

LINEUP

Malone

Trupp

Zajac

~ Game 14 ~ Nov. 29, 2008 Grand Forks, N.D. (Ralph Engelstad Arena) **Cornell 2, North Dakota 1**

Goals by Period	1	2	3	от	F
#12 Cornell	0	1	1	-	2
North Dakota	0	0	1	-	1

1st period - No scoring. Penalties - Andrew Kozek, UND (boarding) 5:44; Devin, Joe, COR (holding) 5:57; Evan Trupp, UND (tripping) 12:54; Gallagher, Blake, COR (tripping) 16:11; Davenport, Taylor, COR (cross-checking) 17:45.

2nd period - 1, COR, Kennedy, Michael/3 (Seminoff, Jared/4) 15:07 (sh). Penalties - Nicholls, Dan, COR (charging) 8:47; Darcy Zajac, UND (interference) 12:34; Devin, Joe, COR (elbowing) 14:18. 3rd period - 2, UND, Brett Hextall/5 (Brad Miller/7, Chay Genoway/13) 14:37 (pp). 3, COR, Greening, Colin/4 (Barlow, Evan/4, Nash, Brendon/2) 16:37 (pp). Penalties - Krueger, Justin, COR (interference) 3:19; Devin, Joe, COR (slashing) 11:12; Kennedy, Patrick, COR (hooking) 12:40; Zach Jones, UND (interference) 15:05. Shots on goal - COR 9-11-10 30; UND 7-6-10 23.

Power plays - COR 1 of 4; UND 1 of 8.

Penalties - COR 8 (16 min); UND 4 (8 min).

Goalies - COR, Scrivens, Ben 5-1-2 (60:00 minutes, 23 shots-22 saves); UND, Brad Eidsness 5-5-1 (58:45, 30-28), EMPTY NET (01:15, 0-0).

A- 11450 T- 2:15 pm

Three stars: 1. None 2. None 3. None

Referee: Beaurline, Shepherd Linesmen: Freeman, Novlesky Win- Scrivens, Ben (5-1-2). Loss- Brad Eidsness (5-5-1).

Duncan Gregoire		LINEUP VandeVelde Trupp		Martens Frattin
Kozek		Zajac		Toews
Watkins		Malone		Hextall
	LaPoint		Genoway	
	Jones		Marto	
	Blood		Miller	
		Eidsness Walski Harrington		

~ Game 15 ~ Dec. 5, 2008 Cambridge, Mass. (Bright Hockey Center) North Dakota 10, Harvard 1

Goals by Period	1	2	3	от	F
North Dakota	2	4	4	-	10
Harvard	0	1	0	-	1

1st period - 1 UND Brad Malone/2 7:15 2 UND Brad Miller/4 (Matt Watkins/3, Darcy Zajac/3) 8:17, Penalties - Biega, Michael, HARV (hooking) 2:28; Brad Malone, UND (holding) 11:46; Coskren, Nick, HARV (interference) 18:31.

2nd period - 3, UND, Matt Watkins/2 (Ryan Martens/3, Brad Miller) 1:21. 4, UND, Andrew Kozek/3 (Brad Miller/7, Ryan Duncan/7) 3:23. 5, HARV, Huxley, Chris/1 (Biega, Michael/3, Del Mauro, Michael/1) 5:05. 6, UND, David Toews/1 (Ryan Martens/4, Andrew Kozek/2) 9:39. 7, UND, Matt Watkins/3 (Brad Miller/8, Chay Genoway/14) 19:33 (pp). Penalties - Brad Malone, UND (unsportsmanlike conduct) 5:35; Corey Fienhage, UND (roughing) 5:35; Rolecek, Steve, HARV (interference) 17:36

3rd period - 8, UND, Ryan Martens/4 (Darcy Zajac/4) 9:24. 9, UND, Matt Frattin/6 (Andrew Kozek/4, Ryan Martens) 14:26 (pp). 10, UND, Ryan Martens/5 (Corey Fienhage/1, Jake Marto/3) 15:32 (pp). 11 UND, Zach Jones/1 (Derrick LaPoint) 16:13 (pp). Penalties - Brad Miller, UND (tripping) 3:51; TEAM, HARV (too many players on ice) 10:09; Moriarty, Daniel, HARV (10-minute misconduct) 10:09; Michaud, Pier-Olivier, HARV (boarding) 13:15; Huxley, Chris, HARV (roughing) 14:06; Fraser, Jimmy, HARV (slashing) 14:53; Morin, Chad, HARV (cth elbowing) 14:53; Corey Fienhage, UND (10-minute misconduct) 16:31; Brent Davidson, UND (10-minute misconduct) 16:31; Corey Fienhage, UND (roughing) 16:31; Morin, Chad, HARV (high sticking) 16:31; Brad Malone, UND (cross-checking) 16:31; Morin, Chad, HARV (roughing) 16:31; Morin, Chad, HARV (10-minute misconduct) 16:31; Rogers, Doug, HARV (10-minute misconduct) 16:31; Biega, Alex, HARV (boarding) 16:51; Zach Jones, UND (interference) 19:43.

Shots on goal - UND 11-12-14 37; HARV 7-21-12 40. Power plays - UND 4 of 9; HARV 0 of 5.

Penalties - UND 9 (34 min); HARV 14 (52 min). Goalies - UND. Brad Eidsness 6-5-1 (60:00 minutes, 40 shots-39 saves); HARV, Riley, John (04:05, 3-2), Hoyle, Matt 4-5-2 (39:58, 23-17), Carroll, Ryan (15:53, 11-8), EMPTY NET (00:04, 0-0). A- 2109 T- 2:16

Three stars: 1. Matt Watkins 2. Ryan Martens 3. Brad Eidsness Referee: Peter Feola Linesmen: Tim Kotyra; Andy Petrus Win- Brad Eidsness (6-5-1). Loss- Hoyle, Matt (4-5-2).

		LINEUP		
Duncan		VandeVelde		Kozek
Watkins		Zajac		Martens
Gregoire		Toews		Frattin
Davidson		Malone		Hextall
	LaPoint		Genoway	
	Jones		Miller	
	Marto		Fienhage	
		Eidsness		
		Walski		

	~ Game 16 ~
	Dec. 6, 2008
Cambridge	, Mass. (Bright Hockey Center)
North	Dakota 4, Harvard 3

Goals by Period	1	2	3	от	F
North Dakota	2	0	2	-	4
Harvard	1	1	1	-	3

1st period - 1, HARV, Killorn, Alex/3 (Biega, Michael/4, Biega, Alex/4) 2:07 (pp). 2, UND, Ryan Duncan/6 (Brad Miller/11) 6:59 (pp). 3, UND, Chay Genoway/2 (Ryan Duncan/8, Chris VandeVelde/7) 7:53 (pp). Penalties - Chris VandeVelde, UND (tripping) :33; Brad Malone, UND (hitting from behind) 1:50; Rogers, Doug, HARV (boarding) 5:08; Michaud, Pier-Olivier, HARV (high sticking) 5:53; Morin, Chad, HARV (hooking) 7:37; Corey Fienhage, UND (hitting from behind) 9:21; Brad Malone, UND (hitting after whistle) 11:38; Chris VandeVelde, UND (game misconduct) 13:15; Chris VandeVelde, UND (hitting from behind) 13:15.

2nd period - 4, HARV, Del Mauro, Michael/2 (Morin, Chad/1, Moriarty, Daniel/2) 9:54. Penalties - Killorn, Alex, HARV (high sticking) 2:24; Brett Hextall, UND (interference) 16:01; Brett Hextall, UND (contact to the head) 19:52. 3rd period - 5, HARV, Moriarty, Daniel/2 (Michaud, Pier-Olivier/4,

Biega, Michael/5) :08 (pp). 6, UND, David Toews/2 (Ryan Martens/6, Jake Marto/2) 6:03 (pp). 7, UND, Matt Frattin/7 (Brad Malone/1, David Toews/3) 7:33. Penalties - TEAM, UND (too many players on ice) 1:20; Fraser, Jimmy, HARV (boarding) 5:44.

Shots on goal - UND 8-6-12 26; HARV 14-10-12 36.

Power plays - UND 3 of 5; HARV 2 of 8.

Penalties - UND 9 (29 min); HARV 5 (10 min).

Goalies - UND, Brad Eidsness 7-5-1 (59:57 minutes, 36 shots-33 saves), EMPTY NET (00:03, 0-0); HARV, Hoyle, Matt 4-6-2 (59:17, 26-22), EMPTY NET (00:43, 0-0). A- 2167 T- 2:10

Three stars: 1. Matt Frattin 2. Moriarty, Daniel 3. David Toews Referee: Alex Dell Linesmen: Bob Ritchie; Glen Cooke Win- Brad Eidsness (7-5-1). Loss- Hoyle, Matt (4-6-2).

		LINEUP		
Duncan		VandeVelde		Kozek
Watkins		Zajac		Martens
Gregoire		Toews		Frattin
Davidson		Malone		Hextall
	LaPoint		Genoway	
	Jones		Miller	
	Marto		Fienhage	
		Eidsness	5	
		Walski		



~ Game 17 ~ Dec. 12, 2008 Grand Forks, N.D. (Ralph Engelstad Arena) North Dakota 3, St. Cloud State 2

Goals by Period	1	2	3	от	F
#17 St. Cloud State	1	0	1	-	2
North Dakota	1	0	2	-	3

1st period - 1, UND, Ryan Martens/6 (Darcy Zajac/5) 5:04. 2, SCSU, Jared Festler/6 (Sam Zabkowicz/5, Jordy Christian/3) 12:40. Penalties - Brad Malone, UND (tripping) 1:36; Chris Hepp, SCSU (crosschecking) 6:39; Matt Watkins, UND (holding) 10:17; Andrew Kozek, UND (boarding) 18:54.

2nd period - No scoring. Penalties - Matt Watkins, UND (interference) 5:13; John Swanson, SCSU (interference) 5:27.

3rd period - 3, UND, Ryan Martens/7 (Darcy Zajac/6) 5:25. 4, UND, Mario Lamoureux/1 (Brett Hextall/3, Brad Malone/2) 12:35, 5, SCSU. Sam Zabkowicz/1 (Garrett Raboin/10, Nick Oslund/2) 19:59. Penalties - Nick Oslund, SCSU (contact to the head) 2:06.

Shots on goal - SCSU 8-17-10 35; UND 11-18-17 46. Power plays - SCSU 0 of 4; UND 0 of 3.

Penalties - SCSU 3 (6 min); UND 4 (8 min).

Goalies - SCSU, Jase Weslosky 8-6-0 (52:31 minutes, 43 shots-40 saves), Dan Dunn (05:51, 3-3), EMPTY NET (01:38, 0-0); UND, Brad Eidsness 8-5-1 (60:00, 35-33).

A- 11674 **T-** 2:13

Three stars: 1. None 2. None 3. None

Referee: Shepherd, Hunt Linesmen: Freeman, Novlesky Win- Brad Eidsness (8-5-1). Loss- Jase Weslosky (8-6-0).

		LINEUP		
Watkins		Zajac		Martens
Duncan		VandeVelde		Kozek
Lamoureux		Malone		Hextall
Gregoire		Toews		Frattin
	LaPoint		Genoway	
	Jones		Marto	
	Blood		Miller	
		Eidsness		
		Walski		
		Harrington		

~ Game 18 ~ Dec. 13, 2008 Grand Forks, N.D. (Ralph Engelstad Arena) North Dakota 7, St. Cloud State 4

Goals by Period	1	2	3	ОТ	F	
#17 St. Cloud State	2	1	1	-	4	
North Dakota	4	1	2	-	7	

1st period - 1, UND, Ryan Duncan/7 (Andrew Kozek/4, Chay Genoway/15) 1:08. 2, SCSU, Garrett Raboin/6 (John Swanson/8, Aaron Marvin/8) 3:05. 3, UND, Jake Marto/1 (Brett Hextall/4, Brad Malone/3) 3:57. 4, UND, Chris VandeVelde/4 (Jake Marto/3, Brad Miller/12) 5:00 (pp). 5, UND, Darcy Zajac/2 (Matt Watkins/4, Ryan Martens/7) 11:33. 6, SCSU, Travis Novak/3 (Aaron Marvin/9) 17:08. Penalties - Nick Oslund, SCSU (tripping) 4:47; Darcy Zajac, UND (high sticking) 8:28; Andrew Kozek, UND (elbowing) 13:41. 2nd period - 7, SCSU, Brent Borgen/2 (Michael Olson/4, Sam Zabkowicz/6) 15:51.8, UND, Brett Hextall/6 (Chay Genoway/16, Brad Miller/13) 19:55 (pp). **Penalties** - Matt Frattin, UND (hooking) 3:27; Garrett Roe, SCSU (high sticking) 4:31; Nicholas Rioux, SCSU (hooking) 8:53; Nicholas Rioux, SCSU (holding) 18:21; Garrett Raboin, SCSU (hooking) 18:56.

3rd period - 9, SCSU, Ryan Lasch/3 (John Swanson/9, Garrett Raboin/11) 5:17 (pp). 10, UND, David Toews/3 (Jason Gregoire/6, Brad Miller/14) 5:59. 11, UND, Derrick LaPoint/1 19:59 (empty net). Penalties - Chris VandeVelde, UND (hooking) 4:12; Nicholas Rioux, SCSU (hooking) 9:25; Mario Lamoureux, UND (cross-checking) 13:10; Jason Gregoire, UND (interference) 15:43.

Shots on goal - SCSU 7-6-10 23; UND 15-8-4 27.

Power plays - SCSU 1 of 6; UND 2 of 6.

Penalties - SCSU 6 (12 min); UND 6 (12 min).

Goalies - SCSU, Jase Weslosky 8-7-0 (19:57 minutes, 15 shots-11 saves), Dan Dunn (39:09, 11-9), EMPTY NET (00:54, 0-0); UND, Brad Eidsness 9-5-1 (59:39, 23-19), EMPTY NET (00:21, 0-0). A- 11757 T- 2:10

Three stars: 1. None 2. None 3. None

Referee: Shepherd, Hunt Linesmen: Freeman, Novelesky Win- Brad Eidsness (9-5-1). Loss- Jase Weslosky (8-7-0).

		LINEUP		
Watkins		Zajac		Martens
Duncan		VandeVelde		Kozek
Lamoureux		Malone		Hextall
Gregoire		Toews		Frattin
	LaPoint		Genoway	
	Jones		Marto	
	Blood		Miller	
		Eidsness		
		Walski		
		Harrington		

~ Game 19 ~ Dec. 27, 2008 (Great Lakes Invitational) Detroit, Mich. (Joe Louis Arena) Michigan State 2, North Dakota 1					
Goals by Period	1	2	3	от	F
North Dakota	0	0	1	-	1
Michigan State	1	1	0	-	2
1st period - 1, MICHST, Matt Schepke/8 (Corey Tropp/6, Joey Shean/1) 7:14 (pp). Penalties - Brad Malone, UND (kneeing) 2:28; Andrew Conboy, MICHST (charging) 4:10; Andrew Kozek, UND (interference) 6:48; Jay Sprague, MICHST (interference) 8:19; Brett Hextall, UND (holding the stick) 8:19; Brett Hextall, UND (slashing) 8:19; Andrew Conboy, MICHST (charging) 9:16. 2nd period - 2, MICHST, Matt Schepke/8 (Corey Tropp/7) 1:39.					

2r Penalties - Andrew Rowe, MICHST (hooking) 8:41; Jason Gregoire, UND (interference) 9:32.

3rd period - 3, UND, Matt Frattin/8 (Chay Genoway/17, Brad Miller/15) 16:35 (pp). Penalties - Matt Schepke, MICHST (tripping) :23; Joe Finley, UND (tripping) 5:10; Chay Genoway, UND (hooking) 5:50; Derrick LaPoint, UND (o-holding) 13:35; Jay Sprague, MICHST (slashing) 14:42.

Shots on goal - UND 11-16-12 39; MICHST 11-11-8 30. Power plays - UND 1 of 5; MICHST 1 of 7.

Penalties - UND 8 (16 min); MICHST 6 (12 min). Goalies - UND, Brad Eidsness 9-6-1 (58:48 minutes, 30 shots-28 saves), EMPTY NET (01:12, 0-0); MICHST, Jeff Lerg (60:00, 39-38). A- 13017 T- 2:10

Three stars: 1. None 2. None 3. None Win- Jeff Lerg. Loss- Brad Eidsness (9-6-1).

	Juni Sen Leig		210511055 (5 0 1).		
5			LINEUP		
	Watkins		Zajac		Martens
	Duncan		VandeVelde		Kozek
	Gregoire		Toews		Frattin
	Trupp		Malone		Hextall
		LaPoint		Genoway	
		Jones		Marto	
		Finley		Miller	
			Eidsness		
			Walski		

~ Game 20 ~ Dec. 28, 2008 (Great Lakes Invitational) Detroit, Mich. (Joe Louis Arena) Michigan Tech 2, North Dakota 1

Goals by Period	1	2	3	от	F
North Dakota	0	0	1	-	1
Michigan Tech	0	1	1	-	2

1st period - No scoring. Penalties - Matt Watkins, UND (high sticking) 6:29; Schwarz, John, MTU (cross-checking) 6:29; Baker, Jordan, MTU (goaltender interference) 11:14; Jason Gregoire, UND (checking from behind) 15:15.

2nd period - 1, MTU, Angelow, Ryan/1 (Bunger, Ryan/1) 17:18 Penalties - Brad Malone, UND (tripping) :34; Bunger, Ryan, MTU (slashing) 3:05; Doriott, Ricky, MTU (cross-checking) 4:47; Matt Watkins, UND (goaltender interference) 7:45.

3rd period - 2, UND, Evan Trupp/2 (Brett Hextall/5, Chris VandeVelde/8) 8:14. 3, MTU, Baker, Jordan/9 (Olson, Brett/7, Lord, Alex/2) 14:02. Penalties - Kinrade, Geoff, MTU (o-hooking) 8:37; Olson, Brett, MTU (tripping) 11:40; Baker, Jordan, MTU (charging the goalie) 15:12.

Shots on goal - UND 8-10-12 30; MTU 3-8-9 20.

Power plays - UND 0 of 6; MTU 0 of 3. Penalties - UND 4 (8 min); MTU 7 (14 min).

Goalies - UND, Brad Eidsness 10-6-1 (58:51 minutes, 20 shots-18 saves), EMPTY NET (01:09, 0-0); MTU, Nolan, Rob 2-10-1 (60:00, 30-29).

A- 12634 **T-** 2:13

Three stars: 1. None 2. None 3. None

Referee: Aaron/Hill Linesmen: Paul Tunison: Eric Froberg Win- Nolan, Rob (2-10-1). Loss- Brad Eidsness (9-7-1).

		LINEUP		
Gregoire		Duncan		Frattin
Watkins		Zajac		Martens
Davidson		Malone		Kozek
Trupp		VandeVelde		Hextall
	LaPoint		Genoway	
	Finley		Miller	
	Jones		Marto	
		Eidsness		
		Walski		

~ Game 21 ~ Jan. 2, 2009 Bemidji, Minn. (John S. Glas Fieldhouse) North Dakota 4, Bemidji State 3

Goals by Period	1	2	3	от	F
North Dakota	2	2	0	-	4
Bemidji State	3	0	0	-	3

1st period - 1, UND, Chris VandeVelde/5 (Evan Trupp/5, Matt Frattin/4) 1:41. 2. BSU, Matt Read/6 (Tyler Scofield/5, Matt Francis/3) 5:51. 3, BSU, Ryan Cramer/1 (Shea Walters/4, Ben Kinne/3) 6:26. 4, UND, Evan Trupp/3 (Chris VandeVelde/9, Matt Frattin/5) 13:51.5, BSU, Tyler Scofield/7 (Matt Read/9) 18:22. Penalties - Tyler Scofield, BSU (tripping) 8:08; Cody Bostock, BSU (hitting after whistle) 14:11; Brad Miller, UND (hitting after whistle) 14:11.

2nd period - 6, UND, Brett Hextall/7 (Brad Malone/4, Andrew Kozek/5) 3:00. 7, UND, Ryan Martens/8 (Jason Gregoire/7, Evan Trupp/6) 7:11 (pp). **Penalties** - TEAM, BSU (too many players on ice) 3:45; Chris Peluso, BSU (interference) 6:40; Graham McManamin, BSU (checking) 7:58; Chris VandeVelde, UND (diving) 7:58; Chris Peluso, BSU (slashing) 9:11; Cody Bostock, BSU (hooking) 17:09 3rd period - No scoring. Penalties - Brad Malone, UND (checking) 19:49

Shots on goal - UND 20-19-1 40; BSU 9-6-10 25.

Power plays - UND 1 of 5; BSU 0 of 1.

Penalties - UND 3 (6 min); BSU 7 (14 min). Goalies - UND, Brad Eidsness 10-7-1 (60:00 minutes, 25 shots-22 saves); BSU, Matt Dalton 8-6-0 (58:44, 40-36), EMPTY NET (01:16, 0-0). A- 2414 T- 2:18

Three stars: 1. Evan Trupp 2. Chris VandeVelde 3. Matt Read Referee: Brett Mason Linesmen: Tom Lund; Matt Ulwelling Win- Brad Eidsness (10-7-1). Loss- Matt Dalton (8-6-0).

		LINEUP		
Gregoire		Duncan		Miller
Watkins		Zajac		Martens
Trupp		VandeVelde		Frattin
Kozek		Malone		Hextall
	Finley		Genoway	
	Jones		Marto	
	Blood		LaPoint	
		Eidsness		
		Walski		

~ Game 22 ~ Jan. 3, 2009 Grand Forks, N.D. (Ralph Engelstad Arena)

North Dakota 4, Bemidji State 3 ot

Goals by Period	1	2	3	от	F
Bemidji State	2	0	1	0	3
North Dakota	1	1	1	1	4

1st period - 1, BSU, Brad Hunt/4 (Tyler Scofield/6, Matt Read/10) :27. 2, BSU, Matt Francis/5 (Matt Read/11) 5:07. 3, UND, Chris VandeVelde/6 (Brad Miller/16, Jake Marto/4) 6:54 (pp). Penalties - Jamie MacQueen, BSU (slashing) 6:05; Darcy Findlay, BSU (tripping) 11:00; Chris Peluso, BSU (tripping) 11:37; Travis Winter, BSU (holding the stick) 13:00; Matt Frattin, UND (contact to the head) 13:00; Jason Gregoire, UND (high sticking) 17:31.

2nd period - 4, UND, Chris VandeVelde/7 (Darcy Zajac/7, Matt Watkins/5) 14:28. Penalties - Darcy Findlay, BSU (interference) 3:52; Brad Miller, UND (interference) 4:36; Darcy Zajac, UND (interference) 11:47; Brandon Marino, BSU (boarding) 15:39; Matt Frattin, UND (high sticking) 18:52.

3rd period - 5, UND, Jason Gregoire/5 (Chay Genoway/18) 9:55 (sh). 6, BSU, Tyler Scofield/8 (Chris Peluso/6, Cody Bostock/6) 10:44 (pp). Penalties - Chris McKelvie, BSU (interference) 6:12; Joe Finley, UND (tripping) 8:56; Brad Hunt, BSU (checking from behind) 19:01.

OT - 7, UND, Brett Hextall/8 (Brad Miller/17, Chay Genoway/19) :31 (pp). Penalties - Graham McManamin, BSU (roughing) :31; Graham McManamin, BSU (roughing) :31; Matt Watkins, UND (roughing) :31; Matt Watkins, UND (roughing) :31; Graham McManamin, BSU (10-minute misconduct) :31; Matt Watkins, UND (10-minute misconduct) :31. Shots on goal - BSU 6-4-10-0 20; UND 17-14-8-1 40. Power plays - BSU 1 of 5; UND 2 of 7.

Penalties - BSU 11 (30 min); UND 9 (26 min).

Goalies - BSU, Orlando Alamano 0-4-0 (60:27 minutes, 40 shots-36 saves), EMPTY NET (00:04, 0-0); UND, Brad Eidsness 11-7-1 (60:24, 20-17), EMPTY NET (00:07, 0-0).

A- 11394 T- 2:20 Referees: Klosowski, Mason Linesmen: Ulwelling, Lund

Win- Brad	Eidsness (11-7-1).	Loss- Orlando	Alamano (0-4-0).
		LINEUP	

		LINEUF		
Trupp		VandeVelde		Frattin
Gregoire		Duncan		Miller
Watkins		Zajac		Martens
Hextall		Malone		Toews
	Finley		Genoway	
	Blood		LaPoint	
	Jones		Marto	
		Eidsness		
		Walski		

~ Game 23 ~ Jan. 9, 2009 Grand Forks, N.D. (Ralph Engelstad Arena) North Dakota 6, Minnesota 3

Goals by Period	1	2	3	от	F
#3 Minnesota	0	1	2	-	3
North Dakota	0	4	2	-	6

1st period - No scoring. Penalties - Brett Hextall, UND (hitting after whistle) 12:05; Ryan Flynn, MINN (cross-checking) 12:05; Sam Lofquist, MINN (high sticking) 16:38; Brad Malone, UND (cross-checking) 20:00.

2nd period - 1, UND, Evan Trupp/4 1:17 (sh). 2, UND, Jason Gregoire/6 (Evan Trupp/7, Matt Frattin/6) 5:13 (pp). 3, MINN, Ryan Stoa/12 (Sam Lofquist/2, Cade Fairchild/12) 7:41. 4, UND, Ryan Duncan/8 (Jason Gregoire/6, Brett Hextall/6) 11:25. 5, UND, Jason Gregoire/7 17:29. Penalties - R.J. Anderson, MINN (hooking) 3:28; R.J. Anderson, MINN (holding) 8:21; Jake Marto, UND (high sticking) 14:11; Joe Finley, UND (unsportsmanlike conduct) 17:29; Jay Barriball, MINN (cross-checking) 17:29; Jay Barriball, MINN (10-minute misconduct) 17:29.

3rd period - 6, MINN, Ryan Stoa/13 (Cade Fairchild/13, Jordan Schroeder/15) 4:29, 7, UND, Andrew Kozek/4 (Chris VandeVelde/10) 8:46. 8, UND, Ryan Martens/9 (Joe Finley/2, Darcy Zajac/8) 9:48. 9, MINN, Jordan Schroeder/8 (Jay Barriball/11, Ryan Stoa/13)

12:24. **Penalties** - Chris VandeVelde, UND (hooking) 5:38, Jordan Schroeder, MINN (roughing) 18:05; Chay Genoway, UND (roughing) 18:05; Cade Fairchild, MINN (roughing) 18:05; Cade Fairchild, MINN (roughing) 18:05; Darcy Zajac, UND (roughing) 18:05; Parcy Zajac, UND (roughing) 18:05; Brett Hextall, UND (roughing) 18:05; Ryan Stoa, MINN (roughing) 18:05; Brett Hextall, UND (roughing) 18:05; Ryan Stoa, MINN (roughing) 18:05; RJ. Anderson, MINN (roughing) 18:17; Andrew Kozek, UND (unsportsmanlike conduct) 18:17. **Shots on goal** - MINN 2-10-12 24; UND 18-19-8 45.

Power plays - MINN 0 of 3; UND 1 of 4.

Penalties - MINN 13 (34 min): UND 10 (20 min).

Goalies - MINN, Alex Kangas 10-4-5 (49:48 minutes, 40 shots-34 saves), Kent Patterson (10:12, 5-5); UND, Brad Eidsness 12-7-1 (59:27, 24-21), EMPTY NET (00:33, 0-0).

A-11764 T-2:23

Three stars: 1. None 2. None 3. None

Referee: Derek Shepherd Linesmen: Marco Hunt; Matt Ulwelling Win-Brad Eidsness (12-7-1). Loss-Alex Kangas (10-4-5).

Gregoire Trupp Watkins Kozek	Finley LaPoint Jones	LINEUP Duncan VandeVelde Zajac Malone Eidsness Walski	Genoway Marto Miller	Hextall Frattin Martens Toews

~ Game 24 ~ Jan. 10, 2009 Grand Forks, N.D. (Ralph Engelstad Arena) North Dakota 6, Minnesota 1

Goals by Period	1	2	3	от	F
#3 Minnesota	0	0	1	-	1
North Dakota	2	3	1	-	6

1st period - 1, UND, Chris VandeVelde/8 (Evan Trupp/8, Matt Frattin/7) 1:38. 2, UND, Ryan Duncan/9 (Brett Hextall/7, Joe Finley/3) 14:49. Penalties - Nick Larson, MINN (roughing) 2:12; Brad Malone, UND (roughing) 2:12; Jason Gregoire, UND (slashing) 3:39; Justin Bostrom, MINN (hooking) 8:46; Brad Malone, UND (roughing) 11:57; Brian Schack, MINN (roughing) 11:57; Brian Schack, MINN (instigating) 11:57.

2nd period - 3, UND, Andrew Kozek/5 (David Toews/4) 11:08. 4, UND, Jason Gregoire/8 (Brett Hextall/8, Chay Genoway/20) 12:11. 5, UND, David Toews/4 (Andrew Kozek/6, Brad Malone/5) 14:58. Penalties - None.

3rd period - 6, UND, Ryan Duncan/10 (Brad Miller/18, Chay Genoway/22) 6:12 (pp). 7, MINN, Cade Fairchild/4 (Ryan Flynn/7, Jordan Schroeder/16) 12:10. **Penalties** - Team, MINN (too many players on ice) 4:56; Jay Barriball, MINN (slashing) 6:02; Brett Hextall, UND (roughing) 6:02; Jay Barriball, MINN (10-minute misconduct) 6:02; Brett Hextall, UND (10-minute misconduct) 6:02; Jay Barriball, MINN (roughing) 6:02; Ryan Flynn, MINN (cross-checking) 8:11; Brian Schack, MINN (roughing) 9:41; Matt Frattin, UND (roughing) 9:41; Brian Schack, MINN (10-minute misconduct) 9:41; Matt Frattin, UND (10-minute misconduct) 9:41; Tony Lucia, MINN (roughing) 9:41; Brad Malone, UND (roughing) 9:41; Tony Lucia, MINN (roughing) 9:41; Brad Malone, UND (roughing) 9:41; Zach Jones, UND (10-minute misconduct) 9:41; Zach Jones, UND (10-minute Mozek, UND (hitting after whistle) 10:09; Andrew Kozek, UND (hooking) 16:43; Cade Fairchild, MINN (hooking) 17:28.

Shots on goal - MINN 6-7-12 25; UND 12-8-8 28.

Power plays - MINN 0 of 4; UND 1 of 6. Penalties - MINN 15 (46 min); UND 14 (52 min).

Goalies - MINN, Alex Kangas 10-5-5 (39:32 minutes, 20 shots-15 saves), Kent Patterson (20:00, 8-7), EMPTY NET (00:28, 0-0); UND, Brad Eidsness 13-7-1 (59:33, 25-24), EMPTY NET (00:27, 0-0). A-11838 T-2:25

Three stars: 1. None 2. None 3. None

Ģ

۱

Referees: Hunt, Shepherd Linesmen: Ulwelling, ,Novlesky Win-Brad Eidsness (13-7-1). Loss-Alex Kangas (10-5-5).

		LINEUP		
Gregoire		Duncan		Hextall
Trupp		VandeVelde		Frattin
Watkins		Zajac		Martens
Kozek		Malone		Toews
	Finley		Genoway	
	LaPoint		Marto	
	Jones		Miller	
		Eidsness		

Walski ~ Game 25 ~

Jan. 16, 2009
Houghton, Mich. (MacInnes Student Ice Arena)
North Dakota 3, Michigan Tech 3 ot

1 2 3

2 0 1 0 3

0 2

OT F

0 3

1

Goals by Period #17 North Dakota Michigan Tech

1st period - 1, UND, Jason Gregoire/9 (Ryan Martens/8, Chay Genoway/22) 15:57 (pp). 2, UND, Jake Martor/2 (Jason Gregoire/9, Evan Trupp/9) 19:01 (pp). **Penalties** - Jake Marto, UND (tripping) 8:35;Zach Jones, UND (boarding) 9:35; Baker, Jordan, MT (holding the stick) 10:21; Schwarz, John, MT (holding) 14:36; Bunger, Ryan, MT (tripping) 17:34; Schwarz, John, MT (tripping) 19:27; Chris Vande-

Velde, UND (interference) 19:57. 2nd period - 3, MT, Gagne, Alex/S (Cousens, Deron/4) 4:52. 4, MT, Olson, Brett/S (Royer, Bennett/3, Kinrade, Geoff/4) 8:37. Penalties -Dobson, Drew, MT (tripping) 9:15; MacLeod, Alex, MT (cross-checking) 12:19; MacLeod, Alex, MT (unsportsmanlike conduct) 12:19; Ryan Martens, UND (hitting after whistle) 12:19; Gagne, Alex, MT (hooking) 19:06.

3rd period - 5, UND, Joe Finley/6 (Mario Lamoureux/1, David Toews/5) 2:34. 6, MT, Rohn, Peter/2 (Baker, Jordan/6, Cousens, Deron/5) 4:07 (pp). Penalties - TEAM, UND (too many players on ice) 3:39; VanWagner, Mike, MT (roughing) 9:00; Brett Hextall, UND (roughing) 9:00; Chris VandeVelde, UND (roughing) 17:11; Bunger, Ryan, MT (roughing) 17:11; Bunger, Ryan, MT (roughing) 17:11. OT period - No scoring. Penalties - None.

Shots on goal - UND 15-6-18-2 41; MT 4-10-6-2 22.

Power plays - UND 2 of 8; MT 1 of 4. Penalties - UND 7 (14 min); MT 11 (22 min).

Goalies - UND, Brad Eidsness (65:00 minutes, 22 shots-19 saves); MT, Nolan, Rob (65:00, 41-38).

A-2784 T-2:27

Three stars: 1. None 2. None 3. None

Referees: Beaurline, Klosowski Linesmen: Moberg, Beirling North Dakota-Brad Eidsness (13-7-2). MT-Nolan, Rob (2-12-2).

		LINEUP		
Gregoire		Duncan		Hextall
Trupp		VandeVelde		Frattin
Watkins		Zajac		Martens
Lamoureux		Malone		Toews
	Finley		Genoway	
	LaPoint		Marto	
	Jones		Miller	
		Eidsness		
		Walski		

~ Game 26 ~ Jan. 17, 2009 Houghton, Mich. (MacInnes Student Ice Arena) North Dakota 5, Michigan Tech 0

2 3

1 3

0 0

OT F

5

0

Goals by Period	1
#17 North Dakota	1
Michigan Tech	0

1st period - 1, UND, Matt Frattin/9 (Ryan Duncan/9) 7:32. Penalties - Schwarz, John, MT (holding the stick) 3:03; Matt Frattin, UND (roughing) 10:05; Angelow, Ryan, MT (interference) 13:57. 2nd period - 2, UND, Jake Marto/3 (Brad Miller/19, Evan Trupp/10) 19:17 (pp). Penalties - Joe Finley, UND (interference) 6:11; Doriott, Ricky, MT (boarding) 17:54; MacLeod, Alex, MT (boarding) 19:51. 3rd period - 3, UND, Brent Davidson/2 (Brad Malone/6, David Toews/6) 7:24. 4, UND, Matt Frattin/10 (Brad Malone/7, Chay Genoway/23) 14:50. Penalties - Chay Genoway, UND (interference) 2:53; Rohn, Peter, MT (o-tripping) 8:53; Doriott, Ricky, MT (roughing) 12:57; Jason Gregoire, UND (Interference) 13:58; Dobson, Drew, MT (tripping) 16:04; Royer, Bennett, MT (unsportsmanlike conduct) 19:35; Reddick, Bryce, MT (roughing) 19:35; Jake Marto, UND (roughing) 19:35; Joe Finley, UND (cth roughing) 19:35; Joe Finley, UND (unsportsmanlike conduct) 19:35.

Shots on goal - UND 9-15-9 33; MT 4-5-5 14.

Power plays - UND 1 of 7; MT 0 of 4. Penalties - UND 7 (14 min): MT 9 (18 min).

Goalies - UND, Brad Eidsness 14-7-2 (60:00 minutes, 14 shots-14 saves); MT, Nolan, Rob 2-13-2 (60:00, 33-28).

A-2888 T-2:12

Three stars: 1. None 2. None 3. None

Referees: Klosowski, Beaurline Linesmen: Moberg, Beirling Win-Brad Eidsness (14-7-2). Loss-Nolan, Rob (2-13-2).

		LINEUP		
Gregoire		Duncan		Hextall
Trupp		VandeVelde		Frattin
Watkins		Zajac		Martens
Davidson		Malone		Toews
	Finley		Genoway	
	LaPoint		Marto	
	Jones		Miller	
		Eidsness		
		Walski		

~ Game 27 ~ Jan. 23, 2009 Grand Forks, N.D. (Ralph Engelstad Arena) North Dakota 8, Denver 3

Goals by Period	1	2	3	от	F
#4 Denver	1	2	0	-	3
#15 North Dakota	4	1	3	-	8

1st period - 1, UND, Chris VandeVelde/9 (Jake Marto/5, Ryan Duncan/10) 7:29 (pp). 2, UND, Ryan Martens/10 (Matt Watkins/6, Joe Finley/4) 8:35. 3, UND, Jake Marto/5 (Brad Malone/8, Evan Trupp/11) 11:52. 4, UND, Ryan Duncan/11 (De Finley/5, Matt Watkins/7) 13:37. 5, DU, Rhett Rakhshani/11 (Patrick Wiercioch/11, Tyler Ruegsegger/6) 19:57. **Penalties** - Jesse Martin, DU (unsportsmanlike conduct) 2:25; J.P. Testwuide, DU (hooking) 6:35; Brett Hextall, UND (slashing) 9:46; John Lee, DU (tripping) 14:07; Stephen Cunningham, DU (slashing) 20:00.

2nd period - 6, UND, Matt Watkins/4 (Darcy Zajac/9, Joe Finley/6) 10:41. 7, DU, Tyler Ruegsegger/9 (Rhett Rakhshani/12, Anthony Majani/22) 12:28 (pp), 8, DU, Luke Salazar/12 (Jesse Martin/10, Joe Colborne/15) 19:20. Penalties - Ryan Martens, UND (hooking) 2:39; Matt Watkins, UND (hooking) 6:02; Rhett Rakhshani, DU (slashing) 10:16; Ben Blood, UND (unsportsmanlike conduct) 10:16; Ryan Dun-can, UND (slashing) 12:13; Jake Marto, UND (high sticking) 12:28. 3rd period - 9, UND, David Toews/5 (Andrew Kozek/7) 2:19. 10, UND, Matt Frattin/11 (Evan Trupp/12, Chris VandeVelde/11) 8:20. 11, UND, Joe Finlev/2 (Rvan Duncan/11, Jake Marto/6) 11:18 (pp). **Penalties** -Matt Frattin, UND (hooking) 2:52; Dustin Jackson, DU (slashing) 5:06; John Lee, DU (roughing) 6:01; Chris VandeVelde, UND (roughing) 6:01; Rhett Rakhshani, DU (elbowing) 9:59; Anthony Maiani, DU (10-minute misconduct) 9:59: Dustin Jackson, DU (slashing) 9:59: Dustin Jackson, DU (10-minute misconduct) 9:59; Patrick Mullen, DU (roughing) 10:14; Brad Miller, UND (roughing) 10:14; J.P. Testwuide, DU (10-minute misconduct) 10:14; Chris VandeVelde, UND (10-minute misconduct) 10:14; Brandon Vossberg, DU (roughing) 10:14; Chris VandeVelde, UND (roughing) 10:14; Brandon Vossberg, DU (roughing) 10:14; Chris VandeVelde, UND (roughing) 10:14; Brett Hextall, UND (roughing) 10:14; J.P. Testwuide, DU (roughing) 10:14; J.P. Testwuide, DU (roughing) 10:14; Brett Hextall, UND (roughing) 10:14; J.P. Testwuide, DU (cross-checking) 10:14; Joe Colborne, DU (roughing) 18:29; Chay Genoway, UND (roughing) 18:29; Chris Nutini, DU (roughing) 18:29; Joe Finley, UND (roughing) 18:29; Brandon Vossberg, DU (roughing) 18:29; Darcy Zajac, UND (roughing) 18:29; Jesse Martin, DU (roughing) 18:29; Ryan Martens, UND (roughing) 18:29; Darcy Zajac, UND (cross-checking) 18:29. Shots on goal - DU 10-12-6 28; UND 14-7-9 30.

Power plays - DU 1 of 7; UND 2 of 8.

Penalties - DU 22 (68 min); UND 19 (46 min).

Goalies - DU 22 (co Init), OLD 12 (co Init), Saves), Lars Paulgaard (18:03, 9-8); UND, Brad Eidsness 15-7-2 (59:57, 28-25), EMPTY NET (00:03, 0-0).

A-11748 T-2:30

Three stars: 1. None 2. None 3. None Referees: Anderson, Campion Linesmen: Eslinger, Carton Win-Brad Eidsness (15-7-2). Loss-Marc Cheverie (15-7-2).

Gregoire Trupp Watkins		<u>LINEUP</u> Duncan VandeVelde Zajac		Hextall Frattin Martens
Kozek		Malone		Toews
	Finley		Genoway	
	LaPoint		Marto	
	Blood		Miller	
		Eidsness Walski		
		vvdISKI		



~ Game 28 ~ Jan. 24, 2009 Grand Forks, N.D. (Ralph Engelstad Arena) North Dakota 2, Denver 2 ot

Goals by Period	1	2	3	от	F
#4 Denver	1	1	0	0	2
#15 North Dakota	1	1	0	0	2

1st period - 1, UND, Matt Frattin/12 (Chris VandeVelde/12) 4:44. 2, DU, Anthony Majani/8 (Chris Nutini/2, Brandon Vossberg/2) 11:21. Penalties - Dustin Jackson, DU (hooking) 6:34; Mario Lamoureux, UND (unsportsmanlike conduct) 6:34; Brandon Vossberg, DU (hooking) 16:18.

2nd period - 3, UND, Evan Trupp/5 (Darcy Zajac/10, Derrick LaPoint/3) 16:52. 4, DU, Patrick Wiercioch/8 (Anthony Maiani/23, Rhett Rakhshani/13) 19:00 (pp). Penalties - Dustin Jackson, DU (hooking) 1:31; Joe Colborne, DU (roughing) 6:37; Chay Genoway, UND (roughing) 6:37; Tyler Ruegsegger, DU (hooking) 7:03; TEAM, DU (game misconduct) 9:30; TEAM, DU (unsportsmanlike conduct) 9:30; Brett Hextall, UND (cross-checking) 14:49; Chay Genoway, UND (interference) 18:27.

3rd period - No scoring. Penalties - Joe Finley, UND (interference) 1:56; Matt Frattin, UND (roughing) 5:58; Ryan Duncan, UND (tripping) 8:51.

OT period - No scoring. Penalties - None. Shots on goal - DU 8-16-12-4 40; UND 6-8-8-3 25. Power plays - DU 1 of 5; UND 0 of 4. Penalties - DU 7 (22 min); UND 7 (14 min). Goalies - DU, Marc Cheverie (65:00 minutes, 25 shots-23 saves);

UND, Brad Eidsness (65:00, 40-38).

A-11856 T-2:30

Three stars: 1. None 2. None 3. None

Referees: Anderson, Campion Linesmen: Eslinger, Carton

DU-Marc Cheverie (15-7-3). UND-Brad Eidsness (15-7-3). DU head coach George Gwozdecky received an unsportsmanlike conduct & a game misconduct at 9:30 of the second period.

Gregoire Trupp Watkins Lamoureux	Finley LaPoint Jones	LINEUP Duncan VandeVelde Zajac Malone Eidsness Walski	Genoway Marto Miller	Hextall Frattin Martens Toews
		Walski		

~ Game 29 ~ Jan. 30, 2009 St. Cloud, Minn. (National Hockey Center)

St. Cloud State 3, North Dakota 0

Goals by Period	1	2	3	от	F	
#12 North Dakota	0	0	0	-	0	
St. Cloud State	1	2	0	-	3	

1st period - 1, SCSU, Ryan Lasch/12 (David Carlisle/4, Michael Olson/8) 15:17. Penalties - Evan Trupp, UND (hooking) 1:38; Jake Marto, UND (roughing) 9:20; Oliver Lauridsen, SCSU (hooking) 11:58; Ben Blood, UND (interference) 15:44; Travis Novak, SCSU (crosschecking) 19:00.

2nd period - 2, SCSU, Garrett Roe/13 (Travis Novak/9, Nicholas Rioux/4) 15:51. 3. SCSU. Nicholas Rioux/2 (Aaron Marvin/15. David Carlisle/4) 18:21. Penalties - Drew LeBlanc, SCSU (tripping) 6:30; Aaron Marvin, SCSU (ib) 6:33; Brad Miller, UND (slashing) 6:53; Brad Miller, UND (ag) 6:53; Chris Hepp, SCSU (roughing) 6:53. 3rd period - No scoring. Penalties - Brad Malone, UND (checking

from behind) 5:36; Oliver Lauridsen, SCSU (roughing) 5:36; Brad Malone, UND (game misconduct) 5:36; Sam Zabkowicz, SCSU (crosschecking) 12:20; Chris Hepp, SCSU (boarding) 12:43; Joe Finley, UND (charging) 18:30.

Shots on goal - UND 8-14-14 36; SCSU 5-7-6 18.

Power plays - UND 0 of 5; SCSU 0 of 6.

Penalties - UND 8 (27 min); SCSU 8 (16 min). Goalies - UND, Brad Eidsness 16-8-2 (59:41 minutes, 18 shots-15 saves), EMPTY NET (00:19, 0-0); SCSU, Jase Weslosky 12-7-1 (59:52, 36-36), EMPTY NET (00:08, 0-0).

A-6108 T-2:20

Three stars: 1. Jase Weslosky 2. Nicholas Rioux 3. David Carlisle Referee: Bokal, Friesma Linesmen: Schultz, Krieger Win-Jase Weslosky (12-7-1). Loss-Brad Eidsness (16-8-2).

~ Game 30 ~
Jan. 31, 2009
St. Cloud, Minn. (National Hockey Center)
North Dakota 4, St. Cloud State 2

Goals by Period	1	2	3	ОТ	F
#12 North Dakota	2	1	1	-	4
St. Cloud State	1	0	1	-	2

1st period - 1, UND, Jason Gregoire/10 (Derrick LaPoint/3, Evan Trupp/13) 7:47, 2, UND, Andrew Kozek/6 (Mario Lamoureux/2, Chav Genoway/24) 11:26. 3, SCSU, Ryan Lasch/13 17:14. Penalties - Evan Trupp, UND (hooking) 5:32; Oliver Lauridsen, SCSU (hooking) 8:06; Mario Lamoureux, UND (hooking) 14:20. 2nd period - 4, UND, Ryan Duncan/12 (Chay Genoway/25, Jason

Gregoire/10) 7:23. Penalties - TEAM, SCSU (too many players on ice) 1:36; Brad Miller, UND (hooking) 8:50; Joe Finley, UND (hooking) 9:28; Jason Gregoire, UND (tripping) 13:05; Garrett Roe, SCSU (interference) 14:25; Joe Finley, UND (ct) 19:43; Garrett Roe, SCSU (hooking) 19:43.

3rd period - 5, SCSU, David Carlisle/2 (Ryan Lasch/20, Jordy Christian/10) 4:32. 6, UND, Mario Lamoureux/2 (Andrew Kozek/8, Brad Malone/9) 9:31. **Penalties -** None.

Shots on goal - UND 9-11-11 31; SCSU 8-10-9 27.

Power plays - UND 0 of 3; SCSU 0 of 5.

Penalties - UND 6 (12 min); SCSU 4 (8 min).

Goalies - UND, Brad Eidsness 17-8-2 (59:57 minutes, 27 shots-25 saves), EMPTY NET (00:03, 0-0); SCSU, Jase Weslosky 12-8-1 (58:39, 31-27), EMPTY NET (01:21, 0-0). A-6170 T-2:15

Three stars: 1. Chay Genoway 2. Andrew Kozek 3. Ryan Lasch Referees: Bokal, Friesma Linesmen: Schultz, Kriege Win-Brad Eidsness (17-8-2). Loss-Jase Weslosky (12-8-1).

		LINEUP		
Gregoire		Duncan		Hextall
Trupp		VandeVelde		Frattin
Watkins		Zajac		Martens
Lamoureux		Malone		Kozek
	Finley		Genoway	
	LaPoint		Marto	
	Jones		Miller	
		Eidsness		
		Walski		

~ Game 31 ~ Feb. 13, 2009 Grand Forks, N.D. (Ralph Engelstad Arena) North Dakota 4, Minnesota State 1 Goals by Period 1 2 3 ОТ E

douisby i chou		-		.	
Minnesota State	0	0	1	-	1
#11 North Dakota	2	1	1	-	4

1st period - 1, UND, Brad Miller/5 (Jake Marto/7, Ryan Duncan/12) 15:26 (pp). 2, UND, Brad Miller/6 (Brett Hextall/9, Chris VandeVelde/13) 19:39 (pp). Penalties - Zach Harrison, MSU (interference) :16; Brett Hextall, UND (roughing) 8:52; Matt Watkins, UND (boarding) 9:38; James Gaulrapp, MSU (hooking) 14:39; Nick Canzanello, MSU (holding) 17:40; Trevor Bruess, MSU (kneeing) 19.32

2nd period - 3, UND, Evan Trupp/6 6:05, Penalties - Trevor Bruess, MSU (boarding) 1:47; Matt Watkins, UND (tripping) 9:06; Cameron Cooper, MSU (interference) 13:57; Darcy Zajac, UND (interference) 18:14.

3rd period - 4, MSU, Geoff Irwin/9:59 (sh), 5, UND, Andrew Kozek/7 (Joe Finley/7, Brad Malone/10) 10:28. Penalties - Trevor Bruess, MSU (high sticking) :30; Brad Malone, UND (unsportsmanlike conduct) 3:58; Matt Frattin, UND (hooking) 11:08; Nick Canzanello, MSU (roughing) 18:57; Mario Lamoureux, UND (roughing) 18:57; Nick Canzanello, MSU (roughing) 18:57; Mario Lamoureux, UND (roughing) 18:57; Brad Malone, UND (unsportsmanlike conduct) 18:57; Ben Youds, MSU (high sticking) 18:57. Shots on goal - MSU 11-4-11 26; UND 13-21-6 40.

Power plays - MSU 0 of 6; UND 2 of 7.

Penalties - MSU 10 (23 min); UND 9 (18 min).

Goalies - MSU, Mike Zacharias 12-11-3 (60:00 minutes, 40 shots-36 saves); UND, Brad Eidsness 17-8-3 (60:00, 26-25). A-11844 T-2:22

Three stars: 1. None 2. None 3. None

Referees: Bokal, Thul Linesmen: Freeman, Ulwelling Win-Brad Eidsness (17-8-3). Loss-Mike Zacharias (12-11-3).

	LINEUP					LINEUP		
Gregoire	Duncan		Hextall	Gregoire		Duncan		Hextall
Trupp	VandeVelde		Frattin	Trupp		VandeVelde		Frattin
Watkins	Zajac		Martens	Watkins		Zajac		Martens
Kozek	Malone		Toews	Lamoureux		Malone		Kozek
	Finley	Genoway			Finley		Genoway	
	LaPoint	Marto			LaPoint		Marto	
	Blood	Miller			Blood		Miller	
	Eidsness					Eidsness		
	Walski					Walski		

~ Game 32 ~ Feb. 14, 2009 Grand Forks, N.D. (Ralph Engelstad Arena) North Dakota 4, Minnesota State 3

Goals by Period	1	2	3	от	F
Minnesota State	1	0	2	-	3
#11 North Dakota	1	1	2	-	4

1st period - 1, MSU, Geoff Irwin/10 (Kael Mouillierat/9, Kurt Davis/23) 11:57 (pp). 2, UND, Matt Watkins/5 (Andrew Kozek/9, Darcy Zajac/10) 19:57. Penalties - James Gaulrapp, MSU (holding) 3:34; Brad Malone, UND (hooking) 10:31; Joe Finley, UND (cross-checking) 11:46; Rylan Galiardi, MSU (holding) 13:00; TEAM, MSU (too many players on ice) 15:14; Jason Wiley, MSU (high sticking) 17:32. 2nd period - 3, UND, Ryan Duncan/13 (Chris VandeVelde/14, Ryan Martens/10) 1:53 (pp). Penalties - Rylan Galiardi, MSU (holding) 1:02; Cameron Cooper, MSU (roughing) 2:05; Jason Gregoire, UND (interference) 3:07; Andrew Sackrison, MSU (tripping) 9:58; Rylan Galiardi, MSU (high sticking)15:40.

3rd period - 4, MSU, Geoff Irwin/11 (Kael Mouillierat/10) :53. 5, MSU, Trevor Bruess/11 (Kael Mouillierat/11, Ben Youds/8) 10:47 (sh). 6, UND, Chris VandeVelde/10 (Ryan Martens/11, Ryan Duncan/13) 13:40 (pp). 7, UND, Jason Gregoire/11 (Chay Genoway/26, Jake Marto/8) 17:08. Penalties - Chay Genoway, UND (interference) 1:34; Blake Friesen, MSU (hooking) 8:52; Brian Kilburg, MSU (interference) 12:58; Evan Trupp, UND (roughing) 15:46; Mike Louwerse, MSU (roughing) 15:46; Geoff Irwin, MSU (roughing) 20:00; Darcy Zajac, UND (roughing) 20:00; Geoff Irwin, MSU (slashing) 20:00. Shots on goal - MSU 6-9-9 24; UND 10-15-17 42.

Power plays - MSU 1 of 4; UND 2 of 10.

Penalties - MSU 13 (29 min); UND 6 (12 min). Goalies - MSU, Mike Zacharias 12-12-3 (59:22 minutes, 42 shots-38 saves), EMPTY NET (00:38, 0-0); UND, Brad Eidsness 18-8-3 (59:50, 24-21), EMPTY NET (00:10, 0-0).

A-11842 T-2:24 Three stars: 1. None 2. None 3. None

Ŀ

Referees: Bokal, Thul Linesmen: Freeman, Ulwelling

Win-Brad Eidsness (18-8-3). Loss-Mike Zacharias (12-12-3).

		LINEUP		
Gregoire		Duncan		Toews
Trupp		VandeVelde		Frattin
Watkins		Zajac		Martens
amoureux		Malone		Kozek
	Finley		Genoway	
	LaPoint		Marto	
	Blood		Miller	
		Eidsness		
		Walski		

~ Game 33 ~ Feb. 20, 2009

Anchorage, Alaska (Sullivan Arena) North Dakota 2, Alaska Anchorage 1 ot

Goals by Period	1	2	3	от	F
#9 North Dakota	1	0	0	1	2
Alaska Anchorage	0	0	1	-	1

1st period - 1, UND, Brett Hextall/9 (Ryan Duncan/14, Brad Miller/20) 12:03 (pp). Penalties - Moir, Tyler, UAA (interference) 3:29; Brad Malone, UND (tripping) 6:59; Tuton, Jared, UAA (interference) 11.04

2nd period - No scoring. Penalties - Robinson, Mat, UAA (tripping) 17:25; Jason Gregoire, UND (roughing) 19:27; Leinweber, Curtis, UAA (roughing) 19:27.

3rd period - 2, UAA, Lunden, Josh/11 (Robinson, Mat/8.

Clark,Kevin/15) 11:17. Penalties - Joe Finley, UND (roughing) 4:18; Clark,Kevin, UAA (roughing) 4:18; Joe Finley, UND (cross-checking) 4:18; Hunt, Trevor, UAA (hooking) 7:33; Jason Gregoire, UND (interference) 13:28.

OT period - 3, UND, Chay Genoway/3 (Brett Hextall/10, Jason

Gregoire/11) :17. Penalties - None.

Shots on goal - UND 8-4-8-2 22; UAA 8-6-12-0 26. Power plays - UND 1 of 4; UAA 0 of 3.

Penalties - UND 5 (10 min); UAA 6 (12 min).

Goalies - UND, Brad Eidsness 19-8-3 (60:17 minutes, 26 shots-25

saves); UAA, Christianson, Bryce 5-5-4 (60:17, 22-20). A-3679 T-2:13

Three stars: 1. None 2. None 3. None

Referee: Derek Shepherd Linesmen: Hunt, Scott Sivulich Win-Brad Eidsness (19-8-3). Loss-Christianson, Bryce (5-5-4).

		LINEUP		
Gregoire		Duncan		Hextall
Trupp		VandeVelde		Frattin
Watkins		Zajac		Martens
Kozek		Malone		Lamoureux
	Finley		Genoway	
	Jones		Marto	
	Blood		Miller	
		Eidsness		
		Walski		



~ Game 34 ~ Feb. 21, 2009 Anchorage, Alaska (Sullivan Arena) North Dakota 6, Alaska Anchorage 2							
Goals by Period	1	2	3	от	F		
#9 North Dakota	3	1	2	-	6		
Alaska Anchorage	1	0	1	-	2		
Gregoire/12) 9:29 (sh). 3, UND, Ch Ryan Duncan/15) 13:17 (pp). 4, UI Ryan Martens/12) 19:05. Penaltie Brett Hextall, UND (cross-checkin (holding) 12:00; Ryan Martens, UN Hunt,Trevor, UAA (tripping) 15:16 2nd period - 5, UND, Chris Vande Miller/22) 6:59. Penalties - Brett H Clark,Kevin, UAA (roughing) 6:49; ing) 9:16; Zach Jones, UND (check UND (too many players on ice) 19 3rd period - 6, UAA, Lunden,Josh Robinson,Mat/10) 8:22 (pp). 7, UN 8, UND, Chris VandeVelde/13 (Ma 19:15. Penalties - Joe Finley, UND Shots on goal - UND 8-8-9 25; UA Power plays - UND 1 of 2; UAA 2 Penalties - UND, Brad Eidsness 20-1 saves); UAA, Olthuis,Jon (37:48, 11 (20:00, 8-5), EMPTY NET (01:27, 0- A-3929 T-2:14	ND, Brad s - Evan g) 7:58; L ND (inter Velde/12 Hextall, L Andrew ting fron :22. /12 (Leir ID, Jake I tt Frattin 0 (trippin A 7-6-6 of 7. 3 (6 min) 3-3 (59:1 5-14), Cf	Malon Trupp, einwe ferenc 2 (Jake IND (hi Kozek Noveben Marto/ /8, Jase g) 6:56 19. 5 minu	e/3 (D. UND (ber,Cui e) 13:4 Marto, igh stic , UND (nd) 12:4 r,Curtis 6 17:13 on Gree 5.	arcy Zają tripping rtis, UAA 4; /10, Brac king) 6:- (cross-ch 44; TEAN /10, 3 (empty goire/13	ac/12,) 2:00; d 49; neck- 1, / net). 3) 7		

Three stars: 1. None 2. None 3. None

Referee: Derek Shepherd Linesmen: Marco Hunt; Scott Sivulich Win-Brad Eidsness (20-8-3). Loss-Christianson, Bryce (5-7-4).

	LINEUP		
	Duncan		Hextall
	VandeVelde		Frattin
	Zajac		Martens
	Malone		Kozek
Finley		Genoway	
Jones		Marto	
Blood		Miller	
	Eidsness		
	Walski		
	Jones	Duncan VandeVelde Zajac Malone Finley Jones Blood	Duncan VandeVelde Zajac Malone Finley Genoway Jones Marto Blood Miller Eidsness

~ Game 35 ~ Feb. 28, 2009 Grand Forks, N.D. (Ralph Engelstad Arena)

North Dakota 4, Co	biorad	10 C	oneg	ge 4 d	π
Goals by Period	1	2	3	ОТ	F
		2	1	~	

#13 Colorado College	1	2	1	0	4		
#8 North Dakota	2	1	1	0	4		
1st period - 1, UND, Matt Watkins/6 (Andrew Kozek/10, Zach							
lopes/1) 10:56, 2, CC, Mike Testwuide/4 (Matt Overman/3, Gabe							

Guentzel/12) 14:04. 3. UND. Brett Hextall/10 (Rvan Duncan/16. Jason Gregoire/14) 14:58. Penalties - Brian McMillin, CC (cross checking) 8:20; Ryan Lowery, CC (tripping) 12:18; Chris VandeVelde, UND (tripping) 12:36.

2nd period - 4, CC, Chad Rau/15 (Bill Sweatt/10, Brian Connelly/22) 3:06 (pp). 5, CC, Bill Sweatt/13 (Gabe Guentzel/13, Chad Rau/19) 14:35. 6, UND, Darcy Zajac/3 (Joe Finley/8, Chay Genoway/27) 19:54. Penalties - Chay Genoway, UND (tripping) 2:44; Jake Gannon, CC (cross-checking) 3:53; Jake Marto, UND (tripping) 7:10; Mario Lamoureux, UND (roughing) 7:10; Tyler Johnson, CC (roughing) 7:10; Nate Prosser, CC (cross-checking) 11:02; Chris VandeVelde, UND (interference) 12:33; Tyler Johnson, CC (hooking) 17:33; Jason Gregoire, UND (roughing) 19:35; Andreas Vlassopoulos, CC (roughing) 19:35. 3rd period - 7, UND, Brett Hextall/11 (Brad Miller/23) 1:49. 8, CC, Chad Rau/16 (Eric Walsky/22, Gabe Guentzel/14) 7:59. Penalties -Matt Frattin, UND (hooking) 7:29; Mike Testwuide, CC (holding) 7:42; Mike Testwuide, CC (hooking) 13:05.

OT period - No scoring. Penalties - None

Shots on goal - CC 10-10-8-0 28; UND 6-11-14-5 36.

Power plays - CC 1 of 5; UND 0 of 7.

Penalties - CC 9 (18 min); UND 7 (14 min).

Goalies - CC, Richard Bachman (65:00 minutes, 36 shots-32 saves); UND, Brad Eidsness (64:57, 28-24), EMPTY NET (00:03, 0-0). A-11885 T-2:26

Referee: Campion, Mason Linesmen: Ulwelling, Novlesky CC-Richard Bachman (14-8-9). UND-Brad Eidsness (20-8-4).

	LINEUP		
	Duncan		Hextall
	VandeVelde		Frattin
	Zajac		Martens
	Lamoureux		Kozek
Finley		Genoway	
Jones		Marto	
Blood		Miller	
	Eidsness		
	Walski		
	Jones	Duncan VandeVelde Zajac Lamoureux Finley Jones Blood Eidsness	Duncan VandeVelde Zajac Lamoureux Finley Genoway Jones Marto Blood Miller Eidsness

~ Gam	e 36 ~				
March	, 200	9			
Grand Forks, N.D. (Ra	ph Er	naelst	ad Ar	ena)	
· · · · ·	•	-			
North Dakota 4, Co	orac	10 C	oneg	je s d	π
Goals by Period	1	2	3	от	F
#13 Colorado College	0	2	1	0	3
5	-	_	•	· ·	-
#8 North Dakota	2	1	0	1	4
1st period - 1, UND, Andrew Kozek UND, Ryan Duncan/15 (Chris Vande (pp). Penalties - Brett Hextall, UND CC (roughing) 10:58; Brad Malone, Guentzel, CC (unsportsmanlike cord (unsportsmanlike conduct) 15:34; 16:31; Jake Gannon, CC (interferen: 2nd period - 3, CC, Scott McCulloc Walsky/23) 3:54 (pp). 4, CC, Cody Li Hextal/12 6:57. Penalties - Evan T Miller, UND (boarding) 5:42; Brian C Andreas Vlassopoulos, CC (holding (interference) 12:38; Zach Jones, U	eVelde/ (rough UND (in iduct) 1 (yler Jo ce) 16:3 h/6 (Bri ampl/3 upp, U Connell) 10:46	(15, Bre hing) 1 hterfer 15:34; E hnson, 35. ian Coi 6:12 (p ND (tri y, CC (l ; Andre	ett Hex 0:58; Co ence) 1 Evan Tri , CC (el nnelly/ pping) nolding ew Koze	tall/11) ody Lam (3:40; Ga upp, UN bowing) 23, Eric JND, Bre 3:44; Br. g) 8:38; ek, UND	17:53 npl, abe D ett ad
Vlassopoulos, CC (hooking) 18:03.	ND (Int	erterer	ice) 17:	15; And	reas
3rd period - 6, CC, Chad Rau/17 (E	ric Wals	sky/24,	Nate P	rosser/8	3)
15:24. Penalties - Brett Hextall, UN	D (chai	ging)	19:50.		
OT period - 7, UND, Darcy Zajac/4	(Brad N	lalone	/11, An	drew	
Kozek/11) 3:25. Penalties - None.					
Shots on goal - CC 8-10-6-1 25; UN		-4-2 25	5.		
Power plays - CC 2 of 6; UND 1 of 5					
Penalties - CC 7 (14 min); UND 8 (1					
Goalies - CC, Richard Bachman 14- saves), EMPTY NET (00:33, 0-0); UN					
saves), EMPTY NET (00:33, 0-0); UN 25-22), EMPTY NET (00:02, 0-0).	, вгаd	Elashe	:55 2 1 -8	5-4 (03:2	э,
A- 11772 T- 2:19					
Three stars: 1 None 2 None 3 No	ne				

Three stars: 1. None 2. None 3. None

Referees: Campion, Mason Linesmen: Ulwelling, Novlesky Win-Brad Eidsness (21-8-4). Loss-Richard Bachman (14-9-9).

		LINEUP		
Kozek		Duncan		Hextall
Trupp		VandeVelde		Frattin
Watkins		Zajac		Martens
Lamoureux		Malone		Davidson
	Finley		Genoway	
	Jones		Marto	
	Blood		Miller	
		Eidsness		
		Walski		

~ Game 37 ~ March 6, 2009								
Madison, Wis. (Kohl Center)								
North Dakota 2, Wisconsin 1								
Goals by Period	1	2	3	от				

#6 North Dakota	0	1	1	-	2	
#19 Wisconsin	1	0	0	-	1	
1st period - 1, UW, Ben Grotting/3 (Patrick Johnson/4, Matt						

Thurber/6) 6:12. Penalties - Joe Finley, UND (holding) 7:03; Sean Dolan, UW (interference) 10:54; Brendan Smith, UW (boarding) 12.38

2nd period - 2, UND, Matt Watkins/7 16:56 (sh). Penalties - Brendan Smith, UW (interference) 6:26; Andrew Kozek, UND (tripping) 16:41. 3rd period - 3, UND, Chris VandeVelde/14 (Ryan Duncan/18, Chay Genoway/28) 14:01 (pp). Penalties - Brett Hextall, UND (interference) 6:24; Jamie McBain, UW (hooking) 8:43; Sean Dolan, UW (interference) 12:56.

Shots on goal - UND 10-9-4 23; UW 12-4-7 23.

Power plays - UND 1 of 5; UW 0 of 3.

Penalties - UND 3 (6 min); UW 5 (10 min). Goalies - UND, Brad Eidsness 22-8-4 (60:00 minutes, 23 shots-22

saves); UW, Shane Connelly 15-13-4 (59:00, 23-21), EMPTY NET (01:00, 0-0). A-14179 T-2:10

Three stars: 1. None 2. None 3. None

Referee: Don Adam Linesmen: Timm Walsh: Ed Moberg Win-Brad Eidsness (22-8-4). Loss-Shane Connelly (15-13-4). UND clinches MacNaughton Cup as WCHA regular season champions.

Finley Jones Blood	LINEUP Duncan VandeVelde Zajac Malone Eidsness	Genoway Marto Miller	Hextall Frattin Martens Kozek
	Eidsness		
	Walski		
	Jones	Duncan VandeVelde Zajac Malone Finley Jones Blood Eidsness	Finley Genoway Blood Marto Blood Eidsness

~ Game 38 ~
March 7, 2009
Madison, Wis. (Kohl Center)
Wisconsin 4, North Dakota 1

Goals by Period	1	2	3	от	F
#6 North Dakota	0	1	0	-	1
#19 Wisconsin	0	3	1	-	4

1st period - No scoring. Penalties - Brendan Smith, UW (checking from behind) 2:15; Brendan Smith, UW (game misconduct) 2:15; Chay Genoway, UND (cross-checking) 14:54; Chay Genoway, UND (roughing) 14:54; Patrick Johnson, UW (roughing) 14:54; Zach Jones, UND (holding) 16:08.

2nd period - 1, UW, Ben Grotting/4 (John Mitchell/10, Jake Gardiner/16) :34. 2, UND, Brad Malone/4 (Brad Miller/24, Mario Lamoureux/3) 4:05. 3, UW, Derek Stepan/7 (Andy Bohmbach/11) 9:30 (sh). 4, UW, Derek Stepan/8 (Andy Bohmbach/12) 11:12 (sh). Penalties - Matt Frattin, UND (hooking) 1:34; Ryan McDonagh, UW (interference) 9:18; Jamie McBain, UW (interference) 12:22; Jordy Murray, UW (cross-checking) 14:55; Ryan McDonagh, UW (roughing) 19:05.

3rd period - 5, UW, John Mitchell/14 (Tom Gorowsky/15) 12:28. Penalties - None.

Shots on goal - UND 16-13-10 39; UW 9-14-13 36.

Power plays - UND 0 of 5; UW 0 of 3.

Penalties - UND 4 (8 min); UW 7 (25 min).

Goalies - UND, Brad Eidsness 22-9-4 (59:55 minutes, 36 shots-32 saves), EMPTY NET (00:05, 0-0); UW, Shane Connelly 16-13-4 (60:00, 39-38).

A-15237 T-2:10

F

Three stars: 1. None 2. None 3. None

Referee: Don Adam Linesmen: Timm Walsh: Ed Moberg Win-Shane Connelly (16-13-4). Loss-Brad Eidsness (22-9-4).

		LINEUP		
Gregoire		Duncan		Hextall
Trupp		VandeVelde		Frattin
Watkins		Zajac		Martens
Lamoureux		Malone		Kozek
	Finley		Genoway	
	Jones		Marto	
	Blood		Miller	
		Eidsness		
		Walski		

~ Game 39 ~ March 11, 2009 (WCHA First Round) Grand Forks, N.D. (Ralph Engelstad Arena) North Dakota 5, Michigan Tech 1

Goals by Period	1	2	3	от	F
Michigan Tech	0	0	1	-	1
#6 North Dakota	1	2	2	-	5

1st period - 1, UND, Chris VandeVelde/15 (Matt Frattin/9, Brad Miller/25) 17:04. Penalties - Kitti, Derek, MTU (boarding) 5:49: Andrew Kozek, UND (hooking) 14:45; Brad Malone, UND (roughing) 14:45; Kitti, Derek, MTU (unsportsmanlike conduct) 14:45. 2nd period - 2, UND, Ryan Duncan/16 (Brad Miller/26) 3:00 (pp). 3, UND, Evan Trupp/7 (Chris VandeVelde/16, Matt Frattin/10) 6:08. Penalties - Baker, Jordan, MTU (slashing) 2:40; Mario Lamoureux, UND (hooking) 3:48; Bunger, Ryan, MTU (holding) 6:55; Dobson, Drew, MTU (boarding) 7:34; Andrew Kozek, UND (cth high-sticking) 10:18; Doriott, Ricky, MTU (hooking) 18:37.

3rd period - 4, MTU, MacLeod, Alex/5 (Schwarz, John/3, Gagne, Alex/7) 6:13 (pp). 5, UND, Darcy Zajac/5 (Chay Genoway/29) 10:31 (sh). 6, UND, Mario Lamoureux/3 (Brad Miller/27, Ben Blood/1) 11:13. Penalties - Dobson, Drew, MTU (tripping) 3:00; Brett Hextall, UND (roughing) 4:47; Joe Finley, UND (cross-checking) 8:44; MacLeod, Alex, MTU (holding the stick) 11:40; Vlaisavljevich, Eli, MTU (crosschecking) 16:12; Darcy Zajac, UND (roughing) 17:11; St. Louis, Justin, MTU (roughing) 17:11; Matt Watkins, UND (goaltender interference) 17:11; TEAM, MTU (too many players on ice) 19:10. Shots on goal - MTU 7-7-7 21; UND 7-17-12 36.

Power plays - MTU 1 of 6; UND 1 of 9.

Penalties - MTU 11 (22 min); UND 8 (16 min). Goalies - MTU, Robinson, Josh (08:47 minutes, 5 shots-5 saves), Nolan, Rob 2-16-5 (51:13, 31-26); UND, Brad Eidsness 23-9-4 (59:52, 21-20), EMPTY NET (00:08, 0-0).

A-11680 T-2:18

Three stars: 1 None 2 None 3 None Referees: B. Thul, B. Mason Linesmen: Ulwelling, Novlesky Win-Brad Eidsness (23-9-4). Loss-Nolan, Rob (2-16-5).

		LINEUP		
Gregoire		Duncan		Hextall
Trupp		VandeVelde		Frattin
Watkins		Zajac		Martens
Lamoureux		Malone		Kozek
	Finley		Genoway	
	Jones		Marto	
	Blood		Miller	
		Eidsness		
		Walski		

~ Game 40 ~ March 12, 2009 (WCHA First Round) Grand Forks, N.D. (Ralph Engelstad Arena) North Dakota 4, Michigan Tech 3

Goals by Period	1	2	3	от	F
Michigan Tech	1	1	1	-	3
#6 North Dakota	0	3	1	-	4

1st period - 1, MTU, MacLeod, Alex/6 (Gagne, Alex/8, Cousens, Deron/11) 18:54 (pp). Penalties - Evan Trupp, UND (hooking) 10:26; MacLeod, Alex, MTU (charging) 11:54; Evan Trupp, UND (hooking) 17:21.

2nd period - 2, UND, Ryan Duncan/17 (Brad Miller/28, Jake Marto/11) 8:30 (pp). 3, UND, Chris VandeVelde/16 (Ryan Duncan/19, Brad Miller/29) 10:31 (pp). 4, UND, Ryan Duncan/18 (Jason Gregoire/15, Brett Hextall/12) 11:46. 5, MTU, Baker, Jordan/16 (Dob son, Drew/14, Kinrade, Geoff/13) 17:31 (pp). **Penalties** - Angelow, Ryan, MTU (hooking) 5:29; Brett Hextall, UND (interference) 5:50; Schwarz, John, MTU (hooking) 7:54; Dobson, Drew, MTU (checking from behind) 9:39; Andrew Kozek, UND (hooking) 16:24; Olson, Brett, MTU (slashing) 16:32; TEAM, UND (too many players on ice) 17:15.

3rd period - 6, UND, Matt Frattin/13 (Chris VandeVelde/17) 5:29. 7, MTU, Dobson, Drew/5 (Baker, Jordan/11, Doriott, Ricky/2) 16:35. Penalties - Vlaisavlievich, Eli, MTU (tripping) 2:06.

Shots on goal - MTU 8-9-10 27; UND 6-9-4 19.

Power plays - MTU 2 of 5; UND 2 of 6.

Penalties - MTU 6 (12 min); UND 5 (10 min). Goalies - MTU, Robinson, Josh (31:42 minutes, 13 shots-10 saves), Nolan, Rob 2-17-5 (26:30, 6-5), EMPTY NET (01:48, 0-0); UND, Brad Eidsness 24-9-4 (60:00, 27-24).

A-11719 T-2:17

Three stars: 1. None 2. None 3. None

Referees: B. Thul, B. Mason Linesmen: Ulwelling, Novlesky Win-Brad Eidsness (24-9-4). Loss-Nolan, Rob (2-17-5).

UND advances to WCHA Final Five as top seed.	

~ Game 41 ~ March 20, 2009 (WCHA Final Five) St. Paul, Minn. (Xcel Energy Center) Minnesota Duluth 3, North Dakota 0

Goals by Period	1	2	3	от	F	
#17 Minnesota Duluth	2	0	1	-	3	
#6 North Dakota	0	0	0	-	0	

1st period - 1, UMD, MacGregor Sharp/26 5:10 (sh). 2, UMD, Mike Montgomery/2 (Josh Meyers/17, Justin Fontaine/31) 7:41. Penalties - Team, UMD (too many players on ice) 4:53; Brett Hextall, UND (roughing) 7:05; Brady Lamb, UMD (roughing) 7:05; Chay Genoway, UND (holding) 11:33; Zach Jones, UND (interference) 15:20. 2nd period - No scoring. Penalties - Ryan Duncan, UND (slashing) :36; Brady Lamb, UMD (kneeing) 4:33; Chad Huttel, UMD (hooking) 14:54; Michael Gergen, UMD (slashing) 17:32; Brett Hextall, UND (roughing) 20:00; Andrew Carroll, UMD (roughing) 20:00. 3rd period - 3, UMD, Mike Connolly/12 (MacGregor Sharp/22, Jay Cascalenda/3) 18:07 (empty net). Penalties - Ryan Duncan, UND (interference) 5:00; Mike Connolly, UMD (slashing) 5:00; Brady Lamb, UMD (high sticking) 7:16; Chay Genoway, UND (slashing) 9:47; Joe Finley, UND (roughing) 15:26. Shots on goal - UMD 11-6-7 24; UND 7-14-10 31. Power plays - UMD 0 of 5; UND 0 of 5. Penalties - UMD 8 (19 min); UND 8 (16 min). Goalies - UMD, Alex Stalock 19-12-8 (60:00 minutes, 31 shots-31

saves); UND, Brad Eidsness 24-10-4 (59:49, 23-21), EMPTY NET (00:11, 0-0).

A-17729 T-2.20

Three stars: 1. Alex Stalock 2. MacGregor Sharp 3. Mike Montgomery

Referees: D. Adam, T. Anderson Linesmen: Novlesky, Ulwelling Win-Alex Stalock (19-12-8). Loss-Brad Eidsness (24-10-4).

		LINEUP		
Gregoire		Duncan		Hextall
Trupp		VandeVelde		Frattin
Watkins		Zajac		Martens
Lamoureux		Malone		Kozek
	Finley		Genoway	
	Jones		Marto	
	Blood		Miller	
		Eidsness		
		Walski		

~ Game 42 ~ March 21, 2009 (WCHA Final Five) St. Paul, Minn. (Xcel Energy Center) Wisconsin 4, North Dakota 1							
Goals by Period	1	2	3	от	F		
#16 Wisconsin	0	3	1	-	4		
#6 North Dakota	1	0	0	-	1		
1-to a sub- d 1 LIND Duran Dura	/10 /	C		1.6 Duest			

1st period - 1, UND, Ryan Duncan/19 (Jason Gregoire/16, Bret Hextall/13) 7:45. Penalties - Joe Finley, UND (roughing) 10:16; Blake Geoffrion, UW (roughing) 10:16; Blake Geoffrion, UW (unsportsmanlike conduct) 10:16; Jamie McBain, UW (cross-checking) 10:57; Brett Hextall, UND (slashing) 10:57; Matt Frattin, UND (holding) 14:20; Ryan McDonagh, UW (interference) 18:41; Ryan Duncan, UND (tripping) 19:28.

2nd period - 2, UW, Andy Bohmbach/10 (Ben Grotting/9, Craig Johnson/2) 3:37. 3, UW, Jordy Murray/7 (Michael Davies/13) 8:28. 4, UW, Brendan Smith/9 (Blake Geoffrion/13, Jamie McBain/30) 19:15 (pp). Penalties - Blake Geoffrion, UW (unsportsmanlike conduct) 4:31; Matt Frattin, UND (unsportsmanlike conduct) 6:16; Brendan Smith, UW (unsportsmanlike conduct) 6:16; Darcy Zajac, UND (hold-ing) 8:41; Jake Gardiner, UW (hooking) 11:16; Brendan Smith, UW (holding) 15:29; Matt Frattin, UND (slashing) 18:04.

3rd period - 5, UW, Jordy Murray/8 (Andy Bohmbach/5, Brendan Smith/14) 17:04 (pp). Penalties - Ben Blood, UND (interference) 3:48; Blake Geoffrion, UW (hooking) 4:08; Aaron Bendickson, UW (tripping) 5:18; Patrick Johnson, UW (hooking) 9:49; Cody Goloubef, UW (cross-checking) 12:30; Brad Miller, UND (hooking) 14:27; Chay Genoway, UND (interference) 15:20; Joe Finley, UND (roughing) 18:38; Blake Geoffrion, UW (roughing) 18:38; Joe Finley, UND (cross-checking) 18:38; Blake Geoffrion, UW (cross-checking) 18:38; Joe Finley, UND (10-minute misconduct) 18:38; Blake Geoffrion, UW (10-minute misconduct) 18:38.

Shots on goal - UW 6-25-7 38; UND 17-9-10 36.

Power plays - UW 2 of 7; UND 0 of 9.

Penalties - UW 15 (38 min): UND 13 (34 min).

Goalies - UW, Shane Connelly 19-14-4 (60:00 minutes, 36 shots-35 saves); UND, Brad Eidsness 24-11-4 (59:50, 38-34), EMPTY NET (00:10, 0-0).

A-15254 T-2:25

Three stars: 1. Jordy Murray 2. Shane Connelly 3. Jamie McBain Referees: M. Hunt, J. Campion Linesmen: M. Ulwelling; B. Novlesky Win-Shane Connelly (19-14-4). Loss-Brad Eidsness (24-11-4).

	LINEUP		
	Duncan		Hextall
	VandeVelde		Frattin
	Zajac		Martens
	Lamoureux		Davidson
Finley		Genoway	
Jones		Marto	
Blood		Miller	
	Eidsness		
	Walski		
	Jones	Duncan VandeVelde Zajac Lamoureux Finley Jones Blood Eidsness	Duncan VandeVelde Zajac Lamoureux Finley Genoway Jones Marto Blood Miller Eidsness

~ Game 43 ~
March 28, 2009 (NCAA Northeast Region Semifinal)
Manchester, N.H. (Verizon Wireless Arena)
New Hampshire 6, North Dakota 5 ot

Goals by Period	1	2	3	от	F
#7 New Hampshire	1	2	2	1	6
#12 North Dakota	2	2	1	0	5

1st period - 1, UNH, Sislo, Mike/19 (van Riemsdyk, James/21, Fritsch, Jamie/7) 2:34 (pp). 2, UND, Jason Gregoire/12 3:34. 3, UND, Brad Malone/5 (Andrew Kozek/12) 13:55. **Penalties** - Matt Watkins, UND (hooking) 2:03; Ryan Duncan, UND (slashing) 4:54; Fortney, Thomas, UNH (hooking) 8:11; Collins, Greg, UNH (tripping) 9:40; Kessel, Blake, UNH (hitting after whistle) 12:17; Matt Watkins, UND (hitting after whistle) 12:17; Brad Malone, UND (boarding) 16:32.

2nd period - 4, UNH, Pollastrone, Jerry/6 (Kapstad, Kevin/23) 4:08. 5, UNH, LeBlanc, Peter/13 (Collins, Greg/12, Butler, Bobby/20) 7:21. 6, UND, Ryan Duncan/20 (Brett Hextall/14, Jason Gregoire/17) 9:47. 7, UND, Chris VandeVelde/17 (Brad Malone/12, Matt Frattin/11) 17:06. Penalties - DeSimone, Phil, UNH (high sticking) 2:16; Brad Miller, UND (cross-checking) 2:39; Kipp, Damon, UNH (o-interference) 11:08; Darcy Zajac, UND (boarding) 17:20.

3rd period - 8, UND, Chris VandeVelde/18 (Matt Frattin/11) 9:08. 9, UNH, Collins, Greg/8 (Kipp, Damon/1, Butler, Bobby/21) 11:00. 10, UNH, Fortney, Thomas/3 (Pollastrone, Jerry/14, Sislo, Mike/11) 19:59. Penalties - None.

OT period - 11, UNH, LeBlanc, Peter/14 (Pollastrone, Jerry/15, Sislo, Mike/12) :45. Penalties - None. Shots on goal - UNH 9-12-12-1 34; UND 16-20-9-0 45.

Power plays - UNH 1 of 5; UND 0 of 4. Penalties - UNH 5 (10 min); UND 6 (12 min).

Goalies - UNH, Foster, Brian 19-10-4 (59:38 minutes, 45 shots-40 saves), EMPTY NET (01:07, 0-0); UND, Brad Eidsness 24-12-4 (60:35, 34-28), EMPTY NET (00:10, 0-0). A-6883 T-3:04

Referee: Peter Feloa Linesmen: Chip McDonald; Glen Cooke Win-Foster, Brian (19-10-4). Loss-Brad Eidsness (24-12-4).

		LINEUP
oire		Duncan
ne		VandeVelde
ins		Zajac
р		Lamoureux
	Finley	
	Jones	
	Blood	

Gread

Malo

Watk

Trur

Eidsness

Walski

Genoway Marto Miller

Hextall

Frattin

Kozek

Martens



Sioux pioneer Bill LeCaine drops the ceremonial puck prior to an Oct. 31, 2008 game against Wisconsin. LeCaine is believed to be the first member of the Sioux Lakota Band to play hockey at UND and the first to play in the NHL.

Eidsness-Walski-Harrington Eidsness-Walski-Harrington Eidsness-Walski-Harrington Eidsness-Walski-Harrington Eidsness-Walski-Harrington Eidsness-Walski Walski-Eidsness **Nalski-Eidsness** Eidsness-Walski Eidsness-Walski Eidsness-Walski Eidsness-Walski Walski-Eidsness Eidsness-Walski Goalies -aPoint-Fienhage -aPoint-Fienhage -aPoint-Fienhage -aPoint-Fienhage -aPoint-Fienhage Davidson-Mille Defense (L-R) **3lood-LaPoint** Blood-LaPoint Blood-LaPoint Finley-Miller Finley-Miller **Blood-Miller Blood-Miller Blood-Miller Slood-Miller Blood-Miller** Blood-Miller Jones-Miller **3lood-Miller** Jones-Miller Jones-Miller Blood-Miller **Blood-Miller** Jones-Miller Jones-Miller Jones-Miller Jones-Miller Blood-Miller Blood-Miller Blood-Miller **Blood-Miller** Blood-Miller **Slood-Miller Blood-Miller Blood-Miller** Blood-Miller **Blood-Miller** Jones-Miller Jones-Miller Blood-Miller **Blood-Miller Blood-Miller Slood-Miller** slood-Miller Marto-Fienhage Marto-Fienhage Marto-Fienhage -aPoint-Marto -aPoint-Marto -aPoint-Marto .aPoint-Marto .aPoint-Marto .aPoint-Marto -aPoint-Marto .aPoint-Marto -aPoint-Marto .aPoint-Marto Defense (L-R) Jones-Marto Jones-Marto Jones-Marto ones-Marto Jones-Marto Jones-Marto lones-Marto Jones-Marto lones-Marto ones-Marto ones-Marto ones-Marto ones-Marto Jones-Marto ones-Marto ones-Marto ones-Marto ones-Marto ones-Marto ones-Marto -aPoint-Genoway -aPoint-Genoway -aPoint-Genoway -aPoint-Genoway _aPoint-Genoway -aPoint-Genoway -aPoint-Genoway -aPoint-Genoway -aPoint-Genoway _aPoint-Genoway -aPoint-Genoway -aPoint-Genoway -aPoint-Genoway -aPoint-Fienhage ⁻inley-Fienhage ⁻inley-Genoway 3lood-Genoway 3lood-Genoway Blood-Genoway ⁻inley-Genoway ⁻inley-Genoway ⁻inley-Genoway ⁻inley-Genoway inley-Genoway 3lood-Genoway ⁻inley-Genoway ⁻inley-Genoway inley-Genoway inley-Genoway inley-Genoway ⁻inley-Genoway ⁻inley-Genoway ⁻inley-Genoway ⁻inley-Genoway ⁻inley-Genoway ⁻inley-Genoway inley-Genoway ⁻inley-Genoway ⁻inley-Genoway inley-Genoway Finley-Genoway Finley-Genoway inley-Genoway ⁻inley-Genoway **Defense** (L-R) **Davidson-Lamoureux-Martens** Davidson-Lamoureux-Martens _amoureux-Malone-Davidsor Frupp-Lamoureux-Davidson .amoureux-Malone-Hextall **Frupp-Lamoureux-Martens** -amoureux-Malone-Hextall _amoureux-Malone-Frattin -amoureux-Malone-Toews -amoureux-Malone-Toews -amoureux-Malone-Kozek -amouruex-Malone-Kozek Lamoureux-Malone-Kozek .amoureux-Malone-Kozek .amoureux-Malone-Kozek .amoureux-Malone-Kozek -amoureux-Malone-Toews .amoureux-Malone-Kozek -amoureux-Malone-Kozek .amoureux-Malone-Kozek .amoureux-Malone-Kozek Davidson-Martens-Toews Davidson-Malone-Hextall Davidson-Malone-Hextall **Davidson-Malone-Toews** Watkins-Malone-Hextall Davidson-Malone-Kozek Trupp-Lamoureux-Kozek Malone-Martens-Toews Watkins-Malone-Toews Davidson-Zajac-Hextall **Sozek-Malone-Watkins** Hextall-Malone-Frattin rupp-Malone-Hextall (ozek-Malone-Hextall Hextall-Malone-Toews rupp-Malone-Hextall rupp-Malone-Hextall {ozek-Malone-Toews rupp-Malone-Frattin rupp-Malone-Frattin {ozek-Malone-Toews {ozek-Malone-Toews {ozek-Malone-Toews Forward (LW-C-RW) Gregoire-Duncan-Hextall Gregoire-Duncan-Toews Gregoire-Duncan-Frattin Gregoire-Malone-Frattin Gregoire-Martens-Mille Gregoire-Martens-Miller Gregoire-Duncan-Miller Gregoire-Duncan-Miller Gregoire-Toews-Frattin Gregoire-Toews-Frattin Gregoire-Trupp-Frattin Gregoire-Trupp-Frattin **Gregoire-Trupp-Frattin** Gregoire-Trupp-Frattin Gregoire-Trupp-Frattin Gregoire-Trupp-Frattin **Gregoire-Toews-Frattin** Gregoire-Toews-Frattin **Gregoire-Toews-Frattin** Gregoire-Toews-Frattin Kozek-Duncan-Hextall Gregoire-Trupp-Toews Gregoire-Trupp-Kozek Gregoire-Trupp-Kozek Gregoire-Toews-Miller Forward (LW-C-RW) {ozek-Trupp-Toews -amoureux-Zajac-Martens -amoureux-Zajac-Kozek Watkins-Malone-Frattin Watkins-Zajac-Martens Vatkins-Zajac-Martens Watkins-Zajac-Martens Watkins-Zajac-Martens Watkins-Zajac-Martens Watkins-Zajac-Martens Watkins-Zajac-Martens Vatkins-Zajac-Martens Vatkins-Zajac-Martens Kozek-Zajac-Martens ozek-Zajac-Martens Forward (LW-C-RW) **Natkins-Zajac-Kozek** {ozek-Zajac-Watkins {ozek-Zajac-Watkins {ozek-Zajac-Watkins Watkins-Zajac-Toews {ozek-Zajac-Watkins Vatkins-Zajac-Kozek Watkins-Zajac-Kozek cozek-Zajac-Toews Gregoire-VandeVelde-Duncan Duncan-VandeVelde-Martens Duncan-VandeVelde-Hextall Duncan-VandeVelde-Frattin Duncan-VandeVelde-Miller Duncan-VandeVelde-Kozek Duncan-VandeVelde-Kozek Duncan-VandeVelde-Kozek Duncan-VandeVelde-Kozek Duncan-VandeVelde-Kozek Duncan-VandeVelde-Kozek Trupp-VandeVelde-Hextall Malone-VandeVelde-Frattin Malone-VandeVelde-Frattin Malone-VandeVelde-Frattin Trupp-VandeVelde-Frattin Trupp-VandeVelde-Frattin Trupp-VandeVelde-Frattin **Trupp-VandeVelde-Frattin** Trupp-VandeVelde-Frattin **Trupp-VandeVelde-Frattin** Trupp-VandeVelde-Frattin Trupp-VandeVelde-Frattin Trupp-VandeVelde-Frattin Trupp-VandeVelde-Frattin Trupp-VandeVelde-Frattin Trupp-VandeVelde-Frattin **Trupp-VandeVelde-Frattin** Trupp-VandeVelde-Frattin **Trupp-VandeVelde-Frattin** Trupp-VandeVelde-Frattin Trupp-VandeVelde-Frattin Trupp-VandeVelde-Frattin **Trupp-VandeVelde-Frattin Trupp-VandeVelde-Frattin** Forward (LW-C-RW) L, 1-5 W, 3-2 L, 1-2 W, 7-4 L, 1-2 W, 5-0 W, 4-2 Result L, 1-5 W, 4-3 W, 3-1 W, 3-1 L, 1-3 W, 7-3 W, 4-3 W, 3-2 W, 5-2 L, 1-2 W, 4-3 W, 4-3 W, 6-3 W, 3-3 W, 8-3 W, 4-3 W, 2-1 L, 1-4 L, 5-6 L, 2-3 L, 2-5 L, 4-7 L, 2-3 T, 2-2 W, 10-1 T, 2-2 L, 0-3 W, 4-1 T, 4-4 W, 4-3 L, 1-4 W, 5-1 W, 4-3 L, 0-3 W, 6-1 W, 6-2 W, 2-1 vs. Mich St. vs. UMASS at UMD vs. MTU vs. UMD at SCSU at SCSU vs. UNH at UMD at MSU at MTU at MSU at HAR at HAR at BSU at MTU at UAA at UAA vs. UW SCSU NTDP at UW at UW at BU WISC at CC at CC SCSU ddo WISC MSU MSU MTU MTU UAA NAA GR COR BSU MIN MIN Ы DO Я Ю Date N 28 M 13 M 14 M 20 010 011 017 018 N 14 N 15 N 22 N 29 D 12 D 13 D 19 D 27 D 28 M 21 M 28 031 N 21 ۲N 8 N D 5 D 6 J 10 J 16 117 J 23 J 24 J 30 J 31 F 13 F 14 F 20 F 21 F 28 M 6 μ ź ٣

J3 6 (

NORTH DAKOTA

妕



WESTERN COLLEGIATE HOCKEY ASSOCIATION



Spanning six decades and marking its 58th season of men's competition in 2009-10, the Western Collegiate Hockey Association continues to be defined by its history, its tradition and its continuing success.

WCHA Commissioner Bruce McLeod

From it's founding days in 1951 as the Midwest Collegiate Hockey

League (MCHL), on to the Western Intercollegiate Hockey League (WIHL) in 1958, and finally to the Western Collegiate Hockey Association (WCHA) in 1959, this prestigious athletic conference has developed and maintained a tradition of excellence that truly is second to none.

No Division 1 collegiate conference – in any sport – can top the impressive list of national scale accomplishments of the WCHA and its member teams. Since 1951, teams representing the men's WCHA have earned a record 36 NCAA (national) championships, finished as the national runner-up another 27 times, and qualified for a berth in collegiate hockey's national championship round – the NCAA Men's Frozen Four – in 53 of 57 seasons overall.

In addition to its unmatched team successes in national championship tournament play over the years, the Western Collegiate Hockey Association also owns an enviable reputation for producing outstanding coaches and student-athletes, with hundreds of its alumni tracking successes in both international and professional competition. On top of the more than 230 men's and women's league alumni who have Olympic experience playing for the likes of the USA, Canada, Italy, Norway, Austria, Germany, Sweden, Finland, and France, conference-member teams and players have also received additional international exposure on a regular basis since 1951. The men's WCHA has hosted touring teams from the USSR, Canada, Sweden, Czechoslovakia, Latvia, Germany, Italy, Finland, Norway, Switzerland, England and France and has also sent

WCHA All-Star Teams to Europe in both 1998 (Switzerland) and 2000 (Norway).

Just a few of the more than 400 past and present National Hockey Leaguer's who have roots in the men's WCHA include the likes of legendary goaltenders Tony Esposito, Eddie Mio Glenn 'Chico' Resch and Mike Richter, defensemen Keith Magnuson, Lou Nanne and Curt Giles, and forwards Lou Angotti, Bill Masterton, Bill 'Red' Hay, Red Berenson, Glenn Anderson, Mark Johnson and Brett Hull. The current crop of WCHA stars playing in the NHL include the likes of Zach Parise, Dany Heatley, Mark Parrish, Jordan Leopold, Jason Blake, Tyler Arnason, Mark Stuart, Thomas Vanek, Andy Sutton, Bret Hedican, Matt Carle, Joe Pavelski, Jonathan Toews and Tom Gilbert. In the most recent season of 2008-09 alone, a total of 96 WCHA alums earned playing time in the NHL.

In terms of national attendance, the WCHA continue to set the pace among all Division 1 leagues. In the most recent 2008-09 season, Wisconsin (13,785/game), North Dakota (11,719/game) and Minnesota (10,022/game) ranked 1-2-3 in the nation in men's average home attendance, while Colorado College (5th), St. Cloud State (7th), Denver (10th), Minnesota State (15th) and Minnesota Duluth (16th) also ranked among the leaders. A year ago, the 2009 Red Baron WCHA Final Five (men's playoff championship) drew a total of 82,065 to the Xcel Energy Center, outdrawing the Big 10 Men's Basketball Tournament by nearly 14,000 fans.

In the final USCHO.com/CBS College Sports Div. 1 Men's Poll for 2008-09 (March 23) there were five WCHA-member teams ranked among the top 20 in Denver (4th), North Dakota (7th), Minnesota Duluth (8th), Wisconsin (17th) and Minnesota (19th) while both Colorado College and St. Cloud State also received votes.

In terms of individual honors, UW defenseman Jamie McBain was a Top 10 finalist for the 2009 Hobey Baker Memorial Award and was an All-American. Other men's players earning All-American honors were First Teamers Alex Stalock (G, UMD) and Ryan Stoa (F, UM) while Second Team members were Chay Genoway (D, UND) and Chad Rau (F, CC). In the WCHA, Jamie McBain was tabbed the WCHA Player of the Year, J.P. Testwuide (D, DU) was the Outstanding Student-Athlete of the Year, Chay Genoway (D, UND) was the league's Defensive Player of the Year, Jordan Schroeder (F, UM) was the Rookie of the Year, Ryan Stoa (F, UM) was the league scoring champion, Alex Stalock (G, UMD) was the league goaltending champion, and Dave Hakstol (UND) was the men's Coach of the Year.

The men's and women's leagues had a combined 71 players named as prestigious WCHA Scholar-Athletes for 2008-09, with 35 of those being repeat honorees. The men's WCHA also had a record total of 107 student-athletes named to the 2008-09 All-WCHA Men's Academic Team.

In terms of exposure, more than 200 WCHA mens' games were televised in 2008-09, including all five games live from the 2009 Red Baron™ WCHA Final Five by Fox Sports North. All four NCAA regionals, and all three games at the 2009 NCAA Men's Frozen Four in Denver were also televised live.

A quick look at the 2009-10 campaign will see the league involved in several showcase events. Among the highlights will be Denver's 60th Anniversary weekend celebration on Oct. 9-10, the opening of the MacNaughton Cup race on Oct. 16-17, Wisconsin hosting Michigan outdoors in the Camp Randall Hockey Classic on Feb. 6, the 2010 Red Baron WCHA Final Five set for March 18-20 at Xcel Energy Center in St. Paul, Minnesota hosting the 2010 NCAA West Regional at Xcel Energy Center on March 26-27 and the 2010 NCAA Men's Frozen Four at Ford Field in Detroit April 8-10.

Under the leadership and guidance of Commissioner Bruce M. McLeod and Associate Commissioner Sara R. Martin, prospects for another highly successful campaign for the WCHA in 2009-10 appear very bright. Defending WCHA regular season champions are North Dakota on the men's side and Wisconsin on the women's side while defending WCHA playoff champions are Minnesota Duluth on the men's side and Wisconsin on the women's side.

2008-09 WCHA STANDINGS

WCHA								Ċ	OVERAL	L	
	Team	Pts	GP	W-L-T	Win%	GF	GA	GP	W-L-T	Win%	GF GA
1.	North Dakota	38	28	17- 7- 4	.679	96	74	42	24-14-4	.619	141 112
2.	Denver	36	28	16-8-4	.643	96	68	39	23-11-5	.654	130 92
3.	Wisconsin	31	28	14-11-3	.554	92	78	40	20-16-4	.550	131 106
	Colorado College	31	28	12-9-7	.554	79	82	38	16-12-10	.553	103 103
5.	Minnesota	29	28	12-11-5	.518	87	83	37	17-13-7	.554	119 105
6.	St. Cloud State	28	28	13-13-2	.500	83	81	38	18-17-3	.513	122 107
7.	Minnesota Duluth	27	28	10-11-7	.482	79	72	41	21-12-8	.610	123 92
8.	Minnesota State	26	28	11-13-4	.464	88	90	38	15-17-6	.474	117 122
9.	Alaska Anchorage	23	28	9-14-5	.411	69	94	36	14-17-5	.458	95 112
10.	Michigan Tech	11	28	2-19-7	.196	47	94	38	6-25-7	.250	62 122

ALL-WCHA FIRST TEAM

Pos.	Name	Team	Yr.	GP	G	Α	PTS
F	Ryan Stoa	Minnesota	Jr.	27	19	17	36
F	Chad Rau	Colorado College	Sr.	28	13	15	28
F	Ryan Lasch	St. Cloud State	Jr.	28	15	15	30
D	Chay Genoway	North Dakota	Jr.	27	1	17	18
D	Jamie McBain	Wisconsin	Jr.	28	6	22	28
G	Alex Stalock	Minnesota Duluth	Jr.	10-1	11-7	2.39	.916

ALL-WCHA SECOND TEAM

Pos.	Name	Team	Yr.	GP	G	Α	PTS
F	Ryan Duncan	North Dakota	Sr.	28	13	15	28
F	Jordan Schroeder	Minnesota	Fr.	28	11	24	35
F	Justin Fontaine	Minnesota Duluth	So.	28	10	24	34
D	Patrick Wiercioch	Denver	Fr.	24	8	18	26
D	Garrett Raboin	St. Cloud State	Jr.	28	8	17	25
G	Marc Cheverie	Denver	So.	16	5-8-4	2.41	.918

ALL-WCHA THIRD TEAM

Pos.	Name	Team	Yr.	GP	G	Α	PTS
F	Garrett Roe	St. Cloud State	So.	28	10	19	29
F	Anthony Maiani	Denver	So.	28	8	21	29
F	Rhett Rakhshani	Denver	Jr.	26	11	15	26
D	Josh Meyers	Minnesota Duluth	Sr.	28	7	14	21
D	Kurt Davis	Minnesota State	So.	28	4	20	24
G	Brad Eidsness	North Dakota	Fr.	17	-5-4	2.39	.909

ALL-WCHA ROOKIE TEAM

Pos.	Name	Team	Yr.	GP	G	Α	PTS
F	Jordan Schroeder	Minnesota	Fr.	28	11	24	35
F	Joe Colborne	Denver	Fr.	28	8	14	22
F	Mike Connolly	Minnesota Duluth	Fr.	28	8	15	23
D	Patrick Wiercioch	Denver	Fr.	24	8	18	26
D	Jake Gardiner	Wisconsin	Fr.	27	1	10	11
G	Brad Eidsness	North Dakota	Fr	17·	5-4	2.39	.909

NOTE: Statistics for WCHA games only

Coach of the Year

Dave Hakstol, North Dakota

Player of the Year

Jamie McBain, Wisconsin

Student-Athlete of the Year

J.P. Testwuide, Denver

Defensive Player of the Year

Chay Genoway, North Dakota

Rookie of the Year

Jordan Schroeder, Minnesota

WCHA ALL-ACADEMIC TEAM

Alaska Anchorage (14): Nils Backstrom, Brian Bales, Kevin Clark, **Paul Crowder, **Trevor Hunt, Kane Lafranchise, **Josh Lunden, **Jon Olthuis, Craig Parkinson, ***Mat Robinson, Jeremy Smith, Jared Tuton, Luka Vidmar, Sean Wiles

Colorado College (11): *Addison DeBoer, ***Jake Gannon, Ryan Lowery, ***Scott McCulloch, *Brian McMillin, Tyler O'Brien, *Dan Quilico, *Chad Rau, *Bill Sweatt, *Mike Testwuide, **Andreas Vlassopoulos

Denver (18): Tyler Bozak, Marc Cheverie, Jon Cook, Stephen Cunningham, *Brian Gifford, *Matt Glasser, Dustin Jackson, Julian Marcuzzi, Jesse Martin, *Patrick Mullen, Chris Nutini, Kyle Ostrow, Lars Paulgaard, *Rhett Rakhshani, *Tyler Ruegsegger, John Ryder, ***J.P. Testwuide, *Brandon Vossberg

Michigan Tech (9): ***Ryan Angelow, Jordan Baker, ***Alex Gagne, ***Derek Kitti, John Kivisto, Bennett Royer, ***John Schwarz, **Mike VanWagner, **Eli Vlaisavljevich

Minnesota (6): R.J. Anderson, ***Justin Bostrom, Drew Fisher, Mike Hoeffel, Nick Larson, **Brian Schack

Minnesota Duluth (10): Rob Bordson, ***Andrew Carroll, Justin Fontaine, ***Michael Gergen, ***Matt Greer, Chad Huttel, Kenny Reiter, **Chase Ryan, Kyle Schmidt, ***MacGregor Sharp

Minnesota State (11): Channing Boe, Trevor Bruess, **Nick Canzanello, Kurt Davis, Blake Friesen, Rylan Galiardi, Austin Lee, Andrew Sackrison, ***Dan Tormey, **Jason Wiley, Ben Youds

North Dakota (11): Brent Davidson, ***Ryan Duncan, ***Joe Finley, Matt Frattin, **Chay Genoway, Derrick LaPoint, ***Ryan Martens, Jake Marto, ***Aaron Walski, ***Matt Watkins, **Darcy Zajac

St. Cloud State (12): **Jon Ammerman, Brett Barta, **Brent Borgen, **David Carlisle, Aaron Marvin, Michael Olson, Nick Oslund, **Garrett Raboin, Nicholas Rioux, Garrett Roe, Mitch Ryan, Brian Volpei

Wisconsin (5): ***Tom Gorowsky, Jeff Henderson, ***Ryan Jeffery, Ryan McDonagh, ***Ben Street

* – Indicates repeat selection



עם (

SCO	RING LEADERS (All Games)					
Rk	Name (Team, Yr., Pos.)	GP	PPG	G	Α	Pts.
1.	MacGregor Sharp (UMD, Sr., C)	43	1.16	26	24	50
	Garrett Roe (SCSU, So., F)	43 38				48
2.			1.26	17	31	
4	Justin Fontaine (UMD, So., W)	43	1.12	15	33	48
4.	Ryan Stoa (UM, Jr., F)	36	1.28	24	22	46
5.	Jordan Schroeder (UM, Fr., F)	35	1.29	13	32	45
6.	Ryan Lasch (SCSU, Jr., F)	38	1.11	18	24	42
	Mike Connolly (UMD, Fr., F)	43	0.98	13	29	42
8.	Anthony Maiani (DU, So., F)	40	1.02	11	30	41
9.	Ryan Duncan (UND, Sr., F)	43	0.91	20	19	39
10.	Chad Rau (CC, Sr., C)	38	0.97	18	19	37
	Rhett Rakhshani (DU, Jr., F)	38	0.97	15	22	37
	Jamie McBain (UW, Jr., D)	40	0.93	7	30	37
13.	Eric Walsky (CC, Sr., F)	38	0.95	12	24	36
14.	Patrick Wiercioch (DU, Fr., D)	36	0.97	12	23	35
	Brad Miller (UND, Sr., D)	41	0.85	6	29	35
	Chris VandeVelde (UND, Jr., F)	43	0.81	18	17	35
17.	Jay Barriball (UM, Jr., F)	34	1.00	11	23	34
18.	Paul Crowder (UAA, Jr., F)	35	0.94	14	19	33
	Cade Fairchild (UM, So., D)	35	0.94	9	24	33
	Garrett Raboin (SCSU, Jr., D)	38	0.87	10	23	33
	Derek Stepan (UW, Fr., F)	40	0.82	9	24	33
22.	Chay Genoway (UND, Jr., D)	42	0.76	3	29	32
23.	Kevin Clark (UAA, Jr., F)	34	0.91	13	18	31
201	Mick Berge (MSU, Sr., F)	38	0.82	7	24	31
	Kurt Davis (MSU, So., D)	38	0.82	6	25	31
	Joe Colborne (DU, Fr., F)	40	0.78	10	21	31
27.	Kael Mouillierat (MSU, Jr., F)	30	1.00	17	13	30
27.	Tom Gorowsky (UW, Sr., F)	36	0.83	12	18	30
29.	Jason Gregoire (UND, Fr., F)			12 12	10 17	
29.	-	42 43	0.69	10		29
	Jack Connolly (UMD, Fr., C)	45	0.67	10	19	29
DEF						
	ENSEMEN SCORING LEADER	RS (All o	Games)			
Rk		RS (All o GP	Games) PPG	G	А	Pts.
Rk 1.	ENSEMEN SCORING LEADER Name (Team, Yr.) Jamie McBain (UW, Jr.)	-	PPG	G 7		
1.	Name (Team, Yr.) Jamie McBain (UW, Jr.)	GP 40	PPG 0.93	7	30	37
	Name (Team, Yr.) Jamie McBain (UW, Jr.) Patrick Wiercioch (DU, Fr.)	GP 40 36	PPG 0.93 0.97	7 12	30 23	37 35
1. 2.	Name (Team, Yr.) Jamie McBain (UW, Jr.) Patrick Wiercioch (DU, Fr.) Brad Miller (UND, Sr.)	GP 40 36 41	PPG 0.93 0.97 0.85	7 12 6	30 23 29	37 35 35
1.	Name (Team, Yr.) Jamie McBain (UW, Jr.) Patrick Wiercioch (DU, Fr.) Brad Miller (UND, Sr.) Cade Fairchild (UM, So.)	GP 40 36 41 35	PPG 0.93 0.97 0.85 0.94	7 12 6 9	30 23 29 24	37 35 35 33
1. 2. 4.	Name (Team, Yr.) Jamie McBain (UW, Jr.) Patrick Wiercioch (DU, Fr.) Brad Miller (UND, Sr.) Cade Fairchild (UM, So.) Garrett Raboin (SCSU, Jr.)	GP 40 36 41 35 38	PPG 0.93 0.97 0.85 0.94 0.87	7 12 6 9 10	30 23 29 24 23	37 35 35 33 33
1. 2. 4. 6.	Name (Team, Yr.) Jamie McBain (UW, Jr.) Patrick Wiercioch (DU, Fr.) Brad Miller (UND, Sr.) Cade Fairchild (UM, So.) Garrett Raboin (SCSU, Jr.) Chay Genoway (UND, Jr.)	GP 40 36 41 35 38 42	PPG 0.93 0.97 0.85 0.94 0.87 0.76	7 12 6 9 10 3	30 23 29 24 23 29	37 35 35 33 33 32
1. 2. 4. 6. 7.	Name (Team, Yr.) Jamie McBain (UW, Jr.) Patrick Wiercioch (DU, Fr.) Brad Miller (UND, Sr.) Cade Fairchild (UM, So.) Garrett Raboin (SCSU, Jr.) Chay Genoway (UND, Jr.) Kurt Davis (MSU, So.)	GP 40 36 41 35 38 42 38	PPG 0.93 0.97 0.85 0.94 0.87 0.76 0.82	7 12 6 9 10 3 6	30 23 29 24 23 29 25	37 35 35 33 33 32 31
1. 2. 4. 6. 7. 8.	Name (Team, Yr.) Jamie McBain (UW, Jr.) Patrick Wiercioch (DU, Fr.) Brad Miller (UND, Sr.) Cade Fairchild (UM, So.) Garrett Raboin (SCSU, Jr.) Chay Genoway (UND, Jr.) Kurt Davis (MSU, So.) Josh Meyers (UMD, Sr.)	GP 40 36 41 35 38 42 38 43	PPG 0.93 0.97 0.85 0.94 0.87 0.76 0.82 0.65	7 12 6 9 10 3 6 10	30 23 29 24 23 29 25 18	37 35 35 33 33 32 31 28
1. 2. 4. 6. 7.	Name (Team, Yr.) Jamie McBain (UW, Jr.) Patrick Wiercioch (DU, Fr.) Brad Miller (UND, Sr.) Cade Fairchild (UM, So.) Garrett Raboin (SCSU, Jr.) Chay Genoway (UND, Jr.) Kurt Davis (MSU, So.) Josh Meyers (UMD, Sr.) Brian Connelly (CC, Jr.)	GP 40 36 41 35 38 42 38 43 38	PPG 0.93 0.97 0.85 0.94 0.87 0.87 0.82 0.65 0.71	7 12 6 9 10 3 6 10 3	30 23 29 24 23 29 25 18 24	37 35 35 33 33 32 31 28 27
1. 2. 4. 6. 7. 8.	Name (Team, Yr.) Jamie McBain (UW, Jr.) Patrick Wiercioch (DU, Fr.) Brad Miller (UND, Sr.) Cade Fairchild (UM, So.) Garrett Raboin (SCSU, Jr.) Chay Genoway (UND, Jr.) Kurt Davis (MSU, So.) Josh Meyers (UMD, Sr.)	GP 40 36 41 35 38 42 38 43	PPG 0.93 0.97 0.85 0.94 0.87 0.76 0.82 0.65	7 12 6 9 10 3 6 10	30 23 29 24 23 29 25 18	37 35 35 33 33 32 31 28
1. 2. 4. 6. 7. 8. 9.	Name (Team, Yr.) Jamie McBain (UW, Jr.) Patrick Wiercioch (DU, Fr.) Brad Miller (UND, Sr.) Cade Fairchild (UM, So.) Garrett Raboin (SCSU, Jr.) Chay Genoway (UND, Jr.) Kurt Davis (MSU, So.) Josh Meyers (UMD, Sr.) Brian Connelly (CC, Jr.)	GP 40 36 41 35 38 42 38 43 38 43	PPG 0.93 0.97 0.85 0.94 0.87 0.76 0.82 0.65 0.71 0.63	7 12 6 9 10 3 6 10 3	30 23 29 24 23 29 25 18 24	37 35 35 33 33 32 31 28 27
1. 2. 4. 6. 7. 8. 9.	Name (Team, Yr.) Jamie McBain (UW, Jr.) Patrick Wiercioch (DU, Fr.) Brad Miller (UND, Sr.) Cade Fairchild (UM, So.) Garrett Raboin (SCSU, Jr.) Chay Genoway (UND, Jr.) Kurt Davis (MSU, So.) Josh Meyers (UMD, Sr.) Brian Connelly (CC, Jr.) Evan Oberg (UMD, So.)	GP 40 36 41 35 38 42 38 43 38 43	PPG 0.93 0.97 0.85 0.94 0.87 0.76 0.82 0.65 0.71 0.63	7 12 6 9 10 3 6 10 3	30 23 29 24 23 29 25 18 24	37 35 35 33 33 32 31 28 27
1. 2. 4. 6. 7. 8. 9.	Name (Team, Yr.) Jamie McBain (UW, Jr.) Patrick Wiercioch (DU, Fr.) Brad Miller (UND, Sr.) Cade Fairchild (UM, So.) Garrett Raboin (SCSU, Jr.) Chay Genoway (UND, Jr.) Kurt Davis (MSU, So.) Josh Meyers (UMD, Sr.) Brian Connelly (CC, Jr.) Evan Oberg (UMD, So.) SHMAN SCORING LEADERS	GP 40 36 41 35 38 42 38 43 38 43 (All Gan	PPG 0.93 0.97 0.85 0.94 0.87 0.76 0.82 0.65 0.71 0.63 mes)	7 12 9 10 3 6 10 3 7	30 23 29 24 23 29 25 18 24 20	37 35 35 33 32 31 28 27 27
1. 2. 4. 6. 7. 8. 9. FRE Rk	Name (Team, Yr.) Jamie McBain (UW, Jr.) Patrick Wiercioch (DU, Fr.) Brad Miller (UND, Sr.) Cade Fairchild (UM, So.) Garrett Raboin (SCSU, Jr.) Chay Genoway (UND, Jr.) Kurt Davis (MSU, So.) Josh Meyers (UMD, Sr.) Brian Connelly (CC, Jr.) Evan Oberg (UMD, So.) SHMAN SCORING LEADERS Name (Team, Pos.) Jordan Schroeder (UM, F)	GP 40 36 41 35 38 42 38 43 38 43 (All Gan GP	PPG 0.93 0.97 0.85 0.94 0.87 0.76 0.82 0.65 0.71 0.63 mes) PPG	7 12 6 9 10 3 6 10 3 7 G	30 23 29 24 23 29 25 18 24 20 A	37 35 35 33 33 32 31 28 27 27 27 Pts.
1. 2. 4. 6. 7. 8. 9. FRE Rk 1.	Name (Team, Yr.) Jamie McBain (UW, Jr.) Patrick Wiercioch (DU, Fr.) Brad Miller (UND, Sr.) Cade Fairchild (UM, So.) Garrett Raboin (SCSU, Jr.) Chay Genoway (UND, Jr.) Kurt Davis (MSU, So.) Josh Meyers (UMD, Sr.) Brian Connelly (CC, Jr.) Evan Oberg (UMD, So.) SHMAN SCORING LEADERS Name (Team, Pos.)	GP 40 36 41 35 38 42 38 43 38 43 38 43 (All Gan GP 35	PPG 0.93 0.97 0.85 0.94 0.87 0.76 0.82 0.65 0.71 0.63 mes) PPG 1.29	7 12 6 9 10 3 6 10 3 7 G 13	30 23 29 24 23 29 25 18 24 20 A 32	37 35 35 33 33 32 31 28 27 27 27 Pts. 45
1. 2. 4. 6. 7. 8. 9. FRE Rk 1. 2.	Name (Team, Yr.) Jamie McBain (UW, Jr.) Patrick Wiercioch (DU, Fr.) Brad Miller (UND, Sr.) Cade Fairchild (UM, So.) Garrett Raboin (SCSU, Jr.) Chay Genoway (UND, Jr.) Kurt Davis (MSU, So.) Josh Meyers (UMD, Sr.) Brian Connelly (CC, Jr.) Evan Oberg (UMD, So.) SHMAN SCORING LEADERS Name (Team, Pos.) Jordan Schroeder (UM, F) Mike Connolly (UMD, F) Patrick Wiercioch (DU, D)	GP 40 36 41 35 38 42 38 43 38 43 38 43 (All Gan GP 35 43	PPG 0.93 0.97 0.85 0.94 0.87 0.76 0.82 0.65 0.71 0.63 PPG 1.29 0.98 0.97	7 12 9 10 3 6 10 3 7 G 13 13 13	30 23 29 24 23 29 25 18 24 20 A 32 29 23	37 35 33 33 32 31 28 27 27 27 Pts. 45 42 35
1. 2. 4. 6. 7. 8. 9. FRE Rk 1. 2. 3. 4.	Name (Team, Yr.) Jamie McBain (UW, Jr.) Patrick Wiercioch (DU, Fr.) Brad Miller (UND, Sr.) Cade Fairchild (UM, So.) Garrett Raboin (SCSU, Jr.) Chay Genoway (UND, Jr.) Kurt Davis (MSU, So.) Josh Meyers (UMD, Sr.) Brian Connelly (CC, Jr.) Evan Oberg (UMD, So.) SHMAN SCORING LEADERS Name (Team, Pos.) Jordan Schroeder (UM, F) Mike Connolly (UMD, F) Patrick Wiercioch (DU, D) Derek Stepan (UW, F)	GP 40 36 41 35 38 42 38 43 38 43 38 43 (All Gan GP 35 43 36 40	PPG 0.93 0.97 0.85 0.94 0.87 0.76 0.82 0.65 0.71 0.63 nes) PPG 1.29 0.98 0.97 0.82	7 12 9 10 3 6 10 3 7 G 13 13 12 9	30 23 29 24 23 29 25 18 24 20 A 32 29 23 24	37 35 33 33 32 31 28 27 27 27 Pts. 45 42 35 33
1. 2. 4. 6. 7. 8. 9. FRE Rk 1. 2. 3. 4. 5.	Name (Team, Yr.) Jamie McBain (UW, Jr.) Patrick Wiercioch (DU, Fr.) Brad Miller (UND, Sr.) Cade Fairchild (UM, So.) Garrett Raboin (SCSU, Jr.) Chay Genoway (UND, Jr.) Kurt Davis (MSU, So.) Josh Meyers (UMD, Sr.) Brian Connelly (CC, Jr.) Evan Oberg (UMD, So.) SHMAN SCORING LEADERS Name (Team, Pos.) Jordan Schroeder (UM, F) Mike Connolly (UMD, F) Patrick Wiercioch (DU, D) Derek Stepan (UW, F) Joe Colborne (DU, F)	GP 40 36 41 35 38 42 38 43 38 43 38 43 (All Gan GP 35 43 36 40 40	PPG 0.93 0.97 0.85 0.94 0.87 0.76 0.82 0.65 0.71 0.63 nes) PPG 1.29 0.98 0.97 0.82 0.97 0.82 0.78	7 12 6 9 10 3 6 10 3 7 G 13 13 12 9 10	30 23 29 24 23 29 25 18 24 20 A 32 29 23 24 21	37 35 33 33 31 28 27 27 27 Pts. 45 42 35 33 31
1. 2. 4. 6. 7. 8. 9. FRE Rk 1. 2. 3. 4.	Name (Team, Yr.) Jamie McBain (UW, Jr.) Patrick Wiercioch (DU, Fr.) Brad Miller (UND, Sr.) Cade Fairchild (UM, So.) Garrett Raboin (SCSU, Jr.) Chay Genoway (UND, Jr.) Kurt Davis (MSU, So.) Josh Meyers (UMD, Sr.) Brian Connelly (CC, Jr.) Evan Oberg (UMD, So.) SHMAN SCORING LEADERS Name (Team, Pos.) Jordan Schroeder (UM, F) Mike Connolly (UMD, F) Patrick Wiercioch (DU, D) Derek Stepan (UW, F) Joe Colborne (DU, F) Jason Gregoire (UND, F)	GP 40 36 41 35 38 42 38 43 38 43 (All Gan GP 35 43 36 40 40 40 42	PPG 0.93 0.97 0.85 0.94 0.87 0.76 0.82 0.65 0.71 0.63 Nes) PPG 1.29 0.98 0.97 0.82 0.97 0.82 0.78 0.69	7 12 6 9 10 3 6 10 3 7 G 13 13 12 9 10 12	30 23 29 24 23 25 18 24 20 A 32 29 23 24 21 17	37 35 33 33 31 28 27 27 27 Pts. 45 42 35 33 31 29
1. 2. 4. 6. 7. 8. 9. FRE Rk 1. 2. 3. 4. 5. 6.	Name (Team, Yr.) Jamie McBain (UW, Jr.) Patrick Wiercioch (DU, Fr.) Brad Miller (UND, Sr.) Cade Fairchild (UM, So.) Garrett Raboin (SCSU, Jr.) Chay Genoway (UND, Jr.) Kurt Davis (MSU, So.) Josh Meyers (UMD, Sr.) Brian Connelly (CC, Jr.) Evan Oberg (UMD, So.) SHMAN SCORING LEADERS Name (Team, Pos.) Jordan Schroeder (UM, F) Mike Connolly (UMD, F) Patrick Wiercioch (DU, D) Derek Stepan (UW, F) Joe Colborne (DU, F) Jason Gregoire (UND, F)	GP 40 36 41 35 38 42 38 43 38 43 38 43 (All Gan GP 35 43 36 40 40 40 42 43	PPG 0.93 0.97 0.85 0.94 0.87 0.76 0.82 0.65 0.71 0.63 0.65 0.71 0.63 1.29 0.98 0.97 0.82 0.97 0.82 0.78 0.69 0.67	7 12 6 9 10 3 6 10 3 7 G 13 13 12 9 10 12 10	30 23 29 24 23 25 18 24 20 A 32 29 23 24 21 17 19	37 35 33 33 31 28 27 27 27 Pts. 45 42 35 33 31 29 29
1. 2. 4. 6. 7. 8. 9. FRE Rk 1. 2. 3. 4. 5.	Name (Team, Yr.) Jamie McBain (UW, Jr.) Patrick Wiercioch (DU, Fr.) Brad Miller (UND, Sr.) Cade Fairchild (UM, So.) Garrett Raboin (SCSU, Jr.) Chay Genoway (UND, Jr.) Kurt Davis (MSU, So.) Josh Meyers (UMD, Sr.) Brian Connelly (CC, Jr.) Evan Oberg (UMD, So.) SHMAN SCORING LEADERS Name (Team, Pos.) Jordan Schroeder (UM, F) Mike Connolly (UMD, F) Patrick Wiercioch (DU, D) Derek Stepan (UW, F) Joe Colborne (DU, F) Jason Gregoire (UND, F) Mike Louwerse (MSU, F)	GP 40 36 41 35 38 42 38 43 38 43 38 43 (All Gan GP 35 43 36 40 40 40 42 43 36	PPG 0.93 0.97 0.85 0.94 0.87 0.76 0.82 0.65 0.71 0.63 NPG 1.29 0.98 0.97 0.82 0.78 0.69 0.67 0.72	7 12 6 9 10 3 6 10 3 7 G 13 13 12 9 10 12 10 13	30 23 29 24 23 29 25 18 24 20 A 32 29 23 24 21 17 19 13	37 35 33 33 31 28 27 27 27 Pts. 45 42 35 33 31 29 29 26
1. 2. 4. 6. 7. 8. 9. FRE Rk 1. 2. 3. 4. 5. 6.	Name (Team, Yr.) Jamie McBain (UW, Jr.) Patrick Wiercioch (DU, Fr.) Brad Miller (UND, Sr.) Cade Fairchild (UM, So.) Garrett Raboin (SCSU, Jr.) Chay Genoway (UND, Jr.) Kurt Davis (MSU, So.) Josh Meyers (UMD, Sr.) Brian Connelly (CC, Jr.) Evan Oberg (UMD, So.) SHMAN SCORING LEADERS Name (Team, Pos.) Jordan Schroeder (UM, F) Mike Connolly (UMD, F) Patrick Wiercioch (DU, D) Derek Stepan (UW, F) Joe Colborne (DU, F) Jason Gregoire (UND, F)	GP 40 36 41 35 38 42 38 43 38 43 38 43 (All Gan GP 35 43 36 40 40 40 42 43	PPG 0.93 0.97 0.85 0.94 0.87 0.76 0.82 0.65 0.71 0.63 0.65 0.71 0.63 1.29 0.98 0.97 0.82 0.97 0.82 0.78 0.69 0.67	7 12 6 9 10 3 6 10 3 7 G 13 13 12 9 10 12 10	30 23 29 24 23 25 18 24 20 A 32 29 23 24 21 17 19	37 35 33 33 31 28 27 27 27 Pts. 45 42 35 33 31 29 29

GOALS AGAINST AVERAGE (All Games)

Rk	Name (Team, Yr.)	GAA
1.	Alex Stalock (UMD, So.)	2.13
2.	Marc Cheverie (DU, So.)	2.34
3.	Shane Connelly (UW, Sr.)	2.51
4.	Brad Eidsness (UND, Fr.)	2.56
5.	Bryce Christianson (UAA, So.)	2.60
6.	Richard Bachman (CC, So.)	2.63
7.	Jase Weslosky (SCSU, Jr.)	2.70
8.	Alex Kangas (UM, So.)	2.79
9.	Mike Zacharias (MSU, Sr.)	2.99
10.	Rob Noland (MTU, Sr.)	3.05

SAVE PERCENTAGE (All Games)

Name (Team, Yr.)	SV%
Alex Stalock (UMD, So.)	.924
Marc Cheverie (DU, So.)	.921
Richard Bachman (CC, So.)	.914
Shane Connelly (UW, Sr.)	.913
Jase Weslosky (SCSU, Jr.)	.913
Mike Zacharias (MSU. Sr.)	.911
Brad Eidsness (UND, Fr.)	.906
Alex Kangas (UM, So.)	.901
Rob Nolan (MTU, Sr.)	.894
Bryce Christianson (UAA, So.)	.893
	Alex Stalock (UMD, So.) Marc Cheverie (DU, So.) Richard Bachman (CC, So.) Shane Connelly (UW, Sr.) Jase Weslosky (SCSU, Jr.) Mike Zacharias (MSU. Sr.) Brad Eidsness (UND, Fr.) Alex Kangas (UM, So.) Rob Nolan (MTU, Sr.)

WINNING PERCENTAGE (All Games)

Rk	Name (Team, Yr.)	Pct.
1.	Brad Eidsness (UND, Fr.)	.650
2.	Marc Cheverie (DU, So.)	.638
3.	Alex Stalock (UMD, So.)	.595
4.	Alex Kangas (UM, So.)	.588
5.	Shane Connelly (UW, Sr.)	.568
	Jase Weslosky (SCSU, Jr.)	.568
7.	Richard Bachman (CC, So.)	.543
8.	Mike Zacharias (MSU, Sr.)	.500
	Bryce Christianson (UAA, So.)	.500
10.	Jon Olthuis (UAA, Jr.)	.406

WINS (All Games)

Rk	Name (Team, Yr.	W-L-T
1.	Brad Eidsness (UND, Fr.)	24-12-4
2.	Marc Cheverie (DU, So.)	23-12-5
3.	Alex Stalock (UMD, So.)	21-13-8
4.	Shane Connelly (UW, Sr.)	19-14-4
5.	Alex Kangas (UM, So.)	17-11-6
6.	Jase Weslosky (SCSU, Jr.)	16-13-2
7.	Richard Bachman (CC, So.)	14-11-10
	Mike Zacharias (MSU, Sr.)	14-14-6
9.	Bryce Christianson (UAA, So.)	8-8-4
10.	Jon Olthuis (UAA, Jr.)	6-9-1

sco	RING LEADERS (WCHA Games)					
Rk	Name (Team, Yr., Pos.)	GP	PPG	G	А	Pts.
пк 1.	Ryan Stoa (UM, Jr., F)	27	1.33	19	17	36
1. 2.	Jordan Schroeder (UM, Fr., F)	27	1.25	19	24	35
2. 3.	Justin Fontaine (UMD, So., W)	28 28	1.23	10	24 24	33 34
3. 4.	Ryan Lasch (SCSU, Jr., F)	28 28	1.21	15	24 15	34 30
4. 5.	•	28 28	1.07		19	29
5.	Garrett Roe (SCSU, So., F)			10		
7	Anthony Maiani (DU, So., F) Kael Mouillierat (MSU, Jr., F)	28 25	1.04	8	21	29
7.	Ryan Duncan (UND, Sr., F)	25 28	1.12	16	12 15	28 28
	•	20 28	1.00	13	15 15	20 28
	Chad Rau (CC, Sr., C) Jamie McBain (UW, Jr., D)	28 28	1.00 1.00	13 6	22	28 28
11	MacGregor Sharp (UMD, Sr., C)					
11.	5 1	28 28	0.96 0.96	13 10	14	27 27
13.	Eric Walsky (CC, Sr., F)	28 24			17	27
15.	Patrick Wiercioch (DU, Fr., D)	24 26	1.08 1.00	8 11	18 15	20 26
15.	Rhett Rakhshani (DU, Jr., F)	26 26	0.96	7		20 25
15.	Jay Barriball (UM, Jr., F)	20 28	0.96	8	18	25 25
17.	Garrett Raboin (SCSU, Jr., D) Rylan Galiardi (MSU, So., F)	28 28	0.89	о 8	17 16	25 24
17.	Cade Fairchild (UM, So., D)	28 28	0.86	0 7	17	24
	Kurt Davis (MSU, So., D)	28 28	0.86	4	20	24
20.	Paul Crowder (UAA, Jr., F)	20 27	0.85	4 11	20 12	24
20.	Mike Connolly (UMD, Fr., W)	27	0.83	8	12	23
	Derek Stepan (UW, Fr., F)	28 28	0.82	6 6	17	23
23.	Joe Colborne (DU, Fr., F)	28	0.82	8	14	23
25.	Mick Berge (MSU, Sr., F)	28	0.79	6	16	22
25.	Chris VandeVelde (UND, Jr., F)	20 28	0.79 0.75	10	11	22
23.	7 others tied w/ 21	20	0.75	10	••	21
DEF	ENSEMEN SCORING LEADER	RS (WC	HA Gam	es)		
DEF Rk	ENSEMEN SCORING LEADER Name (Team, Yr.)	RS (WC GP	HA Gam PPG	es) G	A	Pts.
		-			A 22	Pts. 28
Rk	Name (Team, Yr.)	GP	PPG	G		
Rk 1.	Name (Team, Yr.) Jamie McBain (UW, Jr.) Patrick Wiercioch (DU, Fr.)	GP 28	PPG 1.00	G 6	22	28
Rk 1. 2.	Name (Team, Yr.) Jamie McBain (UW, Jr.) Patrick Wiercioch (DU, Fr.) Garrett Raboin (SCSU, Jr.)	GP 28 24	PPG 1.00 1.08	G 6 8	22 18	28 26
Rk 1. 2. 3.	Name (Team, Yr.) Jamie McBain (UW, Jr.) Patrick Wiercioch (DU, Fr.)	GP 28 24 28	PPG 1.00 1.08 0.89	G 6 8 8	22 18 17	28 26 25
Rk 1. 2. 3.	Name (Team, Yr.) Jamie McBain (UW, Jr.) Patrick Wiercioch (DU, Fr.) Garrett Raboin (SCSU, Jr.) Cade Fairchild (UM, So.)	GP 28 24 28 28	PPG 1.00 1.08 0.89 0.86	G 6 8 8 7	22 18 17 17	28 26 25 24
Rk 1. 2. 3. 4.	Name (Team, Yr.) Jamie McBain (UW, Jr.) Patrick Wiercioch (DU, Fr.) Garrett Raboin (SCSU, Jr.) Cade Fairchild (UM, So.) Kurt Davis (MSU, So.)	GP 28 24 28 28 28 28	PPG 1.00 1.08 0.89 0.86 0.86	G 6 8 8 7 4	22 18 17 17 20	28 26 25 24 24
Rk 1. 2. 3. 4.	Name (Team, Yr.) Jamie McBain (UW, Jr.) Patrick Wiercioch (DU, Fr.) Garrett Raboin (SCSU, Jr.) Cade Fairchild (UM, So.) Kurt Davis (MSU, So.) Josh Meyers (UMD, Sr.)	GP 28 24 28 28 28 28 28	PPG 1.00 1.08 0.89 0.86 0.86 0.75	G 8 8 7 4 7	22 18 17 17 20 14	28 26 25 24 24 21
Rk 1. 2. 3. 4.	Name (Team, Yr.) Jamie McBain (UW, Jr.) Patrick Wiercioch (DU, Fr.) Garrett Raboin (SCSU, Jr.) Cade Fairchild (UM, So.) Kurt Davis (MSU, So.) Josh Meyers (UMD, Sr.) Brian Connelly (CC, Jr.)	GP 28 24 28 28 28 28 28 28 28	PPG 1.00 1.08 0.89 0.86 0.86 0.75 0.75	G 8 8 7 4 7 2	22 18 17 17 20 14 19	28 26 25 24 24 21 21
Rk 1. 2. 3. 4. 6.	Name (Team, Yr.) Jamie McBain (UW, Jr.) Patrick Wiercioch (DU, Fr.) Garrett Raboin (SCSU, Jr.) Cade Fairchild (UM, So.) Kurt Davis (MSU, So.) Josh Meyers (UMD, Sr.) Brian Connelly (CC, Jr.) Brad Miller (UND, Sr.)	GP 28 24 28 28 28 28 28 28 28 28 28 27	PPG 1.00 1.08 0.89 0.86 0.86 0.75 0.75 0.75	G 8 8 7 4 7 2 4	22 18 17 17 20 14 19 15	28 26 25 24 24 21 21 21 19
 Rk 1. 2. 3. 4. 6. 8. 9. 	Name (Team, Yr.) Jamie McBain (UW, Jr.) Patrick Wiercioch (DU, Fr.) Garrett Raboin (SCSU, Jr.) Cade Fairchild (UM, So.) Kurt Davis (MSU, So.) Josh Meyers (UMD, Sr.) Brian Connelly (CC, Jr.) Brad Miller (UND, Sr.) Chay Genoway (UND, Jr.)	GP 28 24 28 28 28 28 28 28 28 28 27 27 27	PPG 1.00 1.08 0.89 0.86 0.75 0.75 0.75 0.70 0.67	G 6 8 7 4 7 2 4 7 2 4 1	22 18 17 17 20 14 19 15 17	28 26 25 24 24 21 21 19 18
 Rk 1. 2. 3. 4. 6. 8. 9. 10. 	Name (Team, Yr.) Jamie McBain (UW, Jr.) Patrick Wiercioch (DU, Fr.) Garrett Raboin (SCSU, Jr.) Cade Fairchild (UM, So.) Kurt Davis (MSU, So.) Josh Meyers (UMD, Sr.) Brian Connelly (CC, Jr.) Brad Miller (UND, Sr.) Chay Genoway (UND, Jr.) Brendan Smith (UW, So.) Patrick Mullen (DU, Sr.)	 GP 28 24 28 28 28 28 28 27 20 26 	PPG 1.00 1.08 0.89 0.86 0.75 0.75 0.75 0.70 0.67 0.80 0.62	G 6 8 7 4 7 2 4 7 2 4 1 6 2	22 18 17 17 20 14 19 15 17 10	28 26 25 24 24 21 21 19 18 16
 Rk 1. 2. 3. 4. 6. 8. 9. 10. FRE 	Name (Team, Yr.) Jamie McBain (UW, Jr.) Patrick Wiercioch (DU, Fr.) Garrett Raboin (SCSU, Jr.) Cade Fairchild (UM, So.) Kurt Davis (MSU, So.) Josh Meyers (UMD, Sr.) Brian Connelly (CC, Jr.) Brad Miller (UND, Sr.) Chay Genoway (UND, Jr.) Brendan Smith (UW, So.) Patrick Mullen (DU, Sr.)	GP 28 24 28 28 28 28 28 28 27 20 26 (WCHA	PPG 1.00 1.08 0.89 0.86 0.75 0.75 0.70 0.67 0.80 0.62 Games)	G 6 8 7 4 7 2 4 1 6 2	22 18 17 17 20 14 19 15 17 10 14	28 26 25 24 21 21 19 18 16 16
Rk 1. 2. 3. 4. 6. 8. 9. 10. FRE Rk	Name (Team, Yr.) Jamie McBain (UW, Jr.) Patrick Wiercioch (DU, Fr.) Garrett Raboin (SCSU, Jr.) Cade Fairchild (UM, So.) Kurt Davis (MSU, So.) Josh Meyers (UMD, Sr.) Brian Connelly (CC, Jr.) Brad Miller (UND, Sr.) Chay Genoway (UND, Jr.) Brendan Smith (UW, So.) Patrick Mullen (DU, Sr.) SHMAN SCORING LEADERS Name (Team, Pos.)	GP 28 24 28 28 28 28 28 28 27 20 26 (WCHA GP	PPG 1.00 1.08 0.89 0.86 0.75 0.75 0.70 0.67 0.80 0.62 Games) PPG	G 6 8 7 4 7 2 4 1 6 2 G	22 18 17 17 20 14 19 15 17 10 14	28 26 25 24 21 21 19 18 16 16 16
 Rk 1. 2. 3. 4. 6. 8. 9. 10. FRE Rk 1. 	Name (Team, Yr.) Jamie McBain (UW, Jr.) Patrick Wiercioch (DU, Fr.) Garrett Raboin (SCSU, Jr.) Cade Fairchild (UM, So.) Kurt Davis (MSU, So.) Josh Meyers (UMD, Sr.) Brian Connelly (CC, Jr.) Brad Miller (UND, Sr.) Chay Genoway (UND, Jr.) Brendan Smith (UW, So.) Patrick Mullen (DU, Sr.) SHMAN SCORING LEADERS Name (Team, Pos.) Jordan Schroeder (UMD, F)	GP 28 24 28 28 28 28 28 27 20 26 (WCHA GP 28	PPG 1.00 1.08 0.89 0.86 0.75 0.75 0.75 0.70 0.67 0.80 0.62 Games) PPG 1.25	G 6 8 7 4 7 2 4 7 2 4 1 6 2 G 11	22 18 17 17 20 14 19 15 17 10 14 A 24	28 26 25 24 21 21 19 18 16 16 16 Pts. 35
Rk 1. 2. 3. 4. 6. 8. 9. 10. FRE Rk 1. 2.	Name (Team, Yr.) Jamie McBain (UW, Jr.) Patrick Wiercioch (DU, Fr.) Garrett Raboin (SCSU, Jr.) Cade Fairchild (UM, So.) Kurt Davis (MSU, So.) Josh Meyers (UMD, Sr.) Brian Connelly (CC, Jr.) Brad Miller (UND, Sr.) Chay Genoway (UND, Jr.) Brendan Smith (UW, So.) Patrick Mullen (DU, Sr.) SHMAN SCORING LEADERS Name (Team, Pos.) Jordan Schroeder (UMD, F) Patrick Wiercioch (DU, D)	GP 28 24 28 28 28 28 28 28 27 20 26 (WCHA GP 28 24	PPG 1.00 1.08 0.89 0.86 0.75 0.75 0.75 0.70 0.67 0.80 0.62 Games) PPG 1.25 1.08	G 6 8 7 4 7 2 4 7 2 4 1 6 2 G 11 8	22 18 17 17 20 14 19 15 17 10 14 A 24 18	28 26 25 24 21 21 19 18 16 16 16 Pts. 35 26
 Rk 1. 2. 3. 4. 6. 8. 9. 10. FRE Rk 1. 	Name (Team, Yr.) Jamie McBain (UW, Jr.) Patrick Wiercioch (DU, Fr.) Garrett Raboin (SCSU, Jr.) Cade Fairchild (UM, So.) Kurt Davis (MSU, So.) Josh Meyers (UMD, Sr.) Brian Connelly (CC, Jr.) Brad Miller (UND, Sr.) Chay Genoway (UND, Jr.) Brendan Smith (UW, So.) Patrick Mullen (DU, Sr.) SHMAN SCORING LEADERS Name (Team, Pos.) Jordan Schroeder (UMD, F) Patrick Wiercioch (DU, D) Mike Connolly (UMD, W)	GP 28 24 28 28 28 28 28 27 20 26 (WCHA GP 28 24 28	PPG 1.00 1.08 0.89 0.86 0.75 0.75 0.75 0.70 0.67 0.80 0.62 Games) PPG 1.25 1.08 0.82	G 6 8 7 4 7 2 4 7 2 4 1 6 2 G 11 8 8	22 18 17 17 20 14 19 15 17 10 14 A 24 18 15	28 26 25 24 21 21 19 18 16 16 16 Pts. 35 26 23
 Rk 1. 2. 3. 4. 6. 8. 9. 10. FRE Rk 1. 2. 3. 	Name (Team, Yr.) Jamie McBain (UW, Jr.) Patrick Wiercioch (DU, Fr.) Garrett Raboin (SCSU, Jr.) Cade Fairchild (UM, So.) Kurt Davis (MSU, So.) Josh Meyers (UMD, Sr.) Brian Connelly (CC, Jr.) Brad Miller (UND, Sr.) Chay Genoway (UND, Jr.) Brendan Smith (UW, So.) Patrick Mullen (DU, Sr.) SHMAN SCORING LEADERS Name (Team, Pos.) Jordan Schroeder (UMD, F) Patrick Wiercioch (DU, D) Mike Connolly (UMD, W) Derek Stepan (UW, F)	GP 28 24 28 28 28 28 28 27 27 20 26 (WCHA GP 28 24 28 24 28 28	PPG 1.00 1.08 0.89 0.86 0.75 0.75 0.70 0.67 0.80 0.62 Games) PPG 1.25 1.08 0.82 0.82	G 6 8 7 4 7 2 4 7 2 4 1 6 2 G I 1 8 6 2	22 18 17 17 20 14 19 15 17 10 14 A 24 18 15 17	28 26 25 24 21 21 19 18 16 16 16 Pts. 35 26 23 23 23
Rk 1. 2. 3. 4. 6. 8. 9. 10. FRE Rk 1. 2. 3. 5.	Name (Team, Yr.) Jamie McBain (UW, Jr.) Patrick Wiercioch (DU, Fr.) Garrett Raboin (SCSU, Jr.) Cade Fairchild (UM, So.) Kurt Davis (MSU, So.) Josh Meyers (UMD, Sr.) Brian Connelly (CC, Jr.) Brad Miller (UND, Sr.) Chay Genoway (UND, Jr.) Brendan Smith (UW, So.) Patrick Mullen (DU, Sr.) SHMAN SCORING LEADERS Name (Team, Pos.) Jordan Schroeder (UMD, F) Patrick Wiercioch (DU, D) Mike Connolly (UMD, W) Derek Stepan (UW, F) Joe Colborne (DU, F)	GP 28 24 28 28 28 28 28 27 27 20 26 (WCHA GP 28 24 28 24 28 28 28	PPG 1.00 1.08 0.89 0.86 0.75 0.75 0.70 0.67 0.80 0.62 Games) PPG 1.25 1.08 0.82 0.82 0.79	G 6 8 7 4 7 2 4 7 2 4 1 6 2 G 11 8 8 6 8	22 18 17 17 20 14 19 15 17 10 14 A 24 18 15 17 14	28 26 25 24 21 21 19 18 16 16 16 Pts. 35 26 23 23 22
Rk 1. 2. 3. 4. 6. 8. 9. 10. FRE Rk 1. 2. 3. 5. 6.	Name (Team, Yr.) Jamie McBain (UW, Jr.) Patrick Wiercioch (DU, Fr.) Garrett Raboin (SCSU, Jr.) Cade Fairchild (UM, So.) Kurt Davis (MSU, So.) Josh Meyers (UMD, Sr.) Brian Connelly (CC, Jr.) Brad Miller (UND, Sr.) Chay Genoway (UND, Jr.) Brendan Smith (UW, So.) Patrick Mullen (DU, Sr.) SHMAN SCORING LEADERS Name (Team, Pos.) Jordan Schroeder (UMD, F) Patrick Wiercioch (DU, D) Mike Connolly (UMD, W) Derek Stepan (UW, F) Joe Colborne (DU, F) Brett Olson (MTU, C)	GP 28 24 28 28 28 28 28 27 27 20 26 (WCHA GP 28 24 28 28 28 28 28 28	PPG 1.00 1.08 0.89 0.86 0.75 0.75 0.70 0.67 0.80 0.62 Games) PPG 1.25 1.08 0.82 0.82 0.82 0.79 0.75	G 6 8 7 4 7 2 4 7 2 4 1 6 2 G I 1 8 8 6 8 9	22 18 17 17 20 14 19 15 17 10 14 24 18 15 17 14 12	28 26 25 24 21 21 19 18 16 16 16 Pts. 35 26 23 23 22 21
Rk 1. 2. 3. 4. 6. 8. 9. 10. FRE Rk 1. 2. 3. 5.	Name (Team, Yr.) Jamie McBain (UW, Jr.) Patrick Wiercioch (DU, Fr.) Garrett Raboin (SCSU, Jr.) Cade Fairchild (UM, So.) Kurt Davis (MSU, So.) Josh Meyers (UMD, Sr.) Brian Connelly (CC, Jr.) Brad Miller (UND, Sr.) Chay Genoway (UND, Jr.) Brendan Smith (UW, So.) Patrick Mullen (DU, Sr.) SHMAN SCORING LEADERS Name (Team, Pos.) Jordan Schroeder (UMD, F) Patrick Wiercioch (DU, D) Mike Connolly (UMD, W) Derek Stepan (UW, F) Joe Colborne (DU, F) Brett Olson (MTU, C) Mike Louwerse (MSU, F)	GP 28 24 28 28 28 28 27 27 20 26 (WCHA GP 28 24 28 28 28 28 28 28 28 28 26	PPG 1.00 1.08 0.89 0.86 0.75 0.75 0.70 0.67 0.80 0.62 Games) PPG 1.25 1.08 0.82 0.82 0.82 0.79 0.75 0.77	G 6 8 7 4 7 2 4 7 2 4 1 6 2 G 11 8 8 6 8 9 10	22 18 17 17 20 14 19 15 17 10 14 24 18 15 17 14 12 10	28 26 25 24 21 21 19 18 16 16 16 Pts. 35 26 23 23 22 21 20
Rk 1. 2. 3. 4. 6. 8. 9. 10. FRE Rk 1. 2. 3. 5. 6. 7.	Name (Team, Yr.) Jamie McBain (UW, Jr.) Patrick Wiercioch (DU, Fr.) Garrett Raboin (SCSU, Jr.) Cade Fairchild (UM, So.) Kurt Davis (MSU, So.) Josh Meyers (UMD, Sr.) Brian Connelly (CC, Jr.) Brad Miller (UND, Sr.) Chay Genoway (UND, Jr.) Brendan Smith (UW, So.) Patrick Mullen (DU, Sr.) SHMAN SCORING LEADERS Name (Team, Pos.) Jordan Schroeder (UMD, F) Patrick Wiercioch (DU, D) Mike Connolly (UMD, W) Derek Stepan (UW, F) Joe Colborne (DU, F) Brett Olson (MTU, C) Mike Louwerse (MSU, F) Jason Gregoire (UND, F)	GP 28 24 28 28 28 28 27 27 20 26 (WCHA 28 28 24 28 28 28 28 28 28 28 28 28 28 27	PPG 1.00 1.08 0.89 0.86 0.75 0.75 0.70 0.67 0.80 0.62 Games) PPG 1.25 1.08 0.82 0.82 0.82 0.79 0.75 0.77 0.74	G 6 8 7 4 7 2 4 7 2 4 1 6 2 G 11 8 8 6 8 9 10 10	22 18 17 17 20 14 19 15 17 10 14 12 17 14 12 10 10	28 26 25 24 21 21 19 18 16 16 16 Pts. 35 26 23 23 22 21 20 20
Rk 1. 2. 3. 4. 6. 8. 9. 10. FRE Rk 1. 2. 3. 5. 6.	Name (Team, Yr.) Jamie McBain (UW, Jr.) Patrick Wiercioch (DU, Fr.) Garrett Raboin (SCSU, Jr.) Cade Fairchild (UM, So.) Kurt Davis (MSU, So.) Josh Meyers (UMD, Sr.) Brian Connelly (CC, Jr.) Brad Miller (UND, Sr.) Chay Genoway (UND, Jr.) Brendan Smith (UW, So.) Patrick Mullen (DU, Sr.) SHMAN SCORING LEADERS Name (Team, Pos.) Jordan Schroeder (UMD, F) Patrick Wiercioch (DU, D) Mike Connolly (UMD, W) Derek Stepan (UW, F) Joe Colborne (DU, F) Brett Olson (MTU, C) Mike Louwerse (MSU, F)	GP 28 24 28 28 28 28 27 27 20 26 (WCHA GP 28 24 28 28 28 28 28 28 28 28 26	PPG 1.00 1.08 0.89 0.86 0.75 0.75 0.70 0.67 0.80 0.62 Games) PPG 1.25 1.08 0.82 0.82 0.82 0.79 0.75 0.77	G 6 8 7 4 7 2 4 7 2 4 1 6 2 G 11 8 8 6 8 9 10	22 18 17 17 20 14 19 15 17 10 14 24 18 15 17 14 12 10	28 26 25 24 21 21 19 18 16 16 16 Pts. 35 26 23 23 22 21 20

10. Jack Connolly (UMD, C)

GOALS AGAINST AVERAGE (WCHA Games)

Rk	Name (Team, Yr.)	GAA			
1.	Alex Stalock (UMD, So.)	2.39			
2.	Brad Eidsness (UND, Fr.)	2.39			
3.	Marc Cheverie (DU, So.)	2.41			
4.	Shane Connelly (UW, Sr.)	2.70			
5.	Richard Bachman (CC, So.)	2.73			
6.	Bryce Christianson (UAA, So.)	2.80			
7.	Jase Weslosky (SCSU, Jr.)	2.83			
8.	Alex Kangas (UM, So.)	2.91			
9.	Rob Nolan (MTU, Sr.)	2.94			
10.	Mike Zacharias (MSU, Sr.)	3.06			

SAVE PERCENTAGE (WCHA Games)

C VO
SV%
.918
.916
.913
.911
.910
.909
.907
.900
.896
.888

WINNING PERCENTAGE (WCHA Games)

Rk	Name (Team, Yr.)	Pct.
1.	Brad Eidsness (UND, Fr.)	.731
2.	Marc Cheverie (DU, So.)	.643
3.	Richard Bachman (CC, So.)	.574
4.	Shane Connelly (UW, Sr.)	.558
5.	Jase Weslosky (SCSU, Jr.)	.538
	Alex Kangas (UM, So.)	.538
7.	Alex Stalock (UMD, So.)	.482
8.	Mike Zacharias (MSU, Sr.)	.480
9.	Jon Olthuis (UAA, Jr.)	.423
10.	Bryce Christianson (UAA, So.)	.400

WINS (WCHA Games)

Rk	Name (Team, Yr.	W-L-T
1.	Brad Eidsness (UND, Fr.)	17-5-4
2.	Marc Cheverie (DU, So.)	16-8-4
3.	Shane Connelly (UW, Sr.)	13-10-3
	Jase Weslosky (SCSU, Jr.)	13-11-2
5.	Richard Bachman (CC, So.)	12-8-7
	Alex Kangas (UM, So.)	12-10-4
7.	Alex Stalock (UMD, So.)	10-11-7
	Mike Zacharias (MSU, Sr.)	10-11-4
9.	Jon Olthuis (UAA, Jr.)	5-7-1
10.	Bryce Christianson (UAA, So.)	4-7-4



2008-09 NCAA ATTENDANCE LEADERS (Per Game)

Rk	School	GP	Attendance	A/Game
1.	Wisconsin	22	303,261	13,785
2.	North Dakota	19	222,655	*11,719
3.	Minnesota	22	220,477	10,022
4.	Michigan	19	127,558	6,714
5.	Colorado College	21	138,039	6,573
6.	Nebraska-Omaha	21	130,428	6,211
7.	St. Cloud State	18	107,783	5,988
8.	Boston College	17	101,586	5,976
9.	New Hampshire	18	104,772	5,821
10.	Denver	23	128,882	5,604

*Indicates school record

רד (

2008-09 NCAA ATTENDANCE LEADERS (Total)

Rk	School	GP	Total
1.	Wisconsin	22	303,261
2.	North Dakota	19	222,655
3.	Minnesota	22	220,477
4.	Colorado College	21	138,039
5.	Nebraska-Omaha	21	130,428
6.	Denver	23	128,882
7.	Michigan	19	127,558
8.	Boston University	22	111,218
9.	St. Cloud State	18	107,783
10.	New Hampshire	18	104,772



The University of North Dakota ranked second in NCAA Division I hockey in both total and average attendance in 2008-09. The Sioux averaged a school-record 11,719 fans per game, the second straight season UND has set a new average attendance record.

NOTE: Figures listed are for home games only.



FIGHTING SIOUX HISTORY

(b. b.)

HORN

Sioux Hockey Pioneers
Sioux Hockey Chronology 107-112
1959 NCAA Champions 113
1963 NCAA Champions 114
1980 NCAA Champions 115
1982 NCAA Champions 116
1987 NCAA Champions 117
1997 NCAA Champions 118
2000 NCAA Champions 119
UND in the Postseason 120
UND in the WCHA Playoffs121-122
UND in the NCAA Tournament 123
All-Time NCAA Champions 124

By Chuck Johnson

Big-time hockey at the University of North Dakota, one of the most successful Division I programs in the United States, was the product of co-founders, the late Glenn "Red" Jarrett and Calvin Coolidge Marvin.

Marvin, a Warroad, Minn., native, who died on Sept. 5, 2004, recalled one of their early conversations: "Red said, 'Cal, get me a team, and I'll get you a schedule.' I said, 'Red, get me a schedule and I'll get you a team.""



Glenn "Red" Jarrett

Both lived up to their promises, and UND now has seven national title banners flying in the new Ralph Engelstad Arena. Only Michigan has more, with nine, and the Wolverines won early titles before schedule UND's even qualified the Sioux for national

competition and consideration.

Jarrett, an All-American halfback on UND's 1930 football team, was football coach and athletic director in the spring of 1947 when he made the move from club hockey. His decision was met with derision in Grand Forks, on and off the campus.

People wanted to know why UND needed another sport. Were not football and basketball – for men only at the time – enough?

Jarrett went ahead with his plan, anyway. He talked Fritz Crisler, the Michigan athletic director, into a two-game series against the Wolverines, in Ann Arbor at that. Jarrett also lined up other established college hockey programs for the first season – Minnesota, Colorado College and Michigan Tech.

Marvin, meanwhile, worked tirelessly recruiting players from northwestern Minnesota, particularly Warroad and Crookston. The Johnson brothers – Russell "Buzz" and Milton "Prince" – were already on campus, playing for the semipro Grand Forks Amerks. They were listed from Webster, S.D. (NBC anchor Tom Brokaw's home town), but they had grown up in Canada, and they could skate.

Bob Murray, like Marvin a World War II veteran, was brought in to play goalie. He was from Warroad, as were wings Gordon "Ginny" Christian, representing a famous hockey family, and Wes "Frisky" Cole, George Dickinson

and Ted Wilson. Standouts from Crookston included center Jim Medved, d e f e n s e m a n John Noah and wing Bill Sullivan.

Marvin, besides serving Coach Don Norman, formerly of Crookston Cathedral, as an assistant on the ice, was on



UND hockey pioneer Cal Marvin is honored prior to a game during the 2000-01 season.

defense, alongside Joe Silovich of Eveleth, Minn., who also played both halfback in football and the French horn in the symphony; and the McKinnon brothers, Dan and Paul, of Williams, Minn. Also in the front lines were Jim Doyle of Thief River Falls, formerly of Warroad; and Bob Krumholz of Hallock.

Art Foreman of Wahpeton, from the club team, backed Murray in goal and gave North Dakota representation on the original team, as did Robert "Monk" Monroe, student manager from Enderlin.

This, then, was a pickup team, wearing used UND football jerseys and other makeshift equipment – but not just any pickup team.

Its first college game was at Michigan, which went on to win the first National Collegiate Athletic Association hockey tournament, the idea of the Michigan coach, Vic Heyliger. The Wolverines lost only two games all season. One of them was the series opener against UND. The Sioux won, 6-5. Marvin said that he could not recall much about the game or the trip, but he did remember that Noah scored the winning goal.

There were not many fans at the Friday game, but the crowd was huge the second night, when Michigan gained revenge, 5-2.

Marvin had an explanation.

"Before the first game," he said, "they had never heard of us. In fact, the newspaper said that no one was sure which side of the Mississippi River North Dakota was on. They know now."

That first season, the Sioux played States-Dominion League semipro teams from Grand Forks and Thief River Falls, but they also compiled an 8-4 record against top college teams.

They split two-game series with Michigan, Minnesota and Colorado College and they won three out of four from Michigan Tech. Home games were played in an unheated building, affectionately as "the barn." If the temperature was 20 below zero outside, it felt even colder inside.

After the Sioux returned by railroad from the upset of Michigan, Marvin recalled a history class taught by Elwyn B. Robinson, later author of "North Dakota History."

"The professor said, 'History was made over the weekend by our hockey team. Hockey players, please stand – Mr. Christian . . . Mr. Noah . . . Mr. Marvin.' It was something I won't forget."

Marvin's interest in hockey has been life-long. For half a century, he ran the Warroad Lakers, which played and beat Canadian opposition in a semipro league. The first indication of his devotion may have been when he enlisted in the U.S. Marines in World War II. On his \$10,000 GI (government issue) life insurance policy, he listed as beneficiary the indoor ice rink in Warroad.

The rink was built 50 years later, and it is a fine one. The project, however, did not benefit from Marvin's insurance policy, which has yet to be cashed in. Marvin was the guiding force in making sure that his home town possessed excellent hockey accommodations.

The late Chuck Johnson, a Williston, N.D., native, graduated from UND in 1948. As a senior at the University, Johnson was the school's sports information director when UND went big-time in hockey. He went on to a career in journalism and was a long-time sports editor at the Milwaukee Journal. Johnson moved back to Grand Forks in December 2000 and did volunteer work for the athletic department and the Alumni Association and Foundation until his death in January 2005.

UND HOCKEY CHRONOLOGY



The Winter Sports Building, affectionately referred to as the "Barn," was built in 1936. It was originally going to house indoor football and track practices. The unheated barn was home to UND hockey until 1972.



Sept. 1946: The University of North Dakota hired John C. (Jamie) Jamieson as hockey coach. Jamieson, a student at the university, led the first postwar team to a 7-6-0 overall record, playing area town and college teams. Jamieson's 19 player squad opened the season at home, Jan. 6, 1947, losing to St. Cloud Teachers, 8-1.

Jan. 10, 1948: UND crashes into the big-time of college hockey when it stuns the Michigan Wolverines 6-5 in Ann Arbor. Strong defense and a pair of goals each from John Noah, Gordon (Ginny) Christian and Jim Medved key the big win. Noah scores the winning goal at 19:14 of the third period. Bob Murray stops 34 Michigan shots in the UND nets.

1951-52: UND, a charter member of the Midwest Collegiate Hockey League, the forerunner of the WCHA, finishes the season with a 13-11-1 record under third-year head coach Cliff "Fido" Purpur by sweeping four games from Michigan Tech and splitting with Minnesota and Michigan.

1952-53: North Dakota sprinted to a 13-0 start, the best ever by a UND team, but ended the season with two losses at Michigan to keep the Fighting Sioux from their first NCAA tournament bid.

Autumn 1953: The autumn of 1953 saw the arrival of artificial ice in UND's Winter Sports Building- or "The Barn" as it was often called - as Sioux hockey was growing in popularity.


Jan. 14-15, 28-29, 1954: Gerald "Spike" Schultz stones Michigan Tech with four consecutive shutouts 5-0, 5-0 at Tech and 4-0, 7-0 at UND, in Western Intercollegiate Hockey League action.

March 15-16, 1958: Seven different Sioux score as UND routs Harvard, 9-1, in Minneapolis, in its first ever trip to the NCAA semifinals. WIHL foe Denver, however, tops the Sioux 6-2 in the championship game leaving the Sioux players with unfinished business heading into the 1958-59 season.

March 12-14, 1959: UND wins its first na-


tional championship by virtue of two actionpacked 4-3 overtime thrillers at RPI in Troy, N.Y. Guy LaFrance's goal at 4:22 of sudden death overtime eliminates St. Lawrence in the semifinal game. Reg Morelli tallies a pair of goals, and Art Miller and Ed Thomlinson one each in the St. Lawrence game. Morelli duplicates LaFrance's OT heroics when he scores at 4:18 of the first overtime period in the championship game against Michigan State, giving the Sioux a 4-3 win. The Spartans lead 1-0 after one period, but the Sioux go up 3-1 in the second on goals by Ralph Lyndon, Jerry Walford and Stan Paschke. State ties it late in the third, setting the stage for Morelli's dramatic shot over the sprawling Spartan goalie Joe Selinger, who records 26 saves. George Gratton stops 21 MSU shots. Morelli is tourney MVP.

Dec. 30, 1960: UND drops a hard-fought 4-3 decision to the touring USSR All-Star team, the top players in the Soviet Union, when the Soviets score at 7:38 of the third period. The game marks the first time UND has met a European team and is played before 3,000 spectators. Dave Merrifield and Bill Colpitts give UND a 2-1 first period lead. Whitey White sends UND ahead 3-2 midway through the second period. George Gratton records 24 saves in the Sioux nets. The USSR goalie has 21 stops.



Gerald "Spike" Schultz recorded four straight shutouts, all against Michigan Tech, in 1954.

March 14-16, 1963: UND tops host Boston College 8-2 in the semifinal round of the NCAA tournament. Don Stokaluk and Pete Stasiuk each notch a pair of goals, while Dave Merrifield, John Sutherland, Al McLean and Ernie Dyda each tally once. Joe Lech makes 18 saves, while two BC goalies record 43. UND races to a 5-2 first period lead over Denver to win its second NCAA title on goals by Don Stokaluk, Al McLean, Ernie Dyda, Stokaluk and Jack Matheson. McLean, who is named tourney MVP, scores the winning goal at 5:01 of the second period to make the final score 6-5. UND's Joe Lech makes only 11 saves in the game, while Rudy Unis of Denver has 32.



Al McLean was named MVP of the 1963 NCAA Tournament and was inducted into the UND Hall of Fame in 1997.



March 18-20, 1965: UND loses to Boston College 4-3 at Brown University in Providence, R.I., in the first round of the NCAA tournament and then defeats host Brown 9-5 for third place.

March 16, 1967: The Fighting Sioux win the WCHA and top Minnesota 7-2 and Denver 3-2 in the playoffs to advance to the NCAA tournament. Cornell and goaltender Ken Dryden shutout the Sioux 1-0 in the semifinals.

March 15-16, 1968: UND topples Cornell 3-1 in the first round of the NCAA tournament in Duluth, Minn., but falls to Denver 4-0 in the title game. UND had advanced to the NCAA tournament by beating home-standing Michigan Tech 3-2 in a total goals series. The first game is a 0-0 deadlock, the only scoreless tie in UND history.

Dec. 21, 1968: UND edges Minnesota 5-4 in five overtimes in the final of the St. Paul Classic tourney on Buzz Christiansen's goal at 2:09 of the fifth OT. The game, which still ranks as one of the longest in collegiate history, lasts four hours, 54 minutes.

Feb. 26, 1972: In the last regular season game to be played in the "Barn", North Dakota lost

to the University of Minnesota 5-1. The barn would host two WCHA playoff games against Michigan on March 7-8, 1972. The Sioux won both games by scores of 5-1 and 10-2.

Nov. 10, 1972: UND dedicates its new \$2 million Winter Sports Center by topping Colorado College 5-4 before a capacity crowd. The first goal in the building was scored by Colorado College's Doug Palazzari at 1:20 of the first period. UND's first goal tied the game at 1-1 at 7:49 when Earl Anderson scored on the power play assisted by Bob Lawson and Jim Calhoon. Tim Delmore was in the nets for the Fighting Sioux and Rube Bjorkman was overseeing the bench.

March 7, 1978: John "Gino" Gasparini, a North Dakota assistant coach since 1971, is named head hockey coach. He replaces Rube Bjorkman, who had announced his resignation on Jan. 4, 1978.

March 3, 1979: UND wins its first WCHA championship in 12 years by beating Minnesota on the road 4-2 under the guidance of first-year head coach John "Gino" Gasparini.




The last regular season game in the "Barn" was on Feb. 26, 1972, against the University of Minnesota.



The new Winter Sports Building opened in 1972. The building was renamed the Ralph Engelstad Arena after former hockey player Ralph Engelstad donated \$5 million dollars to the university. Ralph Engelstad Arena was utilized from 1972-2001.

March 23-24, 1979: UND defeats Dartmouth 4-2 in Detroit's Olympic Stadium in the semifinals of the NCAA tournament. UND uses goals from Howard Walker, Erwin Martens, Mark Taylor and Cary Eades in the triumph. Minnesota edges the Sioux 4-3 in the title game. Sioux goals are scored by Bill Himmelright, Kevin Maxwell and Marc Chorney.

March 27-28, 1980: The Sioux top Dartmouth 4-1 at Providence, R.I., on four third-period goals – including two by Phil Sykes. The Sioux



Mark Taylor, former All-American and member of the 1980 NCAA All-Tournament team, was voted into UND's Athletic Hall of Fame in 1993.

ride four goals by Doug Smail to a 5-2 win over Northern Michigan to win their third national championship.

March 27, 1982: The Sioux win their fourth national title by a 5-2 margin over Wisconsin after third-period goals by Phil Sykes (2) and Cary Eades snap a 2-2 tie. UND's Darren Jensen records 23 saves and Terry Kleisinger has 33 in the Wisconsin nets. The Sioux beat Northeastern 6-2 in the semifinal, taking a 6-0 lead on goals by Glen White, Phil Sykes, Jim Archibald, Cary Eades, Troy Murray and Dusty Carroll. Jensen makes 24 stops while Northeastern goalies make 26 stops.


Dec. 26, 1982 through Jan. 2, 1983: The Sioux make their first trip to Europe to play in the prestigious Spengler Cup tournament in Davos, Switzerland. UND registers a 1-4-1 record against older teams from the USSR, Czechoslovakia, Switzerland and West Germany.

March 26, 1983: North Dakota hosted the 1983 Division I Championships at Engelstad Arena. Wisconsin won its fourth (first of two for head coach Jeff Sauer) NCAA Championship, defeating Harvard 6-2 in front of 6,370 fans.

March 16-17, March 22-23, 1984: The Sioux edge RPI at Troy, N.Y., 5-4 and 4-2, to advance to the NCAA semifinals in Lake Placid, N.Y., where they lose 2-1 in OT to Minnesota Duluth and edge Michigan State 6-5 in OT in the third-place game on a goal by wing Dean Barsness.

Jan. 11, 1986: In one of the most amazing comebacks in UND hockey history, the Sioux defeat Minnesota Duluth 8-7 in OT in Duluth.

UND trails 7-3 with 2:56 left in the third period before scoring four goals in 2:41 to force the OT. Scott Koberinski scores at 17:05, Brian Williams tallies twice at 17:58 and 19:10, and Chris Jensen ties it at 19:46. Ian Kidd's deflection of Glen Klotz's shot, only 50 seconds into OT, is the game winner.



Freshman goalie Ed Belfour was one of four UND All-Americans in 1987 and went on to be the third-winningest goalie in NHL history.

March 26-28, 1987: North Dakota wins its fifth NCAA crown and third in just nine years with Gasparini behind the bench. UND gains entry into the title game by virtue of a 5-2 victory over Harvard in the semifinals at Detroit's Joe Louis Arena. Freshman Brent Bobyck, junior Bob Joyce, sophomore sensation Tony Hrkac, senior Mickey Krampotich and junior Steve Johnson notch Sioux goals in the triumph over the Crimson, while freshman Ed Belfour makes 37 saves in goal. In the title contest on Saturday evening, UND takes a 3-0 first period lead over Michigan State on goals by sophomore defenseman Ian Kidd, freshman Murray Barron and Joyce. The Spartans score midway through the second period before Sioux senior Malcolm Parks makes it 4-1. MSU cuts it to 4-2 at the end of two periods. Bobyck scores at 7:54 and MSU tallies a late goal to make the final a 5-3 North Dakota decision. Belfour has only 15 saves in the tight-checking game played before an NCAA tournament record crowd of 17,644. Hrkac is named winner of the Hobey Baker Memorial Award as the top player in college hockey. John "Gino" Gasparini is named National Coach of the Year.

Nov. 27, 1992 - Greg Johnson records his 169th assist to become UND's all-time assists leader as the Sioux defeat St. Cloud State 4-3 in Grand Forks.




UND celebrates after its 1987 NCAA championship win in Detroit.

Bombardir's goal at 0:19 of the third period in a 5-1 win at Michigan Tech. The assist makes Johnson the WCHA's all-time assists co-leader (151) and UND's all-time leading scorer. Johnson ends his career at UND with 272 points. He is still tied for fourth in WCHA assists

March 31-April 2, 1993: Greg Johnson is named a first-team All-American for the second time in his career and finishes as runnerup to Maine's Paul Kariya in the voting for the Hobey Baker Memorial Award as college hockey's top player.

June 26, 1993: Incoming freshman Landon Wilson, son of former Sioux and UND Hall of Famer Rick Wilson, becomes UND's fifth firstround NHL draft choice when the Toronto Maple Leafs select him 19th overall.



Greg Johnson (1989-93) is UND's all-time leading scorer with 272 points (74-198) and is the WCHA's all-time leader in assists. He went on to enjoy a 12-year NHL career.

Feb. 26, 1993: Greg Johnson assists on Brad April 9, 1994: John "Gino" Gasparini resigns as head coach of the Sioux hockey program after 16 years in that position. He leaves with three NCAA titles and a 392-248-24 record to his credit.

> May 21, 1994: Dean Blais, a Sioux hockey assistant coach from 1980-89, is named UND's 14th head hockey coach.

> March 10-11, 1995: Under rookie head coach Dean Blais, the Sioux win their first playoff series in four years when they sweep host St. Cloud State 3-2 and 5-2 at the National Hockey Center. UND advances to the WCHA Final Five for the first time and drops a tight-checking, 3-2 decision to Minnesota.

> 1996-97: The 1996-97 season marks the 50th anniversary of Fighting Sioux hockey.

> Feb. 21-22, 1997: The Fighting Sioux post back-to-back shutouts of Alaska-Anchorage at Engelstad Arena to clinch the coveted Mac-Naughton Cup as the WCHA's regular-season champions. North Dakota shared this honor with Minnesota.

> March 14-15, 1997: The Sioux top Colorado College 5-1 in the semifinals of the WCHA Final Five to advance to the championship game against conference co-champion Minnesota. North Dakota topped the Gophers 4-3 in overtime on a goal by Peter Armbrust to take home the Broadmoor Trophy as the WCHA playoff champions.

> March 27-29, 1997: A 6-2 win over Cornell in the NCAA West Regional tournament sends the Fighting Sioux to the NCAA final four championship tournament for the first time in 10 years. In the semifinals in Milwaukee, the Sioux meeta familiar opponent in Colorado College. Goals by Jason Blake, Matt Henderson, Kevin Hoogsteen, Jesse Bull, David Hoogsteen and Adam Calder lift the Sioux to a 6-2 win over the Tigers and earns them their first



Matt Henderson (1994-98) was named the 1997 NCAA Hockey Tournament Most Outstanding Player, the sixth UND player to receive the honor.


trip to the NCAA title game in 10 years. In the championship game, Boston University jumps out to a 2-0 lead after the first period of play. The Sioux storm back in the second period taking a 3-2 lead on goals by Curtis Murphy, David Hoogsteen, and Matt Henderson. B.U. ties the game at 13:56 but Henderson's goal at 15:49 gives the Sioux the lead. David Hoogsteen's goal at 19:54 caps the Sioux's five-goal period. B.U. scores a goal late in the third period to close the gap but Adam Calder ices the victory with an empty-net goal at 19:47. Freshman netminder Aaron Schweitzer turns away 25 Terrier shots and is named to the all-tournament team with Hoogsteen, Murphy and Henderson, who is also named the tournament's Most Outstanding Player. Jason Blake becomes UND's tenth Hobey Baker Award finalist while Dean Blais is honored as the American Hockey Coaches Association Coach of the Year.

Feb. 27, 1998: The Sioux clinch their secondstraight WCHA regular season title with a 6-3 win over Minnesota-Duluth.

March 28, 1998: The Fighting Sioux's season is cut short as Michigan defeats the Sioux 4-3 at the NCAA West Regional. The 30-8-1 season is the second straight 30-plus win season and second straight appearance in the NCAA Tournament. Curtis Murphy, the WCHA's Player of the Year, is named a first-team All-American and a Hobey Baker Finalist.

Feb. 20, 1999: History is made as the Sioux clinch their third-straight WCHA regular season title with a 4-3 win over Alaska Anchorage. UND is just the second team in WCHA history to win three straight regular season titles.


April 6, 2000: The University of North Dakota makes its fourth trip to Providence, R.I., for the NCAA playoffs. North Dakota meets Maine in the semifinal and blanks the Black Bears 2-0. The final game pits UND against Boston College. Last season, Boston College knocked UND out of the playoffs in the quarterfinal round. The Fighting Sioux prevail this time to win a 4-2 game for their seventh national title. Lee Goren is named to the NCAA All-Tournament team and most outstanding player. Jeff Panzer is a finalist for the Hobey Baker award. Panzer and goaltender Karl Goehring are named JOFA First Team All-Americans and Goren is named a Second Team All-American.



Senior Lee Goren (1997-00) with the championship trophy after UND wins its seventh NCAA Championship in Providence, R.I. Goren was named the NCAA Tournament Most Outstanding Player.

March 11, 2001: North Dakota defeated the University of Minnesota-Duluth 4-0 in the final game held in the "old" Ralph Engelstad Arena. The final goal scored in the arena was by Jeff Panzer, an unassisted effort at 5:27 of the third period. Karl Goehring was in the nets for the Sioux, making 25 saves in his 14th career shutout. The Fighting Sioux will leave the old arena with a home 400-171-22 record (.693 winning percentage) over 29 seasons.

March 17, 2001: After winning its 11th Mac-Naughton Cup as the WCHA league regular season champion with an 18-4-6 record, the Fighting Sioux advanced to the Final Five Championship game and lost an overtime decision to St. Cloud State, 6-5. North Dakota would roll through the NCAA East Regional with a 4-1 win over Colorado College.



Jeff Panzer (1997-2001), a finalist for the Hobey Baker Award in 2000 and 2001, had a team-high 81 points (26 goals, 55 assists) in his senior season.

April 7, 2001: In Albany, New York, just two days earlier, the Fighting Sioux met Michigan State (who posted their best record in history with a 33-5-4 finish after North Dakota shut the Spartans out 2-0) in the NCAA semi-final game. The Sioux and Boston College met for the second straight year in the NCAA Frozen Four Championship Game. The Sioux trailed 2-0 with 3:42 left in the game but Tim Skarperud and Wes Dorey would score after Blais pulled goaltender Karl Goehring to tie BC 2-2 and send the game into overtime. In the overtime it was BC's Krys Kolanos who scored his 25th goal of the season to give Boston College the win. It was the first NCAA Hockey Championship for the Eagles since 1949. Jeff Panzer and Travis Roche were named JOFA/ AHCA First Team All-Americans and Bryan Lundbohm was named to the second team. Panzer was also a finalist for the second time for the Hobey Baker award. Head coach Dean Blais would later receive the Spencer Penrose Award for being the Division I Coach of the Year.

Oct. 5, 2001: The Fighting Sioux hockey team plays its first game in the new Ralph Engelstad Arena. UND falls to Minnesota 7-5 in the Hall of Fame Game in front of a sellout crowd of 11,690. Senior defenseman and team captain Chad Mazurak scores the first goal in the new building exactly six minutes into the game. Paid for in full by former Sioux goaltender Ralph Engelstad, the new arena is a stateof-the-art \$100 million dollar structure that seats 11,406 fans. It boasts two ice sheets, the main rink is NHL size and there is an attached Olympic-sized practice ice sheet. There are 48 luxury suites with 930 seats. In addition, there is a pro shop and the Sioux Tradition/Hall of Fame in the main lobby area.

Dec. 27-28, 2002: UND plays host to the first annual Subway Holiday Classic at Ralph Engelstad Arena. The Fighting Sioux win the tournament, first defeating Brown 5-2 in the opener, then following up with a 4-3 win over Bemidji State in the final. Sophomore forward Brandon Bochenski is named tournament MVP after six goals in the two games. Teammates David Hale and Josh Siembida joined Bochenski on the all-tournament team.

March 28, 2003: After a one-year absence, the Sioux return to the NCAA playoffs. UND was eliminated by Ferris State in the NCAA West Regional in Minneapolis, ending UND's season with a 26-12-5 record. Freshman sensation Zach Parise is named a Hobey Baker Finalist – the first freshmen in UND history to be so honored – and is named to the All-WCHA Third team and All-Rookie Team. Brandon Bochenski is a second-team selection, while David Hale and Andy Schneider join Parise on the third team.

March 5, 2004: UND defeats Michigan Tech, 5-1, at Ralph Engelstad Arena, to clinch the WCHA title. It is the 13th WCHA title for the Fighting Sioux, more than any other conference school. UND finishes the regular season on March 6 with another 5-1 win over Michigan Tech. UND compiles a 20-5-3 WCHA record.



UND unveiled a new WCHA championship banner in 2004.

March 27, 2004: Denver stuns UND, 1-0, in the West Region championship game in Colorado Springs, Colo., on a goal by Pioneers' forward Luke Fulghum with 2:29 to play in the third period. It marked the first time UND was shut out since Dec. 1, 2001, when Minnesota State shut out the Sioux, 6-0. North Dakota's season comes to an end with UND fashioning a 30-8-3 overall record. It was the fifth 30-win season for the Sioux in Dean Blais's 10 years as head coach. **April 7, 2004:** Brandon Bochenski and Zach Parise are named first team All-Americans by the American Hockey Coaches Association. It is the 12th time in school history that UND has had two or more players named to the first team, but first time since 2000-01, when Jeff Panzer and Travis Roche were first team selections. UND's men's hockey team has now had 36 players to be honored one or more times as first team All-Americans.


April 9, 2004: Zach Parise, one of three finalists for the Hobey Baker Award, is one of two runners-up to winner Junior Lessard of Minnesota Duluth. Parise and teammate Brandon Bochenski were both earlier named Top 10 finalists for the Hobey Baker Award.

June 25, 2004: Dean Blais announces he is stepping down after 10 seasons as UND's head coach to take the associate head coaching position with the Columbus Blue Jackets of the NHL. Counting nine years that Blais spent as an assistant at UND, Blais worked with the Fighting Sioux hockey program for 19 years. Hired as the 14th head coach in the history of UND hockey on May 21, 1994, Blais compiled a 262-115-33 overall record at North Dakota, and his .679 winning percentage was the highest among active NCAA men's hockey coaches at the conclusion of the 2003-04 season. His 262 wins rank second on the school's all-time list, trailing only his mentor, John "Gino" Gasparini (392), under whom Blais served as an assistant coach at UND from 1980-89. Blais leaves UND with a 176-87-20 WCHA record (.657) and in 2003-04 he posted his fourth 20-win WCHA season.

June 26, 2004: UND's Drew Stafford, who just completed his freshman season, is chosen by the Buffalo Sabres as the 13th overall selection in the NHL draft. Incoming Sioux freshman Travis Zajac is chosen 20th overall by the New Jersey Devils. Zajac is the third player with UND ties in the last five years to be drafted in the first round by New Jersey, joining Zach Parise in 2003 and David Hale in 2000.

July 9, 2004: Dave Hakstol is named the 15th head coach in Fighting Sioux hockey history. Hakstol takes the position after serving on Dean Blais coaching staff for four years.

Aug. 3, 2004: Cary Eades is named an assistant coach on Dave Hakstol's coaching staff. It marks the beginning of Eades' second stint as a UND assistant. Eades served on John "Gino" Gasparini's staff for seven seasons from 1984-1991.



Zach Parise (2002-04) was named a Hobey Baker Award finalist in each of his two seasons at UND and is the only Sioux ever to be named a finalist for the award as a freshman.

March 26, 2005: UND defeats Boston College, 6-3, in the East Region final in Worcester, Mass., to earn the school's 15th trip to the NCAA Frozen Four. The win came one night after UND sophomore goalie Jordan Parise shut out Boston University, 4-0, in the region semifinals.

April 9, 2005: Denver defeats the Fighting Sioux, 4-1, in the NCAA championship game after UND had downed Minnesota, 4-2, behind two goals from Erik Fabian in the NCAA semifinals on April 7. Sioux freshman Travis Zajac was named to the NCAA all-tournament team.

July 30, 2005: Seven incoming UND players are chosen in the NHL draft, including first rounders Brian Lee, T.J. Oshie and Joe Finley. Taylor Chorney and Andrew Kozek are chosen in the draft's second round.

March 18, 2006: UND beats St. Cloud State, 5-3, in the WCHA Final Five championship game at the Xcel Energy Center in St. Paul. UND wins the Broadmoor Trophy for the first time since the 2000 season. The WCHA playoff title also means UND wins the conference's automatic berth into the NCAA tournament.


March 24-25, 2006: UND hosts the NCAA West Regional at Ralph Engelstad Arena, marking the first time the Sioux have played an NCAA tournament game at home since 1987. The regional semifinal matchups feature top seed Minnesota against Holy Cross and the Sioux against Michigan. Holy Cross upsets Minnesota, 4-3, in overtime in one semifinal, while UND downs Michigan, 5-1, in the other. The Sioux claim the West Region title by defeating Holy Cross, 5-2, in the region championship game.



April 6, 2006: The Sioux fall, 6-5, to Boston College in the semifinals of the NCAA Frozen Four in Milwaukee, Wis. It is the second year in a row and 16th time in school history that UND qualifies for the Frozen Four.

June 24, 2006: UND's Jonathan Toews, who had just completed his freshman season, is chosen by the Chicago Blackhawks as the third overall selection in the NHL Entry Draft. Toews becomes the highest draft choice in UND school history.

Dec. 15, 2006: UND sophomore forward Jonathan Toews makes Canada's World Junior team and is named an alternate captain for Team Canada, which goes on to win the gold medal at the tournament, held in Leksand and Mora, Sweden. Toews led Canada in scoring and was named to the all-tournament team. He scored three goals in a semi-final shootout against the United States.



Jonathan Toews led Team Canada to back-toback gold medals at the 2006 and 2007 World Junior Championships. He led the team in scoring in 2007.

Dec. 23, 2006: Sioux sophomore defenseman Taylor Chorney is named captain of the U.S. National Junior Team. Sophomore defenseman Brian Lee is also a member of the team

March 15, 2007: Sophomore forward Ryan Duncan is named WCHA Player of the Year after leading the league in scoring, goals, power play goals and game-winning goals.

March 25, 2007: UND defeats Minnesota 3-2 in overtime to win the NCAA West Regional in Denver, Colo. Fighting Sioux senior captain Chris Porter scored the game-winning goal at 9:43 of overtime. The win sends UND to the Frozen Four for the 17th time in school history and third year in a row.

April 5, 2007: For the second year in a row, UND loses to BC in the semifinals of the Frozen Four. The Eagles beat UND 6-4 in St. Louis, Mo.

April 6, 2007: Ryan Duncan becomes the second UND player to ever win the Hobey Baker Award. Duncan is named a first team AHCA All-American as is teammate Jonathan Toews. Taylor Chorney is named a second team All-American.



Ryan Duncan scored a WCHA league-best 31 goals on his way to winning the 2007 Hobey Baker Award. Duncan would go on to graduate as the ninth-leading goal scorer in UND history.


March 20, 2008: Junior forward T.J. Oshie and senior goalie Jean-Philippe Lamoureux are among the 10 national finalists for the Hobey Baker Award. It is the second time in school history UND has two finalists in the same year (Zach Parise, Brandon Bochenski in 2004).

March 30, 2008: UND advances to its fourth consecutive NCAA Frozen Four with a 3-2 overtime win over host Wisconsin in the NCAA West Region championship. Junior Andrew Kozek scores the winning goa; 1:47 into overtime. UND's season would come to an end with 6-1 loss to Boston College in the NCAA Frozen Four semifinal. Oshie is named a first team All-American.


March 6, 2009: The Sioux clinch their WCHAleading 14th league championship with a 2-1 win at Wisconsin. UND would celebrate with the MacNaughton Cup the following Saturday after sweeping visiting Michigan Tech in the opening round of the WCHA playoffs.

March 28, 2009: Senior forward Ryan Duncan plays in his 175th consecutive game in UND's 6-5 overtime loss to New Hampshire in the NCAA Northeast Region semifinal. Duncan ties former teammate Chris Porter for the longest consecutive games played streak in WCHA history.

Apr. 10, 2009: Junior defenseman Chay Genoway, the WCHA's Defensive Player of the Year, is named a second team All-American by the AHCA. Genoway is later named to the *ESPN the Magazine* Academic All-America third team, joining Karl Goehring as the only players in Sioux history to earn Academic All-America honors.



The 2008-09 Fighting Sioux celebrate with their WCHA-record 14th conference championship.



1958-59 NCAA CHAMPIONS

FRONT ROW (L to R): Asst. Mngr. Tom Neal, George Gratton, Bob Began, Joe Poole, Bill Steenson, Julian Brunetta, Stan Paschke, Bob Peabody, Mngr. Ted Kotyk; MIDDLE ROW: Ron King, Bart Larson, Ralph Lyndon, Jerry Fox, Garth Perry, Guy LaFrance, Art Miller; BACK ROW: Head Coach Bob May, Bernie Haley, Pete Gazley, Ken Wellen, Steve Thullner, Les Merrifield, Ed Thomlinson, Reg Morelli, Asst. Coach Barry Thorndycraft.

Michigan State vs. North Dakota March 14, 1959

NCAA Champior RPI Fieldhouse,	•	N.Y. (6,	,000)			North Dakota 4 ot	1	
							North Dakota 4 ot	
Scoring	1	2	3	ОТ	F			
Michigan State	1	0	2	0	3	St. Lawrence 3		
North Dakota	0	3	0	1	4			North Dakota
1st Period- MSU:	Ed Po	llesel (Thom	nas Mu	stonen, Andre LaCost	2)		
14:38						Michigan State 4	1	
2nd Period- UND): Ralp	h Lynd	lon (R	eg Mo	relli, Art Miller) 7:21;		Michigan State 3	
UND: Gerry Walfo	rd (Ro	n King	, Berr	ard Ha	aley) 8:57; UND: Stan	Boston College 3		
Paschke (Ralph Ly	/ndon)) 9:37				Boston College 5	1	
3rd Period- MSU	: Andre	e LaCo	oste (J	ack Ro	berts, Bob Norman)			
8:05; MSU Jack Ro	oberts	(Andre	e LaCo	oste) 1	6:20			
Overtime_LIND	Pog M	orolli ((Art M	illor G	uv La Franco) 1.18			

Overtime- UND: Reg Morelli (Art Miller, Guy LaFrance) 4:18 Penalties- UND 7-14; MSU 7-14 Shots- UND 5-17-7-1--30; MSU 6-4-13-1--24 Saves- UND Gratton 5-4-11-1--21; MSU Selinger 5-14-7-0--26

 The 1959 NCAA Championship win against Michigan State played at the RPI Fieldhouse in Troy, N.Y., became the first national hockey title for the Fighting Sioux. North Dakota was in the title game the year before, losing 6-2 to Denver in Minneapolis, Minn.

• Bill Steenson, defenseman from Moose Jaw, Saskatchewan, was a captain on the 1959 NCAA Championship team. Steenson was named an All-America player for the third time, 1957, 1958 and 1959.

team selection in 1958.

• Forward Reg Morelli, Hamilton, Ontario, was named the 1959 NCAA Tournament Most Outstanding Player.

• Morelli and Ed Thomlinson, Sault Ste. Marie, Ontario, were named to the 1959 NCAA Tournament All-Tournament Team. Forward Joe Poole, Thief River Falls, Minn., and defenseman Ralph Lyndon, Winnipeg, Manitoba, were named to the second team.


 The Western Collegiate Hockey Association • Steenson was also a NCAA All-Tournament did not select an All-WCHA team in 1958-59.

 North Dakota had played Michigan State five times during the 1958-59 season with UND holding the edge, 3-2-0.

• The final three games of the 1959 Championships were all decided by scores of 4-3 and two of the three games went to overtime.

• UND head coach Bob May coached for just two years, 1957-59, and won a national championship and placed second. May had a coaching record of 44-17-2 (.714).

1963 NCAA CHAMPIONS



1962-63 NCAA CHAMPIONS

FRONT ROW (L to R): Dudley Otto, Bill Selman, Dan Storsteen, Maurice Roberge, George Goodacre, Dave Merrifield, George Baland; MIDDLE ROW: Head Coach Barry Thorndycraft, Bob Bartlett, Jack Matheson, Bill Borlase, John Sutherland, George Chigol, Peter Stasiuk, Joe Lech; BACK ROW: Asst. Coach Bob Peters, Alan McLean, Ernie Dyda, Don Ross, Arnie Steeves, Will Stirrett, Wayne Gurba, Don Stokaluk, Mngr. Murray Olson.

Denver vs. North Dakota March 16, 1963

NCAA Championship McHugh Forum, Boston, Mass. (4,200)

Scoring	1	2	3	ОТ	F
Denver	2	2	1	-	5
North Dakota	5	1	0	-	6

1st Period- UND: Don Stokaluk (Dave Merrifield, Bob Bartlett)
1:57; UND: Al McLean (John Sutherland, Bob Bartlett) 3:11; UND:
Ernie Dyda (Jack Matheson, Dave Merrifield) 7:25; DU: Greg
Lacomy (Jim Kenning, Dominic Fragomeni) 12:55; DU: Bob
Hamill (Jack Wilson, Jon Art) 13:13; UND: Don Stokaluk (Maurice
Roberge) 14:20; UND: Jack Matheson (Don Ross) 15:14
2nd Period- UND: Al McLean (unassisted) 5:01; DU: Greg Lacomy
(Jack Wilson, Marshall Johnston) 7:05; DU: Bob Hamill (Bill Staub)
13:09
3rd Period- DU: Bob Hamill (Doug Kowel, Lawrence John) 13:19

Penalties- UND 5-10; DU 3-6 Shots- UND 15-15-9--39; DU 7-8-2--17

Saves- UND Lech 5-6-1--12; DU Unis 10-14-9--33

• Just four years after winning its first championship, UND put its second championship in the Fighting Sioux record book.

• Avenging the loss to Denver in the title game in 1958, the Soux defeated the Pioneers in the 1963 Championship by a 6-5 score.

• UND had three first team All-Americans: defenseman Don Ross, Roseau, Minn., forward Al McLean, New Westminster, B.C., and forward Dave Merrifield, Thunder Bay, Ont. It would be the most first-team selections until it was •Head coach Barry Thorndycraft, in the third of equalled in 1987. •Head coach Barry Thorndycraft, in the third of


• McLean was named the NCAA Tournament Most Outstanding Player.

• On the all-tournament team were George (.521) mark from 1959-64. Goodacre, Red Deer, Alberta., Ross, McLean, Merrifield, and Don Stokaluk, F, Thunder Bay, Ontario.

• Ross, Merrifield, McLean, and Joe Lech, Glen Bain, Saskatchewan, were named All-WCHA.

North Dakota 8 North Dakota 6 Boston College 2 North Dakota Denver 6 Denver 4 Clarkson 4

> • Head coach Barry Thorndycraft, in the third of his four-year coaching career at UND won his only NCAA title in 1963. Thorndycraft finished his coaching career at UND with a 71-65-8 (.521) mark from 1959-64.



1979-80 NCAA CHAMPIONS

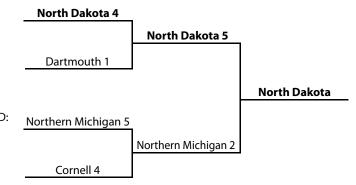
FRONT ROW (L to R): Darren Jensen, Rick Zaparniuk, Rick Myers, Dean Dachyshyn, Marc Chorney, Mark Taylor, Mel Donnelly, Head Coach Gino Gasparini, Bob Iwabuchi, Erwin Martens, Phil Sykes, Mike Neitzke, Doug Smail, Brad Cox, Pierre Lamoureux; BACK ROW: Equipment Manager Dave Kamrowski, Athletic Trainer A.G. Edwards, Assistant Coach Rick Wilson, Glen White, Troy Magnuson, Paul Chadwick, Mickey Volcan, Craig Ludwig, Gary Gangelhoff, Travis Dunn, Glen Fester, Cary Eades, Howard Walker, Conway Marvin, Frank Burggraf, Dusty Carroll, Student Athletic Trainer Todd Jorgenson, Assistant Equipment Manager Paul Olmstead, Assistant Coach Jim Nelson

Northern Michigan vs. North Dakota

March 29, 1980 NCAA Championship Providence Civic Center, Providence, R.I. (6,056)

Scoring	1	2	3	ОТ	F
Northern Michigan	0	0	2	-	2
North Dakota	2	1	2	-	5

1st Period- UND: Doug Smail (Phil Sykes, Mark Taylor) 9:43; UND: Doug Smail (Phil Sykes, Travis Dunn) 12:48 2nd Period- UND: Doug Smail (Phil Sykes) 3:12 3rd Period- UND: Phil Sykes (unassisted) 8:42; NMU: Bill Joyce (Don Waddell, Tom Laidlaw) 14:29; NMU: Terry Houck (Keith Hanson, Jeff Pyle) 15:20; UND: Doug Smail (Phil Sykes, Frank Burggraf) 18:21 Penalties: UND 10-20; NMU 8-16 Shots: UND 13-20-12--45; NMU 5-5-12--22 Saves: UND Jensen 5-5-10--20; NMU Weeks 11-19-10--40



• The 16-year drought without a NCAA Championship ended in 1980. The previous year, 1978-79, saw the Sioux losing 4-3 to Minnesota in the title game.

• In 1980 head coach Gino Gasparini led the Sioux to the first of three championships they would win under his leadership.

• North Dakota had lost twice earlier in the season to Northern Michigan.

• Mark Taylor, Vancouver, B.C., and Howard Walker, Grande Paririe, Alberta, were named first team All-Americans.

• Strangely enough, captain Mark Taylor, who led the Sioux with 92 points would only play part of the first period of the championship game before being injured and forced to leave the game.

• Doug Smail, Moose Jaw, Saskatchewan, was named the NCAA Tournament Most Outstanding Player.

• Smail, Marc Chorney, Thunder Bay, Ontar- Wildcat io, and Phil Sykes, Dawson Creek, B.C., were onship. named to the NCAA All-Tournament Team.


Smail was the first UND player to score four

goals in an NCAA Championship game.

• UND first-year goaltender Darren Jensen, Creston, B.C., made 20 saves in the win, ending his season with a 13-0-1 record.

• The WCHA title winners had only two players, Taylor and Walker, named All-WCHA.

• UND had only won one (Dec. 28, 1977, 8-4) of the four games in UND history against the Wildcats prior to playing for the 1980 Championship.



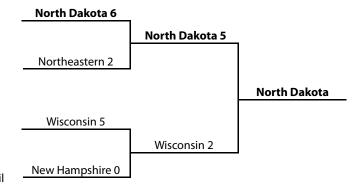
1981-82 NCAA CHAMPIONS

KNEELING: Jon Casey, Glen White, Troy Magnuson, Rick Zombo, Gord Sherven, Steve Palmiscno; STANDING: Pierre Lamoureux, Phil Sykes, Asst. Coach Dean Blais, Eddie Christian, Dean Barsness, Troy Murray, Mike Stone, Craig Ludwig, Frank Burggraf, Glen Fester, Dan Brennan, Bill Whitsitt, Dusty Carroll, Cary Eades, Jim Archibald, James Patrick, Dave Donnelly, Dave Tippett, head Coach Gino Gasparini, Trainer A.G. Edwards; MISSING: Darren Jensen, Asst. Coach Don Boyd, Kelly Smith, Arley Olson, Equipment Manager Dave Kamrowski, Trainer Tamie Englehart

Wisconsin vs. North Dakota March 27, 1982 **NCAA Championship** Providence Civic Center, Providence, R.I. (9,752)

Scoring	1	2	3	ОТ	F
Wisconsin	1	1	0	-	2
North Dakota	1	1	3	-	5

1st Period- UND: Glen White (Phil Sykes, Glen Fester) 1:26; UW: Ron Vincent (Tim Thomas) 3:56 2nd Period- UND: Phil Sykes (Gord Sherven) 1:09; UW: John Newberry (Ted Pearson, Pat Flatley) 5:30 3rd Period- UND: Phil Sykes (Craig Ludwig, Glen White) 6:27; UND: Cary Eades (Troy Murray, Dean Dachyshyn) 10:07 UND: Phil Sykes (Glen White, Rick Zombo) 15:08 Penalties: UND 4-8; UW 5-12 Power Plays: UND 0-4; UW 0-3 Shots: UND 12-10-10--38; UW 11-5-9--25 Saves: UND Jensen 10-4-9--23/60:00; UW Kleisinger 11-9-13--33/60:00



• It was back to Providence in 1982 for the second of the three NCAA Championship titles that UND would win in Rhode Island.

came just two years after his first in 1980.


• UND met Wisconsin for the seventh time in less than two months in the title game. The teams had split the six prior games 3-3-0.

• Phil Sykes, Dawson Creek, B.C., scored a hat trick in his second national championship game. It was his third hat trick of the season against Wisconsin.

• Sykes would go on to be named the NCAA • It was Dean Blais's second year as an assistant Tournament Most Outstanding Player and be coach at North Dakota. named to the All-Tournament Team.

 Head coach Gino Gasparini's second title
 Joining Sykes on the all-tournament team were Darren Jensen, Creston, B.C., James Patrick, Winnipeg, Manitoba, and Cary Eades, Burnaby, B.C.

> The regular season WCHA Champions had Jon Casey, Grand Rapids, Minn., and Sykes named to the first team and Craig Ludwig, Eagle River, Wis., Patrick and Troy Murray, St. Albert, Alberta, named to the second team.



1986-87 NCAA CHAMPIONS

FRONT ROW(L to R): Ed Belfour, Scott Brower, Mickey Krampotich, Asst. Coach Dean Blais, Perry Nakonechny, Tarek Howard, Asst. Coach Cary Eades, Head Coach Gino Gasparini, Bill Claviter, Jeff Bowen, Asst. Coach John Marks, Mal Parks, Greg Strome, Steve Peters; BACK ROW: Trainer Boyd Murray, Scott Koberinski, Darryn Fossand, Ian Kidd, Mike LaMoine, Peter Pappin, Rick Forst, Scott Brickey, Grant Paranica, Gary Kaiser, Murray Baron, Bob Joyce, Steve Johnson, Scott Dub, Tony Hrkac, Lee Davidson, Tom Benson, Brent Bobyck, Russ Parent, Equipment Manager Dave Kamrowski

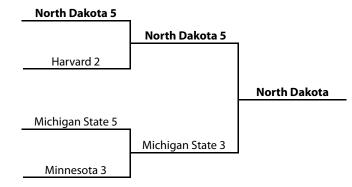
Michigan State vs. North Dakota March 28, 1987 **NCAA Championship** Joe Louis Arena, Detroit, Mich. (17,644)

Scoring	1	2	3	ОТ	F
Michigan State	0	2	1	-	3
North Dakota	3	1	1	-	5

1st Period- UND: Ian Kidd (Bob Joyce) 15:07 ppg; UND: Murray Baron (Jeff Bowen, Ian Kidd) 16:44; UND: Bob Joyce (Ian Kidd, Tony Hrkac) 17:02

2nd Period- MSU: Tom Tilley (Brian McReynolds, Mitch Messier) 8:30; UND: Malcolm Parks (Scott Koberinski) 15:05; MSU: Kevin Miller (unassisted) 16:56 3rd Period- UND: Brent Bobyck (Russ Parent) 7:54; MSU: Kip

Miller (Kevin Miller) 18:34 Penalties: UND 5-10; MSU 6-12 Power Plays: UND 1-5; MSU 0-4 Shots: UND 8-9-6--23; MSU 2-8-8-18 Saves: UND Belfour 2-6-7--15/60:00; MSU Essensa 5-8-5--8/60:00



years. The Sioux defeated Michigan State 5-3 in Detroit, Mich., the second time that North Dakota would defeat the Spartans for a national title.

• Head coach Gino Gasparini, with his third title in hand, would go on to coach for seven more seasons, accumulating a record of 392-248-24 (.608) from 1978-94.

• North Dakota would post a 40-8-0 record (NCAA Record) and win its seventh WCHA title.

son in the record-setting year.

· Tony Hrkac became North Dakota's only Hobey Baker winner and set a national record for points in a season with 116.

• Hrkac, Bob Joyce and Ian Kidd were named first team All-Americans and freshman Ed Belfour was named to the second team. Belfour would play just a single season before signing a pro contract.

• UND's third national title in the past eight • UND won 24 of its final 26 games of the sea- • Hrkac was named the NCAA Tournament Most Outstanding Player and to the All-Tournament team along with Belfour, Kidd, and Joyce. The WCHA Most Valuable Player was Hrkac, and Belfour, Hrkac, Kidd and Joyce were named All-WCHA first team.

1997 NCAA CHAMPIONS



1996-97 NCAA CHAMPIONS

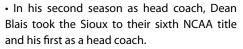
FRONT ROW(L to R): Aaron Vickar, Mark Pivetz, Dane Litke, Assistant Coach Mark Osiecki, Head Coach Dean Blais, Assistant Coach Scott Sandelin, Kevin Hoogsteen, Ian Kallay, Mitch Vig, Toby Kvalevog; MIDDLE ROW: Aaron Schweitzer, Matt Henderson, Jay Panzer, Jesse Bull, Jeff Ulmer, Tyler Rice, Adam Calder, Jason Blake, Jason Ulmer, Curtis Murphy, Tom Philion; BACK ROW: Athletic Trainer Mark Poolman, Brad Williamson, Lee Goren, Brad DeFauw, Tim O'Connell, Joe Blake, Peter Armbrust, David Hoogsteen, Equipment Manager Mike Schepp

Boston University vs. North Dakota March 29, 1997 NCAA Championship Bradley Center, Milwaukee, Wis. (17,537)

Scoring	1	2	3	ОТ	F
Boston University	2	1	1	-	4
North Dakota	0	5	1	-	6

1st Period- BU: Peter Donatelli (Tom Poti) 8:44; BU: Chris Drury (Tom Poti, Albie O'Connell) 15:08

2nd Period- UND: Curtis Murphy (Jay Panzer, Matt Hendersen)
7:06; UND: David Hoogsteen (unassisted) 8:38, UND: Matt Henderson (unassisted) 12:35; BU: Chris Kelleher (unassisted)13:56; UND: Matt Henderson (Adam Calder, Dane Litke) 15:49; UND: David Hoogsteen (Curtis Murphy) 19:54
3rd Period- BU: Jon Coleman (Chris Kelleher, Mike Sylvia) 19:24; UND: Adam Calder (unassisted) 19:47
Penalties: UND 6-12; BU 5-10
Power Plays: UND 1-5; BU 2-6
Shots: UND 10-16-4--30; BU 11-10-8--29
Saves: UND Schweitzer 9-9-7--25/60:00; BU Larocque 10-11-3--24/58:28



• It had been 10 years since North Dakota had won a national championship.

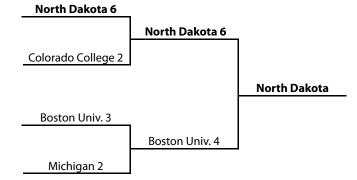
• The 1980 championship was also won on a March 29.

• UND held a 10-5-1 advantage over Boston University after the NCAA title win.

• The Milwaukee site for the championship was the closest that the Sioux had ever played to Grand Forks in their six national championships.


• North Dakota scored five goals in the second period, with Matt Henderson and David Hoogsteen each picking up a pair to go with Curtis Murphy's single goal.

• Murphy and Hoogsteen were named secondteam All-Americans.



• Henderson was the NCAA Most Outstanding Player of the Tournament and was also named to the All-Tournament team along with Henderson, Murphy and Aaron Schweitzer.

• Hoogsteen, Jason Blake and Murphy were named first team All-WCHA.



1999-00 NCAA CHAMPIONS

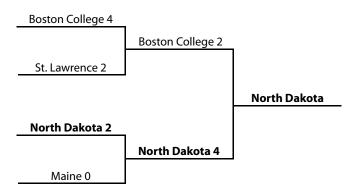
FRONT ROW(L to R): ; Andy Kollar, Tim O'Connell, Jason Ulmer, Lee Goren, Assistant Coach Lee Davidson, Assistant Coach Jeff Bowen, Head Coach Dean Blais, Associate Head Coach Scott Sandelin, Peter Armbrust, Brad DeFauw, Mike Commodore, Karl Goehring; MIDDLE ROW: Ryan Sofie, Chad Mazurak, Paul Murphy, Aaron Schneekloth, Pat Kenny, Mike Possin, Travis Roche, Wes Dorey, Trevor Hammer, Jeff Panzer, Jason Endres; BACK ROW: Dr. Greg Greek, Trainer Mark Poolman, Kevin Spiewak, Adrian Hasbargen, Ryan Bayda, Tim Skarperud, Jeff Yurecko, Ryan Hale, Chris Leinweber, Jason Notermann, Bryan Lundbohm, Strength Coach Paul Chapman, Equipment Manager Lee Greseth.

Boston College vs. North Dakota April 8, 2000 **NCAA Championship - Final** Providence Civic Center, Providence, RI (11,484)

Scoring	1	2	3	от	F
Boston College	1	1	0	-	2
North Dakota	1	0	3	-	4

1st Period- UND: Mike Commodore (Bryan Lundbohm, Tim Skarperud) 3:48; BC: Jeff Farkas (Blake Bellefeuille, Brian Gionta) 16:47 ppg

2nd Period- BC: Marty Hughes (Brian Gionta) 6:59 3rd Period- UND: Lee Goren (Ryan Bayda) 2:43; UND: Jason Ulmer (Lee Goren) 14:22; UND: Lee Goren (unassisted) 19:14 eng Penalties: UND 7-14; BC 4-8 Power Plays: UND 0-3; BC 1-6 Shots: UND 13-12-11-36; BC 13-6-4-23 Saves: UND Goehring 12-5-4—21/60:00; BC Clemmensen 12-12-8-32/58:47



 North Dakota's seventh NCAA Championship was also the first one played and won in the month of April.

• It was head coach Dean Blais' second national championship in the past four years.

 Providence, R.I. has been home to three Sioux championship wins.

• UND held a 9-3-0 record against Boston College.

and Brad DeFauw won NCAA titles as freshmen in 1997 and again as seniors in 2000.

• Karl Goehring and Jeff Panzer were named • Panzer was a Hobey Baker finalist. first team All-Americans and Lee Goren was • All the Sioux seniors: O'Connell, Armbrust, named second team.

 Goren was the NCAA Tournament Most Outstanding Player and on the All-Tournament 02. Team with Bryan Lundbohm, Mike Commodore, and Goehring.

• Panzer and Goehring were named first team

All-WCHA and Goren was named second team. • Tim O'Connell, Peter Armbrust, Jason Ulmer, • Goren and Panzer each had career highs in points with 63.

• Goren led the nation in goals with 34.

Ulmer, DeFauw, Goren and junior Commodore went on to play professional hockey in 2001-

UND IN THE POSTSEASON

WCHA POSTSEASON

Regular Season Championships (14*) *Most in WCHA WCHA Record Year 1957-58 (co)..... 15-5-0 1962-63 (co)..... 11-5-2 1966-67 16-6-0 UND's WCHA Playoff Titles (8) 1979-80 21-6-1 1967 1981-82 19-7-0 1968 1986-87 29-6-0 1979 1996-97 (co)..... 21-10-1 1980 1997-98 21-6-1 1987 1998-99 24-2-2 1997 2000-01 18-4-6 2000

2008-09 17-7-4

WCHA Regular Season Titles by School

UND's WCHA Runners-up (5)

Year	WCHA Record
1965-66	13-9-0
1982-83	16-9-1
1983-84	16-8-2
1999-00	17-6-5
2007-08	

UND's WCHA Broadmoor Trophy Titles (5) Year

North Dakota14 1982 (for WCHA regular season title) Minnesota 11 1997 (for WCHA playoff title)

Minnesota Duluth 3 Note: The Broadmoor Trophy awarded to regular Northern Michigan 1 off championship winner since 1985.



Defenseman Dane Litke captained the 1997 UND squad that captured the MacNaughton Cup, the Broadmoor Trophy and the NCAA championship. a feat accomplished by only two other WCHA teams (see chart below).

UND's MacNaughton Cup Winners (11)

(regular-season league champions) Year WCHA Record 1957-58 15-5-0 Did not receive in 1962-63 (see note) Did not receive in 1964-65 (see note) 1966-67 16-6-0 1978-79 22-10-0 1979-80 21-6-1 Did not receive in 1981-82 (see note) 1986-87 29-6-0 1996-97 21-10-1 1997-98 21-6-1 2008-09 17-7-4

Note: The MacNaughton Cup was awarded to the WCHA Playoff winner in 1962, 1963, 1964 and 1965. Due to the departure of Michigan Tech (MacNaughton Cup custodian) to the CCHA in 1982, the MacNaughton Cup was awarded to the CCHA champion in 1982, 1983 and 1984.

All-Time WCHA MacNaughton Cup Champions, Final Five Champions, and NCAA Champions (1993-2007)


Since the WCHA began its Final Five format in 1993, only two conference teams have won the conference regular-season title, Final Five title and NCAA title in the same season, North Dakota in 1997 and Denver in 2005.

Year	MacNaughton Cup Winner	Final Five Winners	NCAA Champions
1993	Minnesota-Duluth	Minnesota	Maine
1994	Colorado College	Minnesota	Lake Superior State
1995	Colorado College	Wisconsin	Boston University
1996	Colorado College	Minnesota	Michigan
1997	North Dakota/Minnesota	North Dakota	North Dakota
1998	North Dakota	Wisconsin	Michigan
1999	North Dakota	Denver	Maine
2000	Wisconsin	North Dakota	North Dakota
2001	North Dakota	St. Cloud State	Boston College
2002	Denver	Denver	Minnesota
2003	Colorado College	Minnesota	Minnesota
2004	North Dakota	Minnesota	Denver
2005	Denver/Colorado College	Denver	Denver
2006	Minnesota	North Dakota	Wisconsin
2007	Minnesota	Minnesota	Michigan State
2008	Colorado College	Denver	Boston College
2009	North Dakota	Minnesota Duluth	Boston University

UND IN THE WCHA PLAYOFFS

-	games in bold	6	1979-80 Mar 7
1959-60 Mar. 11	Coach: Barry Thorndycra	17T 2-4 L	Mar. 7 Mar. 8
Mar. 12	vs. Michigan Tech vs. Michigan Tech	2-4 L 4-5 L	Mar. 14
11101.12	vs. Michigan Tech	4-J L	Mar. 15
1962-63	Coach: Barry Thorndycra	ıft	
Mar. 7	vs. Michigan Tech	2-0 W	1980-8
Mar. 8	vs. Michigan Tech	6-1 W	Mar. 7
Mar. 9	vs. Denver	4-5 L (ot)	Mar. 8
1963-64	Coach: Barry Thorndycra	ıft	1981-82
Mar. 12	vs. Denver	2-6 L	Mar. 9
Mar. 13	vs. Denver	3-3 T (no ot)	Mar. 10
			Mar. 13
1964-65	Coach: R. H. "Bob" Peters		Mar. 14
Mar. 5	vs. Michigan State	7-1 W	
Mar. 6	vs. Michigan State	4-6 L	1982-83
Mar. 13	vs. Michigan Tech	4-6 L	Mar. 4 Mar. 5
1965-66	Coach: R. H. "Bob" Peters		inten 5
Mar. 3	vs. Minnesota	4-2 W	1983-84
Mar. 4	vs. Denver	4-5 L (ot)	Mar. 2
			Mar. 3
1966-67	Coach: Bill Selman		Mar. 10
Mar. 7	vs. Minnesota	7-2 W	Mar. 11
Mar. 11	vs. Denver	3-2 W	
			1984-8
1967-68	Coach: Bill Selman		Mar. 1
Mar. 5	vs. Michigan State	5-2 W	Mar. 2
Mar. 8	vs. Michigan Tech	0-0 T (no ot)	Mar. 8
Mar. 9	vs. Michigan Tech	3-2 W	Mar. 9
1968-69	Coach: Rube Bjorkman		1985-8
Mar. 7	vs. Colorado College	4-5 L	Mar. 1
			Mar. 2
1969-70	Coach: Rube Bjorkman		
Mar. 13	vs. Michigan Tech	3-5 L	1986-8 Feb. 28
1970-71	Coach: Rube Bjorkman		Mar. 1
Mar. 12	vs. Michigan Tech	6-4 W	Mar. 6
Mar. 13	vs. Minnesota	2-5 L	Mar. 7
			Mar. 13
1971-72	Coach: Rube Bjorkman		Mar. 14
Mar. 7	vs. Michigan	5-1 W	
Mar. 8	vs. Michigan	10-2 W	1987-8
Mar. 10	vs. Wisconsin	1-1 T (no ot)	Feb. 26
Mar. 11	vs. Wisconsin	1-5 L	Feb. 27
			Feb. 28
1972-73	Coach : Rube Bjorkman	0.51	Mar. 6
Mar. 5	vs. Notre Dame	0-5 L	Mar. 7
Mar. 6	vs. Notre Dame	3-8 L	1988-89
1976-77	Coach: Rube Bjorkman		Feb. 25
Mar. 9	vs. Denver	3-8 L	Feb. 26
Mar. 10	vs. Denver	2-7 L	Feb. 27
1977-78	Coach: Rube Bjorkman		1989-90
Mar. 10	vs. Michigan Tech	2-2 T (no ot)	Mar. 1
Mar. 11	vs. Michigan Tech	2-3 L (ot)	Mar. 2
		x - 9	Mar. 11
1978-79	Coach: John "Gino" Gasp	arini	Mar. 12
Mar. 6	vs. Colorado College	6-3 W	
Mar. 7	vs. Colorado College	7-3 W	1990-9 ⁻
Mar. 10	vs. Wisconsin	4-2 W	Mar. 1
Mar. 11	vs. Wisconsin	7-7 T (no ot)	Mar. 2

1979-80	Coach: John "Gino" Gasp	arini
Mar. 7	vs. Michigan State	8-1 W
Mar. 8	vs. Michigan State	5-3 W
Mar. 14	vs. Notre Dame	10-4 W
Mar. 15	vs. Notre Dame	7-4 W
1980-81	Coach: John "Gino" Gasp	arini
Mar. 7	vs. Michigan Tech	4-7 L
Mar. 8	vs. Michigan Tech	1-4 L
1981-82	Coach: John "Gino" Gasp	arini
Mar. 9	vs. Denver	4-3 W
Mar. 10	vs. Denver	5-2 W
Mar. 13	vs. Wisconsin	0-9 L
Mar. 14	vs. Wisconsin	1-3 L
1982-83	Coach: John "Gino" Gasp	arini
Mar. 4	vs. Wisconsin	1-1 T (no ot)
Mar. 5	vs. Wisconsin	5-6 L (3 ot)
1983-84	Coach: John "Gino" Gasp	arini
Mar. 2	vs. Minnesota	4-3 W
Mar. 3	vs. Minnesota	5-4 W
Mar. 10	vs. Minnesota Duluth	1-8 L
Mar. 11	vs. Minnesota Duluth	5-4 W
1984-85	Coach: John "Gino" Gasp	arini
Mar. 1	vs. Denver	7-1 W
Mar. 2	vs. Denver	8-4 W
Mar. 8	vs. Minnesota Duluth	4-4 T
Mar. 9	vs. Minnesota Duluth	4-6 L
1985-86	Coach: John "Gino" Gasp	
Mar. 1	vs. Wisconsin	2-6 L
Mar. 2	vs. Wisconsin	5-6 L
	• • • • • • • • • • • •	
1986-87	Coach: John "Gino" Gasp	
Feb. 28	vs. Minnesota Duluth	
Mar. 1	vs. Minnesota Duluth	8-1 W 6-2 W
Mar. 6 Mar. 7	vs. Colorado College vs. Colorado College	
Mar. 7 Mar. 13	-	1-2 L 5-3 W
Mar. 13 Mar. 14	vs. Minnesota vs. Minnesota	
Mar. 14	vs. Minnesota	5-3 W
1007 00	Coach: John "Gino" Gasp	arini
1987-88 Feb. 26		5-4 W
Feb. 27	vs. Michigan Tech	6-3 L
Feb. 28	vs. Michigan Tech	4-3 W
Mar. 6	vs. Wisconsin	1-2 L
Mar. 7	vs. Minnesota Duluth	6-0 W
Widi. 7	vs. Minnesota Duluth	001
1988-89	Coach: John "Gino" Gasp	arini
Feb. 25	vs. Denver	7-1 W
Feb. 26	vs. Denver	4-5 L
Feb. 27	vs. Denver	3-4 L
1989-90	Coach: John "Gino" Gasp	arini
Mar. 1	vs. Minnesota Duluth	
Mar. 2	vs. Minnesota Duluth	
Mar. 11	vs. Minnesota	4-5 L
Mar. 12	vs. Northern Michigan	
1990-91	Coach: John "Gino" Gasp	arini
Mar. 1	vs. St. Cloud State	2-4 L
Mar. 2	vs. St. Cloud State	10-2 W




Defenseman Mike Commodore played in the Final Five championship game in each of his three seasons at UND.

Mar. 3	vs. St. Cloud State	7-4 W
Mar. 10	vs. Northern Michigan	4-8 L
Mar. 11	vs. Wisconsin	5-2 W
1991-92	Coach: John "Gino" Gas	parini
Mar. 13	vs. Minnesota	5-3 W
Mar. 14	vs. Minnesota	2-91
Mar. 15	vs. Minnesota	1-3 L
1992-93	Coach: John "Gino" Gasp	oarini
Mar. 12	vs. Minnesota	4-6 L
Mar. 13	vs. Minnesota	4-5 L (ot)
1993-94	Coach: John "Gino" Gas	parini
Mar. 11	vs. Wisconsin	1-6 L
Mar. 12	vs. Wisconsin	2-4 L
1994-95	Coach: Dean Blais	
Mar. 10	vs. St. Cloud State	3-2 W
Mar. 11	vs. St. Cloud State	5-2 W
UND enters F	Final Five as No. 5 seed	
Mar. 16	vs. Minnesota	2-3 L
1995-96	Coach: Dean Blais	
Mar. 1	vs. Wisconsin	5-6 L (ot)
Mar. 2	vs. Wisconsin	4-5 L (2ot)
1996-97	Coach: Dean Blais	
Mar. 7	vs. Michigan Tech	4-1 W
Mar. 8	vs. Michigan Tech	3-0 W
UND enters F	Final Five as co-No. 1 seed v	vith MN
Mar. 14	vs. Colorado College	5-1 W
Mar. 15	vs. Minnesota	4-3 W (ot)
1997-98	Coach: Dean Blais	
Mar. 13	vs. Mankato State	5-2 W
Mar. 14	vs. Mankato State	5-4 W
	Final Five as No. 1 seed	
Mar. 20	vs. St. Cloud State	4-3 W
Mar. 21	vs. Wisconsin	2-3 L
	Continue	ed on next page

UND IN THE WCHA PLAYOFFS

1998-99	Coach: Dean Blais	
Mar. 12	vs. Mankato State	2-3 L (ot)
Mar. 13	vs. Mankato State	3-2 W
Mar. 14	vs. Mankato State	10-0 W
Mar. 19	vs. Minnesota	6-2 W
Mar. 19 Mar. 20	vs. Denver	0-2 W 3-4 L
Wal. 20	vs. Deriver	J-4 L
1999-00	Coach: Dean Blais	
Mar. 10	vs. Denver	4-0 W
Mar. 11	vs. Denver	1-2 L
Mar. 12	vs. Denver	9-4 W
UND enters F	inal Five as No. 2 seed	
Mar. 17	vs. St. Cloud State	7-3 W
Mar. 18	vs. Wisconsin	5-3 W
2000-01	Coach: Dean Blais	
Mar. 9	vs. Minnesota Duluth	2-3 L
Mar. 10	vs. Minnesota Duluth	6-2 W
Mar. 11	vs. Minnesota Duluth	4-0 W
Mar. 16		1-2 W
Mar. 10 Mar. 17	vs. St. Cloud State	6-5 L (ot)
Ividi. 17	vs. St. Cloud State	0-3 L (01)
2001-02	Coach: Dean Blais	
Mar. 8	vs. Minnesota	2-7 L
Mar. 9	vs. Minnesota	3-4 L (ot)
2002-03	Coach: Dean Blais	
Mar. 14	vs. Denver	1-4 L
Mar. 15	vs. Denver	3-2 W (ot)
Mar. 16	vs. Denver	3-2 W (ot)
	inal Five as No. 4 seed	
Mar. 20	vs. Minnesota-Duluth	1-2 L
2002.04	C arada Dava Dista	
2003-04 Mar. 12	Coach: Dean Blais vs. Michigan Tech	6-2 W
Mar. 12 Mar. 13	vs. Michigan Tech	0-2 w 4-3 W (ot)
	inal Five as No. 1 seed	4-3 W (OL)
Mar. 19	vs. Alaska Anchorage	4-2 W
	vs. Minnesota	4-5 L
2004-05	Coach: Dave Hakstol	
Mar. 11	vs. Minnesota Duluth	8-2 W
Mar. 12	vs. Minnesota Duluth	6-1 W
UND enters F	inal five as No. 5 seed	
	vs. Wisconsin	3-2 W
Mar. 18	vs. Denver	1-2 L (ot)
Mar. 19	vs. Minnesota	4-2 W
	Coach: Dave Hakstol	2 21 (24)
		2-3 L (ot)
	vs. Minnesota State	4-1 W
Mar. 12	vs. Minnesota State	3-0 W
	vs. Wisconsin	4-3 W
	vs. St. Cloud State	4-3 W 5-3 W
2006-07	Coach: Dave Hakstol	
Mar. 9	vs. Minnesota State	5-2 W
Mar. 10	vs. Minnesota State	2-1 W
	inal Five as No. 3 seed	
Mar. 16	vs. St. Cloud State	6-2 W
Mar. 17	vs. Minnesota	2-3 L (ot)

יח (



UND won the MacNaughton Cup in 2004 as the WCHA's regular season champions, clinching the title on the last weekend of the regular season against Michigan Tech. The Sioux went on to beat Michigan Tech in the first round of the WCHA playoffs to earn a trip to St. Paul, Minn., as the No. 1 seed in the WCHA's Final Five.

2007-08 Mar. 14	Coach: Dave Hakstol Michigan Tech	4-0 W
Mar. 15	Michigan Tech	2-3 L (ot)
Mar. 16	Michigan Tech	2-1 W
UND enters	Final Five as No. 2 seed	
Mar. 21	vs. Denver	1-3 L
Mar. 22	vs. Colorado College	4-2 W
2008-09	Coach: Dave Hakstol	
Mar. 13	Michigan Tech	5-1 W
Mar. 14	Michigan Tech	4-3 W
UND enters	Final Five as No. 1 seed	
Mar. 20	vs. Minnesota Duluth	0-3 L
Mar. 21	vs. Wisconsin	1-41

UND IN THE NCAR TOURNAMENT

- **24** NCAA tournament appearances
- **7** NCAA titles, second-best in the nation

5 runner-up finishes

- 38-19 overall NCAAtournament record
- .667 tournament winning percentage

NCAA TOURNAMENT RESULTS

- 1957-58 At Minneapolis, Minn. First Round: UND 9, Harvard 1 Title Game: Denver 6, UND 2
- 1958-59 At Troy, N.Y. First Round: UND 4, St. Lawrence 3 (ot) Title Game: UND 4, Michigan St. 3 (ot)
- 1962-63 At Boston, Mass. First Round: UND 8, Boston College 2 Title Game: UND 6, Denver 5
- 1964-65 At Providence, R.I. First Round: Boston College 4, UND 3 Consolation: UND 9, Brown 3
- 1966-67 At Syracuse, N.Y. First Round: Cornell 1, UND 0 Consolation: Michigan State 6, UND 1
- 1967-68 At Duluth, Minn. First Round: UND 3, Cornell 1 Title Game: Denver 4, UND 0
- 1978-79 At Detroit, Mich. First Round: UND 4, Dartmouth 2 Title Game: Minnesota 4, UND 3

1979-80 At Providence, R.I. First Round: UND 4, Dartmouth 1 Title Game: UND 5, Northern Michigan 2

- 1981-82 Quarterfinal at UND UND 5-2, Clarkson 1-1 Semifinal at Providence, R.I. UND 6, Northeastern 2 Title Game at Providence, R.I. UND 5, Wisconsin 2
- 1983-84 Quarterfinal at Troy, N.Y. UND 5-4, RPI 4-2 Semifinal at Lake Placid, N.Y. Minnesota-Duluth 2, UND 1 (ot) Consolation at Lake Placid, N.Y. UND 6, Michigan State 5 (ot)
- 1986-87 Quarterfinal at UND UND 3-6, St. Lawrence 1-3 Semifinal at Detroit, Mich. UND 5, Harvard 2 Title Game at Detroit, Mich. UND 5, Michigan State 3

- **1989-90 Quarterfinal at Boston, Mass.** Boston University 5-5-5, UND 8-3-0
- 1996-97 Quarterfinal at Grand Rapids, Mich. UND 6, Cornell 2 Semifinal at Milwaukee, Wis. UND 6, Colorado College 2 Title Game at Milwaukee, Wis. UND 6, Boston University 4
- **1997-98 Quarterfinal at Ann Arbor, Mich.** Michigan 4, UND 3
- **1998-99 Quarterfinal at Madison, Wis.** Boston College 3, UND 1
- 1999-00 Quarterfinal at Minneapolis, Minn. UND 4, Niagara 1 Semifinal at Providence, R.I. UND 2 vs. Maine 0 Title Game at Providence, R.I. UND 4, Boston College 2
- 2000-01 Quarterfinal at Worcester, Mass. UND 4, Colorado College 1 Semifinal at Albany, N.Y. UND 2, Michigan State 0 Title Game at Albany, N.Y. UND 2, Boston College 3 (ot)
- 2002-03 West Regional at Minneapolis, Minn. Region Semifinal: Ferris State 5, UND 2

- 2003-04 West Regional at Colorado Springs, Colo. Region Semifinal: UND 3, Holy Cross 0 Region Final: Denver 1, UND 0
- 2004-05 East Regional at Worcester, Mass. Region Semifinal: UND 4, Boston U. 0 Region Final: UND 6, Boston College 3 Semifinal at Columbus, Ohio UND 4, Minnesota 2 Title Game at Columbus, Ohio Denver 4, UND 1
- 2005-06 West Regional at Grand Forks, N.D. Region Semifinal: UND 5, Michigan 1 Region Final: UND 5, Holy Cross 2 Semifinal at Milwaukee, Wis. Boston College 6, UND 5
- 2006-07 West Regional at Denver, Colo. Region Semifinal: UND 8, Michigan 5 Region Final: UND 3, Minnesota 2 (ot) Semifinal at St. Louis, Mo. Boston College 6, UND 4
- 2007-08 Midwest Regional at Madison, Wis. Region Semifinal: UND 5, Princeton 1 Region Final: UND 3, Wisconsin 2 (ot) Semifinal at Denver, Colo. Boston College 6, UND 1
- 2008-09 Northeast Regional at Manchester, N.H. Region Semifinal: New Hampshire 6, UND 5 (ot)



Reggie Morelli scored the overtime winner in the 1959 NCAA championship game against Michigan State to give the Fighting Sioux their first of seven national championships.

123

YEAR-BY-YEAR NCAA CHAMPIONS

 TM

1963

1964

1965

1966

1967

1968

1969

1970

1971

1972

1973

1974

1975

1976

1977

1978

1979

1980

1981

1982

1983

1984

1985

1986

1987

1988

1989

1990

1991

1992

1993

1994

1995

1996

1997

1998

1999

2000

2001

2002

2003

2004

2005

2006

2007

2008

2009

Year	Champion (Record)
1948	Michigan (20-2-1)
1949	Boston College (21-1)
1950	Colorado College (18-5-1
1951	Michigan (22-4-1)
1952	Michigan (22-4)
1953	Michigan (17-7)
1954	Rensselaer (18-5)
1955	Michigan (18-5-1)
1956	Michigan (20-2-1)
1957	Colorado College (25-5)
1958	Denver (24-10-2)
1959	North Dakota (20-10-1)
1960	Denver (27-4-3)
1961	Denver (30-1-1)
1962	Michigan Tech (29-3)

Champion (Record)	Conch	C
Champion (Record) Michigan (20-2-1)	Coach Vic Heyliger	Score 8-4
Boston College (21-1)	John "Snooks" Kelley	4-3
Colorado College (18-5-1)	Cheddy Thompson	13-4
Michigan (22-4-1)	Vic Heyliger	7-1
Michigan (22-4)	Vic Heyliger	4-1
Michigan (17-7)	Vic Heyliger	7-3
Rensselaer (18-5)	Ned Harkness	5-4 (ot)
Michigan (18-5-1)	Vic Heyliger	5-3
Michigan (20-2-1)	Vic Heyliger	7-5
Colorado College (25-5)	Thomas Bedecki	13-6
Denver (24-10-2)	Murray Armstrong	6-2
North Dakota (20-10-1)	Bob May	4-3 (ot)
Denver (27-4-3)	Murray Armstrong	5-3
Denver (30-1-1)	Murray Armstrong	12-2
Michigan Tech (29-3)	John MacInnes	7-1
North Dakota (22-7-3)	Barry Thorndycraft Allen Renfrew	6-5
Michigan (24-4-1) Michigan Tech (24-5-2)	John MacInnes	6-3 8-2
Michigan State (16-13)	Amo Bessone	o-z 6-1
Cornell (27-1-1)	Ned Harkness	4-1
Denver (28-5-1)	Murray Armstrong	4-0
Denver (26-6)	Murray Armstrong	4-3
Cornell (29-0)	Ned Harkness	6-4
Boston University (28-2-1)	Jack Kelley	4-2
Boston University (26-4-1)	Jack Kelley	4-0
Wisconsin (29-9-2)	Bob Johnson	4-2
Minnesota (22-12-6)	Herb Brooks	4-2
Michigan Tech (32-10)	John MacInnes	6-1
Minnesota (28-14-2)	Herb Brooks	6-4
Wisconsin (37-7-1)	Bob Johnson	6-5 (ot)
Boston University (30-2)	Jack Parker	5-3
Minnesota (32-11-1)	Herb Brooks	4-3
North Dakota (31-8-1)	John "Gino" Gasparini	5-2
Wisconsin (27-14-1)	Bob Johnson	6-3
Wisconsin (27-14-1) North Dakota (35-12)	Bob Johnson John "Gino" Gasparini	6-3 5-2
Wisconsin (27-14-1) North Dakota (35-12) Wisconsin (33-10-4)	Bob Johnson John "Gino" Gasparini Jeff Sauer	6-3 5-2 6-2
Wisconsin (27-14-1) North Dakota (35-12) Wisconsin (33-10-4) Bowling Green (34-8-2)	Bob Johnson John "Gino" Gasparini Jeff Sauer Jerry York	6-3 5-2 6-2 5-4 (4 ot)
Wisconsin (27-14-1) North Dakota (35-12) Wisconsin (33-10-4) Bowling Green (34-8-2) Rensselaer (35-2-1)	Bob Johnson John "Gino" Gasparini Jeff Sauer Jerry York Mike Addesa	6-3 5-2 6-2 5-4 (4 ot) 2-1
Wisconsin (27-14-1) North Dakota (35-12) Wisconsin (33-10-4) Bowling Green (34-8-2) Rensselaer (35-2-1) Michigan State (34-9-2)	Bob Johnson John "Gino" Gasparini Jeff Sauer Jerry York Mike Addesa Ron Mason	6-3 5-2 6-2 5-4 (4 ot) 2-1 6-5
Wisconsin (27-14-1) North Dakota (35-12) Wisconsin (33-10-4) Bowling Green (34-8-2) Rensselaer (35-2-1) Michigan State (34-9-2) North Dakota (40-8)	Bob Johnson John "Gino" Gasparini Jeff Sauer Jerry York Mike Addesa Ron Mason John "Gino" Gasparini	6-3 5-2 6-2 5-4 (4 ot) 2-1 6-5 5-3
Wisconsin (27-14-1) North Dakota (35-12) Wisconsin (33-10-4) Bowling Green (34-8-2) Rensselaer (35-2-1) Michigan State (34-9-2) North Dakota (40-8) Lake Superior St. (33-7-6)	Bob Johnson John "Gino" Gasparini Jeff Sauer Jerry York Mike Addesa Ron Mason John "Gino" Gasparini Frank Anzalone	6-3 5-2 6-2 5-4 (4 ot) 2-1 6-5 5-3 4-3 (ot)
Wisconsin (27-14-1) North Dakota (35-12) Wisconsin (33-10-4) Bowling Green (34-8-2) Rensselaer (35-2-1) Michigan State (34-9-2) North Dakota (40-8) Lake Superior St. (33-7-6) Harvard (31-3)	Bob Johnson John "Gino" Gasparini Jeff Sauer Jerry York Mike Addesa Ron Mason John "Gino" Gasparini	6-3 5-2 6-2 5-4 (4 ot) 2-1 6-5 5-3
Wisconsin (27-14-1) North Dakota (35-12) Wisconsin (33-10-4) Bowling Green (34-8-2) Rensselaer (35-2-1) Michigan State (34-9-2) North Dakota (40-8) Lake Superior St. (33-7-6)	Bob Johnson John "Gino" Gasparini Jeff Sauer Jerry York Mike Addesa Ron Mason John "Gino" Gasparini Frank Anzalone Bill Cleary	6-3 5-2 6-2 5-4 (4 ot) 2-1 6-5 5-3 4-3 (ot) 4-3 (ot)
Wisconsin (27-14-1) North Dakota (35-12) Wisconsin (33-10-4) Bowling Green (34-8-2) Rensselaer (35-2-1) Michigan State (34-9-2) North Dakota (40-8) Lake Superior St. (33-7-6) Harvard (31-3) Wisconsin (36-9-1)	Bob Johnson John "Gino" Gasparini Jeff Sauer Jerry York Mike Addesa Ron Mason John "Gino" Gasparini Frank Anzalone Bill Cleary Jeff Sauer	6-3 5-2 6-2 5-4 (4 ot) 2-1 6-5 5-3 4-3 (ot) 4-3 (ot) 7-3
Wisconsin (27-14-1) North Dakota (35-12) Wisconsin (33-10-4) Bowling Green (34-8-2) Rensselaer (35-2-1) Michigan State (34-9-2) North Dakota (40-8) Lake Superior St. (33-7-6) Harvard (31-3) Wisconsin (36-9-1) Northern Michigan (38-5-4)	Bob Johnson John "Gino" Gasparini Jeff Sauer Jerry York Mike Addesa Ron Mason John "Gino" Gasparini Frank Anzalone Bill Cleary Jeff Sauer Rick Comley	6-3 5-2 5-4 (4 ot) 2-1 6-5 5-3 4-3 (ot) 4-3 (ot) 7-3 8-7 (3 ot)
Wisconsin (27-14-1) North Dakota (35-12) Wisconsin (33-10-4) Bowling Green (34-8-2) Rensselaer (35-2-1) Michigan State (34-9-2) North Dakota (40-8) Lake Superior St. (33-7-6) Harvard (31-3) Wisconsin (36-9-1) Northern Michigan (38-5-4) Lake Superior State (30-9-4)	Bob Johnson John "Gino" Gasparini Jeff Sauer Jerry York Mike Addesa Ron Mason John "Gino" Gasparini Frank Anzalone Bill Cleary Jeff Sauer Rick Comley Jeff Jackson Shawn Walsh	6-3 5-2 6-2 5-4 (4 ot) 2-1 6-5 5-3 4-3 (ot) 4-3 (ot) 7-3 8-7 (3 ot) 5-3
Wisconsin (27-14-1) North Dakota (35-12) Wisconsin (33-10-4) Bowling Green (34-8-2) Rensselaer (35-2-1) Michigan State (34-9-2) North Dakota (40-8) Lake Superior St. (33-7-6) Harvard (31-3) Wisconsin (36-9-1) Northern Michigan (38-5-4) Lake Superior State (30-9-4) Maine (42-1-2)	Bob Johnson John "Gino" Gasparini Jeff Sauer Jerry York Mike Addesa Ron Mason John "Gino" Gasparini Frank Anzalone Bill Cleary Jeff Sauer Rick Comley Jeff Jackson Shawn Walsh ff Jackson Jack Parker	6-3 5-2 6-2 5-4 (4 ot) 2-1 6-5 5-3 4-3 (ot) 4-3 (ot) 7-3 8-7 (3 ot) 5-3 5-4
Wisconsin (27-14-1) North Dakota (35-12) Wisconsin (33-10-4) Bowling Green (34-8-2) Rensselaer (35-2-1) Michigan State (34-9-2) North Dakota (40-8) Lake Superior St. (33-7-6) Harvard (31-3) Wisconsin (36-9-1) Northern Michigan (38-5-4) Lake Superior State (30-9-4) Maine (42-1-2) Lake Superior State (31-10-4)Jee Boston University (31-6-3) Michigan (33-7-2)	Bob Johnson John "Gino" Gasparini Jeff Sauer Jerry York Mike Addesa Ron Mason John "Gino" Gasparini Frank Anzalone Bill Cleary Jeff Sauer Rick Comley Jeff Jackson Shawn Walsh ff Jackson Jack Parker Gordon "Red" Berenson	6-3 5-2 6-2 5-4 (4 ot) 2-1 6-5 5-3 4-3 (ot) 4-3 (ot) 7-3 8-7 (3 ot) 5-3 5-4 9-1 6-2 3-2 (ot)
Wisconsin (27-14-1) North Dakota (35-12) Wisconsin (33-10-4) Bowling Green (34-8-2) Rensselaer (35-2-1) Michigan State (34-9-2) North Dakota (40-8) Lake Superior St. (33-7-6) Harvard (31-3) Wisconsin (36-9-1) Northern Michigan (38-5-4) Lake Superior State (30-9-4) Maine (42-1-2) Lake Superior State (31-10-4)Je Boston University (31-6-3) Michigan (33-7-2) North Dakota (31-10-2)	Bob Johnson John "Gino" Gasparini Jeff Sauer Jerry York Mike Addesa Ron Mason John "Gino" Gasparini Frank Anzalone Bill Cleary Jeff Sauer Rick Comley Jeff Jackson Shawn Walsh ff Jackson Jack Parker Gordon "Red" Berenson Dean Blais	6-3 5-2 6-2 5-4 (4 ot) 2-1 6-5 5-3 4-3 (ot) 4-3 (ot) 7-3 8-7 (3 ot) 5-3 5-4 9-1 6-2 3-2 (ot) 6-4
Wisconsin (27-14-1) North Dakota (35-12) Wisconsin (33-10-4) Bowling Green (34-8-2) Rensselaer (35-2-1) Michigan State (34-9-2) North Dakota (40-8) Lake Superior St. (33-7-6) Harvard (31-3) Wisconsin (36-9-1) Northern Michigan (38-5-4) Lake Superior State (30-9-4) Maine (42-1-2) Lake Superior State (31-10-4)Jee Boston University (31-6-3) Michigan (33-7-2) North Dakota (31-10-2) Michigan (32-11-1)	Bob Johnson John "Gino" Gasparini Jeff Sauer Jerry York Mike Addesa Ron Mason John "Gino" Gasparini Frank Anzalone Bill Cleary Jeff Sauer Rick Comley Jeff Sauer Rick Comley Jeff Jackson Shawn Walsh ff Jackson Jack Parker Gordon "Red" Berenson Dean Blais Gordon "Red" Berenson	6-3 5-2 6-2 5-4 (4 ot) 2-1 6-5 5-3 4-3 (ot) 4-3 (ot) 7-3 8-7 (3 ot) 5-3 5-4 9-1 6-2 3-2 (ot) 6-4 3-2 (ot)
Wisconsin (27-14-1) North Dakota (35-12) Wisconsin (33-10-4) Bowling Green (34-8-2) Rensselaer (35-2-1) Michigan State (34-9-2) North Dakota (40-8) Lake Superior St. (33-7-6) Harvard (31-3) Wisconsin (36-9-1) Northern Michigan (38-5-4) Lake Superior State (30-9-4) Maine (42-1-2) Lake Superior State (31-10-4)Jee Boston University (31-6-3) Michigan (33-7-2) North Dakota (31-10-2) Michigan (32-11-1) Maine (31-6-4)	Bob Johnson John "Gino" Gasparini Jeff Sauer Jerry York Mike Addesa Ron Mason John "Gino" Gasparini Frank Anzalone Bill Cleary Jeff Sauer Rick Comley Jeff Jackson Shawn Walsh ff Jackson Jack Parker Gordon "Red" Berenson Dean Blais Gordon "Red" Berenson Shawn Walsh	6-3 5-2 6-2 5-4 (4 ot) 2-1 6-5 5-3 4-3 (ot) 4-3 (ot) 7-3 8-7 (3 ot) 5-3 5-4 9-1 6-2 3-2 (ot) 6-4 3-2 (ot) 3-2 (ot)
Wisconsin (27-14-1) North Dakota (35-12) Wisconsin (33-10-4) Bowling Green (34-8-2) Rensselaer (35-2-1) Michigan State (34-9-2) North Dakota (40-8) Lake Superior St. (33-7-6) Harvard (31-3) Wisconsin (36-9-1) Northern Michigan (38-5-4) Lake Superior State (30-9-4) Maine (42-1-2) Lake Superior State (31-10-4)Jee Boston University (31-6-3) Michigan (32-7-2) North Dakota (31-10-2) Michigan (32-11-1) Maine (31-6-4) North Dakota (31-8-5)	Bob Johnson John "Gino" Gasparini Jeff Sauer Jerry York Mike Addesa Ron Mason John "Gino" Gasparini Frank Anzalone Bill Cleary Jeff Sauer Rick Comley Jeff Jackson Shawn Walsh Mf Jackson Jack Parker Gordon "Red" Berenson Dean Blais Gordon "Red" Berenson Shawn Walsh Dean Blais	6-3 5-2 6-2 5-4 (4 ot) 2-1 6-5 5-3 4-3 (ot) 4-3 (ot) 7-3 8-7 (3 ot) 5-3 5-4 9-1 6-2 3-2 (ot) 6-4 3-2 (ot) 6-4 3-2 (ot) 6-5
Wisconsin (27-14-1) North Dakota (35-12) Wisconsin (33-10-4) Bowling Green (34-8-2) Rensselaer (35-2-1) Michigan State (34-9-2) North Dakota (40-8) Lake Superior St. (33-7-6) Harvard (31-3) Wisconsin (36-9-1) Northern Michigan (38-5-4) Lake Superior State (30-9-4) Maine (42-1-2) Lake Superior State (31-10-4)Jee Boston University (31-6-3) Michigan (32-7-2) North Dakota (31-10-2) Michigan (32-11-1) Maine (31-6-4) North Dakota (31-8-5) Boston College (33-8-2)	Bob Johnson John "Gino" Gasparini Jeff Sauer Jerry York Mike Addesa Ron Mason John "Gino" Gasparini Frank Anzalone Bill Cleary Jeff Sauer Rick Comley Jeff Sauer Rick Comley Jeff Jackson Shawn Walsh MJ Jack Parker Gordon "Red" Berenson Dean Blais Gordon "Red" Berenson Shawn Walsh Dean Blais Jerry York	6-3 5-2 6-2 5-4 (4 ot) 2-1 6-5 5-3 4-3 (ot) 4-3 (ot) 7-3 8-7 (3 ot) 7-3 8-7 (3 ot) 5-3 5-4 9-1 6-2 3-2 (ot) 6-4 3-2 (ot) 6-4 3-2 (ot) 4-2 3-2 (ot)
Wisconsin (27-14-1) North Dakota (35-12) Wisconsin (33-10-4) Bowling Green (34-8-2) Rensselaer (35-2-1) Michigan State (34-9-2) North Dakota (40-8) Lake Superior St. (33-7-6) Harvard (31-3) Wisconsin (36-9-1) Northern Michigan (38-5-4) Lake Superior State (30-9-4) Maine (42-1-2) Lake Superior State (31-10-4)Je Boston University (31-6-3) Michigan (33-7-2) North Dakota (31-10-2) Michigan (32-11-1) Maine (31-6-4) North Dakota (31-8-5) Boston College (33-8-2) Minnesota (32-8-4)	Bob Johnson John "Gino" Gasparini Jeff Sauer Jerry York Mike Addesa Ron Mason John "Gino" Gasparini Frank Anzalone Bill Cleary Jeff Sauer Rick Comley Jeff Sauer Rick Comley Jeff Jackson Shawn Walsh ff Jackson Jack Parker Gordon "Red" Berenson Dean Blais Gordon "Red" Berenson Shawn Walsh Dean Blais Jerry York Don Lucia	6-3 5-2 6-2 5-4 (4 ot) 2-1 6-5 5-3 4-3 (ot) 4-3 (ot) 7-3 8-7 (3 ot) 5-3 5-4 9-1 6-2 3-2 (ot) 6-4 3-2 (ot) 3-2 (ot) 4-2 3-2 (ot) 4-2 3-2 (ot) 4-3 (ot) 4-3 (ot) 4-3 (ot) 4-3 (ot) 4-3 (ot) 4-3 (ot) 5-3 5-4 (ot) 5-3 (ot) 5-3 (ot) 5-3 (ot) 5-3 (ot) 5-3 (ot) 5-3 (ot) 5-3 (ot) 5-3 (ot) 5-3 (ot) 5-3 (ot) 5-3 (ot) 5-3 (ot) 5-3 (ot) 6-2 (ot) 5-3 (ot) 6-2 (ot) 5-3 (ot) 6-2 (ot) (ot) (ot) (ot) (ot) (ot) (ot) (ot) (ot) (ot) (ot) (ot) (ot) (ot) (ot) (ot) (ot)
Wisconsin (27-14-1) North Dakota (35-12) Wisconsin (33-10-4) Bowling Green (34-8-2) Rensselaer (35-2-1) Michigan State (34-9-2) North Dakota (40-8) Lake Superior St. (33-7-6) Harvard (31-3) Wisconsin (36-9-1) Northern Michigan (38-5-4) Lake Superior State (30-9-4) Maine (42-1-2) Lake Superior State (31-10-4)Je Boston University (31-6-3) Michigan (32-7-2) North Dakota (31-10-2) Michigan (32-11-1) Maine (31-6-4) North Dakota (31-8-5) Boston College (33-8-2) Minnesota (32-8-4) Minnesota (28-8-9)	Bob Johnson John "Gino" Gasparini Jeff Sauer Jerry York Mike Addesa Ron Mason John "Gino" Gasparini Frank Anzalone Bill Cleary Jeff Sauer Rick Comley Jeff Sauer Rick Comley Jeff Jackson Shawn Walsh ff Jackson Jack Parker Gordon "Red" Berenson Shawn Walsh Dean Blais Gordon "Red" Berenson Shawn Walsh Dean Blais Jerry York Don Lucia	6-3 5-2 6-2 5-4 (4 ot) 2-1 6-5 5-3 4-3 (ot) 4-3 (ot) 7-3 8-7 (3 ot) 5-3 5-4 9-1 6-2 3-2 (ot) 6-4 3-2 (ot) 4-2 3-2 (ot) 4-3 (ot) 5-1
Wisconsin (27-14-1) North Dakota (35-12) Wisconsin (33-10-4) Bowling Green (34-8-2) Rensselaer (35-2-1) Michigan State (34-9-2) North Dakota (40-8) Lake Superior St. (33-7-6) Harvard (31-3) Wisconsin (36-9-1) Northern Michigan (38-5-4) Lake Superior State (30-9-4) Maine (42-1-2) Lake Superior State (31-10-4)Jee Boston University (31-6-3) Michigan (32-7-2) North Dakota (31-10-2) Michigan (32-11-1) Maine (31-6-4) North Dakota (31-8-5) Boston College (33-8-2) Minnesota (28-8-9) Denver (27-12-5)	Bob JohnsonJohn "Gino" GaspariniJeff SauerJerry YorkMike AddesaRon MasonJohn "Gino" GaspariniFrank AnzaloneBill ClearyJeff SauerRick ComleyJeff JacksonShawn Walshff JacksonJack ParkerGordon "Red" BerensonShawn WalshDean BlaisGordon "Red" BerensonShawn WalshDean BlaisJerry YorkDon LuciaDon LuciaGoorge Gwozdecky	6-3 5-2 6-2 5-4 (4 ot) 2-1 6-5 5-3 4-3 (ot) 4-3 (ot) 7-3 8-7 (3 ot) 5-3 5-4 9-1 6-2 3-2 (ot) 6-4 3-2 (ot) 3-2 (ot) 4-3 (ot) 5-1 1-0
Wisconsin (27-14-1) North Dakota (35-12) Wisconsin (33-10-4) Bowling Green (34-8-2) Rensselaer (35-2-1) Michigan State (34-9-2) North Dakota (40-8) Lake Superior St. (33-7-6) Harvard (31-3) Wisconsin (36-9-1) Northern Michigan (38-5-4) Lake Superior State (30-9-4) Maine (42-1-2) Lake Superior State (31-10-4)Jee Boston University (31-6-3) Michigan (32-7-2) North Dakota (31-10-2) Michigan (32-11-1) Maine (31-6-4) North Dakota (31-8-5) Boston College (33-8-2) Minnesota (32-8-4) Minnesota (28-8-9) Denver (27-12-5) Denver (32-9-2)	Bob JohnsonJohn "Gino" GaspariniJeff SauerJerry YorkMike AddesaRon MasonJohn "Gino" GaspariniFrank AnzaloneBill ClearyJeff SauerRick ComleyJeff JacksonShawn Walshff JacksonJack ParkerGordon "Red" BerensonDean BlaisJerry YorkDon LuciaDon LuciaGorge GwozdeckyGeorge Gwozdecky	6-3 5-2 6-2 5-4 (4 ot) 2-1 6-5 5-3 4-3 (ot) 4-3 (ot) 7-3 8-7 (3 ot) 5-3 5-4 9-1 6-2 3-2 (ot) 6-4 3-2 (ot) 4-2 3-2 (ot) 4-3 (ot) 5-1 1-0 4-1
Wisconsin (27-14-1) North Dakota (35-12) Wisconsin (33-10-4) Bowling Green (34-8-2) Rensselaer (35-2-1) Michigan State (34-9-2) North Dakota (40-8) Lake Superior St. (33-7-6) Harvard (31-3) Wisconsin (36-9-1) Northern Michigan (38-5-4) Lake Superior State (30-9-4) Maine (42-1-2) Lake Superior State (31-10-4)Jee Boston University (31-6-3) Michigan (32-72) North Dakota (31-10-2) Michigan (32-11-1) Maine (31-6-4) North Dakota (31-8-5) Boston College (33-8-2) Minnesota (32-8-4) Minnesota (28-8-9) Denver (27-12-5) Denver (32-9-2) Wisconsin (30-10-3)	Bob JohnsonJohn "Gino" GaspariniJeff SauerJerry YorkMike AddesaRon MasonJohn "Gino" GaspariniFrank AnzaloneBill ClearyJeff SauerRick ComleyJeff JacksonShawn Walshff JacksonJack ParkerGordon "Red" BerensonShawn WalshDean BlaisGordon "Red" BerensonShawn WalshDean BlaisJerry YorkDon LuciaDon LuciaGoorge Gwozdecky	6-3 5-2 6-2 5-4 (4 ot) 2-1 6-5 5-3 4-3 (ot) 4-3 (ot) 7-3 8-7 (3 ot) 5-3 5-4 9-1 6-2 3-2 (ot) 6-4 3-2 (ot) 3-2 (ot) 4-3 (ot) 5-1 1-0
Wisconsin (27-14-1) North Dakota (35-12) Wisconsin (33-10-4) Bowling Green (34-8-2) Rensselaer (35-2-1) Michigan State (34-9-2) North Dakota (40-8) Lake Superior St. (33-7-6) Harvard (31-3) Wisconsin (36-9-1) Northern Michigan (38-5-4) Lake Superior State (30-9-4) Maine (42-1-2) Lake Superior State (31-10-4)Jee Boston University (31-6-3) Michigan (32-7-2) North Dakota (31-10-2) Michigan (32-11-1) Maine (31-6-4) North Dakota (31-8-5) Boston College (33-8-2) Minnesota (32-8-4) Minnesota (28-8-9) Denver (27-12-5) Denver (32-9-2)	Bob Johnson John "Gino" Gasparini Jeff Sauer Jerry York Mike Addesa Ron Mason John "Gino" Gasparini Frank Anzalone Bill Cleary Jeff Sauer Rick Comley Jeff Jackson Shawn Walsh Mf Jackson Jack Parker Gordon "Red" Berenson Dean Blais Gordon "Red" Berenson Shawn Walsh Dean Blais Jerry York Don Lucia Don Lucia George Gwozdecky George Gwozdecky Mike Eaves	6-3 5-2 6-2 5-4 (4 ot) 2-1 6-5 5-3 4-3 (ot) 4-3 (ot) 7-3 8-7 (3 ot) 5-3 5-4 9-1 6-2 3-2 (ot) 6-4 3-2 (ot) 4-2 3-2 (ot) 4-3 (ot) 5-1 1-0 4-1 2-1
Wisconsin (27-14-1) North Dakota (35-12) Wisconsin (33-10-4) Bowling Green (34-8-2) Rensselaer (35-2-1) Michigan State (34-9-2) North Dakota (40-8) Lake Superior St. (33-7-6) Harvard (31-3) Wisconsin (36-9-1) Northern Michigan (38-5-4) Lake Superior State (30-9-4) Maine (42-1-2) Lake Superior State (30-9-4) Maine (42-1-2) Lake Superior State (31-10-4)Jee Boston University (31-6-3) Michigan (32-72) North Dakota (31-10-2) Michigan (32-11-1) Maine (31-6-4) North Dakota (31-8-5) Boston College (33-8-2) Minnesota (32-8-4) Minnesota (28-8-9) Denver (27-12-5) Denver (32-9-2) Wisconsin (30-10-3) Michigan State (26-13-3)	Bob JohnsonJohn "Gino" GaspariniJeff SauerJerry YorkMike AddesaRon MasonJohn "Gino" GaspariniFrank AnzaloneBill ClearyJeff SauerRick ComleyJeff JacksonShawn Walshff JacksonJack ParkerGordon "Red" BerensonDean BlaisJerry YorkDon LuciaDon LuciaGeorge GwozdeckyGike EavesRick Comley	6-3 5-2 6-2 5-4 (4 ot) 2-1 6-5 5-3 4-3 (ot) 4-3 (ot) 7-3 8-7 (3 ot) 5-3 5-4 9-1 6-2 3-2 (ot) 6-4 3-2 (ot) 6-4 3-2 (ot) 4-2 3-2 (ot) 4-3 (ot) 5-1 1-0 4-1 2-1 3-1

Runner-Up
Dartmouth
Dartmouth
Boston University
Brown
Colorado College
Minnesota
Minnesota
Colorado College
Michigan Tech
Michigan
North Dakota
Michigan St.
Michigan Tech
St. Lawrence
Clarkson
Denver
Denver
Boston College
Clarkson
Boston University
North Dakota
Cornell
Clarkson
Minnesota
Cornell
#Denver
Michigan Tech
Minnesota
Michigan Tech
Michigan
menigun
-
Boston College
Boston College North Dakota
Boston College North Dakota Northern Mich.
Boston College North Dakota Northern Mich. Minnesota
Boston College North Dakota Northern Mich. Minnesota Wisconsin
Boston College North Dakota Northern Mich. Minnesota Wisconsin Harvard
Boston College North Dakota Northern Mich. Minnesota Wisconsin Harvard Minnesota Duluth
Boston College North Dakota Northern Mich. Minnesota Wisconsin Harvard Minnesota Duluth Providence
Boston College North Dakota Northern Mich. Minnesota Wisconsin Harvard Minnesota Duluth Providence Harvard
Boston College North Dakota Northern Mich. Minnesota Wisconsin Harvard Minnesota Duluth Providence Harvard Michigan St.
Boston College North Dakota Northern Mich. Minnesota Wisconsin Harvard Minnesota Duluth Providence Harvard Michigan St. St. Lawrence
Boston College North Dakota Northern Mich. Minnesota Wisconsin Harvard Minnesota Duluth Providence Harvard Michigan St. St. Lawrence Minnesota
Boston College North Dakota Northern Mich. Minnesota Wisconsin Harvard Minnesota Duluth Providence Harvard Michigan St. St. Lawrence Minnesota Colgate
Boston College North Dakota Northern Mich. Minnesota Wisconsin Harvard Minnesota Duluth Providence Harvard Michigan St. St. Lawrence Minnesota
Boston College North Dakota Northern Mich. Minnesota Wisconsin Harvard Minnesota Duluth Providence Harvard Michigan St. St. Lawrence Minnesota Colgate
Boston College North Dakota Northern Mich. Minnesota Wisconsin Harvard Minnesota Duluth Providence Harvard Michigan St. St. Lawrence Minnesota Colgate Boston University #Wisconsin Lake Superior State
Boston College North Dakota Northern Mich. Minnesota Wisconsin Harvard Minnesota Duluth Providence Harvard Michigan St. St. Lawrence Minnesota Colgate Boston University #Wisconsin
Boston College North Dakota Northern Mich. Minnesota Wisconsin Harvard Minnesota Duluth Providence Harvard Michigan St. St. Lawrence Minnesota Colgate Boston University #Wisconsin Lake Superior State
Boston College North Dakota Northern Mich. Minnesota Wisconsin Harvard Minnesota Duluth Providence Harvard Michigan St. St. Lawrence Minnesota Colgate Boston University #Wisconsin Lake Superior State Boston University
Boston College North Dakota Northern Mich. Minnesota Wisconsin Harvard Minnesota Duluth Providence Harvard Michigan St. St. Lawrence Minnesota Colgate Boston University #Wisconsin Lake Superior State Boston University Maine
Boston College North Dakota Northern Mich. Minnesota Wisconsin Harvard Minnesota Duluth Providence Harvard Michigan St. St. Lawrence Minnesota Colgate Boston University #Wisconsin Lake Superior State Boston University Maine Colorado Col.
Boston College North Dakota Northern Mich. Minnesota Wisconsin Harvard Minnesota Duluth Providence Harvard Michigan St. St. Lawrence Minnesota Colgate Boston University #Wisconsin Lake Superior State Boston University Maine Colorado Col. Boston University
Boston College North Dakota Northern Mich. Minnesota Wisconsin Harvard Minnesota Duluth Providence Harvard Michigan St. St. Lawrence Minnesota Colgate Boston University #Wisconsin Lake Superior State Boston University Maine Colorado Col. Boston University Boston College
Boston College North Dakota Northern Mich. Minnesota Wisconsin Harvard Minnesota Duluth Providence Harvard Michigan St. St. Lawrence Minnesota Colgate Boston University #Wisconsin Lake Superior State Boston University Maine Colorado Col. Boston University Boston College New Hampshire
Boston College North Dakota Northern Mich. Minnesota Wisconsin Harvard Minnesota Duluth Providence Harvard Michigan St. St. Lawrence Minnesota Colgate Boston University #Wisconsin Lake Superior State Boston University Maine Colorado Col. Boston University Boston College New Hampshire Boston College
Boston College North Dakota Northern Mich. Minnesota Wisconsin Harvard Minnesota Duluth Providence Harvard Michigan St. St. Lawrence Minnesota Colgate Boston University #Wisconsin Lake Superior State Boston University Maine Colorado Col. Boston University Boston College New Hampshire Boston College North Dakota
Boston College North Dakota Northern Mich. Minnesota Wisconsin Harvard Minnesota Duluth Providence Harvard Michigan St. St. Lawrence Minnesota Colgate Boston University #Wisconsin Lake Superior State Boston University Maine Colorado Col. Boston University Maine Colorado Col. Boston University Boston College New Hampshire Boston College North Dakota Maine
Boston College North Dakota Northern Mich. Minnesota Wisconsin Harvard Minnesota Duluth Providence Harvard Michigan St. St. Lawrence Minnesota Colgate Boston University #Wisconsin Lake Superior State Boston University Maine Colorado Col. Boston University Boston College New Hampshire Boston College North Dakota Maine New Hampshire
Boston College North Dakota Northern Mich. Minnesota Wisconsin Harvard Minnesota Duluth Providence Harvard Michigan St. St. Lawrence Minnesota Colgate Boston University #Wisconsin Lake Superior State Boston University Maine Colorado Col. Boston University Maine Colorado Col. Boston University Boston College New Hampshire Boston College New Hampshire Maine New Hampshire Maine New Hampshire Maine
Boston College North Dakota Northern Mich. Minnesota Wisconsin Harvard Minnesota Duluth Providence Harvard Michigan St. St. Lawrence Minnesota Colgate Boston University #Wisconsin Lake Superior State Boston University Maine Colorado Col. Boston University Maine Colorado Col. Boston University Boston College New Hampshire Boston College North Dakota Maine New Hampshire Maine New Hampshire Maine New Hampshire Maine
Boston College North Dakota Northern Mich. Minnesota Wisconsin Harvard Minnesota Duluth Providence Harvard Michigan St. St. Lawrence Minnesota Colgate Boston University #Wisconsin Lake Superior State Boston University Wisconsin Lake Superior State Boston University Boston College New Hampshire Boston College North Dakota Maine New Hampshire Maine New Hampshire Maine New Hampshire Maine New Hampshire Maine North Dakota Boston College Boston College
Boston College North Dakota Northern Mich. Minnesota Wisconsin Harvard Minnesota Duluth Providence Harvard Michigan St. St. Lawrence Minnesota Colgate Boston University #Wisconsin Lake Superior State Boston University Maine Colorado Col. Boston University Maine Colorado Col. Boston University Boston College New Hampshire Boston College North Dakota Maine New Hampshire Maine New Hampshire Maine New Hampshire Maine

Site Colorado Springs, Colo. Minneapolis, Minn. Troy, N.Y. Boston Denvei Utica, N.Y. Chestnut Hill, Mass. Denver Providence, R.I. Minneapolis, Minn. Syracuse, N.Y. Duluth, Minn. Colorado Springs, Colo. Lake Placid, N.Y. Syracuse, N.Y. Boston Boston Boston St. Louis, Mo. Denver, Colo. Detroit Providence, R.I. Detroit Providence, R.I. Duluth, Minn. Providence, R.I. Grand Forks, N.D. Lake Placid, N.Y. Detroit Providence, R.I. Detroit Lake Placid, N.Y. St. Paul, Minn. Detroit St. Paul, Minn. Albany, N.Y. Milwaukee, Wis. St. Paul, Minn. Providence, R.I. Cincinnati, Ohio Milwaukee, Wis. Boston Anaheim, Calf. Providence, R.I. Albany, N.Y. St. Paul, Minn. Buffalo, N.Y. Boston Columbus, Ohio Milwaukee, Wis. St. Louis, Mo. Denver, Colo.

Attend.

2,700

2,800

3,000

2,700

2,700

2,800

2,700

2,800

2,800

7,878

NA

NA

5,363

4,210

4,200

5,296

2,600

3,101

6,571

5,453

4,625

2.000

6,017

14,995

8,055

7,132

6,838

5,311

14.437

11,038

7.011

5,811

5,420

9,272

6,370

7,813

16,282

8,341

16,632

7,906

15.406

12,716

12,564

12,891

17,704

15,197

11,484

12,957

17,537

18,276

14,447

11,484

13,361

19,327

18,659

18,597

17,155

17,758

19,432

18,632

18,512

NA

Semifinalists Boston Coll., Colorado College Michigan, Colorado College Michigan, Boston College Boston Univ., Coloorado College Yale, St. Lawrence Rensselaer, Boston University Michigan, Boston College Harvard, St. Lawrence St. Lawrence, Boston College Clarkson, Harvard Clarkson, Harvard **Boston College, St. Lawrence** Boston University, St. Lawrence Minnesota, Rensselaer Michigan, St. Lawrence Clarkson, Boston College Rensselaer, Providence North Dakota, Brown Denver, Boston University Michigan State, North Dakota Cornell, Boston College Harvard, Michigan Tech Wisconsin, Michigan Tech Denver, Harvard Wisconsin, Denver Boston College, Cornell Boston University, Harvard Boston University, Harvard Brown, Boston University Boston University, New Hampshire Bowling Green, Wisconsin Dartmouth, New Hampshire Dartmouth, Cornell Michigan Tech, Northern Michigan Northeastern, New Hampshire Providence, Minnesota North Dakota, Michigan State Minnesota Duluth, Boston College Minnesota, Denver Minnesota, Harvard Maine, Minnesota Michigan State, Maine Boston College, Boston University Clarkson, Maine Michigan, Michigan State Boston University, Michigan Harvard, Minnesota Michigan, Minnesota Boston University, Vermont Colorado College, Michigan New Hampshire, Ohio State Boston College, Michigan State Maine, St. Lawrence Michigan, Michigan State New Hampshire, Michigan Cornell, Michigan Boston College, Minnesota Duluth Minnesota, Colorado College North Dakota, Maine North Dakota, Maine North Dakota, Michigan Bemidji State, Vermont

#Participation in the tournament vacated by the NCAA Committee on Infractions. Attendance figures from 1948-1979 are from game summaries of newspaper accounts: figures from 1980 to present are from NCAA reports. All attendance figures listed for for championship game only.

Washington, D.C.

HONORS AND AWARDS

HOR

AKER ME


i.

5 84 1

WARD


E HOCKEY PLAYER

Hobey Baker Award 126
JND's National Honors 127
JND's All-America Gallery 128-129
JND's WCHA Honors130-131
JND Team Awards 132
JND in International Hockey 133
JND Olympians Gallery 134



The Grand Forks Herald devoted the front page of its sports section to Ryan Duncan on Saturday, Apr. 7, 2007, after it was announced the day before that Duncan had received the 2007 Hobey Baker Memorial Award. Duncan speaks to the media (below) after receiving the Hobey Baker Award.






Tony Hrkac won the 1987 Hobey Baker Memorial Award after leading North Dakota to the NCAA title and setting a national record for points in a seaon with 116, a record that still stands.

HOBEY BAKER FINALISTS BY SCHOOL

Michigan State19	Northeastern3
North Dakota18	Ohio State3
Boston College18	St. Cloud State
Minnesota17	Western Michigan3
Michigan16	Air Force2
Boston University13	Alaska-Fairbanks2
Maine11	Babson2
Colorado College10	Bowdoin2
Harvard10	Ferris State2
Bowling Green9	Michigan Tech2
	Nebraska-Omaha2
	Notre Dame2
	Princeton2
Wisconsin8	Bemidji State1
Clarkson7	Brown1
Miami7	Dartmouth1
	Illinois-Chicago1
Providence7	lona1
	Minnesota State1
Colgate6	Merrimack1
Lake Superior State6	Niagara1
Vermont6	Plattsburgh State 1
Yale6	Saint Anselm1
	Saint Thomas1
Cornell4	UMass-Amherst1
UMass-Lowell4	

FIGHTING SIOUX HOBEY BAKER AWARD FINALISTS




1983 James Patrick



1988 Steve Johnson



1997, 1999 Jason Blake




2003, 2004 Zach Parise



2008 T.J. Oshie




1984 Jon Casey



1990 **Russ** Parent



1998 Curtis Murphy



2004 Brandon Bochenski



1986 Scott Sandelin




1991, 1992, 1993 Greg Johnson



2000, 2001 Jeff Panzer



2008 Jean-Philippe Lamoureux



UND ALL-AMERICANS

Prior to the 1957-58 season, All-America teams were named by coaches, 1959 rather than chosen through a formal 1963 vote of the American Hockey Coaches 1980 Association.

Associatio	on.	1980 1982
		1987
1949-50	Buzz Johnson, F (2nd)	1997
	Dan McKinnon, D (2nd)	2000
1950-51	John Noah, D (1st)	2000
1951-52	Ben Cherski, C (2nd)	
1952-53	Ben Cherski, C (1st)	NCA
1953-54	Ben Cherski, C (1st)	ALL
	Spike Schultz, G (1st)	1958
1954-55	Bill Reichart, C (1st)	
1955-56	Bill Reichart, C (1st)	
1956-57	Bill Reichart, F (1st)	1959
	Bill Steenson, D (1st)	
1957-58	Bill Steenson, D (1st)	
1958-59	Bill Steenson, D (1st)	
1959-60	Reg Morelli, C (1st)	1963
1962-63	Don Ross, D (1st)	
1902 05	Al McLean, F (1st)	
	Dave Merrifield, F (1st)	
1964-65	Don Ross, D (1st)	
		1968
1965-66 1966-67	Terry Casey, C (1st)	
	Jerry Lafond, D (1st)	1979
1967-68	Terry Abram, D (1st)	
1000.00	Bob Munro, C (1st)	1980
1968-69	Bob Munro, C (1st)	1,200
1060 70	John Marks, D (1st)	
1969-70	John Marks, D (1st)	1982
1971-72	Alan Hangsleben, D (1st)	1902
1978-79	Bob Iwabuchi, G (1st)	
	Kevin Maxwell, C (1st)	
1979-80	Mark Taylor, C (1st)	1004
	Howard Walker, D (1st)	1984
1980-81	Marc Chorney, D (1st)	1987
1982-83	James Patrick, D (1st)	
1983-84	Jon Casey, G (1st)	
1985-86	Scott Sandelin, D (2nd)	1007
1986-87	Tony Hrkac, C (1st)	1997
	Bob Joyce, F (1st)	
	lan Kidd, D (1st)	
	Ed Belfour, G (2nd)	
1987-88	Steve Johnson, C (1st)	2000
1989-90	Russ Parent, D (1st)	
	Lee Davidson, C (2nd)	
1990-91	Greg Johnson, C (1st)	
1991-92	Greg Johnson, C (2nd)	2001
1992-93	Greg Johnson, C (1st)	
1995-96	Teeder Wynne, F (2nd)	2005
1996-97	Curtis Murphy, D (2nd)	
	David Hoogsteen, F (2nd)	ACA
1997-98	Curtis Murphy, D (1st)	1999-
	Jason Blake, F (2nd)	2000-
	Karl Goehring, G (2nd)	2008-
1998-99	Jason Blake, C, (1st)	
	Brad Williamson, D, (1st)	NATI
	Jay Panzer, F, (2nd)	
1999-00	Karl Goehring, G (1st)	(Sper
	Jeff Panzer, C (1st)	1986-
	Lee Goren, F (2nd)	1996-
2000-01	Jeff Panzer, C (1st)	2000-
2000 01	Travis Pacha D (1st)	

Travis Roche, D (1st)

Bryan Lundbohm, W (2nd)

Jonathan Toews, F (1st) Taylor Chorney, D (2nd)

2007-08 T.J. Oshie, F (1st) 2008-09 Chay Genoway, D (2nd)

Brandon Bochenski, W, (1st) Zach Parise, C (1st) 2006-07 Ryan Duncan, F (1st)

NCAA TOURNAMENT MOST OUTSTANDING PLAYER

Reg Morelli, F
Al McLean, F
Doug Smail, F
Phil Sykes, F
Tony Hrkac, F
Matt Henderson, F
Lee Goren, F

CAA TOURNAMENT LL-TOURNAMENT TEAM

	1958	Ron King, F (1st tm)
		Ralph Lyndon, D (1st tm)
		Bill Steenson, D (2nd tm)
	1959	Reg Morelli, F (2st tm)
		Ed Thomlinson, F (1st tm)
		Ralph Lyndon, D (2nd tm)
		Joe Poole, F (2nd tm)
	1963	George Goodacre, D
		Don Ross, D
		Al McLean, F
		Dave Merrifield, F
		Don Stokaluk, F
	1968	Terry Abram, D
		Bob Munro, F
	1979	Howard Walker, D
		Mark Taylor, F
	1980	Marc Chorney, D
		Doug Smail, F
		Phil Sykes, F
t)	1982	Darren Jensen, G
-,		James Patrick, D
		Cary Eades, F
		Phil Sykes, F
	1984	Dean Barsness, F
	1987	Ed Belfour, G
		lan Kidd, D
		Tony Hrkac, F
		Bob Joyce, F
	1997	David Hoogsteen, F
		Matt Henderson, F
		Curtis Murphy, D
		Aaron Schweitzer, G
	2000	Lee Goren, F
		Bryan Lundbohm, F
		Mike Commodore, D
		Karl Goehring, G
	2001	Travis Roche, D
		Bryan Lundbohm, W
	2005	Travis Zajac, F
d)	ΔΛΔΠ	EMICALI-AMERICANS

CADEMIC ALL-AMERICANS

1999-00	Karl Goehring, G (2nd)
2000-01	Karl Goehring, G (1st)
2008-09	Chay Genoway, D (3rd)

ATIONAL COACH OF THE YEAR encer Penrose Award)

spencer	Felliose Awaru)
986-87	John "Gino" Gasparini
996-97	Dean Blais
2000-01	Dean Blais

2003-04

UND ALL-AMERICA GALLERY



N

1949-50 Buzz Johnson



1949-50 Dan McKinnon



1950-51 John Noah



'51-52, '52-53, '53-54 Ben Cherski



1953-54 Gerald Schultz



'54-55, '55-56, '56-57 Bill Reichart



'56-57, '57-58, '58-59 **Bill Steenson**



1959-60 Reg Morelli



'62-63, '64-65 Don Ross



1962-63 Al McLean



1962-63 Dave Merrifield



1965-66 Terry Casey



1966-67 Jerry Lafond



1967-68 Terry Abram



'67-68, '68-69 Bob Munro



'68-69, '69-70 John Marks



1971-72 Alan Hangsleben




1978-79 Bob Iwabuchi



1978-79 Kevin Maxwell

1985-86


Scott Sandelin



1979-80 Mark Taylor



1986-87 Ed Belfour



Howard Walker

1986-87

Tony Hrkac



1980-81 Marc Chorney



1982-83 James Patrick



1983-84 Jon Casey



1987-88 Steve Johnson



1986-87 Bob Joyce



1986-87 lan Kidd



UND ALL-AMERICA GALLERY



1989-90 Lee Davidson



1989-90 Russ Parent



'90-91, '91-92, '92-93 Greg Johnson



1995-96 Teeder Wynne



1996-97 David Hoogsteen



妕

′96-97, ′97-98 Curtis Murphy



'97-98, '98-99 Jason Blake



′97-98, ′99-00 Karl Goehring



1998-99 Jay Panzer



1998-99 Brad Williamson



1999-00 Lee Goren



′99-00, ′00-01 Jeff Panzer



2000-01 Travis Roche



2000-01 Bryan Lundbohm



2003-04 Brandon Bochenski



2003-04 Zach Parise



2006-07 Taylor Chorney



2006-07 Ryan Duncan



2006-07 Jonathan Toews



2007-08 T.J. Oshie



2008-09 Chay Genoway



WCHA AWARDS

COACH OF THE YEAR

ЪД

1964-65 1966-67	R.H. "Bob" Peters Bill Selman
1978-79	John "Gino" Gasparini
1981-82	John "Gino" Gasparini
1986-87	John "Gino" Gasparini
1996-97	Dean Blais
1998-99	Dean Blais
2000-01	Dean Blais
2008-09	Dave Hakstol

STUDENT-ATHLETE OF THE YEAR

1987-88	Steve Johnson, F
1997-98	Mitch Vig, D
2000-01	Karl Goehring, G

MOST VALUABLE PLAYER

 1964-65
 Gerry Kell, C

 1981-82
 Phil Sykes, F

 1986-87
 Tony Hrkac, C

PLAYER OF THE YEAR

 1997-98
 Curtis Murphy, D

 1998-99
 Jason Blake, C

 2000-01
 Jeff Panzer, C

 2006-07
 Ryan Duncan, F

DEFENSIVE PLAYER OF YEAR

1997-98	Matt Henderson, F (co)
1998-99	Brad Williamson, D
2008-09	Chay Genoway, D

SOPHOMORE OF THE YEAR

1966-67 Bob Munro, F (co-winner)

FRESHMAN OF THE YEAR

1971-72	Alan Hangsleben, D
1978-79	Kevin Maxwell, F
1981-82	James Patrick, D

ROOKIE OF THE YEAR

1993-94	Landon Wilson, D
1997-98	Karl Goehring, G
2001-02	Brandon Bochenski, F
2003-04	Brady Murray, F

ALL-WCHA

IIA
Elwood Shell, D (2nd)
Ben Cherski, F (1st)
Elwood Shell, D (2nd)
Ben Cherski, F (1st)
Spike Schultz, G (2nd)
Bill Reichart, F (1st)
Bill Reichart, F (1st)
Bill Reichart, F (1st)
Bill Steenson, D (1st)
Tom Yurkovich, G (2nd)
Bill Steenson, D (1st)
Jim Ridley, F (2nd)
Reg Morelli, C (1st)
Guy LaFrance, D (2nd)
Bill Colpitts, F (2nd)
Don Ross, D (1st)
Dave Merrifield, F (1st)
Joe Lech, G (2nd)
Al McLean, F (2nd)
Don Ross, D (1st)
Gerry Kell, F (1st)
Joe Lech, G (2nd)
Dennis Hextall, F (2nd)



Seven of UND's finest from Western Canada (left to right) in the late 1970s: Glen Fester, Phil Sykes, Mark Taylor, Darren Jensen, Howard Walker, Paul Chadwick and Cary Eades.

	1965-66	Dennis Hextall, F (1st)		Lee Davidson, F (2nd)		Matt Smaby, D (3rd)
		Terry Casey, F (1st)	1990-91	Greg Johnson, C (1st)		Drew Stafford, F (3rd)
'EAR	1966-67	Jerry Lafond, D (1st)		Russ Romaniuk, F (1st)	2006-07	Ryan Duncan, F (1st)
= (co)	1967-68	Mike Curran, G (1st)		Jason Herter, D (2nd)		Jonathan Toews, F (2nd)
$\dot{\mathbf{D}}$		Terry Abram, D (1st)		Dixon Ward, F (2nd)		Taylor Chorney, D (2nd)
		Bob Munro, F (1st)	1991-92	Greg Johnson, C (1st)		T.J. Oshie, F (3rd)
	1968-69	Terry Abram, D (1st)		Dixon Ward, F (2nd)	2007-08	Taylor Chorney, D (1st)
R		Bob Munro, F (1st)	1992-93	Greg Johnson, C (1st)		T.J. Oshie, F (1st)
winner)		John Marks, D (2nd)	1994-95	Nick Naumenko, D (1st)		Ryan Duncan, F (2nd)
		Dave Kartio, F (2nd)	1995-96	Nick Naumenko, D (1st)		Chay Genoway, D (2nd)
R	1969-70	John Marks, D (1st)		Teeder Wynne, F (1st)		Jean-Philippe Lamoreaux, G (2nd)
D	1971-72	Alan Hangsleben, D (1st)	1996-97	David Hoogsteen, F (1st)		Robbie Bina, D (3rd)
U		Jim Cahoon, F (1st)		Jason Blake, F (1st)	2008-09	Chay Genoway, D (1st)
		Rick Wilson, D (2nd)		Curtis Murphy, D (1st)		Ryan Duncan, F (2nd)
	1976-77	Roger Lamoureux, F (2nd)		Dane Litke, D (3rd)		Brad Eidsness, G (3rd)
	1977-78	Bill Himmelright, D (1st)	1997-98	Curtis Murphy, D (1st)		
	1978-79	Bob Iwabuchi, G (1st)		Jason Blake, F (1st)	ALL-WC	HA ROOKIE TEAM
		Kevin Maxwell, C (1st)		Karl Goehring, G (1st)	1992-93	Nick Naumenko, D
ki, F	1979-80	Mark Taylor, C (1st)		David Hoogsteen, F (2nd)	1993-94	Toby Kvalevog, G
		Howard Walker, D (1st)	1998-99	Jason Blake, C (1st)		Landon Wilson, F
		Doug Smail, F (2nd)		Brad Williamson, D (1st)	1997-98	Karl Goehring, G
		Marc Chorney, D (2nd)		Jay Panzer, F (2nd)		Trevor Hammer, D
nd)	1980-81	Marc Chorney, D (1st)		Jeff Panzer, C, (2nd)		Jeff Panzer, F
() ()		Troy Murray, F (2nd)		Karl Goehring, G (2nd)	1999-00	Travis Roche, D
., nd)	1981-82	Jon Casey, G (1st)		Trevor Hammer, D (2nd)		Ryan Bayda, F
:)		Phil Sykes, F (1st)		Lee Goren, F (3rd)	2001-02	Brandon Bochenski, F
., 2nd)		Craig Ludwig, D (2nd)	1999-00	Jeff Panzer, F (1st)	2002-03	Zach Parise, F
:)		James Patrick, D (2nd)		Karl Goehring, G (1st)	2003-04	Brady Murray, F
;)	1000.00	Troy Murray, F (2nd)		Lee Goren, F (2nd)	2004-05	Travis Zajac, F
;)	1982-83	James Patrick, D (1st)	2000.01	Jason Ulmer, F (3rd)	2005-06	Brian Lee, D
st)		Jon Casey, G (2nd)	2000-01	Jeff Panzer, C (1st)		T.J. Oshie, F
(2nd)	1983-84	Dave Tippett, F (2nd)		Bryan Lundbohm, W (1st) Travis Roche, D (1st)	2008-09	Brad Eidsness, G
st)	1905-04	Jon Casey, G (1st) Dan Brennan, F (1st)				
		Rick Zombo, D (2nd)	2001-02	Ryan Bayda, W, (2nd) Ryan Bayda, F (2nd)		LL-ACADEMIC TEAM
)	1984-85	Jim Archibald, F (1st)	2001-02	Brandon Bochenski, F (2nd)	1984-85	Perry Berezan, F
2nd)	1985-86	Scott Sandelin, D (1st)	2002-05	David Hale, D (3rd)		Glen Klotz, D
d)	1985-80	Ed Belfour, G (1st)		Zach Parise, F (3rd)		Craig Perry, G
	1,00,07	lan Kidd, D (1st)		Andy Schneider, D (3rd)	1005.06	Brian Williams, F
(1st)		Tony Hrkac, F (1st)	2003-04	Brandon Bochenski, F (1st)	1985-86	Jeff Bowen, F
		Bob Joyce, F (1st)	2003 04	Zach Parise, C (1st)		Scott Dub, F
)	1987-88	Steve Johnson, C (1st)		Matt Jones, D (2nd)		Rick Forst, F
	1988-89	Russ Parent, D (2nd)		Brady Murray, W (3rd)		Bob Joyce, F Miskey Kramastish
	1989-90	Russ Parent, D (1st)	2004-05	Matt Jones, D (3rd)	1986-87	Mickey Krampotich, F Tom Benson, D
		Jason Herter, D (2nd)	2005-06	Jordan Parise, G (3rd)	1900-07	Scott Brower, G
2nd)		, ,				Scott Biowei, G



Scott Dub, F Tony Hrkac, F Steve Johnson, F Bob Joyce, F Mickey Krampotich, F Murray Baron, D 1987-88 Tom Benson, F Brent Bobyck, F Scott Brower, G Scott Dub, F Steve Johnson, F Mike LaMoine, D Grant Paranica, F 1988-89 Brent Bobyck, F Mike LaMoine, D Grant Paranica, F Garry Valk, F Jason Herter, D 1989-90 Dane Jackson, F Jeff McLean, F Matt Morelli, F Brad Pascall, D Steve Peters, G Dixon Ward, F 1990-91 Chris Dickson, G Dave Hakstol, D Jason Herter, D Greg Johnson, F David Marvin, D Jeff McLean, F Brad Pascall, D Dixon Ward, F 1991-92 Brad Bombardir, D Dave Hakstol, D Greg Johnson, F Kevin McKinnon, F Jeff McLean, F Brad Pascall, D Marty Schriner, F Dixon Ward, F 1992-93 Brad Bombardir, D Chris Gotziaman, F Grea Johnson, F Jeff Lembke, G Jarrod Olson, D 1993-94 Sean Beswick, F Brad Bombardir, D Chris Gotziaman, F Corey Johnson, F Kevin McKinnon, F Jarrod Olson, D Marty Schriner, F 1994-95 Corey Johnson, F Jarrod Olson, D Tim Slukynsky, F Corey Johnson, F 1995-96 Mark Pivetz, D Bill Trew, F Brian Zierke, F 1996-97 Jesse Bull, F Dane Litke, D Jay Panzer, F Tom Philion, F Jeff Ulmer, F Mitch Vig, D Brad Williamson, D 1997-98 Jason Blake, F Joe Blake, D Brad DeFauw, F Lee Goren, F Jay Panzer, F

Mitch Vig, D Brad Williamson, D 1998-99 Mike Commodore, D Brad DeFauw, F Karl Goehring, G Lee Goren, F Trevor Hammer, D Jay Panzer, F Jeff Panzer, F Jason Ulmer, F Jeff Ulmer, F Brad Williamson, D 1999-00 Peter Armbrust, F Mike Commodore, D Wes Dorey, F Karl Goehring, G Lee Goren, F Trevor Hammer, D Bryan Lundbohm, F Chad Mazurak, D Tim O'Connell, D Jeff Panzer, F Aaron Schneekloth, D Jason Ulmer, F 2000-01 Ryan Bayda, F Karl Goehring, G Trevor Hammer, D Bryan Lundbohm, F Chad Mazurak, D Aaron Schneekloth, D 2001-02 Ryan Hale, F Andv Kollar, G Chad Mazurak, D Jason Notermann, F Tyler Palmiscno, F Aaron Schneekloth, D Tim Skarperud, F Ryan Connelly, F 2002-03 Nick Fuher, D Quinn Fylling, F Ryan Hale, F/D Matt Jones, D David Lundbohm, F James Massen, F Jason Notermann, F Tyler Palmiscno, F Andy Schneider, D Kevin Spiewak, F

2003-04 Brian Canady, F Nick Fuher, D Quinn Fylling, F Matt Greene, D Ryan Hale, F/D Matt Jones, D Lee Marvin, D/F Zach Parise, F Andy Schneider, D 2004-05 Brian Canady, F Erik Fabian, F Scott Foyt, F/D Matt Greene, D Rory McMahon, F Jordan Parise, G Andy Schneider, D 2005-06 Robbie Bina, D Erik Fabian, F Scott Foyt, F Jordan Parise, G Chris Porter, F Matt Smaby, D Drew Stafford, F Travis Zajac, F 2006-07 Robbie Bina, D Taylor Chorney, D Ryan Duncan, D Erik Fabian, F Joe Finley, D Scott Foyt, F/D Brian Lee, D Ryan Martens, F Chris Porter, F Aaron Walski, G Matt Watkins, F 2007-08 Robbie Bina, D Ryan Duncan, F Joe Finley, D Michael Forney, F Chay Genoway, D Andrew Kozek, F Ryan Martens, F Aaron Walski, G Matt Watkins, F Darcy Zajac, F

2008-09 **Brent Davidson** Ryan Duncan Joe Finley Matt Frattin Chay Genoway Derrick LaPoint **Rvan Martens** Jake Marto Aaron Walski Matt Watkins Darcy Zajac WCHA TOURNAMENT MVP 1996-97 David Hoogsteen, F 1999-00 Lee Goren, F 2005-06 Jordan Parise, G WCHA ALL-TOURNAMENT TEAM 1987-88 Neil Eisenhut, F 1989-90 Jason Herter, D Greg Johnson, F Russ Romaniuk, F 1996-97 David Hoogsteen, F Curtis Murphy, D Aaron Schweitzer, G 1997-98 Jason Blake, F Curtis Murphy, D 1998-99 Jeff Panzer, F 1999-00 Ryan Bayda, F Lee Goren, F Andy Kollar, G Travis Roche, D 2000-01 Jeff Panzer, F Travis Roche, D 2003-04 Brandon Bochenski, F Matt Jones, D Zach Parise, F Nick Fuher, D 2004-05 Rastislav Spirko, F 2005-06 T.J. Oshie, F Jordan Parise, G Matt Smaby, D 2006-07 Taylor Chorney, D Philippe Lamoureux, G Jonathan Toews, F 2007-08 Taylor Chorney, D T.J. Oshie, F



UND's 2008-09 seniors with the MacNaughton Cup. Standing (L to R): Andrew Kozek, Brad Miller, Aaron Walski. Kneeling (L to R): Matt Watkins, Zach Jones, Joe Finley, Ryan Duncan, Ryan Martens.

Jason Ulmer, F

Jeff Ulmer, F

TOM HOGHAUG MEMORIAL SCHOLARSHIP

hockey player who has demonstrated has demonstrated leadership qualities, initiative, character and a sense of re- high academic standards and athletic sponsibility. The Tom Hoghaug Memo- excellence, with a consideration given rial scholarship was established Feb. 4, to players from North Dakota and 1959 by Dr. and Mrs. Maurice Hoghaug Minnesota. Mr. Krum was a longtime of Grand Forks to honor the memory supporter of UND Athletics before his of their son, Tom, a UND hockey player death. who was killed in a tragic automobile 198 accident.

acciaciii.	
1958-59	Douglas Messier
1959-60	Daniel Storsteen
1960-61	Frederick Granger Evans
1961-62	Joseph Lech
1962-63	Paul Rygh
1963-64	Robert Lillo
1964-65	Gary Brandt
1965-66	Robert Tuff
1966-67	Rodney Christensen
1967-68	Robert Duncan
1968-69	Gregory Cameron
1969-70	Earl Anderson
	Dennis Johnson
1970-71	
1971-72	Timothy Delmore
1972-73	Richard Clubbe
1973-74	Roger Lamoureux
1974-75	Daniel Passolt
1975-76	Charles (Mike) Burggraf
	William Stankoven
1976-77	Tom Mogush
1977-78	Doug Smail
1978-79	Phillip Sykes
1979-80	Darren Jensen
1980-81	James Vilandre
	Richard Zombo
1981-82	
1982-83	Glen Klotz
1983-84	Perry Berezan
1984-85	Scott Brower
1985-86	lan Kidd
1986-87	Steve Peters
1987-88	Garry Valk
1988-89	Dane Jackson
1989-90	Greg Johnson
1990-91	Chris Gotziaman
1991-92	Marty Schriner
1992-93	Jeff Lembke
1993-94	Darcy Mitani
1994-95	Toby Kvalevog
1995-96	lan Kallay
1996-97	Jason Ulmer
1997-98	Jeff Panzer
1998-99	Bryan Lundbohm
1999-00	Ryan Bayda
2000-01	David Hale
2001-02	Matt Jones
2002-03	Matt Greene
2003-04	Chris Porter
2004-05	Travis Zajac
2005-06	Jonathan Toews
2006-07	Darcy Zajac
2007-08	Jake Marto
2008-09	Graeme Harrington
	-

ARCHIE KRUM MEMORIAL ATHLETIC SCHOLARSHIP

Awarded annually to a freshman Conferred upon a hockey player who

1984-85	Brian Williams
1985-86	Bob Joyce
1985-80	Steve Johnson
1987-88	Mike LaMoine
	Line Editionie
1988-89	Neil Eisenhut
1989-90	Russ Parent
1990-91	Dave Hakstol
1991-92	Chris Gotziaman
1992-93	Chris Gotziaman
1993-94	Jeff Lembke
1994-95	Jeff Lembke
1995-96	Corey Johnson
1996-97	Dane Litke
1997-98	Mitch Vig
1998-99	Jay Panzer
1999-00	Karl Goehring
2000-01	Karl Goehring
2001-02	Aaron Schneekloth
2002-03	Jason Notermann
2003-04	Matt Jones
2004-05	Matt Jones
2005-06	Erik Fabian
	Matt Smaby
2006-07	Erik Fabian
2007-08	Ryan Duncan
	Chay Genoway
2008-09	Chay Genoway

JEFF ANDERSON **HOCKEY SCHOLARSHIP**

Awarded annually to a UND varsity hockey player who is voted MVP of the team by his teammates. Awarded after the season.

1985-86 Scott Sandelin 1986-87 Tony Hrkac 1987-88 Steve Johnson 1988-89 Lee Davidson 1989-90 Lee Davidson 1990-91 Greg Johnson 1991-92 Greg Johnson 1992-93 Greg Johnson 1993-94 Brad Bombardir 1994-95 **Teeder Wynne** 1995-96 **Teeder Wynne** 1996-97 David Hoogsteen Jason Blake 1997-98 **Curtis Murphy** Brad Williamson 1998-99 1999-00 Lee Goren 2000-01 Jeff Panzer 2000-02 Ryan Bayda 2002-03 Brandon Bochenski **Zach Parise** 2003-04 Brandon Bochenski 2004-05 Colby Genoway Jordan Parise 2005-06 Jordan Parise 2006-07 Ryan Duncan 2007-08 Jean-Philippe Lamoureux 2008-09 Ryan Duncan



Forward Travis Zajac was named North Dakota's Rookie of the Year in 2004-05. Zajac now stars for the NHL's New Jersey Devils.

CLIFF (FIDO) PURPUR AWARD RO

Given annually to the player judged 20 by the coaching staff to exemplify the 2006-07 characteristics of Purpur, a former UND 2007-08 coach, of hard work, determination 2008-09 Brad Eidsness and being a creator of excitement on the ice.

1980-81 Phil Sykes **Dusty Carroll** Dusty Carroll 1981-82 1982-83 Dave Tippett 1983-84 **Dean Barsness** 1984-85 Scott Sandelin 1985-86 Bob Joyce 1986-87 Bob Joyce 1987-88 Scott Dub 1988-89 Brent Bobyck 1989-90 Brent Bobyck 1990-91 Dave Hakstol 1991-92 Dane Jackson 1992-93 Kevin McKinnon 1993-94 Kevin McKinnon 1994-95 Keith Murphy 1995-96 Darcy Mitani 1996-97 Matt Henderson 1997-98 Matt Henderson 1998-99 Jason Blake 1999-00 Jeff Panzer 2000-01 Bryan Lundbohm 2001-02 Tim Skarperud 2002-03 Jason Notermann Zach Parise 2003-04 2004-05 Rory McMahon 2005-06 Travis Zajac T.J. Oshie 2006-07 2007-08 T.J. Oshie 2008-09 Chay Genoway

MOST IMPROVED PLAYER

Erik Fabian 2004-05 2006-07 Chris VandeVelde Brent Davidson 2007-08 2008-09 Ben Blood

OOKIE	OF THE YEAR
004-05	Travis Zajac
006-07	Chay Genoway

Evan Trupp

COACHES UNSUNG HERO AWARD

2004-05	Matt Greene
2006-07	Scott Foyt
2007-08	Robbie Bina
	Rylan Kaip
2008-09	Aaron Walski

PLUS/MINUS AWARD

2004-05	Drew Stafford
2005-06	Drew Stafford
2006-07	Joe Finley
2007-08	Joe Finley
2008-09	Ben Blood





Don Ross was a two-time Olympian, representing the Fighting Sioux at the 1964 and 1968 Olympic games.

THE OLYMPIANS

1952 (Oslo, Norway) John Noah (USA) 1956 (Cortina d'Ampezzo, Italy) Gordon Christian (USA) Dan McKinnon (USA) Ken Purpur (USA) 1964 (Innsbruck, Austria) Tom Yurkovich (USA) Bill Reichart (USA) Don Ross (USA) 1968 (Grenoble, France) Don Ross (USA) 1972 (Sapporo, Japan) Mike Curran (USA) 1980 (Lake Placid, N.Y.) Dave Christian (USA)* Kevin Maxwell (CAN) 1984 (Sarajevo, Yugoslavia) Dave Donnelly (CAN) James Patrick (CAN) Dave Tippett (CAN) 1988 (Calgary, Alberta, Canada) Bob Joyce (CAN)

Gord Sherven (CAN)

Dave Tippett (CAN)

Dean Blais (Coach, USA)

1992 (Albertville, France)


1994 (Lillehammer, Norway) Greg Johnson (CAN) 2002 (Salt Lake City) Ed Belfour (CAN)* 2006 (Torino, Italy) Jason Blake (USA)

*Gold medal winners

THE NATIONALISTS

1949 (Stockholm, Sweden) Milton Johnson (USA) Russell Johnson (USA) 1950 (London, England) Milton Johnson (USA) Russell Johnson (USA) 1955 (Germany) Gordon Christian (USA) Dan McKinnon (USA) 1958 (Oslo, Norway) Gordon Christian (USA) Dan McKinnon (USA) Cal Marvin (USA) 1961 (Geneva, Switzerland) Tom Yurkovich (USA) 1962 (Denver, Colorado) Ken Johannson (USA) 1965 (Tampere, Finland) Dan Storsteen (USA) Cal Marvin (Manager) 1966 (Ljubjana, Yugoslavia) Don Ross (USA) Tom Yurkovich (USA) Ken Johannson (USA, Asst. Mgr.) 1967 (Vienna, Austria) Terry Casey (USA) Art Miller (CAN) Don Ross (USA) 1969 (Stockholm, Sweden) Bill Reichart (USA) 1970 (Bucharest, Romania) Mike Curran (USA) Don Ross (USA) 1971 (Geneva, Switzerland) Mike Curran (USA)

Don Ross (USA) **1973 (Graz, Austria)** Earl Anderson (USA) Alan Hangsleben (USA)



Forward Dave Christian was a member of the United States' famed "Miracle on lce" team that won the gold medal at the 1980 Olympic Games in Lake Placid. Christian went on to play more than 1,000 career games over 15 seasons in the NHL.

1974 (Ljubjana, Yugoslavia) Alan Hangsleben (USA) 1976 (Katowice, Poland) Mike Curran (USA) 1981 (Stockholm, Sweden) Dave Christian (USA) 1982 (Helsinki, Finland) Bill Selman (USA, Coach) 1986 (Moscow, Soviet Union) Scott Sandelin (USA) Brian Williams (USA) 1998 (Zurich) James Patrick (CAN) 1999 (Oslo, Norway) Jason Blake (USA) 2000 (St. Petersburg, Russia) Karl Goehring (USA) Dean Blais (USA, Asst. Coach) 2002 (Sweden) James Patrick (CAN) 2003 (Helsinki, Finland) Brad DeFauw (USA) 2005 (Vienna, Austria) Zach Parise (USA) 2006 (Riga, Latvia) Drew Stafford (USA) 2007 (Moscow, Russia) Brandon Bochenski (USA) Mike Commodore (CAN) Matt Greene (USA) Zach Parise (USA) Jonathan Toews (CAN) 2008 (Halifax, N.S. & Quebec City) Matt Greene (USA) Zach Parise (USA) Drew Stafford (USA) Jonathan Toews (CAN) 2009 (Bern, Switzerland) Jason Blake (USA) T.J. Oshie (USA) Drew Stafford (USA) Travis Zajac (CAN)

NATIONAL JUNIORS


1979 Dave Christian (USA) Tim Mishler (USA) Mike Stone (USA) 1981 Mark Huglen (USA) Craig Ludwig (USA) 1982 Jon Casey (USA) Troy Murray (CAN) James Patrick (CAN) James Patrick (CAN) 1983 Gord Sherven (CAN) Rick Zombo (USA) 1984 Scott Sandelin (USA) 1985 Brad Berry (CAN) 1987 Lee Davidson (USA) 1988 Lee Davidson (USA) Geoff Smith (CAN) 1989 1990 Jason Herter (CAN) Chris Gotziaman (USA) 1991 Greg Johnson (CAN) 1992 Brad Bombardir (CAN) Marty Schriner (USA) 1994 Toby Kvalevog (USA) 1995 Landon Wilson (USA) 2001 David Hale (USA) 2003

Matt Greene (USA) Matt Jones (USA) Zach Parise (USA) Rastislav Spirko (Slovakia)

2004	Brady Murray (USA) Zach Parise (USA) Rastislav Spirko (Slovakia) Drew Stafford (USA)
2005	Brian Lee (USA)
	Drew Stafford (USA)
2006	Taylor Chorney (USA)
	Brian Lee (USA)
	T.J. Oshie (USA)
	Jonathan Toews (CAN)
2007	Taylor Chorney (USA)
	Brian Lee (USA)
	Jonathan Toews (CAN)
2008	Danny Kristo (USA)

WORLD CUP

 (Formerly Canada Cup)
 1976 Mike Curran (USA) Alan Hangsleben (USA)
 1981 Dave Christian (USA)
 1984 Dave Christian (USA)
 1987 James Patrick (CAN)
 1991 Dave Christian (USA)



All-America defenseman James Patrick won a Canada Cup championship with Canada in 1987. He went on to enjoy a distinguished 21-year NHL career and is now an assistant coach with the Buffalo Sabres.




UND OLYMPIAN GALLERY



172


1952 John Noah



1964, 1968 Don Ross



1964 Bill Reichart



1972 Mike "Lefty" Curran



1956 Gordon Christian



1956 Dan McKinnon



1956 Ken Pupur



1964 Tom Yurkovich



1980 Dave Christian



1980 Kevin Maxwell



1984, 1992 Dave Tippett




1984 Dave Donnelly



1988 Bob Joyce



1988 Gord Sherven



1984 James Patrick



1994 Greg Johnson



2002 Ed Belfour



2006 Jason Blake

FIGHTING SIOUX RECORDS

Team Records	136-137
Individual Records	138-139
Career Leaders	140-141
Single-Season Leaders	142-143
Freshman Leaders	
UND Century Club	
UND Shutout Club	
Coaching History	
Year-by-Year Leaders	
Year-by-Year Results	149-164

10.00

1203

12.28

02

9

SINGLE-SEASON RECORDS Most Wins: 40 (40-8-0 in 1986-87) Highest Winning Percentage: .833 (40-8-0 in 1986-87) Fewest Wins: 6 (6-28-2 in 1974-75) Most Losses: 28 (6-28-2 in 1974-75) Fewest Losses: 5 (11-5-0 in 1947-48 and 15-5-0 in 1952-53) Most Ties: 9 (29-8-9 in 2000-01) Fewest Ties: 0 (11 times) Most Home Wins: 26 (26-2-0 in 1986-87) Highest Home Winning Percentage: .929 (26-2-0 in 1986-87) Most Home Losses: 14 (3-14-1 in 1974-75) Fewest Home Losses: 0 (14-0-3 in 1962-63) Most Road Wins: 13 (13-3-3 in 2000-01) Most Road Losses: 16 (4-16-0 in 1992-93) Fewest Road Losses: 1 (7-1-0 in 1949-50) Most Neutral Site Wins: 8 (8-0-0 in 1999-00) Most Consecutive Games Won: 15 (last 14 of 1979-80 and first of 1980-81; 2-8-80 through 3-29-80 and 10-17-80) Most Consecutive Wins to Start a Season: 13 (1952-53) Most Consecutive Losses to Start a Season: 4 (1994-95) UND Record in Season Openers: 39-19-5 (.675) UND Record in WCHA Season Openers: 26-20-4 (.560) Most Consecutive Winning Seasons: 13 (1978-79 through 1990-91) Most Consecutive Losing Seasons: 3 (1973-74 to 1975-76; 1991-92 to 1993-94) Longest Winning Streak: 15 games (last 14 games of 1979-80 and first game of 1980-81; 2-8-80 through 3-29-80 and 10-17-80) Longest Home Winning Streak: 18 games (last 18 games of 1979-80) Longest Road Winning Streak: 8 games (12-9-67 through 2-9-68) Longest Home Unbeaten Streak: 19 games (from Nov. 16, 1979 to Oct. 17, 1980 - over two seasons) Longest Home Losing Streak: 5 games (five times, most recent was from 10-29-05 through 12-10-05) Longest WCHA Winning Streak: 14 (1986-87) Longest WCHA Unbeaten Streak: 19 (1998-99) Most Goals Scored: 264 (1986-87) Most Goals Allowed: 199 (1991-92) Most Assists: 418 (1986-87) Most Points: 682 (1986-87) Most Penalties: 472 (1991-92) Most Penalty Minutes: 1,086 (1991-92) Most One-Goal Games: 18 (1983-84 and 1987-88) Most Power Play Goals: 71 (1989-90) Best Power Play Percentage: .302, 67 of 222 (1977-78) Lowest Power Play Percentage: .164, 29 of 177 (1993-94) Best Penalty Kill Percentage: .872, 184 of 211 (2003-04) Lowest Penalty Kill Percentage: .672, 57 of 174 (1974-75) Most Shorthanded Goals: 18 (1986-87) Most Shutouts: 9 (1999-00) Most Games Being Shutout: 4 (1967-68) Most Consecutive Shutouts: 4 (1953-54; all vs. Michigan Tech) Most Consecutive Games Scoring: 177 (11/26/77 through 1/30/82) Most Overtime Games: 12 (2000-01) Most Overtime Wins: 4 (of 8 in 1980-81) Most Overtime Losses: 4 (of 8 in 1979-80); 4 (of 8 in 1987-88) Highest Season Home Attendance: 261,875 (2005-06, 24 games) Highest Season Home Attendance Avg.: 11,719 (2008-09, 19 games) Highest Season Overall (Home, Road & Neutral) Attendance: 429,235 in 2006-07 (Avg. 9,982 per game) Highest Season Overall (Home, Road & Neutral) Attendance Avg.: 10,920 (2008-09, 43 games)

TEAM SINGLE-GAME RECORDS

Most Goals for UND: 18 (18-3 win at Denver, 2/01/50) Most Goals, Both Teams: 23 (2/27/48, 17-6 win over North Dakota State) Fewest Goals, Both Teams: 0 (3/8/68 at Michigan Tech) Most Shorthanded Goals for UND: 3 (2/16/90 in 9-2 win over Michigan Tech) Most Power Play Goals: 7 (10/18/91 in 10-5 win at Denver) Most Empty Net Goals for UND: 2 (12/05/81 at U.S. International 12/5/81; by Dan Brennan at 18:46 and Dave Donnelly at 19:39 of 3rd period; 2/12/99 vs. Denver; by Jeff Ulmer at 18:31 and Adam Calder at 19:03) Most Assists for UND: 24 (15-0 win over Yale in 45-minute game at Troy, N.Y., 1/01/60)

LONGEST UNBEATEN STREAKS IN UND HISTORY (all games)

- 1. 16 games 13-0-3 from 11/09/02 to 1/10/03
- 2. 15 games 15-0-0 (over two seasons) from 2/08/80 to 10/17/80

LONGEST HOME UNBEATEN STREAKS IN UND HISTORY (all games)

- 1. 19 games 19-0-0 (over two seasons) from 11/16/79 to 10/17/80 *
- 2. 18 games 15-0-3 (over two seasons) from 11/24/62 to 11/29/63 *
- 18 games 15-0-3 (over two seasons) from 3/02/02 to 2/07/03
- 4. 17 games 17-0-0 (over two seasons) from 1/05/90 to 11/30/91 &
- 15 games 15-0-0 (over two seasons) from 12/28/85 to 11/30/86 * 15 games – 10-0-5 (in 2000-01 season) from 10/21/00 to 2/17/01 #

* UND won national championship in year streak started or ended # UND was national runnerup & UND was national quarterfinalist in year streak started

Most Points for UND: 39 (15-0 win over Yale in 45-minute game at Troy, N.Y., 1/01/60)

Most Power Play Opportunities for UND: 14 (10/7/00 at Michigan) **Most Power Play Opportunities for Opponent:** 14, by Wisconsin (3/11/94 in Grand Forks)

Most Penalties for UND: 30 (3/6/92 vs. Minnesota)

Most Penalty Minutes for UND: 124 (10/31/98 vs. Minnesota Duluth) Most Penalties, Both Teams: 64 (10/31/98 vs. Minnesota Duluth) Most Penalty Minutes, Both Teams: 257 (10/31/98 vs. Minnesota Duluth) Most Game DQs: 5 (12/29/84, Maine; 10/31/98 by Minnesota Duluth) Largest Margin of Victory for UND: 15 (15-0 over Yale on 1/01/60 and 18-3 at Denver on 2/01/50)

Largest Margin of Shutout Victory for UND: 15 (over Yale on 1/01/60) Largest Margin of Shutout Defeat over UND: 10 (by Michigan Tech on 2/16/74)

Largest Margin of Defeat: 14 (Denver 15-1 over UND on 1/13/61) Fastest Two Goals by UND: 0:02 seconds (1/30/60 at Colorado College) Fastest Three Goals by UND: :20 seconds (2/11/53 vs. Colorado College) Fastest Four Goals by UND: 1:18 (12/30/76 vs. Univ. of Saskatchewan) Longest Game: 102 minutes 9 seconds (5-4 win over Minnesota in 5 OT on 12-21/22/68 at Bloomington, Minn.; in championship game of the 1968 Minnesota Classic Tournament. UND center Rod (Buzz) Christiansen scored the winning goal at 2:09 of 5th OT. Game began at 8 p.m. and ended at 12:54 a.m.) Shortest Overtime Game: 0:04 seconds (10/30/81 by Providence 6-5 win at UND)

TEAM PERIOD RECORDS

Most Goals for UND: 11 (12/28/78, 3rd Period vs. Univ. of Manitoba) Most Assists for UND: 18 (12/28/78, 3rd Period vs. Univ. of Manitoba) Most Points for UND: 29 (12/28/78, 3rd Period vs. Univ. of Manitoba) Most Penalties: 15 (2/02/90, 2nd Period vs. Northern Michigan; 10/31/98, 1st period vs. Minnesota Duluth) Most Penalty Minutes: 70 (10/31/98, 3rd period vs. Minnesota Duluth)

SINGLE-SERIES POWER-PLAY OPPORTUNITIES

Most by UND

- 23 vs. Colorado College (Oct. 25-26, 1991)
- 21 vs. Northeastern (Oct. 14-15, 2005)
- 21 vs. Minnesota Duluth (Feb. 27-28, 1998)
- 21 at Denver (Nov. 4-5, 1994) 21 at Denver (Oct. 18-19, 2001)
- 21 vs. Notre Dame (Jan. 5-6, 1979)
- 20, three times

Most by Opponent

- 24 vs. Colorado College (Oct. 25-26, 1991)
- 23 at Minnesota (Jan. 26-27, 2007)
- 23 vs. Miami/Michigan State (Oct. 8-9, 2005)
- 22 vs. Notre Dame (Jan. 5-6, 1979) 21 vs. Denver (Oct. 29-30, 1976)
- 21 vs. Denver (Oct. 29-30, 1976)
- 20 at Colorado College (Oct. 28-29, 1994) 20 at Denver (Oct. 18-19, 1991)



OPPONENT TEAM RECORDS

Most Goals: 15 (1-13-61, Denver in 15-1 over UND) Most Assists: 21 (1-2-62, Des Moines Oak Leafs in 11-3 win over UND) Most Points: 32 (2-24-51, Michigan in 12-4 win over UND) Most Penalties: 35 (10-31-98 Minnesota Duluth) Most Penalty Minutes: 133 (10-31-98 Minnesota Duluth) Most Game DQs: 5 (12-29-84, Maine; 10-31-98 by Minnesota Duluth)

<u>Period</u>

Game

Most Goals: 7 (11-7-75, 3rd Period, Michigan in 11-1 win over UND; and 1-23-91, 2nd Period, Minnesota in 11-5 win over UND) Most Assists: 12 (1-23-91, 2nd Period, Minnesota in 11-5 win over UND) Most Points: 19 (1-23-91, 2nd Period, Minnesota in 11-5 win over UND) Most Penalties: 16 (10-31-98; 1st & 3rd periods, Minnesota Duluth) Most Penalty Minutes: 76 (10-31-98; 3rd period, Minnesota Duluth)

THE LAST TIME IT HAPPENED

UND won when trailing after two periods: 10/18/08 at Minnesota State (4-3 win)

Overtime Game: 3/29/09 vs. New Hampshire (6-5 win), NCAA Northeast Region semifinal

Overtime Game Won by UND: 3/01/09 vs. Colorado College, 4-3 win (Darcy Zajac scored 3:25 into OT).

Overtime Game Won by Opponent: 3/29/09 vs. New Hampshire (6-5 win), NCAA Northeast Region semifinal (Peter LaBlanc scored 0:45 into OT) **Overtime Game Ended in a Tie:** 2/28/08 vs. Denver (4-4 tie)

UND Shut Out an Opponent: 1/17/09 at Michigan Tech (Brad Eidsness, 14 saves, 5-0 win)

UND Shut Out an Opponent on the Road: 1/17/09 at Michigan Tech (Brad Eidsness, 14 saves, 5-0 win)

UND Was Shut Out: 3/20/09 – UND 0, Minnesota Duluth 3 (WCHA Final Five in St. Paul, Minn.) (Alex Stalock)

UND Was Shut Out at Home: 12/29/05 - UND 0 vs. Harvard 1

Scoreless Tie Was Played: 10/19/07 – at Boston College (game was called after two periods due to poor ice conditions; March 8, 1968 – at Michigan Tech, no overtime

UND Hat Trick: 2/21/09 – Chris VandeVelde at Alaska Anchorage UND Player Scored 4 Goals in a Game: 1/09/04 – Brandon Bochenski vs. Alaska Anchorage

All UND Goals Scored by One Player: 11/15/68 – 4 goals by Dave Kartio vs. Denver

UND Swept a 2-Game Regular Season Home Series: 2/13-14/09 vs. Minnesota State (4-1, 4-3)

UND Swept a WCHA First Round Playoff Home Series: 3/13-14/09 vs. Michigan Tech (5-1, 4-3)

UND Swept a 2-Game Regular Season Road Series: 2/20-21/09 at Alaska Anchorage (2-1 ot, 6-2)

UND Swept a 2-Game Regular Season Home & Home Series: 1/02-03/09 vs. Bemidji State (4-3, 4-3 ot)

UND Lost a Shootout: 10/06/00 vs. New Hampshire 3-2 @ Ice Breaker in Ann Arbor, Mich.

Opponent Swept UND in a 2-Game Regular Season Road Series: 11/17-18-06 – Alaska Anchorage swept UND (6-2, 4-2) in Anchorage

Opponent Swept UND in a 2-Game Regular Season Home Series: 12/15-16-06 – Michigan Tech swept UND (3-1, 3-2)

UND Won a Shootout: None

UND Was Not Penalized: 2/22/97 – vs. Alaska Anchorage

Neither Team Was Penalized: 2/22/97 - vs. Alaska Anchorage

UND Attempted a Penalty Shot: 12/29/06 – T.J. Oshie was stopped by Dartmouth's Mike Devine at 6:07 of the first period in a 4-1 UND win.

UND Scored on a Penalty Shot: 10/08/04 – Drew Stafford scored at 2:58 of overtime to beat Maine goalie Jimmy Howard and give UND a 4-3 overtime win.

Opponent Attempted a Penalty Shot: 10/08/05 – Miami's Chris Michael was stopped by UND's Jordan Parise at 16:04 of the second period in a 3-0 UND win. **UND Goaltender Assisted on a Goal:** 1/12/08 – Jean-Philippe Lamoureux vs. Michigan Tech



Drew Stafford is the last Sioux player to score on a penalty shot. He scored on a penalty shot in overtime to give UND a 4-3 win at Maine on Oct. 8, 2004.



Brandon Bochenski is the last UND player to score four goals in a game. Bochenski scored four against Alaska Anchorage on Jan. 9, 2004.

INDIVIDUAL RECORDS

MISCELLANEOUS CAREER

Hat Tricks: 17 by Ben Cherski (1951-55) Points Per Game: 2.02 by Tony Hrkac (1984-85, 1986-87)

INDIVIDUAL SEASON

Hat Tricks: 7 by Ben Cherski (1953-54) Goals Per Game: 1.48 by Ben Cherski (1953-54) Points Per Game: 2.42 by Tony Hrkac (1986-87) Consecutive Goalie Shutouts: 4 by Gerald "Spike" Schultz (1/14/54, 1/15/54, 1/28/54 and 1/29/54 all vs. Michigan Tech)

INDIVIDUAL SINGLE GAME

Goals: 8 by Bill Sullivan (2/27/48 vs. North Dakota State) Assists: 6 by Bill Himmelright (2/19/77 vs. Colorado College) and Doug Smail (11/5/77 vs. Michigan State)

Points: 9 by Bill Reichart (12/29/54 vs. Minnesota Duluth, 7G/2A) and Bob Joyce (1/02/87 vs. Michigan Tech, 6G/3A)

Goals by a Defenseman: 3 by Jerry Lafond (11/27/65 vs. Minnesota Duluth), Alan Hangsleben (2/18/72 vs. Michigan Tech), Mike Stone (11/15/80 vs. Colorado College) and Travis Roche (3/02/01 vs. Bemidji State)

Assists by a Defenseman: 6 by Bill Himmelright (2/19/77 vs. Colorado College) and Travis Roche (11/10/00 vs. Minnesota)

Points by a Defenseman: 6 by Bill Himmelright (2/19/77 vs. Colorado College) and Travis Roche (11/10/00 vs. Minnesota)

Shorthanded Goals: 2 by Mike Burggraf (12/09/78 vs. Northern Arizona) and Russ Romaniuk (12/02/90 vs. Maine)

Power Play Goals: 3 by Mark Taylor (11/23/79 vs. Michigan State) and Jeff McLean (10/18/91 vs. Denver)

Most Penalties: 7 by Dave Donnelly (12/04/82 vs. Minnesota); Landon Wilson (1/27/95 vs. Minnesota Duluth)

Most Penalty Minutes: 33 by Landon Wilson (1/27/95 vs. Minnesota Duluth) **Most Goalie Saves:** 56 by Darren Jensen (11/31/81 vs. Minnesota)

Fewest Goalie Saves: 8 by Bob Peabody (11/11/58 by Minnesota Duluth) and George Gratton (1/9/59)

Most Goals Allowed: 12 by Bob Murray (12/10/48 vs. Colorado College; 12/11/48 vs. Colorado College; 12/17/48 vs. University of Saskatchewan; and 1/28/48 vs. Minnesota) and Rudy Lindbeck (2/24/51 vs. Michigan)



Travis Roche is the last Fighting Sioux defenseman to score a hat trick. Roche scored three goals against Bemidji State on March 2, 2001.

INDIVIDUAL SINGLE PERIOD

Goals: 4 by Cary Eades (11/14/80, 2nd period vs. Colorado College) Points: 6 by Milton "Prince" Johnson (2/10/50, 3rd period vs. Michigan State) Most Goalie Saves: 25 by Dave Murphy (11/07/71, 1st period vs. U.S. Olympic Team)

Most Overtime Saves: 15 by Brian Blanchard (12/21/68 in 5 OT vs. Minnesota) Fewest Goalie Saves: 0 by Bob Peabody (1/16/59, 3rd period vs. Michigan); Mel Donnelly (12/21/79, 1st period vs. Ohio State) and Darren Jensen (12/10/82, 1st period vs. Denver) Most Goals Allowed: 6 by many players



Landon Wilson holds the record for penalty minutes in a single game with 33. He set the mark against Minnesota-Duluth on Jan. 27, 1995.

INDIVIDUAL STREAKS

Point-Scoring Streak: 27 games by Steve Johnson (10/16/87 to 1/23/88) Goal-Scoring Streak: 12 games by Ben Cherski (1/11/52 to 2/19/52) and by Gordon Christian (12/29/48 to 2/18/49)




MISCELLANEOUS RECORDS

FASTEST TO 100 CAREER POINTS

Rk	Name	Games
1.	Troy Murray (1980-82)	50
2.	Tony Hrkac (1984-85, 1986-87)	
3.	Zach Parise (2002-04)	
4.	Greg Johnson (1989-93)	74
5.	Perry Berezan (1983-85)	75
6.	Jason Blake* (1996-99)	
7.	Bob Joyce (1984-87)	81
8.	Doug Smail (1977-80)	
	Mark Taylor (1976-80)	
10.	Brandon Bochenski (2001-04)	
	Bob Munro (1966-69)	
12.	Jeff Panzer (1997-01)	
13.	Rick Zaparniuk (1976-80)	
14.	Cary Eades (1978-82)	
15.	Ryan Bayda (1999-02)	91
	Jim Cahoon (1969-73)	91
	Chris Jensen (1982-86)	91
	Dixon Ward (1988-92)	91
19.	T.J. Oshie (2005-08)	92
20.	Russ Romaniuk (1988-91)	93
21.	Ryan Duncan (2005-09)	95
	Mike Burggraf (1975-79)	
	Teeder Wynne (1992-96)	
24.	Lee Goren (1997-00)	
25.	Earl Anderson (1969-73)	

* Arrived at UND as a sophomore




Troy Murray reached 100 career points faster than anyone in UND hockey history, achieving that milestone in just 50 games. Murray went on to enjoy a 14-year NHL career, winning the Selke Trophy as the league's best defensive forward in 1985-86 and a Stanley Cup with the Colorado Avalanche in 1995-96.



Troy Murray





George Chigol







Jim Ridley

FASTEST GOALS BY UND

Fastest Goals to Open a Period

From Start of Game: 0:06 by Lee Davidson (10/13/89 vs. Alabama-Huntsville)

To Start 2nd Period: 0:07 by Kevin McKinnon (1/16/93 vs. Wisconsin) To Start 3rd Period: 0:07 by Ben Cherski (1/18/52 vs. Michigan Tech) To Start Overtime: 0:12 by Jim Ridley (1/11/57 vs. Minnesota)

Fastest Consecutive Goals by Individual

Two Goals: 0:05 by Troy Murray (11/21/80, 2nd period vs. Michigan St.) Three by Individual: 1:15 by George Chigol (1/17/63, 2nd period vs. St. Boniface Canadiens)

Four by Individual: 6:45 by George Chigol (1/17/63, 2nd period vs. St. Boniface Canadiens)

Fastest Hat Trick: 1:15 by George Chigol (11763, 3rd period vs. St. Boniface Canadiens)

OPPONENT INDIVIDUAL RECORDS

Single Period

Most Goals: 4 by Ron Hartwell of Colorado College (2/24/52) Most Saves: 28 by John Rockwell of Michigan Tech (10/28/78) Most Saves, Overtime: 29 by Murray McLachlan of Minnesota (12/21/68) Fewest Saves: 1 by Keni Gibson of Northeastern (10/30/04)

Single Game

Most Goals: 5 by Ron Hartwell of Colorado College (2/24/52) and Roger Christian of Warroad Lakers (2/15/62)

Most Saves (Regulation): 60 by Nate Nomeland of Princeton (12/30/00) **Fewest Saves:** 6 by George Mooney of Denver (2/19/52)

Fastest Goals to Open a Period

Start of Game: 0:06 by Rick Kennedy of St. Louis University (12/26/73) Start of 2nd Period: 0:08 by Tony Szabo of Northern Michigan (2/07/92) Start of 3rd Period: 0:07 by Owen Rogers of Minnesota Duluth (11/26/75) Start of Overtime: 0:04 by Kurt Kleinendorst of Providence (10/31/81)



UND CAREER RECORDS



Chris Porter is one of two Fighting Sioux (Ryan Duncan) to have played in an NCAA record 175 consecutive games.

GAMES PLAYED

1.	Ryan Duncan (2005-09) *175
	Chris Porter (2003-07)* *175
3.	Zach Jones (2005-09) 168
	Matt Watkins (2005-09) 168
5.	Andrew Kozek (2005-09) 167
	Quinn Fylling (2000-01, 2002-05) 167
	Lee Davidson (1986-90) 167
8.	Jason Notermann (1999-03) 165
9.	Jeff Panzer (1997-01) 164
10.	Mike Prpich (2002-06)163
	Dixon Ward (1988-92) 163
	Jeff McLean (1987-88, 1989-92)

*Consecutive games played (NCAA, WCHA record)

POINTS

1.	Greg Johnson (1989-93)	272
2.	Mark Taylor (1976-80)	265
3.	Jeff Panzer (1997-01)	228
4.	Dixon Ward (1988-92)	219
5.	Lee Davidson (1986-90)	202
6.	Doug Smail (1977-80)	195
7.	Steve Johnson (1984-88)	191
8.	Ben Cherski (1951-55)	188
	Phil Sykes (1978-82)	188
10.	Rick Zaparniuk (1976-80)	185

POINTS PER GAME (Min. 75 games)

1.	Tony Hrkac (1984-85, 1986-87)2.02
2.	Ben Cherski (1951-55) 1.88
3.	Bill Reichart (1954-57)1.84
4.	Greg Johnson (1989-93) 1.75
5.	Doug Smail (1977-80) 1.73
6.	Mark Taylor (1976-80) 1.69
7.	Troy Murray (1980-82) 1.61
8.	Reggie Morelli (1957-60) 1.55
9.	Zach Parise (2002-04) 1.53
	James Ridley (1955-58) 1.53

GOALS

1.	Ben Cherski (1951-55) 131
2.	Dixon Ward (1988-92) 110
3.	Bob Joyce (1984-87) 101
4.	Phil Sykes (1978-82) 98

5.	Mark laylor (1976-80)	97
	Bill Reichart (1954-57)	97
7.	Russ Romaniuk (1988-91)	93
8.	Doug Smail (1977-80)	89
9.	Ryan Duncan (2005-09)	85

......

<i>.</i>	ryan Duncan (2003-09)	65	
	Cary Eades (1978-82)	85	


ASSISTS

1.	Greg Johnson (1989-93)	198
2.	Mark Taylor (1976-80)	168
3.	Jeff Panzer (1997-01)	148
4.	Rick Zaparniuk (1976-80)	125
5.	Lee Davidson (1986-90)	122
6.	Steve Johnson (1984-88)	121
	Bill Himmelright (1975-79)	121
8.	Russ Parent (1986-90)	115
9.	Dixon Ward (1988-92)	109
	Brian Williams (1982-86)	109


POWER PLAY GOALS

1.	Mark Taylor (1976-80)	43
2.	Dixon Ward (1988-92)	40
3.	Ryan Duncan (2005-09)	37
4.	Cary Eades (1978-82)	36
5.	Russ Romaniuk (1988-91)	33
6.	Bob Joyce (1984-87)	32
7.	Chris Jensen (1982-86)	29
	Doug Smail (1977-80)	29
9.	Brandon Bochenski (2001-04)	27
	Steve Johnson (1984-88)	27
SH	ORTHANDED GOALS	
1.	Russ Romaniuk (1988-91)	12
2.	Scott Dub (1984-88)	10
3.	Tony Hrkac (1984-85, 1986-87)	9
	Doug Smail (1977-80)	9
5	Drew Stafford (2003-06)	7

5.	Drew Stafford (2003-06)	/
	Dusty Carroll (1979-83)	7
	Phil Sykes (1978-82)	7
8.	Jason Blake (1996-99)	6
	Greg Johnson (1989-93)	6
	Lee Davidson (1986-90)	6



Russ Romaniuk scored a school-record 12 career shorthanded goals.



Mark Taylor is UND's career leader in power-play goals (43) and game-winning goals (18).

GAME-WINNING GOALS

1.	Mark Taylor (1076 90)	10
	Mark Taylor (1976-80)	
2.	Ryan Duncan (2005-09)	17
3.	T.J. Oshie (2005-08)	16
4.	Brandon Bochenski (2001-04)	15
	Lee Goren (1997-00)	13
	Cary Eades (1978-82)	13
7.	Bryan Lundbohm (1998-01)	12
	Bob Joyce (1984-87)	12
	Jim Archibald (1981-85)	
10.	Drew Stafford (2003-06)	11
	Jay Panzer (1995-99)	11
	Kevin Hoogsteen (1993-97)	11
	Russ Romaniuk (1988-91)	11
	Chris Jensen (1982-86)	11
	Phil Sykes (1978-82)	11

PENALTIES

1.	Jim Archibald (1981-85) 247
2.	Marty Schriner (1990-94) 192
3.	Matt Greene (2002-05)163
4.	Mike Commodore (1997-00) 151
5.	Mike Prpich (2002-06)137
6.	Dean Dachyshyn (1979-83) 135
	Scott Marvin (1973-74, 1975-78) 135
8.	Marc Chorney (1977-81) 132
9.	Alan Henry (1969-73) 130
10.	Tom Benson (1984-88) 129

PENALTY MINUTES

1.	Jim Archibald (1981-85) 540)
2.	Marty Schriner (1990-94) 487	7
3.	Mike Commodore (1997-00) 382	2
4.	Matt Greene (2002-05)	7
5.	Mike Prpich (2002-06)	1
6.	Joe Finley (2008-09) 303	3
7.	Scott Marvin (1973-74, 1975-78) 297	7
8.	Dean Dachyshyn (1979-83) 289	9
9.	Kyle Radke (2004-08) 288	3
	Landon Wilson (1993-95) 288	3



Nick Naumenko's 38 career goals are a UND record for a defenseman.

POINTS BY A DEFENSEMAN

1.	Bill Himmelright (1975-79) 149
2.	Nick Naumenko (1992-96) 140
3.	Russ Parent (1986-90) 139
4.	Brad Cox (1976-80) 123
5.	Jason Herter (1988-91) 119
6.	Curtis Murphy (1994-98) 118
	Marc Chorney (1977-81) 118
8.	Glen Klotz (1982-86) 105
9.	Brad Williamson (1995-99) 99
	Mike Stone (1977-82) 99

GOALS BY A DEFENSEMAN

90		
1.	Nick Naumenko (1992-96) 38	5
2.	Curtis Murphy (1994-98) 32	2
3.	Jason Herter (1988-91) 30)
4.	John Noah (1947-51) 29)
5.	Bill Himmelright (1975-79) 28	5
6.	Nick Fuher (2001-05) 27	/
7.	Mike Stone (1977-82) 25	;
8.	Russ Parent (1986-90) 24	ł
	Marc Chorney (1977-81) 24	ł
10.	Brad Williamson (1995-99) 22	2
	Joe Silovich (1947-50) 22	2

ASSISTS BY A DEFENSEMAN

1.	Bill Himmelright (1975-79)	121
2.	Russ Parent (1986-90)	115

- Brad Cox (1976-80)..... 102
- 5. Marc Chorney (1977-81) 94
- 6. Jason Herter (1988-91) 89

PPG BY A DEFENSEMAN

1.	Nick Naumenko (1992-96) 20
	Bill Himmelright (1975-79) 20
3.	Jason Herter (1988-91) 19
4.	Chad Mazurak (1998-02) 13
	Mike Stone (1977-82) 13
	Rob Mihulka (1975-79) 13
7.	Nick Fuher (2001-05) 10
	Curtis Murphy (1994-98) 10

lan Kidd (1985-87)	10
Glen Klotz (1982-86)	10

SHG BY A DEFENSEMAN

1.	lan Kidd (1985-87)	3
2.	Robbie Bina (2003-08)	2
	Murray Baron (1986-89)	2
	Bill Himmelright (1975-79)	2
5.	12 players tied w/	1

GWG BY A DEFENSEMAN

1.	Nick Fuher (2001-05)	8
2.	Chay Genoway (2006-present)	6
	Curtis Murphy (1994-98)	6
4.	lan Kidd (1985-87)	5
5.	Chad Mazurak (1998-02)	4
	Mike Commodore (1997-00)	4
	Nick Naumenko (1992-96)	4
	Brad Bombardir (1990-94)	4
	David Marvin (1987-91)	4
10.	6 players tied w/	3

GAMES PLAYED BY A GOALIE

1.	Toby Kvalevog (1993-97)	121
2.	Karl Goehring (1997-01)	118
3.	Jean-Philippe Lamoureux (2004-08)	111
4.	Peter Waselovich (1973-77)	104
5.	Scott Brower (1984-88)	90
6.	Mike "Lefty" Curran (1965-68)	86
7.	Jordan Parise (2003-06)	82
	Chris Dickson (1987-91)	82
9.	Joe Lech (1962-65)	79
10.	Jon Casey (1980-84)	77

WINS (Since 1965-66)

1.	Karl Goehring (1997-01) 80)
2.	Jean-Philippe Lamoureux (2004-08) 60)
3.	Jordan Parise (2003-06) 55	5
4.	Mike "Lefty" Curran (1965-68) 54	ŧ
5.	Toby Kvalevog (1993-97) 52	2
	Jon Casey (1980-84) 52	2
7.	Scott Brower (1984-88) 47	7
8.	Darren Jensen (1979-83) 46	5
9.	Peter Waselovich (1973-77) 44	ŧ
10.	Chris Dickson (1987-91) 43	3

WINNING PERCENTAGE (Min. 40 gp)

1.	Karl Goehring (1997-01)	.765
2.	Andy Kollar (1998-02)	.725
3.	Jordan Parise (2003-06)	.713
4.	Jon Casey (1980-84)	.711
5.	Jake Brandt (2001-05)	.708
6.	Bob Iwabuchi (1978-80)	.679
7.	Tony Couture (1988-91)	.670
8.	Darren Jensen (1979-83)	.669
9.	Mike "Lefty" Curran (1965-68)	.651
10.	Brad Eidsness (2008-present)	.650

GOALS AGAINST AVG. (Min. 40 gp)

lean-Philippe Lamoureux (2004-08)	2 1 4
••	
Karl Goehring (1997-01)	2.23
Jake Brandt (2001-05)	2.50
Bob Peabody (1957-59)	2.55
Brad Eidsness (2008-present)	2.56
Joe Lech (1962-65)	2.82
Mike "Lefty" Curran (1965-68)	2.92
Jon Casey (1980-84)	2.96
	Jean-Philippe Lamoureux (2004-08) . Jordan Parise (2003-06) Karl Goehring (1997-01) Jake Brandt (2001-05) Bob Peabody (1957-59) Brad Eidsness (2008-present) Joe Lech (1962-65) Mike "Lefty" Curran (1965-68) Jon Casey (1980-84)

SAVE PERCENTAGE (Min. 40 gp)

UND CAREER RECORDS

1.	Jordan Parise (2003-06)
2.	Jean-Philippe Lamoureux (2004-08)920
3.	Karl Goehring (1997-01)
4.	Jon Casey (1980-84)
5.	Brad Eidsness (2008-present)
6.	Jake Brandt (2001-05) 901
7.	Andy Kollar (1998-02)
8.	Mike "Lefty" Curran (1965-68)
9.	Darren Jensen (1979-83)
10.	Bob Iwabuchi (1978-80)
	Joe Lech (1962-65)

SAVES

1.	Peter Waselovich (1973-77) 3,517
2.	Toby Kvalevog (1993-97) 2,936
3.	Karl Goehring (1997-01) 2,783
4.	Jean-Philippe Lamoureux (2004-08) 2,656
5.	Bill Stankoven (1975-79) 2,466
6.	Scott Brower (1984-88) 2,433
7.	Jon Casey (1980-84) 2,306
8.	Mike "Lefty" Curran (1965-68) 2,180
9.	Jordan Parise (2003-06) 2,006
10.	Darren Jensen (1979-83) 1,955

SHUTOUTS


1.	Karl Goehring (1997-01) 1	5
2.	Jean-Philippe Lamoureux (2004-08) 1	0
	Jordan Parise (2003-06)1	0
4.	Aaron Schweitzer (1996-98)	5
	Tom Yurkovich (1954-57)	5
	Gerald "Spike" Schultz (1953-55)	5
7.	Jake Brandt (2001-05)	4
	Scott Brower (1984-88)	4
	Joe Lech (1962-65)	4
10.	Andy Kollar (1998-02)	3
	Ed Belfour (1986-87)	3
	Jon Casey (1980-84)	3



Two-time All-American Karl Goehring is UND's all-time leader in wins (80), winning percentage (.765) and shutouts (15).

 10	

UND SINGLE-SEASON RECORDS



Tony Hrkac scored an NCAA-record 116 points during his Hobey Baker Award season of 1986-87, a record that still stands.

POINTS

1.	Tony Hrkac (1986-87)*1	16
2.	Mark Taylor (1979-80)	92
3.	Bob Joyce (1986-87)	89
4.	Doug Smail (1979-80)	87
5.	Steve Johnson (1987-88)	85
6.	Mark Taylor (1978-79)	83
7.	Kevin Maxwell (1978-79)	82
8.	Jeff Panzer (2000-01)	81
9.	Greg Johnson (1990-91)	79
10.	Troy Murray (1980-81)	78

*NCAA record

GAMES PLAYED

1.	Tony Hrkac (1986-87)	48
	Bob Joyce (1986-87)	48
	Steve Johnson (1986-87)	48
	Scott Koberinski (1986-87)	48
	Malcolm Parks (1986-87)	48
6.	Tom Benson (1986-87)	47
	lan Kidd (1986-87)	47
	Mickey Krampotich (1986-87)	47
	Mike Lamoine (1986-87)	47
	Russ Parent (1986-87)	47
	Craig Ludwig (1981-82)	47

POINTS PER GAME (Min. 20 gp)

1.	Tony Hrkac (1986-87)
2.	Mark Taylor (1979-80) 2.30
3.	Ken Johannson (1950-51) 2.27
4.	Ben Cherski (1952-53) 2.20
5.	Doug Smail (1979-80) 2.18
6.	Russell "Buzz" Johnson (1949-50) 2.17
7.	Reg Morelli (1959-60) 2.10
8.	Greg Johnson (1990-91) 2.08
9.	Ben Cherski (1953-54) 2.074
10.	Bill Reichart (1956-57) 2.068
60	ALC

- - -

GOALS

1.	Bob Joyce (1986-87)	52
2.	Tony Hrkac (1986-87)	46

۷.	TONY HIRAC (1980-87)	1
2	Davia (mail (1070.00)	

Doug Smail (1979-80) 43 Russ Romaniuk (1990-91) 40 4.

	Ben Cherski (1953-54) 40
6.	Phil Sykes (1981-82) 39
7.	Ben Cherski (1951-52) 38
8.	Jim Archibald (1984-85) 37
9.	Russ Romaniuk (1989-90) 36
	Bill Reichart (1956-57) 36

ASSISTS

1.	Tony Hrkac (1986-87)	70
2.	Greg Johnson (1990-91)	61
3.	Mark Taylor (1979-80)	59
	Mark Taylor (1978-79)	59
5.	Jeff Panzer (2000-01)	55
6.	Greg Johnson (1991-92)	54
7.	Steve Johnson (1987-88)	51
	Kevin Maxwell (1978-79)	51
9.	Russ Parent (1989-90)	50
10.	Lee Davidson (1989-90)	49

POWER PLAY GOALS (since 1975-76)

1.	Ryan Duncan (2006-07)	17
	Doug Smail (1979-80)	17
3.	Russ Romaniuk (1990-91)	16
	Bob Joyce (1985-86)	16
5.	Dixon Ward (1991-92)	15
	Bob Joyce (1986-87)	15
	Jim Archibald (1984-85)	15
8.	Steve Johnson (1987-88)	14
	C F L (1001.02)	

Cary Eades (1981-82)..... 14 10. Six players tied w/ 13

SHORTHANDED GOALS (since 1975-76)

1.	Tony Hrkac (1986-87) 8	3
	Doug Smail (1979-80) 8	
3.	Drew Stafford (2005-06)7	1
4.	Russ Romaniuk (1989-90) 6	5
5.	Scott Dub (1987-88) 5	5
	Gord Sherven (1981-82) 5	5
	Frank Burggraf (1978-79) 5	5
	Mike Burggraf (1978-79) 5	5

	Dave Christian (1978-79)	5
10.	Seven players tied w/	4



All-American Bob Joyce scored a school-record 52 goals in 1986-87.



All-American T.J. Oshie scored a school-record nine game-winning goals as a freshman in 2005-06.

GAME-WINNING GOALS


1.	T.J. Oshie (2005-06)	9
2.	Bryan Lundbohm (2000-01)	8
	Bob Joyce (1986-87)	. 8
	Phil Sykes (1981-82)	. 8
5.	Lee Goren (1999-00)	7
	Malcolm Parks (1986-87)	7
	Jim Archibald (1983-84)	7
	Mark Taylor (1978-79)	7
9.	Seven players tied w/	6

PENALTIES

1.	Jim Archibald (1984-85)	81
2.	Jim Archibald (1983-84)	78
3.	Matt Greene (2004-05)	63
4.	Matt Greene (2002-03)	62
	Mike Commodore (1998-99)	62
6.	Mike Commodore (1999-00)	59
	Marty Schriner (1992-93)	59
8.	Scott Marvin (1976-77)	54
9.	Marty Schriner (1993-94)	52
10.	Kyle Radke (2006-07)	49
	Brad Pascall (1989-90)	49
	Marc Chorney (1978-79)	49
	IALTY MINUTES	
1	$\lim_{n\to\infty} \Lambda_{n} = \lim_{n\to\infty} \ln n = \ln n + \ln n = \ln n + \ln n = 1$	107

Jim Archibald (1984-85) 197 1. 2. Marty Schriner (1992-93) 156 Jim Archibald (1983-84) 156 Mike Commodore (1999-00) 154 4. Mike Commodore (1998-99) 154 Landon Wilson (1993-94)..... 147 6. 7. Landon Wilson (1994-95)..... 141 Matt Greene (2002-03)..... 135 8.

- 9. Marty Schriner (1993-94)..... 129
- 10. Matt Greene (2004-05)..... 126



lan Kidd scored 60 points during the 1986-87, a UND single-season record for defensemen.

POINTS BY A DEFENSEMAN

lan Kidd (1986-87)	60
Russ Parent (1989-90)	59
Bill Himmelright (1977-78)	52
Jason Herter (1989-90)	50
Travis Roche (2000-01)	49
James Patrick (1982-83)	48
Brad Williamson (1998-99)	47
Marc Chorney (1979-80)	45
Bill Himmelright (1978-79)	44
Curtis Murphy (1997-98)	42
Curtis Murphy (1996-97)	42
Glen Klotz (1984-85)	42
Marc Chorney (1980-81)	42
	Russ Parent (1989-90) Bill Himmelright (1977-78) Jason Herter (1989-90) Travis Roche (2000-01) James Patrick (1982-83) Brad Williamson (1998-99) Marc Chorney (1979-80) Bill Himmelright (1978-79) Curtis Murphy (1997-98) Curtis Murphy (1996-97) Glen Klotz (1984-85)

GOALS BY A DEFENSEMAN ko (1001.0F)

1.	Nick Naumenko (1994-95) 1	3
	lan Kidd (1986-87) 1	3
	John Noah (1947-48) 1	3
4.	Curtis Murphy (1996-97) 1	2
	James Patrick (1982-83) 1	2
6.	Andy Schneider (2002-03) 1	1
	Travis Roche (2000-01) 1	1
	Nick Naumenko (1995-96) 1	1
	Jason Herter (1990-91) 1	1
	Jason Herter (1989-90) 1	1
	Mike Stone (1980-81) 1	1
	Bill Himmelright (1977-78) 1	1
	Rob Mihulka (1976-77) 1	1
	Joe Silovich (1948-49) 1	1

ASSISTS BY A DEFENSEMAN

1.	Russ Parent (1989-90)	50
2.	lan Kidd (1986-87)	47
3.	Bill Himmelright (1977-78)	41
4.	Jason Herter (1989-90)	39
5.	Travis Roche (2000-01)	38
	Marc Chorney (1979-80)	38
7.	Brad Williamson (1998-99)	37
8.	James Patrick (1982-83)	36
9.	Glen Klotz (1984-85)	35
	Bill Himmelright (1978-79)	35

PPG BY A DEFENSEMAN

1.	Jason Herter (1989-90)	9
	lan Kidd (1986-87)	9
	Bill Himmelright (1977-78)	9
	Rob Mihulka (1976-77)	9
5.	Bill Himmelright (1978-79)	8
6.	Nick Naumenko (1992-93)	7
	Brad Cox (1977-78)	7
8.	Brad Williamson (1998-99)	6
	Nick Naumenko (1994-95)	6
	Jason Herter (1990-91)	6
	Mike Stone (1977-78)	6
сци		

SHG BY A DEFENSEMAN

1.	Robbie Bina (2006-07) 2	
	Murray Baron (1988-89) 2	
	lan Kidd (1986-87) 2	
	Bill Himmelright (1978-79) 2	
5.	12 players tied 1	

GWG BY A DEFENSEMAN

1.	Chay Genoway (2007-08)	3
	Nick Fuher (2003-04)	3
	Nick Fuher (2002-03)	3
	Brad Bombardir (1992-93)	3
	lan Kidd (1985-86)	3
5.	Chay Genoway (2008-09)	2
	Brad Miller (2008-09)	2
	21 others tied w/	2

GAMES PLAYED BY A GOALIE

1.	Jean-Philippe Lamoureux (2007-08) 42
2.	Brad Eidsness (2008-09) 41
3.	Jean-Philippe Lamoureux (2006-07) 37
	Jon Casey (1983-84) 37
5.	Toby Kvalevog (1995-96) 34
	Ed Belfour (1986-87) 34
7.	Jordan Parise (2005-06)
8.	Peter Waselovich (1973-74) 33
9.	Toby Kvalevog (1994-95) 32
	Toby Kvalevog (1993-94) 32

WINS (since 1965-66)

1.	Ed Belfour (1986-87)	29
2.	Jean-Philippe Lamoureux (2007-08)	27
3.	Jon Casey (1983-84)	25

- 4. Brad Eidsness (2008-09) 24 Jordan Parise (2005-06) 24 Karl Goehring (1997-98)..... 23 6.
- Karl Goehring (1998-99)...... 22 7.
- Jean-Philippe Lamoureux (2006-07) 21 8. Peter Waselovich (1976-77)...... 21 10. Mike "Lefty" Curran (1967-68) 19

GO	ALS AGAINST AVERAGE (Min. 10	gp)
1.	Bob Peters (1957-58) 1	.27
2.	Jean-Philippe Lamoureux (2007-08) 1	.75
3.	Karl Goehring (1999-00) 1	.89
4.	Jordan Parise (2003-04) 2	.05
5.	Jordan Parise (2004-05) 2	.13
6.	Mike "Lefty" Curran (1967-68) 2	.14
7.	Jean-Philippe Lamoureux (2004-05) 2	.19
8.	Jordan Parise (2005-06) 2	.20
9.	Jake Brandt (2003-04) 2	.25
10.	Karl Goehring (1997-98) 2	.27

SAVE PERCENTAGE (Min. 10 gp)

	= = = = = = = = = (: • 9p)	
1.	Jean-Philippe Lamoureux (2007-08)	.932
2.	Jordan Parise (2005-06)	.929
3.	Karl Goehring (1999-00)	.927
4.	Mike "Lefty" Curran (1967-68)	

5. 6.

- 7.
- 9. Jean-Philippe Lamoureux (2004-05)914 10. Jean-Philippe Lamoureux (2006-07)913

SAVES

1.	Jon Casey (1983-84) 1,160)
2.	Peter Waselovich (1973-74) 1,120	ó
3.	Jean-Philippe Lamoureux (2007-08) 1,004	1
4.	Brad Eidsness (2008-09) 1,007	L
5.	Peter Waselovich (1974-75) 989	9
6.	Jordan Parise (2005-06) 968	3
7.	Toby Kvalevog (1994-95) 92	5
8.	Jean-Philippe Lamoureux (2006-07) 919	9
9.	Todd Jones (1991-92)	9
	Bill Stankoven (1977-78) 889	9


SHUTOUTS

1.	Karl Goehring (1999-00)	8
2.	Jean-Philippe Lamoureux (2007-08)	б
	Jordan Parise (2005-06)	б
4.	Jake Brandt (2002-03)	4
	Aaron Schweitzer (1996-97)	4
	Gerald "Spike" Schultz (1953-54)	4
7.	Jean-Philippe Lamoureux (2006-07)	3
	Karl Goehring (2000-01)	3
	Karl Goehring (1998-99)	3
	Ed Belfour (1986-87)	3
	Mike "Lefty" Curran (1967-68)	3

CONSECUTIVE STARTS BY A GOALIE

(Includes streaks over multiple seasons)

- Jean-Philippe Lamoureux (2006-08) 55 1. Al Finkelstein (1951-52 & '52-53)...... 40
- 2.
- Brad Eidsness (2008-present) 34 3. Peter Waselovich (1973-74)...... 32 4.
- 5.
- 6.
- Toby Kvalevog (1994-95 & '95-96)..... 24 7.
- 8. Mike "Lefty" Curran (1965-66) 23 Gerald "Spike" Schultz (1953-54) 23
- David Murphy (1970-71 & '71-72) 22 10.



Jean-Philippe Lamoureux started a schoolrecord 55 consecutive games over his final two seasons at UND.





Kevin Maxwell's 82 points in 1978-79 remain a school record for a freshman.

GAMES PLAYED

1.	Russ Parent (1986-87)	47
2.	Ryan Duncan (2005-06)	. 46
	Zach Jones (2005-06)	. 46
	Andrew Kozek (2005-06)	. 46
	Matt Watkins (2005-06)	. 46
	Brent Bobyck (1986-87)	46
	Gord Sherven (1981-82)	46
8.	3 players tied w/	45

POINTS

1.	Kevin Maxwell (1978-79)	82		
2.	Troy Murray (1980-81)	78		
3.	Zach Parise (2002-03)	61		
4.	Ken Johannson (1950-51)	59		
5.	Greg Johnson (1989-90)	55		
6.	Tony Hrkac (1984-85)	54		
7.	Dennis Hextall (1964-65)	53		
8.	Perry Berezan (1983-84)	52		
9.	Cary Eades (1978-79)	50		
	Doug Smail (1977-78)	50		
	Mark Taylor (1976-77)	50		
GO	GOALS			
1.	Ben Cherski (1951-52)	38		

1.	Ben Cherski (1951-52) 38
2.	Troy Murray (1980-81) 33
	Bill Reichart (1954-55) 33
4.	Kevin Maxwell (1978-79) 31
5.	Perry Berezan (1983-84) 28
6.	Cary Eades (1978-79) 27
	Ken Johannson (1950-51) 27
8.	Zach Parise (2002-03) 26
9.	T.J. Oshie (2005-06)
10.	lan Kallay (1995-96) 23
	Garry Valk (1987-88) 23
AS	SISTS
1.	Kevin Maxwell (1978-79) 51
2.	Troy Murray (1980-81) 45
3.	Greg Johnson (1989-90) 38
4.	Tony Hrkac (1984-85)
	Dennis Hextall (1964-65) 36
6	7ach Darica (2002.02) 25

POWER PLAY GOALS

1.	Troy Murray (1980-81)	13
2.	Mark Taylor (1976-77)	12
3.	T.J. Oshie (2005-06)	11
	lan Kallay (1995-96)	11
	Cary Eades (1978-79)	11
6.	Travis Zajac (2004-05)	10
7.	Jonathan Toews (2005-06)	9
	Greg Johnson (1989-90)	. 9
	Kevin Maxwell (1978-79)	. 9
10.	Zach Parise (2002-03)	. 8

SHORTHANDED GOALS

Gord Sherven (1981-82)	5
Frank Burggraf (1978-79)	5
Travis Zajac (2004-05)	3
Zach Parise (2002-03)	3
Russ Romaniuk (1988-89)	3
Rory McMahon (2001-02)	2
Kevin Spiewak (1999-00)	2
Troy Murray (1980-81)	2
Jason Gregoire (2008-09)	1
17 others tied w/	1
	Frank Burggraf (1978-79) Travis Zajac (2004-05) Zach Parise (2002-03) Russ Romaniuk (1988-89) Rory McMahon (2001-02) Kevin Spiewak (1999-00) Troy Murray (1980-81) Jason Gregoire (2008-09)

GAME-WINNING GOALS

1.	T.J. Oshie (2005-06)9	
2.	Brady Murray (2003-04) 6	
	Troy Murray (1980-81) 6	
4.	Evan Trupp (2007-08)5	
	Brandon Bochenski (2001-02) 5	
6.	Perry Berezan (1983-84) 4	
	Kevin Maxwell (1978-79) 4	
8.	Jason Gregoire (2008-09)	
	Brett Hextall (2008-09) 3	
	Ryan Duncan (2005-06) 3	
	14 other players tied w/	

POINTS BY A DEFENSEMAN

1.	Nick Naumenko (1992-93) 34
2.	Jason Herter (1988-89) 32
3.	Dave Geving (1974-75)
4.	James Patrick (1981-82) 29
5.	Travis Roche (1999-00) 28
6.	Brian Lee (2005-06) 27
	Mike Stone (1977-78) 27
8.	Brad Cox (1976-77) 26
9.	Howard Walker (1978-79) 23
10.	lan Kidd (1985-86) 22

GOALS BY A DEFENSEMAN

1.	John Noah (1947-48) 13	
2.	Nick Naumenko (1992-93) 10	
	Mike Stone (1977-78) 10	
	Rob Mihulka (1975-76) 10	
5.	Bob Dorsher (1946-47) 9	
6.	Jason Herter (1988-89) 8	
7.	Howard Walker (1978-79) 7	
	Dave Geving (1974-75) 7	
9.	3 players tied w/ 6	

ASSISTS BY A DEFENSEMAN

1.	Nick Naumenko (1992-93)	24
	Jason Herter (1988-89)	24
	James Patrick (1981-82)	24
4.	Brian Lee (2005-06)	23
5.	Dave Geving (1974-75)	23
6.	Travis Roche (1999-00)	22
	Brad Cox (1976-77)	22
8.	Bill Himmelright (1975-76)	18
9.	3 players tied w/	17

WINS BY A GOALIE (since 1973-74)

1.	Ed Belfour (1986-87) 29
2.	Brad Eidsness (2008-09) 24
3.	Karl Goehring (1997-98) 23
4.	Aaron Schweitzer (1996-97) 17
5.	Scott Brower (1984-85) 15
6.	Jordan Parise (2003-04) 14
	Bob Iwabuchi (1978-79) 14
8.	Darren Jensen (1979-80) 13
9.	Todd Jones (1991-92) 12
10.	Toby Kvalevog (1993-94) 11

GOALS AGAINST AVERAGE (Min. 10 gp)


1.27 2.05
2.05
2.19
2.24
2.27
2.31
2.37
.56
2.60
2.73

SAVE PERCENTAGE (Min. 10 gp)

1.	Bob Peters (1957-58)	.936
2.	Darren Jensen (1979-80)	.923
3.	Ed Belfour (1986-87)	.915
4.	Jean-Philippe Lamoureux (2004-05)	.914
5.	Karl Goehring (1997-98)	.913
6.	Jordan Parise (2003-04)	.908
	Aaron Schweitzer (1996-97)	.908
8.	Bob Iwabuchi (1978-79)	.907
9.	Brad Eidsness (2008-09)	.906
10.	Jake Brandt (2001-02)	.902

SHUTOUTS

1.	Aaron Schweitzer (1996-97) 4
	Gerald "Spike" Schultz (1953-54)
3.	Ed Belfour (1986-87) 3
4.	Jordan Parise (2003-04) 2
	Scott Brower (1984-85) 2
	Bob Peters (1957-58) 2
	Al Finklestein (1951-52) 2
8.	Brad Eidsness (2008-09) 1
	9 others tied w/ 1



John Noah scored 13 goals in 1947-48, a UND record for freshman defensemen.


THE CENTURY CLUB

UND'S 100-POINT SCORERS


					U	ND 3	100-P
Rk	Name	Yrs	GP	G	Α	Pts	PPG
1.	Greg Johnson, F	1989-93	155	74	198	272	1.75
2.	Mark Taylor, F	1976-80	157	97	168	265	1.69
3.	Jeff Panzer, F	1997-01	164	80	148	228	1.39
4.	Dixon Ward, F	1988-92	163	110	109	219	1.34
5.	Lee Davidson, F	1986-90	167	80	122	202	1.21
6.	Doug Smail, F	1977-80	113	89	106	195	1.73
7.	Steve Johnson, F	1984-88	153	70	121	191	1.25
8.	Ben Cherski, F	1951-55	100	131	57	188	1.88
	Phil Sykes, F	1978-82	161	98	90	188	1.17
10.	Rick Zaparniuk, F	1976-80	157	60	125	185	1.18
11.	Bob Joyce, F	1984-87	127	101	81	182	1.43
12.	Brian Williams, F	1982-86	162	71	109	180	1.11
13.	Ryan Duncan, F	2005-09	175	85	87	172	0.98
15	Chris Jensen, F	1982-86	131	77	95 100	172	1.31
15. 16.	Jason Blake, F Tony Hrkac, F	1996-99 1984-87	119 84	71 64	100 106	171 170	1.44 2.02
10.	Cary Eades, F	1984-87	04 144	85	79	164	2.02 1.14
17.	David Hoogsteen, F	1978-82	144	63 68	89	157	1.14
19.	Bill Reichart, F	1954-57	85	97	59	156	1.84
20.	Brandon Bochenski, F	2001-04	120	79	75	154	1.28
	Mike Burggraf, F	1975-79	151	52	102	154	1.02
22.	Russ Romaniuk, F	1988-91	123	93	57	150	1.22
23.	Bill Himmelright, D	1975-79	152	28	121	149	0.98
24.	Jim Cahoon, F	1969-73	121	56	92	148	1.22
	Neil Eisenhut, F	1987-91	148	65	83	148	1.00
26.	Ryan Bayda, F	1999-02	127	61	85	146	1.15
27.	Earl Anderson, F	1969-73	134	69	76	145	1.08
	Jay Panzer, F	1995-99	143	58	86	144	1.01
	Jim Archibald, F	1981-85	154	75	69	144	0.94
30.	Jeff McLean, F	1987-92	163	56	88	144	0.88
31.	T.J. Oshie, F	2005-08	129	59	83	142	1.10
32.	Teeder Wynne, F	1992-96	114	58	83	141	1.24
33.	Nick Naumenko, D	1992-96	146	38	102	140	0.96
34.	Ken Johansson, F Russ Parent, D	1950-53	71 162	54 24	85 115	139 139	1.96 0.86
36.	Mickey Krampotich, F	1986-90 1983-87	155	24 64	72	139	0.88
50.	Scott Koberinski, F	1985-89	160	48	88	136	0.85
38.	James Ridley, F	1955-58	88	-0 64	71	135	1.53
39.	Roger Lamoureux, F	1973-77	144	48	85	133	0.92
40.	Reggie Morelli, F	1957-60	85	60	72	132	1.55
41.	Troy Murray, F	1980-82	80	55	74	129	1.61
42.	Dan Brennan, F	1980-84	155	50	75	125	0.81
43.	Lee Goren, F	1997-00	111	63	61	124	1.12
	Bryan Lundbohm, F	1998-01	122	56	68	124	1.02
	David Lundbohm, F	2000-04	148	46	78	124	0.84
46.	Brad Becker, F	1973-77	143	66	57	123	0.86
	Brad Cox, D	1976-80	156	21	102	123	0.79
48.	Jason Herter, D	1988-91	118	30	89	119	1.01
	Glen White, F Dusty Carroll, F	1979-83	141 156	54 59	65 60	119 119	0.84 0.76
51.	Drew Stafford, F	1979-83 2003-06	120	48	70	118	0.98
51.	Terry Casey, F	2003-00 1963-66	88	57	61	118	0.98 1.34
	Curtis Murphy, D	1994-98	153	32	86	118	0.77
	Marc Chorney, D	1977-81	153	24	94	118	0.77
55.	Art Miller, F	1957-60	72	65	52	117	1.63
	Ken Purpur, F	1951-54	72	46	71	117	1.63
57.	Zach Parise, F	2002-04	76	49	67	116	1.53
58.	Darcy Mitani, F	1992-96	140	55	57	112	0.80
59.	Perry Berezan, F	1983-85	85	51	59	110	1.29
	Ray Huot, F	1951-54	92	47	63	110	1.20
61.	Bob Munro, F	1966-69	81	38	71	109	1.35
62.	Adam Calder, F	1995-99	141	38	69	107	0.76
63.	Rick Myers, F	1975-80	126	45	61	106	0.84
64.	Gord Christian, F	1947-50	59 121	62 50	43	105	1.78
	Garry Valk, F Glen Klotz, D	1987-90	121	59 10	46 •7	105	0.87
	Gien Klotz, D Justin Duberman, F	1982-86 1988-92	140 159	18 49	87 56	105 105	0.75 0.75
	Brent Bobyck, F	1988-92 1986-90	159	49 45	50 60	105	0.75 0.66
69.	Dave Merrifield, F	1960-63	76	45	59	103	1.37
57.	Bob DePiero, F	1973-77	138	38	66	104	0.75

71.	Dane Jackson, F	1988-92	150	59	44	103	0.69			
72.	Ed Thomlinson, F	1957-60	95	49	53	102	1.07			
	Jason Ulmer, F	1996-00	146	33	69	102	0.70			
	Rob Mihulka, F/D	1975-79	152	40	62	102	0.67			
	Jason Notermann, F	1999-03	165	40	62	102	0.62			
76.	Dennis Hextall, F	1964-66	63	36	65	101	1.60			
	Kevin Hoogsteen, F	1993-97	134	43	58	101	0.75			
Curr	Current Sioux Approaching 100 Career Points									
	Chay Genoway D	2002-pres	123	16	64	80	0.65			

 Chay Genoway, D	2002-pres.	123	16	64	80	0.65
 Chris VandeVelde, F	2002-pres.	124	36	40	76	0.61



Dixon Ward is the only player in Sioux history to score 100 goals and 100 assists.



Ryan Duncan is the most recent member of the "Century Club," having scored his 100th career point during the 2007-08 season.

Minnesota

St. Cloud State

Northern Michigan

at Colorado College

Alaska Anchorage

Alaska Anchorage

Minnesota-Duluth

Minnesota-Duluth

Alaska Anchorage

at Alaska Anchorage

Colorado College

at Michigan Tech

Minnesota-Duluth

vs. Maine (NCAA)

Minnesota-Duluth

at Alaska Anchorage

Mankato State

St. Cloud State

vs. Vermont

Minnesota

Denver

Denver

Michigan Tech

at Wisconsin

_	
Date	Name
12/10/47	Bob Murray
12/14/51	Al Finkelstein
12/21/51	Al Finkelstein
1/1/53	Al Finkelstein
1/14/54	Gerald "Spike" Schultz
1/15/54	Gerald "Spike" Schultz
1/28/54	Gerald "Spike" Schultz
1/29/54	Gerald "Spike" Schultz
11/26/54	Schultz/Yurkovich
3/5/55	Tom Yurkovich
11/26/55	Tom Yurkovich
1/27/56	Tom Yurkovich
12/1/56	Tom Yurkovich
3/9/57	Tom Yurkovich
11/29/57	Bob Peters
12/14/57	Bob Peters
2/3/58	Bob Peabody
2/7/59	Bob Peabody
1/1/60	George Gratton
3/7/63	Joe Lech
2/22/64	Joe Lech
	Joe Lech
12/29/64	
2/26/65	Joe Lech
11/28/67	Mike Curran
11/29/67	Mike Curran
3/8/68	Mike Curran
12/20/68	Brian Blanchard
11/4/72	Billy Kriski
12/8/72	Tim Delmore
1/19/74	Peter Waselovich
12/27/75	Peter Waselovich
11/11/78	Bob Iwabuchi
11/10/79	Mel Donnelly
11/17/79	Darren Jensen
10/30/81	Darren Jensen
1/29/82	Jon Casey
11/20/82	Pierre Lamoureux
11/11/83	Jon Casey
2/10/84	Jon Casey
11/17/84	Scott Brower
1/25/85	Scott Brower
12/20/85	Scott Brower
11/28/86	Ed Belfour
2/6/87	Ed Belfour
2/21/87	Ed Belfour
3/7/88	Scott Brower
2/10/89	Chris Dickson
11/26/94	Toby Kvalevog
11/2/96	Toby Kvalevog
1/25/97	Aaron Schweitzer
2/21/97	Aaron Schweitzer
2/22/97	Aaron Schweitzer
3/8/97	Aaron Schweitzer
11/14/98	Karl Goehring
12/6/98	Aaron Schweitzer
10/30/98	Karl Goehring
2/19/99	Karl Goehring
3/14/99	Karl Goehring
11/5/99	Karl Goehring
11/13/99	Karl Goehring
11/27/99	Andy Kollar
1/8/00	Karl Goehring
1/21/00	Karl Goehring
1/28/00	Karl Goehring
2/18/00	Karl Goehring
3/10/00	Karl Goehring
4/6/00	Karl Goehring
12/2/00	Andy Kollar
2/17/01	Karl Goehring

UND'S ALL-TIME SHUTOUTS

Opponent	Score	Date	Name	Opponent	S
Grand Forks Amerks	8-0	4/5/01	Karl Goehring	vs. Michigan State (NCAA)	
Winnipeg Blackhawks	5-0	10/13/01	Andy Kollar	Colorado College	
U. of Saskatchewan	6-0	10/11/02	Jake Brandt	at Canisius	
Michigan Tech	10-0	11/16/02	Jake Brandt	Alaska Anchorage	
at Michigan Tech	5-0	11/22/02	Jake Brandt	Wisconsin	
at Michigan Tech	5-0	12/13/02	Marc Ranfranz	Canisius	
Michigan Tech	4-0	1/18/03	Jake Brandt	at Alaska Anchorage	
Michigan Tech	7-0	2/7/03	Josh Siembida	Michigan Tech	
Minnesota-Duluth	11-0	3/8/03	Marc Ranfranz	at Wisconsin	
Minnesota	7-0	11/1/03	J. Parise/J. Brandt	Yale	
Minnesota-Duluth	6-0	1/17/04	Jordan Parise	at Michigan Tech	
Minnesota	4-0	3/26/04	Jordan Parise	vs. Holy Cross (NCAA)	
Michigan State	1-0	3/5/05	Jordan Parise	at St. Cloud State	
Michigan State	3-0	3/25/05	Jordan Parise	vs. Boston Univ. (NCAA)	
Winnipeg Maroons	3-0	10/8/05	Jordan Parise	vs. Miami	
Michigan	4-0	10/14/05	Jordan Parise	Northeastern	
Denver	9-0	1/7/06	Jean-Philippe Lamoureux	at Alaska Anchorage	
at Michigan Tech	4-0	2/17/06	Jordan Parise	Minnesota Duluth	
vs. Yale	15-0	3/3/06	Jordan Parise	Michigan Tech	
Michigan Tech	2-0	3/4/06	Jordan Parise	Michigan Tech	
Minnesota-Duluth	5-0	3/12/06	Jordan Parise	Minnesota S. (WCHA 1st)	
at Waterloo Blackhawks	7-0	1/13/07	Jean-Philippe Lamoureux	Alaska Anchorage	
Minnesota	6-0	2/17/07	Jean-Philippe Lamoureux	Minnesota Duluth	
Colorado College	9-0	2/24/07	Jean-Philippe Lamoureux	at Denver	
Colorado College	7-0	10/13/07	Jean-Philippe Lamoureux	Michigan State	
at Michigan Tech	0-0	10/19/07	Jean-Philippe Lamoureux	at Boston College*	
vs. U. of Toronto	2-0	10/20/07	Jean-Philippe Lamoureux	at Northeastern	
at Michigan	6-0	10/27/07	Jean-Philippe Lamoureux	at Michigan Tech	
U. of Manitoba	9-0	3/01/08	Jean-Philippe Lamoureux	at Minnesota Duluth	
Colorado College	2-0	3/14/08	Jean-Philippe Lamoureux	Michigan Tech	
U. of Winnipeg	7-0	1/17/09	Brad Eidsness	at Michigan Tech	
Colorado College	10-0			-	
at Denver	3-0	* – Game cal	lled after two periods due to poo	or ice conditions	
St. Lawrence	7-0				
Providence	6-0	The Day of	5 N. M. C. J.		-
at Wisconsin	3-0	1.11.1	NON/4		
Wisconsin	4-0	1 and a			
Denver	9-0	1.1.1	NAMES - AND	1000	
at Colorado College	8-0	- AN		and the second s	
New Hampshire	11-0	1.1.1	CLASSING MINES	and the second	
Michigan Tech	8-0	18 41		100 100	
Alaska Anchorage	5-0		1.1	ALC: NOT	
New Hampshire	10-0	The second	the a	Section 199	
Minnesota-Duluth	5-0		145	The state	
at Northern Michigan	5-0				I.
at Minnesota-Duluth	6-0	1.1.1.1			ĥ



Jordan Parise is tied for second all-time at UND with 10 career shutouts.

9-0

2-0

5-0

3-0

2-0

4-0

3-0

8-0

3-0

3-0

8-0

10-0

6-0

3-0

8-0

4-0

1-0

5-0

10-0

4-0

2-0

3-0

3-0

4-0

Score

2-0

2-0

8-0

1-0

2-0

6-0

3-0

8-0

5-0

10-0

4-0

3-0

2-0

4-0

3-0

6-0

5-0

4-0

4-0

6-0

3-0

4-0

1-0

3-0

6-0

0-0

3-0

6-0

2-0

4-0

5-0

3/11/01

Karl Goehring

助

YEARS	СОАСН	OVERALL	LEAGUE
1929-32	Joe Brown	1-2-0 (.333)	
1932-33	Noland Franz	1-8-0 (.111)	
1935-36	Buck Cameron	2-2-0 (.500)	
1936-46	Intramural Hockey		
1946-47	John Jamieson	7-6-0 (.538)	
1947-49	Don Norman	20-17-1 (.539)	
1949-56	Cliff "Fido" Purpur	94-75-8 (.554)	42-42-0 (.500) MCHL/WIHL
1956-57	Al Renfrew	18-11-0 (.621)	13-9-0 (.591) WIHL
1957-59	Bob May	44-17-2 (.714)	21-5-1 (.796) WIHL
		14-7-0**	No League
		35-21-1***	
1959-64	Barry Thorndycraft	71-65-8 (.521)	59-49-4 (.545) WCHA
1964-66	R.H. "Bob" Peters	42-20-1 (.674)	26-12-0 (.684) WCHA
1966-68	Bill Selman	39-20-3 (.653)	29-14-1 (.670) WCHA
1968-78	Rube Bjorkman	149-186-11 (.447)	121-162-7 (.429) WCHA
1978-94	John "Gino" Gasparini	392-248-24 (.608)	277-197-21 (.581) WCHA
1994-04	Dean Blais	262-115-33 (.733)	176-74-29 (.683) WCHA
2004-pres.	Dave Hakstol	130-71-19 (.634)	77-48-15 (.604) WCHA
Totals	15 coaches	1,272-863-111 (.591)	765-566-77 (.571) WCHA only

** Old WIHL disbanded after 1957-58 season

*** Old WIHL played interlocking schedules, these figures for games only vs. old WIHL members



1929-32 Joe Brown



1935-36 Buck Cameron



1946-47 John Jamieson



1947-49 Don Norman



1949-56 Cliff "Fido" Purpur



1956-57 Al Renfrew



1957-59 Bob May



1959-64 Barry Thorndycraft



1964-66 R.H. "Bob" Peters



1966-68 Bill Selman



1968-78 Rube Bjorkman



1978-94 John "Gino" Gasparini



1994-04 Dean Blais



2004-present Dave Hakstol

M

YEAR-BY-YEAR LEADERS

			_	_	_	_					
Year	GP	W	L	T	Pct.	G	GA	P/PM	Goals Leader	Assists Leader	Points Leader
1946-47 1947-48	13 16	7 11	6 5	0 0	.538 .688	56 103	50 68	61/133 53/109	Bob Grina (13) Bill Sullivan (18)	Bob Grina (8) Gordon Christian (12)	Bob Grina (21) Sullivan/Christian (24)
1947-46	22	9	5 12	1	.000 .432	105	00 148	73/154	Gordon Christian (25)	Jim Medved (22)	Sullivan/Christian (24) Medved /Christian (41)
1949-50	23	15	6	2	.696	147	95	120/259	Prince Johnson (35)	Buzz Johnson (23)	P. Johnson/B. Johnson (50)
1950-51	26	12	12	2	.500	116	139	98/221	Ken Johannson (27)	Johannson/Dickinson (32)	Ken Johannson (59)
1951-52	25	13	11	1	.540	126	105	142/345	Ben Cherski (38)	Ken Johannson (30)	Ben Cherski (49)
1952-53	20	15	5	0	.750	109	68	65/146	Ben Cherski (30)	Ken Johannson (23)	Ben Cherski (44)
1953-54	27	14	12	1	.537	123	102	87/193	Ben Cherski (40)	Ken Purpur (31)	Ben Cherski (56)
1954-55	28	14	13	1	.518	115	115	94/194	Bill Reichart (33)	Mike Castellano (17)	Bill Reichart (45)
1955-56	28	11	16	1	.411	100	129	121/324	Bill Reichart (28)	Bill Reichart (23)	Bill Reichart (51)
1956-57	29	18	11	0	.621	126	99	145/327	Bill Reichart (36)	Jim Ridley (26)	Bill Reichart (60)
1957-58	32	24	7	1	.766	159	82	170/395	J. Ridley & A. Miller (21)	Reg Morelli (26)	Jim Ridley (46)
1958-59	31	20	10	1	.661	125	103	163/412	Art Miller (24)	Art Miller (21)	Art Miller (45)
1959-60	32	19	11	2	.625	157	115	143/309	Reg Morelli (34)	Reg Morelli (31)	Reg Morelli (65)
1960-61 1961-62	29 26	9 9	19 17	1 0	.328 .346	100 96	151 123	147/338 162/399	Dave Merrifield (19) Al McLean (19)	Bill Colpitts (31) Al McLean (19)	Bill Colpitts (49)
1961-02	32	22	7	3	.734	162	91	168/370	Dave Merrifield (21)	Al McLean (34)	Al McLean (38) Al McLean (53)
1962-03	25	12	11	2	.520	79	72	114/231	Gerry Kell (14)	Gurba/Casey (12)	Gerry Kell (25)
1964-65	33	25	8	0	.758	184	106	176/379	G. Kell & T. Casey (24)	Dennis Hextall (36)	Gerry Kell (55)
1965-66	30	17	12	1	.583	135	115	176/383	Terry Casey (26)	Dennis Hextall (29)	Terry Casey (54)
1966-67	29	19	10	0	.655	106	92	150/319	Munro/Kartio/Bamburak (15)	Bob Lillo (18)	Bob Munro (30)
1967-68	33	20	10	3	.652	113	80	144/317	Dave Kartio (22)	Bob Munro (26)	Bob Munro (36)
1968-69	29	18	10	1	.638	130	125	139/324	Dave Kartio (21)	Bob Munro (30)	Bob Munro (43)
1969-70	30	14	15	1	.483	115	131	173/371	Earl Anderson (17)	Dave Bragnalo (21)	Dave Hudson (29)
1970-71	33	14	17	2	.455	123	141	198/461	Brian DePiero (18)	Brian DePiero (20)	Brian DePiero (38)
1971-72	36	21	14	1	.597	161	137	201/430	Jim Cahoon (24)	Jim Cahoon (31)	Jim Cahoon (55)
1972-73	36	17	17	2	.500	154	157	219/449	Larry Drader (19)	Jim Cahoon (36)	Jim Cahoon (52)
1973-74	34	10	23	1	.309	103	169	174/383	Brad Becker (13)	Hangsleben/DePiero (16)	Alan Hangsleben (25)
1974-75	36	6	28	2	.194	115	192	321/554	Bob DePiero (14)	Dave Geving (23)	Dave Geving (30)
1975-76 1976-77	36 38	15 19	21 19	0 0	.417 .500	142 202	168 184	272/614 337/741	Brad Becker (18) Brad Becker (25)	Roger Lamoureux (26) Roger Lamoureux (40)	Roger Lamoureux (41) Roger Lamoureux (61)
1970-77	38	15	22	1	.408	172	194	315/720	Doug Smail (22)	Bill Himmelright (41)	Bill Himmelright (52)
1978-79	42	30	11	1	.726	245	144	402/881	Kevin Maxwell (31)	Mark Taylor (59)	Mark Taylor (83)
1979-80	40	31	8	1	.788	217	119	365/768	Doug Smail (43)	Mark Taylor (59)	Mark Taylor (92)
1980-81	38	21	15	2	.579	186	168	370/766	Troy Murray (33)	Troy Murray (45)	Troy Murray (78)
1981-82	47	35	12	0	.745	218	143	385/802	Phil Sykes (39)	Troy Murray (29)	Phil Sykes (63)
1982-83	36	21	13	2	.611	158	100	301/664	Carroll/Donnelly (18)	James Patrick (36)	James Patrick (48)
1983-84	45	31	12	2	.711	204	145	376/775	Brennan/Berezan (28)	Dan Brennan (37)	Dan Brennan (65)
1984-85	42	24	16	2	.595	202	148	367/800	Jim Archibald (37)	Tony Hrkac (36)	Jim Archibald (61)
1985-86	41	24	16	1	.598	188	156	351/741	Bob Joyce (31)	Jensen/ Williams (40)	Chris Jensen (65)
1986-87	48	*40	8	0	.833	264	129	422/888	Bob Joyce (52)	Tony Hrkac (70)	Tony Hrkac (116)*
1987-88	42	21	20	1	.512	174	160	366/779	Steve Johnson (34)	Steve Johnson (51)	Steve Johnson (85)
1988-89 1989-90	41 45	22 28	18 13	1 4	.549 .667	164 252	138 175	372/787 432/978	Neil Eisenhut (22) Russ Romaniuk (36)	Lee Davidson (37)	Lee Davidson (53) Lee Davidson (75)
1989-90 1990-91	45 43	20 24	15	4	.581	252	175	373/863	Russ Romaniuk (30)	Russ Parent (50) Greg Johnson (61)	Greg Johnson (79)
1991-92	39	17	21	1	.449	170	199	472/1086	Dixon Ward (33)	Greg Johnson (54)	Greg Johnson (74)
1992-93	38	12	25	1	.329	138	173	374/873	Kevin McKinnon (20)	Greg Johnson (45)	Greg Johnson (64)
1993-94	38	11	23	4	.342	119	164	417/1015	Landon Wilson (18)	Schriner/Naumenko (22)	Wilson/Schriner (33)
1994-95	39	18	18	3	.500	151	169	371/914	Teeder Wynne (22)	Teeder Wynne (27)	Teeder Wynne (49)
1995-96	38	19	18	1	.513	162	155	323/708	Teeder Wynne (26)	Teeder Wynne (47)	Teeder Wynne (73)
1996-97	43	31	10	2	.744	190	130	301/719	David Hoogsteen (27)	Jason Blake (30)	David Hoogsteen (54)
1997-98	39	30	8	1	.782	188	115	366/786	Jason Blake (24)	Curtis Murphy (34)	Jason Blake (51)
1998-99	40	32	6	2	.813	199	104	323/772	Jason Blake (28)	Jason Blake (41)	Jason Blake (69)
1999-00	44	31	8	5	.761	192	97	301/703	Lee Goren (34)	Jeff Panzer (44)	Goren/Panzer (63)
2000-01	46	29	8	9	.728	183	121	321/686	Bryan Lundbohm (32)	Jeff Panzer (55)	Jeff Panzer (81)
2001-02	37	16 26	19 12	2	.459	134	136	269/598	Tim Skarperud (21) Brandon Bachanski (25)	Ryan Bayda (28) David Lundhahm (27)	Ryan Bayda (47) Brandon Bochonski (62)
2002-03 2003-04	43 41	26 30	12	5 3	.663 .768	172 182	120 90	311/764 349/731	Brandon Bochenski (35) Brandon Bochenski (27)	David Lundbohm (37) Brandon Bochenski (33)	Brandon Bochenski (62) Brandon Bochenski (60)
2003-04 2004-05	41	25	ہ 15	5	.708 .611	136	103	370/800	Travis Zajac (20)	Colby Genoway (31)	Colby Genoway (44)
2004-05	46	29	16	1	.641	164	103	403/1054	Drew Stafford (24)	Travis Zajac (29)	Drew Stafford (48)
2005-00	43	24	14	5	.616	153	116	231/546	Ryan Duncan (31)	T.J. Oshie (35)	Ryan Duncan (57)
2007-08	43	28	11	4	.698	129	80	319/787	Duncan/Oshie/Kozek (18)	T.J. Oshie (27)	T.J. Oshie (45)
2008-09	43	24	15	4	.605	146	118	331/759	Ryan Duncan (20)	C. Genoway & B. Miller (29)	Ryan Duncan (39)
TOTAL 2	2,246	1,272	863	111	.591	9,650	7,921	16,155/36,097			

*NCAA record

NORTH DAKOTA

P/M

9/29

14/28

7/22

9/21

9/21

0/0

1/2

5/10

3/6

2/4

2/4

1/2

2/4

W-L-T

12-12-2

12-12-2

7-9 L

5-0

7-3

6-0

8-4

5-2

6-4

0-6

2-9

P/M

8/16

7/22

14/39

6/12

4/11

8/19

7/14

8/27

5/10

12/24

6/12

12/24

1/2

3/9

0/0

1/2

4/16

22/55

Р

52

20

16

6 11/22

0

26 27 32 59

14 25

5

6

0 0

26 116 139 225 98/221

26 139 155 294 113/265

SV%

.828

.865

L 5-6

т 4-4

L 2-4

w 4-2

W

w

W 7-2

L 3-4

w 11-2

w 9-1

w 5-1

L 3-5

L 6-7

L 4-6

w 5-2

L 2-9

w

W 5-4

L

L 5-9

L

11 49

3 15 18

25 12 30 42

Ρ

16

2

0

0

2 3

25 123 150 276 142/345

25 105 120 225 140/352

GP G A

16 12 28

> 5 10 15

6 5 11

0 0 0

1

0 0

25 38

25 15 19 34

25

21 5 11

23 9 5 14

8

25 5 5 10

25 1 6 7

23 1 1 2

23 0 2

8

17 7 10 17

17 2 60 8 14/34

24 0 0

12

15

20 32

15 19 34

11

11 5

> 0 0

24

14

26 7 10 17

26 4 12 16

26 0

15 5 1 6

26 1 1 2 23/46

9 0 2 2

10

4 0 0 0

26 0

GAA

5.56

4.46

1951-52

24 15

1950-51 Stats GP G A

Ken Johannson

Stan Marek

Bob Krumholz

Bob Johnson

Ted Wilson

John Noah

Ken Wilkie

Bob May

Bob Dorsher

Gaylord Elliot

Carl Morken

UND Totals

Opp Totals

Opp Totals

D7

D8

D14

D15

J4

J5

J8

19

J11

J12

J18

J19

J25

J26

F2

F8

F9

F15

F16

F19

F20

F23

F24

Goaltending

Rudy Lindbeck

Overall: 13-11-1

MCHL: 6-6-0 (4th)

Coach: Cliff "Fido" Purpur

Captain: Ken Johansson

Sioux City Suhawks

Sioux City Suhwaks

D21 U. of Saskatchewan W

D22 U. of Saskatchewan

Michigan Tech*

Michigan Tech*

Michigan State*

Michigan State*

Michigan Tech*

Michigan Tech*

Flin Flon Bombers

Winnipeg Maroons

Winnipeg Maroons

Colorado College*

Colorado College*

Minnesota*

Minnesota*

Minnesota*

Minnesota*

Denver*

Denver*

* MCHL Game

1951-52 Stats

D. "Swede" Lund 25

Roger Goodman 25

Ben Cherski

Ken Purpur

Ken Johnson

Elwood Shell

Wilf Shannon

Bob Krumholz

Bob Dunsworth

Frank Morgan

Ernie Warnock

Dick Burns

Bill Trimble

Ken Wilkie

Ray Huot

John Novak

Dan DiFuria

UND Totals

Opp Totals

Al Finkelstein

Walt Pederson

Michigan*

Michigan*

Winnipeg Blackhawks W

Winnipeg Blackhawks W

UND shutouts: none.

Waldon Jensen

Rudy Lindbeck

George Dickinson 26

Durwood Johnson18

1946- Overall: 7-6-0	47	Dan McKinnon 16 2 1 Ted Wilson 6 2 1
Coach: John Jamieson		Jim Doyle 11 1 2
Captains: None		Cal Marvin 10 0 1
-		Tom Buran 4 0 1
J6 St. Cloud State	L 1-8	Bob Dorsher800Jim Williams300
J18 Fargo Flyers J19 Northwest Ag. Col	W 5-1 I. W 10-1	UND Totals 16 103 62
J20 Fargo Flyers	L 1-2	Opp Totals 16 68 40
F10 Crookston Cath. H		
F12 Northwest Ag. Col		Goaltending GAA SV Bob Murray 4.07 .89
F13 Crookston Cath. HS		Bob Murray 4.07 .89 Al Forman 5.50 .84
F19 Fargo Flyers F22 Fargo Independent	W 3-2 s# L 3-9	UND Totals 4.25 .88
F23 Bottineau Ind.#	W 7-4	Opp Totals 6.44 .84
F28 Grand Forks Legio	n W 4-3 OT	UND shutouts: 1
M1 Grand Forks Legio		
M5 Grand Forks Legio #At Bottineau, N.D., Tourne		1948-49
#rtt bottinedd, N.D., Tourne	incin	Overall: 9-12-1
1946-47 Stats GP G		Coach: Don Norman
Bob Grina 13		Captain: Bob Murray
John Healey 10		D6 Grand Forks Amerks W
Duane Hagness 8 Bob Dorsher 9		D10 Colorado College L
Jim Healey 4		D11 Colorado College L
Bob Hegraness 2	2 4 3/6	D17 U. of Saskatchewan L
Ossie Nord 2		D18 U. of Saskatchewan T D26 Michigan# L
Jim Leigh 2	-	D26 Michigan# L D27 Michigan# L
Bob Peskin 1 Bill Killian 1	2 3 7/14 1 2 1/2	D29 Colorado College W
Jack Donovan 1	1 2 1/2	D30 Colorado College W
Al Hausauer 1	1 2 4/8	J8 Michigan Tech L
Jim Flannery 1	1 2 0/0	J17 Crookston Pirates W J21 Minnesota W
Ray Bostrom 0 Arch Graham 0		J21 Minnesota W
Jack Johnson 1	-	J28 Minnesota L
Bob Mowris 0		J29 Minnesota L
Bob South 0		F5 Winnipeg Army W
Jim Dwyer 0		F11 Michigan L F12 Michigan L
UND Totals 56 Opp Totals 50		F18 Michigan Tech L
Opp lotais 50	51 61 52/125	F19 Michigan Tech W
Goaltending GAA	SV% W-L-T	F25 U. of Manitoba W
	3V 70 VV-L-1	
Bob Grina 3.88	.854	F26 U. of Manitoba L
Bob Grina3.88Gerald Patterson3.80	.854 .887	F26 U. of Manitoba L #Albuquerque, N.M.
Bob Grina 3.88	.854	
Bob Grina3.88Gerald Patterson3.80UND Totals3.85	.854 .887 .870 7-6-0	#Albuquerque, N.M. 1948-49 Stats GP G A Jim Medved 22 19 22
Bob Grina3.88Gerald Patterson3.80UND Totals3.85Opp Totals4.38UND shutouts: none	.854 .887 .870 7-6-0 .822 6-7-0	#Albuquerque, N.M. 1948-49 Stats GP G A Jim Medved 22 19 22 Gordon Christian 20 25 16
Bob Grina 3.88 Gerald Patterson 3.80 UND Totals 3.85 Opp Totals 4.38 UND shutouts: none	.854 .887 .870 7-6-0 .822 6-7-0	#Albuquerque, N.M. 1948-49 Stats GP G A Jim Medved 22 19 22
Bob Grina 3.88 Gerald Patterson 3.80 UND Totals 3.85 Opp Totals 4.38 UND shutouts: none 1947- Overall: 11-5-0	.854 .887 .870 7-6-0 .822 6-7-0	#Albuquerque, N.M. 1948-49 Stats GP G A Jim Medved 22 19 22 Gordon Christian 20 25 16 Bob Krumholz 22 15 7 Bob Grina 22 12 8 Joe Silovich 22 11 5
Bob Grina 3.88 Gerald Patterson 3.80 UND Totals 3.85 Opp Totals 4.38 UND shutouts: none 1947- Overall: 11-5-0 Coach: Don Norman	.854 .887 .870 7-6-0 .822 6-7-0	#Albuquerque, N.M. 1948-49 Stats GP G A Jim Medved 22 19 22 Gordon Christian 20 25 16 Bob Krumholz 22 15 7 Bob Grina 22 12 8 Joe Silovich 22 11 5 George Dickinson 14 9 6
Bob Grina 3.88 Gerald Patterson 3.80 UND Totals 3.85 Opp Totals 4.38 UND shutouts: none 1947- Overall: 11-5-0	.854 .887 .870 7-6-0 .822 6-7-0	#Albuquerque, N.M. 1948-49 Stats GP G A Jim Medved 22 19 22 Gordon Christian 20 25 16 Bob Krumholz 22 12 8 Joe Silovich 22 11 5 George Dickinson 14 9 6 Ted Wilson 20 9 4
Bob Grina 3.88 Gerald Patterson 3.80 UND Totals 3.85 Opp Totals 4.38 UND shutouts: none 1947- Overall: 11-5-0 Coach: Don Norman	.854 .887 .870 7-6-0 .822 6-7-0	#Albuquerque, N.M. 1948-49 Stats GP G A Jim Medved 22 19 22 Gordon Christian 20 25 16 Bob Krumholz 22 15 7 Bob Grina 22 12 8 Joe Silovich 22 11 5 George Dickinson 14 9 6 Ted Wilson 20 9 4 John Noah 22 3 9
Bob Grina 3.88 Gerald Patterson 3.80 UND Totals 3.85 Opp Totals 4.38 UND shutouts: none 1947- Overall: 11-5-0 Coach: Don Norman Captain: Game captains D10 Grand Forks Amer D17 Thief River Falls	.854 .887 .870 7-6-0 .822 6-7-0 48 ks W 8-0 W 6-4	#Albuquerque, N.M. 1948-49 Stats GP G A Jim Medved 22 19 22 Gordon Christian 20 25 16 Bob Krumholz 22 12 8 Joe Silovich 22 11 5 George Dickinson 14 9 6 Ted Wilson 20 9 4
Bob Grina 3.88 Gerald Patterson 3.80 UND Totals 3.85 Opp Totals 4.38 UND shutouts: none 1947- Overall: 11-5-0 Coach: Don Norman Captain: Game captains D10 Grand Forks Amer D17 Thief River Falls D20 Thief River Falls	.854 .887 .870 7-6-0 .822 6-7-0 48 ks W 8-0 W 6-4 L 1-3	#Albuquerque, N.M. 1948-49 Stats GP G A Jim Medved 22 19 22 Gordon Christian 20 25 16 Bob Krumholz 22 15 7 Bob Grina 22 12 8 Joe Silovich 22 11 5 George Dickinson 14 9 6 Ted Wilson 20 9 4 John Noah 22 2 5 Dennis Sullivan 22 2 5 Dan McKinnon 22 1 3
Bob Grina 3.88 Gerald Patterson 3.80 UND Totals 3.85 Opp Totals 4.38 UND shutouts: none 1947- Overall: 11-5-0 Coach: Don Norman Captain: Game captains D10 Grand Forks Amer D17 Thief River Falls D20 Thief River Falls J5 Thief River Falls	.854 .887 .870 7-6-0 .822 6-7-0 48 ks W 8-0 W 6-4 L 1-3 W 7-4	#Albuquerque, N.M. 1948-49 Stats GP G A Jim Medved 22 19 22 Gordon Christian 20 25 16 Bob Krumholz 22 15 7 Bob Grina 22 12 8 Joe Silovich 22 11 5 George Dickinson 14 9 6 Ted Wilson 20 9 4 John Noah 22 2 5 Dennis Sullivan 22 2 5 Dan McKinnon 22 13 3 Cal Marvin 22 0 4
Bob Grina 3.88 Gerald Patterson 3.80 UND Totals 3.85 Opp Totals 4.38 UND shutouts: none 1947- Overall: 11-5-0 Coach: Don Norman Captain: Game captains D10 Grand Forks Amer D17 Thief River Falls D20 Thief River Falls	.854 .887 .870 7-6-0 .822 6-7-0 48 ks W 8-0 W 6-4 L 1-3	#Albuquerque, N.M. 1948-49 Stats GP G A Jim Medved 22 19 22 Gordon Christian 20 25 16 Bob Krumholz 22 15 7 Bob Grina 22 12 8 Joe Silovich 22 11 5 George Dickinson 14 9 6 Ted Wilson 20 9 4 John Noah 22 3 9 Bill Sullivan 21 2 5 Dennis Sullivan 21 2 5 Dan McKinnon 22 1 3 Cal Marvin 22 0 4 Robert Phillips 4 1 0
Bob Grina 3.88 Gerald Patterson 3.80 UND Totals 3.85 Opp Totals 4.38 UND shutouts: none 1947- Overall: 11-5-0 Coach: Don Norman Captain: Game captains D10 Grand Forks Amer D17 Thief River Falls D20 Thief River Falls J5 Thief River Falls J9 Michigan	.854 .887 .870 7-6-0 .822 6-7-0 48 ks W 8-0 W 6-4 L 1-3 W 7-4 W 6-5	#Albuquerque, N.M. 1948-49 Stats GP G A Jim Medved 22 19 22 Gordon Christian 20 25 16 Bob Krumholz 22 15 7 Bob Grina 22 12 8 Joe Silovich 22 11 5 George Dickinson 14 9 6 Ted Wilson 20 9 4 John Noah 22 2 5 Dennis Sullivan 22 2 5 Dan McKinnon 22 13 3 Cal Marvin 22 0 4
Bob Grina 3.88 Gerald Patterson 3.80 UND Totals 3.85 Opp Totals 4.38 UND shutouts: none 1947- - Overall: 11-5-0 Coach: Don Norman Captain: Game captains D10 Grand Forks Amer D17 Thief River Falls D20 Thief River Falls J5 Thief River Falls J9 Michigan J10 Michigan Tech J17 Michigan Tech	.854 .887 .870 7-6-0 .822 6-7-0 48 ks W 8-0 W 6-4 L 1-3 W 7-4 W 6-5 L 2-5 L 2-5 L 6-7 OT W 7-3	#Albuquerque, N.M. 1948-49 Stats GP G A Jim Medved 22 19 22 Gordon Christian 20 25 16 Bob Krumholz 22 15 7 Bob Grina 22 12 8 Joe Silovich 22 11 5 George Dickinson 14 9 6 Ted Wilson 20 9 4 John Noah 22 3 9 Bill Sullivan 22 2 5 Dennis Sullivan 21 2 5 Dan McKinnon 22 1 3 Cal Marvin 22 0 4 Bob Murray 20 0 1
Bob Grina 3.88 Gerald Patterson 3.80 UND Totals 3.85 Opp Totals 4.38 UND shutouts: none 1947- Overall: 11-5-0 Coach: Don Norman Captain: Game captains D10 Grand Forks Amer D17 Thief River Falls D20 Thief River Falls J5 Thief River Falls J9 Michigan J10 Michigan Tech J17 Michigan Tech J17 Michigan Tech J23 Minnesota	.854 .887 .870 7-6-0 .822 6-7-0 48 ks W 8-0 W 6-4 L 1-3 W 7-4 W 6-5 L 2-5 L 6-7 OT W 7-3 W 5-3	#Albuquerque, N.M. 1948-49 Stats GP G A Jim Medved 22 19 22 Gordon Christian 20 25 16 Bob Krumholz 22 15 7 Bob Grina 22 21 8 Joe Silovich 22 11 5 George Dickinson 14 9 6 Ted Wilson 20 9 4 John Noah 22 3 9 Bill Sullivan 22 2 5 Dennis Sullivan 21 2 5 Dan McKinnon 22 1 3 Cal Marvin 22 0 4 Robert Phillips 4 1 0 Bob Murray 20 0 1 UND Totals 22 148 146
Bob Grina 3.88 Gerald Patterson 3.80 UND Totals 3.85 Opp Totals 4.38 UND shutouts: none 1947- Overall: 11-5-0 Coach: Don Norman Captain: Game captains D10 Grand Forks Amer D17 Thief River Falls J20 Thief River Falls J5 Thief River Falls J9 Michigan J10 Michigan Tech J17 Michigan Tech J17 Michigan Tech J13 Minnesota J24 Minnesota	.854 .887 .870 7-6-0 .822 6-7-0 48 ks W 8-0 W 6-4 L 1-3 W 7-4 W 6-5 L 2-5 L 2-5 L 6-7 OT W 7-3	#Albuquerque, N.M. 1948-49 Stats GP G A Jim Medved 22 19 22 Gordon Christian 20 25 16 Bob Krumholz 22 12 7 Bob Grina 22 12 8 Joe Silovich 22 11 5 George Dickinson 14 9 6 Ted Wilson 20 9 4 John Noah 22 2 5 Dennis Sullivan 21 2 5 Dan McKinnon 22 13 3 Cal Marvin 22 0 4 Robert Phillips 4 1 0 Bob Murray 20 0 1 UND Totals 22 148 146
Bob Grina 3.88 Gerald Patterson 3.80 UND Totals 3.85 Opp Totals 4.38 UND shutouts: none 1947- Overall: 11-5-0 Coach: Don Norman Captain: Game captains D10 Grand Forks Amer D17 Thief River Falls J20 Thief River Falls J5 Thief River Falls J9 Michigan J10 Michigan Tech J17 Michigan Tech J13 Minnesota J24 Minnesota	.854 .887 .870 7-6-0 .822 6-7-0 48 ks W 8-0 W 6-4 L 1-3 W 7-4 W 6-5 L 2-5 L 6-7 OT W 7-3 W 5-3 L 4-7 OT	#Albuquerque, N.M. 1948-49 Stats GP G A Jim Medved 22 19 22 Gordon Christian 20 25 16 Bob Krumholz 22 15 7 Bob Grina 22 12 8 Joe Silovich 22 11 5 George Dickinson 14 9 6 Ted Wilson 20 9 4 John Noah 22 3 9 Bill Sullivan 22 2 5 Dennis Sullivan 21 2 5 Dan McKinnon 22 1 3 Cal Marvin 22 0 4 Robert Phillips 4 1 0 Bob Murray 20 0 1 UND Totals 22 109 100 20 Opp Totals 22 148 146 3
Bob Grina 3.88 Gerald Patterson 3.80 UND Totals 3.85 Opp Totals 4.38 UND shutouts: none 1947- - Overall: 11-5-0 Coach: Don Norman Captain: Game captains D10 Grand Forks Amer D17 Thief River Falls D20 Thief River Falls D20 Thief River Falls D3 Michigan D10 Michigan D10 Michigan D10 Michigan Tech J17 Michigan Tech J17 Michigan Tech J17 Michigan Tech J17 Michigan Tech J17 Michigan Tech J13 Minnesota F10 Wichita Flyers F10 Colorado College F13 Colorado College	.854 .887 .870 7-6-0 .822 6-7-0 48 ks W 8-0 W 6-4 L 1-3 W 7-4 W 6-5 L 2-5 L 6-7 OT W 7-3 W 5-3 L 4-7 OT W 13-5 W 8-4 L 3-6	#Albuquerque, N.M. 1948-49 Stats GP G A Jim Medved 22 19 22 Gordon Christian 20 25 16 Bob Krumholz 22 15 7 Bob Grina 22 12 8 Joe Silovich 22 11 5 George Dickinson 14 9 6 Ted Wilson 20 9 4 John Noah 22 3 9 Bill Sullivan 21 2 5 Dennis Sullivan 21 2 5 Dan McKinnon 22 1 3 Gal Marvin 22 0 4 Robert Phillips 4 1 0 Bob Murray 0 0 1 UND Totals 22 109 1000 Opp Totals 22 109 1000 0 0 100 0 Bob Murray 6.80 .81 8 .81 8 .81 Bob Murray 6.80 .81
Bob Grina 3.88 Gerald Patterson 3.80 UND Totals 3.85 Opp Totals 4.38 UND shutouts: none 1947- - Overall: 11-5-0 Coach: Don Norman Captain: Game captains D10 Grand Forks Amer D17 Thief River Falls D20 Thief River Falls J5 Thief River Falls J9 Michigan J10 Michigan Tech J17 Michigan Tech J17 Michigan Tech J23 Minnesota F10 Vichita Flyers F10 Colorado College F13 Colorado College F20 Michigan Tech	.854 .887 .870 7-6-0 .822 6-7-0 48 ks W 8-0 W 6-4 L 1-3 W 7-4 W 6-5 L 2-5 L 6-7 OT W 7-3 W 5-3 L 4-7 OT W 13-5 W 8-4 L 3-6 W 5-4	#Albuquerque, N.M. 1948-49 Stats GP G A Jim Medved 22 19 22 Gordon Christian 20 25 16 Bob Krumholz 22 12 8 Joe Silovich 22 11 5 George Dickinson 14 9 6 Ted Wilson 20 9 4 John Noah 22 3 9 Bill Sullivan 21 2 5 Dennis Sullivan 21 2 5 Dan McKinnon 22 1 3 Gal Marvin 22 0 4 Robert Phillips 4 1 0 Bob Murray 20 0 1 UND Totals 22 109 1002 Opp Totals 22 148 146 Goaltending GAA SV Bob Murray 6.80 .83 8 Ralph Engelstad 4.00 .83 8 UND Totals 6.73 .82
Bob Grina 3.88 Gerald Patterson 3.80 UND Totals 3.85 Opp Totals 4.38 UND shutouts: none 1947- - Overall: 11-5-0 Coach: Don Norman Captain: Game captains D10 Grand Forks Amer D17 Thief River Falls D20 Thief River Falls D20 Thief River Falls D3 Michigan D10 Michigan D10 Michigan D10 Michigan Tech J17 Michigan Tech J17 Michigan Tech J17 Michigan Tech J17 Michigan Tech J17 Michigan Tech J13 Minnesota F10 Wichita Flyers F10 Colorado College F13 Colorado College	.854 .887 .870 7-6-0 .822 6-7-0 48 ks W 8-0 W 6-4 L 1-3 W 7-4 W 6-5 L 2-5 L 6-7 OT W 7-3 W 7-3 W 5-3 L 4-7 OT W 13-5 W 8-4 L 3-6 W 5-4 W 5-2	#Albuquerque, N.M. 1948-49 Stats GP G A Jim Medved 22 19 22 Gordon Christian 20 25 16 Bob Krumholz 22 11 5 George Dickinson 14 9 6 Ted Wilson 20 9 4 John Noah 22 3 9 Bill Sullivan 22 2 5 Dennis Sullivan 21 2 5 Dan McKinnon 22 1 3 Cal Marvin 22 0 4 Robert Phillips 4 1 0 Bob Murray 20 0 1 UND Totals 22 148 146 Opp Totals 22 148 146 Bob Murray 6.80 .87 Ralph Engelstad 4.00 .87 Rudy Lindbeck 4.00 .87 Qpp Totals 6.73 .87 Opp Totals 6.73 .87 Opp Totals 4.95
Bob Grina 3.88 Gerald Patterson 3.80 UND Totals 3.85 Opp Totals 4.38 UND shutouts: none 1947- Coach: Don Norman Captain: Game captains D10 Grand Forks Amer D17 Thief River Falls D20 Thief River Falls J5 Thief River Falls J9 Michigan J10 Michigan Tech J17 Michigan Tech J17 Michigan Tech J17 Michigan Tech J13 Minnesota J24 Minnesota F10 Wichita Flyers F10 Colorado College F13 Colorado College F20 Michigan Tech F21 Michigan Tech	.854 .877 .870 .822 6-7-0 48 ks W 8-0 W 6-4 L 1-3 W 7-4 W 6-5 L 2-5 L 6-7 OT W 7-3 W 5-3 L 4-7 OT W 13-5 W 8-4 L 3-6 W 5-2 e W 17-8	#Albuquerque, N.M. 1948-49 Stats GP G A Jim Medved 22 19 22 Gordon Christian 20 25 16 Bob Krumholz 22 12 8 Joe Silovich 22 11 5 George Dickinson 14 9 6 Ted Wilson 20 9 4 John Noah 22 3 9 Bill Sullivan 21 2 5 Dennis Sullivan 21 2 5 Dan McKinnon 22 1 3 Gal Marvin 22 0 4 Robert Phillips 4 1 0 Bob Murray 20 0 1 UND Totals 22 109 1002 Opp Totals 22 148 146 Goaltending GAA SV Bob Murray 6.80 .83 8 Ralph Engelstad 4.00 .83 8 UND Totals 6.73 .82
Bob Grina 3.88 Gerald Patterson 3.80 UND Totals 3.85 Opp Totals 4.38 UND shutouts: none 1947- - Overall: 11-5-0 Coach: Don Norman Captain: Game captains D10 Grand Forks Amer D17 Thief River Falls D20 Thief River Falls D20 Thief River Falls D20 Thief River Falls D3 Michigan D10 Michigan D10 Michigan D10 Michigan Tech J17 Michigan Tech J17 Michigan Tech J17 Michigan Tech J13 Minnesota F10 Wichita Flyers F10 Colorado College F13 Colorado College F13 Colorado College F13 Colorado College F20 Michigan Tech F21 Michigan Tech F21 Michigan Tech F27 North Dakota Stat	.854 .870 7-6-0 .822 6-7-0 48 ks W 8-0 W 6-4 L 1-3 W 7-4 W 6-5 L 2-5 L 6-7 OT W 7-3 W 5-3 L 4-7 OT W 13-5 W 8-4 L 3-6 W 5-4 W 5-2 e W 17-8 A P P/M	#Albuquerque, N.M. 1948-49 Stats GP G A Jim Medved 22 19 22 Gordon Christian 20 25 16 Bob Krumholz 22 15 7 Bob Grina 22 12 8 Joe Silovich 22 11 5 George Dickinson 14 9 6 Ted Wilson 20 9 4 John Noah 22 3 9 Bill Sullivan 22 2 5 Dennis Sullivan 21 2 0 A Robert Phillips 4 1 0 Bob Murray 20 0 1 UND Totals 22 109 100 Opp Totals 22 148 146 Bob Murray 6.80 .87 Ralph Engelstad 4.00 .83 Rudy Lindbeck 4.00 .83 UND Totals 6.73 .84 UND Totals 6.73 .84 UND Totals 6.73
Bob Grina 3.88 Gerald Patterson 3.80 UND Totals 3.85 Opp Totals 4.38 UND shutouts: none 1947 Overall: 11-5-0 Coach: Don Norman Captain: Game captains D10 Grand Forks Amer D17 Thief River Falls D20 Thief River Falls D20 Thief River Falls J5 Thief River Falls J9 Michigan J16 Michigan Tech J17 Michigan Tech J17 Michigan Tech J23 Minnesota F10 Wichita Flyers F10 Colorado College F13 Colorado College F13 Colorado College F13 Colorado College F13 Colorado College F13 Colorado College F13 Colorado College F20 Michigan Tech F21 Michigan Tech F21 Michigan Tech F27 North Dakota Stat	.854 .877 .870 7-6-0 .822 6-7-0 48 ks W 8-0 W 6-4 L 1-3 W 7-4 W 6-5 L 2-5 L 6-7 OT W 7-3 W 5-3 L 4-7 OT W 13-5 W 8-4 L 3-6 W 5-4 W 5-2 ks 8-4 W 5-2 ks 8-4 W 5-2 ks 8-4 ks 7-4 ks 8-5 ks 9-5 ks 9-7 ks 9-	#Albuquerque, N.M. 1948-49 Stats GP G A Jim Medved 22 19 22 Gordon Christian 20 25 16 Bob Krumholz 22 11 5 George Dickinson 14 9 6 Ted Wilson 20 9 4 John Noah 22 3 9 Bill Sullivan 22 2 5 Dennis Sullivan 21 2 5 Dan McKinnon 22 1 3 Cal Marvin 22 0 4 Robert Phillips 4 1 0 Bob Murray 20 0 1 UND Totals 22 148 146 Opp Totals 22 148 146 Bob Murray 6.80 .87 Ralph Engelstad 4.00 .87 Rudy Lindbeck 4.00 .87 Qpp Totals 6.73 .87 Opp Totals 6.73 .87 Opp Totals 4.95
Bob Grina 3.88 Gerald Patterson 3.80 UND Totals 3.85 Opp Totals 4.38 UND shutouts: none 1947- - Overall: 11-5-0 Coach: Don Norman Captain: Game captains D10 Grand Forks Amer D17 Thief River Falls D20 Thief River Falls D20 Thief River Falls D20 Thief River Falls D3 Michigan D10 Michigan D10 Michigan D10 Michigan Tech J17 Michigan Tech J17 Michigan Tech J17 Michigan Tech J13 Minnesota F10 Wichita Flyers F10 Colorado College F13 Colorado College F13 Colorado College F13 Colorado College F20 Michigan Tech F21 Michigan Tech F21 Michigan Tech F27 North Dakota Stat	.854 .887 .870 7-6-0 .822 6-7-0 48 ks W 8-0 W 6-4 L 1-3 W 7-4 W 6-5 L 2-5 L 6-7 OT W 7-3 W 5-3 L 4-7 OT W 13-5 W 8-4 L 3-6 W 5-4 W 5-2 e W 17-8 A P P/M 6 24 2/4 12 24 6/12	#Albuquerque, N.M. 1948-49 Stats GP G A Jim Medved 22 19 22 Gordon Christian 20 25 16 Bob Krumholz 22 15 7 Bob Grina 22 12 8 Joe Silovich 22 11 5 George Dickinson 14 9 6 Ted Wilson 20 9 4 John Noah 22 2 5 Dennis Sullivan 21 2 5 Dan McKinnon 22 13 3 Cal Marvin 22 0 4 Robert Phillips 4 1 0 Bob Murray 20 0 1 UND Totals 22 109 100 Opp Totals 22 148 146 20 145 Bob Murray 6.80 .88 8 8 8 90 100 Opp Totals 22 148 146 20 20 14 20 146
Bob Grina 3.88 Gerald Patterson 3.80 UND Totals 3.85 Opp Totals 4.38 UND shutouts: none 1947-4 1947-4 Overall: 11-5-0 Coach: Don Norman Captain: Game captains D10 Grand Forks Amer D17 Thief River Falls J2 J20 Thief River Falls J3 J10 Michigan J10 J10 Michigan Tech J17 J23 Minnesota J24 Minnesota F10 Colorado College F13 Colorado College F21 Michigan Tech F27 North Dakota State Statis GP G Bill Sullivan 16 18 Gordon Christian 15 12 Jim Medved 16 14	.854 .887 .870 7-6-0 .822 6-7-0 48 ks W 8-0 W 6-4 L 1-3 W 7-4 W 6-5 L 2-5 L 6-7 OT W 7-3 W 5-3 L 4-7 OT W 13-5 W 8-4 L 3-6 W 5-4 W 5-4 W 5-4 W 5-2 e W 17-8 A P P/M 6 24 2/4 12 24 6/12 9 23 3/6 6 20 4/8	#Albuquerque, N.M. 1948-49 Stats GP G A Jim Medved 22 19 22 Gordon Christian 20 25 16 Bob Krumholz 22 15 7 Bob Grina 22 12 8 Joe Silovich 22 11 5 George Dickinson 14 9 6 Ted Wilson 20 9 4 John Noah 22 3 9 Bill Sullivan 21 2 5 Dennis Sullivan 21 2 5 Dennis Sullivan 21 2 5 Dan McKinnon 22 0 4 Robert Phillips 4 10 0 Bob Murray 20 0 1 UND Totals 22 148 146 Goaltending GAA SV Bob Murray 6.80 .87 Ralph Engelstad 4.00 .87 Rudy Lindbeck 4.00 .87 Opp Totals
Bob Grina 3.88 Gerald Patterson 3.80 UND Totals 3.85 Opp Totals 4.38 UND shutouts: none 1947 Overall: 11-5-0 Coach: Don Norman Captain: Game captains D10 Grand Forks Amer D17 Thief River Falls D20 Thief River Falls D20 Thief River Falls J5 Thief River Falls J9 Michigan J10 Michigan J10 Michigan Tech J17 Michigan Tech J17 Michigan Tech J17 Michigan Tech J13 Minnesota F10 Wichita Flyers F10 Colorado College F13 Colorado College F20 Michigan Tech F21 Michig	.854 .877 .870 7-6-0 .822 6-7-0 48 ks W 8-0 W 6-4 L 1-3 W 7-4 W 6-5 L 2-5 L 6-7 OT W 7-3 W 5-3 L 4-7 OT W 13-5 W 8-4 L 3-6 W 5-4 W 5-2 e W 17-8 A P P/M 6 24 2/4 12 24 6/12 9 23 3/6 6 20 4/8 3 16 3/6	#Albuquerque, N.M. 1948-49 Stats GP G A Jim Medved 22 19 22 Gordon Christian 20 25 16 Bob Krumholz 22 11 5 George Dickinson 14 9 6 Ted Wilson 20 9 4 John Noah 22 3 9 Bill Sullivan 21 2 5 Dennis Sullivan 21 2 5 Dan McKinnon 22 1 3 Gal Marvin 22 0 4 Robert Phillips 4 1 0 Bob Murray 0 0 1 UND Totals 2109 1002 Opp Totals 22 109 1002 007 008 88 NUND Muntay 6.80 .87 84 84 84 84 84 Muray 6.80 .87 84 95 .86 94 .84 Muntay 6.67.3 .82 000
Bob Grina 3.88 Gerald Patterson 3.80 UND Totals 3.85 Opp Totals 4.38 UND shutouts: none 1947- - Overall: 11-5-0 Coach: Don Norman Captain: Game captains D10 Grand Forks Amer D17 Thief River Falls D20 Thief River Falls D20 Thief River Falls J5 Thief River Falls J9 Michigan J10 Michigan J10 Michigan Tech J17 Michigan Tech J17 Michigan Tech J13 Minnesota F10 Wichita Flyers F10 Colorado College F20 Michigan Tech F21 Michigan Tech F22 North Dakota Stat Gordon Christian 15 12 Jim Medved 16 14 "Prince" Johnson 16 13 "Buzz" Johnson 15 8	.854 .887 .870 7-6-0 .822 6-7-0 48 ks W 8-0 W 6-4 L 1-3 W 7-4 W 6-5 L 2-5 L 6-7 OT W 7-3 W 5-3 L 4-7 OT W 7-3 W 5-3 L 4-7 OT W 13-5 W 8-4 L 3-6 W 5-4 W 5-2 e W 17-8 A P P/M 6 24 2/4 12 24 6/12 9 23 3/6 6 20 4/8 3 16 3/6 8 16 4/8	#Albuquerque, N.M. 1948-49 Stats GP G A Jim Medved 22 19 22 Gordon Christian 20 25 16 Bob Krumholz 22 15 7 Bob Grina 22 12 8 Joe Silovich 22 11 5 George Dickinson 14 9 6 Ted Wilson 20 9 4 John Noah 22 2 5 Dennis Sullivan 21 2 5 Dan McKinnon 22 13 3 Cal Marvin 22 0 4 Robert Phillips 4 1 0 Bob Murray 20 0 1 UND Totals 22 109 100 Opp Totals 22 148 146 20 145 Bob Murray 6.80 .87 88 88 810 87 Bob Murray 6.80 .87 86 95 86 UND Totals 6.73 .87
Bob Grina 3.88 Gerald Patterson 3.80 UND Totals 3.85 Opp Totals 4.38 UND shutouts: none 1947 Overall: 11-5-0 Coach: Don Norman Captain: Game captains D10 Grand Forks Amer D17 Thief River Falls D20 Thief River Falls D20 Thief River Falls J5 Thief River Falls J9 Michigan J10 Michigan J10 Michigan Tech J17 Michigan Tech J17 Michigan Tech J17 Michigan Tech J13 Minnesota F10 Wichita Flyers F10 Colorado College F13 Colorado College F20 Michigan Tech F21 Michig	.854 .887 .870 7-6-0 .822 6-7-0 48 ks W 8-0 W 6-4 L 1-3 W 7-4 W 6-5 L 2-5 L 6-7 OT W 7-3 W 5-3 L 4-7 OT W 13-5 W 8-4 L 3-6 W 5-4 W 5-2 e W 17-8 A P P/M 6 24 2/4 12 24 6/12 9 23 3/6 6 20 4/8 3 16 3/6 8 16 4/8 6 14 3/6	#Albuquerque, N.M. 1948-49 Stats GP G A Jim Medved 22 19 22 Gordon Christian 20 25 16 Bob Krumholz 22 15 7 Bob Grina 22 12 8 Joe Silovich 22 11 5 George Dickinson 14 9 6 Ted Wilson 20 9 4 John Noah 22 3 9 Bill Sullivan 22 2 5 Dennis Sullivan 21 2 5 Dan McKinnon 22 1 3 Cal Marvin 22 0 1 UND Totals 22 109 100 Opp Totals 22 148 146 Bob Murray 6.80 .87 Ralph Engelstad 4.00 .83 Rudy Lindbeck 4.00 .84 UND Totals 6.73 .86 UND Shutouts: none 1949-50 15-6-2
Bob Grina 3.88 Gerald Patterson 3.80 Gerald Patterson 3.80 UND Totals 3.85 Opp Totals 4.38 UND shutouts: none 1947-4 1947-4 Overall: 11-5-0 Coach: Don Norman Captain: Game captains D10 Grand Forks Amer D17 Thief River Falls D20 Thief River Falls J20 Thief River Falls J20 Thief River Falls J9 Michigan J10 Michigan Tech J17 Michigan Tech J17 Michigan Tech J23 Minnesota F10 Colorado College F13 Colorado College F13 Colorado College F27 North Dakota Stat F27 North Dakota Stat GBill Sullivan 16 Bill Sullivan 16 18 Gordon Christian 15 12 Jim Medved 16 14 "Prince" Johnson 16 13 "Buzz" Johnson 15 8 Wes Cole 16 8	.854 .887 .870 7-6-0 .822 6-7-0 48 ks W 8-0 W 6-4 L 1-3 W 7-4 W 6-5 L 2-5 L 6-7 OT W 7-3 W 5-3 L 4-7 OT W 13-5 W 8-4 L 3-6 W 5-4 W 5-4 W 5-2 k 7-4 W 5-2 k 7-4 W 17-8 k P P/M 6 24 2/4 12 24 6/12 9 23 3/6 6 20 4/8 3 16 3/6 8 16 4/8 6 14 3/6 8 16 3/8 9 25 18/39	#Albuquerque, N.M. 1948-49 Stats GP G A Jim Medved 22 19 22 Gordon Christian 20 25 16 Bob Krumholz 22 15 7 Bob Grina 22 12 8 Joe Silovich 22 11 5 George Dickinson 14 9 6 Ted Wilson 20 9 4 John Noah 22 3 9 Bill Sullivan 21 2 5 Dennis Sullivan 21 2 5 Dennis Sullivan 21 2 5 Dennis Sullivan 22 2 5 Dennis Sullivan 22 0 4 Robert Phillips 4 10 0 Bob Murray 20 0 1 UND Totals 22 148 146 Goaltending GAA SV 88 Ralph Engelstad 4.00 .83 82 Rudy Lindbeck 4.00 .83

D23 Grand Forks Amerks W

2/4

W 6-4

4-4

5-3

1 3 3/6 1 3 0/0 2 3 1/2 1 1 1/2 1 1 1/2 0 0 1/2 0 0 2/4 62 165 53/109 40 108 46/95 SV% W-L-T .894 .840 .888 11-5-0 .844 5-11-0 5-11-0	D29MichiganL4-8D30MichiganL0-6J6MinnesotaW7-3J7Minnesota##W6-5J13MinnesotaW3-2J14MinnesotaW8-5J20Winnipeg BlackhawksW8-5J21Winnipeg BlackhawksW8-5J21Winnipeg BlackhawksW4-2F1DenverW18-3F3Colorado CollegeL5-8F4Colorado CollegeT3-3F10Michigan StateW14-1F11Michigan TechW5-3F25St. John's UniversityW11-2M3Brandon Wheat KingsL5-7M4Brandon Wheat KingsL3-7# Warroad, Minn., rink dedication## Rochester, Minn.
ks W 5-2 L 4-12 L 4-12 n I 3-12 n T 3-3 L 1-8 L 4-11 W 5-3 W 6-3 L 3-6 W 12-4 W 4-3 OT W 6-4 L 5-12 L 6-7 W 10-3 L 7-14 L 4-10 L 2-5 W 6-5 W 7-4 L 2-4	1949-50 StatsGPGAPP/MM. "Prince" Johnson2335155011/22R. "Buzz" Johnson2327235019/43Gordon Christian232515408/16Jim Medved231219314/8Bob Krumholz231214268/16John Noah23920292/4Joe Silovich2382103/16Paul McKinnon2245915/30Dan McKinnon2344815/33Ted Wilson174253/6Gal Marvin230553/6Bill Sullivan193140/0Bob Murray110001/2Ralph Engelstad129912/2510Opp Totals23959515/2512/25UND Totals4.1787/715-67
A P P/M 22 41 8/16 16 41 9/18 7 22 4/8 8 20 5/10 5 16 15/38 6 15 3/6 4 13 2/4 9 12 5/10 5 7 0/0 5 7 0/0 3 4 7/14 4 4 12/24 0 1 0/0 1 1 0/0 1 1 0/0 1 1 0/0 1 1 0/0 1 209 73/154 146 294 77/154 SV% W-L-T 8.19	Opp Totals 6.39 .810 6-15-2 UND shutouts: none 1950-51 Overall: 12-12-2 Coach: Cliff"Fido" Purpur Captains: Bob Krumholz, Bob May D8 Brandon College W 5-1 D9 Brandon College W 5-4 D11 Winnipeg Canadians W 6-3 D12 Winnipeg Canadians L 5-7 D15 Winnipeg Blackhawks W 4-2 D16 Winnipeg Blackhawks W 5-1 D19 Grand Forks Amerks T 8-8 J1 Harvard L 2-5 J2 Harvard W 5-3 J4 Michigan State W 5-4 J5 Michigan State W 7-3 J10 Grand Forks Amerks L 2-7
.871 .895 .826 9-12-1 .862 12-9-1 50 50 N W 8-3 n L 3-4 W 6-4	J19Michigan TechW5-2J20Michigan TechW5-4J29Grand Forks Amerks#W5-4J29Grand Forks Amerks#W8-4F3MinnesotaL2-7F9Grand Forks AmerksL3-10F15Grand Forks Amerks#L3-10F17Thief River FallsL3-6F19Colorado CollegeL3-10F20Colorado CollegeL3-7F23MichiganL4-11F24MichiganL4-12M2MinnesotaL2-5M3MinneaotaL2-3# Devil Lake NDDHermiter

Paul McKinno Joe Silovich Bob Krumhol	
NORTH DAKOTA	

12 3 2 5 # Devils Lake, N.D.

149

A

YEAR-BY-YEAR RESULTS

Goaltending Al Finkelstein Rudy Lindbeck UND Totals	GAA 4.25 3.00 4.20	SV% .868 .927 .870	W-L-T			
Opp Totals UND shutouts: Fi	5.04 nkelstein	.846 2.	11-13-1			
1952-53 Overall: 15-5-0 MCHL: 11-5-0 (3rd) Coach: Cliff "Fido" Purpur Captain: Ken Johansson						
D19U. of SaskD20U. of SaskD26MichiganD27MichiganD28U. of TorooD1MichiganJ2MichiganJ3Denver*J9Denver*J15MichiganJ29MinnesotaJ30MinnesotaF5MinnesotaF10Colorado (F11Colorado (F12Michigan*F20Michigan*	atchewar State* State* State* ito Tech* Tech* ech* ech* ech* * * * * * *	 W W W W W W W W U L L L L W 1 	8-2 6-3 5-4 5-4 OT 7-1 6-3 0-0 7-2 4-3 2-1 5-4 OT 6-5 OT 7-5 2-5 0-3 1-3 1-3 1-3 1-3 1-3 3-5 3-8			
1952-53 Stats Ben Cherski Ken Johannson Ken Purpur Ray Huot Wilf Shannon Elwood Shell Swede Lund John Novak Bob Dunsoworth Walt Pederson Roger Goodman Ken Wilkie Ernie Warnock Marcel Beaulieu Gaylord Elliott Al Finkelstein UND Totals Opp Totals	14 0 20 3 18 2 14 4 14 5 7 0 20 0	A P 14 44 23 38 21 31 11 25 15 23 14 18 16 25 12 15 9 11 5 5 4 7 2 4 1 5 0 5 0 0 0 0 147 256 65 133				
Goaltending Al Finkelstein Opp Totals UND shutouts: Fi	GAA 3.40 5.45 nkelstein	SV% .884 .846 1	W-L-T 15-5-0 5-15-0			
1953-54 Overall: 14-12-1 WIHL: 9-6-1 (3rd) Coach: Cliff "Fido" Purpur Captain: None						
N28St. BonifatN29St. BonifatD3WinnipegD4WinnipegD11UND FreshD14Ft. FrancesD15Ft. FrancesD18Michigan*D25Denver*D26Denver*D29Ft. FrancesD30Ft. FrancesJ7MinnesotaJ8Minnesota	ee Barons Barons Imen! S S	L W U W W W U L L T L	5-6 7-6 6-1 3-5 8-7 2-3 2-1 0-3 5-3 9-5 7-2 4-6 5-6 2-2 OT 0-5			

120	Mishiwaw 7	Fa ala i				7.0
J29 F4	Michigan Minnesota		ç	N L		7-0 3-5
F4	Minnesota			L		2-8
F11	St. Bonifad			Ň		8-6
F12	St. Bonifac	e		L		3-8
F18	Colorado C			L		3-5
F19	Colorado C			L		1-2
M4	Michigan S			N		6-5 1 2 OT
M5 * W/L	Michigan S IL Game	tate		L		1-2 OT
	aame was p	art of	sens	on ti	cket	nlan
	vas counted					,
1953	-54 Stats	GP	G	Α	Ρ	P/M
	Cherski	27	40	16	56	9/26
	Purpur	27	21	31	52	7/14
Ray H	luot Geatz	27 27	1 12	26 7	36 19	12/24
	Wade	27	12	11	19	6/12 2/4
Bill B		27	10	7	17	10/23
	od Shell	25	4	9	13	10/28
Bob [Dunswonth	27	5	7	12	5/10
	Warnock	27	6	4	10	1/2
	Pederson	27	3	2	5	2/4
	el Beaulieu	19	1	3	4	3/6
	Running	27	0	3	3	9/18
	Novak ryduck	10 14	0 1	3 1	3 2	6/12 1/2
	rimble	7	1	0	2	0/0
	illiams	2	0	õ	0	1/2
	r Goodman	27	1	9	10	3/6
Spike	Schultz	27	0	0	0	0/0
UND	Totals			139		87/193
Opp ⁻	Totals	27	102	116	218	124/283
		_		~	•	
	tending Schultz		\A 54	SV .89		W-L-T
	e schultz Derrett		54 00	.8. .8.		
	Totals		78	.8		14-12-1
	Totals		56	.80		12-14-1
		hultz	<u>z</u> 4.			
UND shutouts: Schultz 4.						
	1	954	1-5	5		
Over	-	954	1-5	5		
	all: 14-13-1 • 9-12-1 (6th		1 -5	5		
WIHI	all: 14-13-1	 ו)		5		
WIHI Coac	all: 14-13-1 .: 9-12-1 (6th	 ו)		5		
WIHI Coac Capt	all: 14-13-1 .: 9-12-1 (6th h: Cliff "Fido ain: None	ר) Purן "	our	-		
WIHI Coac Capt N26	all: 14-13-1 .: 9-12-1 (6tł h: Cliff "Fido ain: None Minnesota	ר) Puri "Puri	our uth	v		11-0
WIHI Coac Capt N26 N27	all: 14-13-1 : 9-12-1 (6th h: Cliff "Fido ain: None Minnesota Minnesota	י) Purr" Purr" Purr ח-Dul	our uth uth	N N	1	8-2
WIHI Coac Capt N26 N27 D3	all: 14-13-1 : 9-12-1 (6tł h: Cliff "Fido ain: None Minnesota Minnesota Michigan S	n) "Purj n-Dul n- Dul tate*	our uth uth	M M L	/	8-2 2-6
WIHI Coac Capt N26 N27 D3 D4	all: 14-13-1 : 9-12-1 (6tł h: Cliff "Fido ain: None Minnesota Minnesota Michigan S Michigan S	n) "Purj n-Dul n- Dul tate*	our uth uth	M M L W	I /	8-2 2-6 4-3
WIHI Coac Capt N26 N27 D3	all: 14-13-1 : 9-12-1 (6tł h: Cliff "Fido ain: None Minnesota Minnesota Michigan S	n) "Purj n-Dul n- Dul tate*	our uth uth	M M L	/	8-2 2-6
WIHI Coac Capt N26 N27 D3 D4 D13	all: 14-13-1 : 9-12-1 (6th h: Cliff "Fido ain: None Minnesota Minnesota Michigan S Michigan S Denver*	n) "Purp a-Dul a-Dul tate* tate*	our uth uth	N N L N L		8-2 2-6 4-3 4-8
WIHI Coac Capt N26 N27 D3 D4 D13 D14	all: 14-13-1 :: 9-12-1 (6tł h: Cliff "Fido ain: None Minnesota Michigan S Michigan S Denver* Denver*	n) "Purp a-Dul a-Dul tate* tate*	our uth uth	- N L N L N L		8-2 2-6 4-3 4-8 4-3
WIHI Coac Capt N26 N27 D3 D4 D13 D14 D17 D18 D29	all: 14-13-1 :: 9-12-1 (6tł h: Cliff "Fido ain: None Minnesota Michigan S Denver* St. Bonifac St. Bonifac Minnesota	n) "Purp n-Dul tate* tate* tate*	our uth uth	N N L N L N N L N	/ / /	8-2 2-6 4-3 4-8 4-3 4-3 5-6 15-2
WIHI Coac Capt N26 N27 D3 D4 D13 D14 D17 D18 D29 D30	all: 14-13-1 :: 9-12-1 (6tł h: Cliff "Fido ain: None Minnesota Michigan S Michigan S Denver* Denver* St. Bonifac St. Bonifac Minnesota Minnesota	n) n-Dul n-Dul tate* tate* ce ce ce ce ce ce ce ce	our uth uth	W W U U W W W W W W W W W	/ / / / /	 8-2 2-6 4-3 4-8 4-3 4-3 5-6 15-2 9-2
WIHI Coac Capt N26 N27 D3 D4 D13 D14 D17 D18 D29 D30 J7	all: 14-13-1 :: 9-12-1 (6tł h: Cliff "Fido ain: None Minnesota Michigan S Denver* Denver* St. Bonifac St. Bonifac Minnesota Minnesota	n) n-Dul n-Dul tate* tate* ce ce ce ce ce ce ce ce ce ce ce ce ce ce ce ce ce ce ce ce ce ce ce ce ce ce ce ce ce ce ce ce ce ce ce ce ce ce ce ce ce ce ce ce ce ce ce ce ce ce ce ce ce ce ce ce ce ce ce ce ce ce ce ce ce ce ce ce ce ce ce ce ce ce ce ce ce ce ce ce ce ce ce ce ce ce ce ce ce ce ce ce ce ce ce ce ce ce ce ce ce ce ce ce ce ce ce ce ce ce ce ce ce ce ce ce ce ce ce ce ce ce ce ce ce ce ce ce ce ce ce ce ce ce ce ce ce ce ce ce ce ce ce ce ce ce ce ce ce ce ce ce ce ce ce ce ce ce ce ce ce ce ce ce ce ce ce ce ce ce ce ce ce ce ce ce ce ce ce ce ce ce ce ce ce ce ce ce ce ce ce ce ce ce ce ce ce ce ce ce ce ce ce ce ce ce ce ce ce ce ce ce ce ce ce ce ce ce ce ce ce ce ce ce ce ce ce ce ce ce ce ce ce ce ce ce ce ce ce ce ce ce ce ce ce ce ce ce ce ce ce ce ce ce ce ce ce ce ce ce ce ce ce ce ce ce ce ce ce ce ce ce ce ce ce ce ce ce ce ce ce ce ce ce ce ce ce ce ce ce ce ce ce ce ce ce ce ce ce ce ce ce ce ce ce ce ce ce ce ce ce ce ce ce ce ce ce ce ce ce ce ce ce ce ce ce ce ce ce ce ce ce ce ce c	our uth uth	W W L W W W W W W W W W W		8-2 2-6 4-3 4-8 4-3 4-3 5-6 15-2 9-2 6-4
WIHI Coac Capt N26 N27 D3 D4 D13 D14 D17 D18 D29 D30 J7 J8	all: 14-13-1 : 9-12-1 (6tł h: Cliff "Fido ain: None Minnesota Michigan S Michigan S Denver* St. Bonifac Minnesota Minnesota Minnesota Minnesota Minnesota	n) n-Dul n-Dul tate* tate* tate* ce ce ce ce ce ce ce ce ce ce ce ce ce ce ce ce ce ce ce ce ce ce ce ce ce ce ce ce ce ce ce ce ce ce ce ce ce ce ce ce ce ce ce ce ce ce ce ce ce ce ce ce ce ce ce ce ce ce ce ce ce ce ce ce ce ce ce ce ce ce ce ce ce ce ce ce ce ce ce ce ce ce ce ce ce ce ce ce ce ce ce ce ce ce ce ce ce ce ce ce ce ce ce ce ce ce ce ce ce ce ce ce ce ce ce ce ce ce ce ce ce ce ce ce ce ce ce ce ce ce ce ce ce ce ce ce ce ce ce ce ce ce ce ce ce ce ce ce ce ce ce ce ce ce ce ce ce ce ce ce ce ce ce ce ce ce ce ce ce ce ce ce ce ce ce ce ce ce ce ce ce ce ce ce ce ce ce ce ce ce ce ce ce ce ce ce ce ce ce ce ce ce ce ce ce ce ce ce ce ce ce ce ce ce ce ce ce ce ce ce ce ce ce ce ce ce ce ce ce ce ce ce ce ce ce ce ce ce ce ce ce ce ce ce ce ce ce ce ce ce ce ce ce ce ce ce ce ce ce ce ce ce ce ce ce ce ce ce ce ce ce ce ce ce ce ce ce ce ce ce ce ce ce ce ce ce ce ce ce ce ce ce ce ce ce ce ce ce ce ce ce ce ce ce ce ce ce ce ce ce ce ce ce ce ce ce ce ce ce ce ce ce ce ce ce ce ce ce ce ce ce ce ce	our uth uth	W W U W W W W W W W W W W		8-2 2-6 4-3 4-8 4-3 4-3 5-6 15-2 9-2 6-4 5-3
WIHI Coac Capt N26 N27 D3 D4 D13 D14 D17 D18 D29 D30 J7	all: 14-13-1 : 9-12-1 (6tł h: Cliff "Fido ain: None Minnesota Michigan S Michigan S Denver* St. Bonifac Minnesota Minnesota Minnesota Minnesota Minnesota Minnesota Minnesota	n) n-Dul n-Dul n-Dul tate* tate* ce ce ce ce ce ce ce ce ce ce ce ce ce ce ce ce ce ce ce ce ce ce ce ce ce ce ce ce ce ce ce ce ce ce ce ce ce ce ce ce ce ce ce ce ce ce ce ce ce ce ce ce ce ce ce ce ce ce ce ce ce ce ce ce ce ce ce ce ce ce ce ce ce ce ce ce ce ce ce ce ce ce ce ce ce ce ce ce ce ce ce ce ce ce ce ce ce ce ce ce ce ce ce ce ce ce ce ce ce ce ce ce ce ce ce ce ce ce ce ce ce ce ce ce ce ce ce ce ce ce ce ce ce ce ce ce ce ce ce ce ce ce ce ce ce ce ce ce ce ce ce ce ce ce ce ce ce ce ce ce ce ce ce ce ce ce ce ce ce ce ce ce ce ce ce ce ce ce ce ce ce ce ce ce ce ce ce ce ce ce ce ce ce ce ce ce ce ce ce ce ce ce ce ce ce ce ce ce ce ce ce ce ce ce ce ce ce ce ce ce ce ce ce ce ce ce ce ce ce ce ce ce ce ce ce ce ce ce ce ce ce ce ce ce ce ce ce ce ce ce ce ce ce ce ce ce ce ce ce ce ce ce ce ce ce ce ce ce ce ce ce ce ce ce ce ce ce ce ce ce ce ce ce ce ce ce ce ce ce ce ce ce ce ce ce ce ce ce ce ce ce ce ce ce ce ce ce ce ce ce ce ce ce ce ce ce ce ce ce ce ce ce ce ce ce ce ce ce ce ce ce ce ce ce	our uth uth ith	W W L W W W W W W W W W W	 	8-2 2-6 4-3 4-8 4-3 4-3 5-6 15-2 9-2 6-4
WIHI Coac Capt N26 N27 D3 D4 D13 D14 D17 D18 D29 D30 J7 J8 J14	all: 14-13-1 : 9-12-1 (6tł h: Cliff "Fido ain: None Minnesota Michigan S Michigan S Denver* St. Bonifac Minnesota Minnesota Minnesota Minnesota Minnesota	n) i-Dul i-Dul itate* itate* itate* itate* itate* itate* itate* itate* itate* itate*	our uth uth ith	W W U U W W W W W W W W W W	 	8-2 2-6 4-3 4-8 4-3 5-6 15-2 9-2 6-4 5-3 3-1
WIHI Coac Capt N26 N27 D3 D4 D13 D14 D17 D18 D29 D30 J7 J8 J14 J15	all: 14-13-1 :: 9-12-1 (6tł h: Cliff "Fido ain: None Minnesota Michigan S Denver* St. Bonifac Minnesota Minnesota Minnesota Minnesota Minnesota Minnesota Minnesota Minnesota	n) n-Dul n-Dul tate* tate* Ce Ce Ce Ce Ce Ce Ce Ce Ce Ce Ce Ce Ce Ce Ce Ce Ce Ce Ce Ce Ce Ce Ce Ce Ce Ce Ce Ce Ce Ce Ce Ce Ce Ce Ce Ce Ce Ce Ce Ce Ce Ce Ce Ce Ce Ce Ce Ce Ce Ce Ce Ce Ce Ce Ce Ce Ce Ce Ce Ce Ce Ce Ce Ce Ce Ce Ce Ce Ce Ce Ce Ce Ce Ce Ce Ce Ce Ce Ce Ce Ce Ce Ce Ce Ce Ce Ce Ce Ce Ce Ce Ce Ce Ce Ce Ce Ce Ce Ce Ce Ce Ce Ce Ce Ce Ce Ce Ce Ce Ce Ce Ce Ce Ce Ce Ce Ce Ce Ce Ce Ce Ce Ce Ce Ce Ce Ce Ce Ce Ce Ce Ce Ce Ce Ce Ce Ce Ce Ce Ce Ce Ce Ce Ce Ce Ce Ce Ce Ce Ce Ce Ce Ce Ce Ce Ce Ce Ce Ce Ce Ce Ce Ce Ce Ce Ce Ce Ce Ce Ce Ce Ce Ce Ce Ce Ce Ce Ce Ce Ce Ce Ce Ce Ce Ce Ce Ce Ce Ce Ce Ce Ce Ce Ce Ce Ce Ce Ce Ce Ce Ce Ce Ce Ce Ce Ce Ce Ce Ce Ce Ce Ce Ce Ce Ce Ce Ce Ce Ce Ce Ce Ce Ce Ce Ce Ce Ce Ce Ce Ce Ce Ce Ce Ce Ce Ce Ce Ce Ce Ce Ce Ce Ce Ce Ce Ce Ce Ce Ce Ce Ce Ce Ce Ce Ce Ce Ce Ce Ce Ce Ce Ce Ce Ce Ce Ce Ce Ce Ce Ce Ce Ce Ce Ce Ce Ce Ce Ce Ce Ce Ce Ce Ce Ce Ce Ce Ce Ce Ce Ce Ce Ce Ce Ce Ce Ce Ce Ce Ce Ce Ce Ce Ce Ce Ce Ce Ce Ce Ce Ce Ce Ce Ce Ce Ce Ce Ce Ce Ce Ce Ce Ce Ce Ce Ce Ce Ce Ce Ce Ce Ce Ce Ce Ce Ce	our auth auth ith	W W U W W U U W W W W W W W W W W	 	8-2 2-6 4-3 4-8 4-3 5-6 15-2 9-2 6-4 5-3 3-1 1-1 OT
WiHi Coac Capt N26 N27 D3 D4 D13 D4 D13 D14 D17 D18 D29 D30 J7 J8 J14 J15 F3 F3 F4 F5	all: 14-13-1 : 9-12-1 (6tł h: Cliff "Fido ain: None Minnesota Michigan S Michigan S Denver* St. Bonifac Minnesota Minnesota Minnesota Minnesota Michigan C Colorado C Denver*	n) n-Dul n-Dul tate* tate* Ce Ce Ce Ce Ce Ce Ce Ce Ce Ce Ce Ce Ce Ce Ce Ce Ce Ce Ce Ce Ce Ce Ce Ce Ce Ce Ce Ce Ce Ce Ce Ce Ce Ce Ce Ce Ce Ce Ce Ce Ce Ce Ce Ce Ce Ce Ce Ce Ce Ce Ce Ce Ce Ce Ce Ce Ce Ce Ce Ce Ce Ce Ce Ce Ce Ce Ce Ce Ce Ce Ce Ce Ce Ce Ce Ce Ce Ce Ce Ce Ce Ce Ce Ce Ce Ce Ce Ce Ce Ce Ce Ce Ce Ce Ce Ce Ce Ce Ce Ce Ce Ce Ce Ce Ce Ce Ce Ce Ce Ce Ce Ce Ce Ce Ce Ce Ce Ce Ce Ce Ce Ce Ce Ce Ce Ce Ce Ce Ce Ce Ce Ce Ce Ce Ce Ce Ce Ce Ce Ce Ce Ce Ce Ce Ce Ce Ce Ce Ce Ce Ce Ce Ce Ce Ce Ce Ce Ce Ce Ce Ce Ce Ce Ce Ce Ce Ce Ce Ce Ce Ce Ce Ce Ce Ce Ce Ce Ce Ce Ce Ce Ce Ce Ce Ce Ce Ce Ce Ce Ce Ce Ce Ce Ce Ce Ce Ce Ce Ce Ce Ce Ce Ce Ce Ce Ce Ce Ce Ce Ce Ce Ce Ce Ce Ce Ce Ce Ce Ce Ce Ce Ce Ce Ce Ce Ce Ce Ce Ce Ce Ce Ce Ce Ce Ce Ce Ce Ce Ce Ce Ce Ce Ce Ce Ce Ce Ce Ce Ce Ce Ce Ce Ce Ce Ce Ce Ce Ce Ce Ce Ce Ce Ce Ce Ce Ce Ce Ce Ce Ce Ce Ce Ce Ce Ce Ce Ce Ce Ce Ce Ce Ce Ce Ce Ce Ce Ce Ce Ce Ce Ce Ce Ce Ce Ce Ce Ce Ce Ce Ce Ce Ce Ce Ce Ce Ce Ce Ce Ce Ce Ce Ce Ce Ce Ce Ce Ce Ce Ce Ce Ce Ce Ce Ce Ce Ce Ce Ce Ce Ce Ce Ce Ce Ce Ce	our auth auth ith	W U U U U U U U U U U	 	8-2 2-6 4-3 4-8 4-3 5-6 15-2 9-2 6-4 5-3 3-1 1-1 OT 3-4 1-7 2-9
WiHi Coac Capt N26 N27 D3 D4 D13 D4 D14 D17 D18 D29 D30 J7 J8 J14 J15 F3 F4 F5 F7	all: 14-13-1 : 9-12-1 (6tł h: Cliff "Fido ain: None Minnesota Michigan S Denver* St. Bonifac St. Bonifac Minnesota	n) "Purp n-Dul n-Dul itate* itate* ce ce ce ce ce ce ce ce ce ce ce ce ce ce ce ce ce ce ce ce ce ce ce ce ce ce ce ce ce ce ce ce ce ce ce ce ce ce ce ce ce ce ce ce ce ce ce ce ce ce ce ce ce ce ce ce ce ce ce ce ce ce ce ce ce ce ce ce ce ce ce ce ce ce ce ce ce ce ce ce ce ce ce ce ce ce ce ce ce ce ce ce ce ce ce ce ce ce ce ce ce ce ce ce ce ce ce ce ce ce ce ce ce ce ce ce ce ce ce ce ce ce ce ce ce ce ce ce ce ce ce ce ce ce ce ce ce ce ce ce ce ce ce ce ce ce ce ce ce ce ce ce ce ce ce ce ce ce ce ce ce ce ce ce ce ce ce ce ce ce ce ce ce ce ce ce ce ce ce ce ce ce ce ce ce ce ce ce ce ce ce ce ce ce ce ce ce ce ce ce ce ce ce ce ce ce ce ce ce ce ce ce ce ce ce ce ce ce ce ce ce ce ce ce ce ce ce ce ce ce ce ce ce ce ce ce ce ce ce ce ce ce ce ce ce ce ce ce ce ce ce ce ce ce ce ce ce ce ce ce ce ce ce ce ce ce ce ce ce ce ce ce ce ce ce ce ce ce ce ce ce ce ce ce ce ce ce ce ce ce ce ce ce ce ce ce ce ce ce ce ce ce ce ce ce ce ce ce ce ce ce ce ce ce ce ce ce ce ce ce ce ce ce ce ce ce ce ce ce ce ce ce ce ce	our uth uth ith ith ie* ie*	W U U U U U U U U U U	/ · · / · · · · · · · · · · · · · · · ·	8-2 2-6 4-3 4-8 4-3 4-3 5-6 15-2 9-2 6-4 5-3 3-1 1-1 OT 3-4 1-7 2-9 1-7
WiHi Coac Capt N26 N27 D3 D4 D13 D14 D17 D18 D29 D30 J7 J8 J14 J15 F3 F4 F5 F7 F7 F11	all: 14-13-1 : 9-12-1 (6tf h: Cliff "Fido ain: None Minnesota Michigan S Denver* St. Bonifac Minnesota	n) -Dul -Dul tate* tate* ce ce ce colleg colleg Colle	uth uth ith ith ie* ie* ge*	W W U U U U U U U U U U		8-2 2-6 4-3 4-8 4-3 4-3 5-6 15-2 9-2 6-4 5-3 3-1 1-1 OT 3-4 1-7 2-9 1-7 4-3
WiHi Coac Capt N26 N27 D3 D4 D13 D14 D17 D18 D29 D30 J7 J8 J14 J15 F3 F4 F5 F7 F71 F11 F12	all: 14-13-1 :: 9-12-1 (6tf h: Cliff "Fido ain: None Minnesota Michigan S Denver* St. Bonifac Minnesota Minnesot	n) "Purp -Dul -Dul tate* tate* Ce Colle Colleg Colle Colle	uth uth ith ith ie* ie* ge*	W W U W W W W W W W W W W		8-2 2-6 4-3 4-8 4-3 5-6 15-2 9-2 6-4 5-3 3-1 1-7 2-9 1-7 4-3 3-4 1-7 3-4 3-4 1-7 2-9 1-7 3-4
WiHi Coac Capt N26 N27 D3 D4 D13 D14 D17 D18 D29 D30 J7 J8 J14 J15 F3 F4 F5 F7 F11 F12 F14	all: 14-13-1 :: 9-12-1 (6tł h: Cliff "Fido ain: None Minnesota Michigan S Denver* St. Bonifac St. Bonifac St. Bonifac Minnesota Minnesota Minnesota Minnesota Minnesota Colorado C Denver* Colorado C Colorado C Colorado C Michigan T	n) i-Dul i-Dul i-tate* itate* ica ica ica icalleg	uth uth ith ith ie* ie* ge*	W W U W W W W W W W W W W		8-2 2-6 4-3 4-8 4-3 5-6 15-2 9-2 6-4 5-3 3-1 1-1 OT 3-4 1-7 2-9 1-7 4-3 3-4 4-3 3-4 4-3 3-4 4-3 4-7 4-7 4-9 4-9 4-9 4-9 4-9 4-9 4-9 4-9 4-9 4-9 4-9 4-9 4-9 4-9 4-9 4-9 4-9 4-9 4-9 4-9 4-9 4-9 4-9 4-9 4-9 4-9 4-9 4-9 4-9 4-9 4-9 4-9 4-9 4-9 4-9 4-9 4-9 4-9 4-9 4-9 4-9 4-9 4-9 4-9 4-9 4-9 4-9 4-9 4-9 4-9 4-9 4-9 4-9 4-9 4-9 4-9 4-9 4-9 4-9 4-9 4-9 4-9 4-9 4-9 4-9 4-9 4-9 4-9 4-9 4-9 4-9 4-9 4-9 4-9 4-9 4-9 4-9 4-9 4-9 4-9 4-9 4-9 4-9 4-9 4-9 4-9 4-9 4-9 4-9 4-9 4-9 4-9 4-9 4-9 4-9 4-9 4-9 4-9 4-9 4-9 4-9 4-9 4-9 4-9 4-9 4-9 4-9 4-9 4-9 4-9 4-9 4-9 4-9 4-9 4-9 4-9 4-9 4-9 4-9 4-9 4-9 4-9 4-9 4-9 4-9 4-9 4-9 4-9 4-9 4-9 4-9 4-9 4-9 4-9 4-9 4-9 4-9 4-9 4-9 4-9 4-9 4-9 4-9 4-9 4-9 4-9 4-9 4-9 4-9 4-9 4-9 4-9 4-9 4-9 4-9 4-9 4-9 4-9 4-9 4-9 4-9 4-9 4-9 4-9 4-9 4-9 4-9 4-9 4-9 4-9 4-9 4-9 4-9 4-9 4-9 4-9 4-9 4-9 4-9 4-9 4-9 4-9 4-9 4-9 4-9 4-9 4-9 4-9 4-9 4-9 4-9 4-9 4-9 4-9 4-9 4-9 4-9 4-9 4-9 4-9 4-9 4-9 4-9 4-9 4-9 4-9 4-9 4-9 4-9 4-9 4-9 4-9 4-9 4-9 4-9 4-9 4-9 4-9 4-9 4-9 4-9 4-9 4-9 4-9 4-9 4-9 4-9 4-9 4-9 4-9 4-9 4-9 4-9 4-9 4-9 4-9 4-9 4-9 4-9 4-9 4-9 4-9 4-9 4-9 4-9 4-9 4-9 4-9 4-9 4-9 4-9 4-9 4-9 4-9 4-9 4-9 4-9 4-9 4-9 4-9 4-9 4-9 4-9 4 4-9 4 4 4 4 4 4 4 4
WiHi Coac Capt N26 N27 D3 D4 D13 D14 D17 D18 D29 D30 J7 J8 J14 J15 F3 F4 F5 F7 F71 F11 F12	all: 14-13-1 :: 9-12-1 (6tł h: Cliff "Fido ain: None Minnesota Michigan S Michigan S Denver* Denver* St. Bonifac Minnesota Minnesota Minnesota Michigan T Colorado C Denver* Denver* Colorado C Denver* Denver* Colorado C Denver* Denver* Colorado C Denver* Denver* Colorado C Denver* Denver* Denver* Colorado C Denver* Denver* Denver* Denver* Denver* Colorado C Denver* Denver* Colorado C Denver* Denver D	n) ""Purl -Dul -Dul tate* tate* -Dul	uth uth ith ith ge* ge* ge*	W W U W W W W W W W W W W		8-2 2-6 4-3 4-8 4-3 5-6 15-2 9-2 6-4 5-3 3-1 1-1 OT 3-4 1-7 2-9 1-7 4-3 3-4 4-3 OT 3-10
WiHi Coac Capt N26 N27 D3 D4 D13 D14 D13 D14 D19 D30 J7 J8 J14 J15 F3 F3 F4 F5 F7 F11 F12 F14 F15	all: 14-13-1 :: 9-12-1 (6tł h: Cliff "Fido ain: None Minnesota Michigan S Denver* St. Bonifac St. Bonifac St. Bonifac Minnesota Minnesota Minnesota Minnesota Minnesota Colorado C Denver* Colorado C Colorado C Colorado C Michigan T	n) n-Dul tate* tate* tate* cate cate cate cate cate cate cate cate cate cate cate cate cate cate cate cate cate cate cate cate cate cate cate cate cate cate cate cate cate cate cate cate cate cate cate cate cate cate cate cate cate cate cate cate cate cate cate cate cate cate cate cate cate cate cate cate cate cate cate cate cate cate cate cate cate cate cate cate cate cate cate cate cate cate cate cate cate cate cate cate cate cate cate cate cate cate cate cate cate cate cate cate cate cate cate cate cate cate cate cate cate cate cate cate cate cate cate cate cate cate cate cate cate cate cate cate cate cate cate cate cate cate cate cate cate cate cate cate cate cate cate cate cate cate cate cate cate cate cate cate cate cate cate cate cate cate cate cate cate cate cate cate cate cate cate cate cate cate cate cate cate cate cate cate cate cate cate cate cate cate cate cate cate cate cate cate cate cate cate cate cate cate cate cate cate cate cate cate cate cate cate cate cate cate cate cate cate cate cate cate cate cate cate cate cate cate cate cate cate cate cate cate cate cate cate cate cate cate cate cate cate cate cate cate cate cate cate cate cate cate cate cate cate cate cate cate cate cate cate cate cate cate cate cate cate cate cate cate cate cate cate	uth uth ith ith ith ge* ge* ge*	W W U W W W W W W W W W W		8-2 2-6 4-3 4-8 4-3 5-6 15-2 9-2 6-4 5-3 3-1 1-1 OT 3-4 1-7 2-9 1-7 4-3 3-4 4-3 3-4 4-3 3-4 4-3 4-7 4-7 4-9 4-9 4-9 4-9 4-9 4-9 4-9 4-9 4-9 4-9 4-9 4-9 4-9 4-9 4-9 4-9 4-9 4-9 4-9 4-9 4-9 4-9 4-9 4-9 4-9 4-9 4-9 4-9 4-9 4-9 4-9 4-9 4-9 4-9 4-9 4-9 4-9 4-9 4-9 4-9 4-9 4-9 4-9 4-9 4-9 4-9 4-9 4-9 4-9 4-9 4-9 4-9 4-9 4-9 4-9 4-9 4-9 4-9 4-9 4-9 4-9 4-9 4-9 4-9 4-9 4-9 4-9 4-9 4-9 4-9 4-9 4-9 4-9 4-9 4-9 4-9 4-9 4-9 4-9 4-9 4-9 4-9 4-9 4-9 4-9 4-9 4-9 4-9 4-9 4-9 4-9 4-9 4-9 4-9 4-9 4-9 4-9 4-9 4-9 4-9 4-9 4-9 4-9 4-9 4-9 4-9 4-9 4-9 4-9 4-9 4-9 4-9 4-9 4-9 4-9 4-9 4-9 4-9 4-9 4-9 4-9 4-9 4-9 4-9 4-9 4-9 4-9 4-9 4-9 4-9 4-9 4-9 4-9 4-9 4-9 4-9 4-9 4-9 4-9 4-9 4-9 4-9 4-9 4-9 4-9 4-9 4-9 4-9 4-9 4-9 4-9 4-9 4-9 4-9 4-9 4-9 4-9 4-9 4-9 4-9 4-9 4-9 4-9 4-9 4-9 4-9 4-9 4-9 4-9 4-9 4-9 4-9 4-9 4-9 4-9 4-9 4-9 4-9 4-9 4-9 4-9 4-9 4-9 4-9 4-9 4-9 4-9 4-9 4-9 4-9 4-9 4-9 4-9 4-9 4-9 4-9 4-9 4-9 4-9 4-9 4-9 4-9 4-9 4-9 4-9 4-9 4-9 4-9 4-9 4-9 4-9 4-9 4-9 4-9 4-9 4-9 4-9 4-9 4-9 4-9 4-9 4-9 4-9 4-9 4-9 4-9 4-9 4-9 4-9 4-9 4-9 4-9 4-9 4-9 4-9 4-9 4-9 4-9 4-9 4-9 4-9 4-9 4-9 4-9 4-9 4-9 4-9 4-9 4-9 4-9 4-9 4-9 4-9 4-9 4-9 4-9 4-9 4-9 4-9 4-9 4-9 4-9 4-9 4 4-9 4 4 4 4 4 4 4 4
WiHi Coac Capt N26 N27 D3 D4 D17 D18 D19 D30 D30 D30 D30 J7 J8 J14 J15 F3 F4 F5 F7 F11 F12 F14 F15 F18	all: 14-13-1 : 9-12-1 (6tł h: Cliff "Fido ain: None Minnesota Michigan S Denver* St. Bonifac Minnesota Minnesota Minnesota Minnesota Minnesota Minnesota Minnesota Minnesota Michigan Colorado C Denver* Colorado C Denver* Colorado C Michigan T Michigan T Michigan T Michigan T	n) n-Dul tate* tate* tate* cate cate cate cate cate cate cate cate cate cate cate cate cate cate cate cate cate cate cate cate cate cate cate cate cate cate cate cate cate cate cate cate cate cate cate cate cate cate cate cate cate cate cate cate cate cate cate cate cate cate cate cate cate cate cate cate cate cate cate cate cate cate cate cate cate cate cate cate cate cate cate cate cate cate cate cate cate cate cate cate cate cate cate cate cate cate cate cate cate cate cate cate cate cate cate cate cate cate cate cate cate cate cate cate cate cate cate cate cate cate cate cate cate cate cate cate cate cate cate cate cate cate cate cate cate cate cate cate cate cate cate cate cate cate cate cate cate cate cate cate cate cate cate cate cate cate cate cate cate cate cate cate cate cate cate cate cate cate cate cate cate cate cate cate cate cate cate cate cate cate cate cate cate cate cate cate cate cate cate cate cate cate cate cate cate cate cate cate cate cate cate cate cate cate cate cate cate cate cate cate cate cate cate cate cate cate cate cate cate cate cate cate cate cate cate cate cate cate cate cate cate cate cate cate cate cate cate cate cate cate cate cate cate cate cate cate cate cate cate cate cate cate cate cate cate cate cate cate cate cate cate	uth uth ith ith ith ge* ge* ge*	• • • • • • • • • • • • • • • • • • •		8-2 2-6 4-3 4-8 4-3 4-3 5-6 15-2 9-2 6-4 5-3 3-1 1-1 OT 3-4 1-7 4-3 3-4 4-3 OT 3-1 3-4 4-3 3-4 1 -7 4-3 3-4 1 -7 4-3 3-6 1 -7 4-3 3-6 1 -7 4-3 3-6 1 -7 4-3 3-6 1 -7 4-3 3-1 1 -7 4-3 3-1 1 -7 4-3 3-1 1 -7 4-3 3-1 1 -7 4-3 3-1 1 -7 4-3 3-1 1 -7 4-3 3-1 1 -7 4-3 3-1 1 -7 4-3 3-1 1 -7 4-3 3-1 3-1 1 -7 4-3 3-1 1 -7 4-3 3-1 1 -7 4-3 3-1 1 -7 4-3 3-10 3-2 OT 1 -2 0 -7
WiHi Coac Capt N26 N27 D3 D4 D13 D14 D17 D18 D29 D30 J7 J8 J14 J15 F3 F4 F5 F7 F11 F12 F14 F15 F18 F19 F25 F26	all: 14-13-1 :: 9-12-1 (6tf h: Cliff "Fido ain: None Minnesota Michigan S Denver* St. Bonifac Minnesota Minnesota Minnesota Minnesota Minnesota Minnesota Minnesota Minnesota Minnesota Minnesota Michigan I Colorado C Colorado C Colorado C Colorado C Colorado C Colorado C Michigan T Michigan T Michigan T Michigan S Michigan S	n) "Purp -Dul -Dul tate* -Dul	uth uth ith ith ith ge* ge* ge*	W W U W W W W W W W W W W		8-2 2-6 4-3 4-8 4-3 4-3 5-6 15-2 9-2 6-4 5-3 3-1 1-1 OT 3-4 1-7 2-9 1-7 4-3 3-4 4-3 OT 3-10 3-2 0 -7 2-7
WiHi Coac Capt N26 N27 D3 D4 D13 D14 D17 D18 D29 D30 J7 J8 J14 J15 F3 F4 F5 F7 F11 F12 F14 F15 F18 F19 F25 F26 M4	all: 14-13-1 :: 9-12-1 (6tł h: Cliff "Fido ain: None Minnesota Michigan S Michigan S Denver* Denver* St. Bonifac Minnesota Minnesota Minnesota Michigan I Michigan I Colorado C Colorado C Michigan T Michigan T Michigan * Michigan*	n) "Purp -Dul -Dul tate* -Dul	uth uth ith ith ith ge* ge* ge*	W W W W W W W W W W		8-2 2-6 4-3 4-8 4-3 5-6 15-2 9-2 6-4 5-3 3-1 1-1 OT 3-4 1-7 2-9 1-7 4-3 3-4 4-3 OT 3-2 OT 3-2 0-7 2 -7 0-6
WiHi Coac Capt N26 N27 D3 D4 D13 D13 D17 D18 D29 D30 D30 J7 J8 J14 J15 F3 F4 F5 F7 F11 F12 F15 F15 F15 F15 F15 F18 F19 F25 F26 M4 M5	all: 14-13-1 :: 9-12-1 (6tf h: Cliff "Fido ain: None Minnesota Michigan S Denver* St. Bonifac St. Bonifac Minnesota Minnesota Minnesota Minnesota Minnesota Minnesota Minnesota Minnesota Michigan Colorado C Denver* Colorado C Denver* Colorado C Denver* Colorado C Michigan T Michigan T Michigan T Michigan T Michigan T Michigan S Michigan S Michig	n) "Purp -Dul -Dul tate* -Dul	uth uth ith ith ith ge* ge* ge*	W W U W W W W W W W W W W		8-2 2-6 4-3 4-8 4-3 4-3 5-6 15-2 9-2 6-4 5-3 3-1 1-1 OT 3-4 1-7 2-9 1-7 4-3 3-4 4-3 OT 3-10 3-2 0 -7 2-7
WiHi Coac Capt N26 N27 D3 D4 D13 D13 D17 D18 D29 D30 D30 J7 J8 J14 J15 F3 F4 F5 F7 F11 F12 F15 F15 F15 F15 F15 F18 F19 F25 F26 M4 M5	all: 14-13-1 :: 9-12-1 (6tł h: Cliff "Fido ain: None Minnesota Michigan S Michigan S Denver* Denver* St. Bonifac Minnesota Minnesota Minnesota Michigan I Michigan I Colorado C Colorado C Michigan T Michigan T Michigan * Michigan*	n) "Purp -Dul -Dul tate* -Dul	uth uth ith ith ith ge* ge* ge*	W W W W W W W W W W		8-2 2-6 4-3 4-8 4-3 5-6 15-2 9-2 6-4 5-3 3-1 1-1 OT 3-4 1-7 2-9 1-7 4-3 3-4 4-3 OT 3-2 OT 3-2 0-7 2 -7 0-6
WiHi Coac Capt N26 N27 D3 D4 D13 D14 D17 D18 D29 D30 J7 D18 D30 J7 J8 J14 J15 F3 F4 F5 F7 F11 F12 F14 F15 F18 F18 F18 F18 F18 F18 F18 F18 F18 F18	all: 14-13-1 :: 9-12-1 (6tf h: Cliff "Fido ain: None Minnesota Michigan S Michigan S Denver* St. Bonifac Minnesota Minnesota Minnesota Minnesota Minnesota Minnesota Minnesota Michigan T Colorado C Colorado C Denver* Colorado C Denver* Colorado C Denver* Colorado C Michigan T Michigan T Michigan S Michigan S Mich	n) "Purp -Dul tate* -Dul tate* -Dul	atth atth atth atth atth atth atth atth	W W W W W W W W W W		8-2 2-6 4-3 4-8 4-3 5-6 15-2 9-2 6-4 5-3 3-1 1-1 OT 3-4 1-7 4-3 3-4 4-3 OT 3-10 3-2 OT 1-2 0-7 2-7 0-6 7-0
WiHi Coac Capt N26 N27 D3 D4 D13 D14 D17 D18 D29 D30 J7 D18 D19 D30 J7 J8 J14 J15 F3 F4 F5 F7 F11 F12 F14 F15 F18 F19 F25 F26 M4 M5	all: 14-13-1 :: 9-12-1 (6tf h: Cliff "Fido ain: None Minnesota Michigan S Denver* St. Bonifac St. Bonifac Minnesota Minnesota Minnesota Minnesota Minnesota Minnesota Minnesota Minnesota Michigan Colorado C Denver* Colorado C Denver* Colorado C Denver* Colorado C Michigan T Michigan T Michigan T Michigan T Michigan T Michigan S Michigan S Michig	n) "Purp -Dul -Dul tate* -Dul	uth uth ith ith ith ge* ge* ge*	W W W W W W W W W W		8-2 2-6 4-3 4-8 4-3 5-6 15-2 9-2 6-4 5-3 3-1 1-1 OT 3-4 1-7 2-9 1-7 4-3 3-4 4-3 OT 3-2 OT 3-2 0-7 2 -7 0-6
WiHi Coac Capt N26 N27 D3 D4 D13 D14 D17 D18 D29 D30 J7 J8 J14 J15 F3 F4 F5 F7 F11 F12 F14 F15 F18 F19 F25 F26 M4 M5 * * WiH	all: 14-13-1 :: 9-12-1 (6tf h: Cliff "Fido ain: None Minnesota Michigan S Denver* St. Bonifac Minnesota Minnesota Minnesota Minnesota Minnesota Minnesota Michigan T Michigan T Michigan T Michigan T Michigan T Michigan T Michigan S Michigan S Michig	a-Dul a-Dul tate* a-Dulutate*	uth uth tth ee* ge* ge* * * G	N N L N N N N N N N N N N N N N N N N N	P	8-2 2-6 4-3 4-8 4-3 5-6 15-2 9-2 6-4 5-3 3-1 1-1 OT 3-4 1-7 4-3 3-4 4-3 OT 3-2 0-7 2-7 0-6 7-0 P/M
WiHi Coac Capt N26 N27 D3 D4 D13 D14 D17 D18 D29 D30 D30 J7 J8 J14 J15 F3 F4 F5 F7 F11 F12 F12 F12 F12 F14 F15 F18 F19 F25 F26 M4 M5 * * WiH Sen (Capt) D3 D14 D17 D18 D17 D18 D17 D18 D19 D19 D30 D19 D19 D19 D19 D19 D19 D19 D19 D19 D19	all: 14-13-1 :: 9-12-1 (6tf h: Cliff "Fido ain: None Minnesota Michigan S Denver* St. Bonifac Minnesota Minnesota Minnesota Minnesota Minnesota Minnesota Minnesota Minnesota Michigan T Colorado C Colorado C Denver* Colorado C Denver* Colorado C Denver* Colorado C Denver* Michigan T Michigan S Michigan	"Purp "Purp a-Dul a-Dul tate* tate* a-Dul calleg co	our uth uth uth th th ge* ge* ge* ge* ge* ge* ge* ge* ge* ge* ge* ge* ge* ge* ge* ge* ge* ge* ge* ge* ge* ge* ge* ge* ge* ge* ge* ge* ge* ge* ge* ge* ge* ge* ge* ge* ge* ge* ge* ge* ge* ge* ge* ge* ge* ge* ge* ge* ge* ge* ge* ge* ge* ge* ge* ge* ge* ge* ge* ge* ge* ge* ge* ge* ge* ge* ge* ge* ge* ge* ge* ge* ge* ge* ge* ge* ge* ge* ge* ge* ge* ge* ge* ge* ge* ge* ge* ge* ge* ge* ge* ge* ge* ge* ge* ge* ge* ge* ge* ge* ge* ge* ge* ge* ge* ge* ge* ge* ge* ge* ge* ge* ge* ge* ge* ge* ge* ge* ge* ge* ge* ge* ge* ge* ge* ge* ge* ge* ge* ge* ge* ge* ge* ge* ge* ge* ge* ge* ge* ge* ge ge* ge* ge* ge* ge* ge* ge* ge* ge* ge* ge* ge* ge* ge* ge* ge* ge* ge* ge* ge* ge* ge* ge* ge* ge* ge* ge* ge* ge* ge* ge* ge* ge* ge* ge* ge* ge* ge* ge* ge* ge* ge* ge* ge* ge* ge* ge* ge* ge* ge* ge* ge* ge* ge* ge* ge* ge* ge* ge* ge* ge* ge* ge* ge* ge* ge* ge* ge* ge* ge* ge* ge* ge* ge* ge* ge* ge* ge* ge* ge* ge* ge* ge* ge* ge* ge* ge* ge* ge* ge* ge* ge* ge* ge* ge* ge* ge* ge* ge* ge* ge* ge* ge* ge* ge* ge* ge* ge* ge* ge* ge* ge* ge* ge* ge* ge* ge* ge* ge* ge* ge* ge* ge* ge* ge* ge* ge* ge* ge* ge* ge* ge* ge* ge* ge* ge* ge* ge* ge* ge* ge* ge* ge* ge* ge* ge*	W W U W W W W W W W W W W	P 45 39 32	8-2 2-6 4-3 4-8 4-3 4-3 5-6 15-2 9-2 6-4 5-3 3-1 1-1 OT 3-4 1-7 2-9 1-7 4-3 3-4 4-3 OT 3-10 3-2 OT 1-2 0-7 2-7 0-6 7-0 P/M 10/20 7/14 20/40
WiHi Coac Capt N26 N27 D3 D4 D13 D14 D17 D18 D29 D30 D30 J7 J8 J14 J15 F3 F3 F4 F15 F17 F12 F14 F15 F18 F18 F18 F18 F18 F18 F19 F25 F25 F26 M4 M5 * * Wil- * * * * * * * * * * * * * * * * * * *	all: 14-13-1 :: 9-12-1 (6tf h: Cliff "Fido ain: None Minnesota Michigan S Denver* St. Bonifac St. Bonifac Minnesota Minnesota Minnesota Minnesota Michigan T Colorado C Colorado C Michigan T Michigan S Michigan S Mic	a-Dul a-Dul	uth tth tth ge* ge* ge* sge* * * * *	W W W W W W W W W W	P 45 39	8-2 2-6 4-3 4-8 4-3 4-3 5-6 15-2 9-2 6-4 5-3 3-1 1-1 OT 3-4 1-7 2-9 1-7 4-3 OT 3-2 OT 1-2 0-7 0-6 7-0 P/M 10/20 7/14

Jim Hannesson John Wade Ernie Warnock Bill Boone Walt Running Barry Myers Jerry Culberston John Spolar Rudy Slupski Spike Schultz Tom Yurkovich Bill Maruska UND Totals Opp Totals		10 16 8 15 4 11 5 9 8 8 2 3 2 2 1 1 1 1 1 1 0 0 0 0 0 0 0 0 113 228 140 225	6/12 5/10 1/5 0/0 15/30 6/12 9/18 1/2 4/8 1/2 0/0 0/0 94/194 114/231	Go To Bill UN Op UN Op UN Op UN Op Co Co Co
Goaltending Spike Schultz Tom Yurkovich Bill Maruska UND Totals Opp Totals UND shutouts: Sco	GAA 4.39 1.83 1.50 4.10 4.10 hultz 1, Y 955-5		W-L-T 14-13-1 13-14-1 1.	N2 N3 D1 D2 D2 D2 D2 D2 D2 J4 J5
Overall: 11-16-1 WIHL: 7-13-0 (t-5 Coach: Cliff "Fido" Captain: None	,			J1 J1 J1 J1 J1 J2
N18Regina PatN19Regina PatN25MinnesotaN26Michigan SD3Michigan SD9Michigan SD10Michigan SD11Colorado CD12Colorado CD14Colorado CD15St. BonifacD30U.S. NationD31U.S. NationD31U.S. NationD31U.S. NationJ5Denver*J6Denver*J7Colorado CJ13Michigan TJ14Michigan TJ27MinnesotaF17Denver*F18Michigan TM2MinnesotaM3Minnesota* WIHL Game	s -Duluth -Duluth State* State* College* College* re nal Team nal Team ollege* ollege* rech* rech* * *	T W W W W L W L W V L L L L L L L L W L W	5-5 4-3 3-1 6-0 3-1 5-4 1-5 4-2 2-4 5-4 7-4 5-9 0-8 3-6 1-3 5-8 2-7 3-5 2-7 3-5 2-5 4-0 3-5 2-6 4-5 0T 4-8 0-7	J2 F8 F9 F1 F1 F1 F2 F2 F2 F2 F2 F2 F2 F2 F2 F2 F2 F2 F2
1955-56 Stats Bill Reichart Jim Ridley John Wade Jim Hennesson Mike Castellano Jerry Culberston Wilf Shannon Ron Geatz Bob Kochevar Darryl Durgin Walt Running Jack Stoskopf Jim Knuaf Bob Helgeland Harlan Meek Mac Gibbs Tom Yurkovich Ed Willems Jim Zavoral Chet Tesarowski Terry Paoletti UND Totals Opp Totals		A P 23 51 20 40 19 34 18 30 11 14 7 8 4 8 3 6 4 4 1 1 1 1 1 1 1 1 1 1 1 1 0 0 0 0 132 232 131 260	P/M 8/24 26/68 3/6 14/36 3/16 13/42 3/16 4/8 1/2 0/0 11/22 2/12 6/20 6/12 1/10 0/0 1/2 15/30 0/0 2/4 2/4 121/324 126/343	

Goaltending Tom Yurkovich Bill Borovsky UND Totals Opp Totals UND shutouts: Yu	GAA 3.96 7.60 4.61 3.57 rkovich 2	SV% .862 .839 .856 .870	W-L-T 11-16-1 11-16-1 16-11-1			
1956-57 Overall: 18-11-0 WIHL: 13-9-0 (3rd) Coach: Al Renfrew Captains: Mike Castellano, Bill Reichart						
 N23 St. Bonifac N24 St. Bonifac N30 Michigan S D1 Michigan S D7 Winnipeg J D8 Winnipeg J D20 Warroad L J4 Michigan To J5 Michigan To J11 Minnesota' J12 Minnesota' J13 Denver* J19 Denver* J26 Minnesota J26 Minnesota J26 Minnesota GF9 Colorado C F15 Michigan T F19 Colorado C F20 Denver* F23 Denver* Michigan S Michigan S Michigan S * WIHL Game 	* * College* College* College* * * * College*	¥ L ¥ ¥ ¥ ¥ ¥ L ¥ L ¥ L ¥ ¥ ¥ ¥ ¥ ¥ ¥ ¥ L L ¥ L L L L ¥	7-6 2-4 4-1 1-0 8-1 1-2 6-4 6-2 4-8 7-2 0-6 3-2 0-7 3-4 2-1 7-1 6-3 5-4 8-7 4-3 4-6 6-7 5-2 1-3 1-7 2-3 OT 2-4 3-0			
1956-57 Stats Bill Reichart Jim Ridley Joe Poole Mike Castellano Stan Paschke Bill Steenson Jim Hannesson Jerry Culberston Joe Armbruster Bob Began Juilan Brunetta Jack Stroskopf Bob Helgeland Bob Harris John Morrison UND Totals Opp Totals			P/M 5/13 17/42 2/4 5/10 2/4 27/65 12/30 22/47 19/38 4/8 12/24 0/0 6/15 2/4 4/8 145/327 141/340			
Goaltending Tom Yurkovich Opp Totals UND shutouts: Yu			W-L-T 18-11-0 11-18-0			
19 WCHA	957-5 СНАМ		S			
Overall: 24-7-1 WIHL: 15-5-0 (t-1 Coach: Bob May Captains: Jim Ric	st)					
N22 Winnipeg N23 Winnipeg			4-2 10-1			

N22	winnipeg wonarchs	vv	4-2
N23	Winnipeg Monarchs	w	10-1
N29	Winnipeg Maroons	w	3-0
N30	Winnipeg Maroons	т	2-2
D13	Michigan*	L	1-3
D14	Michigan*	w	4-0
D20	St. Boniface	w	12-1
D21	St. Boniface	w	12-1

NORT DAKO'

J8

J14

J15

Minnesota*

J28 Michigan Tech*

Michigan Tech*

Michigan Tech*

L 0-5

w w

w

5-0

5-0

4-0

J1	Harvard	w	5-1
J3	Michigan Tech*	W	9-1
J4	Michigan Tech*	W	3-2
J10	Minnesota-Duluth	w	5-1
J11	Minnesota-Duluth	w	7-2
J14	U.S. Nationals	L	1-4
J17	Minnesota*	L	5-7
J18	Minnesota*	W	5-3
J24	Michigan State*	w	5-2
J25	Michigan State*	w	6-3
F3	Denver*	w	9-0
F4	Denver*	w	2-1
F7	Colorado College*	L	1-7
F8	Colorado College*	L	2-9
F14	Minnesota*	w	4-1
F14 F15	Minnesota* Minnesota*	W W	4-1 6-5 OT
F15	Minnesota*	w	6-5 OT
F15 F21	Minnesota* Michigan State*	W W	6-5 OT 3-1
F15 F21 F22	Minnesota* Michigan State* Michigan State* Michigan Tech* Michigan Tech*	W W W	6-5 OT 3-1 3-2
F15 F21 F22 F28	Minnesota* Michigan State* Michigan State* Michigan Tech*	W W W W	6-5 OT 3-1 3-2 6-4
F15 F21 F22 F28 M1	Minnesota* Michigan State* Michigan State* Michigan Tech* Michigan Tech*	W W W W	6-5 OT 3-1 3-2 6-4 6-4
F15 F21 F22 F28 M1 M5 M6	Minnesota* Michigan State* Michigan State* Michigan Tech* Michigan Tech* Denver*	W W W W L	6-5 OT 3-1 3-2 6-4 6-4 3-4
F15 F21 F22 F28 M1 M5 M6	Minnesota* Michigan State* Michigan State* Michigan Tech* Michigan Tech* Denver* Denver* Tourmanent	W W W W L	6-5 OT 3-1 3-2 6-4 6-4 3-4
F15 F21 F22 F28 M1 M5 M6 NCAA	Minnesota* Michigan State* Michigan State* Michigan Tech* Michigan Tech* Denver* Denver* Tourmanent	W W W W L W	6-5 OT 3-1 3-2 6-4 6-4 3-4 4-1
F15 F21 F22 F28 M1 M5 M6 NCAA M14 M15	Minnesota* Michigan State* Michigan State* Michigan Tech* Michigan Tech* Denver* Denver* Vourmanent Harvard\$\$	W W W W V V U V L W L	6-5 OT 3-1 3-2 6-4 6-4 3-4 4-1 9-1
F15 F21 F22 F28 M1 M5 M6 NCAA M14 M15 \$\$ Ser	Minnesota* Michigan State* Michigan State* Michigan Tech* Michigan Tech* Denver* Denver* Nourmanent Harvard\$\$ Denver\$\$\$	W W W W L W U U U	6-5 OT 3-1 3-2 6-4 6-4 3-4 4-1 9-1 2-6
F15 F21 F22 F28 M1 M5 M6 NCAA M14 M15 \$\$ Ser \$\$\$ Ti	Minnesota* Michigan State* Michigan State* Michigan Tech* Michigan Tech* Denver* Denver* A Tourmanent Harvard\$\$ Denver\$\$\$ nifinal, Minneapolis, Mi	W W W W L W W L Minn.	6-5 OT 3-1 3-2 6-4 6-4 3-4 4-1 9-1 2-6

1957-58 Stats	GP	G	Α	Ρ	P/M
Jim Ridley	31	21	25	46	7/25
Art Miller	31	21	16	37	5/10
Joe Poole	30	18	18	36	7/14
Reg Morelli	30	9	26	35	4/8
Ed Thomlinson	32	15	16	31	13/26
Guy LaFrance	30	12	18	30	8/19
Stan Paschke	32	13	11	24	5/16
Ed Williams	32	7	10	17	12/34
Les Merrifield	30	6	11	17	11/22
Julian Brunetta	32	5	11	16	11/22
Joe Armbruster	24	9	6	15	1/10
Bill Steenson	31	6	9	15	21/50
Ralph Lyndon	32	5	9	14	26/55
Ron King	31	4	9	13	13/26
Don Crough	31	3	9	12	17/42
Bob Began	28	5	3	8	2/4
Garfield Beckstea		0	1	1	0/0
Bob Peabody	21	0	0	0	0/0
Bob Peters	11	0	0	0	0/0
Frank Watkinson	1	0	0	0	0/0
UND Totals	32	159	208	367	170/395
Opp Totals	32	82	107	189	150/360
Goaltending	G	AA	s١	1%	W-L-T
Bob Peters	1.	.27	.9	27	
Bob Peabody		.05		70	
Frank Watkinson		.00		08	
UND Totals		.57		67	24-7-1
Opp Totals		.97		56	7-24-1
UND shutouts: Pe	eters	2, Pe	eabo	dy 1.	

0.110	sinatoatsin eters 2,1 ea			UND	ge To
	1958-59)		Opp UND	To
	NCAA CHAMP	PION	IS		-
Over	all: 20-10-1				
Coac	h: Bob May			Over	all
	ains: Bill Steenson (C), be Poole (A)	Julian	Brunetta	WCH Coac	
(,,),				Capt	
N28	Winnipeg Maroons	w	5-3	Ed Th	
N29	Winnipeg Maroons	w	5-3		
D5	Michigan State	L	0-6	N27	Ν
D6	Michigan State	W	5-4	N28	N
D15	Denver	w	4-3 OT	D4	N
D16	Denver	w	4-3	D5	Ν
D19	U.S. Nationals	т	4-4 OT	D11	D
D20	U.S. Nationals	L	4-6	D12	D
D27	Warroad Lakers	L	3-4	D18	N
J2	Michigan Tech	L	2-3	D19	N
J3	Michigan Tech	w	2-1	D29	В
J9	Minnesota-Duluth	W	4-2	D30	U
J10	Minnesota-Duluth	W	4-1	J1	Y
J16	Michigan&	W	6-1	J2	R

J17	Michigan	1	2-4
J30	Minnesota	1	3-4
J31	Minnesota	Ŵ	6-2
F6	Michigan Tech	i	3-4
F7	Michigan Tech	w	4-0
F9	Colorado College	w	6-4
F10	Colorado College	w	4-2
F13	Michigan State	Ľ	2-3
F14	Michigan State	w	4-2
F20	-	w	6-5
F21	Minnesota	w	5-2
F27	Denver	W	6-4
F28	Denver	L	2-6
M2	Colorado College	W	7-2
М3	Colorado College	L	5-9
NCA	A TOURNAMENT		
M13	St. Lawrence\$\$	W	4-3 OT
M14	Michigan State\$\$\$	W	4-3 OT
& Ga	me called in 3rd period	with 5:	20
rema	ining due to a fight invo	olving p	olayers
and f	ans.		
\$\$ Se	mifinal, Troy, N.Y.		
\$\$\$T	itle game, Troy, N.Y.		

NOTE: There was no official league affiliation in 1958-59. The WIHL had disbanded for a variety of reasons in March 1958 after several members withdrew their membership. This 1958-59 agreement proved unsatisfactory and after the 1958-59 season, the Western Collegiate Hockey Association (WCHA) was organized.

1958-59 Stats	GP	G	Δ	Р	P/M
Art Miller	30	24	21	45	13/34
Reg Morelli	24	17	15	32	3/14
Ed Thomlinson	31	14	15	29	8/16
Joe Poole	31	13	12	25	13/39
Guy LaFrance	31	9	16	25	14/144
Les Merrifield	31	10	11	21	16/49
Ralph Lyndon	31	6	14	20	12/28
Ron King	31	7	7	14	11/22
Bill Steenson	23	3	11	14	21/59
Stan Paschke	31	4	9	13	2/4
Bart Larson	31	5	4	9	6/20
Bernie Haley	29	4	5	9	9/18
Jerry Walford	13	3	3	6	4/11
Julian Brunetta	24	1	4	5	8/16
Bob Began	31	3	1	4	1/2
Steve Thullner	13	1	3	4	5/10
Ken Wellen	10	1	1	2	1/2
Pete Gazely	10	0	1	1	6/15
Garth Perry	16	0	0	0	2/7
Bob Peabody	20	0	0	0	1/2
George Gratton	15	0	0	0	3/6
UND Totals	31	125	152	277	163/412
Opp Totals	31	103	115	218	182/412
C It I'm	~		~	1 0/	
Goaltending		AA		%	W-L-T
Bob Peabody		.10 .73		68 76	
George Gratton UND Totals					20 10 1
		.32 .03		71 82	20-10-1 10-20-1
Opp Totals UND shutouts: Pe				02	10-20-1
Sind shutouts: Pe	auo	uy I.			_
1	054	0 6	5		
I Overall: 19-11-2	959	9-0	U		
Overall: 19-11-2					

Overall: 19-11-2 WCHA: 14-7-1 (3rd) Coach: Barry Thorndycraft Captains: Guy LaFrance (C), Art Miller (A), Ed Thomlinson (A)					
N27	Michigan State*	т	2-2 OT		
N28	Michigan State*	w	5-1		
D4	Michigan Tech*	w	3-2		
D5	Michigan Tech*	L	1-4		
D11	Denver*	L	3-6		
D12	Denver*	L	2-5		
D18	Minnesota-Duluth	L	2-3		
D19	Minnesota-Duluth	w	13-2		
D29	Boston College	W	5-3		
D30	U. of Montreal+	W	5-1		
J1	Yale+	W	15-0		
J2	Rensselaer+	W	8-3		

YEAR-BY-YEAR RESULTS

J8	Michigan State*	W	6-5	F25 Michigan State*	
J9	Michigan State*	L	3-4 OT	M3 Minnesota*	
J11	Colorado College*	w	7-2	M4 Minnesota*	
J12	Colorado College*	w	5-1	* WCHA Game	
J15	Minnesota*	L	3-9		
J16	Minnesota*	Ŵ	4-1	1960-61 Stats GP	G
J26	Denver*	Ŵ	6-5		18
J27	Denver*	Ĺ	1-8		19
J27 J29	Colorado College*	Ŵ	8-2		14
J29 J30		W	8-2 7-5	,	
	Colorado College* U.S. National Team		7-5 2-7	· ·	10
F1		L			10
F2	U.S. National Team	-	8-8 OT	Curt Roseborough29	3
F12	Minnesota*	w	6-5	Bart Larson 29	6
F13	Minnesota*	w	5-1	John Gray 29	5
F19	Michigan Tech*	L	2-3	Bernie Haley 29	5
F20	Michigan Tech*	W	6-4	Pete Stasiuk 23	4
M4	Michigan*	w	4-2	George Goodacre 8	2
M5	Michigan*	w	4-3 OT	Art Jerome 21	1
WCH	IA PLAYOFFS			Bill Selman 24	1
M11	Michigan Tech	L	2-4	Blacky White 13	1
M12	Michigan Tech	L	4-5	Geroge Gratton 26	1
+ At I	RPI Holiday Tourney, Tr	oy, N.Y.		Albert Slivinski 19	C
* WC	HA Game			Gar Beckstead 6	C
-				Warren Gregg 6	C
1959	-60 Stats GP G	A P	P/M	Garth Perry 2	C
	Morelli 31 34	31 65	-	UND Totals 29 10	
	nomlinson 32 20	22 42		Opp Totals 29 15	
	olpitts 32 18	23 41			
	LaFrance 32 12	26 38		Goaltending GA/	Δ
Art N		15 35		George Gratton 5.0	
Ronl		15 27		Warren Gregg 4.	
	Aerrifield 32 8	19 27		UND Totals 5.	
	Walford 32 13	7 20		Opp Totals 3.4	
	ie Haley 32 6	14 20		UND shutouts: none.	4
				UND shutouts: none.	
	Thullner 32 5	11 16			
	Roseborough32 3	6 9		1961	-(
	Larson 25 1	67		Overall: 9-17-0	
	livinski 24 1	5 6		WCHA: 7-11-0 (5th)	
	Gray 32 3	1 4		Coach: Barry Thorndycr	rat
	n Lyndon 11 0	3 3		Captains: John Gray (C)	
	Beckstead 10 1	0 1		Curt Roseborough (A)	<i>''</i>
	ge Graffton 30 0	0 0		curriosesorougn (ri)	
			143/309	N17 Winnipeg Range	
Opp	Totals 32 115	158 273	138/334	N18 Winnipeg Range	
				N25 Winnipeg Maroo	
	tending GAA	SV%	W-L-T	D1 Michigan State*	
Geor	ge Gratton 3.33	.873		D2 Michigan State*	
Gene	otto 5.00	.754		D9 Winnipeg Maroor	
UND	Totals 3.59	.855	19-11-2	1.5	15
Opp.	Totals 4.88	.865	11-19-2	5	
UND	shutouts: Gratton 1.			D16 Michigan*	
				D18 Colorado Colleg	
	1060 6	1		D19 Colorado Colleg	
_	1960-6	1		D19 Colorado Collego J1 Des Moines	
	r all: 9-19-1	1		D19 Colorado Colleg J1 Des Moines J5 Denver*	
WCH	r all: 9-19-1 I A: 7-16-1 (5th)			D19 Colorado Colleg J1 Des Moines J5 Denver* J6 Denver*	
WCH Coac	r all: 9-19-1 I A: 7-16-1 (5th) : h: Barry Thorndycraft			D19Colorado CollegJ1Des MoinesJ5Denver*J6Denver*J12Denver*	
WCH Coac	r all: 9-19-1 I A: 7-16-1 (5th)		lford (A)	D19Colorado CollegJ1Des MoinesJ5Denver*J6Denver*J12Denver*J13Denver*	
WCH Coac Capt	r all: 9-19-1 I A: 7-16-1 (5th) : h: Barry Thorndycraft r ains: John Gray (C), G	erry Wa	.,	D19 Colorado Colleg J1 Des Moines J5 Denver* J6 Denver* J12 Denver* J13 Denver* J19 Michigan Tech*	
WCH Coac Capt N19	rall: 9-19-1 IA: 7-16-1 (5th) :h: Barry Thorndycraft rains: John Gray (C), G Estevan Bruins	erry Wa W	6-1	D19 Colorado Colleg J1 Des Moines J5 Denver* J6 Denver* J12 Denver* J13 Denver* J13 Denver* J19 Michigan Tech* J20 Michigan Tech*	
WCH Coac Capt	rall: 9-19-1 IA: 7-16-1 (5th) Ih: Barry Thorndycraft ains: John Gray (C), G Estevan Bruins Michigan Tech*	erry Wa	.,	D19 Colorado Colleg J1 Des Moines J5 Denver* J6 Denver* J12 Denver* J13 Denver* J19 Michigan Tech*	
WCH Coac Capt N19	rall: 9-19-1 IA: 7-16-1 (5th) :h: Barry Thorndycraft :ains: John Gray (C), G Estevan Bruins Michigan Tech* Michigan Tech*	erry Wa W	6-1	D19Colorado CollegJ1Des MoinesJ5Denver*J6Denver*J12Denver*J13Denver*J19Michigan Tech*J20Michigan Tech*F2Michigan Tech*F3Michigan Tech*	
WCH Coac Capt N19 N25	rall: 9-19-1 IA: 7-16-1 (5th) Ih: Barry Thorndycraft ains: John Gray (C), G Estevan Bruins Michigan Tech*	erry Wa W W	6-1 6-4	D19Colorado CollegJ1Des MoinesJ5Denver*J6Denver*J12Denver*J13Denver*J19Michigan Tech*J20Michigan Tech*F2Michigan Tech*	
WCH Coac Capt N19 N25 N26	rall: 9-19-1 IA: 7-16-1 (5th) :h: Barry Thorndycraft :ains: John Gray (C), G Estevan Bruins Michigan Tech* Michigan Tech*	erry Wa W W L	6-1 6-4 1-8	D19Colorado CollegJ1Des MoinesJ5Denver*J6Denver*J12Denver*J13Denver*J19Michigan Tech*J20Michigan Tech*F2Michigan Tech*F3Michigan Tech*	
WCH Coac Capt N19 N25 N26 D2	rall: 9-19-1 IA: 7-16-1 (5th) Ih: Barry Thorndycraft ains: John Gray (C), G Estevan Bruins Michigan Tech* Michigan Tech* Michigan Tech*	erry Wa W W L L	6-1 6-4 1-8 2-7	D19Colorado CollegJ1Des MoinesJ5Denver*J6Denver*J12Denver*J13Denver*J19Michigan Tech*J20Michigan Tech*F2Michigan Tech*F3Michigan Tech*F9Minnesota*	
WCH Coac Capt N19 N25 N26 D2 D3	rall: 9-19-1 IA: 7-16-1 (5th) th: Barry Thorndycraft ains: John Gray (C), G Estevan Bruins Michigan Tech* Michigan Tech* Michigan Tech* Michigan Tech*	erry Wa W W L L L	6-1 6-4 1-8 2-7 3-5	D19Colorado CollegJ1Des MoinesJ5Denver*J6Denver*J12Denver*J13Denver*J19Michigan Tech*J20Michigan Tech*F3Michigan Tech*F3Michigan Tech*F9Minnesota*F10Minnesota*	
WCH Coac Capt N19 N25 N26 D2 D3 D9	rall: 9-19-1 (A: 7-16-1 (5th) th: Barry Thorndycraft rains: John Gray (C), G Estevan Bruins Michigan Tech* Michigan Tech* Michigan Tech* Michigan Tech* Michigan* Michigan*	erry Wa W W L L L L	6-1 6-4 1-8 2-7 3-5 2-6	D19Colorado CollegJ1Des MoinesJ5Denver*J6Denver*J12Denver*J13Denver*J19Michigan Tech*J20Michigan Tech*F2Michigan Tech*F3Michigan Tech*F9Minnesota*F10Minnesota*F14Warroad Lakers	
WCH Coac Capt N19 N25 N26 D2 D3 D9 D10	rall: 9-19-1 (A: 7-16-1 (5th) th: Barry Thorndycraft rains: John Gray (C), G Estevan Bruins Michigan Tech* Michigan Tech* Michigan Tech* Michigan Tech* Michigan* Michigan*	erry Wa W U L L L L L	6-1 6-4 1-8 2-7 3-5 2-6 5-6	D19Colorado CollegJ1Des MoinesJ5Denver*J6Denver*J12Denver*J13Denver*J19Michigan Tech*J20Michigan Tech*F3Michigan Tech*F9Minnesota*F10Minnesota*F14Warroad LakersF15Warroad Lakers	
WCH Coac Capt N19 N25 N26 D2 D3 D9 D10 D12	rall: 9-19-1 IA: 7-16-1 (5th) th: Barry Thorndycraft rains: John Gray (C), G Estevan Bruins Michigan Tech* Michigan Tech* Michigan Tech* Michigan* Michigan* Denver*	erry Wa W U L L L L L L	6-1 6-4 1-8 2-7 3-5 2-6 5-6 2-7	D19Colorado CollegJ1Des MoinesJ5Denver*J6Denver*J12Denver*J13Denver*J19Michigan Tech*J20Michigan Tech*F3Michigan Tech*F9Minnesota*F10Winnesota*F14Warroad LakersF23Minnesota*	e'
WCH Coac Capt N19 N25 N26 D2 D3 D9 D10 D12 D12 D13	rall: 9-19-1 IA: 7-16-1 (5th) th: Barry Thorndycraft ains: John Gray (C), G Estevan Bruins Michigan Tech* Michigan Tech* Michigan Tech* Michigan Tech* Michigan Tech* Michigan Tech* Michigan* Denver* Denver* Michigan*	erry Wa W U L L L L L L L L	6-1 6-4 1-8 2-7 3-5 2-6 5-6 2-7 1-5	D19Colorado CollegJ1Des MoinesJ5Denver*J6Denver*J12Denver*J13Denver*J19Michigan Tech*F2Michigan Tech*F3Michigan Tech*F9Minnesota*F10Minnesota*F15Warroad LakersF23Minnesota*F24Minnesota*	e'
WCH Coac Capt N19 N25 N26 D2 D3 D9 D10 D12 D13 D16	rall: 9-19-1 IA: 7-16-1 (5th) IA: 7-16-1 (5th) IA: Barry Thorndycraft ains: John Gray (C), G Estevan Bruins Michigan Tech* Michigan Tech* Michigan Tech* Michigan Tech* Michigan Tech* Michigan Tech* Michigan Tech* Michigan Tech* Michigan* Denver* Denver* Michigan* Michigan* Michigan* Michigan*	erry Wa W U L L L L L L T	6-1 6-4 1-8 2-7 3-5 2-6 5-6 2-7 1-5 2-2 OT	D19Colorado CollegJ1Des MoinesJ5Denver*J6Denver*J12Denver*J13Denver*J19Michigan Tech*F2Michigan Tech*F3Michigan Tech*F9Minnesota*F10Minnesota*F14Warroad LakersF23Minnesota*F24Minnesota*F24Minnesota*F27Swedish Nationa	e'
WCH Coac Capt N19 N25 N26 D2 D3 D9 D10 D12 D13 D16 D17 D30	rall: 9-19-1 IA: 7-16-1 (5th) th: Barry Thorndycraft rains: John Gray (C), G Estevan Bruins Michigan Tech* Michigan Tech* Michigan Tech* Michigan Tech* Michigan* Denver* Denver* Denver* Michigan* Michigan* Michigan* Michigan* Michigan* Michigan* Michigan* Michigan* Michigan* Michigan* Michigan*	erry Wa W L L L L L L L L L L L L L L L L L	6-1 6-4 1-8 2-7 3-5 2-6 5-6 2-7 1-5 2-2 OT 2-4 3-4	D19Colorado CollegJ1Des MoinesJ5Denver*J6Denver*J12Denver*J13Denver*J19Michigan Tech*J20Michigan Tech*F2Michigan Tech*F3Michigan Tech*F9Minnesota*F10Minnesota*F15Warroad LakersF15Warroad LakersF23Minnesota*F24Minnesota*F27Swedish Nationationation+ At Roseau, Minn.	e'
WCH Coac Capt N19 N25 N26 D2 D3 D9 D10 D12 D13 D16 D17 D30 J5	rall: 9-19-1 A: 7-16-1 (5th) A: Barry Thorndycraft rains: John Gray (C), G Estevan Bruins Michigan Tech* Michigan Tech* Michigan Tech* Michigan* Denver* Denver* Michigan* Denver* Michigan Nationals Warroad Lakers	erry Wa W L L L L L L L L L L L L L L L L L	6-1 6-4 1-8 2-7 3-5 2-6 5-6 2-7 1-5 2-2 OT 2-4 3-4 7-5	D19 Colorado Colleg J1 Des Moines J5 Denver* J6 Denver* J12 Denver* J13 Denver* J19 Michigan Tech* J20 Michigan Tech* F2 Michigan Tech* F3 Michigan Tech* F9 Minnesota* F14 Warroad Lakers F15 Warroad Lakers F15 Warroad Lakers F23 Minnesota* F24 Minnesota* F27 Swedish Nationa + At Roseau, Minn. * WCHA Game	e'
WCH Coac Capt N19 N25 D2 D3 D9 D10 D12 D13 D16 D17 D30 J5 J9	rall: 9-19-1 A: 7-16-1 (5th) A: F-16-1 (5th) A: Barry Thorndycraft rains: John Gray (C), G Estevan Bruins Michigan Tech* Michigan Tech* Michigan Tech* Michigan* Michigan* Denver* Denver* Denver* Michigan* Michigan* Michigan* Michigan* Michigan* Michigan* Michigan* Michigan* Michigan* Denver* Denver* Michigan Rationals Warroad Lakers Colorado College*	erry Wa W L L L L L L L U U U U U U U U	6-1 6-4 1-8 2-7 3-5 2-6 5-6 2-7 1-5 2-2 OT 2-4 3-4 7-5 4-9	D19Colorado CollegJ1Des MoinesJ5Denver*J6Denver*J12Denver*J13Denver*J19Michigan Tech*F2Michigan Tech*F3Michigan Tech*F4Winnesota*F10Minnesota*F14Warroad LakersF15Warroad LakersF23Minnesota*F24Minnesota*F25Swedish Nationa+ At Roseau, Minn.* WCHA Game1961-62 StatsGP	e' al: G
WCH Coac Capt N19 N25 N26 D2 D3 D9 D10 D12 D13 D16 D17 D30 J5 J9 J10	rall: 9-19-1 IA: 7-16-1 (5th) th: Barry Thorndycraft rains: John Gray (C), G Estevan Bruins Michigan Tech* Michigan Tech* Michigan Tech* Michigan* Denver* Denver* Denver* Michigan* Michigan* Michigan* Michigan* Michigan* Michigan* Michigan* Michigan* Michigan* Michigan* Convad Lakers Colorado College*	erry Wa W L L L L L L L U U W L W	6-1 6-4 1-8 2-7 3-5 2-6 5-6 2-7 1-5 2-2 OT 2-4 3-4 3-4 7-5 4-9 10-5	D19Colorado CollegJ1Des MoinesJ5Denver*J6Denver*J12Denver*J13Denver*J19Michigan Tech*F2Michigan Tech*F3Michigan Tech*F9Minnesota*F10Minnesota*F14Warroad LakersF23Minnesota*F24Minnesota*F24Minnesota*F27Swedish Nationa+ At Roseau, Minn.* WCHA Game1961-62 StatsGPAl McLean26	e* al: 19
WCH Coac Capt N19 N25 N26 D2 D3 D9 D10 D12 D13 D16 D17 D30 J5 J9 J10 J13	rall: 9-19-1 (A: 7-16-1 (5th) th: Barry Thorndycraft ains: John Gray (C), G Estevan Bruins Michigan Tech* Michigan Tech* Michigan Tech* Michigan Tech* Michigan Tech* Michigan Tech* Michigan Tech* Michigan Renver* Michigan* Denver* Michigan* Michiga	erry Wa W L L L L L L L U U U U U U U U	6-1 6-4 1-8 2-7 3-5 2-6 5-6 2-7 1-5 2-2 OT 2-4 3-4 7-5 4-9 10-5 1-15	D19 Colorado Colleg J1 Des Moines J5 Denver* J6 Denver* J12 Denver* J13 Denver* J14 Denver* J15 Denver* J16 Denver* J17 Denver* J18 Denver* J19 Michigan Tech* F2 Michigan Tech* F3 Michigan Tech* F9 Minnesota* F10 Minnesota* F14 Warroad Lakers F15 Warroad Lakers F23 Minnesota* F24 Minnesota* F27 Swedish Nationa* + At Roseau, Minn. * * WCHA Game 1961-62 Stats GP Al McLean 26 Bob Bartlet 25	e'' G 119
WCH Coac Capt N19 N25 D2 D3 D9 D10 D12 D13 D16 D17 D30 J5 J9 J10 J13 J14	rall: 9-19-1 IA: 7-16-1 (5th) th: Barry Thorndycraft rains: John Gray (C), G Estevan Bruins Michigan Tech* Michigan Tech* Michigan Tech* Michigan Tech* Michigan* Denver* Denver* Denver* Michigan* Russian Nationals Warroad Lakers Colorado College* Denver* Denver* Denver*	erry Wa W L L L L L L L U U U U U U U U U U	6-1 6-4 1-8 2-7 3-5 2-6 5-6 2-7 1-5 2-2 OT 2-4 3-4 7-5 4-9 10-5 1-15 2-6	D19Colorado CollegJ1Des MoinesJ5Denver*J6Denver*J12Denver*J13Denver*J19Michigan Tech*F2Michigan Tech*F3Michigan Tech*F9Minnesota*F10Minnesota*F14Warroad LakersF15Warroad LakersF23Minnesota*F24Minnesota*F27Swedish Nationa+ At Roseau, Minn.* WCHA Game1961-62 StatsGPAl McLean26Bob Bartlet25Ernie Dyda26	e'' G 119 113
WCH Coac Capt N19 N25 D2 D3 D9 D10 D12 D13 D16 D17 D30 J5 J9 J10 J13 J14 J16	rall: 9-19-1 A: 7-16-1 (5th) A: F-16-1 (5th) A: Barry Thorndycraft rains: John Gray (C), G Estevan Bruins Michigan Tech* Michigan Tech* Michigan Tech* Michigan* Denver* Denver* Denver* Michigan* Michigan* Michigan* Michigan* Michigan* Michigan* Michigan* Colorado College* Denver* Denver* Denver* Colorado College*	erry Wa W L L L L L L L U U L L L L	6-1 6-4 1-8 2-7 3-5 2-6 5-6 2-7 1-5 2-2 OT 2-4 3-4 7-5 4-9 10-5 1-15 2-6 4-9	D19Colorado CollegJ1Des MoinesJ5Denver*J6Denver*J12Denver*J13Denver*J19Michigan Tech*F2Michigan Tech*F3Michigan Tech*F9Minnesota*F10Minnesota*F15Warroad LakersF23Minnesota*F24Minnesota*F27Swedish Nationa+ At Roseau, Minn.* WCHA Game1961-62 StatsGPAl McLean26Bob Bartlet25Ernie Dyda26Dan Ross24	e' G G G G G G G G G G G G G G G G G G G
WCH Coac Capt N19 N25 D2 D3 D9 D10 D12 D13 D16 D17 D30 J5 J9 J10 J13 J14 J16 J17	rall: 9-19-1 A: 7-16-1 (5th) A: 7-16-1 (5th) A: Barry Thorndycraft rains: John Gray (C), G Estevan Bruins Michigan Tech* Michigan Tech* Michigan Tech* Michigan* Michigan* Denver* Denver* Michigan* Michigan* Michigan* Michigan* Michigan* Colorado College* Colorado College* Colorado College* Colorado College*	erry Wa W L L L L L L T L W L L U W	6-1 6-4 1-8 2-7 3-5 2-6 5-6 2-7 1-5 2-2 OT 2-4 3-4 7-5 4-9 10-5 1-15 2-6 4-9 5-2	D19Colorado CollegJ1Des MoinesJ5Denver*J6Denver*J12Denver*J13Denver*J19Michigan Tech*F2Michigan Tech*F3Michigan Tech*F4Warnoad LakersF10Minnesota*F14Warroad LakersF23Minnesota*F24Minnesota*F25Swedish Nationa+ At Roseau, Minn.* WCHA Game1961-62 StatsGPAl McLean26Bob Bartlet25Ernie Dyda26Dan Ross24George Goodacre26	e'' G 119 111 111 2
WCH Coac Capt N19 N25 D2 D3 D9 D10 D12 D13 D16 D17 D30 J5 J9 J10 J13 J14 J16 J17 J20	rall: 9-19-1 A: 7-16-1 (5th) A: 7-16-1 (5th) A: Barry Thorndycraft ains: John Gray (C), G Estevan Bruins Michigan Tech* Michigan Tech* Michigan Tech* Michigan* Michigan* Denver* Denver* Michigan* Russian Nationals Warroad Lakers Colorado College* Denver* Denver* Denver* Colorado College* Colorado College* Colorado College* Colorado College* Colorado College* Colorado College* Colorado College*	erry Wa W U L L L L L L U U U U U U U U U U U U	6-1 6-4 1-8 2-7 3-5 2-6 5-6 2-7 1-5 2-2 OT 2-4 3-4 7-5 4-9 10-5 1-15 2-6 4-9 5-2 3-9	D19Colorado CollegJ1Des MoinesJ5Denver*J6Denver*J12Denver*J13Denver*J19Michigan Tech*F2Michigan Tech*F3Michigan Tech*F4Warnoad LakersF14Warnoad LakersF23Minnesota*F24Minnesota*F25Swedish Nationa+ At Roseau, Minn.* WCHA Game1961-62 StatsGPAl McLean26Bob Bartlet25Ernie Dyda26Dan Ross24George Goodacre26Dan Storsteen26	e'' G 119 111 115 22 4
WCH Coac Capt N19 N25 D2 D3 D9 D10 D12 D13 D16 D17 D30 J5 J9 J10 J13 J14 J16 J17	rall: 9-19-1 A: 7-16-1 (5th) A: 7-16-1 (5th) A: Barry Thorndycraft rains: John Gray (C), G Estevan Bruins Michigan Tech* Michigan Tech* Michigan Tech* Michigan* Michigan* Denver* Denver* Michigan* Michigan* Michigan* Michigan* Michigan* Colorado College* Colorado College* Colorado College* Colorado College*	erry Wa W L L L L L L T L W L L U W	6-1 6-4 1-8 2-7 3-5 2-6 5-6 2-7 1-5 2-2 OT 2-4 3-4 7-5 4-9 10-5 1-15 2-6 4-9 5-2	D19Colorado CollegJ1Des MoinesJ5Denver*J6Denver*J12Denver*J13Denver*J19Michigan Tech*F2Michigan Tech*F3Michigan Tech*F4Warnoad LakersF10Minnesota*F14Warroad LakersF23Minnesota*F24Minnesota*F25Swedish Nationa+ At Roseau, Minn.* WCHA Game1961-62 StatsGPAl McLean26Bob Bartlet25Ernie Dyda26Dan Ross24George Goodacre26	e'' G 119 111 111 2

L L

w

w 6-3

W

2-9

4-3 4-2

4-3 OT

Michigan S Minnesota [:] Minnesota [:] HA Game	*		L L L		1-6 4-6 3-4	от
D-61 Stats olopitts Merrifield ey White Walford Storsteen Roseboroug ie Haley Stasiuk rge Goodacre erome elman cy White ge Gratton rt Slivinski Beckstead en Gregg h Perry Totals Totals	29 29 29 23				6 11 10 11 21 7 9 10 11	
l tending ge Gratton en Gregg Totals Totals shutouts: no	2	5.0 1.5 5.2 3.4	SV .85 .86 .85	50 50 52	9-1	• L-T 9-1 ∙9-1
1 rall: 9-17-0 IA: 7-11-0 (51 :h: Barry Tho cains: John G Roseboroug	rndy iray (craft	_	Dyda	a (A),	
Winnipeg Winnipeg Michigan S Michigan S Michigan* Colorado C Colorado C Des Moines Denver* Denver* Denver* Denver* Denver* Michigan T Michigan T Michigan T Michigan T Michigan T Minnesota' Warroad L Warroad L Warroad L Minnesota Swedish N Roseau, Minn HA Game	Rang Marc State State State Marco Colle Colle Colle S S Fech [*] ech [*] ech [*] * aker * * aker * * atior	gers pons * * ge* ge* * * * * *	L W U L L U U U U U U U U U U U U U U U	, , , , , ,	9-3 6-3 2-4 3-5 6-4 3-7 2-5 9-4 9-4 9-4 3-4 4-2 2-6 2-6 1-2 2-6 2-6 1-2 2-6 3-5 1-6 9-4 4-5 2-6 9-4 4-5 2-6 9-4 4-5 2-6 9-4 4-5 2-5 2-6 9-4 4-5 2-6 2-6 3-7 2-5 3-4 4-5 2-6 3-7 2-5 3-4 4-5 2-6 3-4 4-5 2-6 3-7 2-5 2-6 3-4 4-5 2-6 3-7 2-5 2-6 3-6 1-6 2-6 3-7 2-5 2-6 3-6 1-2 2-6 3-7 2-7 2-6 2-6 3-7 2-7 2-6 3-5 2-6 3-5 -11 3-5 -11 3-5 -11 3-5 -12 3-5 -11 3-5 -11 3-5 -11 3-5 -11 3-5 -11 3-5 -11 3-5 -11 3-5 -11 3-5 -11 3-5 -11 3-5 -11 3-5 -11 3-5 -11 3-5 -11 3-5 -11 3-5 -11 3-5 -11 3-5 -11 3-5 -11 3-5 -11 3-5 -11 3-5 -11 3-5 -11 3-5 -11 -15 -11 -15 -11 -15 -11 -15 -11 -15 -11 -15 -11 -15 -11 -15 -11 -15 -11 -15 -11 -15 -11 -15 -11 -15 -11 -15 -11 -15 -11 -15 -11 -15 -11 -15 -11 -15 -11 -15 -11 -15 -11 -15 -11 -15 -11 -15 -11 -15 -11 -15 -11 -15 -11 -15 -15 -15 -15 -15 -15 -15 -15 -15 -15 -15 -15 -15 -15 -15 -15 -15 -15 -15 -15 -15 -15 -15 -15 -15 -15 -15 -15 -15 -15 -15 -15 -15 -15 -15 -15 -15 -15 -15 -15 -15 -15 -15 -15 -15 -15 -15 -15 -15 -15 -15 -15 -15 -15 -15 -15 -15 -15 -15 -15 -15 -15 -15 -15 -15 -15 -15 -15 -15-15 -15 -15-15 -15-15-15-15-15-15-15-15	от от от
I- 62 Stats cLean	GP 26	G 19	A 19	Р 38		P/M /19

1961-62 Stats	GP	G	Α	Р	P/M
Al McLean	26	19	19	38	8/19
Bob Bartlet	25	13	16	29	16/42
Ernie Dyda	26	11	10	21	5/10
Dan Ross	24	15	4	19	5/10
George Goodacre	26	2	16	18	16/40
Dan Storsteen	26	4	13	17	17/34
Jack Matheson	25	6	9	15	10/23
Dave Merrifield	15	5	9	14	12/32
Gerorge Chigol	26	6	6	12	3/14
Curt Roseboroug	h25	4	5	9	8/24
Pete Stasiuk	26	2	7	9	8/24
John Gray	25	4	2	6	3/6

F3

F4

F24

Minnesota*

Minnesota*

F10 Michigan State*

F11 Michigan State*

Michigan State*

Granger Evans

YEAR-BY-YEAR RESULTS

3/6

Bill C I	~~		-	ž	10/07
Bill Selman	22	0	5	5	13/37
Maurice Roberge	17	0	4	4	-,
John Sutherland	22	1	3	4	21/58
Don Stokaluk	18	1	2	3	1/2
Bill Borlase	6	0	2	2	0/0
Dudley Otto	24	0	0	0	2/4
Warren Greg	2	0	0	0	1/2
UND Totals	26	96	135	231	162/399
Opp Totals	26	123	165	288	146/325
Goaltending	GAA		S۱	/%	W-L-T
Dudley Otto	4	4.5	.863		
Warren Gregg	(5.5	.5 .800		
Gerorge Boland	2	2.0	.8	89	
UND Totals	4.	73	.8	60	9-17-0
Opp Totals	3.	69	.8	22	17-9-0
UND shutouts: no	ne.				
10	962	2-6	:3		
1.	202				
NGAA	~				-
NCAA (9 <i>i1</i>	11/	121	M	

22 3 3 6

WCHA CHAMPIONS

	all: 22-7-3								
WCHA: 11-5-2 (t-1st) Coach: Barry Thorndycraft									
				\sim					
	ains: Sonny					ge			
G000	lacre (A), Dar	1 Sto	rstee	en (A)				
N24	Winnipeg I	Mon	arch	s W	,	7-2			
N30	Minnesota			S N	-	4-1			
D1	Minnesota			N	-	7-1			
D7	Michigan St		Ŵ	-	11-4				
D8	Michigan St			L		5-6			
D14	Winnipeg I			W		2-1			
D15	Winnipeg I			W		0-1			
D18	Minnesota-			L		1-4			
D19	Minnesota-			W	/	7-3			
J4	Michigan T			W	1	4-2			
J5	Michigan T	ech	ĸ-	т		3-3 OT			
J11	Minnesota*			W	/	6-4			
J12	Minnesota*			W	/	3-2			
J17	St. Bonifac	e		W	/ 1	0-2			
J25	Denver*			W	1	7-4			
J26	Denver*			W	1	3-1			
F2	Winnipeg I	Marc	oons	т	•	2-2			
F8	Michigan Te			L		0-3			
F9	Michigan Te	ch*		L		1-5			
F12	Denver*			L		1-3			
F13	Colorado C	olleg	je*	W	-	7-1			
F15	Denver*			L		2-3			
F16	Colorado C		je*	N		7-6			
F22 F23	Minnesota Minnesota			N N		4-3 4-3			
F23 M1	Michigan*			Т		4-3 2-2 OT			
M2	Michigan*			, N		6-5			
	A PLAYOFFS	5				•••			
M7	Michigan T			W	1	2-0			
M8	Michigan T	ech		W	1	6-1			
M9	Denver			L		4-5 OT			
NCAA	A TOURNAME	NT							
M14	Boston Coll	ege	\$\$	W		8-2			
M16	Denver\$\$\$			N		6-5			
	mifinal, Ches								
\$\$\$ T	itle game, Ch	estn	ut Hil	II, Ma	ISS.				
			-		-	-			
	- 63 Stats :Lean	GP	G 19	A 34	P	P/M			
	Merrifield	32 32	21	34 30	53 51	18/53 10/28			
		32 32	21	50 14	34	2/4			
	ie Gurba	52		14	35	2/4 9/21			
	an Chigal								
Ermin	ge Chigol	32	16						
	Dyda	32	14	20	34	2/4			
Dan F	Dyda Ross	32 32	14 15	20 15	34 30	2/4 8/16			
Dan F Geor	Dyda Ross ge Goodacre	32 32 32	14 15 3	20 15 14	34 30 17	2/4 8/16 24/48			
Dan F Geor Don S	Dyda Ross ge Goodacre Stokaluk	32 32 32 32 32	14 15 3 11	20 15 14 5	34 30 17 16	2/4 8/16 24/48 5/13			
Dan F Geor Don S Jack F	Dyda Ross ge Goodacre Stokaluk Matheson	32 32 32 32 32 29	14 15 3 11 8	20 15 14 5 8	34 30 17 16 16	2/4 8/16 24/48 5/13 17/34			
Dan F Georg Don S Jack F Will S	Dyda Ross ge Goodacre Stokaluk Matheson tirrett	32 32 32 32 32 29 27	14 15 3 11 8 8	20 15 14 5 8 4	34 30 17 16 16 12	2/4 8/16 24/48 5/13 17/34 6/12			
Dan F Georg Don S Jack J Will S John	Dyda Ross ge Goodacre Stokaluk Matheson tirrett Sutherland	32 32 32 32 29 27 32	14 15 3 11 8 8 3	20 15 14 5 8 4 8	34 30 17 16 16 12 11	2/4 8/16 24/48 5/13 17/34 6/12 13/36			
Dan F Georg Don S Jack I Will S John Bill Se	Dyda Ross ge Goodacre Stokaluk Matheson tirrett Sutherland elman	32 32 32 32 29 27 32 26	14 15 3 11 8 8 3 0	20 15 14 5 8 4 8 9	34 30 17 16 16 12 11 9	2/4 8/16 24/48 5/13 17/34 6/12 13/36 3/6			
Dan F Georg Don S Jack J Will S John Bill Se Maur	Dyda Ross ge Goodacre Stokaluk Matheson tirrett Sutherland	32 32 32 32 29 27 32	14 15 3 11 8 8 3	20 15 14 5 8 4 8	34 30 17 16 16 12 11	2/4 8/16 24/48 5/13 17/34 6/12 13/36			

Arnold Steeves UND Totals	5 32	0 162	1 231	1 393	1 168/3	/2 70
Opp Totals	32	91	121	212	158/3	32
Goaltending	G	AA	S١	/%	W-L	-т
Joe Lech	2.60		.8	887		
Dudley Otto	2	.75	.8	370		
George Baland	1	.00	.9	910		
UND Totals	2	.84	.884		22-7	-3
Opp Totals	5	.06	.8	368	7-22	-3
UND shutouts: Le	ch 1					
						_

1963-64 Overall: 12-11-2 WCHA: 5-8-1 (5th) Coach: Barry Thorndycraft Captain: Sonny Roberge N29 Brandon Wheat Kings W 4-1 N30 Brandon Wheat Kings L 2-4 1-1 OT D7 Denver* т D8 Denver* L 1-6 **U.S. National Team** D16 1-3 L D20 Minnesota-Duluth W 2-1 D21 Minensota-Duluth W 5-2 6-4 J8 Warroad Lakers w J10 Colorado College* w 7-2 Colorado College* w J11 5-3 Warroad Lakers w J28 4-2 J31 Denver* L 1-2 F1 Denver* 2-4 L F7 Michigan Tech* L 0-3 F8 Michigan Tech* W 3-2 Michigan Tech* F14 н 1-2 Michigan Tech* F15 w 4-1 F21 Minnesota-Duluth w 8-5 F22 Minnesota-Duluth w 5-0 F28 Minnesota* L 2-4 Minnesota* F29 L 4-5 OT M6 Minnesota* L 3-5 M7 Minnesota* W 3-1 WCHA PLAYOFFS M12 Denver L 2-6 т M13 Denver 3-3 * WCHA Game 1963-64 Stats GP G A Ρ P/M 25 12 11 25 Gerry Kell 7/14 Wavne Gurba 25 11 12 23 9/18 Terry Casey 25 7 12 19 2/4 Dave Mazur 25 5 9 14 6/12 Granger Evans 24 6 7 13 6/15 George Chigol 25 5 7 12 7/14 Don Stokaluk 25 4 8 12 3/6 24 Jim Dixon 5 6 11 2/4 Roy Davidson 23 5 10 17/345 John Sutherland 25 3 б 9 19/38 Maurice Roberge 25 3 5 8 9/18 21 4 7 Paul Rygh 3 2/4 Will Stirrett 20 3 7 6/12 4 15/30 **Bill Borlase** 2 3 5 22 **Bill Wilms** 19 2 1 3 0/0 Ken Walters 15 1 0 1 0/0 **Rick Ulvin** 12 0 2/4 1 1 25 79 101 180 114/231 **UND** Totals 25 72 104 176 101/236 **Opp Totals** Goaltending GAA SV% W-L-T Joe Lech 2.69 .900 George Baland 5.00 .792 Bill Howard 4.00 .892 UND Totals 2.84 894 12-11-2 Opp Totals 3.16 .913 11-12-2 UND shutouts: Lech 1.

1964-65

WCHA CHAMPIONS

Overall: 25-8-0

WCHA: 13-3-0 (1st) Coach: R.H. "Bob" Peters Captains: Don Ross (C), Gerry Kell (A), Dave Mazur (A)

N20 I	Brandon W	hea	t K in	as W	/ 1	3-1
	Brandon W			-		5-1
	Minnesota-			J N		5-4
N28 I	Minnesota-	Dulu	ıth	W	/	6-5 OT
D4 I	Michigan Te	ech*		L		2-3
D5 I	Michigan Te	ech*		L		2-4
	South St. P				1	6-4
	South St. P					7-1
	Michigan T			W		2-1
	Michigan T			W		6-3
	Waterloo Bl					7-0
	Rochester N	/lusta	angs			4-6
	Michigan*			N N		7-3
	Michigan* Denver*			N		4-2 4-2
	Denver*			Ň		4-2 5-4
	Minnesota*	÷		Ŵ		5-4 OT
	Minnesota*			Ň		3-1
	U. of Alber			Ŵ		7-2
	U. of Alber			w	1	8-2
F12	Minnesota	-Dul	uth	L		5-7
F13	Minnesota	-Dul	uth	W	1	9-3
F16 (Colorado Co	olleg	e*	W	/	8-2
	Denver*			L		4-5
	Denver*			N		5-3
	Colorado Co		le*	N		7-6 OT
	Minnesota			W	-	6-0
	Minnesota			W	/	5-4
	PLAYOFFS				,	7 1
	Michigan S Michigan S			N L		7-1 4-6
	Michigan T			1		4-0 4-6
	TOURNAM			-		4-0
	Boston Coll			L		3-4
		ege,		N	/	9-5
M20 I	Brown\$\$\$ hifinal, Provi	5		W	/	9-5
M20 \$\$ Sem	Brown\$\$\$ hifinal, Provi	denc	e, R.I	. v		
M20 \$\$ Sem \$\$\$ Th	Brown\$\$\$	denc	e, R.I	. v		
M20 \$\$ Sem \$\$\$ Th * WCH	Brown\$\$\$ hifinal, Provi ird-place ga A Game	denc ime,	e, R.I Provi	W I. idenc	e, R.	I.
M20 I \$\$ Sem \$\$\$ Th * WCH, 1964-0	Brown\$\$\$ nifinal, Provi ird-place ga A Game 65 Stats	denc ime, GP	e, R.I Provi G	W I. idenc A	те, R. Р	l. P/M
M20 I \$\$ Sem \$\$\$ Th * WCH 1964-0 Gerry F	Brown\$\$\$ nifinal, Provi ird-place ga A Game 65 Stats Kell	denc ime, GP 33	re, R.I Provi G 24	W idenc A 31	e, R. P 55	<i>I.</i> P/M 15/42
M20 H \$\$ Sem \$\$\$ Th * WCH 1964-0 Gerry H Dennis	Brown\$\$\$ nifinal, Provi ird-place ga A Game 65 Stats Kell 5 Hextall	denc ime, GP 33 33	e, R.I Provi G 24 17	W idenc A 31 36	e, R. P 55 53	<i>P/M</i> 15/42 12/33
M20 H \$\$ Sem \$\$\$ Th * WCH, 1964-0 Gerry H Dennis Dave N	Brown\$\$\$ nifinal, Provi ird-place ga A Game 65 Stats Kell 5 Hextall Aazur	denc ime, 33 33 33	re, R.I Provi G 24	W idenc A 31 36 30	e, R. P 55 53 46	<i>I.</i> 15/42 12/33 8/16
M20 H \$\$ Sem \$\$\$ Th: * WCH, 1964-0 Gerry H Dennis Dave M Terry C	Brown\$\$\$ nifinal, Provi ird-place ga A Game 65 Stats Kell 5 Hextall Aazur Casey	denc ime, 33 33 33 33	re, R.I Provi G 24 17 16	W idenc A 31 36	e, R. P 55 53	<i>P/M</i> 15/42 12/33
M20 H \$\$ Sem \$\$\$ Th * WCH, 1964-0 Gerry H Dennis Dave N	Brown\$\$\$ nifinal, Provi ird-place ga A Game 65 Stats Kell Kell Hextall Mazur Casey oyko	denc ime, 33 33 33	re, R.I Provi G 24 17 16 24	W idence A 31 36 30 21	e, R. P 55 53 46 45	<i>P/M</i> 15/42 12/33 8/16 4/8
M20 I \$\$ Serr \$\$\$ Th: * WCH, 1964-0 Gerry F Dennis Dave M Terry C Bob St Don Ro	Brown\$\$\$ nifinal, Provi ird-place ga A Game 65 Stats Kell Kell Hextall Mazur Casey oyko	denc ime, 33 33 33 33 33 33	re, R.I Provi 24 17 16 24 19	W idenc A 31 36 30 21 21	e, R. P 55 53 46 45 40	I. 15/42 12/33 8/16 4/8 16/32
M20 I \$\$ Serr \$\$\$ Th. * WCH, 1964-0 Gerry F Dennis Dave M Terry C Bob St Don Ro Dave J Brian S	Brown\$\$\$ nifinal, Provi ird-place ga A Game 65 Stats Kell as Hextall Aazur Casey oyko oss anaway ctrimbiski	denc ime, 33 33 33 33 33 33 33 33	e, R.I Provi 24 17 16 24 19 8	W idence A 31 36 30 21 21 29	re, R. P 55 53 46 45 40 37	I. 15/42 12/33 8/16 4/8 16/32 18/36
M20 I \$\$ Sem \$\$\$ Th. * WCH. 1964-(Gerry F Dennis Dave M Terry C Bob St Don Re Don Re Don Re Dave J Brian S Tom Ia	Brown\$\$\$ nifinal, Provi ird-place ga A Game 65 Stats Kell 5 Hextall Aazur Casey oyko oss anaway fitrimbiski nnone	dence ime, 1 33 33 33 33 33 33 33 33 33 33 33 33 32	G 24 17 16 24 19 8 19 12 12	W	P 55 53 46 45 40 37 33 33 29	<i>P/M</i> 15/42 12/33 8/16 4/8 16/32 18/36 10/20 24/54 4/8
M20 I \$\$ Sem \$\$5 Th. * WCH. 1964-(Gerry F Dennis Dave M Terry C Bob St Don Rc Dave J Brian S Tom Ia Bill Wil	Brown\$\$\$ hifinal, Provi ird-place ga A Game 65 Stats Kell b Hextall Aazur Lasey oyko oss anaway citrimbiski nnone ms	denc ime, 1 33 33 33 33 33 33 33 33 33 32 32 32	re, R.I Provi 24 17 16 24 19 8 19 12 14 14	W idenco A 31 36 30 21 21 21 29 14 21 15 13	P 55 53 46 45 40 37 33 33 29 27	I. 15/42 12/33 8/16 4/8 16/32 18/36 10/20 24/54 4/8 5/10
M20 I \$\$ Sem \$\$\$ Th: * WCH 1964- C Gerry F Donnis Dave M Terry C Bob St Don Ro Dave J Brian S Tom Ia Bill Will Roy Da	Brown\$\$\$ hifinal, Provi ird-place ga A Game 65 Stats Kell b Hextall Aazur Casey oyko oyko oyko oyko oyko oyko oyko oy	denc me, 33 33 33 33 33 33 33 33 33 33 32 32 32	re, R.I Provi 24 17 16 24 19 8 19 12 14 14 14 6	W idenco A 31 36 30 21 21 21 29 14 21 15 13 12	P 55 53 46 45 40 37 33 33 29 27 18	I. 15/42 12/33 8/16 4/8 16/32 18/36 10/20 24/54 4/8 5/10 34/68
M20 I \$\$ Sem \$\$\$ Th. * WCH. 1964- C Gerry I Donnis Dave M Terry C Bob St Don Re Don Re Don Re Don Re Don Re Don Re Don St Don Re Don St Don Re Don St Don Re Don St Don Re Don St Don Re Don St Don St Don Re Don St Don St	Brown\$\$\$ nifinal, Provi ird-place ga A Game 65 Stats Kell Azur Casey oyko oyko oyko oyko oyko oyko oyko oy	dence ime, i 33 33 33 33 33 33 33 33 33 32 32 32 33 33	re, R.I Provi 24 17 16 24 19 8 19 12 14 14 6 1	W 2. 31 36 30 21 29 14 21 29 14 21 15 13 12 13	P 55 53 46 45 40 37 33 33 29 27 18 14	I. 15/42 12/33 8/16 4/8 16/32 18/36 10/20 24/54 4/8 5/10 34/68 10/20
M20 I \$\$ Sem \$\$\$ Th * WCH, 1964- C Gerry F Dennis Dave M Terry C Bob St Don Re Dave J Brian S Tom Ia Bill Will Roy Da Jerry L Pete M	Brown\$\$\$ nifinal, Provi ird-place ga A Game 65 Stats Kell Azzur Casey oyko oyko oss anaway tirimbiski nnone ms avidson afond IcKenzie	dence ime, i 33 33 33 33 33 33 33 33 33 33 32 32 33 33	re, R.I Provi 24 17 16 24 19 8 19 12 14 14 6 1 1	W 2. idence 31 36 30 21 21 29 14 21 15 13 12 13 9	P 55 53 46 45 40 37 33 33 29 27 18 14 10	I. 15/42 12/33 8/16 4/8 16/32 18/36 10/20 24/54 4/8 5/10 34/68 10/20 34/68 10/20 34/8
M20 I \$\$ Sem \$\$\$ Th * WCH, 1964-C Gerry F Dennis Dave N Terry C Bob St Don Ro Dave J Brian S Tom Ia Bill Wil Roy Da Jerry L Pete M Bob Lil	Brown\$\$\$ nifinal, Provi ird-place ga A Game 65 Stats Kell Azur Casey oyko oyko oyko oss anaway Krimbiski nnone ms avidson afond lcKenzie llo	dence ime, 1 33 33 33 33 33 33 33 33 33 32 33 33 32 33 33	re, R.J. Provi 24 17 16 24 19 8 19 12 14 14 6 1 1 3	W 2. idence 31 36 30 21 21 29 14 21 15 13 12 13 9 3	P 55 53 46 45 40 37 33 33 29 27 18 14 10 6	I. 15/42 12/33 8/16 4/8 16/32 18/36 10/20 24/54 4/8 5/10 34/68 10/20 24/54 4/8 2/4
M20 I \$\$ Sem \$\$\$ Th * WCH, 1964-(Gerry F Dennis Dave N Terry C Bob St Don Ro Dave J Brian S Tom Ia Bill Wil Roy Da Jerry L Pete M Bob Lil Rick UI	Brown\$\$\$ ifinal, Provi ird-place ga A Game 65 Stats Kell S Hextall Aazur Casey oyko oyko oyko oyko oss anaway Krimbiski nnone ms avidson afond lcKenzie llo lvin	dence ime, 1 33 33 33 33 33 33 33 33 33 33 32 33 33	re, R.J. Provi 24 17 16 24 19 8 19 12 14 14 6 1 1 3 2	W deno A 31 36 30 21 29 14 21 15 13 12 13 9 3 3 3	re, R. 55 53 46 45 40 37 33 33 29 27 18 14 10 6 5	I. P/M 15/42 12/33 8/16 4/8 16/32 18/36 10/20 24/54 4/8 5/10 34/68 10/20 24/54 4/8 2/4 4/8 2/4 4/8
M20 I \$\$ Sem \$\$ Sem \$\$ Sem \$\$ Sem \$\$ Sem \$ WCH, 1964-0 Gerry H Dennis Dave M Terry C Bob St Don Ro Dave J Brian S Tom Ia Bill Wil Roy Da Jerry L Pete M Bob Lill Rick Ul Paul Ry	Brown\$\$\$ hifinal, Provi ird-place ga A Game 65 Stats Kell b Hextall Aazur Casey oyko oss anaway citrimbiski nnone ms avidson afond lcKenzie llo vvin ygh	dence ime, 1 33 33 33 33 33 33 33 33 33 33 33 33 33	re, R.J. Provi 24 17 16 24 19 8 19 12 14 14 6 1 1 3 2 2	W denoised A 31 36 30 21 29 14 21 13 12 13 9 3 1 3 1 2 1 3 1 2 1 3 1 3 1 1 1 1 1 1 1 1 1 1 1 1 1	P 55 53 46 45 40 37 33 33 29 27 18 14 10 6 5 3	I. 15/42 12/33 8/16 4/8 16/32 18/36 10/20 24/54 4/8 5/10 34/68 10/20 4/8 2/4 4/8 2/4
M20 I \$\$ Sem \$\$ Sem \$\$ Sem \$\$ Sem \$\$ Sem \$ \$ VCH Uennis Dave M Terry C Bob St Don Ro Dave J Brian S Tom Ia Bill Wil Roy Da Jerry L Pete M Bob Lill Rick Ul Paul Ry Ken Wa	Brown\$\$\$ hifinal, Provi ird-place ga A Game 65 Stats Kell b Hextall Aazur Casey oyko oss anaway citrimbiski nnone ms avidson afond lcKenzie llo lvin ygh alters	GP 33 33 33 33 33 33 33 33 33 33 33 32 33 33	ee, R.J Provi 24 17 16 24 19 12 14 14 6 1 1 3 2 2 1	W	P 55 53 46 45 40 37 33 29 27 18 14 10 6 5 3 2	I. 15/42 12/33 8/16 4/8 16/32 18/36 10/20 24/54 4/8 5/10 34/68 10/20 4/8 2/4 2/4 2/4
M20 I \$\$ Sem \$\$\$ Th * WCHJ Dennis Dave N Terry C Bob St Don Ro Dave J Brian S Tom Ia Bill Will Roy Da Jerry L Pete M Bob Lil Rick UI Paul Ry Xen W3 Jim Dio	Brown\$\$\$ infinal, Provi ird-place ga A Game 65 Stats Kell Azur Casey oyko oss anaway trimbiski nnone ms avidson afond IcKenzie Ilo IcKenzie Ilo IcKenzie Ilo Ickenzie Ilo Ickenzie Ilo Ickenzie Ilo Ickenzie Ilo	dence ime, 1 33 33 33 33 33 33 33 33 33 33 33 33 33	re, R.J. Provi 24 17 16 24 19 8 19 12 14 14 6 1 1 3 2 2	W denoised A 31 36 30 21 29 14 21 13 12 13 9 3 1 3 1 2 1 3 1 2 1 3 1 3 1 1 1 1 1 1 1 1 1 1 1 1 1	P 55 53 46 45 40 37 33 33 29 27 18 14 10 6 5 3	I. 15/42 12/33 8/16 4/8 16/32 18/36 10/20 24/54 4/8 5/10 34/68 10/20 34/68 10/20 34/68 2/4 4/8 2/4 4/8 2/4 0/0
M20 I \$\$ Sem \$\$\$ Th * WCH, Dennis Dave N Terry C Bob St Don Re Dave J Brian S Tom Ia Bill Will Roy Da Jerry L Pete M Bob Lill Rick UI Paul Ry Ken Wa Jim Dib Joe Lee	Brown\$\$\$ infinal, Provi ird-place ga A Game 65 Stats Kell Azzur Casey oyko oyko oss anaway trimbiski nnone ms avidson afond lcKenzie llo ivin ygh alters kon ch	denco me, J 33 33 33 33 33 33 33 33 33 33 33 33 33	re, R.I Provi 24 17 16 24 19 8 19 12 14 14 6 1 1 3 2 2 1 1 0	W idence A 31 36 30 21 21 29 14 15 13 12 13 9 3 3 1 10 0	re, R. 55 53 46 45 40 37 33 33 29 27 18 14 10 6 5 3 2 1 0	I. 15/42 12/33 8/16 4/8 16/32 18/36 10/20 24/54 4/8 5/10 34/68 10/20 24/54 4/8 2/4 4/8 2/4 4/8 2/4 4/8 2/4 0/0 2/4
M20 I \$\$ Sem \$\$\$ Th * WCHJ Dennis Dave N Terry C Bob St Don Ro Dave J Brian S Tom Ia Bill Will Roy Da Jerry L Pete M Bob Lil Rick UI Paul Ry Xen W3 Jim Dio	Brown\$\$\$ infinal, Provi ird-place ga A Game 65 Stats Kell 5 Hextall Aazur Lasey oyko oss anaway citrimbiski nnone ms avidson afond lcKenzie llo lvin ygh alters kon ch otals	dence me, 3 33 33 33 33 33 33 33 33 33 33 32 33 33	G G G C C C C C C C C	W 2. 31 36 30 21 21 22 14 21 15 13 12 13 3 3 1 1 0 0 273 4	re, R. 55 53 46 45 40 37 33 29 27 18 14 10 6 5 3 2 1 0 457	I. 15/42 12/33 8/16 4/8 16/32 18/36 10/20 24/54 4/8 5/10 34/68 10/20 34/68 10/20 34/68 2/4 4/8 2/4 4/8 2/4 0/0
M20 I \$\$ Sem \$\$ Sem \$\$ Sem \$\$ Sem \$\$ Sem \$ \$ Sem Sem I 9 1964-C Gerry H Dennis Dave N Terry C Bob Sti Don Re Dave J Brian S Tom Ia Bill Wil Roy Da Jerry L Pete M Bob Lill Rick Ul Paul Ry Ken Wa Jim Dij Joe Lee UND Te Opp Te	Brown\$\$\$ hifinal, Provi ird-place ga A Game 65 Stats Kell b Hextall Aazur Casey oyko oss anaway citrimbiski nnone ms avidson afond lcKenzie llo lcKenzie llo kvin ygh alters kon ch otals otals	dence, 33 33 33 33 33 33 33 33 33 33 33 33 33	G G G 24 17 16 24 19 8 19 12 14 14 6 1 1 3 2 2 1 1 0 184 106	W idence A 31 36 30 21 29 14 21 13 9 3 1 13 9 3 1 10 0 273 4 138 2 138 2 138 2 138 138 138 138 138 138 138 138	re, R. 555 53 46 45 40 37 33 29 27 18 14 10 6 5 3 2 1 0 457 244	I. 15/42 12/33 8/16 4/8 16/32 18/36 10/20 24/54 4/8 5/10 34/68 10/20 4/8 2/4 2/4 2/4 2/4 0/0 2/4 2/4 173/388
M20 I \$\$ Sem \$\$\$ Th. * WCH. I964-C Gerry H Dennis Dave M Terry C Bob St Don Ro Dave J Brian S Tom Ia Bill Wil Roy Da Jerry L Pete M Bob Lil Rick UI Paul Ry Law Jim Dio Joe Lee UND To Opp To Goalte	Brown\$\$\$ ifinal, Provi ird-place ga A Game 65 Stats Kell Azur Casey oyko oy	dence, GP 33 33 33 33 33 33 33 33 33 3	re, R.I. Provi 24 17 16 24 19 8 19 12 14 14 6 1 1 4 6 1 1 3 2 2 1 1 0 184 106	W idence A 31 36 30 21 29 14 21 13 12 13 3 1 1 0 0 273 4 SV	re, R. P 555 53 46 45 40 37 33 29 27 18 14 10 6 5 3 2 1 0 457 244 %	I. P/M 15/42 12/33 8/16 4/8 16/32 18/36 10/20 24/54 4/8 5/10 34/68 10/20 24/54 4/8 2/4 4/8 2/4 4/8 2/4 4/8 10/20 24/54 10/20 24/54 4/8 10/20 24/54 4/8 10/20 24/54 4/8 10/20 24/54 4/8 10/20 24/54 4/8 10/20 24/54 4/8 10/20 24/54 4/8 10/20 24/54 4/8 10/20 24/54 4/8 10/20 24/54 4/8 10/20 24/54 4/8 10/20 24/54 4/8 10/20 24/54 4/8 10/20 24/54 4/8 10/20 24/54 4/8 10/20 24/54 4/8 10/20 24/54 4/8 10/20 24/54 4/8 2/4 4/8 2/4 10/20 2/4 10/20 2/4 10/20 2/4 10/20 2/4 10/20 2/4 10/20 2/4 10/20 2/4 10/20 2/4 10/20 2/4 10/20 2/4 10/20 2/4 10/20 2/4 10/20 2/4 10/20 2/4 10/20 2/4 10/20 2/4 10/20 1
M20 I \$\$ Sem \$\$\$ Th * WCHJ Dennis Dave N Terry C Bob Std Don Ro Dave J Brian S Tom Ia Bill Will Roy Da Jerry L Pete M Bob Lil Rick UI Paul Ry Jim Dio Joe Lee Joe Lee Doe Lee	Brown\$\$\$ infinal, Provi ird-place ga A Game 55 Stats Kell Azur Casey oyko oyko oss anaway trimbiski nnone ms avidson afond IcKenzie Ilo IcKenzie Ilo kvin afond IcKenzie Ilo kvin afond IcKenzie Ilo kon afond IcKenzie Ilo kon afond IcKenzie Ilo kon afond IcKenzie Ilo kon afond IcKenzie Ilo kon afond IcKenzie Ilo kon afond IcKenzie Ilo kon afond IcKenzie Ilo kon afond IcKenzie Ilo kon afond IcKenzie Ilo kon botals botals ending ch	dence me, 33 33 33 33 33 33 33 33 33 33 33 33 33	G R.I. Provi 24 17 16 24 19 12 14 6 1 1 3 2 2 1 1 1 0 184 106 107	W idenci A 31 36 30 21 21 29 14 21 15 13 12 13 3 1 1 3 3 1 1 0 0 273 4 : .85 V .85	re, R. 55 53 46 45 40 37 33 32 27 18 10 6 5 32 1 0 457 244 % 33	I. 15/42 12/33 8/16 4/8 16/32 18/36 10/20 24/54 4/8 5/10 34/68 10/20 4/8 2/4 2/4 2/4 2/4 0/0 2/4 2/4 173/388
M20 I \$\$ Sem \$\$\$ Th. * WCH. I964-C Gerry H Dennis Dave M Terry C Bob St Don Ro Dave J Brian S Tom Ia Bill Wil Roy Da Jerry L Pete M Bob Lil Rick UI Paul Ry Law Jim Dio Joe Lee UND To Opp To Goalte	Brown\$\$\$ infinal, Provi ird-place ga A Game 65 Stats Kell 65 Stats Kell 65 Stats Kell 65 Stats 65 Stats 6 Stats 6 Stats 7 Stats 7 Stats 7 Stats 1 Stats 1 Stats 1 Stats 1 Stats 1 Stats	dence me, 33 33 33 33 33 33 33 33 33 33 33 33 33	re, R.I. Provi 24 17 16 24 19 8 19 12 14 14 6 1 1 4 6 1 1 3 2 2 1 1 0 184 106	W idence A 31 36 30 21 29 14 21 13 12 13 3 1 1 0 0 273 4 SV	re, R. 55 53 46 45 40 37 33 29 27 18 10 6 5 3 2 10 457 244 % 33 29 27 18 10 6 5 3 2 10 6 5 3 2 10 6 5 5 3 2 2 7 18 10 6 5 3 2 2 7 18 10 6 5 3 2 2 7 18 10 6 5 3 2 2 7 18 10 6 5 3 2 2 7 18 10 6 5 3 2 2 7 18 10 6 5 3 2 10 6 5 7 2 10 6 5 7 10 6 5 7 10 6 5 7 10 6 5 7 10 6 7 7 7 7 7 7 7 7 7 7 7 7 7	I. 15/42 12/33 8/16 4/8 16/32 18/36 10/20 24/54 4/8 5/10 34/68 10/20 4/8 2/4 2/4 2/4 2/4 0/0 2/4 2/4 173/388

1965-66

Overall: 17-12-1 WCHA: 13-9-0 (2nd) Coach: R.H. "Bob" Peters Captains: Terry Casey (C), Roy Davidson (A), Dennis Hextall (A)

M3 M5 + St. I Audit	St. Paul Sto St. Paul Sto Minnesota- Minnesota- Michigan S U. of Saska Denver* Denver* Colorado C Minnesota- Michigan Ta Michigan Ta Michigan Ta Michigan Ta Michigan Ta Michigan Ta Michigan Ta Michigan Ta Michigan Ta Minhigan Ta Minhi	eers Dulu Dulu tate ³ tate ³ tate ⁴ olle <u>c</u> + fech [*] fech	• W W W W W U U U U U W W W W W W W W W W		5-5 1-4 5-4 OT 7-5 5-11 5-3 6-4 4-3 4-3 4-3 4-3 11-3 4-3 11-3 4-3 4-3 11-3 4-3 5-4 1-4 6-4 8-1 6-4 8-1 6-4 8-1 6-4 8-1 1-2 6-2 1-6 2-7 9-1 4-5 OT 9-1 4-3 4-3 4-3 4-3 4-3 4-3 4-3 4-3		
Terry Denn Bill W Brian Tom I Roy D Dave John Bob I Mike Rick U Paul I Terry Bruce Pete I Bob S Mike UND	Strumbiski lannone Davidson Janaway Gasparini illo Furlong Jlvin					P/N 1/2 15/33 6/20 22/53 7/14 24/59 11/22 14/28 1/2 10/20 12/22 5/10 11/29 2/4 11/25 1/2 1/2 1/2 1/2 1/2 1/2 1/2 1/2	200349282040542283
Mike Dale UND Opp	tending Curran Stauss Totals Totals shutouts: no	3. 4. 3. 4.	AA .68 .78 .77 .50	SV% .884 .843 .881 .876		W-L- 17-12- 12-17-	1

Opp Totals

UND shutouts: Lech 2.

5.58

.858

8-25-0

Bill Borlase

9 1 0 1 1/2

1968-69

UND shutouts: Blanchard 1.

1966-67

WCHA CHAMPIONS

Overall: 19-10-0 WCHA: 16-6-0 (1st) Coach: Bill Selman Captains: Dave Janaway, Jerry Lafond

N19 U.S. National N25 Minnesota-Du					T
NZ5 MINNESOLA-DL		L V		2-4 6-3	N
N26 Minnesota-Du		v		6-2	N
D2 Michigan Tec		v	-	3-2 OT	N
D3 Michigan Tec		v		4-3	N
D9 Denver*		v	V	5-3	N
D10 Denver*		L		2-4	N
D27 Michigan Stat	e+	L		2-4	D
D28 Army+		V		7-3	D
J6 Minnesota*		V		5-4 OT	D
J7 Minnesota* J13 Minnesota-D		۷ ۴ ۱		3-2 2-3	D D
J13 Minnesota-D		· L		2-5 4-2	D
J31 Colorado Colle		v	-	 2 6-2	D
F1 Denver*	ege	v		4-3	J
F2 Denver*		L	-	4-9	J
F4 Colorado Colle	ege*	V	V	4-2	J
F10 Minnesota*		V		3-2	J
F11 Minnesota*		V		3-2	J
F17 Michigan Sta		V		4-3 W	F
F18 Michigan Sta	te*	v		5-1	F
F24 Michigan* F25 Michigan*		L V		1-2 4-1	F
F25 Michigan* M3 Michigan Tech	*	L		4-1 3-6	F
M3 Michigan Tech		L		3-0 3-9	F
WCHA PLAYOFFS			-	2-2	Ē
M7 Minnesota		v	V	7-2	F
M11 Denver		V		3-2	N
NCAA TOURNAMEN	Т				N
M16 Cornell\$		L	-	0-1	V
M18 Michigan Stat	e\$\$	L	-	1-6	N
+ St. Paul Classic Tou		nt			Ν
\$ Semifinal, Syracuse					Ν
\$\$ Third-place game,	Syracı	ise, N	V.Y.		N
* WCHA Game					Ν
		-			N.
1966-67 Stats Gl	ΡG	Α	Р	P/M	N +
1966-67 Stats GI Bob Munro 29		A 15	Р 30	P/M 8/16	
Bob Munro29Bob Lillo29	9 15 9 9	15 18	30 27	8/16 6/12	+ + \$
Bob Munro29Bob Lillo29Dave Kartio29	9 15 9 9 9 15	15 18 8	30 27 23	8/16 6/12 4/8	+ + \$ \$
Bob Munro24Bob Lillo25Dave Kartio25Larry Dobson25	9 15 9 9 9 15 8 5	15 18 8 16	30 27 23 21	8/16 6/12 4/8 2/4	+ + \$
Bob Munro24Bob Lillo24Dave Kartio24Larry Dobson24Tom Dunn24	9 15 9 9 9 15 8 5 9 10	15 18 8 16 10	30 27 23 21 20	8/16 6/12 4/8 2/4 7/14	+ \$ \$ *
Bob Munro22Bob Lillo22Dave Kartio22Larry Dobson23Tom Dunn22John Gasparini22	9 15 9 9 9 15 8 5 9 10 7 6	15 18 8 16 10 14	30 27 23 21 20 20	8/16 6/12 4/8 2/4 7/14 17/34	+ \$ \$ *
Bob Munro24Bob Lillo24Dave Kartio24Larry Dobson24Tom Dunn24John Gasparini24Roger Bamburak24	9 15 9 9 9 15 8 5 9 10 7 6 9 15	15 18 8 16 10 14 3	30 27 23 21 20 20 18	8/16 6/12 4/8 2/4 7/14 17/34 9/18	+ \$ \$ * 1 B
Bob Munron22Bob Lillo22Dave Kartio22Larry Dobson22John Gasparin22Johry Lafond22Jerry Lafond23	9 15 9 9 9 15 8 5 9 10 7 6 9 15 9 15	15 18 16 10 14 3 10	30 27 23 21 20 20 18 15	8/16 6/12 4/8 2/4 7/14 17/34 9/18 13/26	+ \$ \$ 1 B C
Bob Munro22Bob Lillo22Dave Kartio22Larry Dobson22John Gasparini22Roger Bamburak22Jerry Lafond22Terry Abram24	9 15 9 9 9 15 8 5 9 10 7 6 9 15 9 5 8 5 9 10 7 6 9 5 8 1	15 18 16 10 14 3 10 14	30 27 23 21 20 20 18 15 15	8/16 6/12 4/8 2/4 7/14 17/34 9/18 13/26 22/52	+ \$ \$ B C
Bob Munro22Bob Lillo22Dave Kartio22Larry Dobson22John Gasparia22Joger Bamburak22Jerry Lafond22Terry Abram22Mike Furlong22	9 15 9 9 9 15 8 5 9 10 7 6 9 15 9 15 9 10 7 6 9 15 9 5 8 1 9 6	15 18 16 10 14 3 10 14 8	30 27 23 21 20 20 18 15 15 14	8/16 6/12 4/8 2/4 7/14 17/34 9/18 13/26 22/52 17/34	+ \$ \$ B C R
Bob Munro 22 Bob Lillo 22 Dave Kartio 22 Larry Dobson 22 Tom Dunn 22 John Gasparini 22 Jerry Lafond 22 Jerry Lafond 22 Mike Furlong 22 Bob Tuff 22	9 15 9 9 9 15 8 5 9 10 7 6 9 15 9 15 9 10 7 6 9 15 9 15 9 5 8 1 9 6 6 7	15 18 16 10 14 3 10 14	30 27 23 21 20 20 18 15 15	8/16 6/12 4/8 2/4 7/14 17/34 9/18 13/26 22/52	+ \$ \$ B C
Bob Munro 22 Bob Lillo 24 Dave Kartio 24 Larry Dobson 24 Tom Dunn 24 John Gasparin 22 Indraga Bambura 24 Jerry Lafond 22 Terry Abram 24 Bob Tuff 24 Terry Ogden 24	9 15 9 9 9 15 8 5 9 10 7 6 9 15 9 15 9 10 7 6 9 15 9 5 8 1 9 6 6 7 9 3	15 18 16 10 14 3 10 14 8 6	30 27 23 21 20 20 18 15 15 15 14 13	8/16 6/12 4/8 2/4 7/14 17/34 9/18 13/26 22/52 17/34 7/14	++ \$ \$ B C C R T
Bob Munro 22 Bob Lillo 22 Dave Kartio 22 Larry Dobson 22 Tom Dunn 22 John Gasparin 22 John Gasparin 22 Jerry Lafond 22 Terry Abram 22 Bob Tuff 22 Interry Ogden 12	9 15 9 9 9 15 8 5 9 10 7 6 9 15 9 10 7 6 9 5 8 1 9 5 9 5 9 5 9 5 9 6 9 3 9 4	15 18 16 10 14 3 10 14 8 6 9	30 27 23 21 20 20 18 15 15 14 13 12	8/16 6/12 4/8 2/4 7/14 17/34 9/18 13/26 22/52 17/34 7/14 6/12	++ \$ \$ B C C R T B
Bob Munron22Bob Lillo22Dave Kartio22Larry Dobson22John Gasparini22John Gasparini22Jerry Lafond22Mike Furlong22Bob Tuff22Terry Ogden19Gary Lyons19Pete MacKenzie22Dave Janaway22	9 15 9 15 9 15 8 5 9 10 7 6 9 15 9 15 9 10 7 6 9 15 9 15 9 5 8 1 9 5 9 6 7 9 9 3 9 4 9 0	15 18 16 10 14 3 10 14 8 6 9 6	30 27 23 21 20 20 18 15 15 14 13 12 10	8/16 6/12 4/8 2/4 7/14 17/34 9/18 13/26 22/52 17/34 7/14 6/12 5/13	++ \$ \$ B D O R T B D C
Bob Munron22Bob Lillo22Dave Kartio22Larry Dobson22John Gasparini22Johr Gasparini22Jerry Lafond22Mike Furlong22Bob Tuff22Gary Lyons19Pete MacKenzie22Dave Janaway22Cary Branck24Gary Brandt25Gary Brandt25	9 15 9 15 9 15 8 5 9 10 7 6 9 5 8 1 9 5 9 5 9 6 7 3 9 0 7 3 1 3	15 18 8 16 10 14 3 10 14 8 6 9 6 8	30 27 23 21 20 20 18 15 15 14 13 12 10 8	8/16 6/12 4/8 2/4 7/14 17/34 9/18 13/26 22/52 17/34 7/14 6/12 5/13 5/10	++\$ \$ * 1 B C C R T B C J (
Bob Munro22Bob Lillo22Dave Kartio22Larry Dobson22Tom Dunn22John Gasparin22Pary Lafond22Jerry Abram22Mike Furlong22Terry Ogden19Gary Lyons11Pete MacKenzie22Dave Janaway22Ken Hankerson11	9 15 9 15 9 15 8 10 7 6 9 15 9 15 9 15 9 15 9 5 9 5 9 6 9 3 9 3 1 7 1 1	15 18 8 16 10 14 3 10 14 8 6 9 6 8 3	30 27 23 21 20 20 18 15 15 14 13 12 10 8 6	8/16 6/12 4/8 2/4 7/14 17/34 9/18 13/26 22/52 17/34 7/14 6/12 5/13 5/10 3/14 5/10 4/8	++\$\$ * 1 B C C R T B C J L
Bob Munro 22 Bob Lillo 22 Dave Kartio 22 Lary Dobson 22 Tom Dunn 22 John Gasparin 22 John Gasparin 22 Johr Gasparin 22 Jerry Lafond 22 Bob Tuff 22 Bob Tuff 21 Gary Lyons 12 Pate MacKenzie 22 Dave Janaway 22 Gary Brandte 22 Dave Janakerson 12 Mike Curran 22	9 15 9 15 8 5 9 10 7 6 9 15 9 15 9 15 9 15 9 5 9 5 9 6 7 3 9 3 1 9 0 0	15 18 8 16 10 14 3 10 14 8 6 9 6 8 3 3 2 0	30 27 23 21 20 20 18 15 15 14 13 12 10 8 6 4 3 0	8/16 6/12 4/8 2/4 7/14 17/34 9/18 13/26 22/52 17/34 7/14 6/12 5/13 5/10 3/14 5/10 4/8 8/16	++\$\$ * 1 B C O R T B C J L R M O
Bob Munron22Bob Lillo22Dave Kartio22Larry Dobson22John Gasparin22Johr Gasparin22Roger Bamburak22Jerry Abram22Bob Tuff22Terry Ogden12Gary Lyons22Dave Janaway22Gary Brandt22Ken Hankerson12Mike Curran22UND Totals23	$\begin{array}{cccccccccccccccccccccccccccccccccccc$	15 18 8 16 10 14 3 10 14 8 6 9 6 8 3 3 2 0 153	30 27 23 21 20 20 18 15 15 14 13 12 10 8 6 4 3 0 2259	8/16 6/12 4/8 2/4 7/14 17/34 9/18 13/26 22/52 17/34 7/14 6/12 5/13 5/10 3/14 5/10 3/14 5/10 4/8 8/16 150/319	++\$\$ * 1 B C O R T B C J L R N O J
Bob Munro 22 Bob Lillo 22 Dave Kartio 22 Lary Dobson 22 Tom Dunn 22 John Gasparin 22 John Gasparin 22 Johr Gasparin 22 Jerry Lafond 22 Bob Tuff 22 Bob Tuff 21 Gary Lyons 12 Pate MacKenzie 22 Dave Janaway 22 Gary Brandte 22 Dave Janakerson 12 Mike Curran 22	$\begin{array}{cccccccccccccccccccccccccccccccccccc$	15 18 8 16 10 14 3 10 14 8 6 9 6 8 3 3 2 0 153	30 27 23 21 20 20 18 15 15 14 13 12 10 8 6 4 3 0 2259	8/16 6/12 4/8 2/4 7/14 17/34 9/18 13/26 22/52 17/34 7/14 6/12 5/13 5/10 3/14 5/10 4/8 8/16	+ + \$ \$ * 1 B C O R T B C J L R N O J T
Bob Munro22Bob Lillo22Dave Kartio22Larry Dobson22John Gasparini22John Gasparini22Jerry Lafond22Terry Abram22Bob Tuff22Terry Ogden19Gary Lyons12Dave Janaway22Gary Brandt22John Gary Brandt22UND Totals22Opp Totals22	$\begin{array}{cccccccccccccccccccccccccccccccccccc$	15 18 8 16 10 14 3 10 14 8 6 9 6 8 3 3 2 0 153	30 27 23 21 20 20 18 15 15 14 13 12 10 8 6 4 3 0 259 220	8/16 6/12 4/8 2/4 7/14 17/34 9/18 13/26 22/52 17/34 7/14 6/12 5/13 5/10 3/14 5/10 3/14 5/10 4/8 8/16 150/319	++\$\$ * 1 B C O R T B C J L R N O J
Bob Munro22Bob Lillo21Dave Kartio22Larry Dobson22Tom Dunn22John Gasparin22Roger Bamburak22Jerry Lafond22Mike Furlong22Bob Tuff22Gary Lyons19Pete MacKenzie22Dave Janaway22Gary Brandt22Wike Curran22UND Totals22Opp Totals24Goaltending24Mike Curran25Mike Curran24Mike Curran24 <td>$\begin{array}{cccccccccccccccccccccccccccccccccccc$</td> <td>15 18 8 16 10 14 3 10 14 8 6 9 6 8 3 2 0 153 128 8 V .8</td> <td>30 27 23 21 20 20 18 15 15 14 13 12 10 8 6 4 3 0 259 220 % 89</td> <td>8/16 6/12 4/8 2/4 7/14 17/34 9/18 13/26 22/52 17/34 7/14 6/12 5/13 5/10 3/14 5/10 4/8 8/16 150/319 169/362</td> <td>+ + \$ \$ * 1 B C O R T B C J L R N O J T T</td>	$\begin{array}{cccccccccccccccccccccccccccccccccccc$	15 18 8 16 10 14 3 10 14 8 6 9 6 8 3 2 0 153 128 8 V .8	30 27 23 21 20 20 18 15 15 14 13 12 10 8 6 4 3 0 259 220 % 89	8/16 6/12 4/8 2/4 7/14 17/34 9/18 13/26 22/52 17/34 7/14 6/12 5/13 5/10 3/14 5/10 4/8 8/16 150/319 169/362	+ + \$ \$ * 1 B C O R T B C J L R N O J T T
Bob Munro22Bob Lillo24Dave Kartio24Javry Dobson24Tom Dunn24John Gasparini25Jerry Lafond24Jerry Abram24Bob Tuff24Bob Tuff25Gary Lyons15Pete MacKenzie22Gary Brandu25Ken Hankerson17Mike Curran22UND Totals25Opp Totals25Mike Curran26Mike Curran26Mike Curran26Mike Curran27Mike Curran26Mike Curran27Mike Curran26Mike Curran27Mike Curran27Mike Curran27Mike Curran27Mike Curran27Mike Curran27Mike Curran27Mike Curran27Mike Curran27Mike Stauss27	9 15 9 9 9 15 8 5 9 10 7 6 9 5 5 7 6 9 5 5 8 1 9 6 7 3 9 6 6 7 9 3 9 4 9 9 0 7 7 3 3 1 7 1 9 0 9 106 9 9 9 9 9 5 5 5 8 110 7 7 8 8 110 7 9 5 9 5 9 5 9 5 9 5 9 100 7 9 5 9 5 9 5 9 10 9 7 9 5 9 5 9 10 9 7 9 5 9 5 9 10 9 7 9 5 9 5 9 10 9 7 9 5 5 9 10 9 7 9 5 5 9 10 7 9 15 9 5 9 5 9 10 7 9 5 5 9 10 7 9 15 8 10 7 9 15 8 10 9 7 9 5 5 9 10 7 9 15 8 110 7 9 15 8 110 7 9 15 8 110 7 9 15 8 110 7 9 15 9 5 9 15 8 110 7 7 10 9 10 9 10 9 10 9 10 9 10 9 10 9 10 9	15 18 8 16 10 14 3 10 14 8 6 9 6 8 3 2 0 153 128 128 SV .8 ".8	30 27 23 20 20 18 15 15 14 13 12 10 8 6 4 3 0 259 220 % 89 00	8/16 6/12 4/8 2/4 7/14 17/34 9/18 13/26 22/52 17/34 7/14 6/12 5/13 5/10 3/14 5/10 4/8 8/16 150/319 169/362	++\$\$* 18098780128803477038
Bob Munro22Bob Lillo22Bob Lillo22Dave Kartio22Larry Dobson23John Gasparini22Johr Gasparini22Perry Lafond24Terry Abram22Bob Tuff24Gary Lyons13Pete MacKenzie22Gary Brandt22Gary Brandt22Gary Brandt22UND Totals25Opp Totals25Mike Curran25Mike Stauss24UND Totals25UND Totals25UND Totals25UND Totals26UND Totals27Mike Stauss27UND Totals27UND Totals27	9 15 9 9 9 15 8 5 9 15 8 5 9 15 9 5 8 1 9 5 8 1 9 5 8 1 9 6 7 3 3 1 7 3 3 1 7 3 1 9 0 9 106 9 92 GAA 5.00 3.29	15 18 8 16 10 14 3 10 14 8 6 9 6 8 3 2 0 153 128 128 SV .8 8 .8 .8	30 27 23 20 20 18 15 15 14 13 12 10 8 6 4 3 0 259 220 % 89 00 87	8/16 6/12 4/8 2/4 7/14 17/34 9/18 13/26 22/52 17/34 7/14 6/12 5/13 5/10 3/14 5/10 3/14 5/10 8/16 150/319 169/362 W-L-T 19-10-0	++\$\$* 1809RT803LRN93TT03NK
Bob Munro22Bob Lillo22Bob Lillo22Dave Kartio22Larry Dobson23Tom Dunn22John Gasparini22Jorry Lafond22Terry Abram23Mike Furlong22Bob Tuff22Terry Ogden19Gary Lyons11Pete MacKenzie22Dave Janaway22Ken Hankerson11Mike Curran22Opp Totals24UND Totals25Opp Totals24	9 15 9 9 9 15 8 5 9 15 8 5 9 15 9 5 9 5 8 1 9 5 8 1 9 5 8 1 9 3 9 4 9 7 3 3 1 7 1 9 0 9 106 9 9 106 9 9 2 GAA 3.11 5.00 9 2 3.209 3.209	15 18 8 16 10 14 3 10 14 8 6 9 6 8 3 2 0 153 128 128 SV .8 8 .8 .8	30 27 23 20 20 18 15 15 14 13 12 10 8 6 4 3 0 259 220 % 89 00	8/16 6/12 4/8 2/4 7/14 17/34 9/18 13/26 22/52 17/34 7/14 6/12 5/13 5/10 3/14 5/10 3/14 5/10 4/8 8/16 150/319 169/362 W-L-T	++\$\$* 18098780318803187703880
Bob Munro22Bob Lillo22Bob Lillo22Dave Kartio22Larry Dobson23John Gasparini22Johr Gasparini22Perry Lafond24Terry Abram22Bob Tuff24Gary Lyons13Pete MacKenzie22Gary Brandt22Gary Brandt22Gary Brandt22UND Totals25Opp Totals25Mike Curran25Mike Stauss24UND Totals25UND Totals25UND Totals25UND Totals26UND Totals27Mike Stauss27UND Totals27UND Totals27	9 15 9 9 9 15 8 5 9 15 8 5 9 15 9 5 9 5 8 1 9 5 8 1 9 5 8 1 9 3 9 4 9 7 3 3 1 7 1 9 0 9 106 9 9 106 9 9 2 GAA 3.11 5.00 9 2 3.209 3.209	15 18 8 16 10 14 3 10 14 8 6 9 6 8 3 2 0 153 128 128 SV .8 8 .8 .8	30 27 23 20 20 18 15 15 14 13 12 10 8 6 4 3 0 259 220 % 89 00 87	8/16 6/12 4/8 2/4 7/14 17/34 9/18 13/26 22/52 17/34 7/14 6/12 5/13 5/10 3/14 5/10 3/14 5/10 8/16 150/319 169/362 W-L-T 19-10-0	++\$\$* 1809RT803LRN93TT03NK

1967-68

WCHA CHAMPIONS

Overall: 20-10-3 WCHA: 13-8-1 (3rd) Coach: Bill Selman Captains: Mike Furlong, John Gasparini, Terry Ogden

UND Totals

Opp Totals

UND shutouts: Curran 3.

2.42

3.42

N17	Denver*			L		1-5	
N18	Denver*			V	-	3-1	
N24	Minnesota-			V		4-1	
N25	Minnesota-			V		4-3	
N28	Colorado C			N		9-0	
N29	Colorado C			N T		7-0	.
D8 D9	Michigan S Michigan S			N 1		2-2 (6-2	ונ
D9 D15	Minnesota			0-2 3-4			
D20	Western Or			13 L W		3-2	
D21	Michigan Te			Ň		4-3 (т
D27	Harvard++			V	/	8-1	
D28	Colorado C	olleg	e++	V	/	3-2 (ΤС
J5	Minnesota*	e		V		4-1	
JG	Minnesota [*]			V		5-1	
J12	Michigan 1			L		2-3	
J13	Michigan 1			N	-	3-1	
J20 F2	U.S. Nation		eam	T		3-3	
F2 F3	Minnesota Minnesota			Ľ		2-3 0-3	
F9	Michigan Te			N		5-2	
F10	Michigan Te			L		3-4	
F16	Denver*			L		0-7	
F17	Denver*			L		2-8	
F23	Michigan*			V	/	3-2	
F24	Michigan*			V		5-2	
M1	Minnesota				-	2-3	
M2	Minnesota		uth*	· V		6-3	
M5	A PLAYOFFS Michigan S		*	v	,	5-2	
M8	Michigan Te			T		3-∠ 0-0	
M9	Michigan Te			W		3-2	
	A TOURNAN		-		-		
M15	Cornell\$\$			V	/	3-1	
M16	Denver\$\$\$			L		0-4	
	at Lakes Invi						
	. Paul Classic				St. P	aul)	
	mifinal (Dulu						
	itle game (Dι HA Game	iluth,	, Min	n.)			
" WCI	A Game						
1967			-		Р	п	
	-68 Stats	GP	G	A		- P	/ IVI
Bob I	- 68 Stats Munro	GP 33	G 10	A 26	г 36		/ M /30
			-			10/	
Dave	Munro	33	10	26	36	10/ 6/	/30
Dave Gary Roge	Aunro Kartio Lynos r Bamburak	33 33 30 33	10 22 9 12	26 11 13 8	36 33 22 20	10/ 6/ 9/ 5/	/30 /12 /18 /10
Dave Gary Roge Terry	Munro Kartio Lynos r Bamburak Abram	33 33 30 33 33	10 22 9 12 6	26 11 13 8 14	36 33 22 20 20	10/ 6/ 9/ 5/ 20/	/30 /12 /18 /10 /48
Dave Gary Roge Terry Bob T	Munro Kartio Lynos r Bamburak Abram Tuff	33 33 30 33 33 33 30	10 22 9 12 6 8	26 11 13 8 14 9	36 33 22 20 20 17	10/ 6/ 9/ 5/ 20/ 6/	/30 /12 /18 /10 /48 /20
Dave Gary Roge Terry Bob T Dave	Munro Kartio Lynos r Bamburak Abram Tuff Hudson	33 33 30 33 33 30 33 30 33	10 22 9 12 6 8 8	26 11 13 8 14 9 6	36 33 22 20 20 17 14	10/ 6/ 9/ 5/ 20/ 6/	/30 /12 /18 /10 /48 /20 3/6
Dave Gary Roge Terry Bob T Dave John	Munro Kartio Lynos r Bamburak Abram Tuff Hudson Gasparini	33 33 30 33 33 30 33 30 33 31	10 22 9 12 6 8 8 3	26 11 13 8 14 9 6 11	36 33 22 20 20 17 14 14	10, 6, 9, 5, 20, 6, ; 9,	/30 /12 /18 /10 /48 /20 3/6 /18
Dave Gary Roge Terry Bob 1 Dave John Larry	Munro Kartio Lynos r Bamburak Abram Tuff Hudson Gasparini Dobson	 33 33 30 33 30 33 30 33 31 33 	10 22 9 12 6 8 8 3 8	26 11 13 8 14 9 6 11 5	36 33 22 20 20 17 14 14 13	10/ 6/ 9/ 5/ 20/ 6/ : 9/ 8/	/30 /12 /18 /10 /48 /20 3/6 /18 /16
Dave Gary Roge Terry Bob 1 Dave John Larry Rod 0	Nunro Kartio Lynos r Bamburak Abram Tuff Hudson Gasparini Dobson Christensen	 33 33 30 33 30 33 30 33 31 33 28 	10 22 9 12 6 8 8 3 8 3 8 6	26 11 13 8 14 9 6 11 5 7	36 33 22 20 20 17 14 14 13 13	10/ 6/ 9/ 5/ 20/ 6/ : 9/ 8/	/30 /12 /18 /10 /48 /20 3/6 /18 /16 2/4
Dave Gary Roge Terry Bob 1 Dave John Larry Rod 0 Mike	Nunro Kartio Lynos r Bamburak Abram Tuff Hudson Gasparini Dobson Christensen Furlong	 33 33 30 33 30 33 30 33 31 33 	10 22 9 12 6 8 8 3 8	26 11 13 8 14 9 6 11 5	36 33 22 20 20 17 14 14 13	10, 6, 9, 20, 6, 9, 8, 20,	/30 /12 /18 /10 /48 /20 3/6 /18 /16 2/4
Dave Gary Roge Terry Bob 1 Dave John Larry Rod 0 Mike Gary	Nunro Kartio Lynos r Bamburak Abram Tuff Hudson Gasparini Dobson Christensen	 33 33 30 33 30 33 30 31 33 28 31 	10 22 9 12 6 8 8 3 8 3 8 6 7	26 11 13 8 14 9 6 11 5 7 5	36 33 22 20 20 17 14 14 13 13 12	10, 6, 9, 20, 6, 3, 9, 8, 20, 9,	/30 /12 /18 /10 /48 /20 3/6 /18 /16 2/4 /40
Dave Gary Roge Terry Bob 1 Dave John Larry Rod 0 Mike Gary John	Munro Kartio Lynos r Bamburak Abram Tuff Hudson Gasparini Dobson Christensen Furlong Brandt	 33 30 33 30 33 30 33 31 33 28 31 31 31 	10 22 9 12 6 8 8 3 8 6 7 4 3 0	26 11 13 8 14 9 6 11 5 7 5 8	36 33 22 20 20 17 14 14 13 13 12 12	10, 6, 5, 20, 6, 3, 20, 20, 9, 8, 20, 8,	 /30 /12 /18 /10 /48 /20 3/6 /18 /16 2/4 /40 /18
Dave Gary Roge Terry Bob 1 Dave John Larry Rod 0 Mike Gary John Terry Tom	Aunro Kartio Lynos r Bamburak Abram 'uff Hudson Gasparini Dobson Christensen Furlong Brandt Marks Ogden Dunn	 33 33 30 33 30 33 30 33 31 33 31 31 33 31 33 19 	10 22 9 12 6 8 8 3 8 6 7 4 3 0 3	26 11 13 8 14 9 6 11 5 7 5 8 6 8 5	36 33 22 20 20 17 14 13 13 12 12 9 8 8	10, 9, 5, 20, 6, 20, 20, 20, 9, 8, 10,	 /30 /12 /18 /10 /48 /20 3/6 /18 /16 /20 /18 /16 /20 /20 /214
Dave Gary Roge Terry Bob 1 Dave John Larry Rod 0 Mike Gary John Terry Tom	Aunro Kartio Lynos r Bamburak Abram 'uff Hudson Gasparini Dobson Christensen Furlong Brandt Marks Ogden Dunn Johnson	 33 33 30 33 30 33 30 33 31 33 31 31 33 31 31 33 31 31 33 31 32 31 33 31 32 33 31 33 31 32 33 31 32 33 33 34 35 36 37 38 39 30 30 31 32 33 33 34 35 36 37 38 39 30 30 31 32 33 34 35 36 37 37 38 39 30 30 31 32 34 35 36 37 37 38 39 39 30 30 31 32 34 35 36 37 36 37 37 38 39 39 30 30 31 32 34 35 36 37 37 38 39 39 30 30 31 32 34 35 36 37 37 38 39 39 30 30 31 32 34 35 36 37 37 38 39 39 30 30 31 32 34 35 36 37 37 38 39 39 30 30 31 32 34 35 36 37 37 38 39 39 30 31 32 34 34 35 36 36 37 36 36 36 37 36 36 36 36 36 36 <	10 22 9 12 6 8 8 3 8 6 7 4 3 0 3 4	26 11 13 8 14 9 6 11 5 7 5 8 6 8 5 3	36 33 22 20 17 14 13 13 12 12 9 8 8 7	10, 9, 5, 20, 6, 20, 20, 20, 9, 8, 10, 3, 9,	 (30) (12) (18) (10) (48) (20) (3/6) (18) (16) (2/4) (40) (18) (16) (20) (20) (20) (21) (20) (21) (21)<
Dave Gary Roge Terry Bob 1 Dave John Larry Rod 0 Mike Gary John Terry Tom Doug John	Aunro Kartio Lynos r Bamburak Abram Tuff Hudson Gasparini Dobson Christensen Furlong Brandt Marks Ogden Dunn Johnson Matthews	 33 33 30 33 33 30 33 31 33 31 32 4 4 	10 22 9 12 6 8 8 3 8 6 7 4 3 0 3 4 0	26 11 13 8 14 9 6 11 5 7 5 8 6 8 5 3 1	36 33 22 20 20 17 14 13 13 12 12 9 8 8 7 1	10) 6, 9) 20, 6, 3) 8, 20) 9, 8, 10, 5 ((30) (12) (18) (10) (48) (20) (3/6) (18) (16) (2/4) (18) (16) (2/4) (18) (16) (20) (214) (18) (16) (20) (214) (18) (16) (214) (18) (18) (16) (214) (18) (18) (16) (214) (18) (18)
Dave Gary Roge Terry Bob 1 Dave John Larry Rod 0 Mike Gary John Terry Tom Doug John Mike	Aunro Kartio Lynos r Bamburak Abram Tuff Hudson Gasparini Dobson Christensen Furlong Brandt Marks Ogden Dunn J Johnson Matthews Curran	 33 33 30 33 33 30 33 31 33 31 31 33 31 32 31 32 31 32 31 32 31 32 31 32 32 33 34 34 34 34 35 35 36 37 37 38 39 34 35 36 36 36 37 36 36 37 36 36 37 36 <	10 22 9 12 6 8 8 3 8 6 7 4 3 0 3 4 0 0	26 11 13 8 14 9 6 11 5 7 5 8 6 8 5 3 1 1	36 33 22 20 20 17 14 13 13 12 12 9 8 8 7 1 1	10,, 6,, 9,, 5,, 20,, 6, 9, 9, 20, 9, 8, 10, 20, 9, 9, 6, (6,	 (30) (12) (18) (10) (48) (20) (3)/6 (18) (16) (2)/4 (16) (20) (2)/4 (16) (20) (2)/4 (16) (20) (2)/4 (16) (2)/4 (16) (20) (2)/4
Dave Gary Roge Terry Bob 1 Dave John Larry Rod C Mike Gary John Terry Tom Doug John Mike Ken H	Aunro Kartio Lynos r Bamburak Abram uff Hudson Gasparini Dobson Christensen Furlong Brandt Marks Ogden Dunn Johnson Matthews Curran Hankerson	 33 33 30 33 30 33 31 33 31 31 33 33 19 24 4 29 4 	10 22 9 12 6 8 8 3 8 6 7 4 3 0 3 4 0 0 0 0	26 11 13 8 14 9 6 11 5 7 5 8 6 8 5 3 1 1 0	36 33 22 20 20 17 14 13 13 12 12 9 8 8 7 1 1 0	10,, 6,, 9,, 5,, 20,, 6,, 6,, 20,, 9,, 20,, 9,, 20,, 9,, 20,, 9,, 20,, 9,, 6,, 6,, 0,, 20,, 10,, 20,, 10,, 20,, 20,, 20,	 (12) (12) (13) (10) (48) (20) (20) (16) (214) (214)
Dave Gary Roge Terry Bob 1 Dave John Larry Rod 0 Mike Gary John Terry Tom Doug John Mike Ken H Gary	Aunro Kartio Lynos r Bamburak Abram uff Hudson Gasparini Dobson Christensen Furlong Brandt Marks Ogden Dunn Johnson Mathews Curran Iankerson Severson	 33 33 30 33 30 33 31 33 31 31 33 33 19 24 4 29 4 5 	10 22 9 12 6 8 8 3 8 6 7 4 3 0 3 4 0 0 0 0 0	26 11 13 8 14 9 6 11 5 7 5 8 6 8 5 3 1 1 0 0	36 33 22 20 20 17 14 13 13 12 12 9 8 8 7 1 1 0 0	10,, 6, 9, 5, 20, 6, 3, 9, 9, 8, 10, 20, 9, 9, 6, 6, 0, 0, 0, 0, 0, 0, 0, 0, 0, 0, 0, 0, 0,	 (12) (12) (13) (10) (48) (20) (20) (16) (214) <li< td=""></li<>
Dave Gary Roge Terry Bob D Dave John Larry Rod C Mike Gary John Terry Tom Doug John Mike Ken H Gary UND	Aunro Kartio Lynos r Bamburak Abram Uff Hudson Gasparini Dobson Christensen Furlong Brandt Marks Ogden Dunn Johnson Mathews Curran Iankerson Severson Totals	 33 33 30 33 30 33 31 33 31 33 33 19 24 4 29 4 5 	10 22 9 12 6 8 8 3 8 6 7 4 3 0 3 4 0 0 3 4 0 0 0 113	26 11 13 8 14 9 6 11 5 7 5 8 6 8 5 3 1 1 0 0 147	36 33 22 20 20 17 14 13 13 12 12 9 8 8 7 1 1 0 0 2260	10,, 6,, 9,, 5, 20,, 6, 6, 20, 9, 8, 20, 9, 8, 10, 20, 9, 6, (6, 6, 0, 0, 0, 0, 0, 0, 0, 0, 0, 0, 10, 10,	 (30) (12) (18) (10) (48) (20) (3/6) (18) (16) (2/4) (18) (16) (2/4) (18) (16) (2/4) (16) (
Dave Gary Roge Terry Bob D Dave John Larry Rod C Mike Gary John Terry Tom Doug John Mike Ken H Gary UND	Aunro Kartio Lynos r Bamburak Abram uff Hudson Gasparini Dobson Christensen Furlong Brandt Marks Ogden Dunn Johnson Mathews Curran Iankerson Severson	 33 33 30 33 30 33 31 33 33 19 24 4 29 4 5 33 	10 22 9 12 6 8 8 3 8 6 7 4 3 0 3 4 0 0 3 4 0 0 0 113	26 11 13 8 14 9 6 11 5 7 5 8 6 8 5 3 1 1 0 0 147	36 33 22 20 20 17 14 13 13 12 12 9 8 8 7 1 1 0 0 2260	10,, 6, 9, 5, 20,, 6, 5, 20, 8, 20, 9, 8, 10,, 5, 9, (6, (144/3	 (30) (12) (18) (10) (48) (20) (3/6) (18) (16) (2/4) (18) (16) (2/4) (18) (16) (2/4) (16) (
Dave Gary Roge Terry Bob 1 Dave John Larry Rod 0 Mike Gary John Mike Ken H Gary John Mike Ken H Gay UND Opp	Aunro Kartio Lynos r Bamburak Abram fuff Hudson Gasparini Dobson Christensen Furlong Brandt Marks Ogden Dunn Johnson Matthews Curran łankerson Severson Totals Fotals Fotals	33 30 33 30 33 31 33 31 33 31 33 33 19 24 4 29 4 5 33 33 33 33	10 22 9 12 6 8 8 3 8 6 7 4 3 0 3 4 0 0 0 113 80	26 11 13 8 4 9 6 11 5 7 5 8 6 8 5 3 1 1 0 0 147 100 SV	36 33 22 20 17 14 14 13 12 12 9 8 8 7 1 1 0 0 260 180 %	10,, 6, 9, 5, 20,, 6, 5, 20, 8, 20, 9, 8, 10,, 5, 9, (6, (144/3	 (30) (12) (18) (10) (48) (20) (36) (18) (16) (2/4) (18) (16) (2/4) (16) (17) (16) <l< td=""></l<>
Dave Gary Roge Terry Bob 1 Dave John Larry Rod 0 Mike Gary John Mike Ken H Gary UND Opp Opp	Aunro Kartio Lynos r Bamburak Abram Tuff Hudson Gasparini Dobson Christensen Furlong Brandt Marks Ogden Dunn Johnson Matthews Curran Hankerson Severson Totals Totals	 33 33 30 33 30 33 31 33 31 33 33 19 4 4 29 4 5 33 33 33 24 4 5 33 33 26 31 32 33 33 34 35 36 37 38 39 30 30<	10 22 9 12 6 8 8 8 3 8 6 7 4 3 0 3 4 0 0 0 113 80	26 11 13 8 4 9 6 11 5 7 5 8 6 8 5 3 1 1 0 0 147 100	36 33 22 20 20 17 14 13 13 12 12 9 8 8 7 1 1 0 0 260 180 % 19	10/, 6/, 9/, 5/, 200, 6/, 200, 9/, 8/, 10/, 200, 9/, 8/, 10/, 10/, 10/, 1141/3 1165/3	 (30) (12) (18) (10) (48) (20) (36) (18) (16) (2/4) (18) (16) (2/4) (16) (17) (16) <l< td=""></l<>

Overall: 18-10-1 WCHA: 15-7-0 (3rd) Coach: Rube Bjorkman Captains: Bob Munro, Bob Tuff									
N15	Denver*	w	4-3						
N16	Denver*	w	7-6						
N22	Michigan State*	w	4-3						
N23	Michigan State*	w	7-4						
N28	Minnesota-Duluth*	W	4-1						
N29	Minnesota-Duluth*	W	7-4						
D6	U.S. College All-Stars	Т	3-3						
D7	U.S. College All-Stars	W	7-6						
D13	Wisconsin	L	5-7						
D14	Wisnconsin	L	7-11						
D20	U. of Toronto+	W	2-0						
D21	Minnesota+	W	5-4						
J3	Minnesota*	W	3-2						
J4	Minnesota*	L	2-5						
J10	Minnesota*	W	6-2						
J11	Minnesota*	W	5-3						
J17	Michigan Tech*	L	3-4						
J18	Michigan Tech*	W	6-5						
F4	Denver*	L	0-6						
F5	Colorado College*	W	5-4						
F7	Denver*	L	3-4						
F8	Colorado College*	W	5-4						
F14	Michigan Tech*	W	4-3						
F15	Michigan Tech*	L	3-7						
F21	Michigan*	L	3-7						
F22	Michigan*	L	2-6						
F28	Minnesota-Duluth*	W	6-2						
M1	Minnesota-Duluth*	W	5-4						
	A PLAYOFFS								
M7	Colorado College#	L	4-5						
	Paul Classic Tournament	(St. I	Paul)						
	ver, Colo.								
* WCł	HA Game								
	- 69 Stats GP G / Junro 29 13 3	a 0 4	P 13						

1969-70

Overall: 14-15-1 WCHA: 12-13-1 (5th) Coach: Rube Bjorkman Captains: Dave Hudson, John Marks

			,								
N15	Denver*			v	V	4-3	N14	Wisconsin		L	4-8
N16	Denver*			v	V	7-6	N15	Wisconsin		L	4-7
N22	Michigan S	itate	e*	v	V	4-3	N21	Minnesota			4-3
N23	Michigan S			v		7-4	N22				0-3
N28	Minnesota-			V	-	4-1	N28	Michigan S		L	3-8
N29	Minnesota-			v		7-4	N29	Michigan S		W	4-2
D6	U.S. Colleg					3-3	D5	Minnesota [*]		W	4-3 OT
D7	U.S. Colleg	e Al	l-Sta			7-6	D6	Minnesota*	÷	L	2-5
D13	Wisconsin			L		5-7	D12	Michigan*		L	5-6 OT
D14	Wisnconsin			L		7-11	D13	Michigan*		W	8-7 OT
D20	U. of Toront			V		2-0	D19			W	3-2 OT
D21	Minnesota-			V		5-4 5OT	D20			w	3-2 OT
J3	Minnesota*			v		3-2	D26	Minnesota-		L	2-5
J4	Minnesota*			L		2-5	D27	Minnesota-		L	4-5
J10	Minnesota			v	-	6-2	D30	U.S. Nation	ais#	w	2-1
J11	Minnesota			v		5-3	J2	Michigan*		L	2-9
J17	Michigan Te			L V		3-4 6-5	J3 J9	Michigan*		w	5-1 2-6
J18 F4	Michigan Te Denver*	ecn.		L			J9 J10	Denver*		L W	2-0 6-5
		مالم	***			0-6		Denver*	allono*		0-5 8-4
F5 F7	Colorado Co Denver*	oneq	Je.	V L	-	5-4 3-4	J16 J17	Colorado (-	w W	8-4 6-2
F7 F8	Colorado C	مالد	*^*	V		3-4 5-4	F6	Colorado C Bemidji St	-	w	0-2 7-4
го F14	Michigan T			v		3-4 4-3 OT	F0 F7	Bemidji St		L	7-4 5-7
F14	Michigan T			Ľ		3-7	F/ F13	Michigan 1		Ť	2-2 OT
F21	Michigan*	eui		L		3-7 3-7	F13	Michigan 1		Ľ	2-2 01 4-6
F22	Michigan*			L	-	2-6	F20	Minnesota		Ŵ	5-3
F28	Minnesota	-D	luth			6-2	F21	Minnesota		Ľ	0-1
M1	Minnesota			-	-	5-4	F27	Michigan Te		Ľ	2-7
	A PLAYOFFS			•	•		F28	Michigan Te		Ŵ	7-3
M7			ne#	L		4-5		A PLAYOFF		**	, 5
	M7 Colorado College# + St. Paul Classic Tournament							Michigan Te		L	3-5
	iver, Colo.	o ann				,		narck, N.D.		-	5.5
	HA Game							HA Game			
							## Di	uluth, Minn.			
1968	-69 Stats	GP	G	Α	Р	P/M		,			
Bob N	Munro	29	13	30	43	5/10	1969	-70 Stats	GP G	Α	P P/M
Dave	Kartio	29	21	17	38	4/11	Dave	Hudson	30 16	13 2	29 10/28
John	Marks	29	6	26	32	19/38	Brian	DePiero	30 12	16 2	28 2/4
Dave	Hudson	29	16	14	30	8/16	Dave	Brandalo	30 7	21 2	28 1/2
Roge	r Bamburak	29	16	13	29	18/39	Earl A	Anderson	30 17	72	24 0/0
Terry	Abram	29	3	26	29	18/39	Bob	Duncan	30 9	15 2	24 27/62
	Dobson	29	11	15	26	8/24	Doud	g Johnsoton	28 12	11 2	23 29/61
Bob T		29	12	11	23	4/16		harlesworth			21 6/12
Doug	J Duncan	29	7	15	22	16/48	John	Marks	30 5	14 1	9 17/34
	, Johnston	29	10	10	20	23/54	Jim C	Tahoon	30 4	12 1	6 6/12
	, harlesworth	28	5	9	14	4/8	Mike	Baumgartne	er30 9	51	6/12
Buzz	Christensen	26	4	6	10	3/6	Gerry	/ Miller	30 7	51	2 9/26
Mike	Baugartner	29	2	5	7	6/12	Rich	Wilson	30 2	91	1 16/32
Lowe	ll Lanigan	26	0	7	7	11/22	Al He	enry	29 2	8 1	0 32/62
Tim C)'Keefe	27	2	4	6	2/4	Greg	Cameron	25 3	1	4 1/2
Dunc	an Stuart	28	2	1	3	3/6		an Stuart	23 0	4	4 6/12
Brian	Blanchard	15	0	0	0	0/0	Mike	Lundbohm	20 1	0	1 1/2
Gary	Severson	12	0	0	0	0/0	Tim (O'Keefe	15 0	1	1 2/4
	lelson	5	0	0	0	0/0		lelson	23 0	0	0 1/2
UND	Totals	29	130	207	337	139/324	UND	Totals	30 115 1	154 26	59 173/371
Opp ⁻	Totals	29	125	161	286	140/342	Opp	Totals	30 131 1	177 30	08 180/442
Goal	tending	G	AA	sv	%	W-L-T	Goal	tending	GAA	SV%	W-L-T
Brian	Blanchard	3	.81		70			lelson 🦉	4.13	.875	
Gary	Severson	4	.77	.8	25		Dave	Murphy	5.17	.822	2
Jim N	lelson	4	.50	.8	93		UND	Totals	4.33	.865	14-15-1
UND	Totals	4	.31	.8	74	18-10-1	Opp	Totals	3.83	.891	15-14-1
Opp ⁻	Totals		.50	.8	82	10-18-1		shutouts: no			
	chutoute: Pla	nch	and 1								

20-10-3

.908 10-20-3

.911

1970-71

1971-72

Overall: 14-17-2
WCHA: 10-15-1 (7th)
Coach: Rube Bjorkman
Captains: Mike Baumgartner, Brian DeP

724

Scott Kleven

lim Nelson

UND Totals

Opp Totals

Jim Nelson

UND Totals

Opp Totals

UND shutouts: none.

Dave Murphy

Goaltending

Dave Murphy

Bradley Colehour

10 1 0

19 0

19

15 0 0 0

GAA

4.16

4.07

4.27

3.73

		21	U -7						21	1-1	1
Over	all: 14-17-2						Over	all: 21-14-1			
WCH.	A: 10-15-1 (7th)					WCH	A: 18-10-0 (3	Brd)		
Coac	h: Rube Bjo	rkma	n				Coac	h: Rube Bjor	kma	n	
Capta	ains: Mike B	Baum	gartr	ner, E	Brian	DePiero	Capt	ains: Brian D)ePie	ro, R	ic
		_									
N13	Michigan			V		4-3 OT	N5	U.S. Nation			
N14	Michigan			v		7-5	N6	U.S. Nation		am#i	Ħ
N20	Minnesota					4-5	N12	Notre Dam			
N21	Minnesota	a-Dul	uth*		-	6-5	N13	Notre Dam	e*		
N27	Michigan*	ŀ		N		6-5 OT	N19	Minnesota			
N28	Michigan*	ŀ		L		1-2	N20	Minnesota	-Dul	uth	¥-
D4	Denver*			L		2-4	N26	Wisconsin	÷		
D5	Denver*			W	/ 1	0-4	N27	Wisconsin	÷		
D12	Bemidji State			W		4-3	D3	Denver*			
J1	Denver*	W	/	6-3	D4	Denver*					
J2	Denver*			L		6-7	D10	Michigan*			
J8	Michigan Tech*			L		2-6	D11	Michigan*			
J9	Michigan Tech*			L		2-6	D29	New Hamp	shire		
J15	Michigan*			L		1-5	D30	New Hamp			
J16	Michigan*			Ň		3-1	J7	Michigan S			
J19	Bemidji St	ato		Ň		3-2 OT	J8	Michigan S			
J22	Notre Dame			L		5-6 OT	J14	Minnesota [*]			
J22 J23	Notre Dame			Ň		7-1	J15	Minnesota [*]			
J23 J29	Notre Dame Minnesota*			Ň		4-1	J13 J21	Colorado C			
J30	Minnesota*			L		0-6	J22	Colorado C	.one	ge*	
F5	Colorado College*			L		3-6	J28	Michigan*			
F6	Colorado C		le*	N		7-2	J29	Michigan*			
F12	Minnesota			Т		3-3 OT	F4	Denver*			
F13	Minnesota			L		0-2	F5	Denver*			
F19	Michigan			L		1-8	F11	Minnesota-			
F20	Michigan [®]	Tech [*]	÷	L		2-3	F12	Minnesota-	Dulu	ıth*	
F25	Minnesota	-Dulu	ıth*	W	/	6-3	F18	Michigan 1			
F26	Minnesota	-Dulu	ıth*	L		3-5	F19	Michigan T	'ech'	e	
F28	U.S. Nation	als#		Т	-	4-4	F25	Minnesota	*		
M6	Wisconsin			L	. 1	1-12	F26	Minnesota	*		
M7	Wisconsin			L		2-4	M3	Michigan Te	ech*		
WCH.	A PLAYOFF	s					M4	Michigan Te	ech*		
M12	Michigan T	ech#	#	W	/	6-4	WCH	A PLAYOFFS	5		
M13	Minnesota	##		L		2-5	M7	Michigan			
# Farc	10, N.D.						M8	Michigan			
## Mc	adison, Wis.						M10	Wisconsin			
* WCł	HA Game						M11	Wisconsin			
								eraine, Minn.			
1970	-71 Stats	GP	G	Α	Р	P/M		rgo, N.D.			
	DePiero	33	18	20	38	6/12		HA Game			
	Cameron	33	15	19	34	6/12	WC.	<i>in Guine</i>			
	Duncan	29	16	14	30	25/30	1071	-72 Stats	GP	G	
	nderson	32	12	17	29	11/22		ahoon	36	24	
											1
	ahoon	24	12	13	25	4/8		nderson	36	23	1
	Bragnalo	30	8	17	25	8/16		Hangsleben	36	13	1
	Baumgartn		6	13	19	9/29		iis Johnson	33	13	
	Henry	32	4	12	16	42/100		Miller	34	17	
	Vilson	33	6	9	15	43/113		DePiero	35	12	
	harlesworth		6	8	14	8/16		Bragnalo	36	9	
	Miller	33	5	8	13	18/44		Vilson	34	7	
Murra	ay Wing	29	3	10	13	9/18	Greg	Cameron	35	11	
	is Johnson	26	5	7	12	2/4	Kelly	Cross	36	9	
Tim C)′Keefe	32	2	7	9	3/6	Bob L	aw	35	6	
Mike	Lundbohm	29	2	3	5	0/0	Al He	nry	35	2	
	Cross	10	1	2	3	0/0		Lundby	35	1	
	Lundby	10	1	0	1	0/0		Lundbohm	23	6	
C	Kloven	10	1	0	1	0/0	Diata	\A/:+	10	2	

0/0

1/2

1/2

1/2

W-L-T

14-17-2

17-14-2

1

1 1

0 0

33 123 180 303 198/461

33 141 195 336 208/459

SV%

885

874

.879

.899

0

Blain Winters

Gary Purpur

Mark Jeffries

Dave Murphy

UND Totals

Opp Totals

Goaltending

Dave Murphy

Tim Delmore

UND shutouts: none.

UND Totals

Opp Totals

Ken Gibb

Bradley Colehour

Gary Ross

d) man Piero, Rick Wilson

1-8 L

4-5

2-3

5-3

2-3 L

8-7 OT

4-3 OT

4-2

10-3

6-5

1-1 Т

P/M

10/20

12/24 1

23/49

7/14

20/51

6/12

5/10

39/89

12/24

0/0

5/10

31/62

10/23

3/6

1/2

1/2

0/0

0/0

3/6

3/6

6/12

W-L-T

21-14-1

14-21-1

22

3

1

36 161 233 394 201/430

36 137 220 357 229/528

SV%

.884

.859

.881

886

L 2-6

L

w 6-5

L

w 4-3

w 2-1

L 2-3

w 8-4

w

L 6-9

L 2-4

W 9-3

L 1-7

1 1-4

w 7-3

W 4-3

w

w

w 9-1

w 10-1

W

L 3-7

L 5-7

W 3-2 w

w 5-3

w 4-2

L 1-5

W

w 4-3

w 5-1

w 10-2

L 1-5

G Α Ρ

24 31 55

23 22 45

13 21 34

13 20 33

17 13 30

12 16 28

9 19 28

7 20 27

11 13 24

> 9 13

6 12 18

2 12 14

1 11 12

6 4 10

19 3 1 4

14 2 2 4

11 2

14 1 1 2

13 0 1 1

14 0 0 0

31 0 0 0

GAA

3.74

3.80

3.75

4.47

1	972	-73
---	-----	-----

Overall: 17-17-2 WCHA: 13-15-2 (7th) Coach: Rube Bjorkman Captains: Earl Anderson, Jim Cahoon, Al Henry

Henry	y							N2	CA 1 audia
N3	Michigan*			L		7-9		NZ N3	St. Louis St. Louis
N4	Michigan*			v		6-0		N9	Denver*
N10	Colorado (Colle	ge*	% V	v	5-4		N10	Denver*
N11	Colorado O	Colle	ge*	v	V	8-6		N16	Minnesot
N17	Minnesota-			L		1-6		N17	Minnesot
N18	Minnesota-			v		5-4		N23	Michigan
N24	Michigan S			L		2-4		N24	Michigan
N25 D2	Michigan 9 Denver*^	state	<u>.</u>	V		7-1 5-4		N30 D1	Minneso Minneso
D2 D3	Denver*^			Ľ		1-6		D7	Colorado
D8	U. of Mani	toba		v		9-0		D8	Colorado
D9	U. of Mani			v		11-2		D14	Lake Sup
D16	Minnesota	-Du	luth	* V	V	8-6		D15	Lake Sup
D17	Minnesota		luth			4-2		D26	St. Louis
D29	U. of Alber			V		5-3		D27	Harvard+
D30	U. of Alber			V		5-1		J4	Minneso
J5 J6	Michigan Te Michigan Te			L V		5-11 4-1		J5 J11	Minneso
JO J12	Minnesota			v		4-1 6-3		J11 J12	Michigan Michigan
J13	Minnesota			1	-	2-2 0	т	J18	Colorado
J19	Denver*			i i		5-10		J19	Colorado
J20	Denver*			L	_	3-5		J25	Michigan
J26	Wisconsin*			L	-	3-8		J26	Michigan
J27	Wisconsin*			L	-	3-4		F1	Notre Da
F2	Notre Dam			L		3-9		F2	Notre Da
F3	Notre Dam			v		3-2		F8	Denver*
F9	Minnesota [*]			L		2-3		F9 F15	Denver*
F10 F16	Minnesota ³ Michigan 1		*	V		1-5 5-3		F15 F16	Michigan Michigan
F17	Michigan 1			v		3-3 8-6		F22	Wisconsi
F23	Colorado C			i		2-4		F23	Wisconsi
F24	Colorado C		-	ī		1-3		M1	Minnesot
M2	Michigan*			٦	Г	4-4 C	т	M2	Minnesot
M3	Michigan*			L	_	2-3			narck, N.D.
	A PLAYOFF:								Louis Tourn
M5	Notre Dam			L		0-5		*WC	HA Game
M6	Notre Dam		C	ا مەر مە	-	3-8		1077	74 64-4-
	it game in Wi med Ralph E					later			-74 Stats ngsleben
	HA Game	igei.	stuu.	/ II CIII	u)				Evans
	Denver Colis	eum							Becker
								Roge	r Lamoureu
	-73 Stats	GP	G	Α	Ρ	P	/M	Bob I	DePiero
	ahoon	31	15	36	52				Dennis
	nderson	36	17	30	47		12	Ken (
	Drader	36	19	20	39				Clubbe
	[,] Mille Hangsleben	34 36	17 15	16 18	33 33	15/ 37/			Drader Gawley
	Lundby	36	10	18	28		'12	Jim C	
	Iubbe	33	8	15	23	15/			Drader
Al He		36	8	15	23	25/			Kompon
Kelly		32	7	15	22	5/	10		chroeder
Bob L	awson	34	5	12	17	15/	38	Joe R	ussell
Bob L		33	7	8	15		'14		Goddard
	is Johnson	26	5	10	15				Delure
	Drader	28	3	12	15		18		Palmiscno
Gary		34	6 4	7 5	13 9		1/2		Fischer Waselovic
Ken G	Gasparini	23 33	4	6	8		'14 '24		Marvin
	Palmiscno	8	3	0	3		1/2		Totals
	Colehour	10	2	0	2		12		Totals
Jim C		7	0	2	2		0/0		
Blaine	e Winters	32	0	1	1	5/	10	Goal	tending
	anglie	6	0	1	1		1/8		Waselovic
	Delmore	19	0	0	0		1/2		on Hangsleb
	Murphy	16	0	0	0		3/6		Totals
	Totals Totals					219/4			Totals
Opp1	IULAIS	30	15/	Z42	299	228/4	99	UND	shutouts:
Goalt	tending	G	AA	sv	%	W-I	L-T		
	Delmore		.26		78		•		
		-							
Dave	Murphy	4	.59	.8	56				
Billy 🕴		3	.59 .00	.8	56 75 69		7 7		

1973-74

Overall: 10-23-1 WCHA: 8-20-0 (10th) Coach: Rube Bjorkman Captains: Larry Drader, Alan Hangsleben

.,				.,				
	N2	St. Louis U	nive	rsity	L		2-7	
7-9	N3	St. Louis U	nive	rsity	L		3-4	
6-0	N9	Denver*			V		5-4	от
5-4	N10	Denver*			L		0-3	
B-6	N16	Minnesota*			L		3-7	
1-6 5-4	N17 N23	Minnesota [*] Michigan Te		#	L		3-11 5-7	
2-4 2-4	N24	Michigan Te			L		1-8	
z 4 7-1	N30	Minnesota					4-3	
5-4	D1	Minnesota					4-3	
1-6	D7	Colorado C			L		4-5	ОТ
9-0	D8	Colorado C	olleg	ge*	L	. 4	4-10	
1-2	D14	Lake Supe				1	7-3	
8-6	D15	Lake Supe					7-2	
4-2	D26	St. Louis Ur	iver	sity+			2-4	о т
5-3	D27	Harvard+	*		T		2-2	01
5-1 -11	J4 J5	Minnesota Minnesota			L		1-2 1-2	
- i i 4-1	J11	Michigan*			v		4-2	
6-3	J12	Michigan*			Ĺ		2-6	
2-2 OT	J18	Colorado C	olle	ge*	v		4 -3	
-10	J19	Colorado C		-	v	1	2-0	
3-5	J25	Michigan S	tate	÷	L		4-7	
3-8	J26	Michigan S	tate	.	L		5-6	
3-4	F1	Notre Dam			V		7-5	
3-9	F2	Notre Dam	e*		L		3-7	
3-2	F8	Denver*			L		1-4	
2-3	F9	Denver*	l- *		L		2-8	
1-5 5-3	F15 F16	Michigan Te Michigan Te			L		1-4 0-10	
5-5 8-6	F10 F22	Wisconsin			v		5-4	от
2-4	F23	Wisconsin			Ĺ		1-7	•.
1-3	M1	Minnesota-		uth*	ī		2-4	
4-4 OT	M2	Minnesota-	Dul	uth*	L		2-5	
2-3	# Bisn	narck, N.D.						
		ouis Tournai	nen	t				
0-5	* WCI	HA Game						
3-8	4070		~	~				
later		-74 Stats	GP 34	G 9	A 16	P 25		P/M 8/56
	Tom I	ngsleben Evans	34	9 11	13	25 24		/18
		Becker	34	13	10	23		4/8
		Lamoureux	34	7	13	20	17	/34
P/M		DePiero	34	4	16	20		/23
15/30	Terry	Dennis	33	10	9	19		/50
6/12	Ken C	libb	34	7	12	19	27	/54
12/24		Iubbe	31	9	9	18		/34
15/30		Drader	34	6	10	16	5	/10
37/77		Gawley	34	5	10	15		2/4
6/12 15/30	Jim C	ruise Drader	32 34	4 3	9 10	13 13		5/12 5/16
25/50		Kompon	30	5	7	12	c	2/4
23/30 5/10		chroeder	16	3	6	9		3/9
15/38		ussell	34	3	6	9		4/8
7/14		Goddard	34	3	4	7		1/2
11/22	Joey	Delure	11	0	2	2		1/2
9/18		Palmiscno	7	0	2	2		0/0
1/2		Fischer	18	1	0	1		1/2
7/14		Waselovich	33	0	1	1	5	/10
12/24		Marvin	19	0	0	0	174'	1/2
1/2 6/12		Totals Totals		103 169 :				
6/12 0/0	Opp	Fotals	54	109.	243	+14	200/	439
5/10	Goal	tending	G	AA	sv	%	w	-L-T
4/8		Waselovich		.91		74		
1/2		n Hangsleber		.74	.9			
3/6		Totals		.88	.8		10-2	23-1
219/449	Opp1			.03		10	23-1	0-1
228/499	UND	shutouts: Wa	aselo	ovich	1.			
								_
W-L-T								

UND Totals

Opp Totals

4.33

4.28

UND shutouts: Kriski 1, team 1.

.868

891

17-17-2

17-17-2

1974-75

Overall: 6-28-2 WCHA: 4-26-2 (10th) Coach: Rube Bjorkman Captains: Daryl Drader, Larry Drader, Ken Gibb

UND shutouts: none.

1975-76 Overall: 15-21-0

WCHA: 12-20-0 (t-7th) Coach: Rube Bjorkman Captains: Bob DePiero, Daryl Drader, Scott Marvin

O25 U. of Calgary	L	3-7	O24 St. Louis University L 1-8
O26 U. of Calgary	w	9-4	O25 St. Louis University W 5-4
N1 Denver* N2 Denver*	L W	4-5 4-2	O31 Michigan Tech* L 2-5 N1 Michigan Tech* W 8-5
N8 Minnesota*	L	4-5	N7 Michigan* L 1-11
N9 Minnesota*	L	0-5	N8 Michigan* L 4-5 OT
N15 Michigan State*	L	4-7	N14 Colorado College* L 4-7
N16 Michigan State*	L	2-6	N15 Colorado College* L 4-5
N22 Notre Dame*	L	3-5	N21 Minnesota-Duluth* W 5-4
N23 Notre Dame*	L	2-3 2-8	N22 Minnesota-Duluth* L 2-4 N28 Michigan State* L 4-6
N29 Michigan Tech* N30 Michigan Tech*	L	2-8 3-8	N28 Michigan State* L 4-6 N29 Michigan State* L 3-8
D6 St. Louis University	Ŵ	5-3	D5 Minnesota* L 2-4
D8 St. Louis University	Ľ	0-5	D6 Minnesota* W 6-3
D13 Minnesota-Duluth	* L	1-6	D26 U. of Winnipeg W 10-1
D14 Minnesota-Duluth		2-3	D27 U. of Winnipeg W 7-0
D27 Colorado College*	w	8-7 OT	J2 Notre Dame* L 3-5
D28 Colorado College*	L.	2-4	J3 Notre Dame* L 3-5
J3 Michigan State* J4 Michigan State*	L	4-5 4-5	J9 Wisconsin* W 6-5 OT J10 Wisconsin* W 5-2
J10 Denver*	L	4 -8	J16 Colorado College* W 4-2
J11 Denver*	Ŵ	5-4	J17 Colorado College* W 3-2
J17 Michigan Tech*	L	4-6	J23 Denver* L 4-8
J18 Michigan Tech*	L	1-6	J24 Denver* L 2-7
J24 Notre Dame*	W	2-1	J30 Michigan* L 1-2
J25 Notre Dame*	L	2-5	J31 Michigan* W 6-2
J31 Wisconsin* F1 Wisconsin*	L	7-8	F6 Minnesota-Duluth* W 6-2 F7 Minnesota-Duluth* L 2-5
F1 Wisconsin* F7 Minnesota*	TL	2-2 OT 0-7	F7Minnesota-Duluth*L2-5F13Michigan State*W6-2
F8 Minnesota*	Ľ	2-5	F14 Michigan State* L 1-7
F14 Michigan*	Ē	1-7	F20 Michigan Tech* L 2-12
F15 Michigan*	L	3-4	F21 Michigan Tech* L 2-5
F21 Colorado College*	L	3-4	F27 Denver* W 4-2
F22 Colorado College*	L	2-9	F28 Denver* L 6-7 OT
F28 Minnesota-Duluth*	Т	6-6 OT	M5 Minnesota* L 3-5
M1 Minnesota-Duluth* *WCHA Game	L	5-7	M6 Minnesota* W 5-1
WCHA Guille			* WCHA Game
1974-75 Stats GP G	ΑP	P/M	[•] WCHA Game
	A P 23 30	P/M 17/34	
1974-75 Stats GP G		-	1975-76 Stats GP G A P P/M
1974-75 Stats GP G Dave Geving 36 7 Joe Kompon 35 8 Bob DePiero 32 14	23 30 18 26 10 24	17/34 15/38 9/18	1975-76 Stats GP G A P P/M Roger Lamoureux 36 15 26 41 15/30 Rick Clubbe 35 16 24 40 14/36 Joe Delure 26 10 23 33 12/32
1974-75 Stats GP G Dave Geving 36 7 Joe Kompon 35 8 Bob DePiero 32 14 Brad Becker 36 10	23 30 18 26 10 24 14 24	17/34 15/38 9/18 9/18	1975-76 Stats GP G A P P/M Roger Lamoureux 36 15 26 41 15/30 Rick Clubbe 35 16 24 40 14/36 Joe Delure 26 10 23 33 12/32 Brad Becker 36 18 14 32 20/72
1974-75 Stats GP G Dave Geving 36 7 Joe Kompon 35 8 Bob DePiero 32 14 Brad Becker 36 10 Terry Dennis 35 8	 23 30 18 26 10 24 14 24 16 24 	17/34 15/38 9/18 9/18 12/48	1975-76 Stats GP G A P P/M Roger Lamoureux 36 15 26 41 15/30 Rick Clubbe 35 16 24 40 14/36 Joe Delure 26 10 23 33 12/32 Brad Becker 36 18 14 32 20/72 Tom Goddard 35 16 15 31 13/26
1974-75 StatsGPGDave Geving367Joe Kompon358Bob DePiero3214Brad Becker3610Terry Dennis358Tom Goddard348	 23 30 18 26 10 24 14 24 16 24 15 23 	17/34 15/38 9/18 9/18 12/48 13/34	1975-76 Stats GP G A P P/M Roger Lamoureux 36 15 26 41 15/30 Rick Clubbe 35 16 24 40 14/36 Joe Delure 26 10 23 33 12/32 Brad Becker 36 18 14 32 20/72 Tom Goddard 35 16 15 31 13/26 Bob DePiero 36 13 18 31 14/28
1974-75 StatsGPGDave Geving367Joe Kompon358Bob DePiero3214Brad Becker3610Terry Dennis358Tom Goddard348Tom Evans3611	23 30 18 26 10 24 14 24 16 24 15 23 11 22	17/34 15/38 9/18 9/18 12/48 13/34 12/24	1975-76 Stats GP G A P P/M Roger Lamoureux 36 15 26 41 15/30 Rick Clubbe 35 16 24 40 14/36 Joe Delure 26 10 23 33 12/32 Brad Becker 36 18 14 32 20/72 Tom Goddard 35 16 15 31 13/26 Bob DePiero 36 13 18 31 14/28 Dave Geving 33 8 20 28 22/44
1974-75 StatsGPGDave Geving367Joe Kompon358Bob DePiero3214Brad Becker3610Terry Dennis358Tom Goddard348Tom Evans3611Larry Drader269	 23 30 18 26 10 24 14 24 16 24 15 23 	17/34 15/38 9/18 9/18 12/48 13/34	1975-76 Stats GP G A P P/M Roger Lamoureux 36 15 26 41 15/30 Rick Clubbe 35 16 24 40 14/36 Joe Delure 26 10 23 33 12/32 Brad Becker 36 18 14 32 20/72 Tom Goddard 35 16 15 31 13/26 Bob DePiero 36 13 18 31 14/28
1974-75 StatsGPGDave Geving367Joe Kompon358Bob DePiero3214Brad Becker3610Terry Dennis358Tom Goddard348Tom Evans3611Larry Drader269	23 30 18 26 10 24 14 24 16 24 15 23 11 22 10 19	17/34 15/38 9/18 9/18 12/48 13/34 12/24 15/38	1975-76 Stats GP G A P P/M Roger Lamoureux 36 15 26 41 15/30 Rick Clubbe 35 16 24 40 14/36 Joe Delure 26 10 23 33 12/32 Brad Becker 36 18 14 32 20/72 Tom Goddard 35 16 15 31 13/26 Bob DePiero 36 13 18 31 14/28 Dave Geving 33 8 20 28 22/44 Mike Burggraf 35 7 21 28 15/30
1974-75 StatsGPGDave Geving367Joe Kompon358Bob DePiero3214Brad Becker3610Terry Dennis358Tom Goddard348Tom Evans3611Larry Drader269Daryl Drader356	233018261024142416241523112210191016	17/34 15/38 9/18 12/48 13/34 12/24 15/38 11/38	1975-76 Stats GP G A P P/M Roger Lamoureux 36 15 26 41 15/30 Rick Clubbe 35 16 24 40 14/36 Joe Delure 26 10 23 33 12/32 Brad Becker 36 18 14 32 20/72 Tom Goddard 35 16 15 31 13/26 Bob DePiero 36 13 18 31 14/28 Dave Geving 33 8 20 28 2/2/44 Mike Burggraf 35 7 21 28 15/30 Don Swartz 36 5 16 21 2/7/54
1974-75 StatsGPGDave Geving367Joe Kompon358Bob DePiero3214Brad Becker3610Terry Dennis358Tom Goddard348Tom Evans3611Larry Drader269Daryl Drader356Ken Gibb363Joe Delure366Rick Clubbe364	23 30 18 26 10 24 14 24 16 24 15 23 11 22 10 19 10 16 10 13 6 12 8 12	17/34 15/38 9/18 12/48 13/34 12/24 15/38 11/38 16/32 5/10 13/51	1975-76 Stats GP G A P P/M Roger Lamoureux 36 15 26 41 15/30 Rick Clubbe 35 16 24 40 14/36 Joe Delure 26 10 23 33 12/32 Brad Becker 36 18 14 32 20/72 Tom Goddard 35 16 15 31 13/26 Bob DePiero 36 13 18 31 14/28 Dave Geving 33 8 20 28 22/44 Mike Burggraf 35 7 21 28 15/30 Don Swartz 36 5 16 21 20/40 Rob Mihulka 35 10 10 20 10/20 Mike Neitzke 36 8 8 16 11/22
1974-75 StatsGPGDave Geving367Joe Kompon358Bob DePiero3214Brad Becker3610Terry Dennis358Tom Goddard348Tom Evans3611Larry Drader269Daryl Drader356Ken Gibb363Joe Delure366Rick Clubbe364Roger Lamoureux365	23 30 18 26 10 24 14 24 16 24 15 23 11 22 10 19 10 16 10 13 6 12 8 12 6 11	17/34 15/38 9/18 12/48 13/34 12/24 15/38 11/38 16/32 5/10 13/51 11/22	1975-76 Stats GP G A P P/M Roger Lamoureux 36 15 26 41 15/30 Rick Clubbe 35 16 24 40 14/36 Joe Delure 26 10 23 33 12/32 Brad Becker 36 18 14 32 20/72 Tom Goddard 35 16 15 31 13/26 Bob DePiero 36 13 18 31 14/28 Dave Geving 33 8 20 28 22/44 Mike Burggraf 35 7 21 28 15/30 Don Swartz 36 5 16 21 20/40 Rob Mihulka 35 10 10 20 10/20 Mike Neitzke 36 8 8 16 11/22 Dave Geving 36 8 10 14 8/16
1974-75 StatsGPDave Geving36Joe Kompon35Joe Kompon32HBrad BeckerBrad Becker36Tom Goddard34RTom GoddardJon Evans36Tom Evans36Joaryl Drader35Joe Delure36Ken Gibb36Joe Delure36Rick Clubbe36Jave Gawley35	23 30 18 26 10 24 14 24 16 24 15 23 11 22 10 19 10 16 10 13 6 12 8 12 6 11 4 10	17/34 15/38 9/18 12/48 13/34 12/24 15/38 16/32 5/10 13/51 11/22 9/18	1975-76 Stats GP G A P P/M Roger Lamoureux 36 15 26 41 15/30 Rick Clubbe 35 16 24 40 14/36 Joe Delure 26 10 23 33 12/32 Brad Becker 36 18 14 32 20/72 Tom Goddard 35 16 15 31 13/26 Bob DePiero 36 13 18 31 14/28 Dave Geving 33 8 20 28 22/44 Mike Burggraf 35 7 21 28 15/30 Don Swartz 36 3 18 21 20/40 Rob Mihulka 35 10 10 20 10/20 Rob Mihulka 35 10 10 20 10/20 Mike Nerizke 36 8 8 16 11/22 Daryl Drader 22 4 10
1974-75 StatsGPGDave Geving367Joe Kompon358Bob DePiero3214Brad Becker3610Terry Dennis358Tom Goddard348Tom Goddard348Tom Fvans3611Larry Drader269Daryl Drader356Ken Gibb363Joe Delure366Rick Clubbe365Dave Gawley356Don Swartz324	23 30 18 26 10 24 14 24 16 24 15 23 11 22 10 19 10 16 10 13 6 12 8 12 6 11 4 10 4 8	17/34 15/38 9/18 9/18 12/48 12/44 15/38 11/38 16/32 5/10 13/51 11/22 9/18 7/14	1975-76 Stats GP G A P P/M Roger Lamoureux 36 15 26 41 15/30 Rick Clubbe 35 16 24 40 14/36 Joe Delure 26 10 23 33 12/32 Brad Becker 36 18 14 32 20/72 Tom Goddard 35 16 15 31 13/26 Bob DePiero 36 13 18 31 14/28 Dave Geving 33 8 20 28 22/44 Mike Burggraf 35 7 21 28 15/30 Don Swartz 36 5 16 21 27/54 Bill Himmelright 36 3 18 21 20/40 Rob Mihulka 35 10 10 20 10/20 Mike Neitzke 36 8 8 16 11/22 Daryl Drader 22 4 10
1974-75 StatsGPDave Geving367Joe Kompon358Bob DePiero3214Brad Becker3610Terry Dennis358Tom Goddard348Tom Goddard348Tom Evans3611Larry Drader269Daryl Drader356Ken Gibb363Joe Delure366Rick Clubbe364Roger Lamoureux365Dave Gawley356Don Swartz324Tim Schroeder341	23 30 18 26 10 24 14 24 15 23 11 22 10 19 10 16 10 13 6 12 8 12 6 11 4 8 6 7	17/34 15/38 9/18 9/18 12/34 12/24 15/38 11/38 16/32 5/10 13/51 11/22 9/18 7/14 7/14	1975-76 Stats GP G A P P/M Roger Lamoureux 36 15 26 41 15/30 Rick Clubbe 35 16 24 40 14/36 Joe Delure 26 10 23 33 12/32 Brad Becker 36 18 14 32 20/72 Tom Goddard 35 16 15 31 13/26 Bob DePiero 36 13 18 31 14/28 Dave Geving 33 8 20 28 22/44 Mike Burggraf 35 7 21 28 15/30 Don Swartz 36 5 16 21 27/54 Bill Himmelright 36 3 18 21 20/40 Rob Mihulka 35 10 10 20 10/20 Mike Neitzke 36 8 8 16 11/22 Daryl Drader 22 4 10
1974-75 StatsGPGDave Geving367Joe Kompon358Bob DePiero3214Brad Becker3610Terry Dennis358Tom Goddard348Tom Goddard348Tom Fvans3611Larry Drader269Daryl Drader356Ken Gibb363Joe Delure366Rick Clubbe365Dave Gawley356Don Swartz324	23 30 18 26 10 24 14 24 16 24 15 23 11 22 10 19 10 16 10 13 6 12 8 12 6 11 4 10 4 8	17/34 15/38 9/18 9/18 12/48 13/34 12/24 15/38 11/38 16/32 5/10 13/51 11/22 9/18 7/14 8/19	1975-76 Stats GP G A P P/M Roger Lamoureux 36 15 26 41 15/30 Rick Clubbe 35 16 24 40 14/36 Joe Delure 26 10 23 33 12/32 Brad Becker 36 18 14 32 20/72 Tom Goddard 35 16 15 31 13/26 Bob DePiero 36 13 18 31 14/28 Dave Geving 33 8 20 28 22/44 Mike Burggraf 35 7 21 28 15/30 Don Swartz 36 5 16 21 27/54 Bill Himmelright 36 3 18 21 20/40 Rob Mihulka 35 10 10 20 10/20 Mike Neitzke 36 8 8 16 11/22 Daryl Drader 22 4 10
1974-75 StatsGPDave Geving367Joe Kompon358Bob DePiero3214Brad Becker3610Terry Dennis358Tom Goddard348Tom Evans3611Larry Drader269Dayl Drader356Ken Gibb363Joe Delure366Rick Clubbe364Roger Lamoureux355Dave Gawley356Don Swartz324Tim Schroeder341	$\begin{array}{cccccccccccccccccccccccccccccccccccc$	17/34 15/38 9/18 9/18 12/48 13/34 12/24 15/38 11/38 16/32 5/10 13/51 11/22 9/18 7/14 7/14 8/19 10/20	1975-76 Stats GP G A P P/M Roger Lamoureux 36 15 26 41 15/30 Rick Clubbe 35 16 24 40 14/36 Joe Delure 26 10 23 33 12/32 Brad Becker 36 18 14 32 20/72 Tom Goddard 35 16 15 31 13/26 Bob DePiero 36 13 18 31 14/28 Dave Geving 33 8 20 28 22/44 Mike Burggraf 35 7 21 28 15/30 Don Swartz 36 3 18 21 20/40 Rob Mihulka 35 10 10 20 10/20 Mike Neitzke 36 8 8 16 11/22 Daryl Drader 22 4 10 14 8/16 Scott Nieland 32 2 10
1974-75 StatsGPGDave Geving367Joe Kompon358Bob DePiero3214Brad Becker3610Terry Dennis358Tom Goddard348Tom Goddard348Tom Goddard348Tom Goddard348Tom Goddard348Tom Goddard366Ken Gibb363Joe Delure366Rick Clubbe366Dave Gawley356Don Swartz324Tim Schroeder341Joe Russell332Dave Rath92Dave Passolt40	$\begin{array}{cccccccccccccccccccccccccccccccccccc$	17/34 15/38 9/18 9/18 12/48 13/34 12/24 15/38 11/38 16/32 5/10 13/51 11/22 9/18 7/14 7/14 8/19 10/20 2/4 2/4	1975-76 Stats GP G A P P/M Roger Lamoureux 36 15 26 41 15/30 Rick Clubbe 35 16 24 40 14/36 Joe Delure 26 10 23 33 12/32 Brad Becker 36 18 14 32 20/72 Tom Goddard 35 16 15 31 13/26 Bob DePiero 36 13 18 31 14/28 Dave Geving 33 8 20 28 22/44 Mike Burggraf 35 7 21 28 15/30 Don Swartz 36 5 16 21 27/54 Bill Himmelright 36 3 18 21 20/40 Rob Mihulka 35 10 10 20 10/20 Mike Neitzke 36 8 8 16 11/22 Daryl Drader 22 4 10
1974-75 StatsGPDave Geving367Joe Kompon358Bob DePiero3214Brad Becker3610Terry Dennis358Tom Goddard348Tom Goddard348Tom Goddard348Tom Goddard348Tom Goddard348Tom Evans3611Larry Drader269Daryl Drader356Rick Clubbe363Joe Delure366Rick Clubbe356Dave Gawley356Don Swartz324Tim Schroeder341Joe Russell332Dave Kath92Dave Maschi40Bob Murphy20	$\begin{array}{cccccccccccccccccccccccccccccccccccc$	17/34 15/38 9/18 9/18 12/48 12/24 15/38 11/38 16/32 5/10 13/51 11/22 9/18 7/14 7/14 8/19 10/20 2/4 2/4 1/2	1975-76 Stats GP G A P P/M Roger Lamoureux 36 15 26 41 15/30 Rick Clubbe 35 16 24 40 14/36 Joe Delure 26 10 23 33 12/32 Brad Becker 36 18 14 32 20/72 Tom Goddard 35 16 15 31 13/26 Bob DePiero 36 13 18 31 14/28 Dave Geving 33 8 20 28 22/44 Mike Burggraf 35 7 21 28 15/30 Don Swartz 36 5 16 21 27/54 Bill Himmelright 36 3 18 11 22 Daryl Drader 22 4 10 14 8/16 Scott Mieland 32 2 10 12 11/22 Daryl Drader 22 4 10
1974-75 StatsGPDave Geving367Joe Kompon358Bob DePiero3214Brad Becker3610Terry Dennis358Tom Goddard348Tom Goddard348Tom Evans3611Larry Drader269Daryl Drader356Rick Clubbe363Joe Delure366Rick Clubbe364Roger Lamoureux365Dave Gawley356Don Swartz324Tim Schroeder341Joe Russell332Dave Kath92Dave Passolt40Bob Murphy20Les Strachen20	$\begin{array}{cccccccccccccccccccccccccccccccccccc$	17/34 15/38 9/18 9/18 12/48 13/34 12/24 15/38 11/32 5/10 13/51 11/22 9/18 7/14 8/19 10/20 2/4 2/4 2/4 1/2 1/2	1975-76 Stats GP G A P P/M Roger Lamoureux 36 15 26 41 15/30 Rick Clubbe 35 16 24 40 14/36 Joe Delure 26 10 23 33 12/32 Brad Becker 36 18 14 32 20/72 Tom Goddard 35 16 15 31 13/26 Bob DePiero 36 13 18 31 14/28 Dave Geving 33 8 20 28 22/44 Mike Burggraf 35 7 21 28 15/30 Don Swartz 36 5 16 21 27/54 Bill Himmelright 36 3 18 21 20/40 Rob Mihulka 35 10 10 20 10/20 Mike Neitzke 36 8 8 16 11/22 Daryl Drader 22 4 10
1974-75 StatsGPDave Geving367Joe Kompon358Bob DePiero3214Brad Becker3610Terry Dennis358Tom Goddard348Tom Evans3611Larry Drader269Daryl Drader356Ken Gibb363Joe Delure366Rick Clubbe364Roger Lamoureux356Don Swartz324Tim Schroeder341Joe Russell332Dave Kath92Dave Passolt40Bob Murphy20Les Strachen20Peter Waselovich290	$\begin{array}{cccccccccccccccccccccccccccccccccccc$	17/34 15/38 9/18 9/18 12/48 13/34 12/24 15/38 11/32 5/10 13/51 11/22 9/18 7/14 8/19 10/20 2/4 2/4 1/2 2/4	1975-76 Stats GP G A P P/M Roger Lamoureux 36 15 26 41 15/30 Rick Clubbe 35 16 24 40 14/36 Joe Delure 26 10 23 33 12/32 Brad Becker 36 18 14 32 20/72 Tom Goddard 35 16 15 31 13/26 Bob DePiero 36 13 18 31 14/28 Dave Geving 33 8 20 28 22/44 Mike Burggraf 35 7 21 28 15/30 Don Swartz 36 5 16 12 21 20/40 Rob Mihulka 35 10 10 20 10/20 Mike Neitzke 36 8 8 16 11/22 Daryl Drader 22 4 10 14 8/16 Scottt Nieland 32 2
1974-75 StatsGPGDave Geving367Joe Kompon358Bob DePiero3214Brad Becker3610Terry Dennis358Tom Goddard348Tom Goddard348Tom Evans3611Larry Drader269Daryl Drader356Ken Gibb363Joe Delure366Rick Clubbe364Roger Lamoureux365Dave Gawley356Don Swartz324Tim Schroeder341Joe Russell332Dave Kath92Dave Passolt40Bob Murphy20Les Strachen20Gordon Hangsleben80	$\begin{array}{cccccccccccccccccccccccccccccccccccc$	17/34 15/38 9/18 9/18 12/48 13/34 12/24 15/38 11/38 16/32 5/10 13/51 11/22 9/18 7/14 7/14 8/19 10/20 2/4 2/4 1/2 1/2 2/4 2/4	1975-76 Stats GP G A P P/M Roger Lamoureux 36 15 26 41 15/30 Rick Clubbe 35 16 24 40 14/36 Joe Delure 26 10 23 33 12/32 Brad Becker 36 18 14 32 20/72 Tom Goddard 35 16 15 31 13/26 Bob DePiero 36 13 18 31 14/28 Dave Geving 33 8 20 28 22/44 Mike Burggraf 35 7 21 28 15/30 Don Swartz 36 5 16 21 27/54 Bill Himmelright 36 3 18 21 20/40 Rob Mihulka 35 10 10 20 10/20 Mike Neitzke 36 8 8 16 11/22 Daryl Drader 22 4 10
1974-75 StatsGPGDave Geving367Joe Kompon358Bob DePiero3214Brad Becker3610Terry Dennis358Tom Goddard348Tom Evans3611Larry Drader269Daryl Drader356Ken Gibb363Joe Delure366Rick Clubbe366Roger Lamoureux365Dave Gawley356Don Swartz324Tim Schroeder341Joe Russell332Dave Passolt40Bob Murphy20Les Strachen20Peter Waselovich290UND Totals36115	$\begin{array}{cccccccccccccccccccccccccccccccccccc$	17/34 15/38 9/18 9/18 12/48 13/34 12/24 15/38 11/38 16/32 5/10 13/51 11/22 9/18 7/14 7/14 8/19 10/20 2/4 2/4 1/2 1/2 2/4 321/554	1975-76 Stats GP G A P P/M Roger Lamoureux 36 15 26 41 15/30 Rick Clubbe 35 16 24 40 14/36 Joe Delure 26 10 23 33 12/32 Brad Becker 36 18 14 32 20/72 Tom Goddard 35 16 15 31 13/26 Bob DePiero 36 13 18 31 14/28 Dave Geving 33 8 20 28 22/44 Mike Burggraf 35 7 21 28 15/30 Don Swartz 36 5 16 21 27/54 Bill Himmelright 36 3 18 21 20/40 Rob Mihulka 35 10 10 20 10/20 Mike Neitzke 36 8 8 16 11/22 Scott Nieland 32 2 10
1974-75 StatsGPGDave Geving367Joe Kompon358Bob DePiero3214Brad Becker3610Terry Dennis358Tom Goddard348Tom Evans3611Larry Drader269Daryl Drader356Ken Gibb363Joe Delure366Rick Clubbe366Roger Lamoureux365Dave Gawley356Don Swartz324Tim Schroeder341Joe Russell332Dave Passolt40Bob Murphy20Les Strachen20Peter Waselovich290UND Totals36115	$\begin{array}{cccccccccccccccccccccccccccccccccccc$	17/34 15/38 9/18 9/18 12/48 13/34 12/24 15/38 11/38 16/32 5/10 13/51 11/22 9/18 7/14 7/14 8/19 10/20 2/4 2/4 1/2 1/2 2/4 321/554	1975-76 Stats GP G A P P/M Roger Lamoureux 36 15 26 41 15/30 Rick Clubbe 35 16 24 40 14/36 Joe Delure 26 10 23 33 12/32 Brad Becker 36 18 14 32 20/72 Tom Goddard 35 16 15 31 13/26 Bob DePiero 36 13 18 31 14/28 Dave Geving 33 8 20 28 22/44 Mike Burggraf 35 7 21 28 15/30 Don Swartz 36 5 16 12 21 20/40 Rob Mihulka 35 10 10 20 10/20 Mike Neitzke 36 8 8 16 11/22 Daryl Drader 22 4 10 14 8/16 Scottt Nieland 32 2
1974-75 StatsGPGDave Geving367Joe Kompon358Bob DePiero3214Brad Becker3610Terry Dennis358Tom Goddard348Tom Evans3611Larry Drader269Daryl Drader356Ken Gibb363Joe Delure366Rick Clubbe366Roger Lamoureux365Dave Gawley356Don Swartz324Tim Schroeder341Joe Russell332Dave Passolt40Bob Murphy20Les Strachen20Peter Waselovich290UND Totals36115	$\begin{array}{cccccccccccccccccccccccccccccccccccc$	17/34 15/38 9/18 9/18 12/48 13/34 12/24 15/38 11/38 16/32 5/10 13/51 11/22 9/18 7/14 7/14 8/19 10/20 2/4 2/4 1/2 1/2 2/4 321/554	1975-76 Stats GP G A P P/M Roger Lamoureux 36 15 26 41 15/30 Rick Clubbe 35 16 24 40 14/36 Joe Delure 26 10 23 33 12/32 Brad Becker 36 18 14 32 20/72 Tom Goddard 35 16 15 31 13/26 Bob DePiero 36 13 18 31 14/28 Dave Geving 33 8 20 28 22/44 Mike Burggraf 35 7 21 28 15/30 Don Swartz 36 5 16 21 27/54 Bill Himmelright 36 3 18 21 20/40 Rob Mihulka 35 10 10 20 10/20 Mike Neitzke 36 8 8 16 11/22 Daryl Drader 22 4 10 14 8/16 Scott Marvin 35 3 6 9
1974-75 Stats GP G Dave Geving 36 7 Joe Kompon 35 8 Bob DePiero 32 14 Brad Becker 36 10 Terry Dennis 35 8 Tom Goddard 34 8 Tom Evans 36 11 Larry Drader 26 9 Dayl Drader 35 6 Ken Gibb 36 3 Joe Delure 36 6 Rick Clubbe 36 4 Roger Lamoureux 36 5 Dave Gawley 35 6 Don Swartz 32 4 Tim Schroeder 34 1 Joe Russell 33 2 Dave Kath 9 2 Dave Kath 9 2 Dave Rassolt 4 0 Bob Murphy 2 0 Gordon Hangsleben 8 0 UND Totals	$\begin{array}{cccccccccccccccccccccccccccccccccccc$	17/34 15/38 9/18 9/18 12/48 13/34 12/24 15/38 11/32 5/10 13/51 11/22 9/18 7/14 8/19 10/20 2/4 2/4 1/2 1/2 1/2 2/4 321/554 240/532	1975-76 StatsGPGAPP/MRoger Lamoureux3615264115/30Rick Clubbe3516244014/36Joe Delure2610233312/32Brad Becker3618143220/72Tom Goddard3516153113/26Bob DePiero3613183114/28Dave Geving338202822/44Mike Burggraf357212815/30Don Swartz365162127/54Bill Himmelright363182120/40Rob Mihulka3510102010/20Mike Neitzke36881611/22Daryl Drader22410148/16Scott Nieland322101211/22Scott Marvin356944/96Jim Glinainy283149/18Jim Glinainy281231/2Peter Waselovich200000/0UND Totals361422443827/2614Opp Totals3616828.7216/1430/6714
1974-75 Stats GP G Dave Geving 36 7 Joe Kompon 35 8 Bob DePiero 32 14 Brad Becker 36 10 Terry Dennis 35 8 Tom Goddard 34 8 Tom Evans 36 11 Larry Drader 26 9 Daryl Drader 35 6 Ken Gibb 36 3 Joe Delure 36 6 Rick Clubbe 36 6 Daryl Drader 35 6 Dave Gawley 35 6 Don Swartz 32 4 Tim Schroeder 34 1 Joe Russell 33 2 Dave Rassolt 4 0 Bob Murphy 2 0 Les Strachen 2 0 Qordon Hangslebon 8 0 UND Totals 36 115 Opp Totals	23 30 18 26 10 24 14 24 15 23 11 22 10 19 10 16 10 13 6 12 8 12 6 11 4 10 4 8 6 7 5 6 6 3 5 0 2 0 0 0 0 0 0 0 0 0 0 0 0 0 0	17/34 15/38 9/18 9/18 12/48 13/34 12/24 15/38 11/38 16/32 5/10 13/51 11/22 9/18 7/14 7/14 7/14 8/19 10/20 2/4 2/4 1/2 1/2 2/4 2/4 321/554 240/532 W-L-T	1975-76 StatsGPGAPP/MRoger Lamoureux 3615264115/30Rick Clubbe3516244014/36Joe Delure2610233312/32Brad Becker3618143220/72Tom Goddard3516153113/26Bob DePiero3613183114/28Dave Geving338202822/44Mike Burggraf35772128Don Swartz365162127/54Bill Himmelright363182120/40Rob Mihulka3510102010/20Mike Neitzke36881611/22Daryl Drader22410148/16Scott Nieland322101211/22Scott Marvin3536944/96Dave Tremblay283149/18Jim Glinainy281231/2Rick Myers220110/0Mark Arnett100001/2Peter Waselovich200000/0UND Totals3614224438272/614Opp Totals36168281449301/671Bill Stankoveen4.788.728
1974-75 Stats GP G Dave Geving 36 7 Joe Kompon 35 8 Bob DePiero 32 14 Brad Becker 36 10 Terry Dennis 35 8 Tom Goddard 34 8 Tom Evans 36 11 Larry Drader 26 9 Dayl Drader 35 6 Ken Gibb 36 3 Joe Delure 36 6 Rick Clubbe 36 4 Roger Lamoureux 36 5 Dave Gawley 35 6 Don Swartz 32 4 Tim Schroeder 34 1 Joe Russell 33 2 Dave Kath 9 2 Dave Kath 9 2 Dave Rassolt 4 0 Bob Murphy 2 0 Gordon Hangsleben 8 0 UND Totals	23 30 18 26 10 24 14 24 16 24 15 23 11 22 10 19 10 16 10 13 6 12 8 12 6 11 4 10 4 8 6 7 5 6 3 5 0 2 0 0 0 0 0 0 0 0 0 0 0 0 0 0	17/34 15/38 9/18 9/18 12/48 13/34 12/24 15/38 11/32 5/10 13/51 11/22 9/18 7/14 8/19 10/20 2/4 2/4 1/2 1/2 1/2 2/4 321/554 240/532	1975-76 StatsGPGAPP/MRoger Lamoureux3615264115/30Rick Clubbe3516244014/36Joe Delure2610233312/32Brad Becker3618143220/72Tom Goddard3516153113/26Bob DePiero3613183114/28Dave Geving338202822/44Mike Burggraf357212815/30Don Swartz365162127/54Bill Himmelright363182120/40Rob Mihulka3510102010/20Mike Neitzke36881611/22Daryl Drader22410148/16Scott Nieland322101211/22Scott Marvin356944/96Jim Glinainy283149/18Jim Glinainy281231/2Peter Waselovich200000/0UND Totals361422443827/2614Opp Totals3616828.7216/1430/6714

1976-77

Overall: 19-19-0 WCHA: 16-16-0 (5th) Coach: Rube Bjorkman Captains: Bob DePiero (C), Tom Goddard (A), Roger Lamoureux (A)

022	U. of Albert	ta		W	1	7-3	021	U.
023	U. of Albert	ta		L		0-1	022	υ.
029	Denver*			N		9-6	028	Mi
030	Denver*			N	-	7-6	029	M
N5	Colorado Co			Ņ		4-3	N4	Mi
N6 N12	Colorado Co Minnesota			L W		3-5 5-2	N5 N11	Mi Mi
N12	Minnesota					5-2 9-6	N12	Mi
N19	Minnesota*	Du	um	Ŵ		4-3	N12	Co
N20	Minnesota*			L		2-3	N19	Co
N26	Michigan S	tate	*	W		6-2	N25	м
N27	Michigan S	tate	*	W	1	5-4	N26	Mi
D3	Michigan T			W		6-3	D2	De
D4	Michigan T	ech	6	N	-	7-6	D3	De
D10	Wisconsin*			L		2-6	D10	No
D11 D29	Wisconsin* U. of Saska	• - I		L W		5-11 1-5	D11	No
D29 D30	U. of Saska U. of Saska					1-5 1-2	D28 D29	No No
J7	Michigan Te		wan	L		3-4 OT	J6	De
J8	Michigan Te			N		6-3	J7	De
J14	Wisconsin*			L		6-7 OT	J13	Co
J15	Wisconsin*			L		7-8 OT	J14	Co
J21	Minnesota-l			L		5-8	J20	Mi
J22	Minnesota-	Dulu	ıth*	L		3-7	J21	Mi
J28	Michigan*			N		6-1	F3	М
J29 F4	Michigan*			Ņ		8-2	F4	M
F4 F5	Denver* Denver*			L		2-5 3-4	F10 F11	Mi Mi
F5 F11	Notre Dame	*		L		3-4 5-6	F11 F17	Mi
F12	Notre Dame			Ľ		5-0 5-10	F18	Mi
F18	Colorado C		ae*	N		5-4	F24	W
F19	Colorado C			N		1-2	F25	W
F25	Michigan St	ate'	-	W	/	6-3	F27	No
F26	Michigan St	ate'	÷	L		2-3	F28	No
M4	Minnesota			L		4-7	М3	Mi
M5	Minnesota			L		6-8	M4	M
	A PLAYOFFS					2.0	WCH	
M9 M10	Denver Denver			L		3-8 2-7	M10 M11	Mi Mi
	HA Game					2-7	# Min	
WC/	in Guine						* WC	
1976	-77 Stats	GP	G	Α	Р	P/M	^ Pla	
	r Lamoureux		21	40	61	24/48		
Mark	Taylor	38	22	28	50	5/10	1977	
	Becker	37	25	19	44	14/42	Bill H	
	elure	38	22	20	42	18/44	Doug	-
	Burggraf	37	16	26	42	31/73	Rick 2	
	Zaparniuk	37	10	30	40	9/18	Rick I	
	Goddard Martens	38 38	13 17	25 15	38 32	17/40 14/28	Mike Mark	
	immelright	37	5	27	32	29/66	Brad	
	Mihulka	38	11	18	29	19/38	Mike	
	DePiero	36	7	22	29	16/35	Erwir	
Brad		38	4	22	26	18/36	Dave	
Rick I	Nyers	33	7	14	31	7/17	Rob I	Mih
	Colborne	14	7	11	18	28/72	Don	
	Swartz	35	8	9	17	13/26	Jim G	
	Berge	32	1	8	9	5/10	Paul	
	iliniany	31	4	3	7	0/0	Paul	
	Marvin	33	1	6	7	54/103	Marc	
Jeff N	lorby	17	1	3	4	4/8	Scott	Ma

1977-78

Overall: 15-22-1 WCHA: 13-19-0 (t-5th) Coach: Rube Bjorkman Captains: Scott Marvin (C), Mike Burggraf (A), Bill Himmelright (A)

ta	w	7-3	021	U. of British	Colu	ımb	ia# W	1	5-4	
ta	L	0-1	022	U. of Britis	h Co	lum	bia L		5-7	
	w	9-6	028	Michigan S	State	*	L		3-5	
	w	7-6	029	Michigan S			W	1	8-4	
ollege*	W	4-3	N4	Minnesota-	Dulu	ıth*	W	/	5-3	
ollege*	L	3-5	N5	Minnesota-	Dulu	ıth*	L		4-5 OT	
-Duluth*	w	5-2	N11	Minnesota*	÷		L		7-8 OT	
-Duluth*	w	9-6	N12	Minnesota*			L		3-6	
×	W	4-3	N18	Colorado C		ae*	L		3-6	
×	L	2-3	N19	Colorado C		-	Ŵ		6-5	
State*	w	6-2	N25	Michigan T			L		0-7	
State*	w	5-4	N26	Michigan T			Ŵ		5-4	
Tech*	w	6-3	D2	Denver*^			L		3-10	
Fech*	w	7-6	D3	Denver*^			L		3-8	
	L	2-6	D10	Notre Dame	e*		L		3-4	
		6-11	D11	Notre Dam			L		4-5 OT	
atchewan		11-5	D28	Northern M		igan			8-4	
tchewan		11-2	D29	Northern M					4-5	
ech*	L	3-4 OT	JG	Denver*		.	N		8-6	
ech*	Ŵ	6-3	J7	Denver*			L		3-4 OT	
*	Ľ	6-7 OT	J13	Colorado C	ollea	e*	Ē		3-9	
*	Ē	7-8 OT	J14	Colorado C			Ň		9-4	
-Duluth*	Ē	5-8	J20	Michigan*	oneg	C	Ŵ		2-10	
-Duluth*	Ĺ	3-7	J21	Michigan*			L		2-5	
Juluti	Ŵ	6-1	F3	Minnesota	ייים-י	uth			4-5	
	w	8-2	F4	Minnesota					7-2	
	L	2-5	F10	Michigan S			W		4-2	
	L	2-3 3-4	F10	Michigan S			L		4-2 3-5	
e*	L	5-6	F17	Michigan Te			L		4-8	
e*		5-10	F17	Michigan Te			L		4-8	
e College*	w	5-4	F10	Wisconsin			Ľ		5- 7	
College*		11-2	F24	Wisconsin			N		3-7 4-2	
tate*	W	6-3	F27	Notre Dam			Ň		4-2 5-3	
tate*	L	0-3 2-3	F27 F28	Notre Dam			N		3-3 4-2	
iale"	L	2-5 4-7	г20 M3	Minnesota			N		4-2 6-2	
*	ì	4-7 6-8	M4	Minnesota			L		0-2 2-4	
s S	L.	0-8					L		2-4	
3		2.0		A PLAYOFFS			-		2.2	
	L	3-8	M10	Michigan Te			Т		2-2	
	L	2-7	M11	Michigan Te	ecn		L		2-3 OT	
				ot, N.D.						
CD C		D/M		HA Game	- Cal					
GP G	A P	P/M	^ Play	ved at Denve	r Coll	seur	n			
k 38 21	40 61	24/48	1077	70 64-44	C D	~		•	D/M	
38 22	28 50	5/10		-78 Stats	GP	G	A	P	P/M	
37 25	19 44	14/42		immelright	37	11	41	52	25/50	
38 22	20 42	18/44		Smail	38	22	28	50 47	26/52 16/32	
37 16	26 42	31/73 9/18		Zaparnuik	38	16	31		8/16	
37 10	30 40 25 38	17/40	Rick N		38	20	26 33	46		
38 13 38 17	25 38 15 32			Burggraf Taylor	38 37	12 18	22	45 40	27/54	
	27 32	14/28 29/66				9	22	37	10/28 25/66	
37 5 38 11	18 29	19/38	Brad		38 38	10	20 17	57 27		
				Stone					18/55	
36 7 38 4	22 29 22 26	16/35 18/36		Martens Christian	34 38	12 8	12 16	24 24	14/28 7/14	
				Aihulka		5				
33 7 14 7	14 31 11 18	7/17 29/72		Swartz	37 35		12	17	9/18 14/37	
						10	6	16		
35 8 22 1	9 17	13/26		liniany (navoruchka	38	5	9	14	5/10	
32 1 31 4	89 37	5/10 0/0		Kryworuchka Chadwick	a 36 34	5 6	9 6	14 12	15/30	
									18/50	
33 1	67			Chorney	38	1	8	9	27/54	
17 1	3 4			Marvin	34	1	6	7	36/96	
8 0	4 4			Berge	37	0	3	3	11/22	
22 0 17 0	1 1 0 0	1/2		Arnett ankoven	7	1 0	1 0	2 0	2/4	
		0/0			24				0/0	
		337/741		Totals Totals					315/720	
38 184 3	09 493	345/773	Opp 7	lotais	38	192	315 :	507	311/679	
<i></i>	CV/2		c	an aller -	~		~	•	w · -	
GAA	SV%	W-L-T		tending	G/		SV		W-L-T	
4.27	.893			ankoven		92 14	.88			
5.44	.876	10 10 0		Onnelly		14	.87		12 10 0	
4.84	.884	19-19-0		Totals Totals	5.	05	.88	sU	13-19-0	
5.32	.866	19-19-0	Opp 7						19-13-0	
one.			UND	shutouts: no	one.					

Dave Geving

Bill Stankoven

UND Totals

Opp Totals

Goaltending

Bill Stankoven

UND Totals

Opp Totals

Peter Waselovich

UND shutouts: none.

Peter Waselovich 22

	1	97	8-7	79				ay Marvin))	3 1	3 10/ 1 0			Eades Cox	30 39	16 3	12 25
	WCHA	СН	АМ	PIC	ON:	S	Mel Donnelly 10 0 1 1 1/2									25 18		
Overa	all: 30-11-1							wanbuchi		5	1		24		Dachyshyn		12	8
	A: 22-10-0 (1st)						Totals				8 402/8			/ Carroll	39	8	11
	h: John "Gir						Opp	Totals	42 144	4 23	30 37	4 371/8	10		White n Martens	40 34	8 7	10 10
	ains: Mike E	Burgg	yraf, E	Bill Hi	imm	elright,	Goal	tending	GAA		sv%	- w-L	-т		ey Volcan	33	2	14
Mark	Taylor							wabuchi	2.74		.907		•••		Chadwick	40	7	. 8
020	Minnesota	%		L		5-6	Bill St	ankoven	3.90		.873			Frank	Burggraf	34	4	7
)21	Minnesota			L		3-5		Donnelly	3.66		.881				Neitzke	24	4	6
27	Michigan	Tech [:]	*	N	V	5-3		Totals	3.35		.891				Ludwig	33	1	8
	Michigan			N	-	4-1		Totals shutouts: I	5.70 Iwabuchi		.861	11-30)- I		s Dunn /ay Marvin	37 20	0 2	6
13	Minnesota			L		4-5 OT	UND	silutouts. I	wabuchi	1.					wabuchi	20	0	1
N4 N10	Minnesota Colorado			L W		2-4 6-1			1979-	01	•				Totals		217	
N11				Ň	-	0-0								Opp ⁻	Totals	40	119	187
N17	Wisconsin	*	-	L	-	1-2 OT		NCAA	A CHAI	<u>/</u> :	10	NS		c	P	~		~
N18	Wisconsin			N	-	3-1		Well				NG			tending en Jensen		4A 24	S
124	Michigan S			L		2-4		WCH/	A CHA	VIF	01	NS			wabauchi		63	
N25 D1	Michigan S Denver*	state	•	N N	-	6-1 7-3	Over	all: 31-8-1							in Donnelly		40	
)2)2	Denver*			Ň		7-5 8-5		A: 21-6-0 (1st)					Pierre	e Lamoureux	〈 3.	00	
28	Northern A	Arizor	na#	N		10-2		h: John "G	, ,	arin	i				Totals		98	
)9	Northern A	Arizor	na	V	V	12-2	Capt	ains: Mark	Taylor (C), M	arc C	horney	(A),		Totals		43	
	Minnesota			N	-	4-1	Erwir	n Martens ((A)					UND	shutouts: Je	nsen	п, D	٥n
				L		3-6	014	Can. Nati	ional Ta-	m ^		3-6						
)28)29	U. of Mani U. of Mani			N N		4-5 0-4		Colorado			Ľ	3-6 2-3			1	98	0-8	31
15	Notre Dam			N N		9-4		Colorado			w	2-3 9-4		Over	- all: 21-15-2			-
6	Notre Dam			Ŵ		6-4	N2	Michigar			W	4-3		WCH	A: 14-12-2 (5th)		
112	Denver*			L		4-5	N3	Michigar	n Tech*		L	3-5			h: John "Gin			
13	Denver*			V		11-5	N9	Denver*			W	4-3			ains: Marc C		iey (C), I
19	Michigan*			M		5-1	N10				W	3-0		(A), P	hil Sykes (A)			
20 26	Michigan [*] Michigan T			N L		9-8 OT 3-7		St. Lawre St. Lawre			W W	4-3 7-0		017	Northern	Mich	igar	n
20 27	Michigan T			Ŵ		5-4	N23	Michigan			w	9-2			Northern			
2	Minnesota					6-4	N24	Michigan			L	4-5 C	т	024	Minnesota	*	-	
3	Minnesota	a-Dul	luth	* L		4-7	N30	Minneso	ta*		W	6-3			Minnesota			
9	Wisconsin			W		7-3	D1	Minneso			w	7-6		O31	Michigan S			
10	Wisconsin [*]		¥	W	-	7-4	D7	U.S. Nati			L	1-6 4-5 C	т	N1 N7	Michigan S Minnesota			
16 17	Colorado C Colorado C		-	N N		3-1 6-1	D7 D8	Minnesot Minnesot			L W	4-5 C 4-3 C		N8	Minnesota			
23	Michigan			Ň	-	7-2	D21				w	7-2		N14	Colorado C			
24	Michigan			L		5-6		Ohio Sta			W	8-2		N15	Colorado C			
12	Minnesota	*		L	-	2-5	J4	Northern			L	2-4		N21				
13	Minnesota			W	V	4-2	J5	Northern		۱	L	3-4 C	DT		Michigan :	State	*	
	A PLAYOFF					<	J11 J12	Notre Da			W W	7-4 3-1		N28 N29	Air Force Air Force			
M6 M7	Colorado Colorado		-	N N		6-3 7-3	J12 J18	Notre Da Minneso		h*	w	7-3		D5	Michigan*			
	Wisconsin		ge	Ň		4-2	J19	Minneso			w	5-1		D6	Michigan*			
	Wisconsin			Т	Г	7-7	J25	Colorado			L	8-9 C	т	D19	Bowling G	reen		
	TOURNAM						J26	Colorado			W	7-3		D20	Bowling G	reen		
	Dartmouth			W		4-2	F1	Michigan			T	3-3 C	DT	J2 J3	Vermont+ U. of Toron	to⊥		
	Minnesota		nct '	L עסע		3-4	F2 F6	Michigan Jpn. Nati		m^	L W	4-6 7-2		J3	0. of Toron Denver*	ι0+		
	nibition gam enix, Ariz.	e (IVII	110 <i>t</i> , I	v.D.)			F0 F8	Denver*	onai iea		w	7-2 7-1		J10	Denver*			
	mifinal (Deti	roit. N	Aich.)			F9	Denver*			w	5-2		J16	Notre Dam	e*		
	itle game (D						F15	Minnesot			W	5-3		J17	Notre Dam			
	IA Game						F16	Minnesot			W	6-2		J23	Colorado			
	l of Fame Ex	hibiti	on G	ame			F22	Michigar			W	5-2	Ŧ	J24 J30	Colorado Minnesota		ge*	
Evele	th, Minn.)						F23 F29	Michigar Wisconsir			W W	4-3 C 8-1	1	J30 J31	Minnesota			
1978	-79 Stats	GP	G	А	Р	P/M	г29 M1	Wisconsir			W	6-1 4-3		F6	Wisconsin			
	Taylor		24	59	83	14/28		A PLAYOF						F7	Wisconsin			
	Maxwell		31		82	35/79	M7	Michigar			w	8-1		F13	Denver*			
Doug	Smail	35	24	34	58	23/46	M8	Michigar			W	5-3		F14	Denver*			
	Zaparniuk		19		50	29/66		Notre Da			W	10-4		F20 F21	Michigan Michigan			
	Eades		27	23	50	29/66		Notre Da			w	7-4		F21 F27	Minnesota			
	Christian immelright	40 42	22 9	24 35	46 44	11/22 31/62		A TOURNA Dartmou			w	4-1		F28	Minnesota			
	Burggraf	42 41	9 17	22	44 39	38/79		Northern		1\$\$!		5-2			A PLAYOFF			
	/ihulka		14		36	15/30		mifinal (Pro						M7	Michigan T			
Brad (41	5	27	32	11/30	\$\$\$ T	itle game (l						M8	Michigan T			
	Chadwick		11	16		34/76		HA Game							e Invitationa	Toui	rn. (N	len
	Martens	38	13	13	26	14/28	^ Exh	ibition Gar	ne					^ WCI	HA Game			
	rd Walker	38 41	7 8	16 14	23	26/76	1070	-80 Stats	GP (;	А	P P	M	1980	-81 Stats	GP	G	
	Chorney	41 41	8 9	14 5	22 14	49/98 8/16		Taylor	40 33			р р / 92 14/			Murray	38	33	4
Marc	vkes	-11	2					Smail		3 4			20 70	Phil S			28	
Marc Phil S	ykes Stone	40	0	10	10	20/40		Julian		, _–	C							
Marc Phil S Mike		40 34	0 2	10 6	8	20/40 8/16	Phil S	ykes	37 22	2 2	27 4	9 13/	34		White	38	20	
Marc Phil S Mike Frank Fravis	Stone					8/16 10/20	Phil S Mare		37 22	22 73	27 4	13/ 15 24/	34	Cary	,	38 31 35	20 21 8	28 21 34

							-						
ades	30	16	12	28	26/50	Mike	Stone	38	11	27	28	44/88	
ox	39	3	25	28	13/26	Dusty	/ Carroll	38	14	20	34	11/30	
d Walker	39	7	18	25	27/57	Dean	Dachyshyn	35	8	13	21	23/46	,
Dachyshyn	40	12	8	20	44/88	Mark	Berge	38	6	13	19	23/46	,
Carroll	39	8	11	19	12/24	Paul (Chadwick	38	6	12	18	29/58	
Vhite	40	8	10	18	7/14		Burggraf	38	7	7	14	13/26	,
Martens	34	7	10	17	14/28	Dean	Barsness	37	8	5	13	4/8	
y Volcan	33	2	14	16	19/38	Troy I	Magnuson	37	7	6	13	10/23	
hadwick	40	7	8	15	27/65	Craig	Ludwig	34	4	8	12	24/48	
Burggraf	34	4	7	11	18/36	Dan E	Brennen	37	3	9	12	33/66	
leitzke	24	4	6	10	16/32		Christian	34	1	5	6	10/20	
_udwig	33	1	8	9	16/32		Olson	28	1	1	2	5/10	,
Dunn	37	0	6	6	16/32		hitsitt	26	0	2	2	2/4	
ay Marvin	20	2	5	5	6/12	Glen	Fester	14	0	2	2	4/8	
/abuchi	20	0	1	1	2/4		ilandre	16	0	1	1	2/4	
otals					365/768		n Jensen	25	0	1	1	2/4	
otals	40	119	187 :	206 3	330/692	Pierre	Lamoureux	9	0	0	0	4/8	
						Jon C	,	6	0	0	0	0/0	
ending	G/		sv		W-L-T		Totals					370/766	
n Jensen		24	.9			Opp [¬]	Totals	38	168	257	435	309/640	,
/abauchi		63	.8										
n Donnelly					tending		AA	S٧		W-L-T			
Lamoureux				D. Jer			.40		76				
otals		98	.80		31-8-1		P. Lamoureux		4.70		63		
otals		43	.80		8-31-1	Jon C			.80		72		
hutouts: Jen	isen	1, D	onne	elly 1			Totals		.42		73	21-15-2	
						Opp ⁻			.89	.8	57	15-21-2	
10	201	n 0	1			UND	shutouts – no	one	•				
	98	0-8											
ll: 21-15-2 \: 14-12-2 (5 ⁻	th)					1981-82							
John "Gind	,	spar	ini			NCAA CHAMPIONS							
ins: Marc Ch				ul Cł	nadwick			1.1.1			21.6		
il Sykes (A)						WCHA CHAMPIONS							
Northern M	lichi	gan	W		6-5 OT	Over	all: 35-12-0						
Northern M		-			4-5 OT		A: 19-7-0 (1st	F)					
Minnesota [*]		J	Ē		8-9		h: John "Gind		asnai	rini			
Minnesota [*]	ŀ		L		3-4 OT		ains: Cary Ea				20		
Michigan St			W	V	6-3	cupt	anis. Cury Lu	ucs	,	Jyn			
Michigan St			W	V	7-4	016	Bowling Gre	en		v	v	6-4	
Minnesota-					5-4 OT	017	Bowling Gre				v	6-3	
Minnesota-					3-7	023			na			10-2	
Colorado Co			W	v	8-7 OT	024				-	v	8-2	
Colorado Co			W		5-3		Providence				v	6-0	
Michigan S			N		6-4	031	Providence					5-6 OT	
Michigan S			N	v :	5-2	N6	Minnesota-		luth		v	4-1	
Air Force			N	v :	7-1	N7	Minnesota-					4-5	
Air Force			N	v a	8-1	N13	Colorado Co				v	5-4	
Michigan*			W	V	5-1	N14	Colorado Co		·	i	-	2-3	

					cupt	unis. Cury Luucs, rinn 5	yncs		
State*	÷	V	V	6-3					
State*	ł	V	V	7-4	016	Bowling Green	W	6-4	
a-Dul			v	5-4 OT	017	Bowling Green	W	6-3	
a-Dul		۴L	-	3-7	023	Northern Arizona	w	10-2	
Colleg	je*	V	V	8-7 OT	024	Northern Arizona	w	8-2	
Colleg	je*	V	V	5-3	030	Providence	w	6-0	
State	*	v	V	6-4	031	Providence	L	5-6 OT	•
State	*	v	v	5-2	N6	Minnesota-Duluth*	w	4-1	
		v		7-1	N7	Minnesota-Duluth*	L	4-5	
		v	V	8-1	N13	Colorado College*	W	5-4	
		V	V	5-1	N14	Colorado College*	L	2-3	
		L	-	2-8	N20	Minnesota*	W	5-2	
Green	1	v		9-3	N21	Minnesota*	L	5-7	
Green	I	v	-	4-1	N27	Denver*	w	6-3	
		V	-	7-5	N28	Denver*	L	3-7	
nto+		V		3-2 OT	D5	U.S. International	W	5-2	
		1		4-4 OT	D6	U.S. International	L	1-3	
		V		8-6	D11	Minnesota-Duluth*	W	4-1	
ne*		V		7-3	D12	Minnesota-Duluth*	w	7-4	
ne*		Т		1-1 OT	D18	Ferris State	W	5-2	
Colle		V		2-5	D19	Ferris State	W	6-2	
Colle	ge*	L		5-6	D29	St. Lawrence	L	5-7	
1*		V		2-1	D30	Rensselaer	W	5-4	
1*		L		8-11	J2	Boston University	W	3-2 OT	•
1*		L		-10	J8	Denver*	W	6-4	
1*		L	-	4-5	J9	Denver*	w	5-4	
		V		5-2	J15	Colorado College*	L	2-6	
		L		2-3	J16	Colorado College*	W	6-3	
Tech ¹		V	-	4-2	J22	Minnesota*	w	3-1	
Tech [*]		L		3-5	J23	Minnesota*	w	4-1	
i-Dulu		L		3-7	J29	Wisconsin*	W	3-0	
i-Dulu	ith*	L	-	6-7	J30	Wisconsin*	L	0-3	
S.					F5	Colorado College*	w	6-1	
Tech		L		4-7	F6	Colorado College*	w	5-2	
Tech		L	-	1-4	F12	Minnesota-Duluth*	W	4-3 OT	
il Iour	m. (N	ew H	lavei	n, Conn.)		Minnesota-Duluth*	W	11-3	
					F19	Wisconsin*	w	5-4 OT	
~~	-		_		F20	Wisconsin*	w	3-1	
GP	G	A	P	P/M	120	Denver*	W	8-4	
38	33	45	78	14/28	12/	Denver*	L	3-4	
38	28	34	62	11/22		A PLAYOFFS			
38	20	28	48	18/36		Denver	W	4-3	
31	21	21	42	30/60		Denver	w	5-2	
35	8	34	42	32/72	M13	Wisconsin	L	0-9	

M14 Wisconsin L 1-3	J14 Colorado College* W 9-3 D3 Denver* W 6-2	1984-85
NCAA TOURNAMENT	J15 Colorado College* W 8-1 D9 Colorado College* W 4-3 J18 Team USA^ W 6-5 D10 Colorado College* W 5-1	Overall: 24-16-2
M19 Clarkson\$ W 5-1 M20 Clarkson\$ W 2-1	· · · · · · · · · · · · · · · · · · ·	WCHA: 19-14-1 (4th)
M20 Clarksons W 2-1 M25 Northeastern\$\$ W 6-2	J21 Minnesota-Duluth* L 0-3 D16 U.S. International W 7-4 J22 Minnesota-Duluth* W 3-2 D17 U.S. International W 7-1	Coach: John "Gino" Gasparini
M27 Wisconsin\$\$\$ W 5-2	J28 Wisconsin* T 2-2 D29 St. Lawrence+ W 5-2	Captains: Scott Sandelin, Jim Archibald
\$ Ouarterfinal series	J29 Wisconsin* W 3-1 D30 Colgate+ L 2-3	
\$\$ Semifinal (Providence, R.I.)	F4 Colorado College* W 8-2 J5 Boston College++ W 4-3 (O12 Providence L 4-5
\$\$\$ Title game (Providence, R.I.)	F5 Colorado College* W 5-3 J6 Northeastern++ W 8-5	UTS Providence L 5-7
* WCHA Game	F11 Minnesota* L 2-5 J8 Alaska Anchorage++ W 3-2	O19 Northern Arizona W 9-3
Weint Guine	F12 Minnesota* L 1-2 J13 Denver* W 6-5	O20 Northern Arizona W 6-2
1981-82 Stats GP G A P P/M	F18 Minnesota-Duluth* L 2-5 J14 Denver* W 7-6 C	O26 Boston College# W 7-5
Phil Sykes 45 39 24 63 10/20		028 Boston College# L 3-4
Troy Murray 42 22 29 51 31/62		N2 Denver* W 5-4 OT
Cary Eades 41 21 23 44 26/52		N3 Denver* T 4-4 OT
Gord Shervan 46 18 25 43 8/16		N9 Northeastern# W 5-3
David Tippett 43 13 28 41 12/24		^L N10 Northeastern# W 4-1 T N16 New Hampshire# W 4-3
Dusty Carroll 46 19 12 31 8/24	@ Exh. Game (Kreuzlinger, Switzerland) F4 Wisconsin* L 4-6	
Craig Ludwig 47 5 26 31 31/70	% Exhibition Game (Lucerne, Switzerland) F10 Colorado College* W 8-0	N17 New Hampshire# W 11-0 N23 Rensselaer W 7-6 OT
James Patrick 42 5 24 29 113/26	* WCHA Game F11 Colorado College* W 7-4	N23 Rensselaer W 7-6 01 N24 Rensselaer L 2-8
Dan Brennan 42 10 17 27 39/78	^ Exhibition Game F17 Minnesota* L 4-5	N30 Wisconsin* L 5-6 OT
Jim Archibald 41 10 16 26 48/96	F18 Minnesota* L 3-6	D1 Wisconsin* L 2-3
Dave Donnelly 38 10 15 25 19/38	1982-83 Stats GP G A P P/M WCHA PLAYOFFS	D7 Minnesota-Duluth* L 3-4
Mike Stone 46 4 20 24 34/68	James Patrick 36 12 36 48 13/29 M2 Minnesota W 4-3	D8 Minnesota-Duluth* W 6-5
Glen White 35 10 12 22 7/14		D14 Minnesota* W 4-1
Steve Palmiscno 29 9 10 19 2/4	Dusty Carroll 33 18 17 35 17/37 M10 Minnesota-Duluth+++ L 1-8	D15 Minnesota* L 3-5
Dean Dachyshyn 30 6 13 19 36/82	Dave Donnelly 34 18 16 34 42/106 M11 Minnesota-Duluth+++ W 5-4	D28 Maine# W 7-4
Rick Zombo 45 1 15 16 14/31	Gord Sherven 36 12 21 33 8/16 NCAA TOURNAMENT	D29 Maine# L 5-6
Bill Whitsitt 46 3 11 14 5/10		J4 Boston University# W 9-3
Dean Barsness 18 4 9 13 0/0		J5 Boston University# W 5-2
Frank Burggraf 24 3 9 12 8/16		T J11 Lowell# W 2-1
Glen Fester 34 1 7 8 10/20	Dan Brennan 31 9 11 20 23/60 M24 Michigan State^ W 6-5 C	T J12 Lowell# W 3-2
Troy Magnuson 22 3 4 7 0/0	Dean Barsness 34 7 12 19 3/6 + Syracuse Tournament (Syracuse, N.Y.)	J18 Colorado College* L 3-4 OT
Eddie Christian 23 1 2 3 7/14	Rick Zombo 33 5 11 16 16/41 ++ At First Inter-State Classic Tourney (Anci	^{or-} J19 Colorado College* W 5-2
Jon Casey 18 0 0 0/0	Steve Palmiscno 31 2 13 15 7/14 age, Alaska)	J25 Michigan Tech* W 8-0
Darren Jensen 16 0 0 1/2	Glen Fester 34 0 11 11 15/30 +++ Minneapolis, Minn.	J26 Michigan Tech* W 4-2
Pierre Lamoureux 16 0 0 3/9	Glen Klotz 35 2 8 10 15/30 \$ Quarterfinal Series	F1 Northern Michigan* L 4-5 OT
UND Totals 47 218 357 575 385/802	Randy Maxwell 26 4 5 9 5/10 \$\$ Semifinal (Lake Placid, N.Y.) Tim Mishler 18 4 8 0/0 ^ Third-place Game (Lake Placid, N.Y.)	F2 Northern Michigan* L 2-6
Opp Totals 47 143 223 366 347/739	Tim Mishler 18 4 4 8 0/0 ^ Third-place Game (Lake Placid, N.Y.) Scott Sandelin 30 1 6 7 5/10 * WCHA Game	F8 Denver* L 3-4 OT
Goaltending GAA SV% W-L-T		F9 Denver* L 4-6
Jon Casey 2.77 .908		F15 Colorado College* W 4-1 M F16 Colorado College* W 6-1
Darren Jensen 2.96 .892	Chris Jensen 13 3 3 6 14/28 Dan Brennan 45 28 37 65 18/	FIG Colorado College" W G-1
Pierre Lamoureux 3.24 .896	Bill Whitsitt 28 0 6 6 4/11 Perry Berezan 44 28 24 52 13/	FZZ WIITINESOLA" W O-1
UND Totals 3.04 .897 35-12-0	· · · · · · · · · · · · · · · · · · ·	rzo winnesola" L Z-5
Opp Totals 4.64 .868 12-35-0		WCHAPLATOFFS
UND shutouts: Casey 1, Jensen 1.	Pierre Lamoureux 5 0 1 1 0/0 Jim Archibald 44 21 15 36 78/1	Will Denver W 7-1
ond shutous. casey i, sensen i.	Jon Casey 17 0 1 1 2/4 Rick Zombo 34 7 24 31 20/	WIZ Deliver W 0-4
	Jay Ness 9 0 0 0 2/4 Dean Barsness 45 11 18 29 5/	Nio Minnesola-Dululni i 4-4
1982-83	Jim Meuwissen 3 0 0 0 1/2 Scott Sandelin 41 4 23 27 12/	MIS MININESOLA-DUIULII L 4-0
Overall: 21-13-2	UND Totals 36 158 258 416 301/664 Malcolm Parks 33 11 10 21 21/	# WCHA-HEA Game
WCHA: 16-9-1 (2nd)	Opp Totals 36 100 169 269 275/621 Glen Klotz 26 3 16 19 7/	
Coach: John "Gino" Gasparini	Steve Palmiscno 25 9 9 18 9/	
Captains: Dunstan Carroll, Dean Dachyshy	Goaltending GAA SV% W-L-T Mickey Krampotich 36 9 9 18 6/	¹² Dan Brennan 45 28 37 65 18/36
	Jon Casey 2.51 .923 Bill Whitsitt 45 5 13 18 19/	³⁸ Perry Berezan 44 28 24 52 13/29
O8 U. of British Columbia L 3-4 OT	Darren Jensen 3.00 .901 Eddie Christian 42 5 12 17 25/	³ Chris Jensen 44 24 25 49 47/100
O9 U. of British Columbia L 1-2	Pierre Lamoureux 3.02 .902 Perry Nakonechny 29 6 7 13 6/	¹² Brian Williams 45 17 31 48 27/62
O15 U. of Regina W 7-2	UND Totals 2.78 .912 21-13-2 Randy Maxwell 20 3 10 13 4/	¹⁴ Jim Archibald 44 21 15 36 78/156
O16 U. of Regina W 6-2	••	^{/4} Rick Zombo 34 7 24 31 20/40
O22 Providence L 3-6	UND shutouts: Lamoureux 1. Jim Meuwissen 27 2 8 10 10/	²⁰ Dean Barsness 45 11 18 29 5/10
O23 Providence W 6-2	Mark Uniferry 20, 1, 7, 0, 5	^{/8} Scott Sandelin 41 4 23 27 12/24
O29 Minnesota-Duluth* L 2-3	1983-84 Mark Huglen 29 1 7 8 5/	
O30 Minnesota-Duluth* L 3-4	Overall: 31-12-2 Bill Claviter 18 2 5 / 2	^{/4} Glen Klotz 26 3 16 19 7/14
N5 Denver* L 2-4	WCHA: 16.8.2 (2nd) IIm Loven 35.0 / / //	
N6 Denver* W 7-5	Coach: John "Gino" Gasparini Jen Bredani 20 i 4 5 5/	
N12 Colorado College* W 8-2	Cantains: Dan Brennan Bill Whiteitt Bick	DIII WIIILSILL 45 5 15 16 19/56
N13 Colorado College* L 3-4	Zombo Craig Perry 2 0 1 1 C	⁰ Eddie Christian 42 5 12 17 25/53
N19 Wisconsin* W 6-2	Jon Casey 37 0 1 1 10/	Perry Nakonechny 29 6 7 15 6/12
N20 Wisconsin* W 4-0	O14 Providence W 6-2 Greg Strome 7 0 0 1 UND Totals 45 204 329 533 376/7	^{/2} Randy Maxwell 20 3 10 13 4/14
N26 U.S. International W 5-3	O15 Providence L 2-4 Opp Totals 45 204 329 333 376/7	
N27 U.S. International W 6-1	O20 Wisconsin* W 5-2	JIIII Meuwissell 27 2 0 10 10/20
D3 Minnesota* W 5-4	O21 Wisconsin* W 3-2 Goaltending GAA SV% W-I	Brad Berry 32 2 7 9 4/8
D4 Minnesota* L 2-5 D10 Denver* W 7-2	O28 Minnesota-Duluth* W 6-4 Ion Casey 3 13 910	Mark Hugien 29 I / 6 5/10
	O29 Minnesota-Duluth* W 7-2 Grea Strome 3.81 879	Bill Claviter 18 2 5 7 2/4
	N4 Colorado College* W 5-2 Craig Perry 2.50 898	Tim Loven 35 0 7 7 7/14
D26 Dukla Jihlava (Czech.)! L 4-7 D27 Davos Verstark (Switz.)! W 6-4	N5 Colorado College* W 4-2 UND Totals 3.22 905 31-12	Jeff Bredahl 20 1 4 5 5/10
D27 Davos verstark (Switz.)! W 6-4 D28 Spartak Moscow! L 1-8	N11 Denver* W 9-0 Opp Totals 4 53 872 12-3	
D28 Spartak Moscow! L 1-8 D29 Kolner EC (W. Ger.)! L 2-5	N12 Denver* W 4-3 OT UND shutouts: Casey 2	
J1 Spartak Moscow@ L 4-8	N18 Minnesota* L 3-4	Jon Casey 37 0 1 1 10/20
J2 Spartak Moscow@ L 4-8 J2 Spartak Moscow% T 3-3	N19 Minnesota* L 0-1	Greg Strome 7 0 0 0 1/2
J7 Denver* W 7-2	N25 Maine W 5-1	UND Totals 45 204 329 533 376/775 Opp Totals 45 145 227 372 355/743
J8 Denver* W 7-2	N26 Maine W 7-4	Opp Totals 45 145 227 372 355/743
	D2 Denver* L 2-3	

NORTH DAKOTA

Goal	tending	GAA	sv	%	W-L-T	Grant	t Paranica	6	2
Scott	Brower	3.28	.89	99		Tim L	oven	16	0
Greg	Strome	3.70	.87	74		Greg	Strome	21	0
	Perry	6.67	.66	57		Jim S		8	0
	Totals	3.52	.89	91	24-16-2		Brower	20	0
	Totals	4.81	.87	75	16-24-2	Benc			
UND	shutouts: Bro	ower 2.					Totals		188 33
						Орр	Totals	40	156 25
	1	985-8	86			Goal	tending	GA	
Over	all: 24-16-1						Brower		47
WCH	A: 19-14-1 (6	5th)					Strome		90
	h: John "Gine						Perry		00
	ains: Scott S						Totals		90
	ilen Klotz (C),	, Mickey	Kram	pot	ich (A),		Totals		70
lan K	idd (A)					UND	shutouts: B	rower	1.
011	Team Cana	daA	w	,	6-4				
	Minnesota				0- 4 4-5		1	98	6-87
019					1-4		-		
025	Michigan Te		. <u> </u>		8-1		NCAA	CH/	AMP
026	Michigan Te		L		2-3				
N1	Northern M	Aichiga	n* W	1	5-4		WCHA	CH	АМР
N2	Northern M	Aichiga	n* L		6-7				
N8	New Hamp		W		4-2		all: 40-8-0		
N9	New Hamp		W		7-4		A: 29-6-0 (1 h: John "Gir		cnarini
N15	Minnesota		W		7-4		ains: Bob Jo		
N16	Minnesota	*	L		2-3		in Kidd (A)	byce (c), IVIIC
N22	Wisconsin*		L		1-8	(,,,,,,,,,,,,,,,,,,,,,,,,,,,,,,,,,,,,,,	III Kluu (A)		
N23 N29	Wisconsin* Maine#		L W		2-6 5-4 OT	010	Minnesota	-Dulu	th*
N30	Maine#		Ň	-	6-3	011	Minnesota	-Dulu	th*
D6	UMass-Low	ell#	Ľ		1-3	017	Denver*		
D7	UMass-Low		Ŵ		3-2	018	Denver*		
D13	Northern A		Ŵ		2-1	024			
D14	Northern A	Arizona	W	1	5-4	025	Northern		igan*
D20	Alaska And	horage:	• W	1	5-0	031	Wisconsin		
D21	Alaska And	-	e W	1	3-2	N1	Wisconsin		
D27	Boston Col		L		2-3	N7	Michigan		
D28		-	W		4-3	N8 N14	Michigan Minnesota		
J3	Northeaste		L		5-7	N14	Minnesota		
J4	Northeaste		Т		4-4 OT	N21	Colorado		ne*
J10	Minnesota-				3-4	N22			
J11 J17	Minnesota- Wisconsin ³		W W		8-7 OT 8-2	N28	New Ham		-
J17	Wisconsin*		Ň		6-2 6-4	N30	Yale		
J24	Boston Univ		Ň		7-4	D5	Colorado (Colleg	e*
J25	Boston Univ		Ŵ		8-3	D6	Colorado (Colleg	e*
J31	Providence		W	1	4-1	D12			
F1	Providence	e#	W	1	5-2	D13		natio	nal
F7	Denver*		L		3-6	D27	Maine#		
F8	Denver*		N		7-3	D28	UMass-Lov		щ
F14	Colorado C	ollege*	· N	1	6-3	J2 J4	Boston Co Boston Ur	-	
F15	Colorado C				9-6	J9	Minnesot		ityπ
F21	Minnesota*		L		3-6	J10	Minnesot		
F22	Minnesota* A PLAYOFFS		L		0-6	J16	Providence		
M1	Wisconsin		L		2-6	J18	Northeast		
M2	Wisconsin		L		2 0 5-6	J23	Michigan	Tech*	•
	inted on seas	on recor			50	J24	Michigan	Tech*	•
	HA-HEA Gam					J30	Wisconsin		
* WCI	HA Game					J31	Wisconsin		
						F6	Minnesot		
1985	-86 Stats	GP G		Ρ	P/M	F7	Minnesot	a-Dul	uth*
	Jensen	34 25		65	21/53	F13 F14	Denver*		
	Williams	40 22		62	29/61	F14 F20	Denver* Northern I	Michie	ian*
Bob J		38 31		59	20/40	F20 F21	Northern I		
	Sandelin	40 7		38	19/38		A PLAYOFF		,
	ey Krampotich Berry	34 18 40 6		35 35	7/14 13/26	F28	Minnesot		uth
	Berry Klotz	40 6 39 6		35 34	15/33	M1	Minnesot		
	Johnson	38 8		28	9/18	M6	Colorado		
Scott		40 11		20	41/82	M7	Colorado	Colle	ge
lan Ki		37 6		22	31/65		Minnesot	а	
	Nakonechny			20	14/28		Minnesot		
	olm Parks	39 6		20	15/38		A TOURNAI		
	Koberinski	31 5		14	3/6		St. Lawren		
Bill C	laviter	35 4	10	14	17/34		St. Lawren	-	
	lowen	38 9		13	20/40		Harvard\$\$		ćć
	Howard	32 2		13	14/28	M28			\$\$
Rick F		32 7		11	11/22		HA-HEA Gar HA Game	ne	
	Benson	31 1		7	26/55		A Game arterfinal Sei	ripc	
	Norman	19 4 13 0		5 1	12/32		mifinal (Det		lich)
MIKO	1 30/10/00	∩	. /	<u>^</u>	5/10	77 50		. wry 18	

0 4 4 5/10

13

rant	Paranica	6	2	0	2		0/0
m L	oven	16	0	1	1		2/4
reg	Strome	21	0	1	1		1/2
	teen	8	0	0	0		1/2
	Brower	20	0	0	0		0/0
encl	-						/10
	Totals			339 5			
pp	Fotals	40 1	56 2	250 4	06	352/	756
oal	tending	GA	А	sv	6	w-	L-T
	Brower	3.4	17	.88	6		
reg	Strome	3.9	90	.87	1		
raig	Perry	5.0	00	.85	9		
ND	Totals	3.9	.87	6	24-1	6-1	
	Fotals	4.7	-	.88	3	16-2	4-1
ND	shutouts: B	rower	1.				
	1	986	5-8	27			
				-			
	NCAA	CH/	М	PIO	N	5	
	WCHA	СН	4 <i>M</i>	PIC	N	S	
ver	all: 40-8-0						
сн	A: 29-6-0 (1	st)					
oac	h: John "Gir	no" Ga	spar	ini			
	ains: Bob Jo	oyce (C	E), M	lickey	Kra	ampo	otich
(), la	n Kidd (A)						
10	Minnesota	-Dulu	th*	w		6-2	
11	Minnesota			Ŵ		7-1	
17	Denver*			Ŵ		5-2	
18	Denver*			Ŵ		11-5	
24	Northern	Michi	gan	* w		8-4	
			-				

w

w

w

L

W

W

L

w

w

w

w

W

L

L

w

Т

1

w

w

w

w

w

w

w

w

W

W

w

w

w

w

L

w

w

w

w

L

w

w

w

w

w

W

\$\$ Semifinal (Detroit, Mich.)

5/10		e Johnson	48	26	44	70	19/38	M6	Wisconsi
7 351/741	lan K		47	13	47	60	29/58	M7	Minneso
5 352/756	Micke	y Krampotich	47	27	27	54	9/18	^ Exh	bition Gai
	Scott	Koberinski	48	19	27	46	17/34	#WC	HA-HEA G
W-L-T	Malco	om Parks	48	18	21	39	25/50	* WC	HA Game
	Lee D	Davidson	41	16	12	28	31/65	** W0	CHA Playo
		Nakonechny	43	6	14	20	21/42		
		Benson	47	Ő	20	20	36/80	1097	-88 Stats
24-16-1	Scott		46	11	8	19	35/81		Johnson
16-24-1		Bobyck	46	8	11	19	8/16		Davidson
		Parent	47	2	17	19	21/50		t Paranica
		LaMoine	47	2	17	19	18/36		/ Valk
		t Paranica	42	5	10	15	19/38		Koberins
		ay Baron	41	4	10	14	31/62		Eisenhut
IS		lowen	45	5	8	13	17/42		t Bobyck
	Tarek	Howard	32	1	9	10	19/38	Russ	Parent
vs	Bill C	laviter	20	2	2	4	5/10	Scott	Dub
v5	Darry	n Fossand	16	1	2	3	4/8	Davio	d Marvin
	Ed Be	elfour	34	0	2	2	3/6	Geof	f Smith
	Gary	Kaiser	9	0	1	1	9/18	Rick I	Forst
	Scott	Brower	15	0	1	1	2/4	Murr	ay Baron
rampotich	Scott	Brickey	5	0	1	1	2/4	Mike	LaMoine
ampouch	Rick F	Forst	1	0	0	0	0/0	Tom	Benson
		Totals	48	264	418	682	422/888		McCormi
6.2		Totals					455/947		Brickey
6-2	opp	lotals	10	122	101	510	133/317		AcLean
7-1	Goal	tending	G	AA	sv	0⁄~	W-L-T		e McFarla
5-2	Ed Be	-		.43		15			Morelli
11-5		Brower		.43 .09	.80				Dickson
8-4									Brower
6-4		Strome Totals		.48		75	40.0.0		e Peters
9-4				.69		02	40-8-0		
6-2		Totals		.50	.8	51	8-40-0	Benc	
5-8	UND	shutouts: Be	lfou	r 3.					Totals
4-2								Opp	Totals
4-1		1	98	7-8	88				
1-4	Over	all: 21-20-1							tending
7-3		A: 16-18-1 (5	th)						Brower
11-2		h: John "Gind		acnar	ini				Dickson
10-0		ains: Steve Jo				ott	Dub (A)		e Peters
6-4	Tom				c), o				Totals
6-4 4-3 OT	Tom	Benson (A)			_,,			Opp ⁻	Totals
		Benson (A)						Opp ⁻	
4-3 OT 2-3	09	Benson (A) Michigan Te	ch*		W	/	4-3 OT	Opp ⁻	Totals
4-3 OT 2-3 3-5	09 010	Benson (A) Michigan Te Michigan Te	ch*		W W	1	4-3 OT 5-2	Opp ⁻	Totals
4-3 OT 2-3 3-5 6-3	09 010 016	Benson (A) Michigan Te Michigan Te Minnesota	ech* ech* *		W W L	 	4-3 OT 5-2 2-4	Opp UND	Totals shutouts:
4-3 OT 2-3 3-5	09 010 016 017	Benson (A) Michigan Te Michigan Te Minnesota Minnesota	ech* ech* * *		W W L	/	4-3 OT 5-2 2-4 2-5	Opp [®] UND	Totals shutouts: all: 22-18
4-3 OT 2-3 3-5 6-3 4-5 1-4	09 010 016 017 023	Benson (A) Michigan Te Michigan Te Minnesota Minnesota Minnesota-	ech* ech* * * Duli	uth*	W W L L	/	4-3 OT 5-2 2-4 2-5 4-6	Opp UND Over WCH	Totals shutouts: all: 22-18 (A: 19-15-'
4-3 OT 2-3 3-5 6-3 4-5 1-4 7-5	09 010 016 017 023 024	Benson (A) Michigan Te Michigan Te Minnesota Minnesota- Minnesota- Minnesota-	ech* ech* * * Duli Duli	uth* uth*	W W L L	/	4-3 OT 5-2 2-4 2-5 4-6 5-8	Opp UND Over WCH Coac	Totals shutouts: all: 22-18 I A: 19-15- :h: John "G
4-3 OT 2-3 3-5 6-3 4-5 1-4 7-5 4-3	09 010 016 017 023 024 030	Benson (A) Michigan Te Michigan Te Minnesota Minnesota- Minnesota- Minnesota- Alaska Anc	ech* ech* * Duli Duli hor	uth* uth* rage	W K L L L	/ /	4-3 OT 5-2 2-4 2-5 4-6 5-8 4-3	Opp UND Over WCH Coac Capta	Totals shutouts: rall: 22-18 IA: 19-15- :h: John "G ains: Grant
4-3 OT 2-3 3-5 6-3 4-5 1-4 7-5 4-3 5-2	09 010 016 017 023 024 030 031	Benson (A) Michigan Te Michigan Te Minnesota Minnesota- Minnesota- Alaska Anc Alaska Anc	ech* ech* * Duli Duli hor	uth* uth* age age	W L L L W		4-3 OT 5-2 2-4 2-5 4-6 5-8 4-3 4-2	Opp UND Over WCH Coac Capta O8	Totals shutouts: all: 22-18 A: 19-15- th: John "C ains: Grant Minneso
4-3 OT 2-3 3-5 6-3 4-5 1-4 7-5 4-3 5-2 4-2	09 010 016 017 023 024 030 031 N6	Benson (A) Michigan Te Minhesota Minnesota Minnesota- Minnesota- Alaska Anc Colorado Co	ech* ech* * Duli hor hor	uth* uth* age age ge*	V V L L L V V V		4-3 OT 5-2 2-4 2-5 4-6 5-8 4-3 4-3 4-2 3-3 OT	Opp UND Over WCH Coac Capta O8 O14	Totals shutouts: all: 22-18 (A: 19-15- th: John "C ains: Grant Minneso Norther
4-3 OT 2-3 3-5 6-3 4-5 1-4 7-5 4-3 5-2 4-2 5-1	09 010 016 017 023 024 030 031 N6 N7	Benson (A) Michigan Te Minhesota Minnesota- Minnesota- Alaska Anc Colorado Co Colorado Co	ech* ech* * Duli Duli hor bolleg	uth* uth* age age ge*	и И Ц Ц И И И И И И И	/ /	4-3 OT 5-2 2-4 2-5 4-6 5-8 4-3 4-3 4-2 3-3 OT 5-2	Opp UND Over WCH Coac Capta O8 014 015	Totals shutouts: all: 22-18 (A: 19-15- th: John "C ains: Grant Minneso Norther Norther
4-3 OT 2-3 3-5 6-3 4-5 1-4 7-5 4-3 5-2 4-2 5-1 4-1	09 010 016 017 023 024 030 031 N6 N7 N13	Benson (A) Michigan Te Michigan Te Minnesota Minnesota- Minnesota- Alaska Anc Alaska Anc Colorado Cc Colorado Cc Wisconsin*	ech* ech* * Duli Duli hor blieg	uth* uth* age age ge*	и И Ц Ц Ц И И И И И И И	/ / /	4-3 OT 5-2 2-4 2-5 4-6 5-8 4-3 4-2 3-3 OT 5-2 4-3	Opp ⁻ UND Over WCH Coac Capta 08 014 015 021	Totals shutouts: all: 22-18 A: 19-15- th: John "C ains: Grant Minneso Norther Norther Colorado
4-3 OT 2-3 3-5 6-3 4-5 1-4 7-5 4-3 5-2 4-2 5-1 4-1 11-2	O9 O10 O16 O17 O23 O24 O30 O31 N6 N7 N13 N14	Benson (A) Michigan Te Minhesota Minnesota- Minnesota- Alaska Anc Alaska Anc Colorado Cc Colorado Cc Wisconsin*	ech* ech* * Duli Duli hor blieg	uth* uth* age age ge*	W L L L W W T T W W U	/ / / /	4-3 OT 5-2 2-4 2-5 4-6 5-8 4-3 4-2 3-3 OT 5-2 4-3 4-5	Opp UND Over WCH Coac Capta 08 014 015 021 022	Totals shutouts: rall: 22-18 A: 19-15- h: John "C ains: Grant Minneso Norther Norther Colorado Colorado
4-3 OT 2-3 3-5 6-3 4-5 1-4 7-5 4-3 5-2 4-2 5-1 4-1 11-2 11-2	O9 O10 O16 O17 O23 O24 O30 O31 N6 N7 N13 N14 N20	Benson (A) Michigan Te Minnesota Minnesota- Minnesota- Alaska Anc Colorado Co Colorado Co Colorado Co Wisconsin* Wisconsin*	ech* ech* * Duli Duli hor blieg	uth* uth* age age ge*	W U L L L L V W V V V V V V V V V V V V V V	/ /	4-3 OT 5-2 2-4 2-5 4-6 5-8 4-3 4-2 3-3 OT 5-2 4-3 4-5 5-4	Opp UND Over WCH Coac Capta 08 014 015 021 022 029	Totals shutouts: rall: 22-18 (A: 19-15- th: John "Co ains: Grant Minneso Norther Colorado Colorado Minneso
4-3 OT 2-3 3-5 6-3 4-5 1-4 7-5 4-3 5-2 4-2 5-1 4-1 11-2 11-2 5-4	O9 O10 O16 O17 O23 O24 O30 O31 N6 N7 N13 N14 N20 N21	Benson (A) Michigan Te Minhesota Minnesota- Minnesota- Alaska Anc Colorado Co Colorado Co Wisconsin* Wisconsin* Denver* Denver*	ech* ech* * Duli Duli hor bolleg	uth* uth* age ge* ge*	W U U U U U U U U U U U U U U U U U U U	/ / /	4-3 OT 5-2 2-4 4-6 5-8 4-3 4-2 3-3 OT 5-2 4-3 4-5 5-4 2-4	Opp UND Over WCH Coac Capta 08 014 015 021 022 029 030	Totals shutouts: all: 22-18 A: 19-15- th: John "C aims: Grant Norther Norther Colorado Colorado Minneso Minneso
4-3 OT 2-3 3-5 6-3 4-5 1-4 7-5 4-3 5-2 4-2 5-1 11-2 11-2 5 -4 2-1	O9 O10 O16 O17 O23 O24 O30 O31 N6 N7 N13 N14 N20 N21 N27	Benson (A) Michigan Te Minhesota Minnesota- Minnesota- Minnesota- Alaska Anc Colorado Cc Colorado Cc Wisconsin* Wisconsin* Denver* Northeaste	ech* ech* * Duli bolleg bolleg	uth* uth* age ge* ge*	W L L U V V V V U U U U U U U L L		4-3 OT 5-2 2-4 2-5 4-6 5-8 4-3 4-2 3-3 OT 5-2 4-3 4-5 5-4 2-4 4-5 OT	Opp UND Over WCH Coac Capta 08 014 015 021 022 029 030 N4	Totals shutouts: all: 22-18 A: 19-15- th: John "C ains: Grants Minneso Minneso Minneso Minneso
4-3 OT 2-3 3-5 6-3 4-5 1-4 7-5 4-3 5-2 4-2 5-1 4-1 11-2 11-2 5-4 2-1 5-0	O9 O10 O16 O17 O23 O24 O30 O31 N6 N7 N13 N14 N20 N21	Benson (A) Michigan Te Minhesota Minnesota- Minnesota- Alaska Anc Alaska Anc Colorado Cc Colorado Cc Wisconsin* Denver* Denver* Northeaste Providence	ech* ech* * Duli Duli hor bolleg bolleg	uth* uth* age age ge* ge*	W L L L V V V V V U L V V V U L V V V V V		4-3 OT 5-2 2-4 4-6 5-8 4-3 4-2 3-3 OT 5-2 4-3 4-5 5-4 2-4	Opp UND Over WCH Coac Capta 08 014 015 021 022 029 030	Totals shutouts: all: 22-18 A: 19-15- th: John "C aims: Grant Norther Norther Colorado Colorado Minneso Minneso
4-3 OT 2-3 3-5 6-3 1-4 7-5 4-3 5-2 4-3 5-2 4-3 5-2 4-3 5-1 4-1 11-2 11-2 5-4 2-1 5-0 9-3	O9 O10 O16 O17 O23 O24 O30 O31 N6 N7 N13 N14 N20 N21 N27	Benson (A) Michigan Te Minhesota Minnesota- Minnesota- Minnesota- Alaska Anc Colorado Cc Colorado Cc Wisconsin* Wisconsin* Denver* Northeaste	ech* ech* * Duli Duli hor bolleg bolleg	uth* uth* age age ge* ge*	W L L L V V V V V U L V V V U L V V V V V		4-3 OT 5-2 2-4 2-5 4-6 5-8 4-3 4-2 3-3 OT 5-2 4-3 4-5 5-4 2-4 4-5 OT	Opp UND Over WCH Coac Capta 08 014 015 021 022 029 030 N4	Totals shutouts: all: 22-18 A: 19-15- th: John "C ains: Grants Minneso Minneso Minneso Minneso
4-3 OT 2-3 3-5 6-3 4-5 1-4 7-5 4-3 5-2 4-3 5-2 4-2 5-1 4-1 11-2 11-2 5-4 2-1 5-0 9-3 4-1	O9 O10 O16 O17 O23 O24 O30 O31 N6 N7 N13 N14 N20 N21 N27 N29	Benson (A) Michigan Te Minnesota Minnesota- Minnesota- Alaska Anc Alaska Anc Colorado Cc Colorado Cc Wisconsin* Denver* Denver* Providence Northearn M	ech* ech* bull bull bull bull bull collect collect collect ern# Mich Mich	uth* uth* age ge* ge* igan igan	W W L L L U W W U L U W W K K W K K K K K K K K K K K K K K		4-3 OT 5-2 2-4 2-5 4-6 5-8 4-3 4-2 3-3 OT 5-2 4-3 4-5 5-4 2-4 4-5 OT 6-4	Opp UND Over WCH Coac Capta 08 014 015 021 022 029 030 N4 N5	Totals shutouts: all: 22-18 A: 19-15- th: John "C ains: Grant Minneso Norther Colorado Colorado Minneso Minneso Minneso
4-3 OT 2-3 3-5 6-3 4-5 1-4 7-5 4-3 5-2 4-2 5-1 4-1 11-2 5-4 2-1 5-0 9-3 4-1 5-2	O9 O10 O16 O17 O23 O24 O30 O31 N6 N7 N13 N14 N20 N21 N27 N29 D4	Benson (A) Michigan Te Minhesota Minnesota- Minnesota- Alaska Anc Alaska Anc Colorado Cc Colorado Cc Wisconsin* Denver* Denver* Northeaste Providence Northern M	ech* ech* bull bull bull bull bull collect collect collect ern# Mich Mich	uth* uth* age ge* ge* igan igan	W W L L L U W W U L U W W K K W K K K K K K K K K K K K K K		4-3 OT 5-2 2-4 2-5 4-6 5-8 4-3 3-3 OT 5-2 4-3 4-5 5-4 2-4 2-4 4-5 OT 6-4 5-3	Opp UND Over WCH Coac Capta 08 014 015 021 022 029 030 N4 N5 N11	Totals shutouts: rall: 22-18 A: 19-15- th: John "Cains: Grant Minneso Norther Colorado Colorado Minneso Minneso Minneso Winsconsi
4-3 OT 2-3 3-5 6-3 4-5 1-4 7-5 4-3 5-2 4-3 5-2 4-1 11-2 11-2 5-4 2-1 5-4 2-1 5-6 9-3 4-1 5-2 3-6	O9 O10 O16 O17 O23 O24 O30 O31 N6 N7 N13 N14 N20 N21 N27 N29 D4 D5	Benson (A) Michigan Te Minnesota Minnesota- Minnesota- Alaska Anc Alaska Anc Colorado Cc Colorado Cc Wisconsin* Denver* Denver* Providence Northearn M	ech* ech* * Dult hor hor bolleg bolleg ern# * Mich Aich ech	uth* age age ge* ge* iigan iigan *	W U U U U U U U U U U U U U U U U U U U		4-3 OT 5-2 2-4 2-5 4-6 5-8 4-3 3-3 OT 5-2 4-3 4-5 5-4 2-4 4-5 OT 6-4 5-3 3-8	Opp UND Over WCH Coac Capta 08 014 015 021 022 029 030 N4 N5 N11 N12	Totals shutouts: shutouts: all: 22-18 (A: 19-15- th: John "C aims: Grant Minneso Norther Colorado Colorado Colorado Colorado Minneso Minneso Minneso Wisconsi Wisconsi
4-3 OT 2-3 3-5 6-3 4-5 1-4 7-5 4-3 5-2 4-2 5-1 4-1 11-2 5-4 2-1 5-0 9-3 4-1 5-2	09 010 016 017 023 024 030 031 N6 N7 N13 N14 N20 N21 N27 N29 D4 D5 D11	Benson (A) Michigan Te Minhesota Minnesota Minnesota- Alaska Anc Colorado CC Colorado CC Colorado CC Wisconsin* Wisconsin* Denver* Denver* Northeaste Providencc Northern M Michigan T	ech* * Duli hor bolleg bolleg bolleg ern# * Mich Aich ech	uth* age age ge* ge* iigan iigan *	W U U U U U U U U U U U U U U U U U U U		4-3 OT 5-2 2-4 2-5 4-6 5-8 4-3 4-2 3-3 OT 5-2 4-3 4-5 5-4 2-4 4-5 OT 6-4 5-3 3-8 3-8 3-4	Opp UND Over WCH Coac Capta 08 014 015 021 022 029 030 N4 N5 N11 N12 N18	Totals shutouts: shutouts: Al: 22-18 Al: 19-15- th: John "C aims: Grant Norther Norther Colorado Colorado Colorado Minneso Minneso Minneso Wisconsi Wisconsi Michiga
4-3 OT 2-3 3-5 6-3 4-5 1-4 7-5 4-3 5-2 4-2 5-1 4-1 11-2 11-2 5-4 2-1 5-0 9-3 4-1 5-2 3-6 5-0	09 010 016 017 023 024 030 031 N7 N13 N14 N20 N21 N27 N29 D4 D5 D11 D12	Benson (A) Michigan Te Minnesota Minnesota- Minnesota- Minnesota- Alaska Anc Colorado Cc Colorado Cc Wisconsin* Wisconsin* Denver* Northeaste Providence Northern M Northern M Michigan T Michigan T	ech* * Duli hor bolleg bolleg bolleg ern# * Mich Aich ech	uth* age age ge* ge* iigan iigan *	W U U U U U U U U U U U U U U U U U U U		4-3 OT 5-2 2-4 2-5 4-6 5-8 4-3 4-2 3-3 OT 5-2 4-3 4-5 5-4 2-4 4-5 OT 6-4 5-3 3-8 3-4 4-5 OT	Opp UND Over WCH Coac Capta 08 014 015 021 022 029 030 N4 N5 N11 N12 N18 N19	Totals shutouts: all: 22-18 A: 19-15- th: John "C aims: Grant Norther Norther Colorado Colorado Colorado Minneso Minneso Minneso Wisconsi Wisconsi Michiga
4-3 OT 2-3 3-5 6-3 4-5 1-4 7-5 4-3 5-2 4-2 5-1 4-1 11-2 5-4 2-1 5-0 9-3 4-1 5-0 9-3 4-1 5-0 9-3 4-1 5-0 5-0 5-3	09 010 016 017 023 024 030 031 N6 N7 N13 N14 N20 N21 N27 N29 D4 D5 D11 D12 J2	Benson (A) Michigan Te Minnesota Minnesota- Minnesota- Alaska Anc Alaska Anc Colorado Cc Colorado Cc Colorado Cc Wisconsin* Denver* Denver* Northeaste Providence Northeaste Northeaste Northeaste Northeaste Northeaste Northeaste Michigan T UMass-Low Maine#	ech* * Duli hor bolleg bolleg bolleg ern# * Mich Aich ech	uth* age age ge* ge* iigan iigan *	W V L L V V V V V V L L V V V V V V V L L V V V L L V V V L L V V V L L L V V V V V L L L V V V V V V L L L L L V		4-3 OT 5-2 2-4 2-5 4-6 5-8 4-3 3-3 OT 5-2 4-3 5-4 2-4 4-5 OT 6-4 5-3 3-8 3-4 4-5 OT 4-6	Opp UND Over WCH Coac Capta 08 014 015 021 022 029 030 N4 N5 N11 N12 N18 N19 N24	Totals shutouts: all: 22-18 A: 19-15- th: John "Cains: Grant Minneso Norther Coloradd Coloradd Minneso Minneso Minneso Wisconsi Wisconsi Wisconsi Michiga Air Forc Denver*
4-3 OT 2-3 3-5 6-3 4-5 1-4 7-5 4-3 5-2 4-2 5-1 4-1 11-2 5-4 2-1 5-0 9-3 4-1 5-0 9-3 4-1 5-0 9-3 4-1 5-0 5-3 8-1	09 010 016 017 023 024 030 031 Nf N13 N14 N20 N20 N21 N27 N29 D4 D5 D11 D12 J2 J4	Benson (A) Michigan Te Minnesota Minnesota- Minnesota- Alaska Anc Colorado Cc Colorado Cc Wisconsin* Wisconsin* Denver* Denver* Northern M Northern M Michigan T UMass-Low	ech* bolleg	uth* age age ge* ge* iigan iigan *	W V L L L V V V V V V L L V V V V L L V V V V V L V		4-3 OT 5-2 2-4 2-5 4-6 5-8 4-3 3-3 OT 5-2 4-3 4-5 5-4 2-4 4-5 OT 6-4 5-3 3-8 3-4 4-5 OT 4-5 OT 6-4 5-3 3-8 3-4 2-4 4-5 0T 6-4 5-3 3-8 3-4 2-4 2-4 4-5 0T 5-2 4-5 5-2 4-5 5-2 4-5 5-2 4-5 5-2 4-5 5-2 4-5 5-2 4-5 5-2 4-5 5-2 4-5 5-2 4-5 5-2 4-5 5-2 4-5 5-2 4-5 5-4 4-5 5-7 4-5 5-8 4-5 5-8 4-5 5-8 4-5 5-8 4-5 5-8 4-5 5-8 4-5 5-8 8-8 3-8 3-8 3-8 8-6 8-6 8-6 8-6 8-6 8-6 8-6 8	Opp UND Over WCH Coact 08 014 015 021 022 029 030 030 N4 N5 N11 N12 N18 N19 N24 N26	Totals shutouts: all: 22-18 A: 19-15- th: John "C ains: Grant Minneso Norther Norther Coloradc Coloradc Minneso Minneso Minneso Minneso Minneso Minneso Minneso Minneso Minneso Minneso Minneso Minneso Minneso Minneso Minneso
4-3 OT 2-3 3-5 6-3 4-5 1-4 7-5 4-3 5-2 4-2 5-1 4-1 11-2 5-4 2-1 5-0 9-3 4-1 5-0 9-3 4-1 5-2 3-6 5-0 5-3 8-1 6-2	09 010 016 017 023 024 030 031 N1 N13 N14 N20 N21 N27 N29 D4 D5 D11 D12 J2 J2 J4 J8	Benson (A) Michigan Te Minhesota Minnesota- Minnesota- Alaska Anc Alaska Anc Colorado Cc Colorado Cc Colorado Cc Wisconsin* Denver* Denver* Northeaste Providence Northern M Michigan T Michigan T Michigan T Mins-Low Maine# Minnesota*	ech* bolleg	uth* uth* age age ge* ge* iigan iigan * *	W U U U U U U U U U U U U U U U U U U U		4-3 OT 5-2 2-4 2-5 4-6 5-8 4-3 3-3 OT 5-2 4-3 4-5 5-4 4-5 6-4 5-3 3-8 3-4 4-5 OT 4-6 8-6 3-4	Opp UND Over WCH Coacc Capta 022 029 030 04 012 022 029 030 N4 N11 N12 N18 N19 N24 N26 N26 N27	Totals shutouts: shutouts: Al: 19-15- th: John "C ains: Grant Minneso Norther Colorado Colorado Colorado Colorado Colorado Colorado Colorado Colorado Colorado Colorado Minneso Minneso Minneso Minneso Minneso Minchiga Air Force Denver*
4-3 OT 2-3 3-5 6-3 4-5 1-4 7-5 4-3 5-2 4-2 5-1 4-1 11-2 5-4 2-1 5-0 9-3 4-1 5-0 9-3 4-1 5-0 9-3 4-1 5-0 9-3 4-1 5-0 9-3 4-1 5-2 3-6 5-0 5-2 3-6 5-0 9-3 4-1 5-2 3-6 5-0 9-3 4-1 5-2 3-6 5-0 9-3 4-1 5-2 4-2 5-1 5-2 4-2 5-1 5-2 4-2 5-1 5-2 5-1 5-2 5-1 5-2 5-2 5-1 5-2 5-2 5-1 5-2 5-2 5-1 5-2 5-2 5-2 5-2 5-2 5-2 5-1 5-2 5-2 5-2 5-2 5-2 5-2 5-2 5-2 5-2 5-2	O9 O10 O16 O17 O23 O24 O30 O31 N7 N13 N14 N20 N21 N27 N29 D4 D5 D11 D12 J2 J4 J8 J9	Benson (A) Michigan Te Minnesota Minnesota Minnesota Alaska Anc Colorado Cc Colorado Cc Colorado Cc Wisconsin* Wisconsin* Denver* Denver* Northeaste Providencc Northern M Michigan T UMass-Low Maine# Minnesota*	ech* ach* bolleg bo	uth* uth* age ge* ge* iigan iigan * * #	W U U U U U U U U U U U U U U U U U U U		4-3 OT 5-2 2-4 2-5 4-6 5-8 4-3 4-2 3-3 OT 5-2 4-3 4-5 5-4 2-4 4-5 OT 6-4 5-3 3-8 3-4 4-5 OT 4-6 8-6 3-4 3-7	Opp UND Over WCH Coacc Capta 08 014 015 022 030 N12 029 030 N4 N11 N12 N18 N19 N24 N26 N27 D2	Totals shutouts: shutouts: Al: 22-18 Al: 19-15- th: John "C ains: Grant Minneso Norther Norther Colorado Colorado Minneso Minn
4-3 OT 2-3 3-5 6-3 4-5 1-4 7-5 4-3 5-2 4-2 5-1 4-1 11-2 5-4 2-1 5-0 9-3 4-1 5-0 9-3 4-1 5-2 3-6 5-0 5-3 8-1 6-2	O9 O10 O16 O17 O23 O24 O30 N7 N13 N14 N20 N21 N27 N29 D4 D5 D11 D12 J2 J4 J8 J9 J11 J14	Benson (A) Michigan Te Minnesota Minnesota Minnesota Alaska Anc Colorado Cc Colorado Cc Wisconsin* Wisconsin* Denver* Denver* Northeaste Providence Northern M Northern M Michigan T Michigan T UMass-Low Maine# Minnesota* Minnesota*	ech* * Duli hor blieg blieg * * Aich Aich ech velli ege	uth* age ge* ge* igan iigan * * #	<pre> W W W U L L U W T W U U W U</pre>		4-3 OT 5-2 2-4 2-5 4-6 5-8 4-3 3-3 OT 5-2 4-3 3-3 OT 5-2 4-3 4-5 5-4 2-4 4-5 OT 6-4 5-3 3-8 3-4 4-5 0T 4-5 8-6 3-4 2-4 4-5 0T 5-8 3-8 3-4 4-5 5-8 3-8 3-4 4-5 5-8 3-8 3-8 3-8 3-9 1-2 1-2 1-2 1-2 1-2 1-2 1-2 1-2	Opp UND Over WCH Coac 08 014 015 021 029 030 N4 N5 N11 N12 N18 N19 N24 N19 N24 N26 N27 D2 D4 D9	Totals shutouts: all: 22-18 A: 19-15- th: John "C ains: Grant Minneso Norther Colorado Colorado Minnes
4-3 OT 2-3 3-5 6-3 4-5 1-4 7-5 4-3 5-2 4-2 5-1 4-1 11-2 5-4 2-1 5-0 9-3 4-1 5-0 9-3 4-1 5-0 9-3 4-1 5-0 9-3 4-1 5-0 9-3 4-1 5-2 3-6 5-0 5-2 3-6 5-0 9-3 4-1 5-2 3-6 5-0 9-3 4-1 5-2 3-6 5-0 9-3 4-1 5-2 4-2 5-1 5-2 4-2 5-1 5-2 4-2 5-1 5-2 5-1 5-2 5-1 5-2 5-2 5-1 5-2 5-2 5-1 5-2 5-2 5-1 5-2 5-2 5-2 5-2 5-2 5-2 5-1 5-2 5-2 5-2 5-2 5-2 5-2 5-2 5-2 5-2 5-2	O9 O10 O16 O17 O23 O24 O30 O31 N7 N13 N14 N20 N21 N27 N29 D4 D5 D11 D12 J2 J4 J8 J9 J11 J14 J14 J14	Benson (A) Michigan Te Minnesota Minnesota- Minnesota- Minnesota- Alaska Ance Colorado Cc Colorado Cc Colorado Cc Wisconsin* Denver* Northeaste Providence Northern M Michigan T UMass-Low Maine# Minnesota* Minnesota Minnesota Minnesota Minnesota Minnesota Minnesota Minnesota Minnesota Minnesota Minnesota Minnesota Minnesota Minnesota Minnesota	ech* blue	uth* uth* age age ge* ge* igan iigan * * #	VV VV L L VV VV L VV VV L VV VV L L VV V L L VV V V V V V V V V V V V V V V V V V V		4-3 OT 5-2 2-4 2-5 4-6 5-8 4-3 3-3 OT 5-2 4-3 4-5 5-4 2-4 4-5 0T 6-4 5-3 3-8 3-4 4-5 0T 4-5 0T 4-5 0T 4-5 0T 6-4 5-3 3-8 3-4 3-4 2-4 2-4 2-4 2-4 2-4 2-4 4-5 0T 5-2 4-5 5-4 2-4 2-4 2-4 2-4 2-4 2-4 2-4 2	Opp UND Over WCH Coac Capta 021 022 029 030 N4 N5 N11 N12 N18 N19 N24 N19 N24 N22 D4 D9 D10	Totals shutouts: all: 22-18 A: 19-15- th: John "C ains: Grant Minneso Norther Coloradc Coloradc Minneso Minnes
4-3 OT 2-3 3-5 6-3 1-4 7-5 4-3 5-2 4-2 5-1 4-1 11-2 5-4 2-1 5-0 9-3 4-1 5-0 9-3 4-1 5-0 9-3 4-1 5-0 9-3 4-1 5-0 9-3 4-1 5-2 3-6 5-0 5-0 5-3 8-1 6-2 1-2 5-3	O9 O10 O16 O23 O24 O30 O31 N7 N7 N13 N14 N27 N29 D4 D5 D11 D12 J4 J8 J9 J11 J14 J16 J17	Benson (A) Michigan Te Minchigan Te Minnesota Minnesota- Minnesota- Alaska Anc Alaska Anc Colorado Cc Colorado Cc Colorado Cc Wisconsin* Denver* Northeaste Providence Northern M Michigan T UMass-Low Maine# Minnesota* Minnesota* Minnesota Minnesota (Di Boston Unix New Hamps	ech* blue	uth* uth* age age ge* ge* igan iigan * * #	<pre></pre>		4-3 OT 5-2 2-4 2-5 4-6 5-8 4-3 3-3 OT 5-2 4-3 3-3 OT 5-2 4-3 4-5 5-4 2-4 4-5 OT 6-4 5-3 3-8 3-4 3-4 3-4 3-7 2-1 2-1 2-1 2-1 2-4 4-5 OT 5-2 4-5 0T 5-4 2-4 4-5 0T 5-2 4-5 0T 5-4 2-4 2-4 4-5 0T 5-4 2-4 4-5 0T 5-4 2-4 4-5 0T 5-4 2-4 4-5 0T 5-4 2-4 4-5 0T 5-4 2-4 4-5 0T 5-4 2-4 4-5 0T 5-4 2-4 4-5 0T 5-4 2-4 4-5 0T 5-4 2-4 4-5 0T 5-4 2-4 4-5 0T 5-4 2-4 4-5 0T 5-4 2-4 4-5 0T 5-4 2-4 4-5 0T 5-4 2-4 4-5 0T 6-4 5-3 3-8 3-4 2-4 4-5 0T 2-2 2-2 4-5 0T 2-2 2-4 4-5 0T 2-2 2-4 4-5 0T 2-2 2-2 2-4 2-4 2-4 2-4 2-4 2-4	Opp UND Over WCH Coacc Capta 022 029 030 N4 012 022 029 030 N11 N12 N18 N19 N24 N18 N19 N24 D2 D4 D2 D4 D2 D10 D10	Totals shutouts: shutouts: Al: 19-15- th: John "C ains: Grant Minneso Norther Coloradd Coloradd Coloradd Coloradd Coloradd Coloradd Coloradd Coloradd Minneso Minneso Minneso Minneso Minneso Minchiga Air Force Denver* Denver* Colorad
4-3 OT 2-3 3-5 6-3 1-4 7-5 4-3 5-2 4-2 5-1 4-1 11-2 5-4 2-1 5-0 9-3 4-1 5-0 9-3 4-1 5-0 9-3 4-1 5-0 9-3 4-1 5-0 9-3 4-1 5-2 3-6 5-0 5-0 5-3 8-1 6-2 1-2 5-3	O9 O10 O16 O23 O24 O30 O31 N7 N13 N14 N20 N21 D12 J2 D4 D5 D11 D12 J4 J8 J9 J11 J14 J17 J22	Benson (A) Michigan Te Minhesota Minnesota- Minnesota- Alaska Anc Alaska Anc Colorado Cc Colorado Cc Visconsin* Denver* Northeaste Providence Northern M Michigan T Michigan T Michigan T Michigan T Minnesota* Minnesota* Minnesota* Minnesota* Minnesota* Minnesota* Minnesota* Minnesota* Minnesota* Minnesota* Minnesota* Minnesota*	ech* blue	uth* uth* age age ge* ge* igan iigan * * #	<pre></pre>		4-3 OT 5-2 2-4 2-5 4-6 5-8 4-3 4-2 3-3 OT 5-2 4-3 4-5 5-4 2-4 4-5 OT 6-4 5-3 3-8 3-4 4-5 OT 4-6 8-6 8-6 3-4 3-7 2-1 2-4 6-2 2-1 2-4 6-2 3-4 OT	Opp UND Over WCH Coac Capta 022 029 030 N4 N11 N12 N18 N19 N24 N22 D4 D2 D4 D2 D4 D10 D10 D16 D17	Totals shutouts: shutouts: Al: 19-15- th: John "C aims: Grant Minneso Norther Colorado Colorado Colorado Minneso Minne
4-3 OT 2-3 3-5 6-3 4-5 1-4 7-5 4-3 5-2 4-2 5-1 4-1 11-2 5-1 4-1 11-2 5-1 4-1 5-0 9-3 4-1 5-0 9-3 4-1 5-0 9-3 4-1 5-0 5-3 8-1 6-2 1-2 5-3 5-3 5-3	O9 O10 O16 O17 O23 O24 O30 O31 N7 N13 N14 N20 N21 N27 D4 D5 D11 D12 J2 J4 J8 J9 J11 J14 J16 J17 J22 J23	Benson (A) Michigan Te Minnesota Minnesota Minnesota- Alaska Anc Colorado Cc Colorado Cc Colorado Cc Wisconsin* Wisconsin* Denver* Northeaste Providence Northern M Michigan T UMass-Low Maine# Minnesota* U.S. Nation Boston Unik New Hamp: Denver* Denver*	ech* blue	uth* uth* age age ge* ge* igan iigan * * #	VV VV L L VV VV VV VV VV VV VV		4-3 OT 5-2 2-4 2-5 4-6 5-8 4-3 4-2 3-3 OT 5-2 4-3 4-5 5-4 2-4 4-5 OT 6-4 5-3 3-8 3-4 4-5 OT 4-6 8-6 8-6 3-4 3-7 2-12 2-1 2-4 6-2 3-4 OT 2-1 2-4 4-5 3-4 OT 5-2 4-5 5-2 4-3 4-5 5-2 4-3 4-5 5-2 4-3 4-5 5-2 4-3 4-5 5-2 4-3 4-5 5-2 4-3 4-5 5-2 4-3 4-5 5-2 4-3 4-5 5-2 4-3 4-5 5-2 4-3 4-5 5-2 2 2-1 2-1 2-1 2-1 2-1 2-1 2-1 2-1 2-1	Opp UND Over WCH Coac Capta 022 029 030 N4 N5 N11 N12 N18 N19 N24 N24 N24 D2 D4 D2 D4 D9 D10 D16 D17 D18	Totals shutouts: shutouts: Al: 22-18 A: 19-15- th: John "C aims: Grant Norther Colorado Colorado Colorado Minneso Minn
4-3 OT 2-3 3-5 6-3 4-5 1-4 7-5 4-3 5-2 4-2 5-1 4-1 11-2 5-4 2-1 5-0 9-3 4-1 5-0 9-3 4-1 5-0 9-3 4-1 5-0 9-3 4-1 5-0 9-3 4-1 5-0 9-3 4-1 5-0 9-3 4-1 5-2 3-6 5-0 5-3 8-1 6-2 1-2 5-3 5-3 3-1	O9 O10 O16 O17 O23 O24 O30 N7 N13 N14 N20 N21 N27 N29 D4 D5 D11 D12 J2 J4 J8 J9 J11 J14 J14 J17 J22 J23 J23 J29	Benson (A) Michigan Te Minnesota Minnesota Minnesota- Minnesota- Alaska Anc Colorado Cc Colorado Cc Colorado Cc Wisconsin* Wisconsin* Denver* Northeaste Providence Northern M Michigan T UMass-Low Maine# Minnesota* Minnesota* Minnesota* U.S. Nation Boston Coll- Boston Unix New Hamps: Denver* Denver*	ech* blue	uth* uth* age age ge* ge* igan iigan * * #	W U U U U U U U U U U U U U		4-3 OT 5-2 2-4 2-5 4-6 5-8 4-3 3-3 OT 5-2 4-3 4-5 5-4 2-4 4-5 OT 6-4 5-8 3-8 3-8 3-4 4-5 OT 4-6 3-4 2-1 2-1 2-1 2-1 2-1 2-1 2-1 2-1	Opp UND Over WCH Coac Capta 08 014 015 022 029 030 N4 N12 N12 N18 N19 N24 N24 N22 D4 D9 D10 D16 D17 D18 B029	Totals shutouts: shutouts: all: 22-18 A: 19-15- th: John "C aims: Grant Minneso Norther Norther Colorado Colorado Colorado Minneso Min
4-3 OT 2-3 3-5 6-3 4-5 1-4 7-5 4-3 5-2 4-2 5-1 4-1 11-2 5-4 2-1 5-0 9-3 4-1 5-2 3-6 5-0 5-3 8-1 6-2 1-2 5-3 5-3 8-1 6-3	O9 O10 O16 O17 O23 O24 O30 O31 N7 N13 N14 N20 N21 N27 N29 D4 D5 D11 D12 J2 J4 J8 J9 J11 J14 J14 J14 J14 J14 J14 J12 J23 J29 J30	Benson (A) Michigan Te Minnesota Minnesota- Minnesota- Minnesota- Alaska Ance Colorado Cc Colorado Cc Wisconsin* Denver* Denver* Northeaste Providence Northern M Michigan T Michigan T Michigan T UMass-Low Maine# Minnesota* Minnesota U.S. Nation Boston Coll- Boston Son Son Son Son Son Son Son Son Son S	ech** Duli hor bleg bleg shire al T ege yers shire	uth* tuth* age age ge* ge* tigan iigan * # feam f tigan * #	W V V V V V V V V V V V V V		4-3 OT 5-2 2-4 2-5 4-6 5-8 4-3 3-3 OT 5-2 4-3 3-3 OT 5-2 4-3 4-5 5-4 2-4 4-5 OT 4-6 8-6 3-4 4-5 OT 2-1 2-1 2-4 6-2 3-4 OT 4-2 3-4 4-5 0T 4-7 4-7 2-1 2-1 2-4 4-5 0T 4-5 0 1-5 0 1-5 0 1-5 0 1-5 0 1-5 0 1-5 0 1-5 1-5 1-5 1-5 1-5 1-5 1-5 1-5	Opp UND Over WCH Coac Capta 029 029 029 029 029 029 030 N4 N11 N12 N18 N19 N24 N19 N24 N26 N27 D2 D4 D9 D10 D16 D16 D17 D18 D29 D30	Totals shutouts: shutouts: all: 22-18 A: 19-15- th: John "C ains: Grant Minneso Norther Norther Coloradc Coloradc Minneso Minn
4-3 OT 2-3 3-5 6-3 4-5 1-4 7-5 4-3 5-2 4-2 5-1 4-1 11-2 5-4 2-1 5-0 9-3 4-1 5-2 3-6 5-0 5-3 8-1 6-2 1-2 5-3 5-3 3-1 6-3 5-2 5-3 5-3 3-1 6-3 5-2	09 010 016 023 024 030 031 N7 N13 N14 N20 N27 N29 D4 D5 D11 D12 J2 J4 J8 J9 J11 J14 J16 J17 J22 J23 J29 J30 F5	Benson (A) Michigan Te Minchigan Te Minnesota Minnesota- Minnesota- Minnesota- Alaska Ance Alaska Ance Colorado Cc Colorado Cc Colorado Cc Wisconsin* Denver* Northeaste Providence Northern M Michigan T UMass-Low Maine# Minnesota* Minnesota* Minnesota* Minnesota* Minnesota* Minnesota* Minnesota* Minnesota* Minnesota* Minnesota* Minnesota* Minnesota* Minnesota* Minnesota* Minnesota* Minnesota* Minnesota	ech* sch* Duli Duli ble ble college schr all T college c	uth* age age ge* igan igan igan igan * * # feam ity# ee #	<pre> W W W U L U V W V U V V U V V U U V U U V U</pre>		4-3 OT 5-2 2-4 2-5 4-6 5-8 4-3 3-3 OT 5-2 4-3 3-3 OT 5-2 4-3 4-5 5-4 2-4 4-5 OT 6-4 5-3 3-8 3-8 3-4 4-5 OT 4-5 OT 4-5 CT 4-6 8-6 8-6 3-4 2-4 4-5 OT 4-5 CT 4-6 8-6 3-8 CT 2-1 2-1 2-1 2-1 2-1 2-1 2-1 2-1	Opp UND Over WCH Coacc Capta 022 029 030 N4 012 022 029 030 N11 N12 N18 N19 N24 N26 N27 D2 D4 D2 D4 D2 D4 D10 D16 D17 D16 D17 D16 D17 D16 D17 D16 D17 D16 D17 D16 D17 D16 D17 D17 D16 D17 D17 D17 D17 D17 D17 D17 D17 D17 D17	Totals shutouts: shutouts: Al: 19-15- th: John "C ains: Grant Minneso Norther Norther Coloradd Coloradd Coloradd Minneso Denver* Colorad Colorad Moscow Michigan Nichigan Nichigan Nichigan Nichigan
4-3 OT 2-3 3-5 6-3 4-5 1-4 7-5 4-3 5-2 4-2 5-1 4-1 11-2 5-4 2-1 5-0 9-3 4-1 5-2 3-6 5-0 5-3 8-1 6-2 1-2 5-3 5-3 3-1 6-3 5-2 5-3 5-3 3-1 6-3 5-2	09 010 016 023 024 030 031 N7 N13 N14 N20 N21 N27 D4 D5 D11 D12 J2 J4 J8 J9 J11 J14 J16 J17 J22 J23 J29 J30 F5 F6	Benson (A) Michigan Te Minnesota Minnesota Minnesota Alaska Anc Colorado CC Colorado CC Colorado CC Wisconsin* Wisconsin* Denver* Denver* Northeaste Providencc Northern M Michigan T UMass-Low Maine# Minnesota* U.S. Nation Boston Colli Boston Unik New Hamp: Denver* Denver* Denver* U.S. Nation Boston Colli Boston Unik Soston Colli Boston Unik Soston Soli Soston Soli Soston Soli Boston Soli Solorado CC Colorado CC	ech* ach* Duli bleg bleg colleg	uth* age age ge* jge* igan igan * * # eam igan * * * * * * * * * * * * *	WWWWWWWWWWWWWWWWWWWWWWWWWWWWWWWWWWWWWW		4-3 OT 5-2 2-4 2-5 4-6 5-8 4-3 4-2 3-3 OT 5-2 4-3 4-5 5-4 2-4 4-5 5-4 2-4 4-5 5-3 3-8 3-8 3-4 4-5 OT 6-2 3-4 0-2 3-4 0-1 2-4 6-2 3-4 0-1 2-4 6-2 3-4 0-1 2-4 6-2 3-4 0-1 2-5 5-2 4-3 4-5 5-3 3-8 3-8 3-8 3-8 3-8 3-8 3-8 3-8 3-8 3	Opp UND Over WCH Coac Capta 022 029 030 N4 N11 N12 N18 N19 N24 N19 N24 N22 D4 D2 D4 D2 D4 D2 D4 D10 D10 D10 D16 D17 D18 D29 D30 J6 J7	Totals shutouts: shutouts: Al: 19-15- th: John "C aims: Grant Norther Colorado Colorado Minnes
4-3 OT 2-3 3-5 6-3 4-5 1-4 7-5 4-3 5-2 4-2 5-1 4-1 11-2 5-4 2-1 5-0 9-3 4-1 5-2 3-6 5-0 5-3 8-1 6-2 1-2 5-3 5-3 3-1 6-3 5-2 5-3 5-3 3-1 6-3 5-2	O9 O10 O16 O17 O23 O24 O30 O31 N7 N13 N14 N20 N21 N27 N29 D4 D5 D11 D12 J2 J4 J8 J9 J11 J14 J17 J22 J23 J29 J30 F5 F6 F12	Benson (A) Michigan Te Minhigan Te Minnesota Minnesota Minnesota Alaska Anc Colorado Cc Colorado Cc Wisconsin* Wisconsin* Denver* Northeaste Providence Northern M Michigan T UMass-Low Maine# Minnesota* U.S. Nation Boston Coll Boston Unik New Hamp: Denver* Denver* Visconsin* Wisconsin* Wisconsin* Wisconsin* Wisconsin* Minnesota* Minnesota* Minnesota* Misconsin* Wisconsin* Wisconsin* Colorado CC Northern M	collector collec	uth* age ge* ge* igan igan igan * gee* geam igan * gee* geam igan	<pre> WW WW U U U U WW WW U WW WU WW WU WW WW WU WW WW WU WW WU WU</pre>		4-3 OT 5-2 2-4 2-5 4-6 5-8 4-3 4-2 3-3 OT 5-2 4-3 4-5 5-4 2-4 4-5 5-4 2-4 4-5 5-3 3-8 3-4 4-5 OT 6-4 2-1 2-4 6-2 3-4 4-5 0T 6-2 3-4 4-5 0T 6-1 9-3 6-2	Opp UND Over WCH Coac Capta 022 029 030 N4 N5 N11 N12 N18 N19 N24 N24 N22 D4 D2 D4 D2 D4 D2 D4 D2 D10 D16 D17 D18 D29 D30 J7 J9	Totals shutouts: shutouts: All: 22-18 Al: 19-15- th: John "C aims: Grant Norther Colorado Minneso Minn
4-3 OT 2-3 3-5 6-3 4-5 1-4 7-5 4-3 5-2 4-2 5-1 4-1 11-2 5-4 2-1 5-0 9-3 4-1 5-2 3-6 5-0 5-3 8-1 6-2 1-2 5-3 5-3 3-1 6-3 5-2 5-3 5-3 3-1 6-3 5-2	O9 O10 O16 O17 O23 O24 O30 N7 N13 N14 N20 N21 N27 N29 D4 D5 D11 D12 J2 J4 J8 J9 J11 J14 J16 J17 J22 J23 J23 J23 J29 J30 F5 F6 F12 F12 F13	Benson (A) Michigan Te Minhesota Minnesota- Minnesota- Minnesota- Minnesota- Alaska Anc Colorado Cc Colorado Cc Wisconsin* Wisconsin* Denver* Northeaste Providence Northern M Michigan T UMass-Low Michigan T UMass-Low Minnesota* U.S. Nation Boston Coll- Boston Sol New Hamps: Denver* Wisconsin* Colorado CC Northern M Northern M	ch** ch* ch* ch* ch* ch* ch* ch* ch* ch*	uth* uth* age ge* ge* igan igan * # eam ge* ge* * * * * * * * * *	<pre> WW WW U U U U U WW W U U WW U U W W U U W W U U W W U U W W U U W W U U W W U U W W W U U W W W W W W W W W W W W U W</pre>		4-3 OT 5-2 2-4 2-5 4-6 5-8 4-3 3-3 OT 5-2 4-3 4-5 5-4 2-4 4-5 OT 6-4 5-8 3-8 3-8 3-4 4-5 OT 4-6 8-6 3-4 3-7 2-12 2-1 2-1 2-4 4-5 OT 5-2 4-5 0 4-2 2-1 2-1 2-1 2-1 2-1 2-1 2-1 2	Opp UND Over WCH Coac Capta 022 029 030 N4 N5 N11 N12 N18 N19 N24 N24 N22 D4 D9 D10 D16 D17 D18 D29 D30 J6 J7 J9 J13	Totals shutouts: shutouts: All: 22-18 Al: 19-15- th: John "Co ains: Grant Minneso Norther Norther Colorado Colorado Minneso Mi
4-3 OT 2-3 3-5 6-3 4-5 1-4 7-5 4-3 5-2 4-2 5-1 4-1 11-2 5-4 2-1 5-0 9-3 4-1 5-2 3-6 5-0 5-3 8-1 6-2 1-2 5-3 5-3 3-1 6-3 5-2 5-3 5-3 3-1 6-3 5-2	O9 O10 O16 O17 O23 O24 O30 O31 N7 N13 N14 N20 N21 N27 N29 D4 D5 D11 D12 J2 J4 J8 J9 J11 J14 J17 J22 J23 J29 J30 F5 F6 F12	Benson (A) Michigan Te Minhigan Te Minnesota Minnesota Minnesota Alaska Anc Colorado Cc Colorado Cc Wisconsin* Wisconsin* Denver* Northeaste Providence Northern M Michigan T UMass-Low Maine# Minnesota* U.S. Nation Boston Coll Boston Unik New Hamp: Denver* Denver* Visconsin* Wisconsin* Wisconsin* Wisconsin* Wisconsin* Minnesota* Minnesota* Minnesota* Misconsin* Wisconsin* Wisconsin* Colorado CC Northern M	ch** ch* ch* ch* ch* ch* ch* ch* ch* ch*	uth* uth* age ge* ge* igan igan * # eam ge* ge* * * * * * * * * *	<pre> WW WW U U U U U WW W U U WW U U W W U U W W U U W W U U W W U U W W U U W W U U W W W U U W W W W W W W W W W W W U W</pre>		4-3 OT 5-2 2-4 2-5 4-6 5-8 4-3 4-2 3-3 OT 5-2 4-3 4-5 5-4 2-4 4-5 5-4 2-4 4-5 5-3 3-8 3-4 4-5 OT 6-4 2-1 2-4 6-2 3-4 4-5 0T 6-2 3-4 4-5 0T 6-1 9-3 6-2	Opp UND Over WCH Coac Capta 022 029 030 N4 N5 N11 N12 N18 N19 N24 N24 N22 D4 D2 D4 D2 D4 D2 D4 D2 D10 D16 D17 D18 D29 D30 J7 J9	Totals shutouts: shutouts: Al: 22-18 A: 19-15- th: John "C ains: Grant Norther Colorado Minnes

\$\$\$ Title Game (Detroit, Mich.)

GP

48 26 44 70

G A Р

48 46 70 116

48 52 37 89

P/M

21/48

F26

F27

1986-87 Stats

Steve Johnson

Tony Hrkac

Bob Jovce

21/42 F28 Michigan Tech W 4-3 Wisconsin** 19/38 M6 1 1-2 ota-Duluth** W 6-0 ime Game off Championship (St. Paul) s GP G Α Ρ P/M 42 34 51 85 14/28 40 22 24 46 29/74 42 21 20 41 28/61 а 38 23 12 35 32/64 ski 41 9 26 35 14/28 42 12 20 32 7/14 41 10 20 30 15/43 30 4 20 24 19/38 39 13 10 23 36/76 35 4 17 21 6/12 42 4 12 16 17/34 41 4 17/34 7 11 41 1 10 11 43/95 40 7 17/34 10 3 42 1 8 9 35/70 ick 41 4 0 4 14/28 16 2 1 3 5/10 37 0 3 3 7/14 27 0 4/8 1 ane 1 22 0 1 1 2/414 0 1 0/0 1 24 0 0 0 1/2 0 0 0/0 6 0 1/2 42 174 270 444 366/779 42 160 219 379 374/797 GAA SV% W-L-T 3.80 .893 3.37 .895 .880 3.59 3.79 .890 4.11 .888 Brower 1. 1988-89

F20 Minnesota-Duluth*

Michigan Tech

Michigan Tech

WCHA PLAYOFFS

w 6-3

W 5-4

3-6 L

8-1 -1 (t-3rd) Gino" Gasparini t Paranica (C), Scott Koberinski (A) ota-Duluth# 2-2 Т rn Michigan* w 2-1 w rn Michigan* 5-4 6-5 OT lo College* W lo College* W 5-2 1-2 ota* L ota* 1-7 L w ota-Duluth* 4-1 ota-Duluth* L 2-4 sin* L 2-5 sin* L 2-5 2-1 an Tech* w an Tech[‡] w 10-2 w 8-1 ce L 4-6 L 3-5 × Lowell# L 2-3 OT L 4-7 6-7 OT L W 3-2 do College* w 3-2 do College* w 5-1 L 5-7 v Dynamo^ W 7-3 an State## n## 1 5-620T ampshire# w 8-2 College# w 3-1 w 7-3 University# an Tech* W 5-1 Michigan Tech* 4-6 J14 L 4-3 OT

Mike LaMoine

Цη

J20 Providence# W 3-2 J22 Northeastern# T 2-2 OT	D9 St. Cloud State T 4-4 OT D15 Denver* L 8-9
J27 Wisconsin* L 2-3	D16 Denver* L 3-4
J28 Wisconsin* L 2-4	D29 St. Cloud State W 6-1
F3 Minnesota-Duluth* W 5-4 OT	D30 St. Cloud State W 8-5
F4 Minnesota-Duluth* L 2-4	J5 Alaska-Fairbanks W 6-1
F10 Minnesota* W 9-0	J6 Alaska-Fairbanks W 8-2
F11 Minnesota* L 3-9	J12 Rensselaer W 2-1
F17 Northern Michigan* W 3-2	J13 Rensselaer W 5-3
F18 Northern Michigan* L 1-7	J19 Colorado College* W 7-2
WCHA PLAYOFFS F25 Denver W 7-1	J20 Colorado College* W 5-4 J26 Minnesota* L 4-5
F26 Denver L 4-5	J27 Minnesota* W 7-4
F27 Denver L 3-4	F2 Northern Michigan* W 10-4
# U.S. Hockey HOF Game, Exh. (Eveleth, Minn.)	F3 Northern Michigan* W 5-2
## Great Lakes Invitational (Detroit)	F9 Minnesota-Duluth* W 5-3
# WCHA-HEA Game	F10 Minnesota-Duluth* W 5-4
* WCHA Game	F16 Michigan Tech* W 9-2
^ Exhibition Game	F17 Michigan Tech* W 7-3
1988-89 Stats GP G A P P/M	F23 Wisconsin* T 5-5 OT
1988-89 Stats GP G A P P/M Lee Davidson 41 16 37 53 26/60	F24 Wisconsin* L 4-5 OT WCHA PLAYOFFS
Scott Koberinski 40 15 26 41 20/48	M1 Minnesota-Duluth W 11-3
Neil Eisenhut 41 22 16 38 10/20	M2 Minnesota-Duluth W 2-1
Russ Parent 40 9 28 37 25/51	M11 Minnesota ^{**} L 4-5
Jason Herter 41 8 24 32 31/62	M12 Northern Michigan** W 6-5
Russ Romaniuk 39 17 14 31 16/32	NCAA TOURNAMENT
Garry Valk 40 14 17 31 35/71	M16 Boston University\$ W 8-5
Grant Paranica 39 14 13 27 31/63	M17 Boston University\$ L 3-5
Brent Bobyck 28 11 8 19 8/16	M18 Boston University\$ L 0-5
Dixon Ward 37 8 9 17 13/26 Mike LaMoine 40 3 12 15 25/51	* WCHA Game
Mike LaMoine403121525/51Ross Johnson1957123/6	** WCHA Playoff Championship (St. Paul) \$ Quarterfinal Series
David Marvin 38 4 6 10 12/24	y Quai lettillai jettej
Dane Jackson 30 4 5 9 16/33	1989-90 Stats GP G A P P/M
Murray Baron 40 2 6 8 42/92	Lee Davidson 45 26 49 75 29/66
John Hanson 23 2 4 6 9/18	Dixon Ward 45 35 34 69 22/44
Matt Morelli 20 4 1 5 1/2	Russ Parent 45 9 50 59 35/86
Mike McCormick 29 1 4 5 9/22	Greg Johnson 44 17 38 55 5/11
Shane McFarlane 30 1 4 5 4/8	Neil Eisenhut 45 22 32 54 15/46
Justin Duberman 36 3 2 5 18/36	Russ Romaniuk 45 36 15 51 19/54
Wade Bartley 32 1 1 2 4/8 Brad Pascall 3 0 0 5/10	Jason Herter3811395020/40Garry Valk4322173944/92
Brad Pascall 3 0 0 5/10 Chris Dickson 29 0 0 5/10	Brent Bobyck 44 16 21 37 23/47
Steve Peters 9 0 0 0 1/2	Jeff McLean 45 10 16 26 21/42
Tony Couture 7 0 0 0 2/4	David Marvin 45 3 23 26 35/70
Other 10 0 1 1 7/14	Dane Jackson 44 15 11 26 24/56
Bench 5/10	Dave Hakstol 44 4 16 20 28/76
UND Totals 41 164 248 412 372/787	Justin Duberman 42 10 9 19 21/50
Opp Totals 41 138 210 349 369/753	Ross Johnson 43 6 9 15 11/22
	Brad Pascall 45 1 9 10 49/98
Goaltending GAA SV% W-L-T	Darryn Fossand 33 1 6 7 4/8
Chris Dickson 3.19 .886	Shane McFarlane 23 3 2 5 5/10
Steve Peters 3.36 .889 Tony Couture 3.17 .887	John Hanson 12 4 0 4 6/12 Chris Dickson 23 0 3 3 1/2
UND Totals 3.31 .884	Jon Larson 18 0 1 1 5/10
Opp Totals 3.94 .883	Mike McCormick 2 0 1 1 2/4
UND shutouts: none.	Matt Morelli 5 1 0 1 0/0
	Kevin McKinnon 3 0 1 1 2/4
1989-90	Tony Couture 24 0 1 1 5/26
Overall: 28-13-4	Jace Reed 10 0 0 0/0
WCHA: 15-10-3 (3rd)	Steve Peters 2 0 0 0/0 Number 1/2 1/2 1/2 1/2 1/2 1/2
Coach: John "Gino" Gasparini	Bench 1/2
Captains: Lee Davidson (C), Russ Parent (A),	Other10017/14UND Totals45252403655432/978
Brent Bobyck (A)	Opp Totals 45 252 403 655 432/978 Opp Totals 45 175 261 436462/1053
	opp lotals 45 175 201 450402/1055
O13 Alabama-Huntsville W 12-6	Goaltending GAA SV% W-L-T
O14 Alabama-Huntsville W 11-5	Tony Couture 3.47 .882
O20 Northern Michigan* L 4-5 O21 Northern Michigan* L 2-3	Chris Dickson 4.11 .850
O21 Northern Michigan* L 2-3 O27 Minnesota* L 5-6	Steve Peters 4.95 .830
O27 Minnesota* L 5-6 O28 Minnesota* T 4-4 OT	UND Totals 3.85 .865
N3 Michigan Tech* W 7-4	Opp Totals 5.54 .849
N4 Michigan Tech* L 3-5	UND shutouts: none.
N10 Minnesota-Duluth* W 3-2 OT	
N11 Minnesota-Duluth* W 6-4	
N17 Denver* L 3-5	
N18 Denver* W 8-3	
N24 Colorado College* W 5-4 N25 Colorado College* T 1-1 OT	
D1 Wisconsin* L 5-7	
D2 Wisconsin* W 9-5	
D8 St. Cloud State W 7-4	

1990-91 Overall: 24-17-2 WCHA: 18-12-2 (4th) Coach: John "Gino" Gasparini Captains: Dave Hakstol (C), Russ Romaniuk (A)	Ross Johnson 10 0 0 3/6 Jace Reed 13 0 0 2/4 Bench 4/8 4/8 UND Totals 43 207 306 513 373/863 Opp Totals 43 171 235 406 359/803
O12 Denver* W 5-3 O13 Denver* W 8-1 O19 Northern Michigan* L 0-6 O20 Northern Michigan* T 5-5 OT O26 St. Cloud State* W 6-2 O27 St. Cloud State* W 9-3 N2 Michigan Tech* W 4-2	Goaltending GAA SV% W-L-T Tony Couture 3.64 .875 Chris Dickson 4.32 .855 Corey Cadden 3.40 .897 UND Totals 3.95 .867 24-17-2 Opp Totals 4.78 .846 17-24-2 UND shutouts: non-
N3 Michigan Tech* L 2-6 N9 Colorado College* W 6-4 N10 Colorado College* W 2-1 OT N16 Minnesota-Duluth* L 4-6 N17 Minnesota-Duluth* W 5-3	1991-92 Overall: 17-21-1 WCHA: 12-19-1 (t-7th)
N23 Wisconsin* W 4-2 N24 Wisconsin* L 2-6 N30 Minnesota* W 6-1 D1 Minnesota* L 3-6	Coach: John "Gino" Gasparini Captains: Dave Hakstol (C), Greg Johnson (C), Dane Jackson (A), Dixon Ward (A)
D7 Bowling Green L 5-7 D8 Bowling Green L 3-4 D13 Soviet Union^ L 2-6 D16 Northern Michigan* L 3-5 D17 Northern Michigan* L 4-7	O18 Denver* W 10-5 O19 Denver* W 5-4 O25 Colorado College* W 5-4 O26 Colorado College* L 4-5 N1 Alaska-Fairbanks W 6-4
D28 Bowling Green+ W 8-2 D29 Wisconsin+ L 2-3 J4 Michigan Tech* T 3-3 J5 Michigan Tech* W 5-2 J11 Colorado College* W 3-2	N2 Alaska-Fairbanks W 5-3 N8 St. Cloud State* L 3-7 N9 St. Cloud State* L 3-7 N15 Minnesota-Duluth* L 3-7 N16 Minnesota-Duluth* L 2-4
J12 Colorado College* L 4-6 J18 Alaska Anchorage W 6-5 OT J19 Alaska Anchorage W 7-3 J25 St. Cloud State* W 4-3	N22 Michigan Tech* W 6-1 N23 Michigan Tech* W 5-2 N29 Minnesota* L 2-4 N30 Minnesota* L 2-8 D6 Denver* W 6-1
J26 St. Cloud State* W 8-1 F1 Wisconsin* L 3-5 F2 Wisconsin* W 6-2 F8 Denver* W 9-7 F9 Denver* L 4-7	D7 Denver* W 7-6 OT D28 UMass-Lowell W 6-1 D29 UMass-Lowell W 8-4 J3 Wisconsin* L 4-9
F15 Minnesota-Duluth* W 11-2 F16 Minnesota-Duluth* W 4-3 OT F22 Minnesota* L 1-4 F23 Minnesota* L 5-11 WCHA PLAYOFFS S 5-11	J4 Wisconsin* W 5-2 J10 Northern Michigan* L 3-7 J11 Northern Michigan* T 6-6 OT J17 Colorado College* L 2-5 J18 Colorado College* L 1-6
M1St. Cloud StateL2-4M2St. Cloud StateW10-2M3St. Cloud StateW7-4M10Northern Michigan**L4-8M11Wisconsin**W5-2+ Bank One Badger Classic (Milwaukee)*** WCHA Game**	J25St. Cloud State*W6-4J26St. Cloud State*L2-3J31Michigan Tech*L3-6F1Michigan Tech*L6-9F7Northern Michigan*W7-6F8Northern Michigan*W6-3F14Minnesota-Duluth*W10-7
 A Exhibition game ** WCHA Playoff Championship (St. Paul) 1990-91 Stats GP G A P P/M 	F15 Minnesota-Duluth* L 5-7 F28 Wisconsin* L 2-8 F29 Wisconsin* L 2-4 M6 Minnesota* L 1-10
Greg Johnson 38 18 61 79 3/6 Dixon Ward 43 34 35 69 30/84 Russ Romaniuk 39 40 28 68 15/30 Jeff McLean 42 19 26 45 7/22 Jason Herter 39 11 26 37 26/52 Justin Duberman 42 19 18 37 32/68	M7Minnesota*L3-5WCHA PLAYOFFSM13MinnesotaW5-3M14MinnesotaL2-9M15MinnesotaL1-3*WCHA Game
Dane Jackson 37 17 9 26 31/79 Neil Eisenhut 20 9 15 24 5/10 David Marvin 41 1 19 20 22/60 Donny Riendeua 39 6 14 20 17/42 Chris Gotziaman 40 11 8 19 13/26 Marty Schriner 40 6 11 17 39/90	1991-92 Stats GP G J P P Greg Johnson 39 20 54 74 4/8 Jeff McLean 39 27 43 70 20/40 Dixon Ward 38 33 31 64 40/90 Justin Duberman 39 17 27 43 37/90
Dave Hakstol 42 3 9 12 27/63 Brad Bombardir 33 3 6 9 9/18 Chad Johnson 37 2 5 7 15/30 Paxton Schulte 38 2 4 6 12/32 Darryn Fossand 42 2 4 6 14/28	Dane Jackson 39 23 19 42 35/81 Marty Schriner 32 10 12 22 42/112 Brad Bombardir 35 3 14 17 27/54 Donny Riendeau 37 8 8 16 20/64 Chris Gotziama 38 9 6 15 24/47
Brad Pascall 38 1 4 5 35/81 Matt Morelli 27 2 1 3 3/6 Chris Dickson 16 0 2 2 1/2 Jamie Burt 18 1 0 1 5/10 Tony Couture 29 0 1 1 0/0	Dave Hakstol 21 3 11 14 22/52 Scott Kirton 37 5 6 11 28/68 Kevin McKinnon 39 3 7 10 5/18 Darren Bear 36 3 5 8 26/52 Corey Howe 36 1 6 7 22/50
Shane McFarlane 1 0 0 0 1/2 Jon Larson 13 0 0 0 2/4 Joby Bond 4 0 0 0 0/0 Corey Cadden 3 0 0 0 0/0	Brad Pascall 28 0 7 7 42/85 Lars Oxholm 32 0 7 7 26/60 Chad Johnson 32 0 6 6 19/41 Jon Larson 33 1 3 4 8/16

NORTH DAKOTA

Λ 11/22

٨ 49/98

斡

YEAR-BY-YEAR RESULTS

Description of the																			
Brett Hryniuk	39 4	0	4	4/8	Jon L	arcon	30	2	58	10/28	Dane Litke	34 (0 14 14	4 3/6	Scott	Kirton	37 8 2	20 28	27/65
Jamie Burt	19 0	2	2	9/18		Murphy			27		Sean Beswick	33 8				Johnson		20 20 28	14/39
Joby Bond	19 0	2	2	5/18		n Bear			57		Chris Gotziaman		3 4 12			Hryniuk		11 26	
			2																
Todd Jones	30 0	0		0/0		d Olson			46		Keith Murphy					n Hoogsteen		13 26	24/67
Cory Cadden	60	0	0	0/0		/ Howe			4 5		Brian Zierke		3 6 9			on Wilson		16 23	
Jeff Lembke	10 0	0	0	1/2		/ Johnson			55		Scott Kirton		3 6 9		Bill Ti			10 20	8/16
Jarrod Olson	1 0	0	0	0/0		er Wynne	13		24	3/6	Mark Pivetz		257	7 38/95	Curti	s Murphy	33 6	10 16	14/28
Bench				6/12	Joby	Bond	11	1) 1	3/6	Corey Johnson	36 3	336	5 15/33	Sean	Beswick	31 10	4 14	11/44
UND Totals	39 170 2	276 4	4647	2/1086	Lars C	Dxholm	5	1) 1	4/8	Brett Hryniuk	24 2	2 3 5	5 18/39	Mark	Pivetz	39 3	11 14	15/38
Opp Totals	39 199 3	300 4	9945	3/1050	Todd	Jones	21	0	1 1	0/0	Darren Bear	27 (0 5 5	5 12/24	Core	y Johnson	37 7	6 13	13/26
					Kevin	Powell		0	1 1	0/0	Jarrod Olson	28 1		4 12/24		Murphy	35 8	4 12	8/16
Goaltending	GAA	sv	%	W-L-T		Rapanna			 		Kevin Rapanna			2 26/63		Litke	26 2	7 9	5/10
-				VV-L-1															
Todd Jones	4.75	.87				dams	14	0	0 0		Toby Kvalevog			2 3/6	Tyler		22 1	8 9	
Jeff Lembke	5.97	.84			Team					5/10	Akil Adams		0 0			Henderson	19 1	3 4	8/16
Corey Cadden	4.56	.86	6		UND.	Totals	38 13	8 21	5 354	374/873	Todd Jones	3 (0 0	0/0		n Rappana	36 1	3 4	39/92
UND Totals	5.08	.86	64 1	7-21-1	Opp 7	Totals	38 17	3 26) 433	366/817	Kevin Powell	6 (0 0	0/0	Tim S	Slukynsky	21 0	4 4	2/4
Opp Totals	4.34	.85	7 2	21-17-1							Jeff Lembke	3 (0 0	0/0		l Sturrock	24 0	3 3	7/14
UND shutouts: r					Goali	tending	GAA		V%	W-L-T	Joby Bond) 1/2		Zierke	10 2	0 2	4/8
ond shatoatsh						Powell	4.30		870		UND Totals			1417/1015	Mitch		15 0	2 2	
																5		0 1	
	1992-9	3				Jones	4.43		875		Opp Totals	38 104	4 208 432	2 388/942		d Olson	22 1		8/16
Overall: 12-25-		-				embke	6.00		837							Kvalevog	32 0	0 0	3/6
WCHA: 11-20-1						Totals	4.49)	870	12-25-1	Goaltending	GAA	SV%	W-L-T		Totals	39 151 22	24 375	371/914
	. ,				Opp1	Totals	3.44	ł	885	25-12-1	Toby Kvalevog	3.94	.876		Opp	Totals	39 169 2	77 446	380/903
Coach: John "Gi					UND	shutouts: no	one.				Jeff Lembke	4.29	.863						
Captains: Greg		.), Bra	id Bo	mbardir							Kevin Powell	5.07	.852		Goal	tending	GAA	SV%	W-L-T
(A), Chris Gotzia	aman (A)					-		•			Todd Jones	6.47	.819			Kvalevog	3.94	.885	
							993	-94								n Powell			
O17 Minnesot	ta-Duluth#	L	З	3-4	Over	all: 11-23-4					UND Totals	4.28	.870				5.14	.824	
O23 Minnesot		Ŵ		3-4		A: 11-14-4 ((8th)				Opp Totals	3.11	.897			embke	5.75	.831	
O24 Minnesot		L		1-8		h: John "Gin		arini			UND shutouts: n	ione.			UND	Totals	4.32	.873	
															Opp	Totals	3.86	1.883	
O30 Michigan		L		-6		ains: Brad B			, Kev	IN MCKIN-		1994-	05		UND	shutouts: Kv	alevog 1.		
O31 Michigan		w		-2	non (A), Chris Go	tziamai	n (A)					22						
	ta-Duluth*	L		2-5							Overall: 18-18-3					-		-	
N7 Minnesot	ta-Duluth*	L	5	5-6	022	Northeaste	ern		L	4-6	WCHA: 14-15-3	(t-5th)					995-96	5	
N13 Denver*		L	3	8-6	O23	Boston Un	iversity		L	3-6	Coach: Dean Bla	ais			Over	all: 19-18-1			
N14 Denver*		L	3	8-7	029	Denver*^			L	5-7	Captains: Keith	Murphy	(C), Scott	Kirton (A),	WCH	I A: 16-15-1 (t	:-4th)		
N20 Alaska An	nchorage	L	2	2-3	O 30	Denver*^			w	3-2 OT	Kevin Rappana (Coad	h: Dean Blai	s		
N21 Alaska An		L		3-4	N5	Wisconsin [*]	*		L	3-7						ains: Dane L		eder W	vnne (A)
		Ŵ							Ŵ	5-4	021 Northoas	+ ~ ~ ~		3-7	-				ynne (//),
				-3	N6	Wisconsin [*]					O21 Northeas		L		INICK	Naumenko (A)		
N28 St. Cloud		L		-7		St. Cloud			w	6-3	O22 Northeas		L	5-6					
D4 Wisconsir		W		3-2	N13	St. Cloud S			L	2-3	O29 Colorado		L	2-8	013	Northern N		W	4-3
D5 Wisconsir	n*	L	2-	10	N19	Minnesota	i-Duluth	۴	W	6-5	O30 Colorado	College*	L	0-6	014	Northern N	1ichigan*	W	5-2
D11 Northern	n Michigan	* T	2	-2 OT	N20	Minnesota	-Duluth	*۱	Т	4-4 OT	N4 Denver*		W	6-4	O20	Boston Uni	versity	L	5-8
D12 Northern	n Michigan	* W	6	-5	N26	Colorado	Collea	*	L	3-5	N5 Denver*		L	2-7	021	Northeaste	rn	W	7-5
D19 Colorado		w		-5	N27	Colorado			L	2-5	N11 Minnesot	a*	т	4-4	027			L	1-3
							-	•						4-3	028			_	
	-	14/															¥-	14/	4 3
D20 Colorado	o College*	w		-1	D3	Michigan T			W	5-3	N12 Minnesot		W			Wisconsin		w	4-2
D20 Colorado J2 Bowling	o College* Green	L	1	-4	D4	Michigan T	lech*		W	4-3	N18 Minnesota	a-Duluth [:]	* W	6-5	N3	Minnesota	-Duluth*	L	3-5
D20 Colorado J2 Bowling J3 Bowling	o College* Green Green	L W	1	-4 -5 OT	D4 D11	Michigan T Minnesota	lech*		W L	4-3 5-6	N18 Minnesota N19 Minnesota	a-Duluth [;] a-Duluth [;]	* W * W	6-5 9-7		Minnesota Minnesota	-Duluth* -Duluth*	L W	3-5 5-3
D20 Colorado J2 Bowling J3 Bowling	o College* Green	L W	1	-4	D4	Michigan T	lech*		W	4-3 5-6 0-3	N18 Minnesota	a-Duluth [;] a-Duluth [;]	* W	6-5	N3	Minnesota	-Duluth* -Duluth*	L	3-5
D20ColoradoJ2BowlingJ3BowlingJ8Northern	o College* Green Green	L W	1 6 2	-4 -5 OT	D4 D11	Michigan T Minnesota	lech* i* i*	5	W L	4-3 5-6	N18 Minnesota N19 Minnesota	a-Duluth [:] a-Duluth [:] State *	* W * W	6-5 9-7	N3 N4	Minnesota Minnesota St. Cloud S	-Duluth* -Duluth* state*	L W	3-5 5-3
D20ColoradoJ2BowlingJ3BowlingJ8Northern	College* Green Green Michigan* Michigan*	L W	1 6 2 2	-4 5-5 OT 2-4	D4 D11 D12	Michigan T Minnesota Minnesota	Fech* I [*] I * I rbank		W L L	4-3 5-6 0-3	N18 Minnesota N19 Minnesota N25 St. Cloud	a-Duluth [:] a-Duluth [:] State* State*	* W * W L	6-5 9-7 2-3	N3 N4 N10	Minnesota Minnesota St. Cloud S	-Duluth* -Duluth* state* state*	L W W	3-5 5-3 3-2
D20ColoradoJ2BowlingJ3BowlingJ8NorthernJ9Northern	o College* Green Green Michigan* Michigan* in*	L L	1 6 2 2 2	- 4 5-5 OT 2-4 1-5	D4 D11 D12 J2	Michigan T Minnesota Minnesota Alaska-Fa Alaska-Fa	Fech* * * rbank s irbank s	5	W L L	4-3 5-6 0-3 5-6 OT	N18MinnesotaN19MinnesotaN25St. CloudN26St. CloudD2Alaska An	a-Duluth [:] a-Duluth [:] State* State * chorage	* W * W L W	6-5 9-7 2-3 2-0	N3 N4 N10 N11	Minnesota Minnesota St. Cloud S St. Cloud S Alaska Ancl	-Duluth* -Duluth* itate* itate* horage*	L W W T	3-5 5-3 3-2 4-4
D20ColoradoJ2BowlingJ3BowlingJ4NorthernJ9NorthernJ15WisconsiJ16Wisconsi	o College* Green Green Michigan* Michigan* in* in*	L V L L	1 2 2 2 2 2	-4 5-5 OT 2-4 1-5 2- 3 2- 5	D4 D11 D12 J2 J3 J7	Michigan T Minnesota Minnesota Alaska-Fai Alaska-Fai Northern	Fech* * irbanks irbanks Michig	an*	W L L L W	4-3 5-6 0-3 5-6 OT 3-5 3-2	N18MinnesotaN19MinnesotaN25St. CloudN26St. CloudD2Alaska AnD3Alaska An	a-Duluth [:] a-Duluth [:] State* State * chorage chorage	* W * W L U	6-5 9-7 2-3 2-0 4-8 5-6	N3 N4 N10 N11 N17 N18	Minnesota Minnesota St. Cloud S St. Cloud S Alaska Ancl Alaska Ancl	-Duluth* -Duluth* itate* itate* horage* horage*	L W W T	3-5 5-3 3-2 4-4 2-4
D20ColoradoJ2BowlingJ3BowlingJ4NorthernJ9NorthernJ15WisconsiJ22Colorado	College* Green Michigan* Michigan* in* in* College*	L W L L L	1 2 2 2 2 2 2 2 2 2	- 4 2-4 2-5 2- 3 2- 5 2- 6	D4 D11 D12 J2 J3 J7 J8	Michigan T Minnesota Minnesota Alaska-Fai Alaska-Fai Northern Northern	Fech* * irbanks irbanks Michig Michig	an* an*	W L L L W L	4-3 5-6 0-3 5-6 OT 3-5 3-2 2-3	N18MinnesotaN19MinnesotaN25St. CloudN26St. CloudD2Alaska AnD3Alaska AnD9Wisconsia	a-Duluth [†] a-Duluth [†] State* State* chorage chorage n*	* W * W L L L W	6-5 9-7 2-3 2-0 4-8 5-6 3-2	N3 N4 N10 N11 N17 N18 N24	Minnesota Minnesota St. Cloud S St. Cloud S Alaska Ancl Alaska Ancl Colorado C	-Duluth* -Duluth* state* state* horage* horage* ollege*^	L W T L L	3-5 5-3 3-2 4-4 2-4 3-7 5-9
D20ColoradoJ2BowlingJ3BowlingJ8NorthernJ9NorthernJ15WisconsiJ16WisconsiJ22ColoradoJ23Colorado	o College* Green Michigan* Michigan* in* College* College*	L U L L U W	1 2 2 2 2 2 2 2 2 2 2 2 2 2 2 2 2 2 2 2	-4 2-4 1-5 2-3 2-5 1-6 5-4	D4 D11 D12 J2 J3 J7 J8 J14	Michigan T Minnesota Minnesota Alaska-Fai Alaska-Fai Northern Alaska Anc	Fech* irbanks irbanks Michig Michig chorage	an* an* an* *	W L L L L U L	4-3 5-6 0-3 5-6 OT 3-5 3-2 2-3 1-2	N18MinnesotaN19MinnesotaN25St. CloudN26St. CloudD2Alaska AnD3Alaska AnD9WisconsiaD10Wisconsia	a-Duluth ⁱ a-Duluth ⁱ State* State * chorage chorage n* n*	* W * W L L L W W	6-5 9-7 2-3 2-0 4-8 5-6 3-2 5-2	N3 N4 N10 N11 N17 N18 N24 N25	Minnesota Minnesota St. Cloud S St. Cloud S Alaska Ancl Alaska Ancl Colorado C Colorado C	-Duluth* -Duluth* itate* itate* horage* horage* ollege*^ ollege*^	L W T L L L	3-5 5-3 3-2 4-4 2-4 3-7 5-9 3-6
D20ColoradoJ2BowlingJ3BowlingJ4NorthernJ5WisconsiJ16WisconsiJ22ColoradoJ23ColoradoJ24Minneso	o College* Green Green Michigan* Michigan* Michigan* in* College* ta-Duluth*	L W L L L W * W	1 2 2 2 2 2 2 2 2 2 4 6	-4 2-4 1-5 2-3 2-5 1-6 5-4 5-4	D4 D11 J2 J3 J7 J8 J14 J15	Michigan T Minnesota Alaska-Fai Alaska-Fai Northern Alaska Ano Alaska Ano Alaska Ano	Fech* irbanks irbanks Michig Michig chorage chorage	an* an* an* *	W L L L L L L	4-3 5-6 0-3 5-6 OT 3-5 3-2 2-3 1-2 2-4	N18MinnesotaN19MinnesotaN25St. CloudN26St. CloudD2Alaska AnD3Alaska AnD4WisconsinD10WisconsinD18Ferris Sta	a-Duluth [†] a-Duluth [†] State* State* chorage chorage n* n* te	* W * W L L L W W W	6-5 9-7 2-3 2-0 4-8 5-6 3-2 5-2 8-6	N3 N4 N10 N11 N17 N18 N24 N25 D1	Minnesota Minnesota St. Cloud S St. Cloud S Alaska Anci Alaska Anci Colorado C Colorado C Northern M	-Duluth* -Duluth* itate* itate* horage* horage* ollege*^ ollege*^ Michigan*	L W T L L L W	3-5 5-3 3-2 4-4 2-4 3-7 5-9 3-6 11-4
D20ColoradoJ2BowlingJ3BowlingJ4NorthernJ5WisconsiJ16WisconsiJ22ColoradoJ23ColoradoJ29MinnesoJ30Minneso	o College* Green Michigan* Michigan* in* College* College*	L W L L L W * U	1 2 2 2 2 2 2 2 2 4 6 1	-4 -5 OT 2-4 1-5 2-3 2-5 1-6 5-4 5-4 -2 -5	D4 D11 J2 J3 J7 J8 J14 J15 J21	Michigan T Minnesota Alaska-Fai Alaska-Fai Northern Alaska Ano Alaska Ano St. Cloud S	Fech* irbanks irbanks Michig Michig chorage chorage state*	an* an* an* *	W L L L L L L L T	4-3 5-6 0-3 5-6 OT 3-5 3-2 2-3 1-2 2-4 5-5 OT	N18MinnesotaN19MinnesotaN25St. CloudN26St. CloudD2Alaska AnD3Alaska AnD9WisconsisD10WisconsisD18Ferris StaD19Ferris Sta	a-Duluthi a-Duluthi State* State* chorage chorage n* n* te te	* W * W L L U W W W W	6-5 9-7 2-3 4-8 5-6 3-2 5-2 8-6 5-2	N3 N4 N10 N11 N17 N18 N24 N25 D1 D2	Minnesota Minnesota St. Cloud S St. Cloud S Alaska Anci Alaska Anci Colorado C Colorado C Northern M Northern M	-Duluth* -Duluth* itate* itate* horage* horage* ollege* ollege* Michigan*	L W T L L L W W	3-5 5-3 3-2 4-4 2-4 3-7 5-9 3-6 11-4 4-1
D20ColoradoJ2BowlingJ3BowlingJ4NorthernJ9NorthernJ15WisconsiJ16WisconsiJ22ColoradoJ23ColoradoJ29MinnesoJ30MinnesoF5Denver*	o College* Green Green Michigan* Michigan* Michigan* in* College* ta-Duluth*	L W L L U W * L L	1 2 2 2 2 2 2 4 6 1 4	-4 i-5 OT 2-4 1-5 2-3 2-5 1-6 5-4 i-2 -5 1-5	D4 D11 D12 J2 J3 J7 J8 J14 J15 J21 J22	Michigan T Minnesota Alaska-Fai Alaska-Fai Northern Alaska And Alaska And St. Cloud S St. Cloud S	Fech* irbanks irbanks Michig Michig Michig Chorage chorage itate* itate*	an* an* an* *	W L L L L W L L L T L	4-3 5-6 0-3 5-6 OT 3-5 3-2 2-3 1-2 2-4 5-5 OT 0-6	N18MinnesotaN19MinnesotaN25St. CloudN26St. CloudD2Alaska AnD9WisconsinD10WisconsinD18Ferris StaD19Gerris StaJ6Michigan	a-Duluth ⁱ a-Duluth ⁱ State* State* chorage chorage n* n* te te Tech*	* W * W L L L W W W W W	6-5 9-7 2-3 4-8 5-6 3-2 5-2 8-6 5-2 7-3	N3 N4 N10 N11 N17 N18 N24 N25 D1 D2 D9	Minnesota Minnesota St. Cloud S St. Cloud S Alaska Anci Alaska Anci Colorado C Colorado C Northern M Northern M	-Duluth* -Duluth* itate* itate* horage* horage* ollege*^ ollege*^ Vichigan* Michigan*	L W T L L L W	3-5 5-3 3-2 4-4 2-4 3-7 5-9 3-6 11-4 4-1 2-4
D20ColoradoJ2BowlingJ3BowlingJ4NorthernJ5WisconsiJ16WisconsiJ22ColoradoJ23ColoradoJ29MinnesoJ30Minneso	o College* Green Green Michigan* Michigan* Michigan* in* College* ta-Duluth*	L W L L L W * U	1 2 2 2 2 2 2 4 6 1 4	-4 -5 OT 2-4 1-5 2-3 2-5 1-6 5-4 5-4 -2 -5	D4 D11 J2 J3 J7 J8 J14 J15 J21	Michigan T Minnesota Alaska-Fai Alaska-Fai Northern Alaska Ano Alaska Ano St. Cloud S	Fech* irbanks irbanks Michig Michig Michig Chorage chorage itate* itate*	an* an* an* *	W L L L L L L L T	4-3 5-6 0-3 5-6 OT 3-5 3-2 2-3 1-2 2-4 5-5 OT	N18MinnesotaN19MinnesotaN25St. CloudN26St. CloudD2Alaska AnD3Alaska AnD9WisconsisD10WisconsisD18Ferris StaD19Ferris Sta	a-Duluth ⁱ a-Duluth ⁱ State* State* chorage chorage n* n* te te Tech*	* W * W L L U W W W W	6-5 9-7 2-3 4-8 5-6 3-2 5-2 8-6 5-2	N3 N4 N10 N11 N17 N18 N24 N25 D1 D2	Minnesota Minnesota St. Cloud S St. Cloud S Alaska Anci Alaska Anci Colorado C Colorado C Northern M Northern M	-Duluth* -Duluth* itate* itate* horage* horage* ollege*^ ollege*^ Vichigan* Michigan*	L W T L L L W W	3-5 5-3 3-2 4-4 2-4 3-7 5-9 3-6 11-4 4-1
D20ColoradoJ2BowlingJ3BowlingJ4NorthernJ9NorthernJ15WisconsiJ16WisconsiJ22ColoradoJ23ColoradoJ29MinnesoJ30MinnesoF5Denver*	o College* Green Michigan* Michigan* Michigan* in* College* College* ta-Duluth* ta-Duluth*	L W L L U W * L L	1 2 2 2 2 2 2 2 2 2 2 2 2 2 2 2 2 2 2 2	-4 i-5 OT 2-4 1-5 2-3 2-5 1-6 5-4 i-2 -5 1-5	D4 D11 D12 J2 J3 J7 J8 J14 J15 J21 J22	Michigan T Minnesota Alaska-Fai Alaska-Fai Northern Alaska And Alaska And St. Cloud S St. Cloud S	Fech* irbanks irbanks Michig Michig Michig chorage chorage ctate* itate* *	an* an* an* *	W L L L L W L L L T L	4-3 5-6 0-3 5-6 OT 3-5 3-2 2-3 1-2 2-4 5-5 OT 0-6	N18MinnesotaN19MinnesotaN25St. CloudN26St. CloudD2Alaska AnD9WisconsinD10WisconsinD18Ferris StaD19Gerris StaJ6Michigan	a-Duluth ⁱ a-Duluth ⁱ State* State* chorage chorage n* n* te te Tech* Tech*	* W * W L L W W W W U	6-5 9-7 2-3 4-8 5-6 3-2 5-2 8-6 5-2 7-3	N3 N4 N10 N11 N17 N18 N24 N25 D1 D2 D9	Minnesota Minnesota St. Cloud S St. Cloud S Alaska Anci Alaska Anci Colorado C Colorado C Northern M Northern M	-Duluth* -Duluth* itate* itate* horage* horage* ollege*^ ollege*^ Vichigan* Michigan*	L W T L L U W L	3-5 5-3 3-2 4-4 2-4 3-7 5-9 3-6 11-4 4-1 2-4
D20ColoradoJ2BowlingJ3BowlingJ4NorthernJ9NorthernJ15WisconsiJ12ColoradoJ23ColoradoJ20MinnesoJ30MinnesoF5Denver*F6Denver*	o College* Green Michigan* Michigan* in* College* College* ta-Duluth* ta*	L W L L L W W L L L	1 2 2 2 2 2 2 4 5 1 4 5 1	-4 -5 OT -4 -5 -3 -5 -5 -5 -5 -5 -5 -5 -5 -5 -5	D4 D11 J2 J2 J3 J7 J8 J14 J15 J21 J22 J28	Michigan T Minnesota Alaska-Fai Alaska-Fai Northern Alaska And Alaska And St. Cloud S St. Cloud S Wisconsin	Fech* irbanks irbanks Michig Michig Michig chorage chorage ctate* itate* *	an* an* an* *	W L L L L W L L L T L L	4-3 5-6 0-3 5-6 OT 3-5 3-2 2-3 1-2 2-4 5-5 OT 0-6 1-4	N18MinnesotaN19MinnesotaN25St. CloudD2Alaska AnD3Alaska AnD4WisconsinD10WisconsinD18Ferris StaJ6MichiganJ7MichiganJ13Northerm	a-Duluthi a-Duluthi State* State* chorage chorage n* n* te te Tech* Tech* Michiga	* W * W L L W W W W U L L L	6-5 9-7 2-3 2-0 4-8 5-6 3-2 5-2 8-6 5-2 7-3 5-6	N3 N4 N10 N11 N17 N18 N24 N25 D1 D2 D9 D10	Minnesota Minnesota St. Cloud S St. Cloud S Alaska Anci Alaska Anci Colorado C Colorado C Northern M Minnesota ^a Minnesota ^a	-Duluth* -Duluth* itate* itate* horage* horage* ollege*^ ollege*^ Vichigan* Michigan*	L W T L L L W U L L	3-5 5-3 3-2 4-4 2-4 3-7 5-9 3-6 11-4 4-1 2-4 1-6
D20ColoradoJ2BowlingJ3BowlingJ4NorthernJ5WisconsiJ15WisconsiJ22ColoradoJ23ColoradoJ20MinnesoJ30MinnesoF5Denver*F6Denver*F12MinnesoF13Minneso	o College* Green Green Michigan* Michigan* in* College* ta-Duluth* ta-Duluth* ta* ta*	L W L L L L W W L L L W	1 2 2 2 2 2 2 4 5 6 1 4 4 5 5 7 6	-4 -5 OT 2-4 1-5 -3 -5 -6 -5 -5 -5 -5 -5 -5 -5 -5 -5 -5	D4 D11 J2 J3 J7 J8 J14 J15 J21 J22 J28 J29 F4	Michigan T Minnesota Minnesota Alaska-Fai Alaska-Fai Northern Alaska Ano Alaska Ano St. Cloud S St. Cloud S St. Cloud S Wisconsin Denver*	Fech* irbanks irbanks Michig Michig Michig chorage chorage ctate* itate* *	an* an* an* *	W L L L L W L L L T L L W L	4-3 5-6 0-3 5-6 OT 3-5 3-2 2-3 1-2 2-4 5-5 OT 0-6 1-4 5-4 2-3	N18MinnesotaN19MinnesotaN25St. CloudD2Alaska AnD3Alaska AnD4WisconsinD10WisconsinD18Ferris StaJ6MichiganiJ7MichiganiJ13NorthermJ14Northerm	a-Duluth a-Duluth State* State* chorage chorage chorage n* n* te te Tech* Tech* Michiga Michiga	* W * W L L W W W W U L L m* L W	6-5 9-7 2-3 2-0 4-8 5-6 3-2 5-2 8-6 5-2 7-3 5-6 4-5 4-5	N3 N4 N10 N11 N17 N18 N24 N25 D1 D2 D9 D10 D15 D16	Minnesota Minnesota St. Cloud S Alaska Ancl Alaska Ancl Colorado C Colorado C Northern M Minnesota ^a Minnesota ^a Denver* Denver*	-Duluth* -Duluth* itate* itate* horage* horage* ollege*^ ollege*^ Vichigan* * *	L W W T L L L L W L W L V L V V L V V V V V V V V V V	3-5 5-3 3-2 4-4 2-4 3-7 5-9 3-6 11-4 4-1 2-4 1-6 4-3 3-6
D20ColoradoJ2BowlingJ3BowlingJ4NorthernJ5WisconsiJ15WisconsiJ22ColoradoJ23ColoradoJ30MinnescoJ30MinnescoF5Denver*F6Denver*F12MinnescoF13MinnescoF14MinnescoF15St. Cloud	o College* Green Green Michigan* Michigan* in* in* College* ta-Duluth* ta-Duluth* ta* ta* ta* ta* State*	L W L L L L U W W L L L W L	1 2 2 2 2 2 2 2 2 2 2 2 2 2 2 2 2 2 2 2	-4 -5 OT 2-4 1-5 -3 -5 -5 -5 -5 -6 OT -6 -2 -2 -2 -4	D4 D11 J2 J3 J7 J8 J14 J15 J21 J22 J28 J29 F4 F5	Michigan T Minnesota Minnesota Alaska-Fai Alaska-Fai Northern Alaska And Alaska And Alaska And St. Cloud S St. Cloud S St. Cloud S St. Cloud S St. Cloud S Wisconsin Denver* Denver*	Tech* * irbanks irbanks Michig Michig Michig Chorage chorage chorage chorage chorage chorage chorage chorage	an* an* an* *	W L L L L W L L L T L L W L L	4-3 5-6 0-3 5-6 OT 3-5 3-2 2-3 1-2 2-4 5-5 OT 0-6 1-4 5-4 2 -3 2-3 2-5	N18MinnesotaN19MinnesotaN25St. CloudD2Alaska AnD3Alaska AnD4WisconsinD10WisconsinD18Ferris StaJ6MichiganiJ7MichiganiJ13NorthernJ20St. Cloud	a-Duluth a-Duluth State* State* chorage chorage chorage n* n* te Tech* Tech* Tech* Michiga Michiga State*	* W * W L L W W W W W U L Inn* L L	6-5 9-7 2-3 2-0 4-8 5-6 3-2 5-2 8-6 5-2 7-3 5-6 4-5 4-5 4-2 2-9	N3 N4 N10 N11 N17 N18 N24 N25 D1 D2 D9 D10 D15 D16 D19	Minnesota Minnesota St. Cloud S Alaska Ancd Alaska Ancd Colorado C Northern M Northern M Minnesota [*] Denver* Dartmouth	-Duluth* -Duluth* itate* itate* horage* ollege* ollege* Vichigan* vichigan*	L W W T L L L L W W L L W W	3-5 5-3 3-2 4-4 2-4 3-7 5-9 3-6 11-4 4-1 2-4 1-6 4-3 3-6 8-2
D20ColoradoJ2BowlingJ3NorthernJ9NorthernJ15WisconsiJ16WisconsiJ22ColoradoJ23ColoradoJ24MinnesoiJ30MinnesoiF12MinnesoiF13MinnesoiF14St. CloudF15St. CloudF10St. Cloud	College* Green Michigan* Michigan* Michigan* in* College* College* College* ta-Duluth* ta-Duluth* ta* ta* State* State*	L U U U U U U U U U U U U U U U U U U	1 2 2 2 2 2 2 2 2 2 2 2 2 2 2 2 2 2 2 2	-4 i-5 OT 2-4 i-5 i-3 i-5 i-6 i-2 i-6 i-2 i-2 i-4 2-5	D4 D11 J2 J3 J7 J8 J14 J15 J21 J22 J28 J29 F4 F5 F11	Michigan T Minnesota Minnesota Alaska-Fai Northern Alaska And Alaska And St. Cloud S St. Cloud S Wisconsim Denver* Denver* Minnesota	Tech* * irbanks irbanks Michig Michig Michig Chorage C	an* an* an* *	W L L L W L L L T L L W L L T	4-3 5-6 0-3 5-6 OT 3-5 3-2 2-3 1-2 2-4 5-5 OT 0-6 1-4 5-4 2 -3 2-3 2-5 3-3 OT	N18MinnesotaN19MinnesotaN25St. CloudD2Alaska AnD3Alaska AnD4WisconsinD10WisconsinD18Ferris StaJ6MichiganJ7MichiganJ13NorthernJ20St. CloudJ21St. Cloud	a-Duluthi a-Duluthi State* State* chorage chorage n* te te Tech* Tech* Michiga Michiga State* State*	* W * W L U U U W W W W U U U U U U W W U U U W W W W W W W W W W W W W	6-5 9-7 2-3 2-0 4-8 5-6 3-2 5-2 8-6 5-2 7-3 5-6 4-5 4-2 2-9 5-4	N3 N4 N10 N11 N17 N18 N24 N25 D1 D2 D9 D10 D15 D16 D19 D20	Minnesota Minnesota St. Cloud S Alaska Ancd Colorado C Northern M Northern M Minnesota ³ Denver* Denver* Dartmouth Dartmouth	-Duluth* -Duluth* itate* itate* horage* ollege*^ ollege*^ Michigan* ichigan*	L W W T L L L L W W L L W W	3-5 5-3 3-2 4-4 2-4 3-7 5-9 3-6 11-4 4-1 2-4 1-6 4-3 3-6 8-2 6-3
D20ColoradoJ2BowlingJ3BowlingJ4NorthernJ9NorthernJ15WisconsiJ12ColoradoJ23ColoradoJ24MinnesoJ30MinnesoF12MinnesoF13MinnesoF14MinnesoF15St. CloudF19St. CloudF20St. CloudF20Michigan	o College* Green Michigan* Michigan* in* College* College* College* ta-Duluth* ta-Duluth* ta* ta* State* State* State* Tech*	L U L L U V V V V U L L U V V V V V V V	1 2 2 2 2 2 2 2 2 2 2 2 2 2 2 2 2 2 2 2	-4 -5 OT -4 -5 -5 -6 -5 -5 -5 -5 -6 OT -6 -2 -6 -2 -2 -5 -6 -5 -5 -5 -5 -5 -5 -5 -5 -5 -5	D4 D11 D12 J2 J3 J7 J8 J14 J15 J21 J22 J28 J29 F4 F5 F11 F12	Michigan T Minnesota Minnesota Alaska-Fai Northern Alaska Ano Alaska Ano Alaska Ano St. Cloud S St. Cloud S Wisconsin Denver* Denver* Minnesota Minnesota	Fech* * * irbanks Michig Michig Chorage chorage chorage tate* * * * *	an* an* an* *	W L L L L W L L L T L L W L L T L	4-3 5-6 0-3 5-6 OT 3-5 3-2 2-3 1-2 2-4 5-5 OT 0-6 1-4 5-4 2-3 2-5 3-3 OT 2-7	N18MinnesotaN19MinnesotaN25St. CloudN26St. CloudD2Alaska AnD3Alaska AnD9WisconsinD10WisconsinD18Ferris StaJ6MichiganJ7MichiganJ13NorthernJ20St. Cloud St.J21St. Cloud St.J27Minnesota	a-Duluthi a-Duluthi State* State* chorage chorage chorage n* n* te te Tech* Tech* Michiga Michiga State* State*	* W * W L U U W W W W U U U M W U U M M M M M M M M M M M M M	6-5 9-7 2-3 2-0 4-8 5-6 3-2 5-2 5-2 7-3 5-6 4-5 2-9 5-4 2-9 5-4 4-6	N3 N4 N10 N11 N17 N18 N24 N25 D1 D2 D9 D10 D15 D16 D19 D20 J5	Minnesota Minnesota St. Cloud S Alaska Ancd Colorado C Colorado C Northern M Northern M Minnesota ^a Denver* Denver* Dartmoutt Dartmoutt St. Cloud St	-Duluth* -Duluth* itate* horage* horage* ollege* Michigan* Michigan* thigan* thichigan* t	L W W T L L L L W W L L W W W	3-5 5-3 3-2 4-4 2-4 3-7 5-9 3-6 11-4 4-1 2-4 1-6 4-3 3-6 8-2 6-3 4-2
D20ColoradoJ2BowlingJ3NorthernJ9NorthernJ15WisconsiJ16WisconsiJ22ColoradoJ23ColoradoJ24MinnesoiJ30MinnesoiJ55Denver*F6Denver*F12MinnesoiF13MinnesoiF14MinnesoiF15St. CloudF20St. CloudF20St. CloudF21MichiganF22Michigan	o College* Green Michigan* Michigan* Michigan* in* College* College* College* ta-Duluth* ta-Duluth* ta* ta* State* State* State* Tech*	L U U U U U U U U U U U U U U U U U U	1 2 2 2 2 2 2 2 2 2 2 2 2 2 2 2 2 2 2 2	-4 i-5 OT 2-4 i-5 i-3 i-5 i-6 i-2 i-6 i-2 i-2 i-4 2-5	D4 D11 D12 J2 J3 J7 J8 J14 J15 J21 J22 J28 J29 F4 F5 F11 F12 F18	Michigan T Minnesota Minnesota Alaska-Fai Northern Alaska Anc Alaska Anc Alaska Anc St. Cloud S St. Cloud S St. Cloud S Wisconsin Denver* Minnesota Minnesota Minnesota	Fech* * irbanks irbanks Michig Michig chorage chorage chorage state* * tate* * * * * * * * * *	an* an* an* *	W L L L L W L L L T L L W L L T L W	4-3 5-6 0-3 5-6 OT 3-5 3-2 2-3 1-2 2-4 5-5 OT 0-6 1-4 2-3 2-5 3-3 OT 2-7 4-3	N18MinnesotaN19MinnesotaN25St. CloudD2Alaska AnD3Alaska AnD9WisconsinD10WisconsinD11WisconsinJ13Ferris StaJ6MichiganJ13NorthernJ20St. CloudJ21St. CloudJ22MinnesotJ28Minnesot	a-Duluthi a-Duluthi State* State* State* chorage chorage n* te te Tech* Tech* Michiga State* State* State* State* ta-Dulutti	* W * W L U U W W W W U U h* L h* L	6-5 9-7 2-3 2-0 4-8 5-6 3-2 5-2 5-2 7-3 5-6 4-5 4-5 4-5 4-6 3-6	N3 N4 N10 N17 N18 N24 N25 D1 D2 D9 D10 D15 D16 D19 D20 J5 J6	Minnesota Minnesota St. Cloud S St. Cloud S Alaska Ancd Alaska Ancd Colorado C Colorado C Northern M Minnesota ^a Denver* Denver* Dartmoutt St. Cloud St St. Cloud St	-Duluth* -Duluth* itate* itate* horage* ollege*^ ollege*^ Vichigan* Vichigan* itate* itate* itate* itate*	L W W T L L L L W W L L W W W W	3-5 5-3 3-2 4-4 2-4 3-7 5-9 3-6 11-4 4-1 2-4 1-6 4-3 3-6 8-2 6-3 4-2 6-3
D20ColoradoJ2BowlingJ3BowlingJ4NorthernJ9NorthernJ15WisconsiJ12ColoradoJ23ColoradoJ24MinnesoJ30MinnesoF12MinnesoF13MinnesoF14MinnesoF15St. CloudF19St. CloudF20St. CloudF20Michigan	o College* Green Michigan* Michigan* Michigan* in* College* College* College* ta-Duluth* ta-Duluth* ta* ta* State* State* State* Tech*	L U L L U V V V V U L L U V V V V V V V	1 2 2 2 2 2 2 2 2 2 2 2 2 2 2 2 2 2 2 2	-4 -5 OT -4 -5 -5 -5 -5 -5 -5 -5 -5 -5 -5	D4 D11 D12 J2 J3 J7 J8 J14 J15 J21 J22 J28 J29 F4 F5 F11 F12 F18 F19	Michigan T Minnesota Alaska-Fai Northern Alaska And Alaska And Alaska And Alaska And St. Cloud S St. Cloud S St. Cloud S Wisconsin Denver* Denver* Minnesota Minnesota Michigan	Fech* * irbanks irbanks Michig Michig chorage chorage chorage tate* * * * * * * * * * * * * * * * * * *	; an* an* * *	W L L L L W L L L T L L W L L T L W W	4-3 5-6 0-3 5-6 OT 3-5 3-2 2-3 1-2 2-4 5-5 OT 0-6 1-4 2-3 2-5 3-3 OT 2-7 4-3 3-2	N18MinnesotaN19MinnesotaN25St. CloudD2Alaska AnD3Alaska AnD4WisconsinD10WisconsinD10Ferris StaJ6MichiganJ13NorthermJ20St. CloudJ21St. CloudJ22MinnesotJ23MinnesotJ24MinnesotJ25St. CloudJ26St. CloudJ27MinnesotJ28MinnesotF3Wisconsin	a-Duluthi a-Duluthi State* State* chorage chorage n* te Tech* Tech* Tech* Michiga State* State* ia-Dulutl ta-Dulutl	* W * W L U W W W W U U h* L L h* L	6-5 9-7 2-3 4-8 5-6 3-2 5-2 8-6 5-2 7-3 5-6 4-5 4-5 4-5 4-5 4-6 3-6 2-4	N3 N4 N10 N11 N17 N18 N24 N25 D1 D2 D9 D10 D15 D16 D19 D20 J5 J6 J12	Minnesota Minnesota St. Cloud S St. Cloud S Alaska Ancl Colorado C Colorado C Northern M Minnesota ^a Denver* Denver* Denver* Dartmouth St. Cloud St St. Cloud St Alaska Ance	-Duluth* -Duluth* itate* itate* horage* ollege* ollege* vichigan* vichigan* vichigan* itate* itate* itate* chorage*	L W W T L L L L W W L L W W W W W	3-5 5-3 3-2 4-4 2-4 3-7 5-9 3-6 11-4 4-1 2-4 1-6 4-3 3-6 8-2 6-3 6-3 6-4
D20ColoradoJ2BowlingJ3NorthernJ9NorthernJ15WisconsiJ16WisconsiJ22ColoradoJ23ColoradoJ24MinnesoiJ30MinnesoiJ55Denver*F6Denver*F12MinnesoiF13MinnesoiF14MinnesoiF15St. CloudF20St. CloudF20St. CloudF21MichiganF22Michigan	College* Green Michigan* Michigan* Michigan* College* College* College* ta-Duluth* ta-Duluth* ta* ta* State* State* State* State* Tech* FS	L U L L U V V V V U L L U V V V V V V V	1 2 2 2 2 2 2 2 2 2 2 2 2 2 2 2 2 2 2 2	-4 -5 OT -4 -5 -5 -6 -5 -5 -5 -5 -6 OT -6 -2 -6 -2 -2 -5 -6 -5 -5 -5 -5 -5 -5 -5 -5 -5 -5	D4 D11 D12 J2 J3 J7 J8 J14 J15 J21 J22 J28 J29 F4 F5 F11 F12 F18	Michigan T Minnesota Minnesota Alaska-Fai Northern Alaska Anc Alaska Anc Alaska Anc St. Cloud S St. Cloud S St. Cloud S Wisconsin Denver* Minnesota Minnesota Minnesota	Fech* * irbanks irbanks Michig Michig chorage chorage chorage tate* * * * * * * * * * * * * * * * * * *	; an* an* * *	W L L L L W L L L T L L W L L T L W	4-3 5-6 0-3 5-6 OT 3-5 3-2 2-3 1-2 2-4 5-5 OT 0-6 1-4 2-3 2-5 3-3 OT 2-7 4-3	N18MinnesotaN19MinnesotaN25St. CloudD2Alaska AnD3Alaska AnD9WisconsinD10WisconsinD11WisconsinJ13Ferris StaJ6MichiganJ13NorthernJ20St. CloudJ21St. CloudJ22MinnesotJ28Minnesot	a-Duluthi a-Duluthi State* State* chorage chorage n* te Tech* Tech* Tech* Michiga State* State* ia-Dulutl ta-Dulutl	* W * W L U U W W W W U U h* L h* L	6-5 9-7 2-3 2-0 4-8 5-6 3-2 5-2 5-2 7-3 5-6 4-5 4-5 4-5 4-6 3-6	N3 N4 N10 N17 N18 N24 N25 D1 D2 D9 D10 D15 D16 D19 D20 J5 J6	Minnesota Minnesota St. Cloud S St. Cloud S Alaska Ancd Alaska Ancd Colorado C Colorado C Northern M Minnesota ^a Denver* Denver* Dartmoutt St. Cloud St St. Cloud St	-Duluth* -Duluth* itate* itate* horage* ollege* ollege* vichigan* vichigan* vichigan* itate* itate* itate* chorage*	L W W T L L L L W W L L W W W W	3-5 5-3 3-2 4-4 2-4 3-7 5-9 3-6 11-4 4-1 2-4 1-6 4-3 3-6 8-2 6-3 4-2 6-3
D20ColoradoJ2BowlingJ3NorthernJ9NorthernJ15WisconsiJ16WisconsiJ22ColoradoJ23ColoradoJ24MinnesoiJ55Denver*F6Denver*F12MinnesoiF13MinnesoiF19St. CloudF20St. CloudF20St. CloudF20St. CloudF20St. CloudF20St. CloudF20MichiganF27MichiganWCHA PLAYOF	College* Green Michigan* Michigan* Michigan* College* College* College* ta-Duluth* ta* ta* ta* State* State* State* State* Tech* Tech*	L W L L L W V L L L U U U U U U U U U U U U U U U U	1 2 2 2 2 2 2 2 2 2 2 2 2 2 2 2 2 2 2 2	-4 -5 OT -4 -5 -5 -5 -5 -5 -5 -5 -5 -5 -5	D4 D11 D12 J2 J3 J7 J8 J14 J15 J21 J22 J28 J29 F4 F5 F11 F12 F18 F19	Michigan T Minnesota Alaska-Fai Northern Alaska And Alaska And Alaska And Alaska And St. Cloud S St. Cloud S St. Cloud S Wisconsin Denver* Denver* Minnesota Minnesota Michigan	Fech* * irbanks irbanks Michig Michig Michig Michig Chorage tate* tate* tate* tate* tate* tate* tate* Tech* Tech* College*	5 an* an* * *	W L L L L W L L L T L L W L L T L W W	4-3 5-6 0-3 5-6 OT 3-5 3-2 2-3 1-2 2-4 5-5 OT 0-6 1-4 2-3 2-5 3-3 OT 2-7 4-3 3-2	N18MinnesotaN19MinnesotaN25St. CloudD2Alaska AnD3Alaska AnD4WisconsinD10WisconsinD10Ferris StaJ6MichiganJ13NorthermJ20St. CloudJ21St. CloudJ22MinnesotJ23MinnesotJ24MinnesotJ25St. CloudJ26St. CloudJ27MinnesotJ28MinnesotF3Wisconsin	a-Duluthi a-Duluthi State* State* chorage chorage n* te Tech* Tech* Tech* Michiga State* State* ia-Dulutl ta-Dulutl	* W * W L U W W W W U U h* L L h* L	6-5 9-7 2-3 4-8 5-6 3-2 5-2 8-6 5-2 7-3 5-6 4-5 4-5 4-5 4-5 4-6 3-6 2-4	N3 N4 N10 N11 N17 N18 N24 N25 D1 D2 D9 D10 D15 D16 D19 D20 J5 J6 J12	Minnesota Minnesota St. Cloud S St. Cloud S Alaska Ancl Colorado C Colorado C Northern M Minnesota ^a Denver* Denver* Denver* Dartmouth St. Cloud St St. Cloud St Alaska Ance	-Duluth* -Duluth* itate* itate* horage* ollege* ollege* vichigan* vichigan* vichigan* itate* itate* itate* chorage*	L W W T L L L L W W L L W W W W W	3-5 5-3 3-2 4-4 2-4 3-7 5-9 3-6 11-4 4-1 2-4 1-6 4-3 3-6 8-2 6-3 6-3 6-4
D20 Colorado J2 Bowling J3 Bowling J4 Northern J5 Wisconsi J15 Wisconsi J16 Wisconsi J22 Colorado J23 Colorado J24 Minneso F5 Denver* F6 Denver* F12 Minneso F13 Minneso F20 St. Cloud F20 St. Cloud F20 St. Cloud F20 Michigan F21 Michigan F22 Michigan F23 Michigan F24 Michigan F27 Michigan F24 Minnesot	College* Green Michigan* Michigan* Michigan* College* College* College* ta-Duluth* ta* ta* ta* State* State* State* State* Tech* Tech*	L U U U U U U U U U U U U U U U U U U U	1 2 2 2 2 2 2 2 2 2 2 2 2 2 2 2 2 2 2 2	-4 -5 OT -4 -5 -5 -5 -5 -5 -6 -7 -6 -7 -6 -7 -6 -7 -6 -7 -6 -7 -6 -7 -6 -7 -6 -7 -7 -7 -7 -7 -7 -7 -7 -7 -7	D4 D11 D12 J2 J3 J7 J8 J14 J15 J21 J22 J28 J29 F4 F5 F11 F12 F18 F19 F25	Michigan T Minnesota Minnesota Alaska-Fai Alaska-Fai Northern Alaska And Alaska And Alaska And Alaska And St. Cloud S St. Cloud S St. Cloud S St. Cloud S St. Cloud S St. Cloud S Misconsin Denver* Minnesota Michigan Colorado C Colorado C	Fech* * irbanks irbanks irbanks michig Michig Michig Chorage chorage chorage chorage chorage tate* * * * * * * Tech* College* College*	5 an* an* * *	W L L L W L L L T L L W L L T L WW L	4-3 5-6 0-3 5-6 OT 3-5 3-2 2-3 1-2 2-4 5-5 OT 0-6 1-4 5-4 2-3 2-5 3-3 OT 2-7 4-3 3-2 1-5	N18MinnesotaN19MinnesotaN25St. CloudD2Alaska AnD3Alaska AnD4WisconsinD10WisconsinD18Ferris StaJ6MichiganiJ13NorthermJ14NorthermJ20St. Cloud 3J21St. Cloud 3J22MinnesotJ23MinnesotJ24MinnesotJ25WisconsinF3Wisconsin	a-Duluthi a-Duluthi State* State* chorage chorage n* te Tech* Tech* Tech* Michiga State* State* ia-Dulutl ta-Dulutl	* W * W L W W W W W W U L m * L M H * L L L L	6-5 9-7 2-3 2-0 4-8 5-6 3-2 5-2 8-6 5-2 7-3 5-6 4-5 4-5 4-5 4-5 4-6 3-6 2-4 1 -5	N3 N4 N10 N11 N17 N18 N24 N25 D1 D2 D10 D15 D16 D19 D20 J5 J6 J12 J13	Minnesota Minnesota St. Cloud S Alaska Ancl Alaska Ancl Colorado C Northern M Minnesota ^A Denver* Dartmouth St. Cloud St St. Cloud St St. Cloud St Alaska Anc Alaska Anc Denver*	-Duluth* -Duluth* itate* itate* horage* ollege* ollege* vichigan* vichigan* vichigan* itate* itate* itate* chorage*	L ₩ ₩ T L L L L ₩ ₩ L L ₩ ₩ ₩ ₩ ₩ ₩ ₩	3-5 5-3 3-2 4-4 2-4 3-7 5-9 3-6 11-4 4-1 2-4 1-6 4-3 3-6 8-2 6-3 6-3 4-2 6-3 6-4 7-6
D20ColoradoJ2BowlingJ3NorthernJ9NorthernJ15WisconsiJ16WisconsiJ22ColoradoJ23ColoradoJ24MinnesoJ30MinnesoF1MinnesoF13MinnesoF14St. CloudF19St. CloudF20St. CloudF21MichiganF22MichiganF33MichiganF44HanyesoF34MinnesoF35MichiganF42MinnesotF34MinnesotF34MinnesotF35MinnesotF44Game	College* Green Michigan* Michigan* Michigan* Michigan* College* College* College* ta-Duluth* ta-Duluth* ta* State* State* State* Tech* Tech* Tech* Ta ta	L W L L L W W K L L U U U L L L L	1 1 2 2 2 2 2 2 2 2 2 2 2 2 2	-4 -5 OT 2-4 1-5 -3 -5 -5 -5 -5 -5 -5 -5 -5 -5 -5	D4 D11 D12 J3 J7 J7 J8 J14 J15 J21 J22 J28 J29 F4 F5 F11 F12 F18 F18 F18 F19 F25 F26 M4	Michigan T Minnesota Alaska-Fai Northern Alaska Ano Alaska Ano Alaska Ano St. Cloud S St. Cloud S Wisconsin Denver* Minnesota Michigan Colorado C Minnesota	Tech* * * irbanks Michig Michig Chorage chorage tate* * * * * * * * * * * * * * * * * * *	5 an* an* * * *	W L L L W L L L T L L W L L T L WW L T W	4-3 5-6 0-3 5-6 OT 3-5 3-2 2-3 1-2 2-4 5-5 OT 0-6 1-4 5-4 2-5 3-3 OT 2-7 4-3 3-2 1-5 5-5 OT 5-5 OT 5-3	N18MinnesotaN19MinnesotaN25St. CloudD26St. CloudD2Alaska AnD3Alaska AnD9WisconsiiD10WisconsiiD18Ferris StaD19Ferris StaJ6MichiganJ7MichiganJ13NorthernJ20St. Cloud 3J21St. Cloud 3J22MinnesotJ38MinnesotF30Denver*F10Denver*F11Denver*	a-Duluthi a-Duluthi State* State* State* chorage chorage chorage chorage te Tech* Tech* Tech* Tech* Michiga Michiga State* State* State* state* * *	* W * W L W W W W W W U L L W H * L L L U W W W W W W W W W W W W W	6-5 9-7 2-3 2-0 4-8 5-6 3-2 5-2 5-2 7-3 5-6 4-5 4-5 4-6 3-6 2-9 5-4 4-6 3-6 2-9 5-4 4-6 3-6 3-6 3-6 3-6 4-8 5-7 4-8 5-6 5-7 4-8 5-7 5-7 4-8 5-7 5-7 4-8 5-7 5-7 5-7 5-7 4-8 5-7 5-7 4-8 5-7 5-7 4-8 5-7 5-7 5-7 4-8 5-7 5-7 4-8 5-7 5-7 4-8 5-7 4-8 5-7 4-8 5-7 4-8 5-7 4-8 5-7 4-8 5-7 4-8 5-7 4-5 4-5 4-5 4-5 4-5 4-5 4-5 4-5 4-5 4-5 4-6 3-2 4-5 4-5 4-5 4-5 4-6 3-6 3-2 3 5-6 4-5 4-5 4-5 4-5 4-5 4-6 3-6 3-6 3-6 3-7 4-5 3-6 3-6 3-6 3-7 3 5-7 4-5 3-6 3-6 3-6 3-6 3-6 3-6 3-6 3-6 3-6 3-6 3-6 3-6 3-6 3-6 3-6 3-6 3-6 3-6 3-6 3-6 3-6 3-6 3-6 3-6 3-6 3-6 3-6 3-6 3-6 3-6 3-6 3-6 3-6 3-6 3-6 3-6 3-6 3-6 3-6 3-6 3-6 3-6 3-6 3-6 3-6 3-6 3-6 3-6 3-6 3-6 3-6 3-6 3-6 3-6 3-6 3-6 3-6 3-6 3-6 3-74 3-6 3-74 3-74 3-74 3445 3-74 445 3-74 445 3-74 4455 3-74 4455544455544455544455544445554444555444455544445554444555444455544444555444445544445454444544444454444454444454444444444444	N3 N4 N10 N11 N17 N18 N24 N25 D1 D2 D9 D10 D15 D16 D19 D20 J5 J6 J12 J13 J20 J21	Minnesota Minnesota St. Cloud S St. Cloud S Alaska Ancd Colorado C Colorado C Northern M Northern M Minnesota* Denver* Dartmouth St. Cloud St St. Cloud St Alaska Ancd Denver* Dartmouth St. Cloud St Alaska Ancd Denver* Denver* Denver* Denver* Denver* Denver* Denver* Denver* Denver*	-Duluth* -Duluth* itate* horage* horage* ollege*^ ollege*^ Wichigan* Wichigan* itichigan* tich	L W W T L L L L W W L L W W W W W L L	3-5 5-3 3-2 4-4 2-4 3-7 5-9 3-6 11-4 4-1 2-4 1-6 4-3 3-6 8-2 6-3 4-2 6-3 6-4 4-2 2-3 3-4
D20 Colorado J2 Bowling J3 Bowling J4 Northern J9 Northern J15 Wisconsi J12 Colorado J23 Colorado J24 Colorado J25 Minnesod J30 Minnesod J31 Minnesod J31 Minnesod F12 Minnesod F13 St. Cloud F20 St. Cloud F20 St. Cloud F20 Michigan F21 Minnesot F22 Michigan F20 St. Cloud F20 St. Cloud F20 Michigan F14 Minnesot M13 Minnesot *WCHA Game #US Hockey Hall	College* Green Michigan* Michigan* Michigan* Michigan* College* College* College* ta-Duluth* ta-Duluth* ta* State* State* State* Tech* Tech* Tech* Ta ta	L W L L L W W K L L U U U L L L L	1 1 2 2 2 2 2 2 2 2 2 2 2 2 2	-4 -5 OT 2-4 1-5 -3 -5 -5 -5 -5 -5 -5 -5 -5 -5 -5	D4 D11 D12 J3 J7 J3 J7 J2 J2 J2 J2 J2 J2 J2 J2 J2 S J2 J2 S F1 F1 F12 F18 F19 F25 F26 M4 M5	Michigan T Minnesota Minnesota Alaska-Fai Northern Alaska Ano Alaska Ano Alaska Ano St. Cloud S St. Cloud S Wisconsin Denver* Minnesota Michigan Colorado C Colorado C Minnesota Minnesota Minnesota	Tech* * * irbanks michag Michig Michig Chorage chorage chorage tate* * * * * * * * * * * * * * * * * * *	5 an* an* * * *	W L L L W L L L T L L W L L T L W W L T	4-3 5-6 0-3 5-6 OT 3-5 3-2 2-3 1-2 2-4 5-5 OT 0-6 1-4 5-4 2-3 2-5 3-3 OT 2-7 4-3 3-2 1-5 5-5 OT	N18MinnesotaN19MinnesotaN25St. CloudD2Alaska AnD3Alaska AnD9WisconsinD10WisconsinD11WisconsinJ18Ferris StaJ6MichiganJ7MichiganJ13NorthermJ20St. Cloud dJ21MinnesotF3WisconsinF4WisconsinF10Denver*F11Denver*	a-Duluthi a-Duluthi State* State* State* chorage chorage n* n* te te Tech* Tech* Michiga State* State* State* State* College*	* W * W L U W W W W W U L L W h* L L U W * W W W W W W W W W W W W W	6-5 9-7 2-3 2-0 4-8 5-6 3-2 5-2 8-6 5-2 7-3 5-6 4-5 4-5 4-5 4-5 4-6 3-6 2-4 1-5 1-4 3-1 5-3	N3 N4 N10 N11 N17 N18 N24 N25 D1 D2 D9 D10 D15 D16 D19 D20 J5 J6 J12 J12 J12 J20 J21 J20 J21 J26	Minnesota Minnesota St. Cloud S St. Cloud S Alaska Anci Colorado C Northern M Northern M Minnesota* Denver* Denver* Dartmouth St. Cloud St St. Cloud St Alaska Anci Denver* Denver* Denver* Minnesota*	-Duluth* -Duluth* itate* horage* horage* ollege*^ Vichigan* Vichigan* ichigan* text horage* horage* block horage* h	L W W T L L L L W W L L W L W W W W W L L L	3-5 5-3 3-2 4-4 2-4 3-7 5-9 3-6 11-4 4-1 2-4 1-6 4-3 3-6 4-2 6-3 6-4 7-6 2-3 3-4 1-3
D20ColoradoJ2BowlingJ3NorthernJ9NorthernJ15WisconsiJ16WisconsiJ22ColoradoJ23ColoradoJ24MinnesoJ30MinnesoF1MinnesoF13MinnesoF14St. CloudF19St. CloudF20St. CloudF21MichiganF22MichiganF33MichiganF44HanyesoF34MinnesoF35MichiganF42MinnesotF34MinnesotF34MinnesotF35MinnesotF44Game	College* Green Michigan* Michigan* Michigan* Michigan* College* College* ta-Duluth* ta-Duluth* ta* State* State* State* Tech* Tech* Tech* Ta ta	L W L L L W W K L L U U U L L L L	1 1 2 2 2 2 2 2 2 2 2 2 2 2 2	-4 -5 OT 2-4 1-5 -3 -5 -5 -5 -5 -5 -5 -5 -5 -5 -5	D4 D11 D12 J3 J7 J3 J7 J2 J2 J2 J2 J2 J2 J2 J2 J2 F4 F5 F11 F12 F18 F19 F25 F26 M4 M5 WCH.	Michigan T Minnesota Alaska-Fai Northern Alaska And Alaska And Alaska And St. Cloud S St. Cloud S St. Cloud S Wisconsin Denver* Minnesota Minnesota Michigan Colorado C Colorado C Minnesota Minnesota Alaska And St. Cloud S St. Cloud S St. Cloud S St. Cloud S St. Cloud S St. Cloud S Misconsin Denver* Minnesota Michigan Colorado C Minnesota A PLAYOFF	Tech* * * irbanks michag Michig Michig Chorage chorage chorage tate* * * * * * * * * * * * * * * * * * *	5 an* an* * * *	W L L L L W L L L T L L W L L T L W W L T W L	4-3 5-6 0-3 5-6 OT 3-5 3-2 2-3 1-2 2-4 5-5 OT 0-6 1-4 5-4 2-3 2-7 4-3 3-2 2-7 4-3 3-2 1-5 5-5 OT 5-3 3-5 3-5 3-5 3-5 3-5 3-5 3-5	N18MinnesotaN19MinnesotaN25St. CloudD2Alaska AnD3Alaska AnD9WisconsinD10WisconsinD11WisconsinD13Ferris StaJ6MichiganJ7MichiganJ13NorthermJ14NorthermJ20St. CloudJ21St. CloudJ22MinnesotF3WisconsinF4WisconsinF10Denver*F11Denver*F13ColoradoF18Colorado	a-Duluthi a-Duluthi State* State* State* chorage chorage n* te Tech* Tech* Michiga State* State* State* State* State* College College	* W * W L W W W W W W U L L U W H * L L W W W L L W W W W W W W W W W W W W	6-5 9-7 2-3 2-0 4-8 5-6 3-2 5-2 5-2 5-6 4-5 4-5 4-6 3-6 2-4 4-6 3-6 2-4 1 -5 1-4 3-1 5-3 2-3	N3 N4 N10 N11 N17 N18 N24 N25 D1 D2 D9 D10 D15 D16 D19 D10 D15 J6 J12 J20 J21 J20 J21 J22 J21 J22	Minnesota Minnesota St. Cloud S St. Cloud S St. Cloud S Alaska Anci Colorado C Colorado C Northern M Minnesota ^a Denver* Denver* Dartmoutti St. Cloud St Alaska Anci Alaska Anci Alaska Anci Denver* Denver* Dartmoutti St. Cloud St Minnesota ^a Denver* Minnesota Minnesota Denver* Denver* Denver* Denver* Denver*	-Duluth* -Duluth* itate* itate* horage* horage* ollege* vichigan* vichigan* vichigan* itate* itate* itate* itate* chorage* -Duluth* -Duluth*	L W W T L L L L W W L L W W W W W L L L L L L L L L L L L L L L	3-5 5-3 3-2 4-4 2-4 3-7 5-9 3-6 11-4 4-1 2-4 1-6 4-3 3-6 8-2 6-3 6-3 6-3 6-4 7-6 2-3 3-4 1-3 2-3
D20ColoradoJ2BowlingJ3NorthernJ9NorthernJ15WisconsiJ16WisconsiJ22ColoradoJ23ColoradoJ24ColoradoJ30MinnesotF5Denver*F6Denver*F12MinnesotF13MinnesotF20St. CloudF20St. CloudF20St. CloudF20MichiganF27MichiganWCHA FLAVOFM13Minnesot*WCHA Game# US Hockey HallEveleth, Minn.)	College* Green Michigan* Michigan* Michigan* College* College* College* College* ta-Duluth* ta* ta-Duluth* ta* ta* State* State* State* State* Tech* FS ta Tech* Tech* Tech*	L W L L L W * U L L L L L L L L	1 2 2 2 2 2 2 2 2 2 2 2 2 2 2 2 2 2 2 2	-4 -5 OT -4 -5 -5 -5 -5 -5 -5 -5 -6 -7 -6 -7 -6 -7 -6 -7 -6 -7 -6 -7 -6 -7 -6 -7 -7 -5 -5 -5 -5 -5 -5 -5 -5 -5 -5	D4 D11 D12 J2 J3 J7 J8 J14 J15 J21 J22 J28 J29 F4 F5 F11 F12 F18 F19 F25 F26 M4 M5 WCH. M11	Michigan T Minnesota Alaska-Fai Northern Alaska And Alaska And Alaska And Alaska And Alaska And St. Cloud S St. Cloud S Wisconsin Denver* Denver* Minnesota Michigan Colorado C Colorado C Minnesota Minnesota Minnesota Minnesota Minnesota Minnesota Minnesota Minnesota Minnesota Minnesota Minnesota Minnesota Minnesota Minnesota	Tech* * * irbanks michag Michig Michig Chorage chorage chorage tate* * * * * * * * * * * * * * * * * * *	5 an* an* * * *	W L L L L W L L L T L L W L L L T L W W L T W L L L	4-3 5-6 0-3 5-6 OT 3-5 3-2 2-3 1-2 2-4 5-5 OT 0-6 1-4 5-4 2-3 2-7 4-3 3-2 1-5 5-5 OT 5-3 3-5 1-6	N18MinnesotaN19MinnesotaN25St. CloudD2Alaska AnD3Alaska AnD9WisconsinD10WisconsinD11WisconsinD13Ferris StaJ6MichiganJ7MichiganJ13NorthernJ20St. CloudJ21St. CloudJ22St. CloudJ23MinnesotF3WisconsinF4WisconsinF10Denver*F11Denver*F12ColoradoF24Minnesot	a-Duluthi a-Duluthi State* State* State* chorage chorage n* te Tech* Tech* Tech* Michiga State* State* state* state* state* college a*	* W * W L W W W W W W W W U L U L W W L L U L W W H h* L L U U L W W W W W W W W W W W W W	6-5 9-7 2-3 2-0 4-8 5-6 3-2 5-2 8-6 5-2 7-3 5-6 4-5 4-5 4-5 4-5 4-6 3-6 2-4 1-5 1-4 3-1 5-3 2-3 3-3	N3 N4 N10 N17 N17 N18 N24 N25 D1 D2 D9 D10 D15 D16 D19 D20 J5 J6 J12 J13 J20 J21 J21 J26 J27 F2	Minnesota Minnesota St. Cloud S Alaska Anci Alaska Anci Colorado C Colorado C Northern M Minnesota ^a Denver* Denver* Dartmouth St. Cloud St Alaska Anci Dataska Anci Denver* Minnesota Minnesota Minnesota Minnesota Minnesota Minnesota Minnesota	-Duluth* -Duluth* itate* itate* ihorage* horage* ollege* ollege* vichigan* vich	L W W T L L L L W W L L L W W W W W W L L L L W	3-5 5-3 3-2 4-4 2-4 3-7 5-9 3-6 11-4 4-1 2-4 1-6 4-3 3-6 8-2 6-3 6-3 6-3 6-3 6-4 7-6 2-3 3-4 1-3 2-3 8-2
D20ColoradoJ2BowlingJ3NorthernJ9NorthernJ15WisconsiJ16WisconsiJ22ColoradoJ23ColoradoJ24ColoradoJ25Denver*F6Denver*F13MinnescoF14MinnescoF15St. CloudF20St. CloudF20St. CloudF20St. CloudF21MichiganF27MichiganWCHA PAYOFM12Minnesot*WCHA Game#US Hockey HallEveleth, Minn.)1992-93 Stats	College* Green Michigan* Michigan* Michigan* Michigan* College* Co	L W L L L W * U L L L L L L L L	1 1 2 2 2 2 2 2 2 2 2 2 2 2 2 2 2 2 2 2	-4 -5 OT -4 -5 -5 -5 -5 -6 -7 -6 -7 -6 -7 -6 -7 -6 -7 -6 -7 -6 -7 -6 -7 -7 -6 -7 -7 -6 -7 -7 -7 -7 -7 -7 -7 -7 -7 -7	D4 D11 D12 J2 J3 J7 J8 J14 J15 J21 J22 J28 J29 F4 F5 F11 F12 F18 F18 F19 F25 F26 M4 M5 WCH. M11 M12	Michigan T Minnesota Alaska-Fai Northern Northern Alaska And Alaska And Alaska And Alaska And St. Cloud S St. Cloud S St. Cloud S Wisconsin Denver* Denver* Minnesota Michigan Colorado C Colorado C Minnesota Minnesota Minnesota Minnesota Minnesota Minnesota Minnesota Minnesota Minnesota Minnesota Minnesota Minnesota	Tech* * * irbanks michag Michig Michig Chorage chorage chorage tate* * * * * * * * * * * * * * * * * * *	5 an* an* * * *	W L L L L W L L L T L L W L L T L W W L T W L	4-3 5-6 0-3 5-6 OT 3-5 3-2 2-3 1-2 2-4 5-5 OT 0-6 1-4 5-4 2-3 2-7 4-3 3-2 2-7 4-3 3-2 1-5 5-5 OT 5-3 3-5 3-5 3-5 3-5 3-5 3-5 3-5	N18MinnesotaN19MinnesotaN25St. CloudN26St. CloudD2Alaska AnD9WisconsinD10WisconsinD11WisconsinD13Ferris StaJ6MichiganiJ13NorthernJ14NorthernJ20St. Cloud 3J21St. Cloud 3J22MinnesotJ33NorthernJ44NorthernJ25St. Cloud 3J26MisconsinF3WisconsinF4WisconsinF10Denver*F11ColoradoF32MinnesotF34KisconsinF15ColoradoF24MinnesotF25Minnesot	a-Duluthi a-Duluthi State* State* chorage chorage n* n* te Tech* Tech* Tech* Michiga State* State* state* state* state* State* College* College* a*	* W * W L W W W W W W W W W W W U L U L U U L W W H * L L W W W W W W W W W W W W W	6-5 9-7 2-3 2-0 4-8 5-6 3-2 5-2 8-6 5-2 7-3 5-6 4-5 4-5 4-5 4-5 4-5 4-6 3-6 2-4 1-5 1-4 3-1 5-3 2-3 3-3 5-5	N3 N4 N10 N17 N18 N24 N25 D10 D15 D16 D19 D20 J5 J6 J12 J13 J20 J21 J22 J21 J22 F2 F3	Minnesota Minnesota St. Cloud S St. Cloud S Alaska Ancd Colorado C Colorado C Northern M Minnesota ^a Denver* Dartmouth Dartmouth St. Cloud St St. Cloud St St. Cloud St Alaska Anc Denver* Denver* Denver* Minnesota Minnesota Minnesota Minnesota Minnesota	-Duluth* -Duluth* itate* itate* ihorage* horage* ollege* ollege* vichigan* vich	L W W T L L L L W W L L W W W W W L L L L L L L L L L L L L L L	3-5 5-3 3-2 4-4 2-4 3-7 5-9 3-6 11-4 4-1 2-4 1-6 4-3 3-6 4-2 6-3 6-4 7-6 2-3 3-4 1-3 2-3 3-4 1-3 2-3 8-2 7-5
D20ColoradoJ2BowlingJ3NorthernJ9NorthernJ15WisconsiJ16WisconsiJ22ColoradoJ23ColoradoJ24MinnesoJ30MinnesoF1Denver*F12MinnesoF13MinnesoF19St. CloudF20St. CloudF21MichiganF27MichiganF27MichiganF28HichiganF29MisnesotMUCHA FAVOFM12Minnesot#WCHA Game#US Hockey HallEveleth, Minn.)StatsGreg Johnson	College* Green Michigan* Michigan* Michigan* Michigan* College* College* College* College* ta-Duluth* ta-Duluth* ta* State* State* State* State* Tech*	L W L L W W L L L W L L L U W L L L L L	1 2 2 2 2 2 2 2 2 2 2 2 2 2 2 2 2 2 2 2	-4 -5 OT 2-4 1-5 -3 -5 -5 -5 -5 -5 -5 -5 -5 -6 OT -6 -2 -5 -1 -4 2-5 5-1 -4 2-5 5-1 -4 2-5 5-1 -1 -5 -1 -5 -7 -7 -7 -7 -7 -7 -7 -7 -7 -7	D4 D11 D12 J2 J3 J7 J8 J14 J15 J21 J22 J28 J29 F4 F5 F11 F12 F18 F19 F25 F26 M4 M5 WCH M11 M12 **WCH	Michigan T Minnesota Alaska-Fai Northern Alaska-Fai Northern Alaska Ano Alaska Ano Alaska Ano St. Cloud S St. Cloud S Wisconsin Denver* Minnesota Michigan Colorado C Colorado C Minnesota Minnesota Minnesota Minnesota Minnesota Minnesota A PLAYOFF Wisconsin Wisconsin HA Game	Tech* * * irbanks Michig Michig Chorage chorage tate* tate* * * * * * * * * * * * * * * * * * *	5 an* an* * * *	W L L L L W L L L T L L W L L T L W W L T W L L L L	4-3 5-6 0-3 5-6 OT 3-5 3-2 2-3 1-2 2-4 5-5 OT 0-6 1-4 5-4 2-5 3-3 0-6 1-4 5-4 2-5 3-3 0-7 4-3 3-2 1-5 5-5 OT 5-5 OT 5-5 OT 5-5 OT 1-5 5-5 OT 1-6 2-4 2-4 2-5 3-5 3-5 1-5 2-5 1-6 2-4 2-4 2-5 3-5 1-6 2-4 2-4 2-4 2-5 3-5 1-5 5-5 OT 1-6 2-4 2-4 2-4 2-5 3-5 1-6 2-4 2-4 2-4 2-4 2-5 3-5 1-6 2-4 2-4 2-4 2-4 2-4 2-4 2-4 2-4	 N18 Minnesota N19 Minnesota N19 Minnesota N26 St. Cloud D2 Alaska An D3 Alaska An D9 Wisconsii D18 Ferris Sta D19 Ferris Sta D19 Michigan J13 Northern J13 Northern J20 St. Cloud St. J21 St. Cloud St. J22 Minnesota F3 Wisconsin F4 Wisconsin F10 Denver* F11 Denver* F17 Colorado F24 Minnesota F25 Minnesota F25 Minnesota F33 Colorado F24 Minnesota F25 Minnesota F34 Alaska An 	a-Duluthi a-Duluthi State* State* State* chorage chorage chorage chorage te Tech* Tech* Tech* Tech* Michiga Michiga State* State* State* State* State* College College a* a*	* W * W L W W W W W W W W W W U L L W W L L L U W W L L L U W W W W W U L L W W W W W W H H H H H H H H H H H H H	6-5 9-7 2-3 2-0 4-8 5-6 3-2 5-2 7-3 5-6 4-5 4-5 4-6 3-6 2-9 5-4 4-6 3-6 2-9 5-4 4-6 3-6 3-7 3-7 3-1 5-5 4-8 5-5 4-3	N3 N4 N10 N17 N17 N18 N24 N25 D1 D2 D9 D10 D15 D16 D19 D20 J5 J6 J12 J13 J20 J21 J20 J21 J22 F3 F3 F9	Minnesota Minnesota St. Cloud S St. Cloud S Alaska Ancd Colorado C Colorado C Northern M Minnesota ^a Denver* Dartmouth St. Cloud St Alaska Ancd Colorado C Northern M Minnesota Minnesota Minnesota Minnesota Minnesota Minnesota Minnesota Minnesota Minnesota Minnesota Minnesota	-Duluth* -Duluth* itate* itate* ihorage* horage* ollege* ollege* vichigan* vich	L W W T L L L L W W L L L W W W W W W L L L L W	3-5 5-3 3-2 4-4 2-4 3-7 5-9 3-6 11-4 4-1 2-4 1-6 4-3 3-6 4-2 6-3 6-4 4-2 6-3 6-4 7-6 2-3 3-4 1-3 2-3 8-2 7-5 3-6 3-6 3-6 3-6 3-7 5-9 3-6 4-1 2-4 3-7 5-9 3-6 4-1 2-4 3-7 5-9 3-6 4-1 2-4 3-6 4-1 2-4 3-6 4-1 2-4 3-6 3-6 4-1 2-4 3-6 3-6 4-1 2-4 3-6 3-6 3-6 3-6 3-6 3-6 3-7 5-9 3-6 3-6 3-6 3-6 3-6 3-7 5-9 3-6 3-6 3-6 3-6 3-7 5-9 3-6 3-6 3-6 3-6 3-7 5-9 3-6 3-6 3-6 3-6 3-7 5-9 3-6 4-1 2-3 3-4 3-4 3-6 3-7 5-9 3-6 4-2 3-4 3-4 3-6 3-6 3-7 5-9 3-4 3-4 3-7 5-9 3-4 3-4 3-7 5-9 3-4 3-4 3-7 5-9 3-4 3-7 5-9 3-4 3-7 5-7 3-6 3-7 5-7 5-7 3-7 5-7 5-7 5-7 5-7 5-7 5-7 5-7 5
D20ColoradoJ2BowlingJ3NorthernJ9NorthernJ15WisconsiJ12ColoradoJ23ColoradoJ24MinnesoJ30MinnesoJ30MinnesoF12MinnesoF13MinnesoF14MinnesoF15St. CloudF19St. CloudF20St. CloudF21MinnesoF31MinnesoF42MichiganF42MichiganF42MinnesotF44MinnesotF44Stockey HallEveleth, Minn.)T992-93 StatsGreg JohnsonKevin McKinnor	College* Green Michigan* Michigan* Michigan* in* College*	L W L L L L L L L L U W L L L L L L L L	1 2 2 2 2 2 2 2 2 2 2 2 2 2 2 2 2 2 2 2	-4 -5 OT 2-4 1-5 -3 -5 -5 -5 -5 -5 -5 -5 -5 -5 -5	D4 D11 D12 J2 J3 J7 J8 J14 J15 J21 J22 J28 J29 F4 F5 F11 F12 F18 F19 F25 F26 M4 M5 WCH M11 M12 * <i>WCH</i>	Michigan T Minnesota Alaska-Fai Northern Northern Alaska And Alaska And Alaska And Alaska And St. Cloud S St. Cloud S St. Cloud S Wisconsin Denver* Denver* Minnesota Michigan Colorado C Colorado C Minnesota Minnesota Minnesota Minnesota Minnesota Minnesota Minnesota Minnesota Minnesota Minnesota Minnesota Minnesota	Tech* * * irbanks Michig Michig Chorage chorage tate* tate* * * * * * * * * * * * * * * * * * *	5 an* an* * * *	W L L L L W L L L T L L W L L T L W W L T W L L L L	4-3 5-6 0-3 5-6 OT 3-5 3-2 2-3 1-2 2-4 5-5 OT 0-6 1-4 5-4 2-5 3-3 0-6 1-4 5-4 2-5 3-3 0-7 4-3 3-2 1-5 5-5 OT 5-5 OT 5-5 OT 5-5 OT 1-5 5-5 OT 1-6 2-4 2-4 2-5 3-5 3-5 1-5 2-5 1-6 2-4 2-4 2-5 3-5 1-6 2-4 2-4 2-4 2-5 3-5 1-5 5-5 OT 1-6 2-4 2-4 2-4 2-5 3-5 1-6 2-4 2-4 2-4 2-4 2-5 3-5 1-6 2-4 2-4 2-4 2-4 2-4 2-4 2-4 2-4	 N18 Minnesota N19 Minnesota N19 Minnesota N25 St. Cloud D2 Alaska An D9 Wisconsin D10 Wisconsin D10 Wisconsin D18 Ferris Sta D19 Ferris Sta J6 Michigan J7 Michigan J13 Northern J20 St. Cloud 5 J21 St. Cloud 5 J21 St. Cloud 5 J22 Minnesota F3 Wisconsin F4 Wisconsin F10 Denver* F17 Colorado F18 Colorado F24 Minnesota F25 Minnesota F33 Alaska Ar M4 Alaska Ar 	a-Duluthi a-Duluthi State* State* State* chorage chorage chorage n* n* te Tech* Tech* Michiga State* State* State* State* College a* a* chorage	* W * W L W W W W W W W W W W U L L W W L L L U W W L L L U W W W W W U L L W W W W W W H H H H H H H H H H H H H	6-5 9-7 2-3 2-0 4-8 5-6 3-2 5-2 8-6 5-2 7-3 5-6 4-5 4-5 4-5 4-5 4-5 4-6 3-6 2-4 1-5 1-4 3-1 5-3 2-3 3-3 5-5	N3 N4 N10 N17 N17 N18 N24 N25 D1 D2 D9 D10 D15 D16 D19 D20 J5 J6 J12 J13 J20 J21 J21 J22 J21 J22 F3 F9 F10	Minnesota Minnesota St. Cloud S St. Cloud S Alaska Anci Colorado C Northern M Northern M Minnesota ^a Denver* Dartmouth Dartmouth St. Cloud St St. Cloud St Alaska Anci Alaska Anci Denver* Minnesota Minnesota Minnesota Minnesota Minnesota Minnesota Minnesota	-Duluth* -Duluth* itate* horage* ollege*^ ollege*^ Vichigan* Vichigan* ichigan	L W W T L L L L W W L L W L W W W W W L L L L W W L L L W W L L L L W W L L L	3-5 5-3 3-2 4-4 2-4 3-7 5-9 3-6 11-4 4-1 2-4 1-6 4-3 3-6 4-2 6-3 6-4 7-6 2-3 3-4 1-3 2-3 8-2 7-5 3-6 2-3 3-6 2-3 3-7 3-6 2-3 3-7 2-3 3-6 2-3 3-7 3-6 2-3 3-7 3-7 3-7 3-7 3-7 3-7 3-7 3
D20ColoradoJ2BowlingJ3NorthernJ9NorthernJ15WisconsiJ16WisconsiJ22ColoradoJ23ColoradoJ24MinnesoJ30MinnesoF1Denver*F12MinnesoF13MinnesoF19St. CloudF20St. CloudF21MichiganF27MichiganF27MichiganF28HichiganF29MisnesotMUCHA FAVOFM12Minnesot#WCHA Game#US Hockey HallEveleth, Minn.)StatsGreg Johnson	College* Green Michigan* Michigan* Michigan* in* College*	L W L L L L L L L L U W L L L L L L L L	1 2 2 2 2 2 2 2 2 2 2 2 2 2 2 2 2 2 2 2	-4 -5 OT 2-4 1-5 -3 -5 -5 -5 -5 -5 -5 -5 -5 -6 OT -6 -2 -5 -1 -4 2-5 5-1 -4 2-5 5-1 -4 2-5 5-1 -1 -5 -1 -5 -7 -7 -7 -7 -7 -7 -7 -7 -7 -7	D4 D11 D12 J2 J3 J7 J8 J14 J15 J21 J22 J28 J29 F4 F5 F11 F12 F18 F19 F25 F26 M4 M5 WCH M11 M12 * <i>WCH</i>	Michigan T Minnesota Alaska-Fai Northern Alaska-Fai Northern Alaska Ano Alaska Ano Alaska Ano St. Cloud S St. Cloud S Wisconsin Denver* Minnesota Michigan Colorado C Colorado C Minnesota Minnesota Minnesota Minnesota Minnesota Minnesota A PLAYOFF Wisconsin Wisconsin HA Game	Tech* * * irbanks Michig Michig Chorage chorage tate* tate* * * * * * * * * * * * * * * * * * *	5 an* an* * * *	W L L L L W L L L T L L W L L T L W W L T W L L L L	4-3 5-6 0-3 5-6 OT 3-5 3-2 2-3 1-2 2-4 5-5 OT 0-6 1-4 5-4 2-5 3-3 0-6 1-4 5-4 2-5 3-3 0-7 4-3 3-2 1-5 5-5 OT 5-5 OT 5-5 OT 5-5 OT 1-5 5-5 OT 1-6 2-4 2-4 2-5 3-5 3-5 1-5 2-5 1-6 2-4 2-4 2-5 3-5 1-6 2-4 2-4 2-4 2-5 3-5 1-5 5-5 OT 1-6 2-4 2-4 2-4 2-5 3-5 1-6 2-4 2-4 2-4 2-4 2-5 3-5 1-6 2-4 2-4 2-4 2-4 2-4 2-4 2-4 2-4	 N18 Minnesota N19 Minnesota N19 Minnesota N26 St. Cloud D2 Alaska An D3 Alaska An D9 Wisconsii D18 Ferris Sta D19 Ferris Sta D19 Michigan J13 Northern J13 Northern J20 St. Cloud St. J21 St. Cloud St. J22 Minnesota F3 Wisconsin F4 Wisconsin F10 Denver* F11 Denver* F17 Colorado F24 Minnesota F25 Minnesota F25 Minnesota F33 Colorado F24 Minnesota F25 Minnesota F34 Alaska An 	a-Duluthi a-Duluthi State* State* State* chorage chorage chorage n* n* te Tech* Tech* Michiga State* State* State* State* College a* a* chorage	* W * W L W W W W W W W W W W U L L W W L L L U W W L L L U W W W W W U L L W W W W W W H H H H H H H H H H H H H	6-5 9-7 2-3 2-0 4-8 5-6 3-2 5-2 7-3 5-6 4-5 4-5 4-6 3-6 2-9 5-4 4-6 3-6 2-9 5-4 4-6 3-6 3-7 3-7 3-1 5-5 4-8 5-5 4-3	N3 N4 N10 N17 N17 N18 N24 N25 D1 D2 D9 D10 D15 D16 D19 D20 J5 J6 J12 J13 J20 J21 J20 J21 J22 F3 F3 F9	Minnesota Minnesota St. Cloud S St. Cloud S Alaska Ancd Colorado C Colorado C Northern M Minnesota ^a Denver* Dartmouth St. Cloud St Alaska Ancd Colorado C Northern M Minnesota Minnesota Minnesota Minnesota Minnesota Minnesota Minnesota Minnesota Minnesota Minnesota Minnesota	-Duluth* -Duluth* itate* horage* ollege*^ ollege*^ Vichigan* Vichigan* ichigan	L W W T L L L L W W L L L W W W W W W L L L L W	3-5 5-3 3-2 4-4 2-4 3-7 5-9 3-6 11-4 4-1 2-4 1-6 4-3 3-6 8-2 6-3 4-2 6-3 4-2 6-3 4-2 6-3 3-4 1-3 2-3 3-4 1-3 2-3 8-2 7-5 3-6 3-6 3-6 3-6 3-6 3-6 3-6 3-6
D20ColoradoJ2BowlingJ3NorthernJ9NorthernJ15WisconsiJ12ColoradoJ23ColoradoJ24MinnesoJ30MinnesoJ30MinnesoF12MinnesoF13MinnesoF14MinnesoF15St. CloudF19St. CloudF20St. CloudF21MinnesoF31MinnesoF42MichiganF42MichiganF42MinnesotF44MinnesotF44Stockey HallEveleth, Minn.)T992-93 StatsGreg JohnsonKevin McKinnor	College* Green Michigan* Michigan* Michigan* in* College*	L W L L L L L L L L U W L L L L L L L L	1 6 2 2 2 2 2 2 2 2 2 2 2 2 2	-4 -5 OT 2-4 1-5 -3 -5 -5 -5 -5 -5 -5 -5 -5 -5 -5	D4 D11 D12 J2 J3 J7 J8 J14 J15 J21 J22 J28 J29 F4 F5 F11 F12 F18 F19 F25 F26 M4 M5 WCH. M11 M12 A at C	Michigan T Minnesota Alaska-Fai Northern Alaska-Fai Northern Alaska Ano Alaska Ano Alaska Ano St. Cloud S St. Cloud S Wisconsin Denver* Minnesota Michigan Colorado C Colorado C Minnesota Minnesota Minnesota Minnesota Minnesota Minnesota A PLAYOFF Wisconsin Wisconsin HA Game	Fech* * irbanks michig Michig Chorage chorage chorage chate* itate* * * * * * * * * * * * * * * * * * *	5 an* an* * * *	W L L L L L L L L L L L L L L L L L L L	4-3 5-6 0-3 5-6 OT 3-5 3-2 2-3 1-2 2-4 5-5 OT 0-6 1-4 5-4 2-3 2-5 3-3 OT 2-7 4-3 3-2 1-5 5-5 OT 5-5 OT 5-5 OT 1-6 2-4 x-4 x-5 x-5 x-5 x-5 x-5 x-5 x-5 x-5	 N18 Minnesota N19 Minnesota N19 Minnesota N25 St. Cloud D2 Alaska An D9 Wisconsin D10 Wisconsin D10 Wisconsin D18 Ferris Sta D19 Ferris Sta J6 Michigan J7 Michigan J13 Northern J20 St. Cloud 5 J21 St. Cloud 5 J21 St. Cloud 5 J22 Minnesota F3 Wisconsin F4 Wisconsin F10 Denver* F17 Colorado F18 Colorado F24 Minnesota F25 Minnesota F33 Alaska Ar M4 Alaska Ar 	a-Duluthi a-Duluthi State* State* State* chorage chorage n* te te Tech* Michiga Michiga State* State* State* ta-Duluti a-Duluti * * College a* achorage tachorage FS	* W * W L W W W W W W W W W W U L L W W L L L U W W L L L U W W W W W U L L W W W W W W H H H H H H H H H H H H H	6-5 9-7 2-3 2-0 4-8 5-6 3-2 5-2 7-3 5-6 4-5 4-5 4-6 3-6 2-9 5-4 4-6 3-6 2-9 5-4 4-6 3-6 3-7 3-7 3-1 5-5 4-8 5-5 4-3	N3 N4 N10 N17 N17 N18 N24 N25 D1 D2 D9 D10 D15 D16 D19 D20 J5 J6 J12 J13 J20 J21 J21 J22 J21 J22 F3 F9 F10	Minnesota Minnesota St. Cloud S St. Cloud S Alaska Anci Colorado C Northern M Northern M Minnesota ^a Denver* Dartmouth Dartmouth St. Cloud St St. Cloud St Alaska Anci Alaska Anci Denver* Minnesota Minnesota Minnesota Minnesota Minnesota Minnesota Minnesota	-Duluth* -Duluth* itate* horage* horage* ollege*^ vlichigan* vichigan* vichigan* itate* cate* chorage* -Duluth* -Duluth* -Duluth* *	L W W T L L L L W W L L W L W W W W W L L L L W W L L L W W L L L L W W L L L	3-5 5-3 3-2 4-4 2-4 3-7 5-9 3-6 11-4 4-1 2-4 1-6 4-3 3-6 4-2 6-3 6-4 7-6 2-3 3-4 1-3 2-3 8-2 7-5 3-6 2-3 3-6 2-3 3-7 3-6 2-3 3-7 2-3 3-6 2-3 3-7 3-6 2-3 3-7 3-7 3-7 3-7 3-7 3-7 3-7 3
D20ColoradoJ2BowlingJ3NorthernJ9NorthernJ15WisconsiJ12ColoradoJ23ColoradoJ24ColoradoJ25MinnesoiJ6Denver*F6Denver*F12MinnesoiF13St. CloudF20St. CloudF21MinnesoiF12MinnesoiF13St. CloudF20St. CloudF21MinnesoiF32MichiganF44Agme#US Hockey HallEveleth, Minn.)StatsGreg JohnsonKevin McKinnorNick NaumenkoMarty Schriner	College* Green Michigan* Michigan* Michigan* Michigan* College* Co	L W L L L W W L L L W U L L L U W L L L U W L L L L	1 6 2 2 2 2 2 2 2 2 2 2 2 2 2	-4 -5 OT -4 -5 -5 -5 -5 -5 -5 -6 -7 -6 -5 -5 -7 -6 -7 -6 -7 -6 -7 -6 -7 -6 -7 -7 -6 -7 -7 -7 -7 -7 -7 -7 -7 -7 -7	D4 D11 D12 J2 J3 J7 J8 J14 J15 J21 J22 J28 J29 F4 F5 F11 F12 F18 F19 F25 F26 M4 M5 WCH. M11 M12 *WCH ^aC	Michigan T Minnesota Minnesota Alaska-Fai Northern Alaska And Alaska And Alaska And Alaska And St. Cloud S Wisconsin Denver* Denver* Minnesota Minnesota Michigan Colorado C Colorado C Minnesota Mi	Fech* * * irbanks michig Michig Michig Michig Diverse tate* tate* tate* tate* * * * * * * * * * * * * * * * * * *	s an* an* * * * th* th* th*	WLLL LLLTLLWLLTLLUTLL Addet & P	4-3 5-6 0-3 5-6 OT 3-5 3-2 2-3 1-2 2-4 5-5 OT 0-6 1-4 5-4 2-5 3-3 OT 2-7 4-3 3-2 1-5 5-5 OT 5-3 3-5 1-6 2-4 reaction (Constant) (Constant	N18MinnesotaN19MinnesotaN25St. CloudD2Alaska AnD3Alaska AnD9WisconsinD10WisconsinD11WisconsinD13Ferris StaJ6MichiganJ7MichiganJ13NorthernJ20St. CloudJ21St. CloudJ22MinnesotF3WisconsinF1Denver*F11Denver*F12ColoradoF24MinnesotF25MinnesotF24MinnesotF25MinnesotF3Alaska ArMCHAPLAYOFIMinSt. CloudSt. Cloud	a-Duluthi a-Duluthi State* State* State* chorage chorage n* te Tech* Tech* Michiga State* State* State* State* College a* a* chorage state State	* W * W L W W W W W W W W U L L W W W U L L U W W W W W W W W W W W W W	6-5 9-7 2-3 2-0 4-8 5-6 3-2 5-2 8-6 5-2 7-3 5-6 4-5 4-5 4-5 4-5 4-5 4-6 3-6 2-4 1-5 1-4 3-6 3-6 2-4 1-5 1-5 1-5 1-5 1-5 1-5 1-5 1-5 1-5 1-5 1-5 1-5 1-5 1-5 1-5 1-5 1-5 1-5 1-5 1-5 1-5 1-5 1-5 1-5 1-5 1-5 1-5 1-5 1-5 1-5 1-5 1-5 1-5 1-5 1-5 1-5 1-5 1-5 1-5 1-5 1-5 1-5 1-5 1-5 1-5 1-5 1-5 1-5 1-5 1-5 1-5 1-5 1-5 1-5 1-5 1-5 1-5 1-5 1-5 1-5 1-5 1-5 1-5 1-5 1-5 1-5 1-5 1-5 1-5 1-5 1-5 1-5 1-5 1-5 1-5 1-5 1-5 1-5 1-5 1-5 1-5 1-5 1-5 1-5 1-5 1-5 1-5 1-5 1-5 1-5 1-5 1-5 1-5 1-5 1-5 1-5 1-5 1-5 1-5 1-5 1-5 1-5 1-5 1-5 1-5 1-5 1-5 1-5 1-5 1-5 1-5 1-5 1-5 1-5 1-5 1-5 1-5 1-5 1-5 1-5 1-5 1-5 1-5 1-5 1-5 1-5 1-5 1-5 1-5 1-5 1-5 1-5 1-5 1-5 1-5 1-5 1-5 1-5 1-5 1-5 1-5 1-5 1-5 1-5 1-5 1-5 1-5 1-5 1-5 1-5 1-5 1-5 1-5 1-5 1-5 1-5 1-5 1-5 1-5 1-5 1-5 1-5 1-5 1-5 1-5 1-5 1-5 1-511-511-51111111111111	N3 N4 N10 N17 N17 N18 N24 N25 D1 D2 D9 D10 D15 D16 D19 D20 D15 J16 J12 J26 J21 J26 J27 F2 F3 F9 F10 F24 F25	Minnesota Minnesota St. Cloud S Alaska Anci Colorado C Colorado C Northern M Minnesota ^a Denver* Denver* Dartmouth St. Cloud St Alaska Anci Datrmouth St. Cloud St Alaska Anci Denver* Denver* Minnesota Minnesota Minnesota Minnesota Minnesota Minnesota Minnesota Minnesota Minnesota Minnesota Minnesota Minnesota Minnesota	-Duluth* -Duluth* itate* itate* horage* ollege* ollege* Vichigan* Vichigan* Vichigan* itate* chorage* chorage* Duluth* Duluth* * Fech* Fech*	L W W T L L L L W W L L W W W W W W L L L L W W L L L L W W L L L L W W L L L L V W W L L L	3-5 5-3 3-2 4-4 2-4 3-7 5-9 3-6 11-4 4-1 2-4 1-6 4-3 3-6 8-2 6-3 6-3 6-4 7-6 2-3 3-4 1-3 2-3 8-2 7-5 3-6 3-7 3-6 2-3 3-7 3-7 3-6 2-3 3-7 3-6 2-3 3-7 3-6 2-3 3-7 3-6 2-3 3-7 3-6 2-3 3-7 3-6 2-3 3-7 3-6 2-3 3-7 3-6 2-3 3-7 3-6 2-3 3-6 3-6 3-6 3-6 3-6 3-6 3-6 3
D20ColoradoJ2BowlingJ3NorthernJ9NorthernJ15WisconsiJ16WisconsiJ22ColoradoJ23ColoradoJ24ColoradoJ25Denver*F6Denver*F12MinnesoF13MinnesoF14MinnesoF15Denver*F16Denver*F17MinnesoF18K. CloudF20St. CloudF20St. CloudF21MinnesotWCHAPAVOFM12Minnesot*WCHA Game# US Hockey HallEveleth, Minn.)StatsGreg JohnsonKevin MCKinnorNick NaumenkodMarty SchrinerDarcy Mitani	College* Green Michigan* Michigan* Michigan* Michigan* in* College* College* College* College* ta-Duluth* ta-Duluth* ta* ta* ta* State* State* State* State* Tech* FS Sta ta ta U of Fame go GP G 34 19 n 38 20 o 38 10 36 8 34 15	L W L L L W W V L L L W L L U W L L L U W L L L N M L L N N L L N N L L N N N N N	1 2 2 2 2 2 2 2 2 2 2 2 2 2	-4 -5 OT 2-4 -5 -5 -6 -5 -5 -6 -7 -6 -7 -6 -7 -6 -7 -4 -6 -5 -7 -1 -4 -6 -5 -7 -7 -7 -7 -7 -7 -7 -7 -7 -7	D4 D11 D12 J2 J3 J7 J8 J14 J15 J21 J22 J28 J29 F4 F5 F11 F12 F18 F19 F25 F26 M4 M5 WCH. M11 M12 *WCC ^at C 1993 Lando	Michigan T Minnesota Minnesota Alaska-Fai Northern Alaska And Alaska And Alaska And Alaska And Alaska And St. Cloud S St. Cloud S Wisconsin Denver* Denver* Minnesota Michigan Colorado C Colorado C Minnesota	rech* * * irbanks michig Michi	s an* an* * * * th* th* th* do. (Co	W L L L L L L L L L L L L L L L L L L L	4-3 5-6 0-3 5-6 OT 3-5 3-2 2-3 1-2 2-4 5-5 OT 0-6 1-4 5-4 2-3 2-7 4-3 3-2 1-5 5-5 OT 5-3 3-5 1-6 2-4 reterena) P/M 60/147	N18MinnesotaN19MinnesotaN25St. CloudD2Alaska AnD3Alaska AnD9WisconsinD10WisconsinD11WisconsinD12Ferris StaJ6MichiganJ7MichiganJ13NorthernJ20St. CloudJ21St. CloudJ22St. CloudJ23WisconsinF1Denver*F11Denver*F12ColoradoF24MinnesotaF25MinnesotaF24MinnesotaF25MinnesotaF24Alaska ArM4Alaska ArM4Alaska ArM4Nataska ArM10St. CloudM11St. Cloud	a-Duluthi a-Duluthi State* State* State* chorage chorage n* te te Tech* Tech* Michiga State* State* State* sta-Dulutl a-Dulutl * * College State State State State State State State State State State	* W * W L W W W W W W W W W W U L U U L U U L U U L U U L U U U L U U U U U U U U U U U U U	6-5 9-7 2-3 2-0 4-8 5-6 3-2 5-2 8-6 5-2 7-3 5-6 4-5 4-5 4-5 2-9 5-4 4-6 3-6 2-4 1-5 1-4 3-1 5-3 2-3 3-3 5-5 4-3 6-4	N3 N4 N10 N17 N17 N18 N24 N25 D1 D2 D9 D10 D15 D16 D19 D20 D15 J16 J12 J13 J20 J21 J26 J27 F2 F3 F9 F10 F24 F25 WCH	Minnesota Minnesota St. Cloud S Alaska Ancl Alaska Ancl Colorado C Colorado C Northern M Minnesota ^a Denver* Dartmouth Dartmouth Dartmouth St. Cloud St Alaska Anc Denver* Denver* Minnesota	-Duluth* -Duluth* itate* ihorage* horage* ollege* ollege* vichigan* v	L W W T L L L L W W L L L L W W L L L L W W L L L L W W L L L L W W L L L L W W L L L L W W L L L L W W L L L W W L L L L W W L W W W W W W W W W W W W W W W W	3-5 5-3 3-2 4-4 2-4 3-7 5-9 3-6 11-4 4-1 2-4 1-6 4-3 3-6 4-2 6-3 4-2 6-3 4-2 6-3 2-3 3-4 1-3 2-3 3-4 1-3 8-2 7-5 3-6 2-3 3-4 7-5 3-6 2-3 3-4 7-5 3-6 2-3 3-7 5-9 3-6 2-3 3-7 5-9 3-6 2-3 3-6 2-3 3-7 5-9 3-6 2-3 3-6 2-3 3-6 7-5 3-6 2-3 3-6 2-3 3-6 7-5 3-6 2-3 3-6 2-3 3-6 7-5 3-6 2-3 3-4 1-5 2-3 3-4 1-5 2-3 3-6 2-3 3-4 1-5 2-3 3-4 1-5 2-3 3-4 1-5 2-3 3-4 1-5 2-3 3-4 1-5 2-3 3-4 1-5 2-3 3-6 2-3 3-4 1-5 3-6 3-7 5-5 3-6 3-7 5-5 3-6 3-7 5-5 3-6 3-7 5-5 3-6 3-7 5-5 3-6 3-7 5-5 3-7 5-5 3-7 5-5 3-7 5-5 3-7 5-5 3-7 5-5 3-7 5-5 3-7 5-5 3-7 5-5 3-7 5-5 3-7 5-5 3-7 5-5 3-7 5-5 3-7 5-5 3-7 5-5 3-7 5-5 3-7 5-5 3-7 5-5 5-5 5-5 5-5 5-5 5-5 5-5 5
D20ColoradoJ2BowlingJ3NorthernJ9NorthernJ15WisconsiJ16WisconsiJ22ColoradoJ23ColoradoJ24ColoradoJ25Denver*F6Denver*F12MinnesoiF13MinnesoiF14MinnesoiF15Denver*F16Denver*F17MinnesoiF18St. CloudF20St. CloudF21MichiganF27MichiganF27MichiganF27MichiganF27MichiganF27StatsGreg JohnsonKevin McKinnorNarty SchrinerDarcy MitaniBrad Bombardir	College* Green Michigan* Michigan* Michigan* Michigan* College* College* College* College* ta-Duluth* ta* ta-Duluth* ta* State* State* State* Tech* Te	L W L L L W W L L L W L L W L L W L L W L L W L L N W L L 1 0 15	1 6 2 2 2 2 2 2 2 2 2 2 2 2 2	-4 -5 OT 2-4 -5 -5 -5 -5 -5 -6 -7 -6 -7 -6 -7 -6 -7 -7 -6 -7 -7 -7 -7 -7 -7 -7 -7 -7 -7	D4 D11 D12 J2 J3 J7 J8 J14 J15 J21 J22 J28 J29 F4 F5 F11 F12 F18 F19 F25 F26 M4 M5 WCH Auto 1993 Lande Marty	Michigan T Minnesota Minnesota Alaska-Fai Northern Alaska Ano Alaska Ano Alaska Ano St. Cloud S St. Cloud S Wisconsin Denver* Minnesota Michigan Colorado C Colorado C Colorado C Minnesota Minnesota Minnesota Minnesota Golorado Spril -94 Stats on Wilson y Schriner	rech* * * irbanks Michig Michig Chorage chorage chorage tate* * * * * * * * * * * * * * * * * * *	s an* an* * * th* th* do. (Co G 1 8 1. 1 2.	W L L L L L L L L L L L L L L L L L L L	4-3 5-6 0-3 5-6 OT 3-5 3-2 2-3 1-2 2-4 5-5 OT 0-6 1-4 5-4 2-5 3-3 3-3 3-3 3-3 3-3 3-5 1-5 5-5 OT 5-3 3-5 1-5 5-5 OT 5-3 3-5 1-5 5-5 OT 5-3 3-5 0-6 2-4 2-4 2-5 3-5 0-7 2-7 4-3 3-5 0-7 2-7 4-3 3-5 0-7 2-7 4-3 3-5 0-7 1-2 2-5 0-7 1-2 2-4 2-5 0-7 1-4 2-5 0-7 1-4 2-5 0-7 1-5 1-5 0-7 1-5 1-5 0-7 1-5 1-5 0-7 1-5 1-5 0-7 1-5 1-5 0-7 1-5 1-5 0-7 1-5 1-5 1-5 1-5 1-5 1-5 1-5 1-5	 N18 Minnesota N19 Minnesota N19 Minnesota N19 St. Cloud D2 Alaska An D3 Alaska An D9 Wisconsii D18 Ferris Sta D19 Ferris Sta J6 Michigan J7 Michigan J13 Northern J13 Northern J20 St. Cloud J21 St. Cloud J22 Minnesota F3 Wisconsin F4 Wisconsin F10 Denver* F11 Denver* F17 Colorado F24 Minnesota F25 Minnesota F34 Alaska An M4 Alaska An M41 St. Cloud St. Cloud	a-Duluthi a-Duluthi State* State* State* chorage chorage n* te te Tech* Tech* Michiga State* State* State* sta-Dulutl a-Dulutl * * College State State State State State State State State State State	* W * W L W W W W W W W W U L L W W W U L L U W W W W W W W W W W W W W	6-5 9-7 2-3 2-0 4-8 5-6 3-2 5-2 8-6 5-2 7-3 5-6 4-5 4-5 4-5 4-5 4-5 4-6 3-6 2-4 1-5 1-4 3-6 3-6 2-4 1-5 1-5 1-5 1-5 1-5 1-5 1-5 1-5 1-5 1-5 1-5 1-5 1-5 1-5 1-5 1-5 1-5 1-5 1-5 1-5 1-5 1-5 1-5 1-5 1-5 1-5 1-5 1-5 1-5 1-5 1-5 1-5 1-5 1-5 1-5 1-5 1-5 1-5 1-5 1-5 1-5 1-5 1-5 1-5 1-5 1-5 1-5 1-5 1-5 1-5 1-5 1-5 1-5 1-5 1-5 1-5 1-5 1-5 1-5 1-5 1-5 1-5 1-5 1-5 1-5 1-5 1-5 1-5 1-5 1-5 1-5 1-5 1-5 1-5 1-5 1-5 1-5 1-5 1-5 1-5 1-5 1-5 1-5 1-5 1-5 1-5 1-5 1-5 1-5 1-5 1-5 1-5 1-5 1-5 1-5 1-5 1-5 1-5 1-5 1-5 1-5 1-5 1-5 1-5 1-5 1-5 1-5 1-5 1-5 1-5 1-5 1-5 1-5 1-5 1-5 1-5 1-5 1-5 1-5 1-5 1-5 1-5 1-5 1-5 1-5 1-5 1-5 1-5 1-5 1-5 1-5 1-5 1-5 1-5 1-5 1-5 1-5 1-5 1-5 1-5 1-5 1-5 1-5 1-5 1-5 1-5 1-5 1-5 1-5 1-5 1-5 1-5 1-5 1-5 1-5 1-5 1-5 1-5 1-5 1-5 1-5 1-5 1-5 1-5 1-5 1-5 1-5 1-511-511-51111111111111	N3 N4 N10 N17 N18 N24 N25 D1 D2 D9 D10 D15 D16 D19 D20 J5 J6 J12 J13 J20 J21 J20 J21 J22 F3 F3 F9 F10 F24 F24 F24 F44 F25 F44 F44 F45 F44 F45 F44 F45 F44 F45 F44 F45 F44 F45 F47 F47 F47 F47 F47 F47 F47 F47 F47 F47	Minnesota Minnesota St. Cloud S Alaska Ancd Colorado C Colorado C Northern M Morthern M Minnesota* Denver* Dartmouth St. Cloud St Alaska Ancd Danver* Dartmouth St. Cloud St Alaska Ancd Danver* Dartmouth St. Cloud St Alaska Ancd Denver* Dartmouth St. Cloud St Alaska Ancd Denver* Denver* Minnesota	-Duluth* -Duluth* itate* horage* ollege*^ ollege*^ Vichigan* Wichigan* itichigan* trate* chorage* Duluth* Duluth* Duluth* * Fech* Fech* 5	L W W T L L L L W W L L W W L L W W L L L W W L L L W W L W W W W W W W W W W W W W W W W	3-5 5-3 3-2 4-4 2-4 3-7 5-9 3-6 11-4 4-1 2-4 1-6 4-3 3-6 8-2 6-3 4-2 6-3 6-4 7-6 2-3 3-4 1-3 2-3 3-4 1-3 2-3 3-4 1-3 2-3 3-7 5-9 5-6 OT
D20ColoradoJ2BowlingJ3NorthernJ9NorthernJ15WisconsiJ12ColoradoJ23ColoradoJ24ColoradoJ25ColoradoJ26MinnesoJ30MinnesoF1MinnesoF13MinnesoF14MinnesoF15Denver*F16Denver*F17MinnesoF18St. CloudF20St. CloudF21MinnesoF12MinnesotWCHA Game#UCHA Game#US Hockey HallEveleth, Minn.)1992-93 StatsGreg JohnsonKevin McKinnorNick NaumenkoMarty SchrinerBrad BombardirChris Gotziamar	College* Green Michigan* Michigan* Michigan* Michigan* College* College* College* College* ta-Duluth* ta-Duluth* ta* ta* State* State* State* State* Tech* T	L W L L L L W W L L L W U L L U W L L L W U L L U W L L L U W L L L U U U U	1 6 2 2 2 2 2 2 2 2 2 2 2 2 2	-4 -5 OT 2-4 1-5 -5 -5 -5 -5 -6 -7 -6 -7 -6 -7 -7 -6 -7 -7 -7 -7 -7 -7 -7 -7 -7 -7	D4 D11 D12 J2 J3 J7 J8 J14 J15 J21 J22 J28 J29 F4 F5 F11 F12 F18 F12 F18 F19 F25 F26 M4 M5 WCH ^atC ' Nick I	Michigan T Minnesota Minnesota Alaska-Fai Northern Alaska Ano Alaska Ano Alaska Ano Alaska Ano St. Cloud S St. Cloud S Wisconsin Denver* Minnesota Michigan Colorado C Minnesota Minnesota Minnesota Minnesota Minnesota Oclorado Spri -94 Stats on Wilson y Schriner Naumenko	Tech* * * irbanks michag Michig Michig Chorage chorage chorage titate* * * * * * * * * * * * * * * * * * *	san* an* ** ** bh* fo. (Co G 1 8 1 1 2 4 2	W L L L L L L L L L L L L L L L L L L L	4-3 5-6 0-3 5-6 OT 3-5 3-2 2-3 1-2 2-4 5-5 OT 0-6 1-4 5-4 2-5 3-3 0-7 4-3 3-2 1-5 5-5 OT 5-3 3-5 1-6 2-4 1-6 2-4 1-6 2-4 1-6 2-7 1-2 1-2 1-2 1-2 1-2 1-2 1-2 1-2	N18MinnesotaN19MinnesotaN19MinnesotaN25St. CloudD2Alaska AnD3Alaska AnD9WisconsinD10WisconsinD10WisconsinD11Ferris StaJ6MichiganJ7MichiganJ13NorthernJ20St. Cloud 5J21St. Cloud 5J22MinnesotF3WisconsinF4WisconsinF10Denver*F11Denver*F12ColoradoF24MinnesotaF25MinnesotaF34Alaska ArWCHA PLAYOFIMinM10St. Cloud 5M11St. Cloud 4M11St. Cloud 5M11St. Cloud 5M11St. Cloud 5M11St. Cloud 5M11St. Cloud 5M12St. Cloud 5M13St. Cloud 5M14St. Cloud 5M15St. Cloud 5M15St. Cloud 5M16Minnesota*WCHA Game	a-Duluthi a-Duluthi State* State* State* chorage chorage n* n* te te Tech* Tech* Michiga State* State* State* State* Collegei a* a* chorage Stat	* W * W L W W W W W W W W W U L L W W W U L L W W W W U L L W W W W W W W W W W W W W	6-5 9-7 2-3 2-0 4-8 5-6 3-2 5-2 8-6 5-2 7-3 5-6 4-5 4-5 4-5 2-9 5-4 4-6 3-6 2-4 1-5 1-4 3-1 5-3 2-3 3-3 5-5 4-3 6-4	N3 N4 N10 N17 N17 N18 N24 N25 D1 D2 D9 D10 D15 D16 D19 D20 J5 J6 J12 J13 J20 J21 J20 J21 J20 J21 J20 J21 S7 F3 F9 F10 F24 F25 SWCH M1 N2	Minnesota Minnesota St. Cloud S St. Cloud S Alaska Ancl Colorado C Northern M Northern M Minnesota ^a Denver* Dartmouth Dartmouth St. Cloud St St. Cloud St Alaska Ance Denver* Dartmouth St. Cloud St Alaska Ance Alaska Ance Alaska Alaska Ance Alas	-Duluth* -Duluth* itate* horage* ollege*^ ollege*^ Vichigan* Wichigan* itichigan* trate* chorage* Duluth* Duluth* Duluth* * Fech* Fech* 5	L W W T L L L L W W L L L L W W L L L L W W L L L L W W L L L L W W L L L L W W L L L L W W L L L L W W L L L W W L L L L W W L W W W W W W W W W W W W W W W W	3-5 5-3 3-2 4-4 2-4 3-7 5-9 3-6 11-4 4-1 2-4 1-6 4-3 3-6 4-2 6-3 4-2 6-3 4-2 6-3 3-4 1-3 3-4 1-3 3-4 2-3 3-4 2-3 3-4 2-3 3-4 2-3 3-4 5-9 3-6 5-9 3-6 5-9 3-6 5-9 3-6 5-9 3-6 5-9 3-6 5-9 3-6 5-9 3-6 5-9 3-6 5-9 3-6 5-9 3-6 5-9 3-6 5-9 3-6 5-9 3-6 5-9 5-9 5-9 5-9 5-9 5-9 5-9 5-9
D20ColoradoJ2BowlingJ3NorthernJ9NorthernJ15WisconsiJ12ColoradoJ23ColoradoJ24ColoradoJ25MinnesoJ30MinnesoJ30MinnesoF12MinnesoF13MinnesoF14MinnesoF15Denver*F16Denver*F17MinnesoF18St. CloudF20St. CloudF20St. CloudF20St. CloudF20MichiganWCHA PLAYOFM12Minnesot*WCHA Game#US Hockey HallEveleth, Minn.)1992-93StatsGreg JohnsonKevin McKinnorNick NaumenkoMarty SchrinerDard BombardirChris GotziamarSott Kirton	College* Green Michigan* Michigan* Michigan* in* College College* College* College College* C	L W L L L U W W L L L W U L L U W L L U W L L U W L L U W L L L U W L L L U W L L L U U U U	1 6 2 2 2 2 2 2 2 2 2 2 2 2 2	-4 -5 OT -4 -5 -5 -5 -5 -5 -5 -5 -5 -5 -5	D4 D11 D12 J2 J3 J7 J8 J14 J15 J21 J22 J28 J29 F4 F5 F11 F12 F18 F12 F18 F12 F18 F12 F18 F12 F18 F12 F12 F18 F12 F14 MG Mathy N102 N10 J12 J2 J2 J2 J3 J7 J7 J8 J7 J7 J8 J7 J7 J8 J7 J7 J8 J7 J7 J8 J7 J7 J8 J7 J7 J8 J7 J7 J8 J7 J7 J8 J7 J7 J8 J7 J7 J8 J7 J7 J8 J7 J7 J8 J7 J7 J7 J8 J7 J7 J7 J8 J7 J7 J7 J7 J7 J7 J7 J7 J7 J7 J7 J7 J7	Michigan T Minnesota Minnesota Alaska-Fai Northern Alaska Anc Alaska Anc Alaska Anc St. Cloud S St. Cloud S St. Cloud S Wisconsin Denver* Minnesota Michigan Colorado C Colorado C Colorado C Minnesota Michigan Michigan St. Cloud S Wisconsin Wisconsin Michigan Colorado C Colorado C Minnesota A PLAYOFF Wisconsin Wisconsin Visconsin Visconsin Soforado Sprito -94 Stats on Wilson Schriner Naumenko Grillo	rech* * * irbanks Michig Michig Chorage tate* tate* * * * * * * * * * * * * * * * * * *	s an* an* * * h* h* h* h* h* h* h* h* h* h* h* h	W L L L L L L L L L L L L L L L L L L L	4-3 5-6 0-3 5-6 OT 3-5 3-2 2-3 1-2 2-4 5-5 OT 0-6 1-4 5-4 2-5 3-3 OT 2-7 4-3 3-2 1-5 5-5 OT 5-5 OT 5-5 OT 5-5 OT 1-6 2-4 tec Arena) P/M 60/147 52/122 7/14	 N18 Minnesota N19 Minnesota N19 Minnesota N19 St. Cloud D2 Alaska An D3 Alaska An D9 Wisconsii D18 Ferris Sta D19 Ferris Sta J6 Michigan J7 Michigan J13 Northern J13 Northern J20 St. Cloud J21 St. Cloud J22 Minnesota F3 Wisconsin F4 Wisconsin F10 Denver* F11 Denver* F17 Colorado F24 Minnesota F25 Minnesota F34 Alaska An M4 Alaska An M41 St. Cloud St. Cloud	a-Duluthi a-Duluthi State* State* State* chorage chorage n* n* te te Tech* Tech* Michiga State* State* State* State* Collegei a* a* chorage Stat	* W * W L W W W W W W W W W U L L W W W U L L W W W W U L L W W W W W W W W W W W W W	6-5 9-7 2-3 2-0 4-8 5-6 3-2 5-2 8-6 5-2 7-3 5-6 4-5 4-5 4-5 2-9 5-4 4-6 3-6 2-4 1-5 1-4 3-1 5-3 2-3 3-3 5-5 4-3 6-4	N3 N4 N10 N17 N17 N18 N24 N25 D1 D2 D9 D10 D15 D16 D19 D20 D35 J6 J12 J13 J20 J21 J21 J26 J27 F3 F3 F9 F10 F24 F25 WCH M1 M2 **/	Minnesota Minnesota St. Cloud S St. Cloud S Alaska Anci Colorado C Colorado C Northern M Minnesota* Denver* Dartmouti Dartmouti St. Cloud St St. Cloud St Alaska Anci Alaska Anci Denver* Denver* Minnesota	-Duluth* -Duluth* itate* horage* horage* ollege* Vichigan* Vichigan* ichigan* tr tr tr tr tr tr tr tr tr tr	L W W T L L L L W W L L W W L L W W L L L W W L L L W W L W W W W W W W W W W W W W W W W	3-5 5-3 3-2 4-4 2-4 3-7 5-9 3-6 11-4 4-1 2-4 1-6 4-3 3-6 8-2 6-3 4-2 6-3 6-4 7-6 2-3 3-4 1-3 2-3 3-4 1-3 2-3 3-4 1-3 2-3 3-7 5-9 5-6 OT
D20ColoradoJ2BowlingJ3NorthernJ9NorthernJ15WisconsiJ12ColoradoJ23ColoradoJ24ColoradoJ25ColoradoJ26MinnesoJ30MinnesoF1MinnesoF13MinnesoF14MinnesoF15Denver*F16Denver*F17MinnesoF18St. CloudF20St. CloudF21MinnesoF12MinnesotWCHA Game#UCHA Game#US Hockey HallEveleth, Minn.)1992-93 StatsGreg JohnsonKevin McKinnorNick NaumenkoMarty SchrinerBrad BombardirChris Gotziamar	College* Green Michigan* Michigan* in* in* College* College* College* ta-Duluth* ta* ta* ta* State* State* State* State* Tech* FS ta ta dof Fame go GP G 34 19 n 38 20 n 38 20 s 38 10 36 8 34 15 r 38 8 n 35 10 30 4 u 28 9	L W L L L W W L L L W W L L L W W L L L W W I L L L W W I L L L W I L W I L L W I L W I L L W I L W I L L W I L W I L L W I L W I L L W I L W I L L W I L W I L L W I L W I L L W I L W I L L W I W I	1 6 2 2 2 2 2 2 2 2 2 2 2 2 2	-4 -5 OT 2-4 1-5 -5 -5 -5 -5 -6 -7 -6 -7 -6 -7 -7 -6 -7 -7 -7 -7 -7 -7 -7 -7 -7 -7	D4 D11 D12 J2 J3 J7 J8 J14 J15 J21 J22 J28 J29 F4 F5 F11 F12 F18 F12 F18 F12 F18 F12 F18 F12 F18 F12 F12 F18 F12 F14 MG Mathy N102 N10 J12 J2 J2 J2 J3 J7 J7 J8 J7 J7 J8 J7 J7 J8 J7 J7 J8 J7 J7 J8 J7 J7 J8 J7 J7 J8 J7 J7 J8 J7 J7 J8 J7 J7 J8 J7 J7 J8 J7 J7 J8 J7 J7 J8 J7 J7 J7 J8 J7 J7 J7 J8 J7 J7 J7 J7 J7 J7 J7 J7 J7 J7 J7 J7 J7	Michigan T Minnesota Minnesota Alaska-Fai Northern Alaska Ano Alaska Ano Alaska Ano Alaska Ano St. Cloud S St. Cloud S Wisconsin Denver* Minnesota Michigan Colorado C Minnesota Minnesota Minnesota Minnesota Minnesota Oclorado Spri -94 Stats on Wilson y Schriner Naumenko	rech* * * irbanks Michig Michig Chorage tate* tate* * * * * * * * * * * * * * * * * * *	san* an* ** ** bh* fo. (Co G 1 8 1 1 2 4 2	W L L L L L L L L L L L L L L L L L L L	4-3 5-6 0-3 5-6 OT 3-5 3-2 2-3 1-2 2-4 5-5 OT 0-6 1-4 5-4 2-5 3-3 OT 2-7 4-3 3-2 1-5 5-5 OT 5-5 OT 5-5 OT 5-5 OT 5-5 OT 2-7 4-3 3-2 2-7 4-3 3-2 2-7 4-3 3-2 2-7 4-3 3-2 2-7 4-3 3-2 2-7 4-3 3-2 2-7 4-3 3-2 2-7 4-3 3-5 5-5 OT 2-7 4-3 3-5 5-5 OT 2-7 4-3 3-5 2-7 2-7 2-7 4-3 3-5 2-7 2-7 4-3 3-5 2-7 4-3 3-5 7-7 4-3 3-5 7-7 7-7 7-7 7-7 7-7 7-7 7-7 7	N18MinnesotaN19MinnesotaN25St. CloudD26St. CloudD2Alaska AnD9WisconsinD10WisconsinD10WisconsinD11Ferris StaJ6MichiganJ7MichiganJ13NorthernJ20St. Cloud St.J21St. Cloud St.J22MinnesotF3WisconsinF4VorthernJ26St. Cloud St.J27MinnesotF3WisconsinF4VorthernF10Denver*F11Denver*F12ColoradoF24MinnesotaF25MinnesotaF34Alaska ArWCHA PLAYOFIMinM10St. Cloud StM11St. Cloud StM11St. Cloud StM14Alaska ArWCHA FLAYOFIM15St. Cloud StM16MinnesotaM16Minnesota*WCHA Game	a-Duluthi a-Duluthi State* State* State* chorage chorage n* n* te te Tech* Tech* Michiga State* State* State* State* Collegei a* a* chorage Stat	* W * W L W W W W W W W W W U L L W W W U L L W W W W U L L W W W W W W W W W W W W W	6-5 9-7 2-3 2-0 4-8 5-6 3-2 5-2 8-6 5-2 7-3 5-6 4-5 4-5 4-5 2-9 5-4 4-6 3-6 2-4 1-5 1-4 3-1 5-3 2-3 3-3 5-5 4-3 6-4	N3 N4 N10 N17 N17 N18 N24 N25 D1 D2 D9 D10 D15 D16 D19 D20 D35 J6 J12 J13 J20 J21 J21 J26 J27 F3 F3 F9 F10 F24 F25 WCH M1 M2 **/	Minnesota Minnesota St. Cloud S St. Cloud S Alaska Ancd Colorado C Northern M Northern M Minnesota ^a Denver* Dartmouth Dartmouth St. Cloud St St. Cloud St Alaska Ance Denver* Dartmouth St. Cloud St Alaska Ance Alaska Ance Alaska Alaska Ance Alas	-Duluth* -Duluth* itate* horage* horage* ollege* Vichigan* Vichigan* ichigan* tr tr tr tr tr tr tr tr tr tr	L W W T L L L L W W L L W W L L W W L L L W W L L L W W L W W W W W W W W W W W W W W W W	3-5 5-3 3-2 4-4 2-4 3-7 5-9 3-6 11-4 4-1 2-4 1-6 4-3 3-6 8-2 6-3 4-2 6-3 6-4 7-6 2-3 3-4 1-3 2-3 3-4 1-3 2-3 3-4 1-3 2-3 3-7 5-9 5-6 OT
D20ColoradoJ2BowlingJ3NorthernJ9NorthernJ15WisconsiJ12ColoradoJ23ColoradoJ24ColoradoJ25MinnesoJ30MinnesoJ30MinnesoF12MinnesoF13MinnesoF14MinnesoF15Denver*F16Denver*F17MinnesoF18St. CloudF20St. CloudF20St. CloudF20St. CloudF20MichiganWCHA PLAYOFM12Minnesot*WCHA Game#US Hockey HallEveleth, Minn.)1992-93StatsGreg JohnsonKevin McKinnorNick NaumenkoMarty SchrinerDard BombardirChris GotziamarSott Kirton	College* Green Michigan* Michigan* Michigan* in* College College* College* College College* C	L W L L L W W L L L W W L L L W W L L L W W I L L L W W I L L L W I L L W I L L W I L L W I L L W I L L 100 15 10 10 15 10 16 7	1 6 2 2 2 2 2 2 2 2 2 2 2 2 2	-4 -5 OT -4 -5 -5 -5 -5 -5 -5 -5 -5 -5 -5	D4 D11 D12 J2 J3 J7 J8 J14 J15 J21 J22 J28 J29 F4 F5 F11 F12 F18 F19 F25 F26 M4 M5 WCH. M11 M12 M2 M5 WCH. M11 M12 M12 M2 M5 M2 M2 M5 M2 M3 M5 M5 M5 M5 M5 M5 M5 M5 M5 M5 M5 M5 M5	Michigan T Minnesota Minnesota Alaska-Fai Northern Alaska Anc Alaska Anc Alaska Anc St. Cloud S St. Cloud S St. Cloud S Wisconsin Denver* Minnesota Michigan Colorado C Colorado C Colorado C Minnesota Michigan Michigan St. Cloud S Wisconsin Wisconsin Michigan Colorado C Colorado C Minnesota A PLAYOFF Wisconsin Wisconsin Visconsin Visconsin Soforado Sprito -94 Stats on Wilson Schriner Naumenko Grillo	Tech* * irbanks michag Michig Michig Michig Chorage Chorag	san* an* ** h* h* h* h* h* h* h* h* h* h* h* h*	W L L L L L L L L L L L L L L L L L L L	4-3 5-6 0-3 5-6 OT 3-5 3-2 2-3 1-2 2-4 5-5 OT 0-6 1-4 5-4 2-3 2-5 3-3 OT 2-7 4-3 3-2 1-5 5-5 OT 5-3 3-5 1-6 2-4 2-4 -5-3 3-5 -5 -5 -5 -5 -5 -5 -5 -5 -5	N18MinnesotaN19MinnesotaN25St. CloudD26St. CloudD2Alaska AnD9WisconsinD10WisconsinD10WisconsinD11Ferris StaJ6MichiganJ7MichiganJ13NorthernJ20St. Cloud St.J21St. Cloud St.J22MinnesotF3WisconsinF4VorthernJ26St. Cloud St.J27MinnesotF3WisconsinF4VorthernF10Denver*F11Denver*F12ColoradoF24MinnesotaF25MinnesotaF34Alaska ArWCHA PLAYOFIMinM10St. Cloud StM11St. Cloud StM11St. Cloud StM14Alaska ArWCHA FLAYOFIM15St. Cloud StM16MinnesotaM16Minnesota*WCHA Game	a-Duluthi a-Duluthi State* State* State* chorage chorage n* n* te te Tech* Tech* Michiga State* State* State* State* Collegei a* a* chorage Stat	* WW * WW WU WW WW WW WW LU WW LU WW LU WW LU WW LU WW LU WW LU WW LU WW LU WW WW LU WW WW WW WW WW WW WW WW WW W	6-5 9-7 2-3 2-0 4-8 5-6 3-2 5-2 7-3 5-6 4-5 4-5 2-9 5-6 4-5 2-4 4-6 3-6 2-4 1-5 1-4 3-1 5-3 2-3 3-3 5-5 4-3 6-4 3-2 2-3	N3 N4 N10 N17 N17 N18 N24 N25 D1 D9 D10 D15 D16 D19 D20 D15 J16 J12 J13 J20 J27 F3 F9 F10 F24 F3 F9 F10 F24 F25 WCH M1 22 S07 F24 F25 KCH M2 KCA F25 F3 F3 F3 F3 F3 F3 F3 F3 F3 F3 F4 F3 F3 F3 F4 F4 F4 F4 F4 F4 F4 F4 F4 F4 F4 F4 F4	Minnesota Minnesota St. Cloud S St. Cloud S Alaska Anci Colorado C Colorado C Northern M Minnesota* Denver* Dartmouti Dartmouti St. Cloud St St. Cloud St Alaska Anci Alaska Anci Denver* Denver* Minnesota	-Duluth* -Duluth* itate* horage* horage* ollege* vichigan* vichigan* vichigan* vichigan* itate* chorage* -Duluth* -Duluth* -Duluth* * Fech* Fech* Fech* S * 	L W W T L L L L W W L L L V W L L L L W L L L	3-5 5-3 3-2 4-4 2-4 3-7 5-9 3-6 11-4 4-1 2-4 1-6 4-3 3-6 8-2 6-3 4-2 6-3 6-4 7-6 2-3 3-4 1-3 2-3 3-4 1-3 2-3 3-4 1-3 2-3 3-7 5-9 5-6 OT
D20ColoradoJ2BowlingJ3BowlingJ3NorthernJ9NorthernJ15WisconsiJ12ColoradoJ23ColoradoJ24ColoradoJ25MinnesodJ30MinnesodJ6Denver*F6Denver*F12MinnesodF13St. CloudF20St. CloudF20St. CloudF20St. CloudF21MinnesodKUCHA PLAYOFM12Minnesot*WCHA Game#US Hockey HallEveleth, Minn.)StatsGreg JohnsonKevin McKinnorNick NaumenkoMarty SchrinerDarcy MitaniBrad BombardirChris GotziamarScott KirtonDonny Riendead	College* Green Michigan* Michigan* in* in* College* College* College* ta-Duluth* ta* ta* ta* State* State* State* State* Tech* FS ta ta dof Fame go GP G 34 19 n 38 20 n 38 20 s 38 10 36 8 34 15 r 38 8 n 35 10 30 4 u 28 9	L W U L L U W W L L L W W U L L U W W L L L U W U L L U W U L L U W L L U W L L U W L L U W L L U U U L U U U U	1 6 2 2 2 2 2 2 2 2 2 2 2 2 2	-4 -5 OT 2-4 -5 -5 -5 -5 -6 -7 -6 -7 -6 -7 -6 -7 -6 -7 -7 -4 -4 -4 -4 -5 -7 -7 -4 -4 -4 -5 -7 -7 -7 -7 -7 -7 -7 -7 -7 -7	D4 D11 D12 J2 J3 J7 J8 J14 J15 J21 J28 J29 F4 F5 F11 F12 F18 F19 F25 F26 M4 M5 WCH. M11 M12 * WCH M11 M12 * WCH Marty Nick1 Dino Brad I Kevin	Michigan T Minnesota Minnesota Alaska-Fai Northern Alaska And Alaska And Alaska And St. Cloud S Visconsin Usconsin Usconsin Denver* Minnesota Michigan Colorado C Colorado C Colorado C Colorado C Colorado C Minnesota APLAYOFF Wisconsin HA Game olorado Spri -94 Stats on Wilson y Schriner Naumenko Grillo Bombardir	rech* * * irbanks michig Michig Michig Chorage tate* tate* tate* * * * * * * * * * * * * * * * * * *	san* an* ** h* h* h* h* h* h* h* h* h* h* h* h*	W L L L L L L L L L L L L L L L L L L L	4-3 5-6 0-3 5-6 OT 3-5 3-2 2-3 1-2 2-4 5-5 OT 0-6 1-4 5-4 2-3 2-5 3-3 OT 2-7 4-3 3-2 1-5 5-5 OT 5-3 3-5 1-6 2-4 P/M 60/147 52/129 11/22 7/14 15/38 12/24	 N18 Minnesota N19 Minnesota N19 Minnesota N19 St. Cloud D2 Alaska An D9 Wisconsin D10 Wisconsin D10 Wisconsin D10 Ferris Sta J6 Michigan J7 Michigan J13 Northern J13 Northern J20 St. Cloud J27 Minnesota Wisconsin F10 Denver* F11 Denver* F12 Colorado F24 Minnesota M3 Alaska An Minnesota Manesota Kalaska An Minnesota Kalaska An Minnesota Minnesota Kalaska An M4 Alaska An WCHA PLAYOFI M10 St. Cloud S M11 St. Cloud S M11 St. Cloud S M11 St. Cloud S M14 Game **WCHA Final Fi 	a-Duluthi a-Duluthi State* State* State* chorage n* n* te te Tech* Tech* Tech* Tech* Michiga Michiga State* collegei a* a* collegei a* a* collegei a* a* collegei state State State State State State State State Collegei a* a* chorage chorage State	* W * W V V V V V V V V V V V V V	6-5 9-7 2-3 2-0 4-8 5-6 3-2 5-2 7-3 5-6 4-5 4-5 4-5 4-5 4-5 4-5 4-6 3-6 2-4 1-5 1-4 3-6 2-4 1-5 1-5 1-3 3-3 5-5 4-3 6-4 3-2 2-3 3-2 5-2 2-3	N3 N4 N10 N17 N17 N18 N24 N25 D1 D9 D10 D15 D16 D19 D20 D15 J16 J12 J13 J20 J27 F3 F9 F10 F24 F3 F9 F10 F24 F25 WCH M1 20 F24 F3 F9 F10 F24 F25 F3 F9 F10 F24 F3 F3 F3 F3 F3 F3 F3 F4 F3 F3 F4 F4 F4 F4 F4 F4 F4 F4 F4 F4 F4 F4 F4	Minnesota Minnesota St. Cloud S St. Cloud S Alaska Anci Colorado C Colorado C Northern M Minnesota ^a Denver* Denver* Denver* Dartmouti St. Cloud St St. Cloud St St. Cloud St Alaska Anci Dartmouti St. Cloud St St. Cloud St Minnesota Min	-Duluth* -Duluth* itate* horage* horage* ollege* vichigan* vichigan* vichigan* vichigan* itate* chorage* -Duluth* -Duluth* -Duluth* * Fech* Fech* Fech* S * 	L W W T L L L L W W L L L V W L L L L W L L L	3-5 5-3 3-2 4-4 2-4 3-7 5-9 3-6 11-4 4-1 2-4 1-6 4-3 3-6 8-2 6-3 4-2 6-3 4-2 6-3 4-2 6-3 3-4 1-3 2-3 3-4 1-3 2-3 3-4 7-5 3-6 2-3 3-7 5-9 5-6 OT
 D20 Colorado J2 Bowling J J3 Northern J4 Northern J5 Wisconsi J16 Wisconsi J22 Colorado J23 Colorado J23 Colorado J24 Minnesoi T5 Denver* F6 Denver* F12 Minnesoi F13 Minnesoi F14 St. Cloud F20 Michigan F27 Michigan F28 Stats Greg Johnson Kevin McKinnor Narty Schriner Darcy Mitani Brad Bombardir Chris Gotziamar Scott Kirton Donny Riendead Brett Hryniuk Dean Grillo 	College* Green Michigan* Michigan* Michigan* Michigan* in* College* College* College* College* College* ta-Duluth* ta* ta-Duluth* ta* State* State* State* State* Tech*	L W L L L W W L L L W W L L L W W L L L W W L L W U L L W U L L W U L 15 10 115 10 115 10 16 7 7 4	1 6 2 2 2 2 2 2 2 2 2 2 2 2 2 2 2 2 2 2	-4 -5 OT 2-4 -5 -5 -5 -5 -5 -6 -7 -6 -7 -6 -7 -7 -6 -7 -7 -7 -7 -7 -7 -7 -7 -7 -7	D4 D11 D12 J2 J3 J7 J8 J14 J15 J21 J22 J28 J29 F4 F5 F11 F12 F18 F19 F25 F26 M4 M5 VCH. M11 M12 * WCH ^at C 1993 Lande Marty Nick I Dino Brad I Kevin Kevin Kevin Kevin	Michigan T Minnesota Minnesota Alaska-Fai Northern Alaska Ano Alaska Ano Alaska Ano Alaska Ano St. Cloud S St. Cloud S Wisconsin Denver* Minnesota Michigan Colorado C Colorado C Colorado C Colorado C Minnesota Minnesota Minnesota Minnesota St. Cloud S Wisconsin Denver* Minnesota Minnesota Minnesota St. Cloud S Wisconsin Michigan Colorado C Colorado C Minnesota S Minnesota Minnesota Minnesota Minnesota Son Wisconsin Visconsin Visconsin Visconsin Visconsin Visconsin Miscons	rech* * * irbanks Michig Michig Chorage chorage chorage tate* * * * * * * * * * * * * * * * * * *	san* an* ** * h* h* h* h* h* h* h* h* h* h* h*	W L L L L L L L L L L L L L L L L L L L	4-3 5-6 0-3 5-6 OT 3-5 3-2 2-3 1-2 2-4 5-5 OT 0-6 1-4 5-5 0-6 1-4 2-3 2-5 3-3 3-3 0-7 4-3 3-2 1-5 5-5 OT 5-3 3-5 1-5 5-5 OT 5-3 3-5 1-5 5-5 OT 5-3 3-5 1-5 5-5 OT 5-3 3-5 1-5 5-5 OT 5-3 3-5 1-5 5-5 OT 5-3 3-5 1-5 5-5 OT 5-3 3-5 1-5 5-5 OT 5-3 3-5 1-5 5-5 OT 5-3 3-5 1-5 5-5 OT 1-5 5-5 OT 5-3 3-5 1-6 2-4 2-4 2-4 1-7 5-7 3-5 1-6 2-7 1-7 5-7 1-7 5-7 1-7 5-7 1-7 5-7 1-7 5-7 1-7 5-7 1-7 5-7 1-7 5-7 1-7 5-7 1-7 5-7 1-7 5-7 1-7 5-7 1-7 5-7 1-7 5-7 1-7 5-7 1-7 5-7 1-7 1-7 5-7 1-7 1-7 5-7 1-7 1-7 1-7 5-7 1-7 1-7 1-7 1-7 1-7 2-4 1-7 1-7 1-7 1-7 2-4 1-7 1-7 2-7 1-7 1-7 2-7 1-7 1-7 1-7 2-7 1-7 2-7 1-7 2-7 1-7 2-7 1-7 2-7 1-7 2-7 1-7 2-7 1-7 2-7 1-7 2-7 1-7 2-7 1-7 2-7 1-7 2-7 1-7 2-7 1-7 2-7 1-7 2-7 1-7 2-7 1-7 2-7 1-7 2-7 1-7 1-7 2-7 1-7 1-7 2-7 1-7 1-7 1-7 1-7 1-7 1-7 1-7 1	 N18 Minnesota N19 Minnesota N19 Minnesota N19 St. Cloud D2 Alaska An D3 Alaska An D9 Wisconsii D18 Ferris Sta J6 Michigan J7 Michigan J13 Northern J14 Northern J20 St. Cloud J21 St. Cloud J227 Minnesota J28 Minnesota F10 Denver* F11 Denver* F11 Denver* F17 Colorado F24 Minnesota F25 Minnesota F3 Alaska An M4 Al	a-Duluthi a-Duluthi State* State* State* chorage chorage chorage chorage te Tech* Tech* Tech* Tech* Tech* Tech* State* State* ta-Dulutli * * College' College' a* a* thorage chorage State State State State State State College' College' College' College' College' State St	* W * W L U U U W W W W W W W U U W M W W U U W W W U U U U U U U U U U U U U	6-5 9-7 2-3 2-0 4-8 5-6 3-2 5-2 7-3 5-6 4-5 4-5 2-9 5-4 4-6 3-6 2-4 1-5 1-4 3-1 5-3 3-3 5-5 4-3 6-4 3-2 5-2 2-3	N3 N4 N10 N17 N17 N18 N24 N25 D1 D9 D10 D15 D16 D19 D20 D15 J16 J12 J13 J20 J27 F3 F9 F10 F24 F3 F9 F10 F24 F25 WCH M1 20 F24 F3 F9 F10 F24 F25 F3 F9 F10 F24 F3 F3 F3 F3 F3 F3 F3 F4 F3 F3 F4 F4 F4 F4 F4 F4 F4 F4 F4 F4 F4 F4 F4	Minnesota Minnesota St. Cloud S St. Cloud S Alaska Anci Colorado C Colorado C Northern M Minnesota ^a Denver* Denver* Denver* Dartmouti St. Cloud St St. Cloud St St. Cloud St Alaska Anci Dartmouti St. Cloud St St. Cloud St Minnesota Min	-Duluth* -Duluth* itate* horage* horage* ollege* vichigan* vichigan* vichigan* vichigan* itate* chorage* -Duluth* -Duluth* -Duluth* * Fech* Fech* Fech* S * 	L W W T L L L L W W L L L V W L L L L W L L L	3-5 5-3 3-2 4-4 2-4 3-7 5-9 3-6 11-4 4-1 2-4 1-6 4-3 3-6 8-2 6-3 4-2 6-3 6-4 7-6 2-3 3-4 1-3 2-3 3-4 1-3 2-3 3-7 5-5 5-6 OT
D20ColoradoJ2BowlingJ3NorthernJ9NorthernJ15WisconsiJ16WisconsiJ22ColoradoJ23ColoradoJ24MinnesoJ30MinnesoF5Denver*F6Denver*F12MinnesoF13MinnesoF14St. CloudF20St. CloudF21MinnesotF27MichiganWCHAPAYOFM13Minnesot*WCHA Game#US Hockey HaliEveleth, Minn.)StatsGreg JohnsonKevin NcKinnorNick NaumenkoMarty SchrinerDary MitaniBrad BombardirChris GotziamarScott KirtonDonny RiendeauBretl HryniukDean GrilloChad Johnson	College* Green Michigan* Michigan* Michigan* Michigan* Michigan* Michigan* College*	L W L L L W W L L L W W L L L W W L L L W W L L L W W L L L W 15 10 16 7 7 4 5	1 6 2 2 2 2 2 2 2 2 2 2 2 2 2	-4 -5 OT 2-4 -5 -5 -5 -5 -5 -6 -7 -6 -7 -6 -7 -7 -7 -7 -7 -7 -7 -7 -7 -7	D4 D11 D12 J2 J3 J7 J8 J14 J15 J21 J22 J28 J29 F4 F5 F5 F11 F12 F18 F12 F18 F12 F18 F12 F18 F12 F12 F18 F12 F12 F12 F12 F12 F12 F12 F12 F12 F12	Michigan T Minnesota Minnesota Alaska-Fai Northern Alaska Ano Alaska Ano Alaska Ano St. Cloud S St. Cloud S Wisconsin Denver* Minnesota Michigan Colorado C Minnesota Minnesota Minnesota Michigan Colorado C Minnesota Minnesota Minnesota Minnesota St. Cloud S Wisconsin Denver* Minnesota Michigan Colorado C Minnesota Minnesota Strictorado C Minnesota Minnes	Tech* * * irbanks michage chorage chor	s an* an* ** * hh* ho. (Cr G 1 1 2 4 2 1 1 1 2 4 2 1 1 1 2 3 8 1 1 3 8 1 1 3 8 1 1 3 8 1	W L L L L L L L L L L L L L L L L L L L	4-3 5-6 0-3 5-6 OT 3-5 3-2 2-3 1-2 2-4 5-5 OT 0-6 1-4 5-4 2-5 3-3 0-7 4-3 3-2 1-5 5-5 OT 5-3 3-5 1-6 2-4 1-6 2-4 1-2 7/14 15/38 12/24 12/22 7/14 15/38 12/24 12/22 7/14 15/38 12/24 12/22 7/14 15/38 12/24 12/22 7/14 15/38 12/24 12/25 12/	 N18 Minnesota N19 Minnesota N19 Minnesota N25 St. Cloud N26 St. Cloud D2 Alaska An D3 Alaska An D9 Wisconsin D10 Wisconsin D10 Wisconsin D11 Ferris Sta D19 Ferris Sta J20 St. Cloud St. J21 St. Cloud St. J22 Minnesota J23 Minnesota J24 St. Cloud St. J25 Minnesota J26 Minnesota F10 Denver* F11 Denver* F17 Colorado F18 Colorado F24 Minnesota F24 Minnesota F25 Minnesota F33 Alaska An M4 Alaska An M10 St. Cloud St. M11 St. Cloud St. M16 Minnesota * WCHA Final Fit 1994-95 Stats Teeder Wynne Nick Naumenko 	a-Duluthi a-Duluthi State* State* State* chorage n* n* te te Tech* Tech* Tech* Michiga State* State* State* State* State* State* Collegei a* a* a* chorage state S	* W * W L L W W W W W W W W W W W W W	6-5 9-7 2-3 2-0 4-8 5-6 3-2 5-2 8-6 5-2 7-3 5-6 4-5 4-5 4-5 2-9 5-4 4-6 3-6 2-4 1-5 1-4 3-1 5-3 2-3 3-3 5-5 4-3 6-4 3-2 5-2 2-3	N3 N4 N10 N17 N17 N18 N24 N25 D1 D9 D10 D15 D16 D19 D20 D15 J16 J12 J13 J20 J27 F3 F9 F10 F24 F3 F9 F10 F24 F25 WCH M1 20 F24 F3 F9 F10 F24 F25 F3 F9 F10 F24 F3 F3 F3 F3 F3 F3 F3 F4 F3 F3 F4 F4 F4 F4 F4 F4 F4 F4 F4 F4 F4 F4 F4	Minnesota Minnesota St. Cloud S St. Cloud S Alaska Anci Colorado C Colorado C Northern M Minnesota ^a Denver* Denver* Denver* Dartmouti St. Cloud St St. Cloud St St. Cloud St Alaska Anci Dartmouti St. Cloud St St. Cloud St Minnesota Min	-Duluth* -Duluth* itate* itate* horage* ollege* ollege* Vichigan* Vichigan* Vichigan* itate* chorage* -Duluth* -Duluth* -Duluth* * Fech* Fech* Fech* S * 	L W W T L L L L W W L L L V W L L L L W L L L	3-5 5-3 3-2 4-4 2-4 3-7 5-9 3-6 11-4 4-1 2-4 1-6 4-3 3-6 8-2 6-3 4-2 6-3 6-4 7-6 2-3 3-4 1-3 2-3 3-4 1-3 2-3 3-7 5-5 5-6 OT
 D20 Colorado J2 Bowling J J3 Northern J4 Northern J5 Wisconsi J16 Wisconsi J22 Colorado J23 Colorado J23 Colorado J24 Minnesoi T5 Denver* F6 Denver* F12 Minnesoi F13 Minnesoi F14 St. Cloud F20 Michigan F27 Michigan F28 Stats Greg Johnson Kevin McKinnor Narty Schriner Darcy Mitani Brad Bombardir Chris Gotziamar Scott Kirton Donny Riendead Brett Hryniuk Dean Grillo 	College* Green Michigan* Michigan* Michigan* Michigan* in* College* College* College* College* College* ta-Duluth* ta* ta-Duluth* ta* State* State* State* State* Tech*	L W L L L W W L L L W W L L L W W L L L W W L L W U L L W U L L W U L 15 10 115 10 115 10 16 7 7 4	1 6 2 2 2 2 2 2 2 2 2 2 2 2 2 2 2 2 2 2	-4 -5 OT 2-4 -5 -5 -5 -5 -5 -6 -7 -6 -7 -6 -7 -7 -6 -7 -7 -7 -7 -7 -7 -7 -7 -7 -7	D4 D11 D12 J2 J3 J7 J8 J14 J15 J21 J22 J28 J29 F4 F5 F5 F11 F12 F18 F12 F18 F12 F18 F12 F18 F12 F12 F18 F12 F12 F12 F12 F12 F12 F12 F12 F12 F12	Michigan T Minnesota Minnesota Alaska-Fai Northern Alaska Ano Alaska Ano Alaska Ano Alaska Ano St. Cloud S St. Cloud S Wisconsin Denver* Minnesota Michigan Colorado C Colorado C Colorado C Colorado C Minnesota Minnesota Minnesota Minnesota St. Cloud S Wisconsin Denver* Minnesota Minnesota Minnesota St. Cloud S Wisconsin Michigan Colorado C Colorado C Minnesota S Minnesota Minnesota Minnesota Minnesota Son Wisconsin Visconsin Visconsin Visconsin Visconsin Visconsin Miscons	Tech* * * irbanks michage chorage chor	s an* an* ** * hh* ho. (Cr G 1 1 2 4 2 1 1 1 2 4 2 1 1 1 2 3 8 1 1 3 8 1 1 3 8 1 1 3 8 1	W L L L L L L L L L L L L L L L L L L L	4-3 5-6 0-3 5-6 OT 3-5 3-2 2-3 1-2 2-4 5-5 OT 0-6 1-4 5-4 2-5 3-3 0-7 4-3 3-2 1-5 5-5 OT 5-3 3-5 1-6 2-4 1-6 2-4 1-2 7/14 15/38 12/24 12/22 7/14 15/38 12/24 12/22 7/14 15/38 12/24 12/22 7/14 15/38 12/24 12/22 7/14 15/38 12/24 12/25 12/	 N18 Minnesota N19 Minnesota N19 Minnesota N19 St. Cloud D2 Alaska An D3 Alaska An D9 Wisconsii D18 Ferris Sta J6 Michigan J7 Michigan J13 Northern J14 Northern J20 St. Cloud J21 St. Cloud J227 Minnesota J28 Minnesota F10 Denver* F11 Denver* F11 Denver* F17 Colorado F24 Minnesota F25 Minnesota F3 Alaska An M4 Al	a-Duluthi a-Duluthi State* State* State* chorage n* n* te te Tech* Tech* Tech* Michiga State* State* State* State* State* State* Collegei a* a* a* chorage state S	* W * W L U U U W W W W W W W U U W M W W U U W W W U U U U U U U U U U U U U	6-5 9-7 2-3 2-0 4-8 5-6 3-2 5-2 8-6 5-2 7-3 5-6 4-5 4-5 2-9 5-4 4-6 3-6 2-4 1-5 1-4 3-1 5-3 2-3 3-3 5-5 4-3 6-4 3-2 5-2 2-3	N3 N4 N10 N17 N17 N18 N24 N25 D1 D9 D10 D15 D16 D19 D20 D15 J16 J12 J13 J20 J27 F3 F9 F10 F24 F3 F9 F10 F24 F25 WCH M1 20 F24 F3 F9 F10 F24 F25 F3 F9 F10 F24 F3 F3 F3 F3 F3 F3 F3 F4 F3 F3 F4 F4 F4 F4 F4 F4 F4 F4 F4 F4 F4 F4 F4	Minnesota Minnesota St. Cloud S St. Cloud S Alaska Anci Colorado C Colorado C Northern M Minnesota ^a Denver* Denver* Denver* Dartmouti St. Cloud St St. Cloud St St. Cloud St Alaska Anci Dartmouti St. Cloud St St. Cloud St Minnesota Min	-Duluth* -Duluth* itate* itate* horage* ollege* ollege* Vichigan* Vichigan* Vichigan* itate* chorage* -Duluth* -Duluth* -Duluth* * Fech* Fech* Fech* S * 	L W W T L L L L W W L L L V W L L L L W L L L	3-5 5-3 3-2 4-4 2-4 3-7 5-9 3-6 11-4 4-1 2-4 1-6 4-3 3-6 8-2 6-3 4-2 6-3 6-4 7-6 2-3 3-4 1-3 2-3 3-4 1-3 2-3 3-4 1-3 2-3 3-7 5-9 5-6 OT



办

1995-96 Stats	GP	G	A	Ρ	P/M	F21	Alaska And	hor	age*	
Teeder Wynne	37	26	47	73	33/66	F22	Alaska Anc	hor	age*	
lan Kallay	35	23	22	45	7/14	F28	Denver*			
Darcy Mitani	33	21	21	42	16/35	M1	Denver*			
Nick Naumenko	37	11	30	41	26/52	WCH	A PLAYOFFS	5		
Kevin Hoogsteen	36	11	15	26	17/34	M7	Michigan T	ech	**	
David Hoogsteen	31	10	10	20	10/20	M8	Michigan T	ech	**	
Matt Henderson	36	9	10	19	17/34	M14	vs. Colorado	o Co	llege	#
Ryan Johnson	21	2	17	19	7/14	M15	vs. Minneso	ta#		
Curtis Murphy	38	6	12	18	25/58	NCA	A PLAYOFFS			
Billy Trew	32	3	13	16	4/8	M23	vs. Cornell\$			
Dane Litke	37	2	14	16	10/20	M27	vs. Colorado	o Co	llege	%
Adam Calder	27	6	8	14	12/24	M29	vs. Boston L	Jnive	ersity	/8
Mark Pivetz	28	5	9	14	21/42	* WCI	HA Game			
Brian Zierke	30	6	7	13	28/67	^ at 0	adet Ice Aren	a		
Corey Johnson	35	4	9	13	10/28	** W0	CHA First Roui	nd Pl	layofi	fs
Jay Panzer	26	3	7	10	4/16	#WC	HA Final Five	(St. F	Paul)	
Tom Philion	28	б	3	9	4/8	\$ NCA	AA West Regio	onal	(Grar	70
Jeff Ulmer	29	5	3	8	13/26	% Ser	nifinal Game	(Mil	wauk	ke
Kevin Rappana	35	0	7	7	33/74	& Title	e Game (Milw	auk	ee)	
Brad Williamson	34	1	3	4	12/24					
Brandon Carlson	7	1	2	3	4/16	1996	-97 Stats	GΡ	G	
Mitch Vig	18	0	2	2	7/22	David	d Hoogsteen	43	27	
Aaron Vickar	9	0	2	2	0/0	Jasor	n Blake	43	19	
Jesse Bull	14	1	0	1	1/2	Curti	s Murphy	43	12	
Toby Kvalevogg	35	0	0	0	2/4	Jay Pa	anzer	43	16	
Travis Pavlat	2	0	0	0	0/0	lan K	allay	41	16	
Bench					4/8	Kevir	Hoogsteen	39	18	
UND Totals	38	162	273	435	323/708	Adan	n Calder	42	10	
Opp Totals	38	155	223	378	372/837	Matt	Henderson	42	14	
••						Dane	Litke	39	3	
Goaltending	G	AA	S١	/%	W-L-T	Jesse	Bull	37	15	
Travis Pavlat	1	.79	.9	17		Brad	Williamson	43	4	
Toby Kvalevog	3	.91	.8	62		Jeff L	llmer	36	6	
Aaron Vickar	3	.97	.8	52		Peter	Armburst	40	10	
UND Totals	4	.01	.8	61	19-18-1	Mark	Pivetz	42	2	
Opp Totals	4	.19	.8	373	18-19-1	Brad	DeFauw	37	7	
UND shutouts: no						Tyler	Rice	24	6	
						Mitch		43	1	
4	ሳሳ	6	07				Ulmer	32	3	
I	77	6-9	31				Philion	17	1	

	1990-97		
	NCAA CHAMP	101	VS
	WCHA CHAMP	NOI	vs
WCH Coac Capta	all: 31-10-2 A: 21-10-1 (1st) h: Dean Blais ains: Dane Litke (C), Kev lark Pivetz (A)	vin H	oogsteen
018	Denver*	w	3-2 OT
019	Denver*	w	6-2
025	Michigan Tech*	W	7-3
026	Michigan Tech*	W	4-3
N1	Northern Michigan*	w	3-2
N2	Northern Michigan*	w	5-0
N8	Minnesota*	L	2-3
N9	Minnesota*	L	6-10
N15	St. Cloud State*	L	2-5
N16	St. Cloud State*	w	5-3
N22	Alaska Anchorage*	L	2-3
N23	Alaska Anchorage*	W	5-3
N29	Minnesota-Duluth*	W	8-4
N30	Minnesota-Duluth*	W	4-3
D6	Colorado College*	т	5-5 OT
D7	Colorado College*	w	7-3
D27	Boston University	w	6-4
D28	Boston University	Т	2-2 OT
J3	Western Michigan	W	6-3
J4	Western Michigan	W	5-3
J10	St. Cloud State*	L	3-5
J11	St. Cloud State*	W	6-1
J17	Wisconsin*	L	2-5
J18	Wisconsin*	W	8-6
J25	Colorado College*^	W	3-0
J26	Colorado College*^	L	3-8
J31	Minnesota*	w	6-4
F1	Minnesota*	W	6-2
F7	Michigan Tech*	W	4-2
F8	Michigan Tech*	W	7-2
F14	Northern Michigan*	L	1-2
F15	Northern Michigan*	W	5-3

F28 Denver*		L	3-6
M1 Denver* WCHA PLAYOFFS		L	0-5
M7 Michigan 1		w	4-1
M8 Michigan 1		w	3-0
M14 vs. Colorad			5-1
M15 vs. Minneso		W	4-3 OT
M23 vs. Cornell\$		w	6-2
M27 vs. Colorado		••	6-2
M29 vs. Boston l			6-4
* WCHA Game			
^ at Cadet Ice Arer		"	
** WCHA First Rou # WCHA Final Five			
\$ NCAA West Regio			s, Mich.)
% Semifinal Game			
& Title Game (Milv	vaukee)		
1996-97 Stats	GP G	ΑP	P/M
David Hoogsteen			8/16
Jason Blake	43 19	32 51	22/44
Curtis Murphy	43 12		18/36
Jay Panzer	43 16		10/20
lan Kallay Kevin Hoogsteen	41 16 39 18		10/20 19/54
Adam Calder	42 10		19/54 24/48
Matt Henderson	42 10		26/71
Dane Litke	39 3		7/14
Jesse Bull	37 15	7 22	10/20
Brad Williamson	43 4		19/38
Jeff Ulmer	36 6		8/16
Peter Armburst Mark Pivetz	40 10 42 2		9/26 21/53
Brad DeFauw	37 7		18/39
Tyler Rice	24 6		33/107
Mitch Vig	43 1	9 10	18/44
Jason Ulmer	32 3		6/12
Tom Philion	17 1	3 4	2/4
Tim O'Connell Toby Kvalevog	24 0 22 0		10/31 1/2
Aaron Vickar	7 0		0/0
Joe Blake	25 0		2/4
Aaron Scweitzer	24 0	0 0	0
Bench			5/10
UND Totals		302 492 204 334	
Opp Totals	45 150	204 554	202/099
Goaltending	GAA	SV%	W-L-T
Aaron Schweitzer		.908	
Tobey Kvalevog Aaron Vickar	3.23 3.97	.866 .824	
UND Totals	3.97	.824 .885	31-10-2
Opp Totals	4.41	.882	10-31-2
UND shutouts: Sc	hweitze	r 4, Kvalev	
-	005	0.0	
1	997-	98	
WCHA	СНАЛ	IPION	s
Overall: 30-8-1			
WCHA: 21-6-1 (19	st)		
Coach: Dean Blais	5		
Captains: Mitch \		urtis Mur	phy (A),
Matt Henderson (A)		
O31 Minnesota*	ŀ	L	5-6
N1 Minnesota [*]		W	3-0 3-2
N7 Colorado C			3-2
N8 Colorado C			4-2
N14 Minnesota			8-0
N15 Minnesota	-Duluth		3-4
N21 Denver*		w	4-3 6 1
N22 Denver* D5 Wisconsin*		W	6-1 6-5
D6 Wisconsin*		Ŵ	3-0

D6

Wisconsin*

D12 St. Cloud State*

D13 St. Cloud State*

D28 vs. Ferris State&

J2 Western Michigan

D27 vs. Cornell&

W 3-0

w 2-1

L 2-5

w 5-1

W 6-3

W 12-5

w 2-0

w 4-0

L 3-6

J3	Western M			V		5-1	N13	Minnesota*			Т		4-4
J9	Colorado C		-	v		4-1	N14	Minnesota*			W		5-3
J10	Colorado C			v		6-1	N20	Colorado C	olle	ge*	L		4-5
J16	Michigan T			V		6-2	N21			ge*	W		5-4 OT
J17	Michigan T			v		6-3	N27	St. Cloud St			N		4-3
J23	St. Cloud St			L		2-6	N28	St. Cloud St	ate*		N		7-4
J24	St. Cloud St			V		6-2	D5	Denver*^			W		6-4
J31	Mankato S			v		6-3	D6	Denver*^			N		5-3
F1	Mankato S			V		8-6	D11	Wisconsin [*]			N		6-1
F6	Alaska Ancl			V		4-1	D12				W		4-1
F7	Alaska Ancl		ge*	V		6-1	J2	Notre Dam			N		8-1
F14	Minnesota			v		4-2	J3	Notre Dam			L		3-4
F15	Minnesota	*		v		5-3	J8	Mankato St			W		5-4
F21	Denver*^			V		6-4	J9	Mankato St			W		5-2
F22	Denver*^			V		7-3	J15	Colorado C			N		5-4
F27	Minnesota-			V		6-3	J16	Colorado C		e*	W		5-1
F28	Minnesota-		uth*	L		0-7	J22	Minnesota			N		5-4
M6	Wisconsin			v		6-3	J23	Minnesota			N		6-5
M7	Wisconsin			L	-	4-6	J29	Minnesota-			W		4-3
	A PLAYOFFS						J30	Minnesota-		th*	Т		2-2
	Mankato S			v		5-2	F5	Michigan Te			N		9-3
	Mankato S			v		5-4	F6	Michigan Te	ech*		N		3-1
M20	vs. St. Cloud	d Sta	te#	V	V	4-3	F12	Denver*			W	1	7-3
	vs. Wiscons			L	-	2-3	F13	Denver*			W		1-4
	A PLAYOFFS						F19	Alaska Ano					8-0
M28	Michigan\$			L	-	3-4	F20	Alaska Ano	hora	nge*	· W	1	4-3
* WCI	HA Game						F27	Wisconsin*			L		2-4
^ at C	Cadet Ice Arer	na, C	olora	ido S	pring	js, Colo.	F28	Wisconsin*			W	/	5-2
** W0	CHA First Rou	nd Pl	layoi	ffs			M5	St. Cloud S	tate	ĸ-	W	1	4-2
& Pep	si Invitationa	ıl (Gr	and	Rapio	ds, M	ich.)	M6	St. Cloud S	tate	ĸ-	W	1	5-2
#WC	HA Final Five	(Mil	vaul	kee)			WCH	A PLAYOFFS	5				
\$ NCA	AA West Regio	onal	(Ann	Arbo	or, M	ich.)	M12	Mankato S	tate	**	L		2-3 OT
	-						M13	Mankato S	tate	**	W	1	3-2
1997	-98 Stats	GP	G	Α	Ρ	P/M	M14	Mankato S	tate	**	W	/ 1	0-0
Jasor	n Blake	38	24	27	51	27/62	M19	vs. Minnesc	ota#		W	/	6-2
David	d Hoogsteen	35	20	23	43	8/16	M20	vs. Denver#	ł		L		3-4
Curti	s Murphy	39	8	34	42	31/78	NCA	A PLAYOFFS					
Jay Pa	anzer	35	18	23	41	5/10	M28	vs. Boston (Colleg	ge\$	L		1-3
Matt	Henderson	38	24	14	38	33/74	* WC	HA Game					
Jeff P	anzer	37	14	23	37	9/15	^ at I	AcNichols Are	ena (L	Denv	er, Co	olo.)	
Adan	n Calder	39	9	23	32	36/72		CHA First Rou					
Brad	Williamson	38	7	22	29	34/68		HA Final Five					
Jesse	Bull	37	12	16	28	16/32	\$ NC/	AA West Regio	onal (Maa	lison,	Wis.	.)
Jeff L		32	12	12	24	22/44					,		, ,
Wes [Dorev	33	11	11	22	9/18	1998	-99 Stats	GP	G	Α	Р	P/M
Brad	DeFauw	36	9	11	20	17/34	Jasor	n Blake	38	28	41	69	19/49
Mitch	n Vig	39	4	14	18	26/60	Jay P	anzer	39	21	33	54	6/12
	n Ulmer	33	6	10	16	6/12	Jeff P	anzer	37	21	26	47	7/14
Lee G	oren	29	3	13	16	13/26		Williamson	40	10	37	47	18/36
Peter	Armbrust	34	4	5	9	10/20	Lee G	oren	38	26	19	45	10/20
Trevo	or Hammer	35	1	8	9	9/18		d Hoogsteen	31	11	29	40	3/6
Joe B		23	1	4	5	9/18		llmer	38	16	20	36	23/46
	Commodore		0	5	5	30/74	Jesse		38	8	23	31	8/16
	D'Connell	31	1	3	4	10/20		n Calder	33	13	16	29	30/71
	Philion	10	0	0	0	1/2		Defauw	34	11	12	23	25/64
	n Schweitzer		0	0	0	2/4		or Hammer	39	4	18	22	13/37
	Goehring	27	0	0	0	0/0		n Ulmer	37	6	15	21	16/43
	n Murphy	2	0	0	0	3/6		Armbrust	37	6	8	14	17/42
Benc				-		4/8		Commodore		5	8	13	62/154
	Totals	39	188	301	489	366/786		Dorey	22	4	8	12	3/6
	Totals					414/942		n Lundbohm		2	9	11	2/4
1.15		-	-		-			Mazurak	38	2	7	9	29/66
Goal	tending	G	٩A	sv	%	W-L-T		Schneekloth		2	4	6	7/14
	Goehring		27		13			Murphy	23	1	5	6	6/23
	n Schweitzer		02		62			Philion	14	1	4	5	3/6
	Totals		95		94	30-8-1		Goehring	31	0	3	3	0/0
	Totals		83		77	8-30-1		D'Connell	22	0	3	3	9/29
	shutouts: Go							Possin	10	1	0	1	6/12
5.10			· و·	,				Kollar	13	0	1	1	1/2
	4	~~	~ ~	2				enny	5	0	0	0	0/0
		99	8-5	99				Totals					323/772
								Totals					366/923
	WCHA	СН.	AM	IPIC	DN S	5	opp	i o tuis				_, .	500, 225
							Goal	tending	GA	A	sv	%	W-L-T
Over	all: 32-6-2							Goehring		40	.9		22-5-2
WCH	A: 24-2-2 (1s	st)						Kollar		40 87	.9		10-1-0
Coac	h: Dean Blai	5						Totals		58	.90		32-6-2
	ains: Adam (Cald	er (C), Dav	vid ⊦	loogs-		Totals		94	.87		6-32-2
Capt	unis. Addini												J J Z Z
	(A), Brad Will									na 3			
								shutouts: Go		ng 3.			
teen		iams	son (A)	v	3-0				ng 3.			

N6

N7

O31 Minnesota-Duluth* W

Clarkson

Clarkson

4-1 w 6-2

w 5-1

1999-00

NCAA CHAMPIONS

WCHA CHAMPIONS

6-1

Overall: 31-8-5 WCHA: 17-6-5 (1st) Coach: Dean Blais Captains: Peter Armbrust (C), Jason Ulmer (A), Lee Goren (A)

O15 Team Canada (Ex.) W

015	Team Cana		Ex.)	W		6-1	
019	Manitoba (Ex.)		W		6-4	
022	Minnesota*			Т		2-2	OT
O23 O29	Minnesota*			N N		3-2	
O29 O30	Clarkson Clarkson			W W		4-1 6-5	
N5	St. Cloud St	tate	*	Ŵ		6-0	
N6	St. Cloud St			w		4-3	
N12	Alaska Anch	ora	ge*	W	/	7-1	
N13	Alaska Anch	ora	ge*	W	/	3-0	
N19	MSU-Mank			W		5-1	
N20	MSU-Mank	ato'	ĸ-	L		5-6	
N27 N28	Vermont@		~	N L		8-0	
N28 D3	New Hamps Minnesota-I			N N		2-6 6-3	
D4	Minnesota-l			Ŵ		5-4	
D10	Denver*			w	1	7-3	
D11	Denver*			L		2-7	
D27	Miami (OH)			W		5-2	
D28	Wisconsin^			W		3-2	OT
J7	Colorado C		-	Т		1-1	
J8 J14	Colorado C Wisconsin*	olle	ge*	N L		4-0	от
J14 J15	Wisconsin*			L		2-3 5-6	
J21	Minnesota	ĸ-		Ň		1-0	01
J22	Minnesota			L		2-5	
J28	Michigan Te	ch*		W	/	5-0	
J29	Michigan Te	ch*		W	1 '	11-1	
F4	St. Cloud Sta			L		0-3	
F5	St. Cloud St			Т			OT
F11 F12	Alaska Anc					2-1 6-3	
F12 F18	Alaska Anc Minnesota					0-0	
F19	Minnesota					4-1	
F25	MSU-Manka			Т		3-3	ОТ
F26	MSU-Manka	to*		Т		1-1	OT
				N	,	9-2	
М3	Bemidji Sta						
M4	Bemidji Sta	ite		N		9-2 6-3	
M4 WCH	Bemidji Sta A PLAYOFFS	ite		W	1	6-3	
M4 WCH M10	Bemidji Sta A PLAYOFFS Denver**	ite		w w	ı ı	6-3 4-0	
M4 WCH M10 M11	Bemidji Sta A PLAYOFFS Denver** Denver**	ite		W W L	, ,	6-3 4-0 1-2	
M4 WCH M10	Bemidji Sta A PLAYOFFS Denver** Denver**	ite	te#	w w	, , ,	6-3 4-0	
M4 WCH M10 M11 M12	Bemidji Sta A PLAYOFFS Denver** Denver** Denver**	l Sta	te#	N N L N	 	6-3 4-0 1-2 9-4	
M4 WCH M10 M11 M12 M17 M18 NCA	Bemidji Sta A PLAYOFFS Denver** Denver** Vs. St. Cloud vs. Wisconsi A PLAYOFFS	l Sta n#	te#	W L W W	 	6-3 4-0 1-2 9-4 7-3 5-3	
M4 WCH M10 M11 M12 M17 M18 NCA/ M25	Bemidji Sta A PLAYOFFS Denver** Denver** Denver** vs. St. Cloud vs. Wisconsi A PLAYOFFS vs. Niagara\$	l Sta n#	te#	W L W W	 	6-3 4-0 1-2 9-4 7-3 5-3 4-1	
M4 WCH M10 M11 M12 M17 M18 NCA M25 A6	Bemidji Sta A PLAYOFFS Denver** Denver** Denver** vs. St. Cloud vs. Wisconsi A PLAYOFFS vs. Niagara vs. Maine%	l Sta n#		W L W W W W		6-3 4-0 1-2 9-4 7-3 5-3 4-1 2-0	
M4 WCH. M10 M11 M12 M17 M18 NCAA M25 A6 A8	Bemidji Sta A PLAYOFFS Denver** Denver** Denver** vs. St. Cloud vs. Wisconsi vs. Wisconsi vs. Wisconsi vs. Magara vs. Maine% vs. Boston C	l Sta n#		W L W W		6-3 4-0 1-2 9-4 7-3 5-3 4-1	
M4 WCH M10 M11 M12 M17 M18 NCA M25 A6 A8 * WCf	Bemidji Sta A PLAYOFFS Denver** Denver** Denver** vs. St. Cloud vs. Wisconsi A PLAYOFFS vs. Najara vs. Maine% vs. Boston C dA Game	ite Sta n#	ge&	W W W W W W W W W W	1 1 1 1 1 1	6-3 4-0 1-2 9-4 7-3 5-3 4-1 2-0 4-2	
M4 WCH M10 M11 M12 M17 M18 NCA M25 A6 A8 * WCH @ New	Bemidji Sta A PLAYOFFS Denver** Denver** Denver** vs. St. Cloud vs. Wisconsi A PLAYOFFS vs. Niagaras vs. Maine% vs. Boston C dA Game v Hampshire	ite Sta n# Colle	ge& sic ([W L W W W W W Durha	 	6-3 4-0 1-2 9-4 7-3 5-3 4-1 2-0 4-2 N.H.)	
M4 WCH M10 M11 M12 M17 M18 NCA M25 A6 A8 * WCH @ New ^^ Bc	Bemidji Sta A PLAYOFFS Denver** Denver** Denver** vs. St. Cloud vs. Wisconsi A PLAYOFFS vs. Najara vs. Maine% vs. Boston C dA Game	ite Sta n# Colle Clas	ge& sic (L (Milv	N L N N N N Ourhc vauk	 	6-3 4-0 1-2 9-4 7-3 5-3 4-1 2-0 4-2 N.H.)	
M4 WCH M10 M11 M12 M17 M18 NCAA M25 A6 A8 * WCH @ New ^^ Bc ** WCH	Bemidji Sta A PLAYOFFS Denver** Denver** Denver** vs. St. Cloud vs. Wisconsi A PLAYOFFS vs. Niagara\$ vs. Maine% vs. Boston C AGame v Hampshire adger Showdo	ite Sta n# Clas own d Pl	ge& sic (L (Milv layof	W L W W W W W W W W W W W W W W W W W W	 	6-3 4-0 1-2 9-4 7-3 5-3 4-1 2-0 4-2 N.H.)	
M4 WCH. M10 M11 M12 M17 M18 NCA M25 A6 A8 *WCF @Nev ^^Bc **WCF #WCF \$NCA	Bemidji Sta A PLAYOFFS Denver** Denver** Vs. St. Cloud vs. Wisconsi A PLAYOFFS vs. Niagara§ vs. Naiagara§ vs. Naia	l Sta n# Class own nd Pl (Min mal (ge& sic (E (Milv layof neap (Mini	W L W W W W W W W W W W W W W W W W W W	I I I I I I I I I I I I I I I I I I I	6-3 4-0 1-2 9-4 7-3 5-3 4-1 2-0 4-2 N.H.)	
M4 WCH. M10 M11 M12 M17 M18 NCAA M25 A6 A8 * WCA @ New ^ Ba * WCA # WCA \$ NCAA \$ NCAA	Bemidji Sta A PLAYOFFS Denver** Denver** Denver** vs. St. Cloud vs. Wisconsi A PLAYOFFS vs. Niagara§ vs. Maine% vs. Boston CC HA Game v Hampshire idger Showdo HA First Roui HA Final Five u A West Regio mifinal Game	l Sta n# Colle Class own on d Pl (Min on al (Pro	ge& sic (L (Milv layof neap (Mini vider	W L W W W W W W W W W W W W W W W W W W	I I I I I I I I I I I I I I I I I I I	6-3 4-0 1-2 9-4 7-3 5-3 4-1 2-0 4-2 N.H.)	
M4 WCH. M10 M11 M12 M17 M18 NCAA M25 A6 A8 * WCA @ New ^^ Bc * WCA # WCA \$ NCAA \$ NCAA * WCA * WCA	Bemidji Sta A PLAYOFFS Denver** Denver** Vs. St. Cloud vs. Wisconsi A PLAYOFFS vs. Niagara§ vs. Naiagara§ vs. Naia	l Sta n# Colle Class own on d Pl (Min on al (Pro	ge& sic (L (Milv layof neap (Mini vider	W L W W W W W W W W W W W W W W W W W W	I I I I I I I I I I I I I I I I I I I	6-3 4-0 1-2 9-4 7-3 5-3 4-1 2-0 4-2 N.H.)	
M4 WCH, M10 M11 M12 M17 M18 NCA/ M25 A6 A8 **WCf A8 **WCf **WCf \$ NCA **WCf \$ NCA **WCf	Bemidji Sta A PLAYOFFS Denver** Denver** Denver** Vs. St. Cloud vs. Wisconsi A PLAYOFFS vs. Niagaraŝ vs. Maine% vs. Boston C A Game v Hampshire dger Showdo HA First Rour HA Final Five A West Regid infinal Game e Game (Provi	il Sta n# colle Class own d Pl (Min (Min (Pro ideno	ge& sic ([(Milv layof neap (Mini vider vider vider R.	W W L W W W W W W W W W W W W W W W W W	ן ן ן ו ו ג.ו.)	6-3 4-0 1-2 9-4 7-3 5-3 4-1 2-0 4-2 <i>N.H.)</i> <i>Vis.)</i>	D /M
M4 WCH. M10 M11 M12 M17 M18 NCA4 M25 A6 A8 *WCH @New ^^ Ba **WC # WCC \$ NCC4 \$ STCF \$	Bemidji Sta A PLAYOFFS Denver** Denver** vs. St. Cloud vs. Wisconsi A PLAYOFFS vs. Niagara vs. Maine% vs. Maine% vs. Boston C HA Game v Hampshire adger Showddo HA Finst Roun HA Finst Roun HA Final Five A West Regionifinal Game e Game (Provi -00 Stats	il Sta n# Class own d Pl (Min onal ((Pro ideno GP	ge& sic (L (Milv layof near (Mini vider vider ce, R. G	W K L W W W W W W W W W W W W W W W W W	I I I I I I I I I I I I I I I I I I I	6-3 4-0 1-2 9-4 7-3 5-3 4-1 2-0 4-2 <i>N.H.)</i> <i>Vis.)</i>	P/M
M4 WCH, M10 M11 M12 M17 M18 NCA/ M25 A6 A8 **WCf A8 **WCf **WCf \$ NCA **WCf \$ NCA **WCf	Bemidji Sta A PLAYOFFS Denver** Denver** vs. St. Cloud vs. Wisconsi A PLAYOFFS vs. Niagara§ vs. Naigara§ vs.	il Sta n# colle Class own d Pl (Min (Min (Pro ideno	ge& sic ([(Milv layof neap (Mini vider vider vider R.	W W L W W W W W W W W W W W W W W W W W	ן ן ן ו ו ג.ו.)	6-3 4-0 1-2 9-4 7-3 5-3 4-1 2-0 4-2 <i>N.H.)</i> <i>Vis.)</i>	P/M 1/42 3/16
M4 WCH. M10 M11 M12 M17 M17 M18 NCA/ M25 A6 A8 **WC/ **WC/ **WC/ **WC/ **WC/ **WC/ **WC/ **WC/ **WC/ **WC/ **WC/ **WC/ ***WC/ ***WC/ *** **WC/ *** **WC/ *** *** *** *** *** *** *** *** *** *	Bemidji Sta A PLAYOFFS Denver** Denver** vs. St. Cloud vs. Wisconsi A PLAYOFFS vs. Niagara§ vs. Naigara§ vs.	I Sta n# Collection Class Sown on al ((Pro idention idention dentional) (Pro idention dentional) (Pro identional) ((Pro identional) ((Pro identional)	ge& sic (L (Milv layof neap (Minu vider ce, R. G 34	W K L W W W W W W W W W W W W W W W W W	I I I I I I I I I I I I I I I I I I I	6-3 4-0 1-2 9-4 7-3 5-3 4-1 2-0 4-2 <i>N.H.)</i> <i>Vis.)</i>	1/42
M4 WCH. M10 M11 M12 M17 M18 NCA/ M25 A6 A8 ** WCf @ Nev ^^ Bc ** WCf % Ser & Title 1999 Lee G Jeff P. Jason Bryar	Bemidji Sta A PLAYOFFS Denver** Denver** Denver** Denver** vs. St. Cloud vs. Wisconsi A PLAYOFFS vs. Niagara\$ vs. Maine% vs. Boston C 4A Game v Hampshire idger Showde HA First Rou HA First Rou HA First Rou HA Final Five A West Regio chinal Game e Game (Provi -00 Stats oren anzer Ulmer Lundbohm	I Sta n# Colle Class own od Pl (Mini nal) (Pro GP 44 44 44 44	ge& sic (Ľ (Milv layof near (Minu vider ce, R. 34 19 18 22	M L M W W W W W W W W W W W W W W W W W	I I I I I I I I I I I I I I I I I I I	6-3 4-0 1-2 9-4 7-3 5-3 4-1 2-0 4-2 Wis.)	1/42 3/16 7/33 7/14
M4 WCH. M10 M11 M12 M17 M18 NCA/ M25 A6 A8 **WC/ @Nev ^^ Bc **WC/ %Serc & Title \$ NCA/ # WCI \$ NCA/ # WCI \$ NCA/ # WCI \$ NCA/ # DI # DI # DI # DI # DI # DI # DI # DI	Bemidji Sta A PLAYOFFS Denver** Denver** Vs. St. Cloud vs. Wisconsi A PLAYOFFS vs. Niagara vs. Maine% vs. Maine% vs. Boston C HA Game v Hampshire adger Showddc HA Finst Rouu HA Finst Rouu HA Finst Rouu HA Final Five a Game (Provi -00 Stats oren anzer Ulmer b Lundbohm Bayda	I Sta n# collection Class own d Pl (Min onal ((Pro idention d	ge& sic (L (Milv layof near (Minu vider ce, R. 34 19 18 22 17	M M L M W W W W W W W W W W W W W W W W	I I I I I I I I I I I I I I I I I I I	6-3 4-0 1-2 9-4 7-3 5-3 4-1 2-0 4-2 Wis.)	1/42 3/16 7/33 7/14 5/30
M4 WCH. M10 M11 M12 M17 M18 NCAJ M25 A6 A8 *WCF @Nev A6 A8 *WCF @Nev A6 Ser & Title SNCA %Ser & Title 1999 Lee G Jeff P. Jason Bryar Bryar Ryan Wes I	Bemidji Sta A PLAYOFFS Denver** Denver** Vs. St. Cloud vs. Wisconsi A PLAYOFFS vs. Niagara§ vs. Naiagara§ vs. Naia	I Sta n# collection Class own d Pl (Min onal ((Pro idenoi d	ge& sic (L (Milv layof neap (Minu vider ce, R. 34 19 18 22 17 15	 M M M W W	I I I I I I I I I I I I I I I I I I I	6-3 4-0 1-2 9-4 7-3 5-3 4-1 2-0 4-2 <i>N.H.)</i> <i>Vis.)</i>	1/42 3/16 7/33 7/14 5/30 3/16
M4 WCH. M10 M11 M12 M17 M18 NCAJ M17 M18 NCAJ M25 A6 M25 A8 **WCł @Nev A8 **WCł @Nev A8 **WCł @Nev A8 **WCł %Ser \$NCAJ \$NCAJ	Bemidji Sta A PLAYOFFS Denver** Denver** Denver** vs. St. Cloud vs. Wisconsi A PLAYOFFS vs. Niagara§ vs. Naigara§ vs. Naig	Collection Collection Collection Class Class	ge& sic (L (Milv layof near (Minn vider ce, R. 34 19 18 22 17 15 6	W L W W W W W W W W	I I I I I I I I I I I I I I I I I I I	6-3 4-0 1-2 9-4 7-3 5-3 4-1 2-0 4-2 Wis.) Vis.)	1/42 3/16 7/33 7/14 5/30 3/16 5/60
M4 WCH. M10 M11 M12 M17 M18 NCAA M25 A6 A8 * WCf @ Nev A8 * WCf @ Nev A8 * WCf % Ser & Title Use G Jeff P. Jason Bryar Ryan Wes L Travis Brad	Bemidji Sta A PLAYOFFS Denver** Denver** Denver** vs. St. Cloud vs. Wisconsi A PLAYOFFS vs. Niagara\$ vs. Naiane% vs. Boston CC 4A Game v Hampshire idger Showda CHA First Rouin HA Final Five (A West Regionifinal Game e Game (Provin -00 Stats oren anzer Ulmer Ulmer Ulmer Ulmer Ulmer Ulmer Ulmer Ulmer Ulmer Ulmer Sayda Dorey Roche DeFauw	Collee Collee Class own onal Pl (Minal I) (Pro GP 444 44 44 44 44 44 44 44 44 44 44 44	ge& sic (L (Milv layof near (Minu vider ce, R. 34 19 18 22 17 15 6 13	W W W W W W W W	I I I I I I I I I I I I I I I I I I I	6-3 4-0 1-2 9-4 7-3 5-3 4-1 2-0 4-2 Wis.) Vis.)	1/42 3/16 7/33 7/14 5/30 3/16 5/60 5/52
M4 WCH. M10 M11 M12 M17 M18 NCAJ M17 M18 NCAJ M25 A6 A8 **WCf @Nev ^^ B0 ** WCf #WCf \$ NCAJ # WCf \$ STCA # WCf \$ STCA # WCf # WCf \$ STCA # WCf # WCf \$ STCA # WCf # WCf \$ STCA # WCf # WCf \$ STCA # WCf \$ STCA \$ STCA	Bemidji Sta A PLAYOFFS Denver** Denver** Denver** Denver** vs. St. Cloud vs. Wisconsi A PLAYOFFS vs. Niagaraŝ vs. Naiae% A PLAYOFFS vs. Niagaraŝ vs. Naiae% dy A Game v Hampshire idger Showdo CHA First Roui HA Final Five da Game (Provi -00 Stats oren anzer Ulmer Lundbohm Bayda Dorey Roche DeFauw karperud	L Star n# Collection Class own ond Pl (Min onal ((Pro idention (Pro idention (Pro idention (Pro idention (A4 44 44 44 44 44 43 37	ge& sic (L (Milv layof near (Minu vider ce, R 34 19 18 22 17 15 6 13 11	W L W W W W W W W W W W W W W W W W W W	 I I	6-3 4-0 1-2 9-4 7-3 5-3 4-1 2-0 4-2 N.H.) Vis.) 22 8 22 8 22 8 20 22 8 20 22 8 20 20 22 8 20 20 20 20 20 20 20 20 20 20	1/42 3/16 7/33 7/14 5/30 3/16 5/60 5/52 3/16
M4 WCH. M10 M11 M12 M17 M18 NCA/ M25 A6 A8 ** WCf @ Net ^^ Bc ** WCf **	Bemidji Sta A PLAYOFFS Denver** Denver** Denver** vs. St. Cloud vs. Wisconsi A PLAYOFFS vs. Niagara\$ vs. Naiane% vs. Boston CC 4A Game v Hampshire idger Showda CHA First Rouin HA Final Five (A West Regionifinal Game e Game (Provin -00 Stats oren anzer Ulmer Ulmer Ulmer Ulmer Ulmer Ulmer Ulmer Ulmer Ulmer Ulmer Sayda Dorey Roche DeFauw	Collee Collee Class own onal Pl (Minal I) (Pro GP 444 44 44 44 44 44 44 44 44 44 44 44	ge& sic (L (Milv layof near (Minu vider ce, R. 34 19 18 22 17 15 6 13	W L W W W W W W W W W W W W W W W W W W	I I I I I I I I I I I I I I I I I I I	6-3 4-0 1-2 9-4 7-3 5-3 4-1 2-0 4-2 N.H.) Vis.) 22 8 8 8 20 22 8 8 8 20 22 8 8 20 20 8 15 20 20 8 15 20 15 15 15 15 15 15 15 15 15 15	1/42 3/16 7/33 7/14 5/30 3/16 5/60 5/52 3/16 2/24
M4 WCH. M10 M11 M12 M17 M18 NCAJ M25 A6 A8 * WCH @ Nev A6 A8 * WCH @ Nev A6 B Nev A6 Ser & Title S NCA % Ser & Title S Ser B Ser Tayson Bryarn Bryarn Bryarn Ser Aaron Bryarn Ser Aaron Bryarn Ser Aaron Bryarn Ser Aaron Bryarn Kyan Wes L Travis Brad I Tim S Aaron Kevin S	Bemidji Sta A PLAYOFFS Denver** Denver** Vs. St. Cloud vs. Wisconsi A PLAYOFFS vs. Niagara vs. Naine% vs. Maine% vs. Boston C HA Game v Hampshire adger Showddc HA First Rouu HA Finst Rouu HA Finst Rouu HA Final Five a Game (Provi -00 Stats oren anzer Ulmer bundbohm Bayda Dorey Roche DeFauw karperud Schneekloth	te Sta n# Colles Class own ond Pl (Minl (Pro den) GP 44 44 44 44 44 44 44 43 37 37 37	ge& sic (L (Milv layof near (Minv vider vider 18 22 17 15 6 13 11 3	W L W W W W W W W W W W W W W W W W W W	 I I	6-3 4-0 1-2 9-4 7-3 5-3 4-1 2-0 4-2 <i>N.H.)</i> <i>Vis.)</i>	1/42 3/16 7/33 7/14 5/30 3/16 5/60 5/52 3/16

Mike Commodore	38	5	7	12	59/154
Trevor Hammer	34	2	10	12	7/14
Peter Armbrust	43	1	10	11	11/33
Tim O'Connell	38	0	9	9	18/52
Chris Leinweber	36	0	8	8	8/16
Paul Murphy	15	0	7	7	2/4
Jeff Yurecko	14	2	1	3	4/8
Karl Goehring	30	0	2	2	2/4
Adrian Hasbargen	7	0	2	2	2/4
Andy Kollar	15	0	1	1	2/4
Mike Possin	7	0	0	0	4/8
Pat Kenny	4	0	0	0	0/0
Jason Endres	2	0	0	0	0/0
UND Totals	44	192	319	511	301/703
Opp Totals	44	97	153	250	280/610
Goaltending	G	AA	s١	/%	W-L-T
Jason Endres	1	.73	.8	67	1-0-0
Karl Goehring	1	.89	.9	27	19-6-4
Andy Kollar	2	.66	.9	09	11-2-1
UND Totals	2	.18	.9	20	31-8-5
Opp Totals	4	.31	.8	85	8-31-5
UND shutouts: Go	ehr	ing 8	B, Ko	lar 1	•

2000-01

WCHA CHAMPIONS

D10	Denver*			V	V	7-3	-			
D11	Denver*			L	-	2-7		all: 29-8-9		
D27	Miami (OH)^^		V	V	5-2		A: 18-4-6 (1st)		
D28	Wisconsin	~ ^		V	V	3-2 OT		h: Dean Blais	10	1
J7	Colorado	Colle	ge*	1		1-1		ains: Jeff Panzer (C), Ka	ri Goe	enring (A),
J8	Colorado	Colle	ge*	V	v	4-0	Bryar	n Lundbohm (A)		
J14	Wisconsin	÷		L	-	2-3 OT	01	N. U. Stra	-	2 2 OT
J15	Wisconsin	÷		L	-	5-6 OT	06	vs. New Hampshire@	T T	2-2 OT 5-5 OT
J21	Minnesot	a*		v	V	1-0	07 013	vs. Michigan@ Maine	T	1-1 OT
J22	Minnesot	a*		L		2-5	013	Maine	w	4-2
J28	Michigan			V		5-0	014 020		L	4-2 4-5
J29	Michigan			V	V 1	1-1		Michigan Tech* Michigan Tech*	w	4-5 5-2
F4	St. Cloud S			L		0-3	021 027	MSU-Mankato*	L	5-∠ 2-6
F5	St. Cloud S			٦		1-1 OT	027	MSU-Mankato*	Ŵ	2-0 6-1
F11	Alaska An				-	2-1	028 N3	Denver*	W	5-2
F12	Alaska An				-	6-3	N4	Denver*	W	5-2 7-4
F18	Minnesot					0-0	N10		w	7-4 7-5
F19	Minnesot		luth			4-1	N11	Minnesota*	т	7-5 5-5 OT
F25	MSU-Man			٦		3-3 OT	N17	Minnesota-Duluth*	ŵ	5-3 01
F26	MSU-Manl			٦		1-1 OT	N18	Minnesota-Duluth*	w	5-2
М3	Bemidji S			V		9-2	N24	St. Lawrence	w	5-2 6-1
M4	Bemidji S			V	V	6-3	N25	St. Lawrence	w	4-2
	A PLAYOFF	S					D1	Alaska Anchorage*	W	4-2
	Denver**			V	-	4-0	D2	Alaska Anchorage*	ŵ	
	Denver**			L		1-2	D2 D8	Colorado College*	L	3-0 4-6
	Denver**			V		9-4	D9	Colorado College*	Ŵ	4-3 OT
M17			te#	V		7-3	D29	vs. Boston University^	L	3-4
	vs. Wiscon			V	V	5-3	D30	vs. Princeton^	Ŵ	5-4
	A PLAYOFF						J12	Minnesota*	ŵ	4-1
	vs. Niagara			V		4-1	J13	Minnesota*	Ľ	1-5
A6	vs. Maine%			V	-	2-0	J19	MSU-Mankato*	Ť	3-3 OT
A8	vs. Boston	Colle	ge&	V	V	4-2	J20	MSU-Mankato*	w	5-1
	HA Game	~		. ,			J26	St. Cloud State*	w	4-3
	w Hampshir						J27	St. Cloud State*	w	4-3
	adger Showe				ee, v	/IS.)	F2	Minnesota-Duluth*	W	6-2
	CHA First Ro						F3	Minnesota-Duluth*	W	4-3
	HA Final Five			,			F9	Wisconsin*	т	3-3 OT
	AA West Reg						F10	Wisconsin*	Ť	4-4 OT
	mifinal Gam e Game (Pro				<i>(.1.)</i>		F16	Denver*	т	3-3 OT
a mi	e Gume (Pro	viueri	се, п.	1.)			F17	Denver*	w	3-0
1000	-00 Stats	GP	G	А	Р	P/M	F23	Michigan Tech*	Т	2-2
	Goren	44	34	29	63	21/42	F24	Michigan Tech*	W	3-1
	anzer	44	19	44	63	8/16	M2	Bemidji State	W	5-1
	n Ulmer	44	18	39	57	7/33	M3	Bemidji State	W	6-3
	n Lundbohn		22	22	44	7/14	WCH	A PLAYOFFS		
	Bayda	44	17	22	44 40	15/30	M9	Minnesota-Duluth**	L	2-3
	Dorey	39	15	13	28	8/16	M10	Minnesota-Duluth**	w	6-2
	s Roche	42	6	22	28	26/60	M11	Minnesota-Duluth**	w	4-0
	DeFauw	42	13	22	20	26/52	M16	vs. Colorado College#	W	2-1
	Skarperud	43 37	11	10	22	20/32 8/16	M17	vs. St. Cloud State#	L	5-6 OT
	schneeklotl		3	14	17	12/24	NCA	A PLAYOFFS		
	n Spiewak	37	8	8	16	12/24	M24	vs. Colorado College\$	W	4-1
	n Noterman		0 7	0 8	15	13/20	A5	vs. Michigan State%	W	2-0
	l Mazurak	25	5	0 10	15	11/33	A7	vs. Boston College&	L	2-3 OT
Ryan		40	4	11	15	10/20	* WCI	HA Game		
nyun	indic	-10	-		.5	10/20				

% Semifinal Game & Title Game (Alba			N.Y.)			M M W
2000-01 Stats	GP	G	A	Р	P/M	M
Jeff Panzer	46	26	55	81	14/28	M
Bryan Lundbohm	46	32	37	69	19/38	! F.
Ryan Bayda	46	25	34	59	24/48	*1
Travis Roche	46	11	38	49	21/42	**
Wes Dorey	46	17	20	37	16/32	@
Jason Notermann	45	11	17	28	17/45	at
Kevin Spiewak	46	7	21	28	19/38	# C
Chad Mazurak	46	7	19	26	30/68	
Tim Skarperud	46	10	14	24	11/22	20
Aaron Schneeklot	h46	6	15	21	18/36	Ry
David Lundbohm	39	9	10	19	14/28	Tir
Trevor Hammer	44	2	8	10	14/28	Bra
David Hale	44	4	5	9	37/77	Aa
Paul Murphy	32	1	7	8	3/6	Da
Quinn Fylling	42	4	3	7	7/25	Ja
Pat O'Leary	33	4	3	7	9/29	Ch
Chris Leinweber	43	1	6	7	16/32	Ke
Tyler Palmiscno	30	3	2	5	3/6	Ry
Adrian Hasbargen	25	2	2	4	7/14	Ar
Ryan Hale	8	1	1	2	5/10	Ja
Karl Goehring	30	0	2	2	0/0	Ch
Derrick Byfuglien	6	0	1	1	1/2	Ro
Andy Kollar	19	0	0	0	1/2	Da
Mike Possin	6	0	0	0	2/4	Bri
Nate Wright	1	0	0	0	1/2	Ma
Jeff Yurecko	15	0	0	0	8/16	Ni
UND Totals	46	183	320	503	321/686	Ту
Opp Totals	46	121	197	318	335/727	Ry
						De
Goaltending	G	AA	S۱	/%	W-L-T	Ch
Karl Goehring	2	.38	.9	18	16-6-6	Jal
Andy Kollar	2	.66)11	13-2-3	Br
Ryan Sofie	4	.02	.7	78	0-0-0	Ar
UND Totals	2	.57	.9	14	29-8-9	U١
Opp Totals	3	.89	.8	87	8-29-9	Op
UND shutouts: Go	ehr	ing 3	3, Ko	llar 1		Go

@ Icebreaker Invitational (Ann Arbor, Mich.)

\$ NCAA East Regional (Worcester, Mass.)

^ Badger Showdown (Milwaukee)

** WCHA First Round Playoffs

% Semifinal Game (Albany, NY)

WCHA Final Five (St. Paul)

2001-02 Overall: 16-19-2 WCHA: 11-15-2 (t-6th) Coach: Dean Blais

UND Totals Captains: Chad Mazurak (C), Ryan Bayda (A), Opp Totals UND shutouts: Kollar 1. Aaron Schneekloth (A)

S28 O5 O12 O13 O19 O20 O26 O27	Maine Wisconsin* Wisconsin*	W L W W L L W	4-1 5-7 6-2 2-0 3-2 1-5 2-3 6-4
N2	St. Cloud State*	L	4-8
N3	St. Cloud State*	L	1-6
N16	MSU, Mankato*	W	6-3
N17	MSU, Mankato*	Т	2-2 OT
N30 D1	MSU, Mankato* MSU, Mankato*	L	4-6 0-6
D7	Wisconsin*	L.	6-7 OT
D8	Wisconsin*	L	1-3
D8 D14	St. Lawrence	Ŵ	2-1
D14	St. Lawrence	Ŵ	5-2
D28	Michigan#	Ŵ	5-4 OT
D29	Michigan State#	ŵ	5-4 OT
J5	Minnesota*	w	4-3
J6	Minnesota*	Ľ	1-2
J11	Alaska Anchorage*	Ē	1-2
J12	Alaska Anchorage*	Ŧ	4-4 OT
J18	Colorado College*	L	5-6
J19	Colorado College*	L	1-3
J25	Michigan Tech*	W	5-1
J26	Michigan Tech*	W	5-3
F8	Minnesota*	L	4-6

F9	Minnesota	*		L	-	3-4
F15	Michigan T	ech	*	v	V 1	2-2
F16	Michigan T	ech	*	V	V	4-3
F22	Minnesota-	Dul	uth*	L	-	2-3
F23	Minnesota-	Dul	uth*	V	V	5-3
M1	Denver*			L	-	3-4 OT
M2	Denver*			v	V	4-1
WCH	A PLAYOFFS	5				
M8	Minnesota*	*		L	-	2-7
M9	Minnesota*	*		L		3-4 OT
! Fina	l game at old	Ral	ph Er	ngelst	ad A	Irena
* WCł	- HA Game			-		
**WC	HA First Rour	nd Pl	layof	fs		
@ U.S	. Hockey Hall	of F	ame	gam	e; Fir	st game
at nev	v Ralph Enge	lsta	d Are	ena		5
	at Lakes Invit				it)	
	-02 Stats	GP	G	Α	Ρ	P/M
	Bayda	37	19	28	47	22/52
	karperud	37	21	24	45	16/40
	on Bochenski	36	17	15	32	18/36
Aaron	Schneekloth	35	8	21	29	8/16
Davic	l Lundbohm	31	7	16	23	7/14
Jason	Notermann	37	7	15	22	13/26
Chad	Mazurak	32	7	14	21	16/32
Kevin	Spiewak	37	8	9	17	14/36
Ryan		37	8	8	16	12/24
Andy	Schneider	35	3	11	14	27/65
Jame	s Massen	34	5	8	13	9/18
Chris	Fournier	28	4	9	13	11/22
Rory	McMahon	36	5	6	11	15/41
David	l Hale	34	4	5	9	26/63
Brian	Canady	36	4	4	8	23/49
Matt	Jones	37	2	5	7	10/20
Nick I	Fuher	33	2	2	4	4/8
Tyler	Palmiscno	20	2	2	4	0/0
Ryan	Connelly	23	1	3	4	11/22
Derel	< Faul	8	0	1	1	0/0
Chris	Leinweber	17	0	1	1	2/4
Jake I	Brandt	12	0	0	0	1/2
Brend	dan Connelly	6	0	0	0	1/2
Andy	Kollar	19	0	0	0	1/2
UND	Totals	37	134	207	341	269/598
Opp [¬]	Fotals	37	136	207	343	253/541
Carl	honding	~	AA	sv	0/	W-L-T
	tending Brandt		AA .23		% 02	W-L-I 4-4-0
	Siembida		.23 .63		02 87	4-4-0 5-6-1
	Kollar		.63 .65	.8 .8		5-6-1 7-9-1
Ryan			.05 .73			7-9-1 0-0-0
	Sone		./3		89	0-0-0

2002-03

3.60

3.55

.890

.895

w 6-0

w 8-2

w 5-2

w 4-3

т

т

4-4 OT

4-4 OT

16-19-2

19-16-2

Overall: 26-12-5 WCHA: 14-9-5 (4th) Coach: Dean Blais Captains: Ryan Hale (C), David Hale (A), Kevin Spiewak (A) O11 vs. Canisius! w 8-0 O12 vs. Michigan! W 5-4 O25 Niagara w 6-4 O26 Niagara w 5-3 N1 Princeton W 5-2 7-3 N2 Yale W N8 St. Cloud State* 1 3-7 N9 St. Cloud State* W 3-2 OT N15 Alaska Anchorage* w 4-2 N16 Alaska Anchorage* w 1-0 N22 Wisconsin* w 2-0 N23 Wisconsin* w 3-2 N29 Minnesota State* т 6-6 OT N30 Minnesota State* w 5-4 St. Cloud State* w 4-3 D6 St. Cloud State* D7 w 5-4

D13 Canisius

D14 Canisius

D27 Brown^

Bemidji State^

Colorado College*

Colorado College*

D28

J3

J4

斡

				-							-		
110 Minnor	***		v	,	4.2	N1	Vala			v		10.0	laka
J10 Minnes J11 Minnes			L		4-2 3-6	N1 N7	Yale Minnesota [*]	ĸ-		v		10-0 7-3	Jake N. Zie
J17 Alaska		*ane	V		3-0 11-2	N8	Minnesota			v		7-3 5-3	UND
J18 Alaska		5	v	-	3-0	N14			*	i		1-2	Opp
J31 Colorad			Ĺ		3-5	N15	St. Cloud St			v		2-1	UND
F1 Colorad	o Colle	ge*	L	-	1-4	N21	Denver*			V	V	8-2	_
F7 Michig			v		8-0	N22	Denver*			V		6-2	
F8 Michig		1*	L		2-5		Minnesota					5-4	Over
F14 Denver			T		3-3 OT	D13		Dul	uth			6-3	WCH
F15 Denver		*	L		1-2 1-2	D27	Findlay^			v		3-1 8-2	Coac
F21 Minnes F22 Minnes			L		1-2 4-5	D28 J2	Wayne Stat St. Cloud Sta			יי		8-2 4-4 OT	Capt
M1 Minnes					3-3 OT	J2 J3	St. Cloud St			v		3-1	Andy
M2 Minnes					2-3	J9	Alaska Anc					6-2	
M7 Wiscons			v		5-2	J10	Alaska Anc		-			2-2 OT	02
M8 Wiscons	in*		V	V	5-0	J16	Michigan Te		-	V	V	8-4	08
WCHA PLAYC	FFS					J17	Michigan Te	ch*		V	V	4-0	O9 O15
M14 Denver			L		1-4	J23	Minnesota*			V		4-2	015
M15 Denver			V		3-2 OT	J24	Minnesota*			L		1-2	022
M16 Denver		.	V	-	3-2 OT	J30	Denver*			V		6-1	023
M20 vs. Minr		Dulut	n# L	-	1-2	J31	Denver*			1		1-1 OT	029
MCAA PLAYO M28 vs. Ferri			L		2-5	F6 F7	Wisconsin* Wisconsin*			L		3-4 OT 2-5	O30
* WCHA Game	s state.	Ş		-	2-3	F13	Colorado C	ماله	*an	v		2-3 5-2	N5
! College Hock	ov Shou	icase	(Ruff	alo	NY)	F14	Colorado C		-	i		1-4	N6
^ Subway Holi						F20	Minnesota S			v		6-3	N12
**WCHA First I						F21	Minnesota S	State	e*	v	V	10-1	N13
# WCHA Final I	ive (St.	Paul)				F27	Minnesota [Dulu	uth*	V	V	4-1	N19
\$ NCAA West	Region	al (Mi	nnea	poli	s)	F28	Minnesota [Dulu	uth*	V	V	2-1	N20 N26
						M5	Michigan T			v		5-1	N27
2002-03 Stat			Α	P	P/M	M6	Michigan T		*	V	V	5-1	D3
Brandon Boche Zach Parise	nski 43 39		27 35	62 61	21/42 17/34		A PLAYOFFS		**	v		6-2	D4
David Lundbo			35 37	52	5/10		Michigan Te Michigan Te			v		6-2 4-3 OT	D10
Andy Schneid			30	41	26/52		vs. Alaska A					4-2	D11
Jason Noterm			22	37	10/28		vs. Minneso		orug	L 1.0		4-5	D17
James Masser			20	35	6/12		PLAYOFFS						D18
Quinn Fylling	41	6	24	30	9/18	M26	vs. Holy Cro	ss\$		V	V	3-0	D19
Kevin Spiewal	42	15	14	29	13/45	M27	vs. Denver\$			L	-	0-1	J7
Nick Fuher	40		17	25	14/39	@ U.S	Hockey Hall	of F	ame	Gam	е		J8 J14
Rory McMaho			13	20	13/48		IA Game						J14 J15
Mike Prpich	40		9	17	22/55		way Holiday				d Foi	rks)	J28
David Hale	26		6	8	19/49		HA First Rour						J29
Ryan Hale	41		4	7	10/31		HA Final Five				~		F4
Lee Marvin Matt Jones	30 39		6 6	7 7	3/6 13/26	S NCA Colo.)	A West Regio	nai	(COI	oraac	o spi	rings,	F5
Ryan Connelly			5	5	10/28	C010.)							F18
Chris Leinweb			3	4	7/14	2003	-04 Stats	GP	G	А	Р	P/M	F19
Matt Greene	39		4	4	62/135		on Bochenski		27	33	60	-	F26
Brian Canady	26	1	2	3	10/42	Zach	Parise	37	23	32	55	12/24	F27
Colby Genow	iy 31	1	2	3	12/24	Brady	Murray	37	19	27	46	16/32	M4 M5
Tyler Palmiscr			1	2	3/6		Genoway	40	11	23	34	11/22	WCH
Jake Brandt	24		2	2	1/10		Stafford	36	11	21	32	15/30	M11
Josh Siembida			1	1	0/0		Lundbohm		15	15	30		M12
Ryan Sofie Marc Ranfranz	1		0 0	0 0	0/0 0/0	Nick I	n Fylling Tubor	39 39	12 10	15 15	27 25	10/20 11/22	M17
UND Totals					311/764		Porter	39 41	10	15	25	23/46	M18
Opp Totals					333/809		McMahon	41	10	11	21	13/26	M19
5pp .00015	.5	. 20					Jones	41	7	14	21	20/40	NCA
Goaltending	G	iAA	sv	%	W-L-T		Greene	40	1	16	17	43/86	M25
Jake Brandt	2	2.40		95	11-4-4	Mike	Prpich	37	9	6	15	42/95	M26
Josh Siembida		3.16		53	12-4-0	Ryan	Hale	36	3	9	12		A7 A9
Marc Ranfranz		2.35		93	3-4-1		Schneider	39	2	10	12		* WC
Ryan Sofie		0.00	1.0		0-0-0		ie Bina	31	1	7	8		** W0
UND Totals		2.74		77	26-12-5		Smaby	39	1	6	7		#WC
Opp Totals UND shutouts		3.93 t 4 R		87 117 2	12-26-5 Siem-		s Massen abian	20 12	1 3	5 2	6 5		\$ NCA
bida 1.	. Dranu	1 4, N	anna		, siem-		Canady	12	2	2	4		% NC
~							Palmiscno	12	2		3		& NC
	200	12 1	14				larvin	20	2	0	2		
	200	, 3 -0	/+			Scott	Foyt	2	0	0	0	0/0	2004
WCH	ACL		DI	אר	s		Ziegelmann	2	0		0		Colby Travis
WCH			r IC	, N			Brandt	22	0	0	0	-	Drew
Overall: 30-8-	3						n Parise	22	0	0	0	2/4	Rasti
WCHA: 20-5-3							Totals Totals					349/731	Rory
Coach: Dean						Opp 7	oldis	41	90	122	212	326/701	Nick
Captains: And		neider	· (C),	Ryaı	n Hale (A),								Brady
David Lundbo				-	,								Matt
													Chris
O4 Minnes					3-2								Erik F
O17 Boston	-		v		6-4								Quin
O18 Boston	colleg	e	L		1-2	Goalt	ending	G	AA	s٧	%	W-L-T	Andy Matt

								TM
10-0	Jake Brandt 2.25	.906	16-4-0		ie Bina	32 0	9 9	
7-3 5-3	N. Ziegelmann 2.77 UND Totals 2.17	.900 .906	0-0-0 30-8-3		Prpich Canady	41 7 36 4	1 8 4 8	
3-3 1-2	Opp Totals 4.39	.900	8-30-3		s Massen	41 2	5 7	
2-1	UND shutouts: Parise 2, Tean		0 50 5	Rylan		22 0	4 4	
8-2	,			Kyle F		25 1	2 3	8/16
6-2	2004-05	5			Smaby	44 1	2 3	
5-4	Overall: 25-15-5			Scott	,	10 0	2 2	
6-3	WCHA: 13-12-3 (5th)			Lee N		23 0	1 1	-
3-1 8-2	Coach: Dave Hakstol				Brandt Noureux	2 0 18 0	0 0	
4-4 OT	Captains: Matt Greene (C), M				n Parise	27 0	0 0	-
3-1	Andy Schneider (A), Rory Mo	Maho	n (A)		Totals	45 136 22		
6-2	02 Manitaka (Fu)	w		Opp 1	otals	45 103 12	72 275	348/731
2-2 OT	O2 Manitoba (Ex.) O8 Maine	W	8-3 4-3 OT					
8-4	O9 Maine	Ŵ	3-1		ending		SV%	W-L-T
4-0 4-2	O15 Minnesota State*	Т	2-2 OT		n Parise moureux	2.13 2.19	.917	17-7-3 7-8-2
4-2 1-2	O16 Minnesota State*	W	2-1		Brandt	2.19	.914 .895	7-8-2 1-0-0
6-1	O22 Minnesota*	w	4-2	UND		2.40	.912	25-15-5
1-1 OT	O23 Minnesota*	L	0-6	Opp1		2.99	.899	15-25-5
3-4 OT	O29 Boston College	L T	3-5 3-3 OT	UND	shutouts: Pa	rise 2.		
2-5	O30 Northeastern N5 Colorado College*	Ĺ	3-3 OT 2-3 OT					
5-2	N6 Colorado College*	w	2-3 01		2	005-06	5	
1-4	N12 Wisconsin*	L	0-1	Overa	all: 29-16-1		-	
6-3 10-1	N13 Wisconsin*	L	2-5		A: 16-12-0 (1	,		
4-1	N19 St. Cloud State*	w	4-1		n: Dave Hak			
2-1	N20 St. Cloud State*	W	3-1		ains: Matt S	maby (C), N	/ike Pr	pich (A),
5-1	N26 Michigan Tech*	W	6-3	Chris	Porter (A)			
5-1	N27 Michigan Tech* D3 Alaska Anchorage*	W W	3-2 4-2	02	Manitoba	(Ev.)	w	6-1
	D4 Alaska Anchorage*	L	1-2	08	vs. Miami@	• •	w	3-0
6-2 4-3 OT	D10 Minnesota Duluth*	w	5-1	09	vs. Michiga		L	0-3
4-3 OT 4-2	D11 Minnesota Duluth*	L	3-4	014	Northeast	ern	W	6-0
4-5	D17 Canisius	w	5-1	015	Northeast		w	2-1
	D18 Canisius	w	4-1	021	New Hamp		W	3-2
3-0	D19 USA Natl Jr Tm (Ex.) J7 Minnesota State*	L W	0-3 3-2	022	New Hamp Denver*	shire	T W	3-3 OT 3-1
0-1	J8 Minnesota State*	L	3-2 3-4	028	Denver*		L	2-7
	J14 Colorado College*	L	1-2	N4	Wisconsin	*	ĩ	2-4
rl(c)	J15 Colorado College*	Ĺ	0-1	N5	Wisconsin		L	1-4
orks)	J28 Bemidji State	т	3-3 OT	N11	Minnesota	Duluth*	W	5-3
	J29 Bemidji State	w	3-1	N12	Minnesota		W	7-4
orings,	F4 Denver*	L	2-4	N18	St. Cloud St		L	2-3
-	F5 Denver* F18 Alaska Anchorage*	L W	2-4 6-3	N19 D2	St. Cloud St		W W	3-2 6-1
	F19 Alaska Anchorage*	L	0-5 2-5	D2 D3	Michigan T Michigan T		W	8-1
P P/M	F26 Wisconsin*	w	4-2	D9	Minnesota		Ľ	3-4
0 20/40 5 12/24	F27 Wisconsin*	т	1-1 OT	D10	Minnesota	*	L	3-4
5 16/32	M4 St. Cloud State*	Т	2-2 OT	D16	Bemidji Sta	ite	W	2-1
11/22	M5 St. Cloud State*	W	2-0	D17	Bemidji St	ate	W	5-1
2 15/30	WCHA PLAYOFFS				Harvard		L	0-1
) 19/38	M11 Minnesota Duluth** M12 Minnesota Duluth**	w	8-2 6-1	D30 J6	Harvard Alaska Anc	horado*	W L	3-2 3-5
7 10/20	M12 Williesota Duluti	W	3-2	J7	Alaska Anc		Ŵ	5-0
5 11/22	M18 vs. Denver#	Ľ	1-2 OT	J13	Minnesota	5	L	1-6
5 23/46 I 13/26	M19 vs. Minnesota#	Ŵ	4-2	J14	Minnesota		Ŵ	4-2
1 13/20 1 20/40	NCAA PLAYOFFS			J20	Minnesota		w	6-3
7 43/86	M25 vs. Boston University\$		4-0	J21	Minnesota		w	4-2
5 42/95	M26 vs. Boston College\$ A7 vs. Minnesota%	W	6-3 4-2	J27 J28	St. Cloud S St. Cloud S		L	1-2 1-2 OT
2 10/31	A7 VS. Minnesota% A9 vs. Denver&	L	4-2 1-4	J28 F3	Colorado C		W	4-2 4-2
2 27/54	* WCHA Game	-		F4	Colorado C		L	2-3
3 3/6 7 35/81	** WCHA First Round Playoffs			F17	Minnesota		Ŵ	4-0
7 35/81 5 0/0	# WCHA Final Five (St. Paul)			F18	Minnesota	Duluth*	w	5-1
5 2/4	\$ NCAA East Regional (Worce			F24	Denver*		W	6-2
4 6/12	% NCAA Semifinal Game (Col			F25	Denver*		L	3-7
3 0/0	& NCAA Title Game (Columbu	s, Ohio	9	M3 M4	Michigan 1		W W	4-0 6-0
2 3/6	2004-05 Stats GP G	A P	P/M		Michigan 1 A PLAYOFF		VV	J-V
0/0		7 7 31 44			Minnesota		L	2-3 OT
) 0/0) 1/2	, ,	19 39			Minnesota		w	4-1
) 1/2		25 38		M12	Minnesota	State**	w	3-0
7 349/731		21 37			vs. Wiscons		W	4-3
2 326/701		17 31			vs. St. Clou		W	5-3
		22 29 12 20			Michigans	•	w	5-1
	, ,	12 20 11 17			Michigan\$ Holy Cross	5	W	5-1 5-2
	Chris Porter 45 12	3 15		A6	vs. Boston		L	5-2 5-6
	Erik Fabian 27 5	7 12			y McFadden			
	Quinn Fylling 45 3	9 12	16/32	* WCł	IA Game			
W-L-T	Andy Schneider 42 2	8 10			HA First Rou			
14-4-3	Matt Greene 43 2	8 10	63/126	# WCł	HA Final Five	(St. Paul)		

O31 Yale

Jordan Parise

2.05

.908

w 8-4

6-2

W

w 4-1

124

\$ NCAA West Reg % NCAA Semifin	,	M3 St. Cloud State* W 7-2 WCHA PLAYOFFS						7-2				
		_		_		M9	Minnesota			V		5-2
2005-06 Stats Drew Stafford	GP 42	G 24	A 24	Р 48	P/M 22/63		Minnesota vs. St. Cloud			V V		2-1 6-2
Travis Zajac	42 46	24 18	24 29	40 47	10/20		vs. St. Cloud		le#	L		2-3 OT
T.J. Oshie	44	24	21	45	11/33		A PLAYOFFS				-	2 5 01
Jonathan Toews	42	22	17	39	11/22	M24	Michigan\$			٧		8-5
Ryan Duncan	46	16	20	36	13/26	M25				V		3-2 OT
Rastislav Spirko	39	11	20	31	7/22	A5	vs. Boston (4-6
Brian Lee Chris Porter	44	4 7	23 16	27 23	22/44		lyard Nation	al Ba	nk Ic	ourna	imei	nt
Matt Smaby	46 46	4	15	25 19	20/40 36/113		over, N.H.) HA Game					
Taylor Chorney	44	3	15	18	23/54		CHA First Rou	nd P	lavot	fs		
Kyle Radke	44	3	12	15	39/100		HA Final Five					
Andrew Kozek	46	7	6	13	11/22	\$NC/	AA West Regio	onal	(Den	ver, (Colo.)
Mike Prpich	45	7	5	12	37/104	% NC	AA Semifinal	Gan	ne (Si	t. Lou	is, N	10.)
Erik Fabian	37	6	5	11	8/38				_	_	_	
Matt Watkins	46	5	4	9	13/45	2006		GP	G	A	P	P/M
Rylan Kaip Zach Jones	42 46	3 0	5 6	8 6	34/76 37/93	куаn T.J. O	Duncan	43 43	31 17	26 35	57 52	17/34 15/20
Jordan Parise	34	0	3	3	3/6		than Toews	45 34	18	28	46	5/10
Joe Finley	43	0	3	3	33/96		ie Bina	43	10	22	32	23/46
Lee Marvin	13	0	1	1	3/6		r Chorney	39	. 8	23	31	20/48
Ryan Martens	2	0	0	0	0/0		Porter	43	13	17	30	19/38
Todd Alexander	3	0	0	0	0/0	Brian	Lee	38	2	24	26	29/69
Scott Foyt	7	0	0	0	4/19	Brad	Miller	41	10	14	24	11/22
J.P. Lamoureux	14	0	0	0	1/2		Genoway	43	5	14	19	17/42
Brad Miller	15	0	0	0	1/2		Watkins	38	6	11	17	10/31
UND Totals					403/1054		n Kaip	38	5	7	12	22/55
Opp Totals	46	109	171.	280	367/904		abian	39	5 5	6	11 11	22/55 6/12
Goaltending	6	٩A	sv	0/-	W-L-T		ew Kozek y Zajac	41 41	5 8	6 2	10	6/12 9/18
Jordan Parise		20		29	24-9-1		Martens	20	3	6	9	3/6
J.P. Lamoureux		61		11	5-7-0		VandeVelde		3	6	9	13/37
UND Totals		36		22	29-16-1	Joe F		41	1	6	7	32/72
Opp Totals	3.	55	.8	81	16-29-1		Radke	41	2	3	5	49/109
UND shutouts: F	arise	6, La	mou	reux	1.	Scott	Foyt	8	1	2	3	0/0
						Zach	Jones	42	0	3	3	28/72
	200	6-0)7				ael Forney	16	0	2	2	5/10
		~ ~				IPIa	amoureux	37	0	2	2	2/4
Overall: 24-14-4												
Overall: 24-14-5 WCHA: 13-10-5						Hunt	er Bishop	4	0	1	1	2/4
WCHA: 13-10-5	(3rd)					Hunt Aaro	n Walski	4 2	0 0	1 0	0	0/0
	(3rd) kstol	r (C),	Erik	Fabi	an (A),	Hunt Aaro Anth	n Walski ony Grieco	4 2 8	0 0 0	1 0 0	0 0	0/0 0/0
WCHA: 13-10-5 Coach: Dave Ha	(3rd) kstol Porte				an (A),	Hunt Aaroi Anth UND	n Walski ony Grieco Totals	4 2 8 43	0 0 0 153	1 0 0 266	0 0 419	0/0 0/0 361/828
WCHA: 13-10-5 Coach: Dave Ha Captains: Chris Rylan Kaip (A), J	(3rd) kstol Portei onath		oews	(A)		Hunt Aaroi Anth UND	n Walski ony Grieco	4 2 8 43	0 0 0 153	1 0 0 266	0 0 419	0/0 0/0
WCHA: 13-10-5 Coach: Dave Ha Captains: Chris Rylan Kaip (A), J O1 Manitoba	(3rd) kstol Porter onath a (Ex.)		oews V	(A) V	5-2	Hunt Aaroi Anth UND Opp	n Walski ony Grieco Totals	4 2 8 43 43	0 0 0 153	1 0 0 266	0 0 419 302	0/0 0/0 361/828
WCHA: 13-10-5 Coach: Dave Ha Captains: Chris Rylan Kaip (A), J O1 Manitoba O6 Quinnipia	(3rd) kstol Porter onath a (Ex.) ac		oews V V	(A) V V	5-2 6-1	Hunt Aaron Anth UND Opp	n Walski ony Grieco Totals Totals	4 2 8 43 43 43 G / 2.	0 0 153 116 AA 42	1 0 266 186	0 0 419 302 %	0/0 0/0 361/828 342/785
WCHA: 13-10-5 Coach: Dave Ha Captains: Chris Rylan Kaip (A), J O1 Manitoba O6 Quinnipia O7 Quinnipia	(3rd) kstol Porter onath a (Ex.) ac ac		oews V V V	(A) V V V	5-2 6-1 3-2	Hunt Aaron Anth UND Opp Goal J.P. La Griec	n Walski ony Grieco Totals Totals tending amoureux o	4 2 8 43 43 43 G 2. 3.	0 0 153 116 AA 42 49	1 0 266 186 SV .9 .8	0 0 419 302 % 13 84	0/0 0/0 361/828 342/785 W-L-T 21-12-4 3-2-1
WCHA: 13-10-5 Coach: Dave Ha Captains: Chris Rylan Kaip (A), J O1 Manitoba O6 Quinnipi O7 Quinnipi O13 Wisconsir	(3rd) kstol Porter onath a (Ex.) ac ac *		oews V V V V	(A) V V V	5-2 6-1 3-2 3-2 OT	Hunt Aaroo Anth UND Opp Goal J.P. La Griec Walsl	n Walski ony Grieco Totals Totals tending amoureux to	4 2 8 43 43 43 G/ 2. 3. 2.	0 0 153 116 AA 42 49 96	1 0 266 186 SV .9 .8 .8	0 0 419 302 % 13 84 57	0/0 0/0 361/828 342/785 W-L-T 21-12-4 3-2-1 0-0-0
WCHA: 13-10-5 Coach: Dave Ha Captains: Chris Rylan Kaip (A), J O1 Manitoba O6 Quinnipia O7 Quinnipia	(3rd) kstol Porter onath a (Ex.) ac ac *		oews V V V	(A) V V V V	5-2 6-1 3-2	Hunt Aaroo Anth UND Opp Goal J.P. La Griec Walsl UND	n Walski ony Grieco Totals Totals tending amoureux o ki Totals	4 2 8 43 43 43 G 2. 3. 2. 2.	0 0 153 116 \A 42 49 96 65	1 0 266 186 .9 .8 .8 .9	0 0 419 302 % 13 84 57 05	0/0 0/0 361/828 342/785 W-L-T 21-12-4 3-2-1 0-0-0 24-14-5
WCHA: 13-10-5 Coach: Dave Ha Captains: Chris Rylan Kaip (A), J O1 Manitoba O6 Quinnipi. O7 Quinnipi. O13 Wisconsir O14 Wisconsir	(3rd) kstol Porter onath a (Ex.) ac ac *		oews V V V V L	(A) V V V	5-2 6-1 3-2 3-2 OT 0-1	Hunt Aaron Anth UND Opp Goal J.P. La Griec Walsl UND Opp	n Walski ony Grieco Totals Totals tending amoureux o ki Totals Totals	4 2 8 43 43 43 G 2. 3. 2. 2. 3.	0 0 153 116 42 49 96 65 50	1 0 266 186 .9 .8 .9 .8 .9	0 0 419 302 % 13 84 57	0/0 0/0 361/828 342/785 W-L-T 21-12-4 3-2-1 0-0-0
WCHA: 13-10-5 Coach: Dave Ha Captains: Chris Rylan Kaip (A), J O1 Manitoba O6 Quinnipia O7 Quinnipia O13 Wisconsir O14 Wisconsir O20 Maine	(3rd) kstol Porter onath a (Ex.) ac ac *	an Tc	vews V V V L L	(A) V V V	5-2 6-1 3-2 3-2 OT 0-1 2-6	Hunt Aaron Anth UND Opp Goal J.P. La Griec Walsl UND Opp	n Walski ony Grieco Totals Totals tending amoureux o ki Totals	4 2 8 43 43 43 G 2. 3. 2. 2. 3.	0 0 153 116 42 49 96 65 50	1 0 266 186 .9 .8 .9 .8 .9	0 0 419 302 % 13 84 57 05	0/0 0/0 361/828 342/785 W-L-T 21-12-4 3-2-1 0-0-0 24-14-5
WCHA: 13-10-5 Coach: Dave Ha Captains: Chris Rylan Kaip (A), J Ol Manitoba Of Quinnipi O7 Quinnipi O13 Wisconsir O14 Wisconsir O20 Maine O21 Maine O27 Minnesot O28 Minnesot	(3rd) kstol Porter onath a (Ex.) ac ac * * *	e*	vews V V L L V V V	(A) V V V - - V V	5-2 6-1 3-2 3-2 OT 0-1 2-6 1-3 5-4 8-5	Hunt Aaron Anth UND Opp Goal J.P. La Griec Walsl UND Opp	n Walski ony Grieco Totals Totals tending amoureux o ki Totals Totals shutouts: La	4 2 8 43 43 43 G 2 3. 2. 2. 3. mou	0 0 153 116 42 49 96 65 50 reux	1 0 266 - 186 .9 .8 .8 .9 .8 .8 .9 .8 .8 .3	0 0 419 302 % 13 84 57 05	0/0 0/0 361/828 342/785 W-L-T 21-12-4 3-2-1 0-0-0 24-14-5
WCHA: 13-10-5 Coach: Dave Ha Captains: Chris Rylan Kaip (A), J Ol Manitoba Of Quinnipi O7 Quinnipi O7 Quinnipi O13 Wisconsir O14 Wisconsir O20 Maine O21 Maine O27 Minnesot O28 Minnesot N3 St. Cloud	(3rd) kstol Porter onath a (Ex.) ac ac * * * *	e* e* *	vews V V L L V V V V V V	(A) V V V V V V V	5-2 6-1 3-2 3-2 OT 0-1 2-6 1-3 5-4 8-5 3-1	Hunt Aaroo Anth UND Opp Goal J.P. La Griec Walsl UND Opp UND	n Walski ony Grieco Totals Totals tending amoureux o ki Totals Totals shutouts: La 2	4 2 8 43 43 43 G 2. 3. 2. 2. 3.	0 0 153 116 42 49 96 65 50 reux	1 0 266 - 186 .9 .8 .8 .9 .8 .8 .9 .8 .8 .3	0 0 419 302 % 13 84 57 05	0/0 0/0 361/828 342/785 W-L-T 21-12-4 3-2-1 0-0-0 24-14-5
WCHA: 13-10-5 Coach: Dave Ha Captains: Chris Rylan Kaip (A), J Ol Manitoba Of Quinnipi O7 Quinnipi O13 Wisconsir O14 Wisconsir O20 Maine O21 Maine O27 Minnesot O28 Minnesot O28 Minnesot O28 St. Cloud	(3rd) kstol Porter onath a (Ex.) a (Ex.) a State a State State State	2* 2* 2* *	vews v v v v L L L v v v v v v v v v v v v	(A) V V V V V V V	5-2 6-1 3-2 3-2 OT 0-1 2-6 1-3 5-4 8-5 3-1 2-2 OT	Hunt Aaroo Anth UND Opp Goal J.P. La Griec Walsl UND Opp UND	n Walski ony Grieco Totals Totals tending amoureux o ki Totals Totals shutouts: La 2 all: 28-11-4	4 2 8 43 43 43 6 , 2, 3, 3, mou	0 0 153 116 42 49 96 65 50 reux	1 0 266 - 186 .9 .8 .8 .9 .8 .8 .9 .8 .8 .3	0 0 419 302 % 13 84 57 05	0/0 0/0 361/828 342/785 W-L-T 21-12-4 3-2-1 0-0-0 24-14-5
 WCHA: 13-10-5 Coach: Dave Ha Captains: Chris Rylan Kaip (A), J O1 Manitoba O6 Quinnipia O7 Quinnipia O13 Wisconsir O14 Wisconsir O20 Maine O21 Maine O27 Minnesot O28 Minnesot N3 St. Cloud N4 Alaska An 	(3rd) kstol Porter onath a (Ex.) a (Ex.) a state a State State State chora	an To e* * * * ge*	V V V V V V V V V V V V V V V V V V V	(A) V V V V V V V V	5-2 6-1 3-2 3-2 OT 0-1 2-6 1-3 5-4 8-5 3-1 2-2 OT 2-6	Hunt Aaroo Anth UND Opp Goal J.P. La Griec Walsl UND Opp UND	n Walski ony Grieco Totals Totals tending amoureux o ki Totals Totals shutouts: La 2 all: 28-11-4 A: 18-7-3 (2r	4 2 8 43 43 43 6 7 2. 3. 2. 3. 3. mou	0 0 153 116 42 49 96 65 50 reux	1 0 266 - 186 .9 .8 .8 .9 .8 .8 .9 .8 .8 .3	0 0 419 302 % 13 84 57 05	0/0 0/0 361/828 342/785 W-L-T 21-12-4 3-2-1 0-0-0 24-14-5
 WCHA: 13-10-5 Coach: Dave Ha Captains: Chris Rylan Kaip (A), J O1 Manitoba O6 Quinnipi O7 Quinnipi O1 Wisconsir O20 Maine O21 Maine O27 Minnesot O28 Minnesot O28 Minnesot O28 Minnesot O28 Minnesot O28 Minnesot O29 Minnesot Alaska An N18 Alaska An 	(3rd) kstol Porte: onath a (Ex.) a (Ex.) a c ac ac * * * * * * * * *	an To =** ** ge* ge*	V V V V V V V V V V V V V V V V V V V	(A) V V V V V V V V	5-2 6-1 3-2 3-2 OT 0-1 2-6 8-5 3-1 2-2 OT 2-6 2-4	Hunt Aaron Anth UND Opp Goal J.P. La Griec Walsl UND Opp UND	n Walski ony Grieco Totals Totals tending amoureux o ki Totals Totals shutouts: La 2 all: 28-11-4 A: 18-7-3 (2r h: Dave Hake	4 2 8 43 43 43 6 7 2. 3. 2. 2. 3. 2. 3. 00 00 md) stol	0 0 1153 1116 42 49 96 65 50 reux 7-C	1 0 266 186 .9 .8 .8 .9 .3 .3	0 0 419 302 % 13 84 57 05 81	0/0 0/0 361/828 342/785 W-L-T 21-12-4 3-2-1 0-0-0 24-14-5 14-24-5
 WCHA: 13-10-5 Coach: Dave Ha Captains: Chris Rylan Kaip (A), J O1 Manitoba O6 Quinnipia O7 Quinnipia O13 Wisconsir O20 Maine O21 Minnesot O28 Minnesot O28 Minnesot N3 St. Cloud N4 St. Cloud N18 Alaska An N24 Colorado 	(3rd) kstol Portei onath a (Ex.) ac ac ac ** * * * * * * * * * * * * * *	an To 2* * * ge* ge* ge* ge* ge*	V V V V V V V V V V V V V V V V V V V	(A) V V V V V V V V V	5-2 6-1 3-2 0-1 2-6 1-3 5-4 8-5 3-1 2-2 OT 2-6 2-4 3-4	Hunt Aaron Anth UND Opp Goal J.P. La Griec Walsl UND Opp UND	n Walski ony Grieco Totals Totals tending amoureux o ki Totals Totals shutouts: La 2 all: 28-11-4 A: 18-7-3 (2r h: Dave Hak ains: Rylan K	4 2 8 43 43 43 43 6 , 2, 3, 2, 3, 3, mou 00 nd) stol (aip)	0 0 1153 1116 42 49 96 65 50 reux 7-C	1 0 266 186 .9 .8 .8 .9 .3 .3	0 0 419 302 % 13 84 57 05 81	0/0 0/0 361/828 342/785 W-L-T 21-12-4 3-2-1 0-0-0 24-14-5 14-24-5
 WCHA: 13-10-5 Coach: Dave Ha Captains: Chris Rylan Kaip (A), J O1 Manitoba O6 Quinnipi O7 Quinnipi O1 Wisconsir O20 Maine O21 Maine O27 Minnesot O28 Minnesot O28 Minnesot O28 Minnesot O28 Minnesot O28 Minnesot O29 Minesot O21 Maine <l< td=""><td>(3rd) kstol Portei onath a (Ex.) ac ac ac ** * * * * * * * * * * * * * *</td><td>an Tc 2* ** ge* ge* ge* ge* ge* ge* ge* ge*</td><td>V V V V V V V V V V V V V V V V V V V</td><td>(A) V V V V V V V V V V V V V</td><td>5-2 6-1 3-2 3-2 OT 0-1 2-6 8-5 3-1 2-2 OT 2-6 2-4</td><td>Hunt Aaron Anth UND Opp Goal J.P. La Griec Walsl UND Opp UND</td><td>n Walski ony Grieco Totals Totals tending amoureux o ki Totals Totals shutouts: La 2 all: 28-11-4 A: 18-7-3 (2r h: Dave Hake</td><td>4 2 8 43 43 43 43 6 , 2, 3, 2, 3, 3, mou 00 nd) stol (aip)</td><td>0 0 1153 1116 42 49 96 65 50 reux 7-C</td><td>1 0 266 186 .9 .8 .8 .9 .3 .3</td><td>0 0 419 302 % 13 84 57 05 81</td><td>0/0 0/0 361/828 342/785 W-L-T 21-12-4 3-2-1 0-0-0 24-14-5 14-24-5</td></l<>	(3rd) kstol Portei onath a (Ex.) ac ac ac ** * * * * * * * * * * * * * *	an Tc 2* ** ge* ge* ge* ge* ge* ge* ge* ge*	V V V V V V V V V V V V V V V V V V V	(A) V V V V V V V V V V V V V	5-2 6-1 3-2 3-2 OT 0-1 2-6 8-5 3-1 2-2 OT 2-6 2-4	Hunt Aaron Anth UND Opp Goal J.P. La Griec Walsl UND Opp UND	n Walski ony Grieco Totals Totals tending amoureux o ki Totals Totals shutouts: La 2 all: 28-11-4 A: 18-7-3 (2r h: Dave Hake	4 2 8 43 43 43 43 6 , 2, 3, 2, 3, 3, mou 00 nd) stol (aip)	0 0 1153 1116 42 49 96 65 50 reux 7-C	1 0 266 186 .9 .8 .8 .9 .3 .3	0 0 419 302 % 13 84 57 05 81	0/0 0/0 361/828 342/785 W-L-T 21-12-4 3-2-1 0-0-0 24-14-5 14-24-5
WCHA: 13-10-5Coach: Dave HaCaptains: ChrisRylan Kaip (A), JO1ManitobaO6QuinnipiO7QuinnipiO13WisconsirO14WisconsirO20MaineO21MaineO23MinnesotO3St. CloudN1Alaska AnN18Alaska AnN24ColoradoN25Colorado	(3rd) kstol Porter onath a (Ex.) ac ac ac * * * * * * * * * * * * * * *	an Tc 2* ** ge* ge* ge* ge* ge* ge* ge* ge*	V V V V V V V V V V V V V V V V V V V	(A) V V V V V V V V V V V V V V V V V	5-2 6-1 3-2 3-2 OT 0-1 2-6 1-3 5-4 8-5 3-1 2-2 OT 2-6 2-4 3-4 5-2	Hunt Aaron Anth UND Opp Goal J.P. La Griec Walsl UND Opp UND	n Walski ony Grieco Totals Totals tending amoureux o ki Totals Totals shutouts: La 2 all: 28-11-4 A: 18-7-3 (2r h: Dave Hak ains: Rylan K	4 2 8 43 43 43 6 2 3 3 3 mou 00 00 ad) stol (aip)	0 0 1153 1116 42 49 96 65 50 reux 7-C	1 0 266 186 .9 .8 .8 .9 .3 .3	0 0 419 302 % 13 84 57 05 81	0/0 0/0 361/828 342/785 W-L-T 21-12-4 3-2-1 0-0-0 24-14-5 14-24-5
 WCHA: 13-10-5 Coach: Dave Ha Captains: Chris Rylan Kaip (A), J O1 Manitoba O6 Quinnipi: O7 Quinnipi: O13 Wisconsir O14 Wisconsir O20 Maine O21 Maine O21 Minnesot O22 Minnesot O23 St. Cloud N17 Alaska An N12 Colorado D1 U.S. Under 	(3rd) kstol Porter onath (Ex.) ac ac * * * * * * * * * * * * * * * * *	an Tc 2* ** ge* ge* ge* ge* ge* ge* ge* ge*	Deewss V V V V V V V V V V V V V V V V V V	(A) V V V V V V V V V V V V V	5-2 6-1 3-2 3-2 OT 0-1 2-6 1-3 5-4 8-5 3-1 2-2 OT 2-6 2-4 3-4 5-2 5-2 5-4 OT	Hunt Aaroi Anth UND Opp J.P. La Griec Walsl UND Opp UND Over WCH Coac Capt Taylo	n Walski ony Grieco Totals Totals tending amoureux o ki Totals Totals Shutouts: La 2 all: 28-11-4 A: 18-7-3 (2r h: Dave Hak: ains: Rylan k r Chorney (A	4 2 8 43 43 43 43 61 2. 3. 2. 3. mou 00 00 md) stol (aip (.)) (Ex.)	0 0 0 153 116 42 49 96 65 50 reux 7-C	1 0 266 186 .9 .8 .8 .9 .8 .3 .3 .3 .3 .3 .8 .3 .3 .8 .3 .3 .8 .3 .3 .8 .3 .3 .8 .3 .8 .3 .3 .8 .3 .3 .8 .3 .3 .8 .3 .3 .8 .3 .3 .8 .3 .3 .8 .3 .3 .3 .3 .3 .3 .3 .3 .3 .3 .3 .3 .3	0 0 419 302 % 13 84 57 05 81 Dun	0/0 0/0 361/828 342/785 W-L-T 21-12-4 3-2-1 0-0-0 24-14-5 14-24-5
 WCHA: 13-10-5 Coach: Dave Ha Captains: Chris Rylan Kaip (A), J O1 Manitoba O6 Quinnipi O7 Quinnipi O1 Wisconsir O20 Maine O21 Minnesot O22 Minnesot O23 Minnesot O24 Minnesot O25 Minnesot N3 St. Cloud N4 St. Cloud N4 Alaska An N24 Colorado D1 U.S. Undo D3 Wisconsii D9 Wisconsii D15 Michigan 	(3rd) kstol Portei ponath a (Ex.) ac ac ac ** * * * a State state state chora chora colle colle cr-18 i n* Tech	an Tc =* * ge* ge* ge* ge* (Ex.) *	Deewss V V V V V V V V V V V V V V V V V V	(A) V V - - - - - - - - - - - - - - - - -	5-2 3-2 3-2 0-1 2-6 1-3 5-4 8-5 3-1 2-2 OT 2-6 2-4 3-4 5-2 5-4 0T 3-4 2-2 4 0T 3-4 2-2 1-3 3-4 0T 0-1 2-6 0T 2-2 0T 2-2 0T 2-4 3-4 2-2 0T 2-2 0T 2-4 3-4 0T 2-2 0T 2-4 3-4 0T 2-2 0T 2-4 3-4 0T 2-2 0T 2-4 1-3 3-4 2-2 0T 2-4 1-3 3-4 0T 2-4 1-3 1-3 1-3 1-3 1-3 1-3 1-3 1-3	Hunt Aaroi Anth UND Opp J.P. La Griecco Walsl UND Opp UND Over WCH Coac Capt Taylo O7 O13 O19	n Walski ony Grieco Totals Totals tending amoureux o ki Totals Totals Shutouts: La 2 all: 28-11-4 A: 18-7-3 (2r h: Dave Hak: ains: Rylan k r Chorney (A Manitoba (Manitoba (Michigan S Boston Coll	4 2 8 43 43 43 6 7 2 3. 2 2 3. mouti 000 md) stol (aip for) (Ex.)) 5 tate	0 0 0 1153 1116 42 49 96 65 50 reux 7-C (C), F	1 0 266 186 .9 .8 .8 .9 .8 .8 .9 .8 .8 .3 .9 .8 .3 .9 .8 .8 .3 .9 .8 .8 .3 .9 .8 .8 .9 .9 .8 .8 .9 .9 .8 .8 .9 .9 .8 .8 .9 .9 .8 .8 .9 .9 .8 .8 .9 .9 .8 .8 .9 .9 .8 .8 .9 .9 .8 .8 .9 .9 .8 .8 .9 .9 .8 .8 .9 .9 .8 .8 .8 .9 .9 .8 .8 .8 .9 .9 .8 .8 .8 .8 .9 .9 .8 .8 .8 .8 .9 .9 .8 .8 .8 .8 .9 .9 .8 .8 .8 .8 .9 .9 .8 .8 .8 .8 .8 .9 .9 .8 .8 .8 .8 .9 .9 .8 .8 .8 .8 .9 .9 .8 .8 .8 .8 .9 .9 .8 .8 .8 .9 .8 .8 .8 .9 .9 .8 .8 .8 .9 .8 .8 .8 .9 .9 .8 .8 .8 .8 .9 .8 .8 .8 .8 .8 .8 .8 .8 .8 .8 .8 .8 .8	0 0 419 302 % 13 84 57 05 81 Dun	0/0 0/0 361/828 342/785 W-L-T 21-12-4 3-2-1 0-0-0 24-14-5 14-24-5 14-24-5
 WCHA: 13-10-5 Coach: Dave Ha Captains: Chris Rylan Kaip (A), J O1 Manitoba O6 Quinnipia O7 Quinnipia O13 Wisconsir O20 Maine O21 Minnesot O21 Minnesot O23 Minnesot O24 Minnesot O25 Minnesot N18 Alaska An N24 Colorado D15 Michigan D16 Michigan 	(3rd) kstol Portei onath (Ex.) ac ac ac ** * * * a State State State State Colle col	an Tc =* * ge* ge* ge* ge* (Ex.) *	99999999999999999999999999999999999999	(A) V V V V V V V V V V V V V	5-2 6-1 3-2 3-2 OT 0-1 2-6 1-3 5-4 8-5 3-1 2-2 OT 2-6 2-4 3-4 5-2 5-4 OT 3-4 2-4 1-3 2-3	Hunt Aaroo Opp Goal J.P. La Griecc Walsl UND Opp UND Over WCH Coac Capt Taylo O7 013 019 per.C	n Walski ony Grieco Totals Totals tending amoureux o ki Totals Totals Totals Shutouts: La 2 all: 28-11-4 A: 18-7-3 (2r h: Dave Hak: ains: Rylan k r Chorney (A Manitoba I Michigan S Boston Coll 20	4 2 8 43 43 43 2. 3. 2. 3. 3. mouto 00 00 00 (Ex.) (Ex.) (Ex.)	0 0 0 1153 1116 42 49 96 65 50 reux 7-C (C), F	1 0 266 186 .9 .8 .8 .9 .8 .8 .9 .8 .8 .3 .9 .8 .3 .9 .8 .8 .3 .9 .8 .8 .3 .9 .8 .8 .3 .9 .8 .8 .9 .9 .8 .8 .9 .9 .8 .8 .9 .9 .8 .8 .9 .9 .8 .8 .9 .9 .8 .8 .9 .9 .8 .8 .9 .9 .8 .8 .9 .9 .8 .8 .9 .9 .8 .8 .9 .9 .8 .8 .9 .9 .8 .8 .9 .9 .8 .8 .8 .9 .9 .8 .8 .8 .9 .9 .8 .8 .8 .9 .9 .8 .8 .8 .9 .9 .8 .8 .8 .9 .9 .8 .8 .8 .8 .9 .9 .8 .8 .8 .9 .9 .8 .8 .8 .9 .9 .8 .8 .8 .9 .8 .8 .9 .8 .8 .8 .9 .9 .8 .8 .8 .9 .9 .8 .8 .8 .9 .9 .8 .8 .9 .8 .8 .9 .8 .8 .9 .9 .8 .8 .8 .8 .9 .8 .8 .8 .9 .8 .8 .8 .9 .8 .8 .8 .9 .8 .8 .8 .9 .8 .8 .8 .8 .8 .8 .8 .9 .8 .8 .8 .8 .8 .8 .8 .8 .8 .8 .8 .8 .8	0 0 419 302 % 13 84 57 05 81 Dun	0/0 0/0 361/828 342/785 W-L-T 21-12-4 3-2-1 0 24-14-5 14-24-5 14-24-5
 WCHA: 13-10-5 Coach: Dave Ha Captains: Chris Rylan Kaip (A), J O1 Manitoba O6 Quinnipi O7 Quinnipi O1 Wisconsir O20 Maine O21 Minnesot O21 Minnesot O23 Minnesot O24 Minnesot O25 Minnesot N18 Alaska An N14 Colorado D14 Wisconsir D9 Wisconsin D15 Michigan D29 at Dartme 	(3rd) kstol Porter onath a (Ex.) ac ac * * * * * * * * * * * * * * * * *	an Tc =* ge* ge* ge* ge* ge* ge* [Ex.)	99999999999999999999999999999999999999	(A) V V V V V V V V V V V V V	5-2 6-1 3-2 3-2 OT 0-1 2-6 1-3 5-4 8-5 3-1 2-2 OT 2-6 2-4 3-4 5-2 5-4 OT 3-4 2-4 3-4 2-4 1-3 2-3 4-1	Hunt Aaron Anth UND Opp Goal J.P. Li Griec Walsl UND Opp UND Over WCH Coac Capt Taylo O7 013 019 per.C 026	n Walski ony Grieco Totals Totals tending amoureux o ki Totals Totals Totals Shutouts: La 2 all: 28-11-4 A: 18-7-3 (2r h: Dave Hak; r Chorney (A Manitoba (Michigan S Boston Coll 20 Michigan Te	4 2 8 43 43 2. 3. 2. 3. 3. mou 00 00 00 00 (Ex.) (Ex.) (Ex.) (Ex.)	0 0 0 1153 1116 42 49 96 65 50 reux 7-C (C), F	1 0 266 186 .9 .8 .8 .3 .9 .8 .3 .9 .8 .3 .9 .8 .3 .9 .8 .3 .9 .8 .8 .3 .9 .8 .8 .3 .9 .8 .8 .3 .9 .8 .8 .3 .9 .9 .8 .8 .3 .9 .9 .8 .8 .3 .9 .9 .8 .8 .3 .9 .9 .8 .8 .3 .9 .9 .8 .8 .3 .9 .9 .8 .8 .3 .3 .3 .3 .3 .3 .3 .3 .3 .3 .3 .3 .3	0 0 419 302 % 6 57 05 81 Dun V V - aaste	0/0 0/0 361/828 342/785 W-L-T 21-12-4 3-2-1 0-0-0 24-14-5 14-24-15 14-24-15 (A-14-24-15) (A-14-15)
 WCHA: 13-10-5 Coach: Dave Ha Captains: Chris Rylan Kaip (A), J O1 Manitoba O6 Quinnipi: O7 Quinnipi: O13 Wisconsir O20 Maine O21 Maine O27 Minnesot O28 Minnesot O29 Minnesot Clorado N18 Alaska An N24 Colorado D1 U.S. Under D8 Wisconsii D15 Michigan D29 at Dartme D30 vs. St. Law 	(3rd) kstol Porter onath a (Ex.) ac ac * * * * * * * * * * * * * * * * *	an Tc =* =* ge* ge* ge* ge* ge* (Ex.) * * @	W W W W W U L L L U W W W W W W W W W W W U L L L L L L L L L L L L L L L L L L W W	(A) V V V V V V V V V V V V V	5-2 6-1 3-2 3-2 OT 0-1 2-6 1-3 5-4 8-5 3-1 2-2 OT 2-6 2-4 3-4 5-2 5-2 5-2 5-4 OT 3-4 2-3 4-1 4-2	Hunt Aarot Anth UND Opp Goal J.P. La Griec Walsl UND UND Opp UND Over WCH Coac Capt Taylo O7 013 019 per.C 026 027	n Walski ony Grieco Totals Totals tending amoureux o ki Totals Totals Shutouts: La 2 all: 28-11-4 A: 18-7-3 (2r h: Dave Hak: ains: Rylan k michigan S Boston Coll 20 Michigan Te Michigan Te	4 2 8 43 43 43 67 2. 3. moution 600 mod.) stol (aip for the second	0 0 153 116 42 49 96 65 50 reux 7-C (C), F	1 0 2266 186 .8 .9 .8 .8 .9 .8 .8 .3 .9 .8 .3 .3 8 .8 .3 .9 .8 .3 .9 .8 .3 .9 .8 .3 .9 .8 .8 .3 .9 .8 .8 .3 .9 .8 .8 .3 .9 .8 .8 .3 .9 .8 .8 .3 .9 .8 .8 .9 .9 .8 .8 .9 .9 .8 .8 .9 .9 .8 .8 .9 .9 .8 .8 .9 .9 .8 .8 .9 .9 .8 .8 .9 .9 .8 .8 .9 .9 .8 .8 .9 .9 .8 .8 .9 .9 .8 .8 .9 .9 .8 .8 .9 .9 .8 .8 .9 .9 .8 .8 .9 .9 .8 .8 .9 .9 .8 .8 .9 .9 .8 .8 .9 .9 .8 .8 .9 .9 .9 .8 .8 .9 .9 .9 .9 .8 .8 .9 .9 .9 .9 .9 .9 .9 .9 .9 .9 .9 .9 .9	0 0 419 302 % 6 57 05 81 Dun V V V	0/0 0/0 361/828 342/785 W-L-T 21-12-4 3-2-1 0-0-0 24-14-5 14-24-5 14-24-5 ucan (A), 9-3 6-0 0-0 2 cmW3-0 1-3 6-0
 WCHA: 13-10-5 Coach: Dave Ha Captains: Chris Rylan Kaip (A), J O1 Manitoba O6 Quinnipi: O7 Quinnipi: O7 Quinnipi: O7 Quinnipi: O7 Quinnipi: O7 Quinnipi: O7 Quinnipi: O1 Wisconsir O2 Maine O27 Minnesot O28 Minnesot O28 Minnesot Colorado D1 U.S. Unde D8 Wisconsir D9 Wisconsir D15 Michigan D16 Michigan D29 at Dartme D30 vs. St. Law J5 Colorado 	(3rd) kstol Porten onath: a (Ex.) ac ac ac ** * * * * * * * * * * * * * *	an Tc =** =** ge* ge* ge* ge* (Ex.) * * @ ge*	Dewss V V V V V V V V V V V V V V V V V V	(A)	5-2 6-1 3-2 3-2 OT 0-1 2-6 1-3 5-4 8-5 3-1 2-2 OT 2-6 2-4 3-4 3-4 2-2 3-4 2-3 4-1 4-2 0-1	Hunt Aaron Anth UND Opp Goal J.P. La Griec Walsl UND Opp UND Over WCH Coac Capt Taylo 07 013 019 per.C 027 027 N2	n Walski ony Grieco Totals Totals tending amoureux o ki Totals Totals Shutouts: La 2 2 all : 28-11-4 A : 18-7-3 (2r h : Dave Hak ains: Rylan K r Chorney (A Manitoba (Michigan Ta bi 20 Michigan Ta Colorado (C)	4 2 8 43 43 43 67 2. 3. 3. mou 600 md) stol (stol (aip -)) (Ex.) (Ex.) (Ex.) (Collection (Collection (Col	0 0 153 116 42 49 96 65 50 reux 7-C C), F	1 0 2266	0 0 419 302 % 13 84 57 05 81 Dun V V V	0/0 0/0 361/828 342/785 W-L-T 21-12-4 3-2-1 0-0-0 24-14-5 14-24-5 14-24-5 4-24-5 nccan (A), 9-3 6-0 0-0 2 ermW3-0 1-3 6-0 6-2
WCHA: 13-10-5Coach: Dave HaCaptains: ChrisRylan Kaip (A), JO1ManitobaO6QuinnipiO7QuinnipiO13WisconsirO20MaineO21MaineO22MinnesotO28MinnesotO29MinnesotO20MaineO21AaineO22MinnesotO23St. CloudN13St. CloudN14Alaska AnN24ColoradoD15ColoradoD15MichiganD16MichiganD29at DartmoD30vs. St. LawJ5ColoradoJ6Colorado	(3rd) kstol Porten onath a (Ex.) ac ac ac * * * * * * * * * * * * * * *	an Tc =** ** ge* ge* ge* ge* (Ex.) % % @ ge* ge*	W W W W W U L L U V V V V V V V V V V V V V V V V V V V U L L L L L L L L L V V V V V V V V V V V V V	(A)	5-2 6-1 3-2 3-2 OT 0-1 2-6 1-3 5-4 8-5 3-1 2-2 OT 2-6 2-4 3-4 2-2 3-4 5-2 5-2 5-4 OT 3-4 2-3 4-1 4-2 0-1 2-1	Hunt Aaroi Anth UND Opp Goal J.P. La Griecc Walsl UND Opp UND UND Over WCH Coac Capt Taylo O7 O13 019 per.C 026 027 N2 N3	n Walski ony Grieco Totals Totals tending amoureux o ki Totals Totals shutouts: La 2 all: 28-11-4 A: 18-7-3 (2r h: Dave Hak ains: Rylan k r Chorney (A Manitoba (Michigan Ta Michigan Ta Colorado (Colorado (Colorado (4 2 8 43 43 43 67 2. 3. 3. mou 600 md) stol (stol (aip -)) (Ex.) (Ex.) (Ex.) (Collection (Collection (Col	0 0 153 116 42 49 96 65 50 reux 7-C C), F	1 0 266 - 186 SV .9 .8 .3 .3 .3 SV SV V V V V V V V V V 	0 0 419 302 % 13 84 57 05 81 Dun V V V	0/0 0/0 361/828 342/785 W-L-T 21-12-4 3-2-1 0-0-0 24-14-5 14-24-5 14-24-5 x-24-5x-5 x-24-5x-5x-5x-5x-5x-5x-5x-5x-5
 WCHA: 13-10-5 Coach: Dave Ha Captains: Chris Rylan Kaip (A), J O1 Manitoba O6 Quinnipi O7 Quinnipi O7 Quinnipi O1 Wisconsir O20 Minnesot O21 Minnesot O22 Minnesot O23 St. Cloud N14 Alaska An N24 Colorado D15 Michigan D16 Michigan D29 at Dartmo D3 Visconsid D4 D5 Colorado D4 D5 Colorado D5 Colorado D6 <l< td=""><td>(3rd) kstol Porten onath a (Ex.) ac ac ac * * * * * * * * * * * * * * *</td><td>an Tc =** ** ge* ge* ge* (Ex.) % * @ ge* age* age*</td><td>W W W W W U L L L U</td><td></td><td>5-2 6-1 3-2 3-2 OT 0-1 2-6 1-3 5-4 8-5 3-1 2-2 OT 2-6 2-4 3-4 5-2 5-4 OT 3-4 2-4 1-3 2-3 4-1 4-2 0-1 2-1 3-3 OT</td><td>Hunt Aaron Anth UND Opp J.P. La Griecc Walsl UND Opp UND Over WCH Coac Capt Taylo O7 O13 O19 per.C O26 O27 N2 N3 N9</td><td>n Walski ony Grieco Totals Totals tending amoureux o ki Totals Totals Totals Totals Shutouts: La 2 all: 28-11-4 A: 18-7-3 (21) b: 20 all: 28-11-4 A: 18-7-3 (21) all: 28-11-4 A: 18-7-3 (21) b: 18-11-4 b: 18</td><td>4 2 8 43 43 43 43 61 2. 3. 2. 2. 3. mou 00 00 00 00 00 00 00 00 00 00 00 00 00</td><td>0 0 153 116 42 49 96 65 50 reux 7-C C), F</td><td>1 0 2266</td><td>0 0 419 302 % 13 84 57 57 81 Dun % % %</td><td>0/0 0/0 361/828 342/785 W-L-T 21-12-4 3-2-1 0-04-0 24-14-5 14-24-5 14-24-5 14-24-5 a can (A), 9-3 6-0 0-0 2 err/W3-0 1-3 6-0 0-0 2 err/W3-0 1-3 6-2 1-4 0-4</td></l<>	(3rd) kstol Porten onath a (Ex.) ac ac ac * * * * * * * * * * * * * * *	an Tc =** ** ge* ge* ge* (Ex.) % * @ ge* age* age*	W W W W W U L L L U		5-2 6-1 3-2 3-2 OT 0-1 2-6 1-3 5-4 8-5 3-1 2-2 OT 2-6 2-4 3-4 5-2 5-4 OT 3-4 2-4 1-3 2-3 4-1 4-2 0-1 2-1 3-3 OT	Hunt Aaron Anth UND Opp J.P. La Griecc Walsl UND Opp UND Over WCH Coac Capt Taylo O7 O13 O19 per.C O26 O27 N2 N3 N9	n Walski ony Grieco Totals Totals tending amoureux o ki Totals Totals Totals Totals Shutouts: La 2 all: 28-11-4 A: 18-7-3 (21) b: 20 all: 28-11-4 A: 18-7-3 (21) all: 28-11-4 A: 18-7-3 (21) b: 18-11-4 b: 18	4 2 8 43 43 43 43 61 2. 3. 2. 2. 3. mou 00 00 00 00 00 00 00 00 00 00 00 00 00	0 0 153 116 42 49 96 65 50 reux 7-C C), F	1 0 2266	0 0 419 302 % 13 84 57 57 81 Dun % % %	0/0 0/0 361/828 342/785 W-L-T 21-12-4 3-2-1 0-04-0 24-14-5 14-24-5 14-24-5 14-24-5 a c an (A), 9-3 6-0 0-0 2 err/W3-0 1-3 6-0 0 -0 2 e rr/W3-0 1-3 6-2 1-4 0-4
 WCHA: 13-10-5 Coach: Dave Ha Captains: Chris Rylan Kaip (A), J O1 Manitoba O6 Quinnipi O7 Quinnipi O1 Wisconsir O20 Minnesot O21 Maine O27 Minnesot O28 Minnesot O28 Minnesot O28 Minnesot O29 Minnesot O20 Minesot O21 Maine O27 Minnesot O28 Minnesot O29 Minnesot O20 Minesot O21 Maine O27 Minesot O28 Minesot O29 Minesot O20 Minesot O20 Minesot Minesot O21 Minesot O23 Minesot O24 Minesot O25 Colorado D30 vs. Law D5 Colorado D6 Colorado D6 Colorado 	(3rd) kstol Porter onath a (Ex.) ac ac * * * * * * * * * * * * * * * * *	an Tc =** ** ge* ge* ge* (Ex.) % * @ ge* age* age*	W W W W W U L L L U		5-2 6-1 3-2 3-2 OT 0-1 2-6 1-3 5-4 8-5 3-1 2-2 OT 2-6 2-4 3-4 2-2 3-4 5-2 5-2 5-4 OT 3-4 2-3 4-1 4-2 0-1 2-1	Hunt Aaroi Anth UND Opp Goal J.P. La Griecc Walsl UND Opp UND UND Over WCH Coac Capt Taylo O7 O13 019 per.C 026 027 N2 N3	n Walski ony Grieco Totals Totals tending amoureux o ki Totals Totals shutouts: La 2 all: 28-11-4 A: 18-7-3 (2r h: Dave Hak ains: Rylan k r Chorney (A Manitoba (Michigan Ta Michigan Ta Colorado (Colorado (Colorado (4 2 8 43 43 43 43 6, 2 3, 2, 3, mou 00 ad) stol (Ex.) (Ex.) (Ex.) (Ex.) (Ex.)	0 0 1153 1116 42 49 96 65 50 reux 7-C (C), F (C), F (C), F (C), F (C), F	1 0 266 186 9 .9 .8 .3 .3 .3 .3 .3 .3 .3 .3 .3 .3 .3 .3 .3	0 0 419 302 % 13 84 57 05 81 Dun v v v v	0/0 0/0 361/828 342/785 W-L-T 21-12-4 3-2-1 0-0-0 24-14-5 14-24-5 14-24-5 x-24-5x-5 x-24-5x-5x-5x-5x-5x-5x-5x-5x-5
 WCHA: 13-10-5 Coach: Dave Ha Captains: Chris Rylan Kaip (A), J O1 Manitoba O6 Quinnipia O7 Quinnipia O13 Wisconsir O20 Maine O21 Minnesot O23 Minnesot O24 Minnesot O25 Minnesot N18 Alaska An N24 Colorado D15 Michigan D16 Michigan D29 at Dartmo D30 Vs. St. Law J5 Colorado J6 Colorado J6 Colorado J12 Alaska An 	(3rd) kstol Porten onath: a (Ex.) ac ac ac ** * * * * * * * * * * * * * *	an Tc =** ** ge* ge* ge* (Ex.) % * @ ge* age* age*	W W W W W W U L L L U W W W W W U L L L L L L L L L U L L L L L U U V W V V V V V V V V V V V V		5-2 6-1 3-2 3-2 OT 0-1 2-6 1-3 5-4 8-5 3-1 2-2 OT 2-6 2-4 3-4 5-2 5-4 OT 3-4 2-4 3-4 2-4 3-4 2-4 3-4 2-4 3-4 2-4 3-4 2-3 4-1 2-3 4-1 3-3 OT 0-1 2-1 3-3 OT 0-1 2-1 2-1 3-3 OT 0-1 2-2 3-2 3-2 0-1 2-6 3-2 2-4 2-4 3-2 3-2 2-4 3-2 3-2 2-5 3-2 2-5 3-2 3-2 3-2 3-2 3-2 3-2 3-2 3-2 3-2 3-2	Hunt Aaron Anth UND Opp J.P. Li Griecc Walsl UND Opp UND Over WCH Coac Capt Taylo O7 O7 O7 301 019 per.C 026 027 N2 N9 N10	n Walski ony Grieco Totals Totals tending amoureux o ki Totals Totals Totals Totals Shutouts: La 2 all: 28-11-4 A: 18-7-3 (2r h: Dave Hak: Dave Hak: r Chorney (A Manitoba (Michigan Te Colorado C Wisconsin* Wisconsin*	4 2 8 43 43 43 2. 3. mou 00 00 md) stol (Ex.) State ege ech* colle Colle	0 0 1153 1116 42 49 96 65 50 reux 7-C C), F C), F % @ Not ge* ge* uth*	1 0 266 186 9 .9 .8 .8 .9 .9 .8 .3 .9 .8 .3 .9 .8 .3 .9 .8 .3 .9 .9 .8 .3 .9 .8 .3 .9 .8 .8 .3 .9 .9 .8 .8 .3 .9 .9 .8 .8 .3 .9 .9 .8 .8 .3 .9 .9 .8 .8 .3 .9 .9 .8 .8 .3 .9 .9 .8 .8 .3 .9 .9 .8 .8 .3 .9 .9 .8 .8 .3 .9 .9 .8 .8 .3 .9 .9 .8 .8 .3 .9 .9 .8 .8 .3 .9 .9 .8 .8 .3 .9 .9 .8 .8 .3 .9 .9 .8 .8 .3 .9 .9 .8 .8 .3 .9 .9 .8 .8 .3 .9 .9 .8 .8 .3 .9 .9 .8 .8 .3 .9 .9 .8 .8 .3 .3 .9 .9 .8 .8 .3 .3 .9 .9 .8 .8 .3 .3 .8 .8 .3 .9 .9 .8 .8 .8 .3 .9 .9 .8 .8 .8 .9 .9 .8 .8 .8 .8 .9 .9 .8 .8 .8 .8 .8 .8 .8 .8 .8 .9 .9 .8 .8 .8 .8 .8 .8 .8 .9 .9 .9 .9 .9 .8 .8 .8 .9 .9 .9 .9 .9 .9 .9 .9 .9 .9 .9 .9 .9	0 0 419 302 % 13 84 57 05 81 Dun % % % % % % % % % % % % % % % % % % %	0/0 0/0 361/828 342/785 W-L-T 21-12-4 3-2-1 0-0-0 24-14-5 14-24-15 14-24-15 14-24-15 14-24-15 0 -00 2 2-114-2 1-3 6-0 6-2 1 -4 0-4 3-1
 WCHA: 13-10-5 Coach: Dave Ha Captains: Chris Rylan Kaip (A), J O1 Manitoba O6 Quinnipi O7 Quinnipi O1 Wisconsir O20 Minnesot O21 Maine O27 Minnesot O28 Minnesot O29 Minnesot Calaska An N18 Alaska An N24 Colorado D15 Michigan D15 Michigan D16 Michigan D29 at Dartme D30 vs. St. Law J5 Colorado J12 Alaska An J13 Alaska An J20 Bemidji Si J26 Minnesot 	(3rd) kstol Porten action acti	an Tc =** ** ge* ge* ge* (Ex.) % * @ ge* age* age*	W W W W W W U L L W W W W W W W U L L L	(A) V V V V V V V V V V V V V	5-2 6-1 3-2 3-2 OT 0-1 2-6 3-4 8-5 3-1 2-2 OT 2-6 3-4 5-2 5-4 OT 3-4 2-2 4-1 1-3 2-3 4-1 4-2 0-1 2-1 3-3 OT 4-0 3-2 6-3 5-3	Hunt Aarot Anth UND Opp Goal J.P. Li Griec Walsl UND Opp UND Opp UND Over WCH Coac Capt Taylo O7 O13 019 per.C O26 O27 N2 N9 N10 N23	n Walski ony Grieco Totals Totals tending amoureux o ki Totals Totals Totals Totals Shutouts: La 2 all: 28-11-4 A: 18-7-3 (2r h: Dave Haks ains: Rylan k r Chorney (A Manitoba) Michigan Te Michigan Te Michigan Te Colorado C Wisconsin* Wisconsin*	4 2 8 43 43 43 2. 3. mou 00 00 md) stol (Ex.) State ege ech* colle Colle	0 0 1153 1116 42 49 96 65 50 reux 7-C C), F C), F % @ Not ge* ge* uth*	1 0 266 186 SV .9 .8 .3 .9 .8 .3 .9 .8 .3 .9 .8 .3 .9 .8 .3 .9 .8 .3 .9 .8 .3 .9 .8 .3 .9 .8 .8 .3 .9 .9 .8 .8 .3 .9 .9 .8 .8 .3 .9 .9 .8 .8 .3 .9 .9 .8 .8 .3 .9 .9 .8 .8 .3 .9 .9 .8 .8 .3 .9 .9 .8 .8 .3 .9 .9 .8 .8 .3 .9 .9 .8 .8 .3 .9 .9 .8 .8 .3 .9 .8 .8 .3 .9 .8 .8 .8 .9 .9 .8 .8 .8 .9 .9 .8 .8 .9 .9 .8 .8 .9 .9 .8 .8 .9 .9 .8 .8 .9 .9 .8 .8 .9 .9 .8 .8 .9 .9 .8 .8 .9 .9 .8 .8 .9 .9 .8 .8 .8 .9 .9 .8 .8 .9 .9 .8 .8 .9 .9 .8 .8 .9 .9 .8 .8 .9 .9 .8 .8 .9 .9 .8 .8 .9 .9 .8 .8 .9 .9 .8 .8 .9 .9 .8 .8 .9 .9 .8 .8 .9 .9 .8 .8 .8 .8 .9 .9 .8 .8 .9 .9 .8 .8 .8 .9 .9 .8 .8 .9 .9 .8 .8 .8 .9 .9 .8 .8 .8 .9 .9 .9 .9 .9 .8 .8 .9 .9 .9 .9 .8 .8 .9 .9 .9 .9 .9 .8 .8 .9 .9 .9 .9 .9 .9 .9 .9 .9 .9 .9 .9 .9	0 0 419 302 % 13 84 57 05 81 Dun % % % % % % % % % % % % % % % % % % %	0/0 0/0 361/828 342/785 W-L-T 21-12-4 3-2-1 0-0-0 24-14-5 14-24-5 14-24-5 No-CO 24-14-5 14-24-5 No-CO 0-0 2 ermW3-0 1-3 6-0 6-2 1-4 0-4 3-1 8-3
 WCHA: 13-10-5 Coach: Dave Ha Captains: Chris Rylan Kaip (A), J O1 Manitoba O6 Quinnipi O7 Quinnipi O7 Quinnipi O7 Quinnipi O1 Wisconsir O20 Minnesot O27 Minnesot O28 Minnesot O29 Minnesot O20 Minnesot O20 Minnesot O21 Maine O27 Minnesot O28 Minnesot O29 Minnesot O20 Misconsir D4 Visconsir D5 Michigan D16 Michigan D29 at Dartmo D30 vs. St. Law D5 Colorado J12 Alaska An J19 Bernidji S J20 Bernidji S J26 Minnesot J27 	(3rd) kstol Portee onath a (Ex.) ac ac ac * * * * a State State State State State Colle cr-18 d n* Tech n* Tech n* Tech outh@ rrence Colleg Co	an Tc ** ge* ge* ge* ge* (Ex.) * * @ ge* age* age*	W W W W W W U L L L U W W W W W W W W W U L L L L L L L U U V W V W V W V W V W V W V W V W V W V W W W W W W W W W W W W W W W W W W W		5-2 6-1 3-2 3-2 OT 0-1 2-6 1-3 5-4 8-5 3-1 2-2 OT 2-6 3-4 5-2 5-4 OT 3-4 2-4 1-3 2-3 4-1 4-2 0-1 2-1 3-3 OT 4-0 3-2 5-3 7-3	Hunt Aaron Anth UND Opp Goal J.P. La Griecc Walsl UND Opp UND Over WCH Coac Capt Taylo O7 O7 O13 O19 per.C O26 O27 O19 per.C O26 N2 N3 N9 N10 N23 N24 N30 D1	n Walski ony Grieco Totals Tot	4 2 8 43 43 43 2. 2. 3. 3. mou 00 00 00 00 00 00 00 00 00 00 00 00 00	0 0 1153 1116 42 49 96 65 50 reux 7-C C), F C), F % @ Not ge* ge* uth*	1 0 266 .9 .8 .9 .9 .8 .3 .9 .8 .3 .9 .8 .3 .9 .8 .3 .9 .8 .3 .9 .8 .3 .9 .8 .3 .9 .8 .3 .9 .8 .8 .3 .9 .9 .8 .8 .3 .9 .9 .8 .8 .3 .9 .9 .8 .8 .3 .9 .9 .8 .8 .3 .9 .9 .8 .8 .3 .9 .9 .8 .8 .3 .9 .9 .8 .8 .3 .9 .9 .8 .8 .3 .9 .9 .8 .8 .3 .9 .9 .8 .8 .3 .9 .9 .8 .8 .8 .8 .8 .8 .9 .9 .8 .8 .8 .8 .8 .8 .8 .8 .8 .8 .8 .8 .8	0 0 419 302 % 13 84 57 05 81 Dun % % % % % % % % % % % % % % % % % % %	0/0 0/0 361/828 342/785 W-L-T 21-12-4 3-2-1 0-0-10-2 24-14-5 14-24-5 14-24-5 4 -24-14 -14-24-5 6 -0 0-0 2 err/W3-0 1-3 6-0 0-0 2 err/W3-0 1-3 6-2 1 -4 0-4 3-1 8-3 2-4 0-1 3-1
 WCHA: 13-10-5 Coach: Dave Ha Captains: Chris Rylan Kaip (A), J O1 Manitoba O6 Quinnipi: O7 Quinnipi: O1 Wisconsir O20 Maine O21 Maine O23 Michigan D16 Michigan D16 Michigan D12 Alaska An J13 Alaska An J13 Alaska An J13 Alaska An J20 Bemidiji Si J26 Minnesot J27 Minnesot J27 	(3rd) kstol Portee onath a (Ex.) ac ac ac * * * * a State Colle chora chora chora chora chora chora chora chora chora chora chora Colle chora chora chora chora Colle chora chora chora chora Colle chora chora chora Colle chora chora chora Colle chora chora chora Colle chora chora chora Colle chora chora Ch	an Tc =** ge* ge* ge* (Ex.) @ ge* age* age* te*	W W W W W W W W W W W W W W W W W W W W W W U L L L L L L L L L L L V W W W W W W W W W W W W W W W W W W W W W W W W W W W W W W W W W W W		5-2 6-1 3-2 3-2 OT 0-1 2-6 1-3 5-4 8-5 3-1 2-2 OT 2-6 3-4 5-2 5-4 OT 3-4 2-4 1-3 2-3 4-1 4-2 0-1 2-1 3-3 OT 4-0 3-2 6-3 5-3 7-3 8-4	Hunt Aaron Anth UND Opp J.P. La Griecc Walsl UND Opp UND Over WCH Coac Capt Taylo O7 O7 O13 O7 O7 O13 O19 Per.C O26 O27 N2 N9 N10 N23 N9 N10 D1 D7	n Walski ony Grieco Totals Tot	4 2 8 43 43 43 43 6/ 2.2 3. moul 00 60 60 60 60 60 60 60 60 60 60 60 60	0 0 1153 1116 42 49 96 65 50 reux 7-C C), F C), F % @ Not ge* ge* uth*	1 0 266 186 .9 .8 .3 .9 .8 .3 .9 .8 .3 .9 .8 .3 .9 .8 .3 .9 .8 .3 .9 .8 .3 .9 .8 .3 .9 .8 .3 .9 .8 .3 .9 .8 .3 .9 .8 .3 .9 .8 .3 .9 .8 .3 .9 .8 .3 .9 .8 .3 .9 .8 .8 .3 .9 .9 .8 .8 .3 .9 .8 .8 .3 .9 .8 .8 .3 .9 .8 .8 .3 .9 .8 .8 .8 .8 .9 .9 .8 .8 .8 .8 .8 .8 .8 .8 .8 .8 .8 .8 .8	0 0 419 302 % 13 84 57 05 81 Dun V V V V V V V V V V V V V	0/0 0/0 361/828 342/785 W-L-T 21-12-4 3-2-1 0-0-0 24-14-5 14-24-14-5 14-24-14-5 14-24-14-5 14-24-14-5 14-24-14-5 0-0 2 24-114-5 1-3 6-0 0-0 2 24-114-5 1-3 6-0 6-2 1-4 0-4 3-1 8-3 2-4 0-1 3-1 4-2
 WCHA: 13-10-5 Coach: Dave Ha Captains: Chris Rylan Kaip (A), J O1 Manitoba O6 Quinnipi: O7 Quinnipi: O1 Wisconsir O20 Maine O21 Maine O27 Minnesot N3 St. Cloud N4 St. Cloud N17 Alaska An N18 Alaska An N24 Colorado D16 Michigan D16 Michigan D13 Visconsii D15 Colorado J12 Alaska An J13 Alaska An J13 Alaska An J14 J20 Bemidji Si J26 Minnesot J27 Minnesot F9 Minnesot F10 Minnesot 	(3rd) kstol Porten a char a State a State chora chora chora chora colle cr-18 i n* Techi n* Techi rence Colleg colleg colleg colleg colleg colleg ata a state a state a state chora	an Tc =** * gge* gge* gge* (Ex.) (Ex.) agge* te* te* te*	W W W W W W W W W W W W W W W W W W W W W W U L L L L L L L L L L L L L L L L L L L L L L L L L L L L L L L V W W W W W W W W W W W W W W W W W		5-2 6-1 3-2 3-2 OT 0-1 2-6 1-3 5-4 8-5 3-1 2-2 OT 2-6 2-4 3-4 5-2 5-4 OT 3-4 2-4 3-4 2-4 1-3 2-3 4-1 4-2 0-1 2-1 3-3 OT 4-0 3-2 6-3 5-3 7-3 8-4 4-4 OT	Hunt Aaron Anth UND Opp Goal J.P. Li Griec Walsl UND Opp UND Over WCH Coac Capt Taylo O7 O73 O13 O19 per.C O26 O27 N3 N9 N10 N23 N9 N10 N23 N24 N30 D1 D7 D7 D8	n Walski ony Grieco Totals Totals Totals Totals Totals Totals Totals Totals Totals Totals Totals Totals Shutouts: La 2 all: 28-11-4 A: 18-7-3 (2r h: Dave Hak: ar: Rylan k r Chorney (A Manitoba (Michigan S Boston Coll 20 Michigan Te Colorado C Colorado C Colorado C Colorado C Colorado C Minesota Minnesota Minnesota Minnesota Minnesota Minnesota	4 2 8 43 43 43 43 6 2 2 3. 2 2 3. mou 00 md) (Ex.) (Ex.) (Ex.) (Ex.) (Ex.) (Ex.) (Colle Colle (Colle) (Co	0 0 153 1116 42 49 96 65 50 reux 7-C (C), F % @ No ge* ge* ge* uth	1 0 266 186 .9 .8 .3 .9 .8 .3 .9 .8 .3 .9 .8 .3 .9 .8 .3 .9 .8 .3 .9 .8 .3 .9 .8 .3 .9 .8 .3 .9 .8 .3 .9 .8 .3 .9 .8 .3 .9 .8 .3 .9 .8 .3 .9 .8 .3 .9 .8 .3 .9 .8 .8 .9 .9 .8 .8 .9 .9 .8 .8 .9 .9 .8 .8 .9 .9 .8 .8 .9 .9 .8 .8 .9 .9 .8 .8 .9 .9 .8 .8 .9 .9 .8 .8 .9 .9 .8 .8 .9 .9 .8 .8 .9 .8 .8 .9 .8 .8 .9 .8 .8 .9 .8 .8 .9 .8 .8 .9 .8 .8 .9 .8 .8 .9 .8 .8 .9 .8 .8 .9 .8 .8 .9 .8 .8 .9 .8 .8 .9 .9 .8 .8 .9 .9 .8 .8 .9 .9 .8 .8 .9 .9 .8 .8 .9 .9 .8 .8 .9 .9 .8 .8 .9 .9 .9 .8 .8 .9 .9 .9 .9 .8 .8 .9 .9 .9 .9 .9 .9 .9 .9 .9 .9 .9 .9 .9	0 0 419 302 % 13 84 57 57 81 Dun V V V V V V V V	0/0 0/0 361/828 342/785 W-L-T 21-12-4 3-2-1 0-0-0 24-14-5 14-24-15 14-24-15 14-24-15 14-24-15 0-0-0 24-14-5 14-24-14-5 14-24-15 0-0 0-0 2 mrW3-0 1-3 6-0 6-2 1-4 0-4 3-1 8-3 2-4 0-1 3-1 4-2 3-4
 WCHA: 13-10-5 Coach: Dave Ha Captains: Chris Rylan Kaip (A), J O1 Manitoba O6 Quinnipi: O7 Quinnipi: O7 Quinnipi: O7 Quinnipi: O7 Quinnipi: O7 Quinnipi: O7 Quinnipi: O1 Wisconsir O20 Maine O21 Maine O27 Minnesot N3 St. Cloud N4 St. Cloud N5 Colorado D1 U.S. Unde D30 vs. St. Law J5 Colorado J6 Colorado J13 Alaska An J13 Alaska An J13 Alaska An J14 Bemidji Si J20 Minnesot F9 Minnesot F10 Minnesot F16 Minnesot 	(3rd) kstol Portee onath: a (Ex.) ac ac ac ** * * a State State chora chora Colle chora Colleg colleg colleg colleg colleg colleg colleg ata a state a	an Tc ************************************	W W W W W W U L L L L L L L L L L L L L L L L L L L L L L L L L L L V W V W V W V W V W V W V W V W V W V W V W V W V W V W V W V W V W V W V W		5-2 6-1 3-2 3-2 OT 0-1 2-6 1-3 5-4 8-5 3-1 2-2 OT 2-6 2-4 3-4 2-4 3-4 2-4 4-1 4-2 0-1 2-1 3-3 OT 4-0 3-2 6-3 5-3 7-3 8-4 4-4 OT 2-2 OT	Hunt Aarot Anth UND Opp Goal J.P. La Griec Walsl UND Opp UND Over WCH Coac Capt O Taylo O7 O13 O19 Per.C O26 O27 N2 N3 N9 N10 N23 N24 N30 D1 D7 D8 D28	n Walski ony Grieco Totals Totals tending amoureux o ki Totals Totals Shutouts: La 2 all: 28-11-4 A: 18-7-3 (2r h: Dave Hak: ains: Rylan k Michigan S Boston Coll 20 Michigan Te Michigan Te Minnesota Minnesota Minnesota Minnesota Minnesota Minnesota Minnesota	4 2 8 43 43 43 43 6 2. 3. 3. 2. 2. 3. 3. mou 00 mol (Ex.) (Du) (Du) (Du)(Du) (Du) (Du)(Du) (Du) (Du)(Du) (Du)	0 0 0 153 1116 42 49 96 55 50 reux 7-C (C), F % @ No ge* ge* ge* uth	1 0 266 186 .9 .9 .8 .3 .3 .3 .3 .3 .3 .3 .3 .3 .3 .3 .3 .3	0 0 419 302 % 13 84 57 05 81 Dun vvv vvv vvv vvvv vvvv vvvvvvvvvv	0/0 0/0 361/828 342/785 W-L-T 21-12-4 3-2-1 0-0-0 24-14-5 14-24-5 14-24-5 14-24-5 14-24-5 14-24-5 1-2 mW3-0 1-3 6-0 6-2 1-4 0-4 3-1 8-3 2-4 0-1 3-1 4-2 3-4 3-1 4-2 3-4 3-1 4-2 3-4 3-1 3-1 3-1 3-1 3-1 3-1 3-1 3-1
 WCHA: 13-10-5 Coach: Dave Ha Captains: Chris Rylan Kaip (A), J O1 Manitoba O6 Quinnipi: O7 Quinnipi: O1 Wisconsir O20 Maine O21 Maine O27 Minnesot N3 St. Cloud N4 St. Cloud N17 Alaska An N18 Alaska An N24 Colorado D16 Michigan D16 Michigan D13 Visconsii D15 Colorado J12 Alaska An J13 Alaska An J13 Alaska An J14 J20 Bemidji Si J26 Minnesot J27 Minnesot F9 Minnesot F10 Minnesot 	(3rd) kstol Portee onath: a (Ex.) ac ac ac ** * * a State State chora chora Colle chora Colleg colleg colleg colleg colleg colleg colleg ata a state a	an Tc ************************************	W W W W W W U L L L L L L L L L L L L L L L L L L L L L L L L L L L V W V W V W V W V W V W V W V W V W V W V W V W V W V W V W V W V W V W V W		5-2 6-1 3-2 3-2 OT 0-1 2-6 1-3 5-4 8-5 3-1 2-2 OT 2-6 2-4 3-4 5-2 5-4 OT 3-4 2-4 3-4 2-4 1-3 2-3 4-1 4-2 0-1 2-1 3-3 OT 4-0 3-2 6-3 5-3 7-3 8-4 4-4 OT	Hunt Aaron Anth UND Opp Goal J.P. Li Griec Walsl UND Opp UND Over WCH Coac Capt Taylo O7 O73 O13 O19 per.C O26 O27 N3 N9 N10 N23 N9 N10 N23 N24 N30 D1 D7 D7 D8	n Walski ony Grieco Totals Totals tending amoureux o ki Totals Totals Shutouts: La 2 all: 28-11-4 A: 18-7-3 (2r h: Dave Hak: ains: Rylan k Michigan S Boston Coll 20 Michigan Te Michigan Te Minnesota Minnesota Minnesota Minnesota Minnesota Minnesota Minnesota Minnesota	4 2 8 3 43 43 6 2.2 3. 2.2 3. 3. 2.2 3. 3. 2.2 3. 3. 2.2 3. 3. 2.2 3. 3. 2.2 3. 3. 2.2 3. 3. 2.2 5. 3. 5. 5. 5. 5. 5. 5. 5. 5. 5. 5. 5. 5. 5.	0 0 153 1116 42 99 65 50 reux 7-C (C), F % @ Not ge* ge* uth* ge* e e	1 0 266 186 .9 .8 .3 .9 .8 .3 .9 .8 .3 .9 .8 .3 .9 .8 .3 .9 .8 .3 .9 .8 .3 .9 .8 .3 .9 .8 .3 .9 .8 .3 .9 .8 .3 .9 .8 .3 .9 .8 .3 .9 .8 .3 .9 .8 .3 .9 .8 .3 .9 .8 .8 .9 .9 .8 .8 .9 .9 .8 .8 .9 .9 .8 .8 .9 .9 .8 .8 .9 .9 .8 .8 .9 .9 .8 .8 .9 .9 .8 .8 .9 .9 .8 .8 .9 .9 .8 .8 .9 .9 .8 .8 .9 .8 .8 .9 .8 .8 .9 .8 .8 .9 .8 .8 .9 .8 .8 .9 .8 .8 .9 .8 .8 .9 .8 .8 .9 .8 .8 .9 .8 .8 .9 .8 .8 .9 .8 .8 .9 .9 .8 .8 .9 .9 .8 .8 .9 .9 .8 .8 .9 .9 .8 .8 .9 .9 .8 .8 .9 .9 .8 .8 .9 .9 .9 .8 .8 .9 .9 .9 .9 .8 .8 .9 .9 .9 .9 .9 .9 .9 .9 .9 .9 .9 .9 .9	0 0 419 302 % 6 57 581 Dun V V V V V V V V V V V	0/0 0/0 361/828 342/785 W-L-T 21-12-4 3-2-1 0-0-0 24-14-5 14-24-15 14-24-15 14-24-15 14-24-15 0-0-0 24-14-5 14-24-14-5 14-24-15 0-0 0-0 2 mrW3-0 1-3 6-0 6-2 1-4 0-4 3-1 8-3 2-4 0-1 3-1 4-2 3-4

W 3-0

Т

J5

3-3 OT J11 Michigan Tech*

St. Cloud State*

J12	Michigan T	To ch*		w		4-1	N7	Colorado Co	مالم	*	W	,	3-1	
J12 J18	Michigan T Minnesota			W		+- 1 2-1	N8	Colorado Co			L		3-1 4-7	
J18 J19	Minnesota			Ŵ		2-1 5-3	N14						2-3	
J25	Alaska And		*0	ŵ		3-3 3-1	N15	Alaska And					2-5 3-1	
J26	Alaska And			w		3-1 3-1	N21	Minnesota			T		2-2 0	т
F1	Minnesota*	-		w		2-1 OT	N22	Minnesota			Ĺ		1-3	
F2	Minnesota*			т		1-1 OT	N28		Juiu		Ň		7-3	
F15	Denver*			Ŵ		5-4		Cornell			Ľ		1-2	
F16	Denver*			w		4-1	D5	Harvard			Ň		10-1	
F23	Bemidji Sta	ate		w		5-1	D6	Harvard			Ń		4-3	
F24	Bemidji Sta			w		1-0	D12		tate		Ň		3-2	
M1	Minnesota		۱ *	W		2-0	D13				W	1	7-4	
M2	Minnesota	Duluth	۱ *	W		2-1 OT	D27	Michigan St			L		1-2	
M7	St. Cloud S	tate*		Т		1-1 OT	D28	Michigan Te	ech%	5	L		1-2	
M8	St. Cloud S	tate*		Т	2	2-2 OT	J2	Bemidji Sta	te		V	/	4-3	
WCH.	A PLAYOFFS	5					J3	Bemidji Sta	ate		N	1	4-3 O	Т
M14	Michigan T	ech**		W	4	4-0	J9	Minnesota	*		N	1	6-3	
M15	Michigan T	ech**		L	2	2-3 OT	J10	Minnesota	*		N	1	6-1	
M16	Michigan T	ech**		W	2	2-1	J16	Michigan Te	ch*		Т	•	3-3 O	Т
	vs. Denver#			L		1-3	J17	Michigan Te	ch*		V	/	5-0	
M22	vs. Colorado	o Colle	ge#	W		4-2	J23	Denver*			W	1	8-3	
NCA/	A PLAYOFFS	i					J24	Denver*			т	•	2-2 0	Т
M29	Princeton\$			W		5-1	J30	St. Cloud St	ate*		L		0-3	
M30	Wisconsin\$			W		3-2 OT	J31	St. Cloud St	ate*		V	/	4-2	
	vs. Boston (L		1-6	F13	Minnesota	Stat	:e*	N	1	4-1	
@ U.S.	. Hockey Hall	of Fam	ne ga	ame			F14	Minnesota	Stat	e*	N	-	4-3	
	HA Game						F20	Alaska Ancł			V	/	2-1 0	Т
** WC	CHA First Rou	nd Play	/offs				F21	Alaska Ancł	nora	ge*	W	/	6-2	
	HA Final Five						F28	Colorado C			т	•	4-4 0	Т
	AA Midwest R						M1	Colorado C	olle	ge*	N	1	4-3 O	Т
% NC/	AA Semifinal	Game	(Der	nver,	Col	o.)	M6	Wisconsin*			W		2-1	
							M7	Wisconsin*			L		1-4	
2007			G	Α	Ρ	P/M		A PLAYOFFS						
T. J. O					45	19/57		Michigan T			N		5-1	
	Duncan				40	20/51		Michigan T			N		4-3	
	VandeVelde			17	32	19/38	M20	Minnesota	Dulu	th#	L		0-3	
	Genoway				29	19/46	M21	Wisconsin#			L		1-4	
	ie Bina				25	21/42		A PLAYOFFS						-
	r Chorney			21	24	12/24		New Hamp	shire	Ş	L		5-6 O	
	ew Kozek		8		21	9/18		HA Game		-1/0				
	Watkins			10	18	13/34		Breaker Invito						
Rylan			8	7	15	31/81		eat Lakes Invi				DIT)		
Joe Fi				11	15	30/79		CHA First Rou			ts .			
	Frattin			11	15	9/18		HA Final Five						
Evan Brad I	Trupp		8	5 5	13	11/30 7/14	\$ NC	AA Northeast	кеді	onai	(IVIAI	ncne	ster, N.	н.)
			5 1	5 9	10 10	3/6	2000		GP	G	А	Р	P/	
	Martens / Zajac	36 41	3	9 5	8	5/6 16/46	2008	Duncan	43	20	н 19	г 39	11/2	
Jake I			2	5	о 8	2/4		VandeVelde		18	19	35	25/6	
	ck LaPoint		2	5	7	13/34		Miller	41	6	29	35	15/3	
Kyle F		51	2	3	4	22/63				3	29	32	23/4	
	laune	27	1					Genoway	42					
	Malone	27 34	1 1		3	18/44		Genoway Gregoire	42 42		17			
IPIA	Malone	34	1	2	3 1	18/44 4/8	Jasor	n Gregoire	42	12	17 14	29	14/2	9 1
	moureux	34 42	1 0	2 1	1	4/8	Jasor Brett	n Gregoire Hextall	42 42	12 12	14	29 26	14/2 36/9	
Aaror	imoureux 1 Walski	34 42 1	1	2	1 0	4/8 0/0	Jasor Brett Matt	n Gregoire Hextall Frattin	42 42 42	12 12 13	14 12	29 26 25	14/2 36/9 20/4	48
Aaror Micha	imoureux n Walski ael Forney	34 42 1 3	1 0 0	2 1 0	1	4/8 0/0 0/0	Jasor Brett Matt Ryan	n Gregoire Hextall Frattin Martens	42 42 42 40	12 12	14 12 12	29 26 25 22	14/2 36/9 20/4 6/1	48 12
Aaror Micha Brent	imoureux 1 Walski	34 42 1 3 5	1 0 0 0	2 1 0 0	1 0 0	4/8 0/0	Jasor Brett Matt Ryan Andr	n Gregoire Hextall Frattin	42 42 42	12 12 13 10	14 12	29 26 25	14/2 36/9 20/4	48 12 40
Aaror Micha Brent Zach	moureux Walski ael Forney Davidson	34 42 1 3 5 41	1 0 0 0 0	2 1 0 0 0 0	1 0 0 0	4/8 0/0 0/0 0/0	Jasor Brett Matt Ryan Andr Evan	n Gregoire Hextall Frattin Martens ew Kozek	42 42 42 40 38	12 12 13 10 8	14 12 12 12	29 26 25 22 20	14/2 36/9 20/4 6/1 20/4 12/2	48 12 40 24
Aaror Micha Brent Zach	imoureux n Walski ael Forney Davidson Jones Totals	34 42 1 3 5 41 43 12	1 0 0 0 0 0 9 2	2 1 0 0 0 14 3	1 0 0 0 43 3	4/8 0/0 0/0 0/0 0/0	Jasor Brett Matt Ryan Andr Evan Jake	n Gregoire Hextall Frattin Martens ew Kozek Trupp	42 42 40 38 38	12 12 13 10 8 7	14 12 12 12 13	29 26 25 22 20 20	14/2 36/9 20/4 6/1 20/4	48 12 40 24 20
Aaror Micha Brent Zach	imoureux n Walski ael Forney Davidson Jones Totals	34 42 1 3 5 41 43 12	1 0 0 0 0 0 9 2	2 1 0 0 0 14 3	1 0 0 0 43 3	4/8 0/0 0/0 0/0 0/0 819/787	Jasor Brett Matt Ryan Andr Evan Jake Brad	n Gregoire Hextall Frattin Martens ew Kozek Trupp Marto	42 42 40 38 38 43	12 12 13 10 8 7 6	14 12 12 12 13 11	29 26 25 22 20 20 17	14/2 36/9 20/4 6/1 20/4 12/2 10/2	48 12 40 24 20 75
Aaror Micha Brent Zach UND Opp T	imoureux n Walski ael Forney Davidson Jones Totals	34 42 1 3 5 41 43 12	1 0 0 0 9 2 30 13	2 1 0 0 0 14 3	1 0 0 0 43 3 10 3	4/8 0/0 0/0 0/0 0/0 819/787	Jasor Brett Matt Ryan Andr Evan Jake Brad Darc	n Gregoire Hextall Frattin Martens ew Kozek Trupp Marto Malone	42 42 40 38 38 43 41	12 12 13 10 8 7 6 5	14 12 12 13 11 12	29 26 25 22 20 20 17 17	14/2 36/9 20/4 6/1 20/4 12/2 10/2 32/7	48 12 40 24 20 75 32
Aaror Micha Brent Zach UND Opp T	moureux n Walski ael Forney Davidson Jones Totals Fotals	34 42 1 3 5 41 43 12 43 8	1 0 0 0 29 2 30 13	2 1 0 0 0 14 3 30 2	1 0 0 43 3 10 3	4/8 0/0 0/0 0/0 819/787 827/816	Jasor Brett Matt Ryan Andr Evan Jake Brad Darc Matt David	n Gregoire Hextall Frattin Martens ew Kozek Trupp Marto Malone y Zajac Watkins d Toews	42 42 40 38 38 43 41 43	12 12 13 10 8 7 6 5 5 5	14 12 12 13 11 12 12	29 26 25 20 20 17 17 17	14/2 36/9 20/4 6/1 20/4 12/2 10/2 32/7 16/3 16/4	48 12 40 24 20 75 32
Aaror Micha Brent Zach UND Opp 1 Goalt J.P. La Aaror	moureux n Walski ael Forney Davidson Jones Totals Fotals tending moureux n Walski	34 42 1 3 5 41 43 12 43 8 GAA	1 0 0 0 29 2 30 13	2 1 0 0 14 3 30 2 SV 9	1 0 0 43 3 10 3	4/8 0/0 0/0 0/0 319/787 327/816 W-L-T	Jasor Brett Matt Ryan Andr Evan Jake Brad Darc Matt David	n Gregoire Hextall Frattin Martens ew Kozek Trupp Marto Malone y Zajac Watkins	42 42 40 38 38 43 41 43 41	12 12 13 10 8 7 6 5 5 7	14 12 12 13 11 12 12 7	29 26 25 20 20 17 17 17 17	14/2 36/9 20/4 6/1 20/4 12/2 10/2 32/7 16/3 16/4	48 12 40 24 20 75 32 40 /4
Aaror Micha Brent Zach UND Opp 1 Goalt J.P. La Aaror	moureux n Walski ael Forney Davidson Jones Totals Fotals Fotals tending moureux	34 42 1 3 5 41 43 12 43 8 GAA 1.75	1 0 0 0 9 2 30 13	2 1 0 0 14 3 30 2 SV 9 .93	1 0 0 43 3 10 3 6 2	4/8 0/0 0/0 0/0 319/787 327/816 W-L-T 27-11-4	Jasor Brett Matt Ryan Andr Evan Jake Brad Darc Matt David Joe F	n Gregoire Hextall Frattin Martens ew Kozek Trupp Marto Malone y Zajac Watkins d Toews	42 42 40 38 38 43 41 43 41 23 27	12 12 13 10 8 7 6 5 5 7 5	14 12 12 13 11 12 12 7 6	29 26 25 20 20 17 17 17 17 14 11	14/2 36/9 20/4 12/2 10/2 32/7 16/3 16/4	48 40 24 20 75 32 40 /4 56
Aaror Micha Brent Zach, UND ⁻ Opp 1 Goalt J.P. La Aaror UND ⁻ Opp 1	moureux n Walski ael Forney Davidson Jones Totals Totals Totals tending moureux n Walski Totals Totals	34 42 1 3 5 41 43 12 43 8 GAA 1.75 0.00 1.86 3.00	1 0 0 0 29 27 60 13 5 5 0 5 0	2 1 0 0 14 3 30 2 SV9 .93 1.00 .92 .89	1 0 0 43 3 10 3 6 6 2 0 7 9	4/8 0/0 0/0 0/0 319/787 327/816 W-L-T 27-11-4 1-0-0 28-11-4 11-28-4	Jasor Brett Matt Ryan Andr Evan Jake Brad Darcy Matt David Joe F Marid	n Gregoire Hextall Frattin Martens ew Kozek Trupp Marto Malone y Zajac Watkins d Toews inley	42 42 40 38 38 43 41 43 41 23 27	12 12 13 10 8 7 6 5 5 7 5 2	14 12 12 13 11 12 12 7 6 8	29 26 25 22 20 20 17 17 17 17 14 11	14/2 36/9 20/4 6/1 20/4 12/2 10/2 32/7 16/3 16/4 2, 24/5	48 40 24 20 75 32 40 /4 56 18
Aaror Micha Brent Zach, UND ⁻ Opp 1 Goalt J.P. La Aaror UND ⁻ Opp 1	moureux n Walski ael Forney Davidson Jones Totals Fotals tending moureux n Walski Totals	34 42 1 3 5 41 43 12 43 8 GAA 1.75 0.00 1.86 3.00	1 0 0 0 29 27 60 13 5 5 0 5 0	2 1 0 0 14 3 30 2 SV9 .93 1.00 .92 .89	1 0 0 43 3 10 3 6 6 2 0 7 9	4/8 0/0 0/0 0/0 319/787 327/816 W-L-T 27-11-4 1-0-0 28-11-4 11-28-4	Jason Brett Matt Ryan Andr Evan Jake Brad Darc Matt David Joe F Marid Derri Bren	n Gregoire Hextall Frattin Martens ew Kozek Trupp Marto Malone y Zajac Watkins d Toews inley o Lamoureux ck LaPoint t Davidson	42 42 40 38 43 41 43 41 23 27 24 32 10	12 12 13 10 8 7 6 5 7 5 2 3 1 2	14 12 12 13 11 12 12 7 6 8 3 4 0	29 26 25 20 20 20 17 17 17 17 14 11 10 6 5 2	14/2 36/9 20/4 12/2 10/2 32/7 16/3 16/4 2, 24/5 9/1 6/1 1/1	48 12 40 24 20 75 32 40 /4 56 18 12 10
Aaror Micha Brent Zach, UND ⁻ Opp 1 Goalt J.P. La Aaror UND ⁻ Opp 1	moureux n Walski ael Forney Davidson Jones Totals Totals Totals tending moureux n Walski Totals Totals	34 42 1 3 5 41 43 12 43 8 GAA 1.75 0.00 1.86 3.00	1 0 0 0 29 27 60 13 5 5 0 5 0	2 1 0 0 14 3 30 2 SV9 .93 1.00 .92 .89	1 0 0 43 3 10 3 6 6 2 0 7 9	4/8 0/0 0/0 0/0 319/787 327/816 W-L-T 27-11-4 1-0-0 28-11-4 11-28-4	Jason Brett Matt Ryan Andr Evan Jake Brad Darc Matt David Joe F Marid Derri Bren Zach	n Gregoire Hextall Frattin Martens ew Kozek Trupp Marto Malone y Zajac Watkins d Toews inley o Lamoureux ck LaPoint t Davidson Jones	42 42 40 38 43 41 43 41 23 27 24 32 10 39	12 12 13 10 8 7 6 5 7 5 2 3 1 2 1	14 12 12 13 11 12 12 7 6 8 3 4 0 1	29 26 25 22 20 20 20 17 17 17 17 17 14 11 10 6 5 2 2	14/2 36/9 20/4 12/2 10/2 32/7 16/3 16/4 2, 24/5 9/1 6/1 1/1 12/3	48 12 40 24 20 75 32 40 /4 56 18 12 10 32
Aaror Micha Brent Zach, UND ⁻ Opp 1 Goalt J.P. La Aaror UND ⁻ Opp 1	moureux n Walski ael Forney Davidson Jones Totals Totals tending moureux n Walski Totals Fotals Fotals shutouts: La	34 42 1 3 5 41 43 12 43 8 GAA 1.75 0.00 1.86 3.00	1 0 0 0 29 27 30 13 5 5 0 0 0 0 0 0 0 0 0 0 0 0 0 0 0 0 0	2 1 0 0 14 3 30 2 SV 9 .93 1.00 .92 .89 5, Wa	1 0 0 43 3 10 3 6 6 2 0 7 9	4/8 0/0 0/0 0/0 319/787 327/816 W-L-T 27-11-4 1-0-0 28-11-4 11-28-4	Jasor Brett Matt Ryan Andr Evan Jake Brad Darc Matt David Joe F Marid Derri Bren Zach Core	n Gregoire Hextall Frattin Martens ew Kozek Trupp Marto Malone y Zajac Watkins d Toews inley b Lamoureux ck LaPoint t Davidson Jones y Fienhage	42 42 40 38 43 41 43 41 23 27 24 32 10 39 9	12 12 13 10 8 7 6 5 5 7 5 2 3 1 2 1 0	14 12 12 13 11 12 12 12 7 6 8 3 4 0 1 1	29 26 25 22 20 20 17 17 17 17 14 11 10 6 5 2 2 1	14/2 36/9 20/4 12/2 10/2 32/7 16/3 16/4 2, 24/5 9/1 6/1 1/1 12/3 10/2	48 12 40 24 20 75 32 40 /4 56 18 12 10 32 28
Aaror Micha Brent Zach, UND ⁻ Opp 1 Goalt J.P. La Aaror UND ⁻ Opp 1	moureux n Walski ael Forney Davidson Jones Totals Totals tending moureux n Walski Totals Fotals Fotals shutouts: La	34 42 1 3 5 41 43 12 43 8 1.75 0.00 1.86 3.00 moure	1 0 0 0 29 27 30 13 5 5 0 0 0 0 0 0 0 0 0 0 0 0 0 0 0 0 0	2 1 0 0 14 3 30 2 SV 9 .93 1.00 .92 .89 5, Wa	1 0 0 43 3 10 3 6 6 2 0 7 9	4/8 0/0 0/0 0/0 319/787 327/816 W-L-T 27-11-4 1-0-0 28-11-4 11-28-4	Jasor Brett Matt Ryan Andr Evan Jake Brad Darc Matt David Joe F Marid Derri Bren Zach Core Ben f	n Gregoire Hextall Frattin Martens ew Kozek Trupp Marto Malone y Zajac Watkins d Toews inley b Lamoureux ck LaPoint t Davidson Jones y Fienhage Blood	42 42 40 38 43 41 43 41 23 27 24 32 10 39 9 31	12 12 13 10 8 7 6 5 7 5 7 5 2 3 1 2 1 0 0	14 12 12 13 11 12 12 12 12 7 6 8 3 4 0 1 1 1	29 26 25 22 20 20 17 17 17 14 11 10 6 5 2 2 1 1	14/2 36/9 20/4 12/2 10/2 32/7 16/3 16/4 2, 24/5 9/1 6/1 1/1 12/3 10/2 6/1	48 12 40 24 20 75 32 40 /4 56 18 12 10 32 28 12
Aaror Micha Brent Zach, UND ⁻ Opp 1 Goalt J.P. La Aaror UND ⁻ Opp 1	moureux n Walski ael Forney Davidson Jones Totals Totals tending moureux n Walski Totals Totals Shutouts: La	34 42 1 3 5 41 43 12 43 8 GAA 1.75 0.00 1.86 3.00 moure	1 0 0 0 29 2' 30 13 5) 0 ux 6 - O S	2 1 0 0 14 3 30 2 SV 9 .93 1.00 .92 .89 5, Wa	1 0 0 43 3 43 3 6 2 0 7 9 8 1lski	4/8 0/0 0/0 0/0 319/787 327/816 W-L-T 27-11-4 1-0-0 28-11-4 11-28-4 1.	Jasor Brett Matt Ryan Andr Evan Jake Brad Darc Matt David Derri Bren Zach Core Ben I Aaro	n Gregoire Hextall Frattin Martens ew Kozek Trupp Marto Malone y Zajac Watkins d Toews inley b Lamoureux ck LaPoint c Davidson Jones y Fienhage Blood n Walski	42 42 40 38 43 41 43 41 23 27 24 32 10 39 9 31 3 3	12 12 13 10 8 7 6 5 7 5 2 3 1 2 1 0 0 0	14 12 12 13 11 12 12 12 12 12 7 6 8 3 4 0 1 1 1 1 0	29 26 25 22 20 20 17 17 17 17 17 17 17 17 17 17 17 2 2 1 1 0	14/2 36/9 20/4 12/2 10/2 32/7 16/3 16/4 24/5 9/1 1/1 12/3 10/2 6/1 0,0	48 12 40 24 20 75 32 40 /4 56 18 12 10 32 28 12 /0
Aaror Micha Brent Zach, UND ⁻ Opp 1 Goalt J.P. La Aaror UND ⁻ Opp 1	moureux n Walski ael Forney Davidson Jones Totals Totals tending moureux n Walski Totals Fotals Fotals shutouts: La	34 42 1 3 5 41 43 12 43 8 GAA 1.75 0.00 1.86 3.00 moure	1 0 0 0 29 2' 30 13 5) 0 ux 6 - O S	2 1 0 0 14 3 30 2 SV 9 .93 1.00 .92 .89 5, Wa	1 0 0 43 3 43 3 6 2 0 7 9 8 1lski	4/8 0/0 0/0 0/0 319/787 327/816 W-L-T 27-11-4 1-0-0 28-11-4 11-28-4 1.	Jasor Brett Matt Ryan Andr Evan Jake Brad Darc Matt David Joe F Marid Derri Bren Zach Core Ben I Aaro Brad	n Gregoire Hextall Frattin Martens ew Kozek Trupp Marto Malone y Zajac Watkins d Toews inley b Lamoureux ck LaPoint t Davidson Jones y Fienhage 8lood n Walski Eidsness	42 42 40 38 43 41 43 41 23 27 24 32 10 39 9 31 3 41	12 12 13 10 8 7 6 5 5 7 5 2 3 1 2 1 0 0 0 0 0	14 12 12 13 11 12 12 7 6 8 3 4 0 1 1 1 0 0	29 26 25 22 20 20 20 20 17 17 17 14 11 10 6 5 2 2 1 1 0 0	14/2 36/9 20/4 6/1 20/2 12/2 10/2 32/7 16/3 16/2 24/5 9/1 6/1 1/1 12/3 10/2 6/1 0, 0, 0,	48 12 40 24 20 75 32 40 /4 56 18 12 10 32 28 12 /0 /0
Aaror Micha Brent Zach UND Opp 1 Goalt J.P. La Aaror UND Opp 1 UND	moureux n Walski ael Forney Davidson Jones Totals Totals tending moureux n Walski Totals Totals Shutouts: La	34 42 1 3 5 41 43 12 43 8 GAA 1.75 0.00 1.86 3.00 moure	1 0 0 0 29 2' 30 13 5) 0 ux 6 - O S	2 1 0 0 14 3 30 2 SV 9 .93 1.00 .92 .89 5, Wa	1 0 0 43 3 43 3 6 2 0 7 9 8 1lski	4/8 0/0 0/0 0/0 319/787 327/816 W-L-T 27-11-4 1-0-0 28-11-4 11-28-4 1.	Jasor Brett Matt Ryan Andr Evan Jake Brad Darc: Matt David Darci Darri Brad Corer Ben I Aaro Brad Corer Ben I Aaro	n Gregoire Hextall Frattin Martens ew Kozek Trupp Marto Malone y Zajac Watkins d Toews inley b Lamoureux ck LaPoint t Davidson Jones y Fienhage Blood n Walski Eidsness Totals	42 42 40 38 43 41 43 41 23 27 24 32 10 39 9 31 3 41 43	12 12 13 10 8 7 6 5 7 5 2 3 1 2 1 0 0 0 0 146	14 12 12 13 11 12 7 6 8 3 4 0 1 1 1 1 0 0 2240	29 26 25 22 20 20 20 17 17 17 14 11 10 6 5 2 2 1 1 0 0 3386	14/2/3 36/5/2 20/4/ 20/4/2 20/4/2 20/4/2 20/2 20/2	48 12 40 24 20 75 32 40 /4 56 18 12 10 32 8 12 /0 /0 59
Aaror Micha Brent Zach UND Opp 1 Goalt J.P. La Aaror UND Opp 1 UND S	moureux h Walski ael Forney Davidson Jones Totals Totals Totals Totals Totals Totals Totals Totals Totals Shutouts: La 2 WCHA all: 24-15-4	34 42 1 3 5 41 43 12 43 8 GAA 1.75 0.00 1.86 3.00 0.88 GAA 5 CHA	1 0 0 0 29 2' 30 13 5) 0 ux 6 - O S	2 1 0 0 14 3 30 2 SV 9 .93 1.00 .92 .89 5, Wa	1 0 0 43 3 43 3 6 2 0 7 9 8 1lski	4/8 0/0 0/0 0/0 319/787 327/816 W-L-T 27-11-4 1-0-0 28-11-4 11-28-4 1.	Jasor Brett Matt Ryan Andr Evan Jake Brad Darc: Matt David Darci Darri Brad Corer Ben I Aaro Brad Corer Ben I Aaro	n Gregoire Hextall Frattin Martens ew Kozek Trupp Marto Malone y Zajac Watkins d Toews inley b Lamoureux ck LaPoint t Davidson Jones y Fienhage 8lood n Walski Eidsness	42 42 40 38 43 41 43 41 23 27 24 32 10 39 9 31 3 41 43	12 12 13 10 8 7 6 5 7 5 2 3 1 2 1 0 0 0 0 146	14 12 12 13 11 12 7 6 8 3 4 0 1 1 1 1 0 0 2240	29 26 25 22 20 20 20 17 17 17 14 11 10 6 5 2 2 1 1 0 0 3386	14/2 36/9 20/4 6/1 20/2 12/2 10/2 32/7 16/3 16/2 24/5 9/1 6/1 1/1 12/3 10/2 6/1 0, 0, 0,	48 12 40 24 20 75 32 40 /4 56 8 12 10 28 12 /0 59
Aaror Micha Brent Zach UND Opp 1 Goalt J.P. La Aaror UND Opp 1 UND Opp 1	moureux n Walski ael Forney Davidson Jones Totals Totals Totals tending moureux n Walski Totals shutouts: La 2 WCHA	34 42 1 3 5 5 41 43 12 43 8 GAA 1.75 0.00 1.86 3.000 8.0000 8.00000 8.00000 8.00000 8.00000 8.000000 8.00000000	1 0 0 0 29 2' 30 13 5) 0 ux 6 - O S	2 1 0 0 14 3 30 2 SV 9 .93 1.00 .92 .89 5, Wa	1 0 0 43 3 43 3 6 2 0 7 9 8 1lski	4/8 0/0 0/0 0/0 319/787 327/816 W-L-T 27-11-4 1-0-0 28-11-4 11-28-4 1.	Jasor Brett Matt Ryan Andr Evan Jake Brad Darc Matt Davi Joe F Marid Derri Bren Zach Core Ben f Aaroo Brad UND Opp	n Gregoire Hextall Frattin Martens ew Kozek Trupp Marto Malone y Zajac Watkins d Toews inley b Lamoureux ck LaPoint t Davidson Jones y Fienhage Blood n Walski Eidsness Totals Totals	42 42 40 38 43 41 43 41 27 24 32 10 39 9 31 3 41 43 43	12 12 13 10 8 7 6 5 5 7 5 2 3 1 2 1 0 0 0 0 146 118	14 12 12 13 11 12 7 6 8 3 4 0 1 1 1 1 0 0 240	29 26 25 22 20 20 17 17 17 17 17 17 17 17 17 17 17 17 17	14/2 36/59 20/4/ 20/4 12/2 10/2 32/7 16/3 16/3 16/3 16/3 2 24/5 9/1 1/1 1/1 12/3 10/2 6/1 1/2 33/7/9 337/9	48 12 40 24 20 75 32 40 75 32 40 75 12 10 28 12 70 75 32 70 75 32
Aaror Micha Brent Zach UND Opp 1 J.P. La Aaror UND Opp 1 UND Opp 1 UND Opp 1	moureux h Walski ael Forney Davidson Jones Total Totals Totala Total T	34 42 1 3 5 5 41 43 12 43 8 GAA 1.75 0.00 1.86 3.00 1.86 3.00 CHA	1 0 0 29 2 2 30 13 5 0 0 0 29 2 2 5 0 0 13 5 0 0 0 0 0 0 0 0 0 0 0 0 0 0 0 0 0 0	2 1 0 0 14 330 2 SV9 .93 1.00 .92 .89 5, Wa PIC	1 0 0 43 3 10 3 6 2 0 7 9 0 0 7 9 0 0 8	4/8 0/0 0/0 0/0 319/787 327/816 W-L-T 27-11-4 1-0-0 28-11-4 11-28-4 1.	Jasor Brett Matt Ryan Andr Evan Jake Brad Daviv	n Gregoire Hextall Frattin Martens ew Kozek Trupp Marto Malone y Zajac Watkins d Toews inley b Lamoureux ck LaPoint t Davidson Jones y Fienhage Blood n Walski Eidsness Totals Totals	42 42 40 38 38 41 43 41 23 27 24 32 10 39 9 31 3 41 43 43 43 43	12 12 13 10 8 7 6 5 5 7 5 2 3 1 2 1 0 0 0 0 146 118	14 12 12 13 11 12 7 6 8 3 4 0 1 1 1 0 0 240 1 197	29 26 25 22 20 20 17 17 17 17 17 17 17 17 17 17 17 17 17	14/2 36/59 20/4/ 20/4 12/2 10/2 32/7 16/3 16/4 12/2 10/2 22/7 32/7 16/3 16/4 12/2 10/2 6/1 10/2 6/1 0/2 6/1 0/3 331/75 397/93	48 12 40 24 20 75 32 40 /4 56 18 12 10 32 8 12 /0 /0 59 32 - T
Aaror Michal Brent Zach UND ³ Opp 1 UND ³ UND ³ Opp 1 UND ³	moureux n Walski ael Forney Davidson Jones Totals T	34 42 1 3 5 5 43 43 43 43 43 43 8 GAA 43 1.75 0.00 1.86 3.00 moure 008 - CHA	1 0 0 0 29 22 30 13 5) ux 6 -09 MF (C),	2 1 0 0 14 330 2 SV 9 .93 1.00 .92 .89 5, Wa D	1 0 0 43 3 10 3 6 2 0 7 9 0 0 7 9 0 0 5 8 5 8 5 8 5 8 5 8 5 8 5 8 5 7 9 9 8 8 8 8 7 8 9 8 8 8 8 9 8 8 8 8 9 8 9	4/8 0/0 0/0 0/0 319/787 327/816 W-L-T 27-11-4 1-0-0 28-11-4 11-28-4 1.	Jasor Brett Matt Ryan Andr Evan Jake Brad Davic	n Gregoire Hextall Frattin Martens ew Kozek Trupp Marto Malone y Zajac Watkins d Toews inley b Lamoureux ck LaPoint E Davidson Jones y Fienhage 3lood n Walski Eidsness Totals Totals tending Eidsness	42 42 40 38 38 41 43 41 23 27 24 32 10 39 9 31 3 41 43 43 43 43 43 43 43 43 43 43 43 43 43	12 13 10 8 7 6 5 5 7 5 2 3 1 2 1 0 0 0 146 118 XA 55	14 12 12 13 11 12 7 6 8 3 4 0 1 1 1 0 0 240 1 197 2 90	29 26 25 20 20 17 17 17 17 17 17 17 17 17 17 17 17 17	14/2 36/59 20/4/ 20/4/ 20/4/ 12/2 10/2 32/7 16/3 16/4 2/7 22/7 16/3 16/4 2/7 24/5 9/1 6/1 1/1 12/5 30/7 97 397/93 W-L 24-12	48 12 40 24 20 75 32 40 /4 56 18 12 10 32 8 12 /0 /0 59 23 - T
Aaror Michal Brent Zach UND ³ Opp 1 UND ³ UND ³ Opp 1 UND ³	moureux n Walski ael Forney Davidson Jones Totals	34 42 1 3 5 5 43 43 43 43 43 43 8 GAA 43 1.75 0.00 1.86 3.00 moure 008 - CHA	1 0 0 0 29 22 30 13 5) ux 6 -09 MF (C),	2 1 0 0 14 330 2 SV 9 .93 1.00 .92 .89 5, Wa D	1 0 0 43 3 10 3 6 2 0 7 9 0 0 7 9 0 0 5 8 5 8 5 8 5 8 5 8 5 8 5 8 5 7 9 9 8 8 8 8 7 8 9 8 8 8 8 9 8 8 8 8 9 8 9	4/8 0/0 0/0 0/0 319/787 327/816 W-L-T 27-11-4 1-0-0 28-11-4 11-28-4 1.	Jasor Brett Matt Ryan Andr Evan Jake Brad Davic	n Gregoire Hextall Frattin Martens ew Kozek Trupp Marto Malone y Zajac Watkins d Toews inley o Lamoureux ck LaPoint t Davidson Jones y Fienhage Blood n Walski Eidsness Totals Totals Eidsness n Walski	42 42 40 38 38 43 41 43 41 23 27 24 32 10 39 9 31 3 41 43 43 43 43 43 43 43 43 43 43 43 43 43	12 13 10 8 7 6 5 5 7 5 2 3 1 2 1 0 0 0 146 118 XA 599	14 12 12 13 11 12 12 7 6 8 3 4 0 1 1 1 1 0 0 240 1 197 5 V .99(.79	29 26 25 20 20 17 17 17 17 14 11 10 6 5 2 2 1 1 0 0 386 315 % 06 96	14/2 36/59 20/4/ 20/4/ 20/4/ 20/4/ 12/2 10/2 32/7 16/3 16/2 24/5 9/1 6/1 10/2 331/75 397/93 W-L 24-12 0-3	48 12 40 22 75 32 40 45 6 18 12 10 32 8 12 0 0 9 32 - T 4 0 - T 4 -0
Aaror Michal Brent Zach UND ³ Opp 1 UND ³ UND ³ Opp 1 UND ³	moureux n Walski ael Forney Davidson Jones Totals T	34 42 1 3 5 5 41 43 12 43 8 GAA 1.75 0.000 1.86 3.000 moure 0008 • CHA	1 0 0 0 9 9 2 3 0 1 1 1 1 1 1 1 1 1 1 1 1 1	2 1 0 0 14 330 2 SV 9 .93 1.00 .92 .89 5, Wa D	1 0 0 43 3 10 3 6 2 6 0 7 9 9 silski	4/8 0/0 0/0 0/0 319/787 327/816 W-L-T 27-11-4 1-0-0 28-11-4 11-28-4 1.	Jasor Brett Matt Ryan Jake Brad Darci Joer Marii Brad Core Braf Opp Brad UND Opp Goal Brad Aaro UND	n Gregoire Hextall Frattin Martens ew Kozek Trupp Marto Malone y Zajac Watkins d Toews inley b Lamoureux ck LaPoint t Davidson Jones y Fienhage Blood n Walski Eidsness Totals tending Eidsness n Walski Totals	42 42 40 38 38 41 43 41 23 27 24 32 10 39 9 31 341 43 43 43 43 43 43 43 2. 3. 2.	12 13 10 8 7 6 5 7 5 2 3 1 2 1 0 0 0 0 0 146 118 XA 599 72	14 12 12 13 11 12 12 7 6 8 3 4 0 1 1 1 1 0 0 240 2 40 2 197 5 V .99 (.79 .89	29 26 25 22 20 17 17 17 17 17 17 17 17 17 17 17 17 17	14/2 36/59 20/4 6/11 20/2 10/2 32/7 16/3 16/2 2 24/55 6/1 17/1 2/3 10/2 6/1 10/2 331/7 5397/93 397/93 397/93 397/93 24-12 24-12 20-3 24-15	48 12 40 24 20 75 23 40 4 56 18 12 10 22 8 12 0 0 59 22 - T 4 0 - T 4 0 - T 4 0 - T 4 0 - T 4 0 - T 5 2 - T 5 - T - T - T - T - T - T - T - T
Aaror Micha Brent Zach UND Opp 1 Goalt J.P. La Aaror UND Opp 1 UND UND UND UND UND	moureux h Walski ael Forney Davidson Jones Totals Totals tending moureux h Walski Totals Totals Totals Totals Shutouts: La 2 WCHA all: 24-15-4 A: 17-7-4 (1s h: Dave Haks ains: Ryan D Jones (D), M	34 42 1 3 5 5 43 12 43 8 GAA 1.75 0.00 1.86 3.00 moure 0008 - CHA st0 st0 st0 st0 vuncan tut War versity.	1 0 0 0 9 9 2 3 0 1 1 1 1 1 1 1 1 1 1 1 1 1	2 1 0 0 14 330 2 5 5 5 5 5 5 5 5 5 5 5 5 5	1 0 0 43 3 10 3 6 2 0 7 9 9 1lski	4/8 0/0 0/0 0/0 319/787 327/816 W-L-T 27-11-4 1-0-0 28-11-4 11-28-4 1.	Jasor Brett Matt Ryan Jake Brad Daric Joe F Maric Derri Bran Davie Joe F Maric Davie Joe F Maric Davie Joe F Maric Core Brad Core Brad Core Brad Core Core Do Core Do Core Do Core Core Core Core Core Core Core Cor	n Gregoire Hextall Frattin Martens ew Kozek Trupp Marto Malone y Zajac Watkins d Toews inley b Lamoureux ck LaPoint t Davidson Jones y Fienhage Blood n Walski Eidsness Totals Totals Eidsness n Walski Totals Fotals Totals	42 42 40 38 38 41 43 41 23 27 24 32 10 39 9 31 39 9 31 341 43 43 43 43 43 43 43 43 43 43 43 43 43	12 13 10 8 7 6 5 7 5 2 3 1 2 1 0 0 0 0 0 146 118 XA 599 72 36	14 12 12 13 11 12 7 6 8 3 4 0 1 1 1 1 1 1 2 40 1 1 1 7 5 V 	29 26 25 22 20 17 17 17 17 17 17 17 17 17 17 17 17 17	14/2 36/59 20/4/ 20/4/ 20/4/ 20/4/ 12/2 10/2 32/7 16/3 16/2 24/5 9/1 6/1 10/2 331/75 397/93 W-L 24-12 0-3	48 12 40 24 20 75 23 40 45 6 18 12 10 22 8 12 0 /0 9 32 - T 4 0 -4 0 -4
Aaror Michab Brent Zach UND ⁰ Opp1 UND ⁰ Opp1 UND ⁰ Opp1 UND ⁰ Over: WCH Coacl Capta Zach	moureux h Walski ael Forney Davidson Jones Totals Totals Totals Totals Totals Totals Totals Totals Totals Totals Shutouts: La WCHA all: 24-15-4 A: 17-7-4 (1s h: Dave Haks ains: Ryan D Jones (D), M Boston Univ	34 42 1 3 5 5 43 12 43 8 GAA 1.75 0.00 1.86 3.00 1.86 3.00 CHA it) stol uncan att Wa' versity.	1 0 0 0 9 9 2 3 0 1 1 1 1 1 1 1 1 1 1 1 1 1	2 1 0 0 14 330 2 9330 2 9330 2 99330 2 99340 2 99440 2 99440 2 99440 2 99440 2 99440 2 99440 2 99440 2 99440 2 99440 2 994400 2 9944000 2 99440000000000000000000000000000000000	1 0 0 43 3 10 3 6 2 0 7 9 1lski	4/8 0/0 0/0 0/0 319/787 327/816 W-L-T 27-11-4 1-0-0 28-11-4 11-28-4 1.	Jasor Brett Matt Ryan Jake Brad Daric Joe F Maric Derri Bran Davie Joe F Maric Davie Joe F Maric Davie Joe F Maric Core Brad Core Brad Core Brad Core Core Do Core Do Core Do Core Core Core Core Core Core Core Cor	n Gregoire Hextall Frattin Martens ew Kozek Trupp Marto Malone y Zajac Watkins d Toews inley b Lamoureux ck LaPoint t Davidson Jones y Fienhage Blood n Walski Eidsness Totals tending Eidsness n Walski Totals	42 42 40 38 38 41 43 41 23 27 24 32 10 39 9 31 39 9 31 341 43 43 43 43 43 43 43 43 43 43 43 43 43	12 13 10 8 7 6 5 7 5 2 3 1 2 1 0 0 0 0 0 146 118 XA 599 72 36	14 12 12 13 11 12 7 6 8 3 4 0 1 1 1 1 1 1 2 40 1 1 1 7 5 V 	29 26 25 22 20 17 17 17 17 17 17 17 17 17 17 17 17 17	14/2 36/59 20/4 6/11 20/2 10/2 32/7 16/3 16/2 2 24/55 6/1 17/1 2/3 10/2 6/1 10/2 331/7 5397/93 397/93 397/93 397/93 24-12 24-12 20-3 24-15	48 12 40 24 20 75 23 40 45 6 18 12 10 22 8 12 0 /0 9 32 - T 4 0 -4 0 -4
Aaror Michal Brent Zach Opp 1 Gold J.P. La Aaror UND Opp 1 UND Opp 1 UND Opp 1 UND Copt Copt Copt Copt Copt Copt Copt Copt	moureux h Walski ael Forney Davidson Jones Totals Totals Totals Totals Totals Totals Totals Totals Totals Totals Shutouts: La WCHA all: 24-15-4 A: 17-7-4 (1s h: Dave Hake ains: Ryan D Jones (D), M Boston Univ Massachuse	34 42 1 3 5 5 43 12 43 8 6 AA 43 12 43 8 6 CHA 6 008 6 008 6 008 6 008 6 008 6 008 6 008 6 000 1.86 3.000 1.800 1.800 1.800 1.8000 1.8000 1.8000 1.8000 1.8000 1.8000 1.8000 1.8000 1.8000 1.80000 1.80000 1.80000000000	1 0 0 0 9 9 2 3 0 1 1 1 1 1 1 1 1 1 1 1 1 1	2 1 0 0 14 3 30 2 SV 9 .93 1.00 .92 .89 5, Wa SV 9 .93 (.92 .89 (.92 .89 (.92) .92 .89 (.93) .93) .92 .89 (.93) .93) .92 .89 (.93) .93) .92 .89 (.93) .93) .92 .89 (.93) .93) .93 .93 .93 .93 .93 .93 .93 .93 .93 .93	1 0 0 43 3 10 3 6 2 0 7 9 9 Ilski	4/8 0/0 0/0 0/0 319/787 327/816 W-L-T 27-11-4 1-0-0 28-11-4 11-28-4 1.	Jasor Brett Matt Ryan Jake Brad Daric Joe F Maric Derri Bran Davie Joe F Maric Davie Joe F Maric Davie Joe F Maric Core Brad Core Brad Core Brad Core Core Do Core Do Core Do Core Core Core Core Core Core Core Cor	n Gregoire Hextall Frattin Martens ew Kozek Trupp Marto Malone y Zajac Watkins d Toews inley b Lamoureux ck LaPoint t Davidson Jones y Fienhage Blood n Walski Eidsness Totals Totals Eidsness n Walski Totals Fotals Totals	42 42 40 38 38 41 43 41 23 27 24 32 10 39 9 31 39 9 31 341 43 43 43 43 43 43 43 43 43 43 43 43 43	12 13 10 8 7 6 5 7 5 2 3 1 2 1 0 0 0 0 0 146 118 XA 599 72 36	14 12 12 13 11 12 7 6 8 3 4 0 1 1 1 1 1 1 2 40 1 1 1 7 5 V 	29 26 25 22 20 17 17 17 17 17 17 17 17 17 17 17 17 17	14/2 36/59 20/4 6/11 20/2 10/2 32/7 16/3 16/2 2 24/55 6/1 17/1 2/3 10/2 6/1 10/2 331/7 5397/93 397/93 397/93 397/93 24-12 24-12 0-3 24-15	48 12 40 24 20 75 23 40 45 6 18 12 10 22 8 12 0 /0 9 32 - T 4 0 -4 0 -4
Aaroor Michal Brent Zach Opp 1 Opp 1 Opp 1 UND 2 Opp 1 Opp 1	moureux h Walski ael Forney Davidson Jones Totals	34 42 1 3 5 41 43 125 43 8 GAA 1.75 0.000 1.86 3.000 0.086 GAA 1.75 0.000 1.86 3.000 CHA (CHA) (1 0 0 0 9 9 2 3 0 1 1 1 1 1 1 1 1 1 1 1 1 1	2 1 0 0 14 3 30 2 SV 9 .93 1.00 .92 .89 5, Wa SV 9 .93 (.92 .89 (.92 .89 (.92) .89 (.92) .93 (.93) .93 (.93) .93 (.93) .93 (.93) .93 (.93) .93) .93 (.93) .93) .93 (.93) .93) .93 (.93) .93) .93 (.93) .93) .93 (.93) .93) .93 (.93) .93) .93 (.93) .93) .93) .93 (.93) .93) .93) .93 (.93) .93) .93) .93) .93) .93) .93) .93)	1 0 0 43 3 10 3 6 2 6 7 9 9 9 9 9 9 9 9 9 9 9 9 9 9 9 9 9 9	4/8 0/0 0/0 0/0 319/787 327/816 W-L-T 227-11-4 1-0-0 28-11-4 11-28-4 1. ey (A), 1-5 2-3 1-5	Jasor Brett Matt Ryan Jake Brad Daric Joe F Maric Derri Bran Davie Joe F Maric Davie Joe F Maric Davie Joe F Maric Core Brad Core Brad Core Brad Core Core Do Core Do Core Do Core Core Core Core Core Core Core Cor	n Gregoire Hextall Frattin Martens ew Kozek Trupp Marto Malone y Zajac Watkins d Toews inley b Lamoureux ck LaPoint t Davidson Jones y Fienhage Blood n Walski Eidsness Totals Totals Eidsness n Walski Totals Fotals Totals	42 42 40 38 38 41 43 41 23 27 24 32 10 39 9 31 39 9 31 341 43 43 43 43 43 43 43 43 43 43 43 43 43	12 13 10 8 7 6 5 7 5 2 3 1 2 1 0 0 0 0 0 146 118 XA 599 72 36	14 12 12 13 11 12 7 6 8 3 4 0 1 1 1 1 1 1 2 40 1 1 1 7 5 V 	29 26 25 22 20 17 17 17 17 17 17 17 17 17 17 17 17 17	14/2 36/59 20/4 6/11 20/2 10/2 32/7 16/3 16/2 2 24/55 6/1 17/1 2/3 10/2 6/1 10/2 331/7 5397/93 397/93 397/93 397/93 24-12 24-12 0-3 24-15	48 12 40 24 20 75 23 40 45 6 18 12 10 22 8 12 0 /0 9 32 - T 4 0 -4 0 -4

N1

Wisconsin*

L 2-5

164

F24

M2

Denver*

St. Cloud State*

OFFICIAL PROGRAM

VS

February 2-3, 1951

SIOUX ROSTER HISTORY

All-Time Roster (Skaters).....166-174 All-Time Roster (Goalies).....175-176 All-Time Captains177 All-Time Uniform Numbers ...178-182

U.N.D. SIOU MINNESOTA GODI

ALL-TIME FIGHTING SIOUX ROSTER (Skaters)

政

NAME	#	YEARS	POS	GP	G-A-PTS	PN/PM	HOMETOWN	CAPTAINS
A								
Abram, Terry A. ***	3	66-69	D	90	10-54-64	60/139	So. St. Paul, Minn.	
Alexander, Todd *	5	05-06	D	3	0-0-0	0/0	New Hope, Minn.	
Adams, Akil *	2	92-94	D	18	0-0-0	22/63	Detroit, Mich.	
Anderson, Earl O. ****	16	69-73	Ŵ	134	69-76-145	29/58	Roseau, Minn.	72-73 (C)Ar-
chibald, James L. ****	21,15	81-85	W	154	75-69-144	248/540	Craik, Saskatchewan	84-85 (C)
Armbrust, Peter ****	11	96-00	W	154	21-29-49	47/121	Edina, Minn.	99-00 (C)
Armbruster, Joe S. **	15	56-58	W	50	17-9-26	7/22	Fort Frances, Ontario	
Arnett, Dean F.	20	77-78	W	7	1-1-2	2/4	Pilot Mound, Manitoba	
Arnett, Mark G.		76-77	D	10	0-0-0	1/2	Pilot Mound, Manitoba	
В								
Bamburak, Roger ***	8	66-69	W	91	43-24-67	18/36	Winnipeg, Manitoba	
Barsness, Dean A. ****	17	80-84	c	134	30-44-74	12/24	Grand Forks, N.D.	
Bartlett, Robert M. **	16	61-63	Ŵ	57	24-35-59	26/65	Edmonton, Alberta	
Bartley, Wade A. *	2	88-89	D	32	1-1-2	4/8	Dauphin, Manitoba	
Baron, Murray **	3	86-89	D	122	7-26-33	116/249	Kamloops, British Columbia	
Baumgartner, Michael***	5	68-71	D	92	17-23-40	21/53	Roseau, Minn.	70-71 (C)
Bayda, Ryan ***	19	99-02	W	127	61-85-146	61/130	Saskatoon, Saskatchewan	01-02 (A)
Bear, Darren ***	5	91-94	D	100	4-16-20	51/105	Hodgson, Manitoba	
Beaulieu, Marcel H. **	6	52-54	W	33	6-3-9	5/10	Emerson, Manitoba	
Becker, Bradley D. ****	11, 15	73-77	W	143	66-57-123	67/180	Edina, Minn.	
Beckstead, Garfield R. **	18	57-61	W	18	1-1-2	1/2	Emerson, Manitoba	
Began, Robert D. ***	12,17	56-59	C/D	84	12-8-20	7/14	Eveleth, Minn.	
Benson, Thomas M. ****	6	84-88	D	159	4-45-49	129/277	Victoria, British Columbia	87-88 (A)
Berezan, Perry E. **	22	83-85	С	85	51-59-110	29/61	Edmonton, Alberta	
Berge, Mark A. ***	6,37	76-78, 80-81	D	107	7-24-31	39/78	Grand Forks, N.D.	
Berry, Bradley L. ***	3	83-86	D	112	12-62-74	30/60	Bashaw, Alberta	
Beswick, Sean ***	10	92-95	F	96	22-13-35	30/90	Sparwood, British Columbia	
Bina, Robbie ****	28	03-08	D	149	13-61-74	51/102	Grand Forks, N.D.	
Bishop, Hunter	19	06-07	F	4	0-1-1	2/4	Fairbanks, Alaska	
Blake, Jason ***	5	96-99	C	119	71-100-171	68/155	Moorhead, Minn.	
Blake, Joe **	28	96-98	D	48	1-4-5	10/20	Champlin, Minn.	
Blood, Ben *	24	08-pres.	D	31	0-1-1	6/12	Plymouth, Minn.	00.00(C)
Bobyck, Brent M. **** Bochenski, Brandon ***	25 7	86-90	C	159	45-60-105	54/122	Regina, Saskatchewan	89-90 (C)
	7	02-04	W D	120 144	79-75-154	58/96	Blaine, Minn. Bowell Biver British Columbia	0202(A)0204(C)
Bombardir, L. Bradley **** Bond, Joby ***	7 28,13	90-94 90-94	F	30	19-52-71 1-2-3	68/144 9/26	Powell River, British Columbia Winnipeg, Manitoba	92-93(A), 93-94 (C)
Boone, William N. **	20,15	53-55	W	55	14-12-26	10/23	South Burnaby, British Columbia	
Borlase, William I. **	3,20	61-64	D	37	3-5-8	18/36	Fort Frances, Ontario	
Bostrom, Raymond A. *	5,20	46-47	D	10	0-2-2	3/6	Grand Forks, N.D.	
Bowen, Jeffrey ***	9	83-87	Ŵ	94	16-14-30	38/84	East Grand Forks, Minn.	
Bragnalo, David F. ***	15	69-72	Ŵ	96	24-57-81	14/28	Thunder Bay, Ontario	
Brandt, Gary R. **	4	66-68	D	54	5-11-16	14/28	Salol, Minn.	
Bredahl, Jeffrey A. *	27	82-84	W	21	1-4-5	5/10	Minot, N.D.	
Brennan, Daniel T. ****	20	80-84	W	155	50-75-125	113/240	Dawson Creek, British Columbia	83-84 (C)
Brickey, Michael Scott *	24	87-88	W	16	2-1-3	5/10	Port Huron, Mich.	
Brodeur, Lee R. *	26	84-85	W	13	0-2-2	3/6	Grafton, N.D.	
Brown, Thomas G. *	4	74-75	D	34	1-5-6	8/19	Prince Albert, Saskatchewan	
Brunetta, Julian V. ***	6,5	56-59	D	77	8-20-28	31/62	Fort Frances, Ontario	58-59 (A)
Bryduck, Walter S. *		53-54	W	1	1-1-2	1/2	Williams, Minn.	
Bull, Jesse ****	15	95-99	F	126	36-46-82	35/70	Faribault, Minn.	
Buran, Thomas R. *		47-48	W	4	0-1-1	0/0	Roseau, Minn.	
Burggraf, Mike ****	10	75-79	С	151	52-102-154	111/236	Roseau, Minn.	77-78 (A), 78-79 (C)
Burggraf, Frank V. ****	14	78-82	C/W	130	16-29-45	47/94	Roseau, Minn.	
Burns, Richard R. *		52-53	W	14	9-5-14	7/14	Stoneham, Mass.	
Burt, James G. **	22	90-92	D	37	1-2-3	14/28	Delta, British Columbia	
Byfuglien, Derrick	6	00-01	D	6	0-1-1	1/2	Roseau, Minn.	

NORTH DAKOTA

ф (

NAME	#	YEARS	POS	GP	G-A-PTS	PN/PM	HOMETOWN	CAPTAINS
c								
Caouette, Robert C. *	13	60-61	С	14	0-1-1	3/6	Crookston, Minn.	
Cahoon, James L. ****	10	69-73	С	121	56-92-148	35/70	Melville, Saskatchewan	72-73 (C)
Calder, Adam ****	25	95-99	C/W	141	38-69-107	102/215	Portage la Prairie, Manitoba	98-99 (C)
Canady, Brian ****	22	02-05	W	117	11-12-23	53/131	Kenai, Alaska	
Cameron, Gregory W. ***	18	69-72	W	93	29-33-62	19/38	Souris, Manitoba	
Carlson, Brandon *	28	95-96	F	7	1-2-3	4/16	Anchorage, Alaska	
Carroll, Dunstan J.A. ****	9	79-83	C	156	59-60-119	48/115	Charlottetown, Prince Edward Island	82-83 (C)
Casey, Terry L. ***	12	63-66	C/W	88	57-61-118	7/14	Great Falls, Mont.	65-66 (C)
Castellano, Mike E. ***	9,3	54-57	C/W	85	32-43-75	11/22	Eveleth, Minn.	56-57 (C)
Caulfield, Jay	29	84-85	D	1	0-0-0	0/0	Philadelphia, Penn.	00.01(1)
Chadwick Paul T. ****	21	77-81	W	154	30-49-79	108/259	Williams Lake, British Columbia	80-81 (A)
Charlesworth, James M. ***	8	68-71	W	87	20-29-49	18/36	Grand Forks, N.D.	
Cherski, Ben A. ****	14	51-55	W	100	131-57-188	29/66	Edmonton, Alberta	
Chigol, George F. ***	21	61-64	W	83	31-27-58	17/42	Flin Flon, Manitoba	70 00 (A) 00 01 (C)
Chorney, Marcus P. ****	16 4	77-81 05-08	D D	153 126	24-94-118 14-59-73	132/278 55/126	Thunder Bay, Ont.	79-80 (A), 80-81 (C)
Chorney, Taylor *** Christian, David W. **	4 7,13	77-79	C	78	14-39-73 30-40-70	18/36	Hastings, Minn. Warroad, Minn.	07-08 (A)
Christian, Edward S. ****	13	80-84	w	120	12-20-32	48/104	Warroad, Minn.	
Christian, Gordon G. ***	22	47-50	C	59	62-43-105	23/46	Warroad, Minn.	
Christensen, Rodney F. **	19	67-69	w	54	10-13-23	5/10	International Falls, Minn.	
Claviter, William R. ****	18	83-87	C/W	107	14-25-39	29/58	Virginia, Minn.	
Clubbe, James R. (Rick)****	19	72-76	C/W	135	37-56-93	55/151	Toronto, Ontario	
Colborne, David M. *	20	76-77	W	14	7-11-18	28/72	Calgary, Alberta	
Cole, Wesley *	30	47-48	Ŵ	16	8-6-14	3/6	Warroad, Minn.	
Colehour, Bradley R. ***	25,21	70-73	C/W	43	3-2-5	6/12	Minneapolis, Minn.	
Colpitts, William R. **	7	59-61	W/C	61	36-54-90	9/18	Winnipeg, Manitoba	
Commodore, Mike ***	8	97-00	D	106	10-20-30	151/382	Ft. Saskatchewan, Alberta	
Connelly, Brendan *	13	01-02	Ŵ	6	0-0-0	1/2	White Bear Lake, Minn.	
Connelly, Ryan **	17	01-03	W	58	1-8-9	21/50	White Bear Lake, Minn.	
Cox, Bradford D. ****	4	76-80	D	156	21-102-123	67/158	Lethbridge, Alberta	
Cross, C. Kelly ***	9	70-73	W/C	78	17-30-47	5/10	Flin Flon, Manitoba	
Crough, Donald E. *	5	57-58	D	31	2-9-12	17/42	St. Albert, Alberta	
Cruise, James R. *	14	72-74	С	39	4-11-15	6/12	Dauphin, Manitoba	
Culbertson, Jerome B. ***	19	54-57	D	83	8-22-30	45/117	Duluth, Minn.	
D								
Dachyshyn, Dean C. ****	18	79-83	W	125	31-35-66	135/289	Devon, Alberta	82-83 (C)
Davidson, Brent **	15	07-pres.	F	15	2-0-2	3/14	Morden, Manitoba	
Davidson, Lee A. ****	14	86-90	С	167	80-122-202	115/265	Winnipeg, Manitoba	89-90 (C)
Davidson, Roy ***	6	63-66	D	85	16-32-48	75/161	Winnipeg, Manitoba	65-66 (A)
DeFauw, Brad ****	24,20	96-00	W	150	40-38-78	86/189	Apple Valley, Minn.	
Delure, Joseph D. ****	22,16	73-77	W	111	38-51-89	36/88	Calgary, Alberta	
Dennis, Terrence A. **	10	73-75	С	68	18-25-43	29/98	Vancouver, British Columbia	
DePiero, Brian D. ***	14	69-72	С	98	42-52-96	14/28	Thunder Bay, Ontario	70-71 (C), 71-72 (C)
DePiero, Robert W. ****	7	73-77	C/D	138	38-66-104	55/113	Thunder Bay, Ontario	75-76 (C), 76-77 (C)
Dickinson, George H. ***	12,24	48-51	W	61	32-45-77	20/40	Warroad, Minn.	
DiFuria, Carmelo R. (Dan)		51-52	D	5	0-0-0	4/16	Stoneham, Mass.	
Dixon, James E. **	16	63-65	W	38	6-6-12	2/4	Winnipeg, Manitoba	
Dobson, Larry ***	15	66-69	W	90	24-36-60	18/44	Flin Flon, Manitoba	
Donnelly, David M. **	16	81-83	W	72	28-31-59	61/144	Edmonton, Alberta	
Donovan, John W. *	24	46-47	D	12	1-1-2	1/2	St. Paul, Minn.	
Dorey, Wes ****	20	97-01	W	140	47-52-99	36/72	Edmonton, Alberta	
Dorsher, Robert P. ***	16	46-51	D	47	9-8-17	20/40	Grand Forks, N.D.	
Doyle, James W. *	29	47-48	W	11	1-2-3	1/2	Thief River Falls, Minn.	
Drader, Daryl E. ****	22,15	72-76	D	119	16-42-58	36/88	Estevan, Saskatchewan	74-75 (C), 75-76 (C)
Drader, Larry D. ***	25	72-75	W/C	96	34-40-74	32/72	Estevan, Saskatchewan	73-74 (C), 74-75 (C)
Dub, Scott L. ***	19	84-88	W	151	37-34-71	124/263	Pisek, N.D.	87-88 (A)
Duberman, Justin C. ****	20	88-92	W	159	49-56-105	108/255	Highland Park, Ill.	
Duncan, Robert R. ***	11	68-71	C/W	88 175	32-44-76	68/160	Calgary, Alberta	
Duncan, Ryan **** Dunn Hugh T (Tom) **	16	05-09	W	175	85-87-172	61/133	Calgary, Alberta	07-08 (A), 08-09 (A)
Dunn, Hugh T. (Tom) ** Dupp, Travis G, **	18 20	66-68 78-80	C	48 62	13-15-28	9/18 26/52	Fort St. John, British Columbia Winningg, Manitoha	
Dunn, Travis G. **	20	78-80	D	62	0-13-13	26/52	Winnipeg, Manitoba	

110								
NAME	#	YEARS	POS	GP	G-A-PTS	PN/PM	HOMETOWN	CAPTAINS
Dunsworth, Robert A. ***	10	51-54	D	72	8-22-30	23/54	Edmonton, Alberta	
							-	
Durgin, Darryl E. *	5	55-56	W	10	1-4-5	0/0	Thief River Falls, Minn.	
Dyda, Ernest J. **	14	61-63	W/C	58	25-30-55	7/14	Norquay, Saskatchewan	61-62 (A)
Dwyer, Jim		46-47		1	0-0-0	0/0		
E								
Eades, Cary M. ****	22	78-82	W	144	85-79-164	111/228	Burnaby, British Columbia	81-82 (C)
Eisenhut, Neil R.****	8	87-91	Ŵ	148	65-83-148	37/90	Osoyoos, British Columbia	01 02 (0)
							-	
Elliott, J. Gaylord **	9	50-53	W	16	0-0-2	3/6	Minneapolis, Minn.	
Evans, F. Granger **	19,6	61-64	W/D	46	9-10-19	9/21	Rose Valley, Saskatchewan	
Evans, Thomas J. **	21	73-75	W/D	70	22-24-46	21/42	Detroit Lakes, Minn.	
F								
Fabian, Erik ****	21	03-07	F	115	19-20-39	34/101	Roseau, Minn.	06-07 (A)
Faul, Derek *	21	02-03	Ŵ	8	0-1-1	0/0	Spy Hill, Saskatchewan	
Fester, Glen R. ***	19	80-83	D	82	1-20-21	29/58	Vernon, British Columbia	
Fienhage, Corey *	4	08-pres.	D	9	0-1-1	10/28	Apple Valley, Minn.	
Finley, Joe ****	2	05-09	D	154	7-28-35	119/303	Edina, Minn.	08-09 (A)
Flannery, James		46-47	W	2	1-1-2	0/0	Jamestown, N.D.	
Fischer, Steven M. *	2	73-74	D	18	1-0-1	1/2	St. Paul, Minn.	
Forney, Michael **	18	06-08	F	19	0-2-2	6/12	Thief River Falls, Minn.	
-								
Forst, Rick D. ***	13	84-88	W	90	14-11-25	32/64	Esterhazy, Saskatchewan	
Fossand, Darryn G. ***	27,5	89-91	D	91	4-12-16	22/44	Bemidji, Minn.	
Fournier, Chris *	9	02-03	W	28	4-9-13	11/22	Anchorage, Alaska	
Foyt, Scott ****	4,25	03-07	F/D	27	1-4-5	4/19	Blaine, Minn.	
Frattin, Matt **	21	07-09	F	85	17-23-40	29/66	Edmonton, Alberta	
Fuher, Nick ****	8	02-05	D	155	27-56-83	42/106	Grand Forks, N.D.	
								67.69(C)
Furlong, Michael P. ***	11	65-68	W/D	88	17-22-39	47/84	Dryden, Ontario	67-68 (C)
Fylling, Quinn ****	9	00-01, 02-05	F	167	25-51-76	42/95	Minot, N.D.	
G								
Gasparini, John F. ***	10	65-68	С	88	12-37-49	40/80	Fort Frances, Ontario	67-68 (C)
Gasparini, Steven	22,11	72-73	W	23	4-5-9	7/14	Fort Frances, Ontario	
Gawley, David A. **	20	73-75	Ŵ	69	11-14-25	11/22	Regina, Saskatchewan	
-							-	
Gazley, Peter J.	5	58-59	D	10	0-1-4	6/15	Red Deer Alberta	
Geatz, Ronald L ***	2	53-56	W/C	70	25-22-47	16/35	Grand Forks, N.D.	
Geldart, Greg B.	9	88-89		1	0-0-0	0/0	Edmonton, Alberta	
Genoway, Charles (Chay)	*** 5	06-pres.	D/F	123	16-64-80	59/134	Morden, Manitoba	
Genoway, Colby ***	29	02-05	F	115	25-56-81	42/84	Morden, Manitoba	
Geving, David F. **	2	74-76	D	77	15-47-62	45/90	Minneapolis, Minn.	
Gibb, Kenneth R. ****	18,6	71-75	D/W	117	12-28-40	56/116	-	74-75 (C)
							Stratford, Ontario	74-73 (C)
Gibbs, Mac J.	16	55-56	D	4	0-1-1	0/0	Norwood, Manitoba	
Gliniany, James F. ***	25	75-78	С	97	10-14-24	6/12	Minneapolis, Minn.	
Goddard, Thomas F. ****	8	73-77	W	141	40-59-99	44/102	Thief River Falls, Minn.	76-77 (A)
Goodacre, George E. ***	2	60-63	D	66	7-36-43	42/92	Red Deer, Alberta	62-63 (A)
Goodman, Roger W. ***	5	51-54	D	72	9-23-32	13/29	Winnipeg, Manitoba	
Goren, Lee ***	4	97-00	Ŵ	111	66-61-127	44/88	Winnipeg, Manitoba	99-00 (A)
Gotziaman, Chris ****		90-94						
-	16		F	146	38-28-66	75/152	Roseau, Minn.	92-93 (A), 93-94 (A)
Graham, Archie W. *		46-47	C	12	0-1-1	2/4	Grand Forks, N.D.	
Gratton, George G.***	1	58-61	G/W	71	1-0-1	2/4	Toronto, Ontario	
Gray, John A. ***	4	59-62	D	86	12-10-22	14/28	Winnipeg, Manitoba	60-61 (C), 61-62 (C)
Greene, Matt***	2	02-05	D	122	3-28-31	168/347	Grand Ledge, Mich.	04-05 (C)
Gregg, J. Warren **	1	60-62	G	8	0-0-0	2/4	Winnipeg, Manitoba	
Gregoire, Jason *	17	08-pres.	F	42	12-17-29	14/28	Winnipeg, Manitoba	
		-						
Grillo, Dino **	22	92-94	F	66	18-18-36	14/28	Warroad, Minn.	
Grina, Robert D. **	37	46-49		35	25-16-41	2/4	Grand Forks, N.D.	
Gurba, Wayne **	9	62-64	W/C	57	27-31-58	19/41	Flin Flon, Manitoba	
н								
Hagness, Duane J. *	29	46-47	W	13	8-5-13	4/13	Grand Forks, N.D.	
-								
Hakstol, David D. ***	2	89-92	D	107	10-36-46	77/191	Warburg, Alberta	90-91 (C), 91-92 (C)
Hale, David ***	4	00-03	D	104	10-16-26	82/189	Colorado Springs, Colo.	02-03 (A)
Hale, Ryan ****	25	99-04	F	162	19-33-52	47/116	Colorado Springs, Colo.	02-03 (C), 03-04 (A)
Haley, Bernard J. ****	19	58-61	W	80	16-23-39	20/63	Edmonton, Alberta	
Hammer, Trevor ****	3	97-01	D	152	9-44-53	43/97	Roseau, Minn	
- ,	2		-				·····	

财

ALL-TIME ROSTER

ф (

								TM
NAME	#	YEARS	POS	GP	G-A-PTS	PN/PM	HOMETOWN	CAPTAINS
Hangsleben, Alan W. ***	5	71-74	D/W	106	37-55-92	88/182	Warroad, Minn.	73-74 (C)
Hankerson, Kenneth L. *	6	66-68	D	21	1-2-3	4/8	Grand Forks, N.D.	
Hannesson, James H. ***	8	54-57	Ŵ	73	22-40-62	32/78	St. Boniface, Manitoba	
Hanson, John A. *	7	88-89	C	23	2-4-6	9/18	Eagan, Minn.	
Harris, Robert M. *	, 18	56-57	Ŵ	6	2-0-2	2/4	Dryden, Ontario	
Hasbargen, Adrian **	14	99-01	F/D	32	2-0-2	9/18	Warroad, Minn.	
-	14	46-47	D	10	1-1-2	4/8		
Hausauer, Albert R. *	15	46-47					Jamestown, N.D.	
Healey James L.*	26		W	12	4-6-10	7/14	Grand Forks, N.D.	
Healey, John E. *	26	46-47	C	13	10-5-15	6/12	Grand Forks, N.D.	
Hegraness, Robert *	5	46-47	W	13	2-2-4	3/6	Grand Forks, N.D.	
Helgeland, Robert E. *	5,21	55-57	D/W	41	2-3-5	12/27	Thief River Falls, Minn.	07.00(4)
Henderson, Matt ****	22	94-98	W/C	135	48-44-92	84/195	White Bear Lake, Minn.	97-98 (A)
Henry, Alan J. ****	4	69-73	D	132	16-47-63	130/274	Falconbridge, Ontario	72-73 (C)
Herter, Jason D. ***	5	88-91	D	118	30-89-119	77/154	Halford, Saskatchewan	
Hextall, Dennis H. **	9	64-66	W/C	63	36-65-101	27/63	Poplar Point, Manitoba	65-66 (A)
Himmelright, William C. ****		75-79	D	152	28-121-149	105/218	Bemidji, Minn.	77-78 (A), 78-79 (C)
Hoogsteen, David ****	18	95-99	W	140	68-89-157	29/58	Thunder Bay, Ontario	98-99 (A)
Hoogsteen, Kevin ****	8	93-97	F	148	50-60-110	70/175	Thunder Bay, Ontario	96-97 (A)
Howard, Tarek	16	83-87	D	112	4-24-28	47/97	Olds, Alberta	
Howe, Corey **	8	91-93	D	65	2-10-12	43/92	Roseau, Minn.	
Hrkac, Anthony J. **	21,7	84-85, 86-87	С	84	64-106-170	29/64	Thunder Bay, Ontario	
Hryniuk, Brett ****	21	91-95	F	134	26-21-47	66/153	Calgary, Alberta	
Hudson, David ***	16,9	67-70	C/D	92	40-33-73	21/50	St. Thomas, Ontario	69-70 (C)
Huglen, Mark E. *	19	83-84	W	29	1-7-8	5/10	Roseau, Minn.	. ,
Huot, Raymond E.	10	51-54	W	92	47-63-110	53/113	St. Boniface, Manitoba	
		51 51			17 05 110	55,115	Sti Donnace, mantoba	
1								
Iannone, Thomas J.	17	64-66	W	62	27-28-55	11/22	Flin Flon, Manitoba	
lamone, montas s.	17	04 00	**	02	27 20 55	11/22	r ini rion, Marittoba	
J								
	24	90.02	14/	120	55-39-94	00/216	Castlagar Pritich Columbia	01.02 (A)
Jackson, Dane ***	24	89-92	W	120		90/216	Castlegar, British Columbia	91-92 (A)
Jackson, Donald Bruce*	8	65-66	W	21	1-3-4	2/4	Winnipeg, Manitoba	
Janaway, David***	20	64-67	W	90	25-30-55	24/48	Portage LaPrairie, Manitoba	66-67 (A)
Jeffries, Mark R. *	11	71-72	W	13	0-0-1	3/6	Hopkins, Minn.	
Jensen, Chris B. ****	14	82-86	W	131	77-95-172	123/261	Salmon Arm, British Columbia	
Jensen, Waldon A. *	7	50-51	W	4	0-0-0	1/2	Grand Forks, N.D.	
Jerome, Arthur	13	60-61	W	21	1-5-6	4/8	Devils Lake, N.D.	
Johannson, Kenneth J. ***	11	50-53	С	71	54-85-139	18/55	Edmonton, Alberta	51-52 (C), 52-53 (A)
Johnson, Chad L. ***	14	90-93	F	95	6-16-22	52/118	Grand Forks, N.D.	
Johnson, Corey ****	24	92-96	F	139	14-23-37	47/105	Thunder Bay, Ontario	
Johnson, Dennis W. ***	20	70-73	W	82	23-37-60	20/40	Grand Forks, N.D.	
Johnson, Gregory ****	9	89-93	С	155	74-198-272	29/74	Thunder Bay, Ontario	91-92 (C), 92-93 (C)
Johnson, John E. *		46-47	W	12	1-0-1	6/18	Grand Forks, N.D.	
Johnson, Mark		84-85	D	1	0-0-0	1/2	Toronto, Ontario	
Johnson, Robert N. *	3	50-51	W	24	15-5-20	9/21	Minneapolis, Minn.	
Johnson, Milton E. (Prince) *	* 31	47-50	W	39	49-21-70	15/30	Webster, S.D.	
Johnson, Ross **	23	88-90	W	72	11-16-27	17/34	Rochester, Minn.	
Johnson, Russel L. (Buzz) **	21	47-50	C/W	38	35-31-66	23/51	Webster, S.D.	
Johnson, Ryan *	25,9	94-96	C/W	59	8-39-47	21/53	Thunder Bay, Ontario	
Johnson, Steven S. ****	17,7	84-88	W/C	153	70-121-191	48/99	Grand Forks, N.D.	87-88 (C)
Johnston, Douglas W. ***	20,7	67-70	W	81	26-24-50	61/133	Harriston, Ontario	0, 00 (0)
Jones, Matt ****	3	02-05	D	162	16-36-52	76/152	Lisle, III.	04-05 (A)
Jones, Zach ****	6	05-09	D	168	1-10-11	93/237	Lisle, III.	08-09 (A)
Jones, Zach Joyce, Robert T. ***			W					
Joyce, Robert I.	20	84-87	vv	127	101-81-182	46/92	Winnipeg, Manitoba	86-87 (C)
К								
Kaip, Rylan ****	17	04-08	E	144	16-23-39	97/232	Radville, Saskatchewan	06-07 (A), 07-08 (C)
			F					00-07 (A), $07-00$ (C)
Kaiser, Gary E. *	23	86-87	D	9	0-1-1	9/18	Fargo, N.D.	
Kallay, lan **	10	95-97	W	76	39-45-84	17/34	Whitecourt, Alberta	
Kartio, David L. ***	7	66-69	W	91	58-36-94	14/31	Sault Ste. Marie, Ontario	
Kath, David *	-	74-75	С	9	2-0-2	2/4	Roseville, Minn.	
Kell, Gerald B. **	8	63-65	W/C	58	38-42-80	22/56	N. Kildonan, Manitoba	64-65 (A)
Kenny, Pat*	22	98-00	W	9	0-0-0	0/0	Edmonton, Alberta	
Kidd, lan **	4	85-87	D	84	19-63-82	60/123	Gresham, Ore.	85-86 (A), 86-87 (A)
Killian, William J. *		46-47	W	13	1-1-2	1/2	Seattle, Wash.	



6								
NAME	#	YEARS	POS	GP	G-A-PTS	PN/PM	HOMETOWN	CAPTAINS
King, Ronald W. ***	14,19	57-60	W	94	23-31-54	33/74	Fort Frances, Ontario	
Kirton, Scott ****	19	91-95	F	131	20-48-68	105/282	Elmvale, Ontario	94-95 (A)
Kleven, Scott P. *	23	70-72	Ŵ	10	1-0-1	0/0	Red Lake Falls, Minn.	
Klotz, Glen M. ****	21	82-86	Ŵ	140	18-87-105	60/126	Edmonton, Alberta	85-86 (C)
Knauf, James M. *	22	55-56	C/W	22	1-0-1	6/20	Grand Forks, N.D.	05 00 (C)
Knauf, John *	22	56-57	W	8	0-0-0	1/2	Grand Forks, N.D.	
Koberinski, Scott ****	15	85-89				57/122		00 00 (A)
			C	160	48-88-136		North Battleford, Saskatchewan	88-89 (A)
Kochevar, Robert W. *	4	55-56	C	20	3-3-6	1/2	Eveleth, Minn.	
Kompon, Joey T. **	23	73-75	W	65	13-25-38	17/42	Thunder Bay, Ontario	
Kozek, Andrew ****	10	05-09	W	167	38-27-65	46/92	Sicamous, British Columbia	
Krampotich, Mickey ****	8	83-87	C/W	155	64-72-136	29/58	Hibbing, Minn.	85-86 (A), 86-87 (A)
Krumholz, Robert E. ****	25	47-52	W	79	47-42-89	31/76	Hallock, Minn.	50-51 (C)
Kryworuchka, Paul *	15	77-78	W	36	5-9-14	15/30	Prince Albert, Saskatchewan	
L								
Lafond, Jerry W. ***	4	64-67	D	90	13-35-48	15/46	Dawson Creek, British Columbia	66-67 (A)
LaFrance, Guy E. ***	8	57-60	C/D	93	33-60-93	37/93	Fort Frances, Ontario	59-60 (C)
LaMoine, Michael ****	27	85-89	D	140	8-40-48	65/131	Grand Forks, N.D.	
Lamoureux, Mario *	9	08-pres.	F	24	3-3-6	9/18	Grand Forks, N.D.	
Lamoureux, Roger B. ****	17	73-77	C/W	144	48-85-133	67/134	Calgary, Alberta	76-77 (A)
Lanigan, Lowell P. *	24	68-69	D	26	0-7-7	11/22	Regina, Saskatchewan	
Langlie, Kent	6	72-73	D	6	0-1-1	4/8	Roseau, Minn.	
LaPoint, Derrick **	3	07-pres.	D	63	3-9-12	19/46	Eau Claire, Wis.	
Larson, Bartley W. ***	18	58-61	Ŵ	85	12-17-29	15/46	Minneapolis, Minn.	
Larson, Jonathan ****	4	89-93	D	94	3-10-13	25/58	Roseau, Minn.	
Law, Robert J. **	7	71-73	W	68	13-20-33	12/24	Fort Frances, Ontario	
		72-73		34			-	
Lawson, Robert R. *	3		D		5-12-17	15/38	Taconite, Minn.	
Lee, Brian **	22	05-07	D	82	6-47-53	51/113	Moorhead, Minn.	
Leigh, James A. *	20	46-47	W	13	2-2-4	1/2	Grand Forks, N.D.	
Leinweber, Chris ****	24,5	99-03	D	130	2-18-20	33/66	Calgary, Alberta	
Lillo, Robert K. ***	19	64-67	W	83	19-28-47	9/18	Roseau, Minn.	
Litke, Dane ****	4	93-97	D	136	7-62-69	25/50	Beausejour, Manitoba	95-96 (C), 96-97 (C)
Loven, Tim D. ***	23	82-85	D	80	1-18-19	13/26	Grand Forks, N.D.	
Ludwig, Craig L. ***	2	79-82	D	114	10-42-52	71/150	Eagle River, Wis.	
Lund, Durwood J. ***	9,22	50-53	W	63	36-33-69	11/22	Thief River Falls, Minn.	
Lundbohm, Bryan ***	10	98-01	W	122	56-68-124	28/56	Roseau, Minn.	00-01 (A)
Lundbohm, David ****	5	00-04	F	152	46-78-124	45/90	Roseau, Minn.	03-04 (A)
Lundbohm, Michael C. ***	19	69-72	С	72	9-7-16	4/8	Roseau, Minn.	
Lundby, Michael J. ***	28,2	70-73	D/W	81	12-29-41	16/35	Grand Forks, N.D.	
Lyndon, Ralph G. ***	4	57-60	D	74	11-26-37	48/99	Winnipeg, Manitoba	
Lyons, Gary J. **	17	66-68	W	49	3-9-32	14/31	Baudette, Minn.	
						.,	,	
Μ								
MacKenzie, Peter W. ***	18	64-67	D	92	3-18-21	20/40	Winnipeg, Manitoba	
Magnuson, Troy W. ***	16,15	79-82	Ŵ	65	10-10-20	15/33	Chanhassen, Minn.	
Malone, Brad **	22	07-pres.	F	75	6-14-20	50/119	Miramichi, New Brunswick	
Marek, Zdenek (Stan) *	5	50-51	C	24	15-19-34	7/22	Prostejor, Czech Republic	
Marks, John ***	2	67-70		24 92		44/88		(0, 70)
			D		14-46-60		Winnipeg, Manitoba	69-70 (C)
Martens, Erwin W. ****	21,17	76-80	W	151	49-50-99	56/110	Cartwright, Manitoba	79-80 (A)
Martens, Ryan ****	8	05-09	W	98	14-27-41	12/24	Selkirk, Manitoba	
Marto, Jake **	25	07-pres.	D	71	8-17-25	12-24	Grand Forks, N.D.	
Marvin, Calvin D. ***	20	47-50	D	55	0-10-10	16/32	Warroad, Minn.	
Marvin, Conway A. **	6	78-80	D	40	0-8-8	16/32	Warroad, Minn.	
Marvin, David L. ****	13,9	87-91	D	159	12-65-77	75/116	Warroad, Minn.	
Marvin, Lee ***	23,13	02-06	F/D	86	3-8-11	16/32	Warroad, Minn.	
Marvin, Randolph Scott ***		73-78	D	121	5-18-23	135/302	Warroad, Minn.	75-76 (C), 77-78 (C)
Massen, James ****	20	02-05	F	137	23-38-61	19/38	Bismarck, N.D.	
Matheson, Jack W. **	10	61-63	W	54	14-16-30	27/57	Brandon, Manitoba	
Mathews, John	21	67-68	W	4	0-1-1	0/0	Winnipeg, Manitoba	
Maxwell, Kevin P. *	7	78-79	D	42	31-51-82	35/79	Chilliwack, British Columbia	
Maxwell, Randy B. *		82-83	С	26	4-5-9	5/10	Chilliwack, British Columbia	
May, Robert Howley **	2	49-51	D	47	2-3-5	29/58	Sprague, Manitoba	50-51 (C)
Mazur, David A. **	11	63-65	W/C	58	21-39-60	14/28	Dauphin, Manitoba	64-65 (A)
Mazurak, Chad ****	27	98-02	D	141	21-50-71	86/188	Regina, Saskatchewan	01-02 (C)
McCormick, Robert (Mike)		87-99	D	60	5-4-9	23/50	Lynnwood, Wash.	
meconnick, hobert (Mike)	10	07-99	U	00	5-4-9	25,50		

NORTH DAKOTA

170 -

ф

						-		
NAME	#	YEARS	POS	GP	G-A-PTS	PN/PM	HOMETOWN	CAPTAINS
McFarlane, Shane D. ***	26	87-90	C	81	4-7-11	14/28	Warroad, Minn.	
McKinnon, Daniel D. ***	32	47-50	D	61	7-8-15	25/53	Williams, Minn.	
McKinnon, Kevin ****	28,25	89-90, 91-94	F	118	36-33-69	38/84	Carman, Manitoba	93-94 (A)
McKinnon, Paul N. **	27	47-50	D	37	9-7-16	19/38	Williams, Minn.	
McLean, Alan S. **	7	61-63	C/W	58	37-53-90	25/72	New Westminster, British Columbia	
McLean, Jeffrey A. ****	20,10	87-88, 89-92	W	163	56-88-144	55/118	Port Moody, British Columbia	
McMahon, Rory ****	10	02-05	С	160	36-47-83	56/170	Perdue, Saskatchewan	04-05 (A)
Medved, Charles James ***	15	47-50	С	41	45-50-95	15/30	Crookston, Minn.	49-50 (C)
Meek, Harlen D.	10	55-56	W	22	0-1-1	1/10	Warroad, Minn.	
Merrifield, David W. ***	8	60-63	С	76	45-59-104	28/72	Thunder Bay, Ontario	
Merrifield, Leslie S. ***	12	57-60	W	93	24-41-65	40/109	Thunder Bay, Ontario	
Meuwissen, James **	2	82-84	D	30	2-8-10	11/22	Minneapolis, Minn.	
Mihulka, Rob V. ****	18	75-79	D/W	152	40-62-102	53/106	Grafton, N.D.	
Miller, Arthur C. ***	9	57-60	W	93	65-52-117	28/64	Moose Jaw, Saskatchewan	59-60 (A)
Miller, Brad ****	14	05-09	W/D	128	21-48-69	34/68	Alpharetta, Ga.	
Miller, Gerald M. ****	18,17	69-73	W	129	46-42-88	62/151	Moose Jaw, Saskatchewan	
Mishler, Timothy D. *	22	82-83	W	18	4-4-8	0/0	East Grand Forks, Minn.	
Mitani, Darcy ****	20	92-96	F	140	55-57-112	78/162	Dryden, Ontario	
Morelli, Matthew P. ****	21	87-91	W	74	7-3-10	6/12	Minot, N.D.	
Morelli, Reginald P. ***	18,16	57-60	C	85	60-72-132	13/34	Hamilton, Ontario	
Morgan, Frank J. *		51-52	W	23	1-1-2	6/12	West Haven, Conn.	
Morken, Carl H. *	•	50-51	D	10	0-0-0	2/4	Grand Forks, N.D.	
Morrison, John	8	56-57	D	6	0-0-0	2/4	Selkirk, Manitoba	
Mowris, Robert E. *	0	46-47	W	13	0-1-1	1/2	Thief River Falls, Minn.	
Munro, Robert D. ***	9	66-69	C	81	38-71-109	23/56	Geraldton, Ontario	68-69 (C)
Murphy, Aaron	14	97-98	W	2	0-0-0	3/6	Grand Rapids, Minn.	07.00(4)
Murphy, Curtis **** Murphy, Keith ***	2	94-98 92-95	D F	153 109	32-86-118	88/196	Kerrobert, Saskatchewan	97-98 (A)
Murphy, Paul***	18 28	92-95 98-01	г D	70	20-10-30 2-19-21	24/59 11/33	Kerrobert, Saskatchewan	94-95 (C)
Murphy, Paul Murray, Bob*	20	48-50	D	31	0-1-1	1/2	Manvel, N.D.	88-49 (C)
Murray, Brady**	14	48-30	F	62	27-39-66	27/54	Brandon, Manitoba	00-49 (C)
Murray, Troy N. **	7	80-82	Ċ	80	55-74-129	45/90	St. Albert, Alberta	
Myers, Barry G. *	,	54-55	D	10	1-2-3	6/12	Winnipeg, Manitoba	
Myers, Rick J. ****	24	75-80	Ŵ	126	45-61-106	25/51	East Grand Forks, Minn.	
Myhre, John	20	75-76	D	7	0-1-1	0/0	Minneapolis, Minn.	
	20	,,,,,	U	,	011	0,0	initia point, initia	
Ν								
Nakonechny, Perry S. ****	10	83-87	W	144	27-38-65	54/108	Dauphin, Manitoba	
Naumenko, Nick ****	6	92-96	D	146	38-102-140	81/178	Chicago, III.	95-96 (A)
Neitzke, Michael A. ***	23	75-80	W	74	15-15-30	17/34	Detroit Lakes, Minn.	
Nelson, James M. ***	3	68-71	G	47	0-0-0	2/4	Roseau, Minn.	
Ness, Jay **	24,4	82-85	D	19	0-0-0	4/8	Roseau, Minn.	
Noah, John M. ****	19,25	47-51	D/C	67	29-44-73	15/30	Crookston, Minn.	
Nieland, Scott M. *	5	75-76	D	32	2-10-12	11/22	Edina, Minn.	
Norby, Jeffrey	5	76-77	D	17	1-3-4	4/8	Detroit Lakes, Minn.	
Nord, Orval W. (Ossie) *	23	46-47	W	12	2-2-4	0/0	Detroit Lakes, Minn.	
Norman, Todd B. **	24	84-86	W	61	14-7-21	35/78	St. Paul, Minn.	
Notermann, Jason ****	26	99-03	F	165	40-62-102	51/132	Rochester, Minn.	
Novak, John B. **	3	51-54	D	47	5-21-26	30/63	Winnipeg, Manitoba	
0			-					
O'Connell, Tim ****	6	96-00	D	115	1-16-17	47/132	Grand Forks, N.D.	
Ogden, Terry L. ***	5	65-68	D	82	4-24-28	27/57	Fort Frances, Ontario	67-68 (C)
O'Keefe, Timothy J. ***	6	68-71	D/C	75	4-12-16	7/14	Grand Forks, N.D.	
O'Leary, Pat *	11	00-01	F	33	4-3-7	9/29	Fargo, N.D.	
Olson, Arley W. *	23	80-81	D	28	1-1-2	5/10	Eatonia, Saskatchewan	
Olson, Jarrod ***	26	91-95	D	82	4-7-10	27/54	Minot, N.D.	
Oshie, T.J. *** Ovholm Lors *	7	05-08	F	129	59-83-142	45/120	Warroad, Minn.	
Oxholm, Lars *	3	91-93	D	37	1-7-8	30/68	Herning, Denmark	
Р								
Palmiscno, Anthony	23	72-74	W	15	3-2-5	2/4	Grand Forks, N.D.	
Palmischo, Anthony Palmiscno, Steven J. ***	25 26	72-74 80-84	W	85	20-32-52 20-32-52	2/4 18/36	Grand Forks, N.D.	
Palmischo, Steven J. **** Palmiscno, Tyler ****	20 15	80-84 00-04	VV F	65 76	20-32-32 8-6-14	6/12	East Grand Forks, Minn.	
Panzer, Jay ****	16	95-99	Ŵ	143	58-86-144	25/58	Grand Forks, N.D.	
	.0			5		_3, 30		



NAME	#	YEARS	POS	GP	G-A-PTS	PN/PM		
Panzer, Jeff ****	17	97-01	C	164	80-148-228	38/73	Grand Forks, N.D.	00-01 (C)
Paoletti, Terry N. *	14	55-56	D	7	0-0-0	2/4	Eveleth, Minn.	
Paranica, Grant **** Parent, L. Russell ****	22 17	85-89 86-90	W D	129 162	42-44-86 24-115-139	80/162 100/225	North Battleford, Saskatchewan Winnipeg, Manitoba	88-89 (C) 89-90 (A)
Parise, Zach **	11	02-04	C	76	49-67-116	29/58	Faribault, Minn.	09-90 (A)
Parks, Malcolm R. ****	11	83-87	w	159	39-52-91	80/171	Edmonton, Alberta	
Parks, Marcollin R. Pascall, Brad D. ****	6	88-92	D	114	2-20-22	126/264	Coquitlam, British Columbia	
Paschke, Stanley E. ***							Grand Forks, N.D.	
Passolt, Daniel K.	7,19 16	56-59 74-75	W C	92 4	24-29-53 0-0-0	9/24 2/4	St. Louis Park, Minn.	
			D		0-0-0 17-60-77			
Patrick, James A. **	3 18	81-83 51-54	W	78 53	4-9-13	26/55 4/8	Winnipeg, Manitoba	
Pederson, Walter J. **							Greenbush, Minn.	
Perry, William Garth *	6,16	58-61 46-47	W D	18 13	0-0-0	3/9	Red Deer, Alberta	
Peskey, Robert H. * Philion, Tom ****	3		C/W	69	1-2-3	7/14	St. Louis Park, Minn.	
	26	95-99 48-50	C/W W		8-10-18	10/20 0/0	Minot, N.D.	
Phillips, Robert D. *	2			8 145	1-0-1		Noyes, Minn.	06.07(1)
Pivetz, Mark ****	3	93-97 56 50	D	145	12-38-50	95/228	Edmonton, Alberta	96-97 (A)
Poole, Joseph W. ***	11	56-59	C	90	42-52-94	22/47	Thief River Falls, Minn.	58-59 (A)
Porter, Chris ****	24	03-07	F	175	42-51-93	80/160	Thunder Bay, Ontario	05-06 (A), 06-07 (C)
Possin, Mike **	29	98-01	W	23	1-0-1	12/24	St. Cloud, Minn.	
Prpich, Mike ****	19	02-06	F	163	31-21-52	137/334	Kenaston, Saskatchewan	05-06 (A)
Purpur, Gary L. *	22	71-72	C	11	2-1-3	0/0	Grand Forks, N.D.	
Purpur, Kenneth R. ***	7	51-54	C	72	46-71-117	27/65	Grand Forks, N.D.	
R								
Radke, Kyle ****	26	04-08	D/F	137	7-20-27	118/288	Bashaw, Alberta	
Rappana, Kevin ***	23	91-96	D	110	1-12-13	104/241	Duluth, Minn.	94-95 (A)
Reed, Jace **	27,3	89-91	D	23	0-0-0	2/4	Grand Rapids, Minn.	
Reichart, William F. ***	7	54-57	W/C	85	97-59-156	23-57	Winnipeg, Manitoba	56-57 (C)
Rice, Tyler **	, 27	94-95, 96-97	F	46	7-13-20	43/127	Winnipeg, Manitoba	50 57 (C)
	14,23	55-58	Ŵ	88	64-71-135	50/135	Portage La Prairie, Manitoba	57-58 (C)
Riendeau, Donald ***	17	90-93	C	104	23-29-52	58/159	East Grand Forks, Minn.	57 50 (C)
Roberge, Maurice P. (Sonny) ***		61-64	D	72	4-15-19	28/56	Edmonton, Alberta	62-63 (C), 63-64 (C)
Roche, Travis **	7	99-01	D	88	17-60-77	47/102	Whitecourt, Alberta	$02^{-}03(C), 03^{-}04(C)$
Romaniuk, Russell J. ***	, 19	88-91	Ŵ	123	93-57-150	50/116	Winnipeg, Manitoba	90-91 (A)
Roseborough, Curtis L. ***	2,15	59-62	D	86	10-25-35	47/97	Winnipeg, Manitoba	61-62 (A)
Ross, Donald F. ***	17,5	61-64	D/C	89	38-48-86	31/62	Roseau, Minn.	
Rubert, Henry A. *	د, ۱	78-79	W	6	0-0-0	2/4	Thunder Bay, Ontario	64-65 (C)
Running, Walter M. ***	15	53-56	D	77	1-14-15	35/70	Fargo, N.D.	
Russell, Joseph J. **	4	73-75	D	67	5-9-14	14/28	Minneapolis, Minn.	
Rygh, Paul B. ***	14	63-66	W	76	11-9-20	9/18	Roseau, Minn.	
nygri, Faul D.	14	03-00	vv	70	11-9-20	9/10	Roseau, Milini.	
S								
Sandelin, Scott A. ****	5	82-86	D	149	16-77-93	51/102	Hibbing, Minn.	84-85 (C), 85-86 (C)
Schneekloth, Aaron ****	23	98-02	D	150	19-54-73	45/90	Calgary, Alberta	01-02 (A)
Schneider, Andy ****	6	02-05	D	159	18-59-77	109/229	Grand Forks, N.D.	03-04 (C), 04-05 (C)
Schriner, Martin R. ****	15	90-94	F	145	35-64-99	192/487	Port Huron, Mich.	
Schroeder, Scott A. **		82-86	D	50	4-12-16	10/23	East Grand Forks, Minn.	
Schulte, Paxton J. *	18	90-91	F	38	2-4-6	12/32	Onaway, Alberta	
Selman, William G. ***	3	60-63	D	72	1-19-20	28/56	Fort Frances, Ontario	
Shannon, Wilfred A. ***	4	51-56	Ŵ	57	14-33-47	13/42	Winnipeg, Manitoba	
Shell, Elwood H. ***	2	51-54	D/C	70	11-38-49	46/119	Edmonton, Alberta	
Sherven, Gordon R. ***	11	81-84	W/C	92	35-51-86	18/36	Mankota, Saskatchewan	
Shupe, Robert	18	65-66	D	8	0-0-0	1/2	Weyburn, Saskatchewan	
Silovich, Joe A. ***	18	47-50	D	61	22-9-31	54/130	Eveleth, Minn.	
Skarperud, Tim ***	18	47-30 99-02	F	120	42-48-90	35/78	Grand Forks, N.D.	
Slivinski, Abert E. **	5	99-02 59-61	г D	43	42-46-90 1-6-7	33/78 34/79	Thunder Bay, Ontario	
Slukynsky, Tim *	5	94-95	F	45 21	0-4-4	2/4	Portage la Prairie, Manitoba	
	/		г D				-	
Chunchi Durlahahah 11 *	^		U	19	0-1-1	4/8	Winnipeg, Manitoba	
Slupski, Rudolph H. *	9 77	54-55		120	<pre>< 11 10</pre>			$\Delta E \Delta E (C)$
Smaby, Matt **	27	03-06	D	129	6-23-29	106/280	Minneapolis, Minn.	05-06 (C)
Smaby, Matt ** Smail, Douglas D. ***	27 8	03-06 77-80	D W	113	89-106-195	84/168	Moose Jaw, Saskatchewan	05-06 (C)
Smaby, Matt ** Smail, Douglas D. *** Smith, Geoff A. *	27 8 4	03-06 77-80 87-88	D W D	113 51	89-106-195 4-13-17	84/168 24/48	Moose Jaw, Saskatchewan Edmonton, Alberta	05-06 (C)
Smaby, Matt ** Smail, Douglas D. *** Smith, Geoff A. * South, James L. (Bob) *	27 8 4 35	03-06 77-80 87-88 46-47	D W D W	113 51 12	89-106-195 4-13-17 0-0-0	84/168 24/48 2/4	Moose Jaw, Saskatchewan Edmonton, Alberta Fargo, N.D.	
Smaby, Matt ** Smail, Douglas D. *** Smith, Geoff A. *	27 8 4	03-06 77-80 87-88	D W D	113 51	89-106-195 4-13-17	84/168 24/48	Moose Jaw, Saskatchewan Edmonton, Alberta	05-06 (C) 02-03 (A)




A

NAME	#	YEARS	POS	GP	G-A-PTS	PN/PM	HOMETOWN	CAPTAINS
Spolar, John J. *	10	54-55	D	24	0-1-1	1/2	Virginia, Minn.	CAPIAINS
Stafford, Drew ***	18	03-06	Ŵ	120	48-70-118	54/127	Faribault, Minn.	
Stasiuk, Peter E. ***	9	60-63	Ŵ	79	10-13-23	21/50	Lethbridge, Alberta	
Steen, Jim	2	85-86	D	1	0-0-0	1/2	Lettionage, Alberta	
Steenson, William R. ***	2	56-59	D	83	12-33-45	68/169	Moose Jaw, Saskatchewan	58-59 (C)
Steeves, Arnold B. *	13	62-63	Ŵ	5	0-1-1	1/2	Marathon, Ontario	50 57 (0)
Stirrett, Wilmot A. **	10	62-64	W	47	11-8-19	12/24	Thunder Bay, Ontario	
Stokaluk, Donald G. ***	18	61-64	Ŵ	65	16-14-30	8/16	Thunder Bay, Ontario	
Stone, Michael J. ****	5	77-79, 80-82	D	161	25-74-99	116/251	Roseau, Minn.	
Storsteen, Daniel E. ***	11	60-63	W	87	21-44-65	42/84	Devils Lake, N.D.	62-63 (A)
Stoskopf, Jack E. **	9	55-57	W	8	4-5-9	2/12	Warroad, Minn.	
Stoyko, Bob J. *	10	64-65	C	33	19-21-40	16/32	Winnipeg, Manitoba	
Strachan, Leslie J.	5	75-76	D	2	0-0-0	1/2	Kelowna, British Columbia	
Strimbiski, Brian F. **	21	64-66	Ŵ	60	28-38-66	46/107	Winnipeg, Manitoba	
Stuart, James Duncan **	33,17	68-70	W	51	2-5-7	9/18	Bowden, Alberta	
Sturrock, Chad *	5	94-95	F	24	0-3-3	7/14	Stettler, Alberta	
Sullivan, Dennis W. *	14	48-49	Ŵ	21	2-5-7	0/0	Crookston, Minn.	
Sullivan, William P. ***	26	47-50	Ŵ	57	23-17-40	5/10	Crookston, Minn.	
Sutherland, John M. ***	5	61-64	D	79	8-16-24	51/118	Winnipeg, Manitoba	
Swartz, Don G. ****	14	74-78	Ŵ	138	27-35-62	61/131	Grafton, N.D.	
Sykes, Phil M. ****	25	78-82	Ŵ	161	98-90-188	42/92	Dawson Creek, British Columbia	80-81 (A) 81-82 (C)
Sykes, Thin M.	25	70-02	vv	101	90-90-100	72/92	Dawson Creek, British Columbia	00-01(R), 01-02(C)
т								
• Taylor, Mark C. ****	11	76-80	W/C	157	97-168-265	44/96	Vancouver, British Columbia	78-79 (C), 79-80 (C)
Tesarowski, Chester S.		55-56	W	7	0-0-0	2/4	Calder, Saskatchewan	7077 (C),7500 (C)
Thomlinson, Edward C. ***	10	55-60	Ŵ	, 95	49-53-102	34/68	Sault Ste. Marie, Ontario	59-60 (A)
Thullner, Stephen L. *	3	58-60	D	45	6-14-20	16/32	Winnipeg, Manitoba	JJ-00 (A)
Tippett, David G. **	8	81-83	C	79	28-59-87	34/68	Prince Albert, Saskatchewan	
Toews, David *	。 18	08-pres.	F	23	5-6-11	2/4	Winnipeg, Manitoba	
Toews, Jonathan **	9	05-07	г C/W	23 76	40-45-85	16/32	Winnipeg, Manitoba	06-07 (A)
Tremblay, David A. *	21	75-76	W	28	40-45-65 3-1-4	9/18	Hawkesbury, Ontario	00-07 (A)
Trew, Billy **	14	94-96				12/24		
	14		C	67 22	13-23-36		Winnipeg, Manitoba	
Trimble, William C. *	10	51-54	W	32	6-5-11	5/10 23/54	Edmonton, Alberta	
Trupp, Evan **	19	07-pres.	F	70	15-18-33		Anchorage, Alaska	(0, (0, (C)))
Tuff, Robert K. ***	14	66-69	W	85	27-26-53	17/50	Calgary, Alberta	68-69 (C)
U								
Ulmer, Jason ****	9	96-00	C/W	146	33-69-102	35/100	Wilcox, Saskatchewan	99-00 (A)
Ulmer, Jeff ***	9 19	96-00 95-99	C/W	140	39-46-85	66/132	Wilcox, Saskatchewan	99-00 (A)
	17,3	63-66	D	61	7-11-18		,	
Ulvin, Richard D. ***	د, ۱	05-00	U	01	7-11-18	18/36	Roseau, Minn.	
v								
• Valk, Garry	18	87-90	W	121	59-46-105	111/227	Edmonton, Alberta	
VandeVelde, Chris ***	29	06-pres.	F	124	36-40-76	57/144	Moorhead, Minn.	
Vig, Mitch ****	13,7	94-98	D	115	5-17-32	60/144	Bismarck, N.D.	97-98 (C)
Vilandre, James A. *	24	80-81	Ŵ	16	0-1-1	2/4	Grand Forks, N.D.	<i>57</i> 50 (C)
Volcan, Michael S. *	5	79-80	D	33	2-14-16	19/38	Edmonton, Alberta	
volcari, Michael 5.	5	/ / 00	U	55	21110	19,50	Edition (Fiberta	
W								
Wade, John G. ***	11	53-56	С	83	30-38-68	10/20	Winnipeg, Manitoba	
Walford, Gerald A. ***	6	58-61	C/W	74	26-22-48	19/41	Sudbury, Ontario	60-61 (A)
Walker, Howard K. **	3	78-80	D	77	14-34-48	53/133	Grande Prairie, Alberta	
Walters, Kenneth D. **	15	63-65	C	25	2-1-3	2/4	Grand Forks, N.D.	
Ward, Dixon M. ****	11	88-92	Ŵ	163	110-109-219	105/244	Leduc, Alberta	91-92 (A)
Warnock, Ernest W. ***	6,15	51-55	C/W	77	17-9-26	3/9	Wakefield, Mass.	51 52 (1)
Watkins, Matt ****	20	05-09	C/W	168	26-32-58	52/152	Aylesbury, Saskatchewan	08-09 (A)
Wellen, Kenneth J.	15	58-59	C	100	1-1-2	1/2	Roseau, Minn.	00-09 (A)
White, Donald L. (Blacky) *	15	60-61	w	13	1-1-2	2/4	Winnipeg, Manitoba	
	* 10 17		W	29		11/25		
White, Donald W. (Whitey) *		60-62 70-83			14-14-28 54-65-110	41/82	Winnipeg, Manitoba Posotowa, Saskatchowan	
White, Glen B. ****	10	79-83	C/W	147 145	54-65-119 8 22 40		Rosetown, Saskatchewan	02 04 (C)
Whitsitt, William E. ****	4	80-84	D	145	8-32-40	30/63	Bloomington, Minn.	83-84 (C)
Williamson, Brad ****	21	95-99	D	155	22-77-99	83/166	Thunder Bay, Ontario	98-99 (A)
Willems, Edgar T. ***	3,18	55-58	D	69	9-19-28	52/104	Winnipeg, Manitoba	57-58 (C)
Wilkie, Kenneth G. ***	19,17	50-53	W/D	56 162	7-5-12	16/32	Neepawa, Manitoba	
Williams, Brian ****	25	82-86	C/W	162	71-109-180	89/192	Fargo, N.D.	85-86 (C)



NAME Williams, James P. (Itts) Wilms, William A. *** Wilson, Edward C. *** Wilson, Landon ** Wilson, Richard G. ***	# 7 28 9 3	YEARS 47-48 63-66 47-51 93-95 69-72 70 71	POS D W C/W C D	GP 3 81 69 66 97	G-A-PTS 0-0-0 33-31-64 22-17-39 25-31-56 15-38-53 2010	PN/PM 2/4 11/30 5/10 106/288 98/234	HOMETOWN Grand Forks, N.D. Winnipeg, Manitoba Warroad, Minn. Eden Prairie, Minn. Prince Albert, Saskatchewan	CAPTAINS 71-72 (C)
Wing, Murray A. * Winters, Blaine R. ** Wright, Nate Wynne, Fred (Teeder) ***	2 8 6 11	70-71 71-73 00-01 92-96	D W D C	29 51 1 114	3-10-13 3-2-5 0-0-0 58-83-141	9/18 6/12 1/2 40/99	Thunder Bay, Ontario Flin Flon, Manitoba Alexandria, Minn. Calgary, Alberta	95-96 (A)
XY Yurecko, Jeff *	21	99-01	F	29	2-1-3	12/24	Edina, Minn.	
Z Zajac, Darcy *** Zajac, Travis ** Zaparniuk, Richard D. **** Zavoral, James R. * Zierke, Brian *** Zombo, Richard J. ***	11 15 20,19 12 17 6	06-pres. 04-06 76-80 55-56 93-96 81-84	F C W F D	125 91 157 5 64 112	5-12-17 38-48-96 60-125-185 0-1-1 11-13-24 13-50-63	41/96 29/58 44/98 0-0 65/171 53/112	Winnipeg, Manitoba Winnipeg, Manitoba Edmonton, Alberta Thief River Falls, Minn. Brainerd, Minn. Des Plaines, III.	83-84 (C)



UND's 1929-30 team, the first squad in school history, was coached by Joe Brown (bottom row, middle). The nine-member squad lost to both Minnesota and South Dakota State in its inaugural season.



ALL-TIME FIGHTING SIOUX ROSTER (Goalies)

				~ .	~ • •	6 N/F 6	61 1 6 /			
NAME	#	YEARS	GP	GA	GAA	SAVES	SV%	W-L-T	SO	HOMETOWN
AB										
Baland, George, A.	1	61-64	6	11	1.83	66	.866	3-2-0	0	Virginia, Minn.
Belfour, Edward *	29	86-87	34	81	2.43	876	.915	29-4-0	3	Carman, Manitoba
Blanchard, Brian K. *	1	68-69	15	56	3.81	374	.870	10-5-0	1	New Westminster, British Columbia
Borovsky, William J. *		55-56	6	38	7.60	198	.839	1-5-0	0	Grand Forks, N.D.
Brandt, Jake ****	30	02-05	59	130	2.50	1184	.901	32-12-4	4	Roseau, Minn.
Brower, Scott C. ****	35	84-88	85	300	3.56	2433	.890	47-34-2	4	Viking, Alberta
с										
Cadden, Daniel J. (Cory) *	29	90-91	9	32	4.15	226	.876	3-5-0	0	Leduc, Alberta
Casey, Jonathan J. ****	35,1	80-84	77	222	2.89	2306	.910	52-20-4	3	Grand Rapids, Minn.
Couture, Tony R. ***	35	88-91	59	197	3.38	1433	.879	34-16-3	0	International Falls, Minn.
Curran, Michael V. (Lefty) ***	1	65-68	86	251	2.98	2180	.897	54-28-4	3	International Falls, Minn.
D										
Delmore, Timothy C. **	30	71-73	24	97	4.16	675	.874	14-8-1	0	Roseau, Minn.
Derrett, Edward G. *	50	53-54	2	10	5.00	47	.825	1-1-0	0	Winnipeg, Manitoba
Dickson, Christopher ****	30	87-91	78	277	3.68	1894	.872	43-30-3	1	Vancouver, British Columbia
Donnelly, Melvin ***	50	77-80	29	118	4.17	857	.879	16-11-0	1	Fort Frances, Ontario
2 0							107.2		•	
E										
Eidsness, Brad *	31	08-pres.	41	104	2.56	1001	.906	24-12-4	1	Chestermere, Alberta
Endres, Jason *	30	99-00	2	2	1.73	13	.867	1-0-0	0	Grand Forks, N.D.
Engelstad, Ralph L. *	0	48-50	14	58	4.14	381	.868	8-5-0	0	Thief River Falls, Minn.
F										
Finkelstein, Alex **	1	51-53	44	170	3.86	1188	.875	27-16-1	3	Winnipeg, Manitoba
Forman, Arthur H. *	16	46-48	10	41	5.10	238	.850	1-0-0	0	Wahpeton, N.D.
G										
Goehring, Karl ****	1	97-01	118	240	2 2 2	2783	010	90 20 12	15	Apple Valley, Minn
Gratton, George G. ***	1 1	58-61	60	249 264	2.23 3.83	1667	.918 .864	80-20-13 35-30-3	15 1	Apple Valley, Minn. Toronto, Ontario
Gregg, J. Warren **	1	59-62	8	204 41	5.13	215	.804	1-4-0	0	Winnipeg, Manitoba
Grieco, Anthony *	31	06-07	8	22	3.49	168	.884	3-2-1	0	Brampton, Ontario
dieco, Antiony	51	00-07	0	22	J.79	100	-00-	J-Z-1	0	brampton, ontano
н										
Hangsleben, Gordon L. **	30	73-75	9	40	4.60	262	.868	2-4-1	0	East Grand Forks, Minn.
Howard, William	1	63-64	1	4	4.00	33	.892	0-1-0	0	Grand Forks, N.D.
1										
Iwabuchi, Robert K. **	30	78-80	47	131	2.81	1087	.892	28-13-1	1	Edmonton, Alberta
J Jensen, Darren A. ***	1, 30	79-82	70	236	3.41	1955	.894	46-22-3	1	Creston, British Columbia
Jones, Todd ***	29, 1	91-94	70 54	230	4.69	1955	.872	40-22-3 18-29-2	0	Thunder Bay, Ontario
Jones, roud	27, 1	51.51	51	231	1.05	1505	.072	10 29 2	Ū	manaer bay, ontano
К										
Kollar, Andy ****	35	98-02	66	178	2.97	1593	.899	41-14-5	3	Winnipeg, Manitoba
Kriski, Billy	3	72-73	2	6	3.00	36	.875	2-0-0	1	Winnipeg, Manitoba
Kvalevog, Toby ****	35	93-97	121	424	3.82	2936	.873	52-50-9	2	Bemidji, Minn.
L										
Lamoureux, Jean Pierre***	1	79-82	31	102	3.40	783	.897	18-8-0	1	Fort Saskatchewan, Alberta
Lamoureux, Jean-Philippe ***	34, 1	04-08	111	231	2.14	2656	.920	60-38-10	10	Grand Forks, N.D.
Lech, Jospeh J. **	1	62-65	80	223	2.79	1838	.892	42-21-5	4	Glen Bain, Saskatchewan
	31, 35	91-95	25	92	5.67	493	.843	5-10-0	0	Pembina, N.D.
Lindbeck, Rudolph S. ***	1	48-52	28	146	5.21	740	.835	14-12-2	0	South St. Paul, Minn.

TM										
NAME	#	YEARS	GP	GA	GAA	SAVES	SV%	W-L-T	SO	HOMETOWN
М										
Maruska, William O. *	17	54-55	2	3	1.50	26	.900	1-0-0	0	St. Paul, Minn.
Murphy, David J. ****	1	69-73	68	280	4.14	1877	.870	23-25-2	Ő	Sault Ste. Marie, Ontario
Murray, Robert L. ***		47-50	45	238	5.29	1438	.858	24-18-3	1	Warroad, Minn.
Manay, Nobert E.		17 50	15	250	5.27	1150	.050	21105	•	Warroud, Winni.
Ν										
Nelson, James M. ***	30	68-71	47	196	4.17	1391	.876	23-22-2	0	Roseau, Minn.
0									-	
Otto, Dudley G. ***	1	59-63	35	145	4.14	873	.756	12-19-1	0	South St. Paul, Minn.
Ρ										
Parise, Jordan ***	1	03-06	83	172	2.14	2006	.921	55-20-7	10	Faribault, Minn.
Patterson, Gerald W. *		46-47	5	19	3.80	150	.870		0	Rainy River, Ontario
Pavlat, Travis	31	95-96	2	2	1.79	22	.917	0-0-0	0	Sault Ste. Marie, Mich.
Peabody, Robert E. **	1	57-59	40	123	3.08	803	.867	27-10	2	Grand Forks, N.D.
Perry, Craig *	30	83-86	5	17	3.95	109	.865	3-1-0	0	Fort Frances, Ontario
Peters, Robert H. *		57-58	11	14	1.27	205	.927	9-1-1	2	Fort Frances, Ontario
Peters, Steven W. ***	30,1	87-90	15	54	3.60	395	.880	7-5-2	0	Bemidji, Minn.
Powell, Kevin ***	30,1	92-95	29	107	4.58	653	.859	8-14-1	0	Columbia Heights, Minn.
0.0										
QR Ranfranz, Marc *	35	02-03	9	16	2.35	133	.893	3-4-1	1	Rochester, Minn.
Natifializ, Marc	22	02-03	9	10	2.55	122	.095	5-4-1	1	Rochester, Minn.
S										
Schultz, Gerald A. (Spike)**	1	53-55	49	193	3.94	1408	.879	23-23-2	5	Edmonton, Alberta
Schweitzer, Aaron **	30	96-98	38	97	2.99	754	.886	24-8-0	5	Regina, Saskatchewan
Severson, Gary L. **	30	67-69	16	69	4.31	360	.839	7-6-2	0	Grand Forks, N.D.
Siembida, Josh **	1	02-03	31	90	3.35	603	.870	17-10-1	1	Porcupine, Ontario
Skramstad, Darrell *	2	63-64	4	0	0.00		1.000	0-0-0	0	Devils Lake, N.D.
Sofie, Ryan ***	31	00-03	4	6	3.15	30	.833	0-0-0	0	Baxter, Minn.
Stankoven, A. William ***	30	75-79	70	329	4.75	2466	.881	31-35-1	0	Enderby, British Columbia
Stauss, Dale W. ***	1	64-67	5	25	5.00	125	.893	2-3-0	0	East Grand Forks, Minn.
Strome, Greg J. ****	1	83-87	40	152	3.80	1045	.873	22-15-0	0	Muenster, Saskatchewan
TUV										
Vickar, Aaron **	1	95-97	16	43	3.97	227	.841	5-5-0	0	St. Louis, Mo.
					0127	/	10 11		· ·	
W										
Walski, Aaron ****	30	05-09	6	12	2.87	64	.842	1-3-0	1	Fargo, N.D.
Waselovich, Peter ****	1	73-77	104	503	4.87	3517	.875	44-67-11	2	International Falls, Minn.
Watkinson, Frank W. *		57-58	1	7	7.00	17	.708	0-1-0	0	Virginia, Minn.
ХҮ										
Yurkovich, Thomas M. ***	4,1	54-57	58	201	3.47	1361	.875	31-23-1	5	Eveleth, Minn.
,	,		-	-				-	-	• ·
Z										
Ziegelmann, Nate*	33	03-04	2	1	2.77	9	.900	0-0-0	0	Grand Forks, N.D.

ALL-TIME CAPTAINS

UND'S NCAA CHAMPIONSHIP TEAM CAPTAINS



1958-59

Bill Steenson



1962-63 Sonny Roberge



1981-82 Cary Eades



1979-80

Mark Taylor

1981-82 Phil Sykes

1996-97

Dane Litke



1986-87 Bob Joyce



1999-00 Peter Armbrust

YEAR	CAPTAINS	ASSISTANT CAPTAINS
1946-47		
1947-48	Game captains	
1948-49	Bob Murray	
1949-50	Jim Medved	
1950-51	Bob Krumholz, Bob May	
1951-52	Ken Johansson	
1952-53	Ken Johansson	
1953-54	None	
1954-55	None	
1955-56	None	
1956-57	Mike Castellano, Bill Reichart	
1957-58	Jim Ridley, Ed Willems	
1958-59	Bill Steenson	Julian Brunetta, Joe Poole
1959-60	Guy LaFrance	Art Miller, Ed Thomlinson
1960-61	John Gray	Gerry Walford
1961-62	John Gray	Ernie Dyda, Curt Roseborough
1962-63	Sonny Roberge	George Goodacre, Dan Strosteen
1963-64	Sonny Roberge	 Commulation Montan
1964-65	Don Ross	Gerry Kell, Dave Mazur
1965-66 1966-67	Terry Casey	Roy Davidson, Dennis Hextall
1966-67	Dave Janaway, Jerry Lafond Mike Furlong, John Gasparini, Terry Ogden	
1968-69	Bob Munro, Bob Tuff	
1969-70	Dave Hudson, John Marks	
1970-71	Mike Baumgartner, Brian DePiero	
1971-72	Brian DePiero, Rick Wilson	
1972-73	Earl Anderson, Jim Cahoon, Al Henry	
1973-74	Larry Drader, Alan Hangsleben	
1974-75	Daryl Drader, Larry Drader, Ken Gibb	
1975-76	Bob DePiero, Daryl Drader, Scott Marvin	
1976-77	Bob DePiero	Tom Goddard, Roger Lamoureux
1977-78	Scott Marvin	Mike Burggraf, Bill Himmelright
1978-79	Mike Burggraf, Bill Himmelright, Mark Taylor	
1979-80	Mark Taylor	Marc Chorney, Erwin Martens
1980-81	Mark Chorney	Paul Chadwick, Phil Sykes
1981-82	Cary Eades, Phil Sykes	
1982-83	Dunstan Carroll, Dean Dachyshyn	
1983-84	Dan Brennan, Bill Whitsitt, Rick Zombo	
1984-85	Scott Sandelin, Jim Archibald	 Misland Kusuma stick, Jan Kislal
1985-86	Scott Sandelin, Brian Williams, Glen Klotz	Mickey Krampotich, Ian Kidd
1986-87 1987-88	Bob Joyce Steve Johnson	Mickey Krampotch, Ian Kidd Scott Dub, Tom Benson
1988-89	Grant Paranica	Scott Koberinski
1989-90	Lee Davidson	Russ Parent, Brent Bobyck
1990-91	Dave Hakstol	Russ Romaniuk
1991-92	Dave Hakstol, Greg Johnson	Dane Jackson, Dixon Ward
1992-93	Greg Johnson	Brad Bombardir, Chris Gotziaman
1993-94	Brad Bombardir	Kevin McKinnon, Chris Gotziaman
1994-95	Keith Murphy	Scott Kirton, Kevin Rappana
1995-96	Dane Litke	Teeder Wynne, Nick Naumenko
1996-97	Dane Litke	Kevin Hoogsteen, Mark Pivetz
1997-98	Mitch Vig	Curtis Murphy, Matt Henderson
1998-99	Adam Calder	David Hoogsteen, Brad Williamson
1999-00	Peter Armbrust	Jason Ulmer, Lee Goren
2000-01	Jeff Panzer	Karl Goehring, Bryan Lundbohm
2001-02	Chad Mazurak	Ryan Bayda, Aaron Schneekloth
2002-03	Ryan Hale	David Hale, Kevin Spiewak
2003-04	Andy Schneider	Ryan Hale, David Lundbohm
2004-05	Matt Greene	Matt Jones, Andy Schneider, Rory McMahon
2005-06	Matt Smaby	Mike Prpich, Chris Porter
2006-07	Chris Porter	Erik Fabian, Rylan Kaip, Jonathan Toews
2007-08	Rylan Kaip Ryan Duncan	Ryan Duncan, Taylor Chorney Joe Finley, Zach Jones, Matt Watkins
2008-09	Ryan Duncan	Joe Filley, Zach Jones, Matt Walkins


Bold indicates member of 2009-10 coaching staff





ASSISTANT CAPTAINS

ALL-TIME UNIFORM NUMBERS



斡

Howard Walker

- 1 -

Lindbeck, Rudolph S. ***	1948-52
Finkelstein, Alex **	1951-53
Schultz, Gerald A. **	1953-55
Yurkovich, Thomas M. *** (also #4)	1954-57
Peabody, Robert E. **	1957-59
Gratton, George G. ***	1958-61
Gregg, J. Warren **	1959-62
Otto, Dudley G. ***	1959-63
Gregg, J. Warren **	1960-62
Baland, George, A.	1961-64
Lech, Jospeh J. **	1962-65
Howard, William	1963-64
Stauss, Dale W. ***	1964-67
Curran, Michael V. (Lefty) ***	1965-68
Blanchard, Brian K. *	1968-69
Murphy, David J. ****	1969-73
Waselovich, Peter ****	1973-77
Jensen, Darren A. *** (also #30)	1979-82
Lamoureux, Jean Pierre ***	1979-82
Casey, Jonathan J. **** (also #35)	1980-84
Strome, Greg J. ****	1983-87
Peters, Steven W. *** (also #30)	1987-90
Jones, Todd *** (also #29)	1991-94
Powell, Kevin *** (also #30)	1992-95
Vickar, Aaron **	1995-97
Goehring, Karl ****	1997-01
Siembida, Josh **	2002-03
Parise, Jordan ***	2003-06
Lamoureux, Jean-Philippe **** (also #34)	2006-08

- 2 -

May, Robert Howley ** 1949-51 Shell, Elwood H. *** 1951-54 Geatz, Ronald L *** 1953-56 Steenson, William R. *** 1956-59 Roseborough, Curtis L. *** (also #15) 1959-62 Goodacre, George E. *** 1960-63 Skramstad, Darrell * 1963-64 Marks, John *** 1967-70 Wing, Murray A.* 1970-71


Lundby, Michael J. *** (also #28 Fischer, Steven M. * Geving, David F. ** Ludwig, Craig L. ***) 1970-73 1973-74 1974-76 1979-82
Meuwissen, James **	1982-84
Bartley, Wade A. *	1988-89
Hakstol, David D. ***	1989-92
Adams, Akil *	1992-94
Murphy, Curtis ****	1994-98
Greene, Matt ***	2002-05
Finley, Joe ****	2005-09
- 3 -	
Peskey, Robert H. *	1946-47
Johnson, Robert N. *	1950-51
Novak, John B. **	1951-54
Castellano, Mike E. *** (also #9)	1954-57
Willems, Edgar T. *** (also #18)	1955-58
Thullner, Stephen L. *	1958-60
Selman, William G. ***	1960-63
Borlase, William I. ** (also #20)	1961-64
Ulvin, Richard D. *** (also #17)	1963-66
Abram, Terry A. ***	1966-69
Nelson, James M. ***	1968-71
Wilson, Richard G. ***	1969-72
Lawson, Robert R. *	1972-73
Kriski, Billy	1972-73
Marvin, Randolph Scott ****	1973-78
Berge, Mark A. *** (also #6)	1976-78, 80-81
Walker, Howard K. **	1978-80
Patrick, James A. **	1981-83
Berry, Bradley L. ***	1983-86
Baron, Murray **	1986-89
Reed, Jace ** (also #27)	1989-91
Oxholm, Lars *	1991-93
Pivetz, Mark ****	1993-97
Hammer, Trevor ****	1997-01
Jones, Matt ****	2001-05
LaPoint, Derrick **	2007-present

- 4 -

Shannon, Wilfred A. ***	1951-56
Yurkovich, Thomas M. *** (also #	#1) 1954-57
Kochevar, Robert W. *	1955-56
Lyndon, Ralph G. ***	1957-60
Roberge, Maurice P. (Sonny) *** (als	o #12) 1961-64
Gray, John A. ***	1959-62
Lafond, Jerry W. ***	1964-67
Brandt, Gary R. **	1966-68
Henry, Alan J. ****	1969-73
Russell, Joseph J. **	1973-75
Brown, Thomas G. *	1974-75
Cox, Bradford D. ****	1976-80
Whitsitt, William E. ****	1980-84
Ness, Jay ** (also #24)	1982-85
Kidd, lan **	1985-87
Smith, Geoff A. *	1987-88
Larson, Jonathan ****	1989-93
Litke, Dane ****	1993-97
Goren, Lee ***	1997-00
Hale, David ***	2000-03
Foyt, Scott **** (also #25)	2003-07
Chorney, Taylor ***	2005-08
Fienhage, Corey *	2008-present

- 5 -	
Hegraness, Robert *	1946-47
Marek, Zdenek (Stan) *	1950-51
Goodman, Roger W. ***	1951-54
Boone, William N. **	1953-55
Durgin, Darryl E. *	1955-56
Helgeland, Robert E. * (also #21) 1955-57
Brunetta, Julian V. *** (also #6)	1956-59
Crough, Donald E. *	1957-58
Gazley, Peter J.	1958-59
Slivinski, Abert E. **	1959-61
Ross, Donald F. *** (also #17)	1961-64
Sutherland, John M. ***	1961-64
Ogden, Terry L. ***	1965-68
Baumgartner, Michael***	1968-71
Hangsleben, Alan W. ***	1971-74
Nieland, Scott M. *	1975-76
Strachan, Leslie J.	1975-76
Norby, Jeffrey	1976-77
Stone, Michael J. ****	1977-79, 80-82
Volcan, Michael S. *	1979-80
Sandelin, Scott A. ****	1982-86
Herter, Jason D. ***	1988-91
Fossand, Darryn G. *** (also #27	7) 1989-91
Bear, Darren ***	1991-94
Sturrock, Chad *	1994-95
Blake, Jason ***	1996-99
Leinweber, Chris **** (also #24)	1999-03
Lundbohm, David ****	2000-04
Alexander, Todd *	2005-06
Genoway, Chay ***	2006-present
- 6 -	

-0-	
Warnock, Ernest W. *** (also #15)	1951-55
Beaulieu, Marcel H. **	1952-54
Brunetta, Julian V. *** (also #5)	1956-59
Walford, Gerald A. ***	1958-61
Perry, William Garth * (also #16)	1958-61
Evans, F. Granger ** (also #19)	1961-64
Davidson, Roy ***	1963-66
Hankerson, Kenneth L. *	1966-68
OKeefe, Timothy J. *** (also #18)	1968-71



Scott Sandelin



Gibb, Kenneth R. **** (also #18)

Berge, Mark A. *** (also #3)

Marvin, Conway A. **

Zombo, Richard J. ***

Pascall, Brad D. ****

O'Connell, Tim ****

Byfuglien, Derrick

Jones, Zach ****

Jensen, Waldon A.*

Purpur, Kenneth R. ***

Reichart, William F. ***

Colpitts, William R. **

Wilms, William A. ***

DePiero, Robert W. ****

Kartio, David L. ***

Law, Robert J. **

Maxwell, Kevin P.*

Murray, Troy N. **

Hanson, John A.*

Slukynsky, Tim *

Roche, Travis **

Oshie, T.J. ***

Morrison, John

Kell, Gerald B. **

LaFrance, Guy E. ***

Maxwell, Randy B.*

Hrkac, Tony ** (also #21)

Bombardir, L. Bradley ****

Vig, Mitch**** (also #13)

Bochenski, Brandon ***

Hannesson, James H. ***

Merrifield, David W. ***

Jackson, Donald Bruce*

Charlesworth, James M. ***

Goddard, Thomas F. ****

Krampotich, Mickey ****

Bamburak, Roger ***

Winters, Blaine R. **

Smail, Douglas D. ***

Tippett, David G. **

Eisenhut, Neil R.****

Hoogsteen, Kevin ****

Commodore, Mike ***

Howe, Corey **

Fuher, Nick ***

Martens, Ryan ****

McLean, Alan S. **

Paschke, Stanley E. *** (also #19)

Johnston, Douglas W. *** (also #20)

Christian, David W. ** (also #13)

Johnson, Steven S. **** (also #17)

Wright, Nate

Naumenko, Nick ****

Schneider, Andy ****

- 7 -

Benson, Thomas M. ****

Langlie, Kent

1971-75

1972-73

1978-80

1981-84

1984-88

1988-92

1992-96

1996-00

2000-01

2000-01

2001-05

2005-09

1950-51

1951-54

1954-57

1956-59

1959-61

1961-63

1963-66

1966-69

1967-70

1971-73

1973-77

1977-79

1978-79

1980-82

1982-83

1984-88

1988-89

1990-94

1994-95

1994-98

1999-01

2001-04

2005-08

1954-57

1956-57

1957-60

1960-63

1963-65

1965-66

1966-69

1968-71

1971-73

1984-85, 86-87

1976-78, 80-81

ALL-TIME UNIFORM NUMBERS

Elliott, J. Gaylord **	1950-53
Lund, Durwood J. *** (also #22) 1950-53
Slupski, Rudolph H. *	1954-55
Castellano, Mike E. *** (also #3)) 1954-57
Stoskopf, Jack E. **	1955-57
Miller, Arthur C. ***	1957-60
Stasiuk, Peter E. ***	1960-63
Gurba, Wayne **	1962-64
Hextall, Dennis H. **	1964-66
Munro, Robert D. ***	1966-69
Hudson, David *** (also #16)	1967-70
Cross, C. Kelly ***	1970-73
Himmelright, William C. ****	1975-79
Carroll, Dunstan J.A. ****	1979-83
Bowen, Jeffrey ***	1983-87
Geldart, Greg B.	1988-89
Marvin, David L. **** (also #13)	1987-91
Johnson, Gregory ****	1989-93
Wilson, Landon **	1993-95
Johnson, Ryan * (also #25)	1994-96
Ulmer, Jason ****	1996-00
Fylling, Quinn ***	2000-01, 02-05
Fournier, Chris *	2002-03
Toews, Jonathan **	2005-07
Lamoureux, Mario *	2008-present

-9-

- 10 -

Dunsworth, Robert A. *** 1951-54 Huot, Raymond E. 1951-54 Spolar, John J. * 1954-55 Meek, Harlen D. 1955-56 Thomlinson, Edward C. *** 1957-60 Matheson, Jack W. ** 1961-63 Stirrett, Wilmot A. ** 1962-64 Stoyko, Bob J. * 1964-65 Gasparini, John F. *** 1965-68 Cahoon, James L. **** 1969-73 Dennis, Terrence A. ** 1973-75 Burggraf, Mike **** 1975-79 White, Glen B. **** 1979-83 Nakonechny, Perry S. **** 1983-87 McLean, Jeffrey A. **** (also #20) 1987-88, 89-92 Beswick, Sean *** 1992-95 Kallay, lan ** 1995-97 Lundbohm, Bryan *** 1998-01 McMahon, Rory **** 2002-05 Kozek, Andrew **** 2005-09

- 11 -

1973-77	Wade, John G. ***	1953-56
1977-80	Poole, Joseph W. ***	1956-59
1981-83	Storsteen, Daniel E. ***	1960-63
1983-87	Mazur, David A. **	1963-65
1987-91	Furlong, Michael P. ***	1965-68
1991-93	Duncan, Robert R. ***	1968-71
1993-97	Jeffries, Mark R. *	1971-72
1997-00	Gasparini, Steven	1972-73
2002-05	Becker, Bradley D. **** (also #15)	1973-77
2005-09	Taylor, Mark C. ****	1976-80
	Sherven, Gordon R. ***	1981-84
	Parks, Malcolm R. ****	1983-87
	Ward, Dixon M. ****	1988-92
	Wynne, Fred (Teeder) ***	1992-96




Tim O'Keefe

Zajac, Darcy ***	2006-present
Spirko, Rastislav *	2004-06
Parise, Zach **	2002-04
O'Leary, Pat *	2000-01
Armbrust, Peter ****	1996-00


- 12 -(Potirod)

(Retirea)	
Dickinson, George H. *** (also #24)	1948-51
Zavoral, James R. *	1955-56
Began, Robert D. *** (also #17)	1956-59
Merrifield, Leslie S. ***	1957-60
Roberge, Maurice P. (Sonny) *** (also #4)	1961-64
Casey, Terry L. ***	1963-66

Note: UND retired No. 12 on Feb. 2, 1968 in honor of 1964-65 All-America center Terry Casey (below), who was killed in a car accident at age 23. The image below appeared in the Feb. 2, 1968 game program.



ALL-TIME UNIFORM NUMBERS



ערו (

Scott Dub

- 13 -

Caouette, Robert C. *	1960-61
Jerome, Arthur	1960-61
Steeves, Arnold B. *	1962-63
Christian, David W. ** (also #7)	1977-79
Christian, Edward S. ****	1980-84
Forst, Rick D. ***	1984-88
Marvin, David L. **** (also #9)	1987-91
Bond, Joby *** (also #28)	1990-94
Vig, Mitch **** (also #7)	1994-98
Connelly, Brendan *	2001-02
Marvin, Lee ****	2002-06

- 14 -

1948-49 1951-55 1955-56

1955-58

1957-60

1961-63

1963-66

1966-69

1969-72

1972-74

1974-78

1978-82

1982-86

1986-90

1990-93

1994-96

1997-98

1999-01

2004-05

2005-09

1946-47

1947-50

1951-55

1953-56

1956-58

Sullivan, Dennis W. *
Cherski, Ben. A. ****
Paoletti, Terry N. *
Ridley, James K. *** (also #23)
King, Ronald W. *** (also #19)
Dyda, Ernest J. **
Rygh, Paul B. ***
Tuff, Robert K. ***
DePiero, Brian D. ***
Cruise, James R. *
Swartz, Don G. ****
Burggraf, Frank V. ****
Jensen, Chris B. ****
Davidson, Lee A. ****
Johnson, Chad L. ***
Trew, Billy **
Murphy, Aaron
Hasbargen, Adrian **
Murray, Brady **
Miller, Brad ****

- 15 -

Hausauer, Albert R. * Medved, Charles James *** Warnock, Ernest W. *** (also #6) Running, Walter M. *** Armbruster, Joe S. **

Wellen, Kenneth J.	1958-59
Roseborough, Curtis L. *** (also #2)	1959-62
Walters, Kenneth D. **	1963-65
Dobson, Larry ***	1966-69
Bragnalo, David F. ***	1969-72
Drader, Daryl E. **** (also #22)	1972-76
Becker, Bradley D. **** (also #11)	1973-77
Kryworuchka, Paul *	1977-78
Magnuson, Troy W. *** (also #16)	1979-82
Archibald, James L. **** (also #21)	1981-85
Koberinski, Scott ****	1985-89
Schriner, Martin R. ****	1990-94
Bull, Jesse ****	1995-99
Palmiscno, Tyler ****	2000-04
Zajac, Travis **	2004-06
	-present
-	•
- 16 -	
Forman, Arthur H. *	1946-48
Dorsher, Robert P. ***	1946-51
Gibbs, Mac J.	1955-56
Morelli, Reginald P. *** (also #18)	1957-60
Perry, William Garth * (also #6)	1958-61
Bartlett, Robert M. **	1961-63
Dixon, James E. **	1963-65
Hudson, David *** (also #9)	1967-70
Anderson, Earl O. ****	1969-73
Delure, Joseph D. **** (also #22)	1973-77
Passolt, Daniel K.	1974-75
Chorney, Marcus P. ****	1977-81
Magnuson, Troy W. *** (also #15)	1979-82
Donnelly, David M. **	1981-83
Howard, Tarek	1983-87
McCormick, Robert (Mike) **	1987-99
Gotziaman, Chris ****	1990-94
Panzer, Jay ****	1996-99
Spiewak, Kevin ****	1999-03
Duncan, Ryan ****	2005-09
- 17 -	
Wilkie, Kenneth G. *** (also #19)	1950-53

Wilkie, Kenneth G. *** (also #19)	1950-53
Maruska, William O. *	1954-55
Began, Robert D. *** (also #12)	1956-59
White, Donald W. (Whitey) * (also #18)	1960-62
Ross, Donald F. *** (also #5)	1961-64
Ulvin, Richard D. *** (also #3)	1963-66
lannone, Thomas J.	1964-66
Lyons, Gary J. **	1966-68
Stuart, James Duncan ** (also #33)	1968-70
Miller, Gerald M. **** (also #18)	1969-73
Lamoureux, Roger B. ****	1973-77
Martens, Erwin W. **** (also #21)	1976-80
Barsness, Dean A. ****	1980-84
Johnson, Steven S. **** (also #7)	1984-88
Parent, L. Russell ****	1986-90
Riendeau, Donald ***	1990-93
Zierke, Brian ***	1993-96
Panzer, Jeff ****	1997-01
Connelly, Ryan **	2001-03
Kaip, Rylan ****	2004-08
Gregoire, Jason * 2008	-present

- 18 -			
Silovich, Joe A. ***	1947-50		
Pederson, Walter J. **	1951-54		
Willems, Edgar T. *** (also #3)	1955-58		
Harris, Robert M. *	1956-57		
Morelli, Reginald P. *** (also #16)	1957-60		
Beckstead, Garfield R. **	1957-61		
Larson, Bartley W. ***	1958-61		
White, Donald W. (Whitey) * (also #17)	1960-62		
Stokaluk, Donald G. ***	1961-64		
MacKenzie, Peter W. ***	1964-67		
Shupe, Robert	1965-66		
Dunn, Hugh T. (Tom) **	1966-68		
O'Keefe, Timothy J. *** (also #6)	1968-71		
Cameron, Gregory W. ***	1969-72		
Miller, Gerald M. **** (also #17)	1969-73		
Gibb, Kenneth R. **** (also #6)	1971-75		
Mihulka, Rob V. ****	1975-79		
Dachyshyn, Dean C. ****	1979-83		
Claviter, William R. ****	1983-87		
Valk, Garry	1987-90		
Schulte, Paxton J. *	1990-91		
Murphy, Keith ***	1992-95		
Hoogsteen, David ****	1995-99		
Skarperud, Tim ***	1999-02		
Stafford, Drew ***	2003-06		
Forney, Michael **	2006-08		

- 19 -

Toews, David *

2008-present

Noah, John M. **** (also #25)	1947-51
Wilkie, Kenneth G. *** (also #17) 1950-53
Culbertson, Jerome B. ***	1954-57
Paschke, Stanley E. *** (also #7)	1956-59
King, Ronald W. *** (also #14)	1957-60
Haley, Bernard J. ****	1958-61
Evans, F. Granger ** (also #6)	1961-64
Lillo, Robert K. ***	1964-67
Christensen, Rodney F. **	1967-69
Lundbohm, Michael C. ***	1969-72
Clubbe, James R. (Rick)****	1972-76
Zaparniuk, Richard D. **** (also #1	9) 1976-80
Fester, Glen R. ***	1980-83
Huglen, Mark E. *	1983-84
Dub, Scott L. ***	1984-88
Romaniuk, Russell J. ***	1988-91
Kirton, Scott ****	1991-95
Ulmer, Jeff ***	1995-99
Bayda, Ryan ***	1999-02
Prpich, Mike ***	2002-06
Bishop, Hunter	2006-07
Trupp, Evan **	2007-present

- 20 -

l	₋eigh, James A. *	1946-47
I	Marvin, Calvin D. ***	1947-50
I	3orlase, William I. ** (also #3)	1961-64
	lanaway, David***	1964-67
	Iohnston, Douglas W. *** (also #7)	1967-70
	lohnson, Dennis W. ***	1970-73
(Gawley, David A. **	1973-75
I	Nyhre, John	1975-76
(Colborne, David M. *	1976-77
/	Arnett, Dean F.	1977-78

Zaparniuk, Richard D. **** (also #19)	1976-80	Lov
Dunn, Travis G. **	1978-80	Kais
Brennan, Daniel T. ****	1980-84	Joh
Joyce, Robert T. ***	1984-87	Rap
McLean, Jeffrey A. ****(also #10) 198	7-88, 89-92	Sch
Duberman, Justin C. ****	1988-92	Mai
Mitani, Darcy ****	1992-96	

DeFauw, Brad **** (also #24)	1996-00
Dorey, Wes ****	1997-01
Massen, James ****	2002-05
Watkins, Matt ****	2005-09

- 21 -

Johnson, Russel L. (Buzz) **	1947-50
Helgeland, Robert E. * (also #5)	1955-57
Chigol, George, F. ***	1961-64
Strimbiski, Brian F. **	1964-66
Mathews, John	1967-68
Colehour, Bradley R. *** (also #25)	1970-73
Evans, Thomas J. **	1973-75
Tremblay, David A. *	1975-76
Martens, Erwin W. **** (also #17)	1976-80
Chadwick Paul T. ****	1977-81
Archibald, James L. **** (also #15)	1981-85
Klotz, Glen M. ****	1982-86
Hrkac, Tony J. ** (also #7) 1984-	85, 86-87
Morelli, Matthew P. ****	1987-91
Hryniuk, Brett ****	1991-95
Williamson, Brad ****	1995-99
Yurecko, Jeff *	1999-01
Faul, Derek *	2002-03
Fabian, Erik ****	2004-07
Frattin, Matt **	2007-09

- 22 -

Christian, Gordon G. ***	1947-50
Lund, Durwood J. *** (also #9)	1950-53
Knauf, James M. *	1955-56
Purpur, Gary L. *	1971-72
Gasparini, Steven	1972-73
Drader, Daryl E. **** (also #15)	1972-76
Delure, Joseph D. **** (also #16	5) 1973-77
Eades, Cary M. ****	1978-82
Mishler, Timothy D. *	1982-83
Berezan, Perry E. **	1983-85
Paranica, Grant ****	1985-89
Burt, James G. **	1990-92
Grillo, Dino **	1992-94
Henderson, Matt ****	1994-98
Kenny, Pat*	1998-00
Canady, Brian ****	2002-05
Lee, Brian **	2005-07
Malone, Brad **	2007-present

- 23 -(Retired)

1946-47
1948-50
1955-58
1970-72
1972-74
1973-75
1975-80
1980-81

Note: UND retired No. 23 to honor the late Ralph Engelstad, a former Sioux goalie and highly successful entrepreneur who financed the construction of UND's Ralph Engelstad Arena.



Ralph Engelstad

- 24 -

Donovan, John W. *	1946-47
Dickinson, George H. *** (also a	#12) 1948-51
Lanigan, Lowell P. *	1968-69
Myers, Rick J. ****	1975-80
Vilandre, James A. *	1980-81
Ness, Jay ** (also #4)	1982-85
Norman, Todd B. **	1984-86
Brickey, Michael Scott *	1987-88
Jackson, Dane ***	1989-92
Johnson, Corey ****	1992-96
DeFauw, Brad **** (also #20)	1996-00
Leinweber, Chris **** (also #5)	1999-03
Porter, Chris ****	2003-07
Blood, Ben *	2008-present

- 25 -

Noah, John M. **** (also #19)	1947-51
Krumholz, Robert E. ****	1947-52
Colehour, Bradley R. *** (also	#21) 1970-73
Drader, Larry D. ***	1972-75
Gliniany, James F. ***	1975-78
Sykes, Phil M. ****	1978-82
Williams, Brian ****	1982-86
Bobyck, Brent M. ****	1986-90
McKinnon, Kevin ****(also #28)	1989-90, 91-94
Calder, Adam ****	1995-99
Hale, Ryan ****	1999-04
Foyt, Scott **** (also #4)	2003-07

Marto, Jake **

ALL-TIME UNIFORM NUMBERS

1982-85

1986-87 1988-90

1991-96

1998-02

2002-06

2007-present

- 26 -


Healey, John E. *	1946-47
Sullivan, William P. ***	1947-50
Palmiscno, Steven J. ***	1980-84
Brodeur, Lee R. *	1984-85
McFarlane, Shane D. ***	1987-90
Olson, Jarrod ***	1991-95
Johnson, Ryan * (also #9)	1994-96
Philion, Tom ****	1995-99
Notermann, Jason ****	1999-03
Radke, Kyle ****	2004-08
Hextall, Brett *	2008-present

- 27 -

McKinnon, Paul N. **	1947-50
Bredahl, Jeffrey A. *	1982-84
LaMoine, Michael ****	1985-89
Reed, Jace ** (also #3)	1989-91
Fossand, Darryn G. *** (also #5) 1989-91
Rice, Tyler **	1994-95, 96-97
Mazurak, Chad ****	1998-02
Smaby, Matt ***	2003-06

- 28 -

— —	
Wilson, Edward C. ***	1947-51
Lundby, Michael J. *** (also #2	2) 1970-73
McKinnon, Kevin ****(also #25)	1989-90, 91-94
Bond, Joby *** (also #13)	1990-94
Carlson, Brandon *	1995-96
Blake, Joe **	1996-98
Murphy, Paul ***	1998-01
Bina, Robbie ****	2003-08



Robbie Bina



ALL-TIME UNIFORM NUMBERS



斡

Jim Nelson

- 29 -Hagness, Duane J. * 1946-47 1947-48 Doyle, James W.* Caufield, Jay 1984-85 Belfour, Edward * 1986-87 Cadden, Daniel J. (Cory) * 1990-91 Jones, Todd *** (also #1) 1991-94 Possin, Mike ** 1998-01 Genoway, Colby *** 2002-05 VandeVelde, Chris *** 2006-present

- 30 -

Cole, Wesley *	1947-48
Severson, Gary L. **	1967-69
Nelson, James M. ***	1968-71
Delmore, Timothy C. **	1971-73
Hangsleben, Gordon L. **	1973-75
Stankoven, A. William ****	1975-79
Iwabuchi, Robert K. **	1978-80
Jensen, Darren A. *** (also #1)	1979-82
Perry, Craig *	1983-86
Peters, Steven W. *** (also #1)	1987-90
Dickson, Christopher ****	1987-91
Powell, Kevin *** (also #1)	1992-95
Schweitzer, Aaron **	1996-98
Endres, Jason *	1999-00
Brandt, Jake ****	2002-05
Walski, Aaron ****	2005-09

- 31 -

Johnson, Milton E. (Prince) **	1947-50	
Lembke, Jeff **** (also #35)	1991-95	
Pavlat, Travis	1995-96	
Sofie, Ryan ***	2000-03	
Grieco, Anthony *	2006-07	
Snider, Landon	2007-08	
Eidsness, Brad *	2008-present	

- 32 -

McKinnon, Daniel D. *** 1947-50

*Indicates the number of letters earned.

- 33 -

Stuart, James Duncan ** (also #17)1968-70Ziegelmann, Nate*2003-04

- **34** -Lamoureux, Jean-Philippe **** (also #1) 2004-08

- 35 -

South, James L. (Bob) *	1946-47
Casey, Jonathan J. **** (also #1)	1980-84
Brower, Scott C. ****	1984-88
Couture, Tony R. ****	1988-91
Lembke, Jeff **** (also #31)	1991-95
Kvalevog, Toby ****	1993-97
Kollar, Andy ****	1998-02
Ranfranz, Marc *	2002-03
Harrington, Graeme *	2008-09

- 37 -

Grina, Robert D. **	1946-49
---------------------	---------

8	Number unavailable for the	following
,	Bostrom, Raymond A. *	1946-47
	Dwyer, Jim	1946-47
	Flannery, James	1946-47
r	Graham, Archie W. *	1946-47
	Healey James L. *	1946-47
	Johnson, John E. *	1946-47
	Killian, William J. *	1946-47
	Mowris, Robert E. *	1946-47
	Patterson, Gerald W. *	1946-47
3	Buran, Thomas R. *	1947-48
)	Williams, James P. (Itts)	1947-48
	Murray, Robert L. ***	1947-50
5	Murray, Bob*	1948-50
,	Phillips, Robert D. *	1948-50
)	Morken, Carl H. *	1950-51
)	DiFuria, Carmelo R. (Dan)	1951-52
2	Morgan, Frank J. *	1951-52
)	Trimble, William C. *	1951-54
)	Burns, Richard R. *	1952-53
	Bryduck, Walter S. *	1953-54
	Derrett, Edward G. *	1953-54
5	Myers, Barry G. *	1954-55
)	Tesarowski, Chester S.	1955-56
	Borovsky, William J. *	1955-56
)	Knauf, John *	1956-57
	Peters, Robert H. *	1957-58
	Watkinson, Frank W. *	1957-58
)	White, Donald L. (Blacky) *	1960-61
;	Kath, David *	1974-75
,	Arnett, Mark G.	1976-77
	Donnelly, Melvin ***	1977-80
,	Rubert, Henry A. *	1978-79
;	Sween, Robert A. *	1978-79
t	Schroeder, Scott A. **	1982-86
	Johnson, Mark	1984-85
	Steen, Jim	1985-86



FIGHTING SIOUX TRADITION

nce 🗄

CUP CHAMPIO

2006 STA

STLA

100 Marca


Harris

MRION NON

Sioux in the NHL	184-191
Sioux in the Minors, Europe	192
Sioux in the NHL Draft	193-194
Hockey Alumni Committee.	195
JND Athletics Hall of Fame .	196-198
Subway Holiday Classic	199
lockey U	200

SKATERS (Years at UND in parentheses) Active NHL players *italicized*

EARL ANDERSON (1969-73)							
Year	Team	GP	G	Α	Pts	ΡΙΜ	
74-75	Det/Bos	64	9	7	16	16	
75-76	Boston	5	0	1	1	2	
76-77	Boston	40	10	11	21	4	
	Totals	109	19	19	38	22	
JIM ARCHIBALD (1981-85)							
Year	Team	GP	G	Α	Pts	ΡΙΜ	
84-85	Minnesota	4	1	2	3	11	
85-86	Minnesota	11	0	0	0	32	
86-87	Minnesota	1	0	0	0	0	
	Totals	16	1	2	3	43	
MURRAY BARON (1986-89)							
Year	Team	GP	G	Α	Pts	PIM	
89-90	Philadelphia	16	2	2	4	12	
90-91	Philadelphia	67	8	8	16	74	
91-92	St. Louis	67	3	8	11	94	
92-93	St. Louis	53	2	2	4	59	
93-94	St. Louis	77	5	9	14	123	
94-95	St. Louis	39	0	5	5	93	
95-96	St. Louis	82	2	9	11	190	
96-97	Stl/Phx/Mtl	79	1	7	8	122	
97-98	Phoenix	45	1	5	6	106	
98-99	Vancouver	81	2	6	8	115	
99-00	Vancouver	81	2	10	12	67	
00-01	Vancouver	82	3	8	11	63	
01-02	Vancouver	61	1	6	7	68	
02-03	Vancouver	78	2	4	6	62	
03-04	St. Louis	80	1	5	6	61	
	Totals	988	35	94	129	1309	



Murray Baron


MIKE BAUMGARTNER (1968-71)						
Year	Team	GP	G	Α	Pts	PIM
74-75	Kansas City	17	0	0	0	0
	Totals	17	0	0	0	0

RYAN BAYDA (1999-02), Carolina

Pis PIM 14 16 6 22 2 2 6 28 12 26 40 86 Pis PIM 5 4 33 39 8 24 19 66 13 25 15 31 17 30 19 30
6 22 2 2 6 28 12 26 40 86 7ts PIM 5 4 33 39 8 24 19 66 13 25 15 31 17 30
2 2 6 28 12 26 40 86 ************************************
6 28 12 26 40 86 ************************************
12 26 40 86 Pts PIM 5 4 33 39 8 24 19 66 13 25 15 31 17 30
40 86 Pts PIM 5 4 33 39 8 24 19 66 13 25 15 31 17 30
Pts PIM 5 4 33 39 8 24 19 66 13 25 15 31 17 30
5 4 33 39 8 24 19 66 13 25 15 31 17 30
5 4 33 39 8 24 19 66 13 25 15 31 17 30
5 4 33 39 8 24 19 66 13 25 15 31 17 30
33398241966132515311730
33398241966132515311730
8 24 19 66 13 25 15 31 17 30
1966132515311730
13 25 15 31 17 30
15 31 17 30
17 30
19 30
7 28
36 277
Pts PIM
1 10
10 60
6 75
9 45
3 6
0 6
3 109
0 12
32 323
Pts PIM
1 0
23 26
16 34
18 36
55 58
47 56
57 60
69 34
52 28
63 40
01 372
D NY

Brandon Bochenski

BRANDON BOCHENSKI (2002-04), Tampa Bay											
Year	Team	GP	G	Α	Pts	PIM					
05-06	Ott/Chi	40	8	9	17	22					
06-07	Chi/Bos	41	13	11	24	16					
07-08	Bos/Nsh/Anh	40	3	10	13	12					
08-09	Tampa Bay	7	0	1	1	2					
	Totals	128	24	31	55	52					
BRAD	BOMBARDIR (1990-	94)			BRAD BOMBARDIR (1990-94)					
Year	Team	GP	G	Α	Pts	PIM					
Year 97-98	Team New Jersey	GP 43	G 1	A 5	Pts 6	PIM 8					
			-	~							
97-98	New Jersey	43	1	5	6	8					
97-98 98-99	New Jersey New Jersey	43 56	1 1	5 7	6 8	8 16					
97-98 98-99 99-00	New Jersey New Jersey New Jersey	43 56 32	1 1 3	5 7 1	6 8 4	8 16 6					
97-98 98-99 99-00 00-01	New Jersey New Jersey New Jersey Minnesota	43 56 32 70	1 1 3 0	5 7 1 15	6 8 4 15	8 16 6 42					
97-98 98-99 99-00 00-01 01-02	New Jersey New Jersey New Jersey Minnesota Minnesota	43 56 32 70 28	1 1 3 0 1	5 7 1 15 2	6 8 4 15 3	8 16 6 42 14					




Brad Bombardir

DAN BRENNAN (1980-84)

Year	Team	GP	G	Α	Pts	PIM
83-84	Los Angeles	2	0	0	0	0
85-86	Los Angeles	6	0	1	1	9
	Totals	8	0	1	1	9
JAY CA	UFIELD (1984	1-85)				
Year	Team	GP	G	Α	Pts	PIM
86-87	NY Rangers	13	2	1	3	45
87-88	Minnesota	1	0	0	0	0
88-89	Pittsburgh	58	1	4	5	285
89-90	Pittsburgh	37	1	2	3	123
90-91	Pittsburgh	23	1	1	2	71
91-92	Pittsburgh	50	0	0	0	175
92-93	Pittsburgh	26	0	0	0	60
	Totals	208	5	8	13	759

MARC	MARC CHORNEY (1977-81)					
Year	Team	GP	G	Α	Pts	PIM
80-81	Pittsburgh	8	1	6	7	14
81-82	Pittsburgh	60	1	6	7	63
82-83	Pittsburgh	67	3	5	8	66
83-84	Pit/LA	75	3	10	13	66
	Totals	210	8	27	35	209
TAVIO	R CHORNEY (2005 0	0) E		4 0 m	
Year	Team	2005-0 GP	ю), EG G	amon A	Pts	РІМ
08-09	Edmonton	2	0	0	P LS	0
08-09	Totals	2	0	0	0	0
	iotais	2	U	U	U	U
DAVE	CHRISTIAN (1	977-7	9)			
Year	Team	GP	G	Α	Pts	PIM
79-80	Winnipeg	15	8	10	18	2
80-81	Winnipeg	80	28	43	71	22
81-82	Winnipeg	80	25	51	76	28
82-83	Winnipeg	55	18	26	44	23
83-84	Washington	80	29	52	81	28
84-85	Washington	80	26	43	69	14
85-86	Washington	80	41	42	83	15
86-87	Washington	76	23	27	50	8
87-88	Washington	80	37	21	58	26
88-89	Washington	80	34	31	65	12
89-90	Wsh/Bos	78	15	25	40	12
90-91	Boston	78	32	21	53	41
91-92	St. Louis	78	20	24	44	41
92-93	Chicago	60	4	14	18	12
93-94	Chicago	9	0	3	3	0
	Totals	1009	340	433	773	284




Dave Christian

MIKE COMMODORE (1997-00), Columbus						
Year	Team	GP	G	Α	Pts	PIM
00-01	New Jersey	20	1	4	5	14
01-02	New Jersey	37	0	1	1	30
02-03	Calgary	6	0	1	1	19
03-04	Calgary	12	0	0	0	25
05-06	Carolina	72	3	10	13	138
06-07	Carolina	82	7	22	29	113
07-08	Car/Ott	67	3	11	14	100
08-09	Columbus	81	5	19	24	100
	Totals	377	19	68	87	539

BRAD	DEFAUW	(1996-00)
------	--------	-----------

Year	Team	GP	G	Α	Pts	PIM
02-03	Carolina	9	3	0	3	2
	Totals	9	3	0	3	2



Marc Chorney

DAVE	DONNELLY (1	981-83)			
Year	Team	GP	G	Α	Pts	PIM
83-84	Boston	16	3	4	7	2
84-85	Boston	38	6	8	14	46
85-86	Boston	8	0	0	0	17
86-87	Chicago	71	6	12	18	81
87-88	Edmonton	4	0	0	0	4
	Totals	137	15	24	39	150

4 21

1 36

JUSTIN	N DUBERMAN	l (1988-	92)			
Year	Team	GP	G	Α	Pts	PIM
93-94	Pittsburgh	4	0	0	0	0
	Totals	4	0	0	0	0
NEIL E	ISENHUT (19	87-91)				
Year	Team	GP	G	Α	Pts	PIM
93-94	Vancouver	13	1	3	4	21
94-95	Calgary	3	0	0	0	0
	Totals	16	1	3	4	21
LEE GO	OREN (1997-0	0)				
Year	Team	GP	G	Α	Pts	PIM
00-01	Boston	21	2	0	2	7
02-03	Boston	14	2	1	3	7
03-04	Florida	2	0	1	1	0
05-06	Vancouver	28	1	2	3	30
06-07	Vancouver	2	0	0	0	0
	Totals	67	5	4	9	44
MATT	GREENE (200	2-05), Lo	os An	gele	s	
Year	Team	GP	G	Α	Pts	PIM
05-06	Edmonton	27	0	2	2	43
06-07	Edmonton	78	1	9	10	109
07-08	Edmonton	46	0	1	1	53

82 2 12 14 111

233 3 24 27 316

GP G A Pts PIM 65 0 4 4 72

 58
 0
 2
 2
 46

 48
 3
 6
 9
 36

 263
 3
 17
 20
 211

 38
 0
 4

 54
 0
 1

DAVID HALE (2000-03), Tampa Bay

08-09 Los Angeles Totals

Year Team 03-04 New Jersey

05-06 New Jersey


06-07 NJ/Cgy

07-08 Calgary 08-09 Phoenix Totals

SIOUX IN THE NHL

ALAN	HANGSLEBEN	(197 ⁻	1-74)			
Year	Team	GP	G	Α	Pts	PIM
79-80	Hfd/Wsh	74	13	22	35	114
80-81	Washington	76	5	19	24	198
81-82	Wsh/LA	35	3	7	10	84
	Totals	185	21	48	69	396
MATT	HENDERSON (1994	-98)			
Year	Team	GP	G	Α	Pts	ЫМ
98-99	Nashville	2	0	0	0	2
01-02	Chicago	4	0	1	1	0
	Totals	6	0	1	1	2
JASON	HERTER (198	8-91)				
Year	Team	GP	G	Α	Pts	ЫМ
95-96	NY Islanders	1	0	1	1	0
	Totals	1	0	1	0	0
DENNI	S HEXTALL (19	064-6	6)			
Year	Team	GP	, G	Α	Pts	ым
68-69	NY Rangers	13	1	4	5	25
69-70	Los Angeles	28	5	7	12	40
70-71	California	78	21	31	52	217
71-72	Minnesota	33	6	10	16	49
72-73	Minnesota	78	30	52	82	140
73-74	Minnesota	78	20	62	82	138
74-75	Minnesota	80	17	57	74	147
75-76	Min/Det	76	16	44	60	164
76-77	Detroit	78	14	32	46	158
77-78	Detroit	78	16	33	49	195
78-79	Det/Wsh	46	6	17	23	76
79-80	Washington	15	1	1	2	49
	Totals	681	153	350	5031	398

购




David Hale



政

SIOUX IN THE NHL

TONY HRKAC (1984-85, 1986-87)								
Year	Team	GP	G	Α	Pts	PIM		
87-88	St. Louis	67	11	37	48	22		
88-89	St. Louis	70	17	28	45	8		
89-90	Stl/Que	50	9	20	29	10		
90-91	Quebec	70	16	32	48	16		
91-92	SJ/Chi	40	3	12	15	10		
93-94	St. Louis	36	6	5	11	8		
97-98	Dal/Edm	49	13	14	27	10		
98-99	Dallas	69	13	14	27	26		
99-00	NYI/Anh	67	4	9	13	8		
00-01	Anaheim	80	13	25	38	29		
01-02	Atlanta	80	18	26	44	12		
02-03	Atlanta	80	9	17	26	14		
	Totals	758	132	239	371	173		

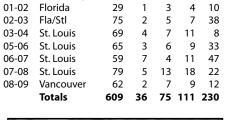


Tony Hrkac

DAVE	HUDSON (196	7-70)				
Year	Team	GP	G	Α	Pts	PIM
72-73	NY Islanders	69	12	19	31	17
73-74	NY Islanders	63	2	10	12	7
74-75	Kansas City	70	9	32	41	27
75-76	Kansas City	74	11	20	31	12
76-77	Colorado	73	15	21	36	14
77-78	Colorado	60	10	22	32	12
	Totals	409	59	124	183	89
D 4 1 1 5						
DANE	JACKSON (19	89-92)				
DANE Year	JACKSON (198 Team	89-92) GP	G	А	Pts	PIM
	· · · · ·		G 5	A 1	Pts 6	PIM 9
Year	Team	GP	-			
Year 93-94	Team Vancouver Vancouver	GP 12	5	1	6	9
Year 93-94 94-95	Team Vancouver Vancouver Buffalo	GP 12 3	5 1	1 0	6 1	9 4
Year 93-94 94-95 95-96	Team Vancouver Vancouver Buffalo	GP 12 3 22	5 1 5	1 0 4	6 1 9	9 4 41
Year 93-94 94-95 95-96	Team Vancouver Vancouver Buffalo NY Islanders	GP 12 3 22 8	5 1 5 1	1 0 4 1	6 1 9 2	9 4 41 4
Year 93-94 94-95 95-96 97-98	Team Vancouver Vancouver Buffalo NY Islanders	GP 12 3 22 8 45	5 1 5 1	1 0 4 1	6 1 9 2	9 4 41 4
Year 93-94 94-95 95-96 97-98	Team Vancouver Vancouver Buffalo NY Islanders Totals	GP 12 3 22 8 45	5 1 5 1	1 0 4 1	6 1 9 2 18	9 4 41 4

160		lealli	GF	G	~	гь	FIIVI	
85-	-86	NY Rangers	9	1	3	4	0	
86-	87	NY Rangers	37	6	7	13	21	
87-	-88	NY Rangers	7	0	1	1	2	
89-	90	Philadelphia	1	0	0	0	2	
90-	91	Philadelphia	18	2	1	3	2	
91-	92	Philadelphia	2	0	0	0	0	
		Totals	74	9	12	21	27	

GREG	JOHNSON (19)			
Year	Team	GP	G	Α	Pts	PIM
93-94	Detroit	52	6	11	17	22
94-95	Detroit	22	3	5	8	14
95-96	Detroit	60	18	22	40	30
96-97	Det/Pit	75	13	19	32	26
97-98	Pit/Chi	74	12	22	34	40
98-99	Nashville	68	16	34	50	24
99-00	Nashville	82	11	33	44	40
00-01	Nashville	82	15	17	32	46
01-02	Nashville	82	18	26	44	38
02-03	Nashville	38	8	9	17	22
03-04	Nashville	82	14	18	32	33
04-05	Nashville	68	11	8	19	10
	Totals	785	145	224	369	345
	OHNSON (199	-				
Year	Team	GP	G	Α	Pts	PIM
97-98	Florida	10	0	2	2	0
98-99	Florida	1	1	0	1	0
99-00	Fla/TB	80	4	14	18	16
00-01	Tampa Bay	80	7	14	21	44
01-02	Florida	29	1	3	4	10






Ryan Johnson

МАТТ Ј	ONES (2002-0)5), Ph	oenix	(
Year	Team	GP	G	Α	Pts	PIM
05-06	Phoenix	16	0	2	2	14
06-07	Phoenix	45	1	6	7	39
07-08	Phoenix	45	0	2	2	10
	Totals	106	1	10	11	63
BOB JC	DYCE (1984-87	7)				
Year	Team	GP	G	Α	Pts	PIM
87-88	Boston	15	7	5	12	10
88-89	Boston	77	18	31	49	46
89-90	Bos/Wsh	47	6	10	16	26
90-91	Washington	17	3	3	6	8
91-92	Winnipeg	1	0	0	0	0
92-93	Winnipeg	1	0	0	0	0
	Totals	158	34	49	83	90

IAN KI	DD (1985-87))				
Year	Team	GP	G	Α	Pts	PIM
87-88	Vancouver	19	4	7	11	25
88-89	Vancouver	1	0	0	0	0
	Totals	20	4	7	11	25
BRIAN	LEE (2005-07), Ottav	va			
Year	Team	GP	G	Α	Pts	PIM
07-08	Ottawa	6	0	1	1	4
08-09	Ottawa	53	2	11	13	33
	Totals	59	2	12	14	37
CRAIG	LUDWIG (19	79-82)				
Year	Team	GP	G	Α	Pts	PIM
82-83	Montreal	80	0	25	25	59
83-84	Montreal	80	7	18	25	52
84-85	Montreal	72	5	14	19	90
85-86	Montreal	69	2	4	6	63
86-87	Montreal	75	4	12	16	105
87-88	Montreal	74	4	10	14	69
88-89	Montreal	74	3	13	16	73
89-90	Montreal	73	1	15	16	108
90-91	NY Islanders	75	1	8	9	77
91-92	Minnesota	73	2	9	11	54
92-93	Minnesota	78	1	10	11	153
93-94	Dallas	84	1	13	14	123
94-95	Dallas	47	2	7	9	61
95-96	Dallas	65	1	2	3	70
96-97	Dallas	77	2	11	13	62
97-98	Dallas	80	0	7	7	131
98-99	Dallas	80	2	6	8	87
	Totals	1256	38	184	222	1437
JOHN	MARKS (1967	7-70)				

JOHN	MARKS (19	967-70)				
Year	Team	GP	G	Α	Pts	PIM
72-73	Chicago	55	3	10	13	21
73-74	Chicago	76	13	18	31	22
74-75	Chicago	80	17	30	47	56
75-76	Chicago	80	21	23	44	43
76-77	Chicago	80	7	15	22	41
77-78	Chicago	80	15	22	37	26
78-79	Chicago	80	21	24	45	35
79-80	Chicago	74	6	15	21	51
80-81	Chicago	39	8	6	14	28
81-82	Chicago	13	1	0	1	7
	Totals	657	112	163	275	330




John Marks



SIOUX IN THE NHL


KEVIN	MAXWELL (1	978-7	9)			
Year	Team	GP	G	Α	Pts	PIM
80-81	Minnesota	6	0	3	3	7
81-82	Col/Min	46	6	9	15	52
83-84	New Jersey	14	0	3	3	2
	Totals	66	6	15	21	61
JEFF M	CLEAN (1987	-88, 1	989-9	92)		
Year	Team	GP	G	Α	Pts	PIM
93-94	San Jose	6	1	0	1	0
	Totals	6	1	0	1	0
CURTIS	S MURPHY (19	994-98	3)			
Year	Team	GP	G	Α	Pts	PIM
02-03	Minnesota	1	0	0	0	0
	Totals	1	0	0	0	0
BRADY	MURRAY (20	03-05	5)			
Year	Team	GP	G	Α	Pts	PIM
07-08	Los Angeles	4	1	0	1	6
	Totals	4	1	0	1	6
TROY	MURRAY (198	0-82)				
Year	Team	GP	G	Α	Pts	PIM
82-83	Chicago	54	8	8	16	27
83-84	Chicago	61	15	15	30	45
84-85	Chicago	80	26	40	66	82
85-86	Chicago	80	45	54	99	94
86-87	Chicago	77	28	43	71	59
87-88	Chicago	79	22	36	58	96
88-89	Chicago	79	21	30	51	113
89-90	Chicago	68	17	38	55	86
90-91	Chicago	75	14	23	37	74
91-92	Winnipeg	74	17	30	47	69
92-93	Wpg/Chi	51	4	7	11	59
93-94	Chi/Ott	27	2	4	6	10
94-95	Ott/Pit	46	4	12	16	39
95-96	Colorado	63	7	14	21	22
	Totals	914	230	354	584	875



Troy Murray

<i>T.J. OSHIE</i> (2005-08), St. Louis							
Year	Team	GP	G	Α	Pts	PIM	
08-09	St. Louis	57	14	25	39	30	
	Totals	57	14	25	39	30	

ZACH	PARISE (2002-	04), N	ew Je	rsey		
Year	Team	GP	G	Â	Pts	PIM
05-06	New Jersey	81	14	18	32	28
06-07	New Jersey	82	31	31	62	30
07-08	New Jersey	81	32	33	65	25
08-09	New Jersey	82	45	49	94	24
	Totals	326	122	131	253	107
JAMES	PATRICK (19	81-83)				
Year	Team	GP	G	Α	Pts	ЫМ
83-84	NY Rangers	12	1	7	8	2
84-85	NY Rangers	75	8	28	36	71
85-86	NY Rangers	75	14	29	43	88
86-87	NY Rangers	78	10	45	55	62
87-88	NY Rangers	70	17	45	62	52
88-89	NY Rangers	68	11	36	47	41
89-90	NY Rangers	73	14	43	57	50
90-91	NY Rangers	74	10	49	59	58
91-92	NY Rangers	80	14	57	71	54
92-93	NY Rangers	60	5	21	26	61
93-94	NYR/Hfd/Cgy	68	10	25	35	40
94-95	Calgary	43	0	10	10	14
95-96	Calgary	80	3	32	35	30
96-97	Calgary	19	3	1	4	6
97-98	Calgary	60	6	11	17	26
98-99	Buffalo	45	1	7	8	16
99-00	Buffalo	66	5	8	13	22
00-01	Buffalo	54	4	9	13	12
01-02	Buffalo	56	5	8	13	16
02-03	Buffalo	69	4	12	16	26
03-04	Buffalo	55	4	7	11	12
	Totals	1280	149	490	639	759



James Patrick

CHRIS PORTER (2003-07), St. Louis							
Year	Team	GP	G	Α	Pts	PIM	
08-09	St. Louis	6	1	1	2	0	
	Totals	6	1	1	2	0	
TRAVI	S ROCHE (199	9-01)					
Veer	T	C D	~	-			
Year	Team	GP	G	Α	Pts	PIM	
rear 00-01	leam Minnesota	GР 1	G 0	A 0	Pts 0	PIM 0	
		GР 1 4					
00-01	Minnesota	1	0	0	0	0	
00-01 01-02	Minnesota Minnesota	1 4	0 0	0 0	0	0	
00-01 01-02 03-04	Minnesota Minnesota Minnesota	1 4 5	0 0 0	0 0 1	0 0 1	0 2 0	

RUSS ROMANIUK (1988-91)							
Team	GP	G	Α	Pts	PIM		
Winnipeg	27	3	5	8	18		
Winnipeg	28	3	1	4	22		
Winnipeg	24	4	8	12	6		
Winnipeg	6	0	0	0	0		
Philadelphia	17	3	0	3	17		
Totals	102	13	14	27	63		
SANDELIN (1	982-8	5)					
Team	GP	G	Α	Pts	PIM		
Montreal	1	0	0	0	0		
Montreal	8	0	1	1	2		
Philadelphia	15	0	3	3	0		
Minnesota	1	0	0	0	0		
Totals	25	0	4	4	2		
N SCHULTE (1	990-9	1)					
-		G	Α	Pts	ЫМ		
Ouebec	1	0	0	0	2		
Calgary	1	0	0	0	2		
Totals	2	0	0	0	4		
	-		_	_			
		-					
	_	•	v	•	0		
					18		
Min/Edm	18	1	3	4	15		
	Team Winnipeg Winnipeg Winnipeg Philadelphia Totals SANDELIN (1 Team Montreal Montreal Philadelphia Minnesota Totals ON SCHULTE (1 Team Quebec Calgary Totals SHERVEN (19 Team Edmonton	TeamGPWinnipeg27Winnipeg28Winnipeg24Winnipeg6Philadelphia17Totals102SANDELIN (1982-80TeamGPMontreal1Montreal8Philadelphia15Minnesota1Totals25ON SCHULTE (1990-9)TeamGPQuebec1Calgary1Totals2SHERVEN (1981-84)TeamGPEdmonton2Edmonton2Edm/Min69	Team GP G Winnipeg 27 3 Winnipeg 28 3 Winnipeg 24 4 Winnipeg 6 0 Philadelphia 17 3 Totals 102 13 Totals 102 13 SANDELIN (1982-86) 7 Team GP G Montreal 1 0 Montreal 15 0 Minnesota 1 0 Totals 25 0 NSCHULTE (1990-91) 7 Team GP G Quebec 1 0 Calgary 1 0 Totals 2 0 SHERVEN (1981-84) 1 0 Ged monton 2 1 Edmonton 2 1	Team GP G A Winnipeg 27 3 5 Winnipeg 28 3 1 Winnipeg 24 4 8 Winnipeg 6 0 0 Philadelphia 17 3 0 Totals 102 13 14 SANDELIN (1982-86) T 14 Team GP G A Montreal 1 0 0 Montreal 15 0 3 Minnesota 1 0 0 Totals 25 0 4 ON SCHULTE (J90-91) 1 0 0 Totals 2 0 0 0 Calgary 1 0 0 0 Totals 2 0 0 0 Sterret Monton 2 0 0 0	Team GP G A Pts Winnipeg 27 3 5 8 Winnipeg 28 3 1 4 Winnipeg 24 4 8 12 Winnipeg 6 0 0 0 Philadelphia 17 3 0 3 Totals 102 13 14 27 SANDELIN (1982-86) 7 3 0 3 Totals 102 13 14 27 SANDELIN (1982-86) 7 5 7 4 Montreal 1 0 0 0 Montreal 8 1 1 1 Philadelphia 15 0 3 3 Minnesota 1 0 0 0 ON SCHULTE (1990-91) 7 6 A Pts Quebec 1 0 0 0 Calgary 1		

办

MATT SMABY (2003-06), Tampa Bay								
Year	Team	GP	G	Α	Pts	PIM		
07-08	Tampa Bay	14	0	0	0	12		
08-09	Tampa Bay	43	0	4	4	50		
	Totals	57	0	4	4	50		

86-87 Hartford


87-88 Hartford

Totals

7 0 0 0 1 0 0 0

97 13 22 35 33

0 0



Matt Smaby


勒

SIOUX IN THE NHL

DOUG	SMAIL (1977-	·80)				
Year	Team	GP	G	Α	Pts	PIM
80-81	Winnipeg	30	10	8	18	45
81-82	Winnipeg	72	17	18	35	55
82-83	Winnipeg	80	15	29	44	32
83-84	Winnipeg	66	20	17	37	62
84-85	Winnipeg	80	31	35	66	45
85-86	Winnipeg	73	16	26	42	32
86-87	Winnipeg	78	25	18	43	36
87-88	Winnipeg	71	15	16	31	34
88-89	Winnipeg	47	14	15	29	52
89-90	Winnipeg	79	25	24	49	63
90-91	Wpg/Min	72	8	15	23	48
90-91 91-92	Quebec	46	10	18	23	40
92-93	Ottawa	51	4	10	14	51
92-93	Totals	845	210	249	459	602
GEOFI Year	F SMITH (1987 Team	-88) GP	G	A	Pts	ЫМ
89-90	Edmonton	GF 74	4	11	15	52
	Edmonton	74 59	4	12		
90-91	Edmonton			12	13	55
91-92		74	2		18	43
92-93	Edmonton	78	4	14	18	30
93-94	Edm/Fla	77	1	8	9	50
94-95	Florida	47	2	4	6	22
95-96	Florida	31	3	7	10	20
96-97	Florida	3	0	0	0	2
97-98	NY Rangers	15	1	1	2	6
98-99	NY Rangers	4	0	0	0	2
	Totals	462	18	73	91	282
DREW	STAFFORD (20		5), Bu			
<i>DREW</i> Year	Team	GP	5), Bu G	Α	Pts	РІМ
					Pts 27	PIM 33
Year	Team	GP	G	Α		
Year 06-07	Team Buffalo Buffalo Buffalo	GP 41 64 79	G 13 16 20	A 14 22 25	27 38 45	33 51 29
Year 06-07 07-08	Team Buffalo Buffalo	GP 41 64	G 13 16	A 14 22	27 38	33 51
Year 06-07 07-08 08-09	Team Buffalo Buffalo Buffalo	GP 41 64 79 184	G 13 16 20	A 14 22 25	27 38 45	33 51 29
Year 06-07 07-08 08-09	Team Buffalo Buffalo Buffalo Totals	GP 41 64 79 184	G 13 16 20	A 14 22 25	27 38 45	33 51 29
Year 06-07 07-08 08-09 PHIL S	Team Buffalo Buffalo Buffalo Totals YKES (1978-8 Team	GP 41 64 79 184 2)	G 13 16 20 49	A 14 22 25 61	27 38 45 110	33 51 29 113
Year 06-07 07-08 08-09 PHIL S Year	Team Buffalo Buffalo Buffalo Totals YKES (1978-8	GP 41 64 79 184 2) GP	G 13 16 20 49 G	A 14 22 25 61	27 38 45 110 Pts	33 51 29 113 PIM
Year 06-07 07-08 08-09 PHIL S Year 82-83	Team Buffalo Buffalo Totals YKES (1978-8 Team Los Angeles	GP 41 64 79 184 2) GP 7	G 13 16 20 49 G 2	 A 14 22 25 61 A 0 	27 38 45 110 Pts 2	33 51 29 113 PIM 2
Year 06-07 07-08 08-09 PHIL S Year 82-83 83-84	Team Buffalo Buffalo Totals YKES (1978-8 Team Los Angeles Los Angeles	GP 41 64 79 184 2) GP 7 3	G 13 16 20 49 G 2 0	A 14 22 25 61 A 0 0	27 38 45 110 Pts 2 0	33 51 29 113 PIM 2 2
Year 06-07 07-08 08-09 PHIL S Year 82-83 83-84 83-84 84-85	Team Buffalo Buffalo Totals YKES (1978-8 Team Los Angeles Los Angeles Los Angeles	GP 41 64 79 184 2) GP 7 3 79	G 13 16 20 49 G 2 0 17	A 14 22 5 61 A 0 0 15 24	27 38 45 110 Pts 2 0 32	33 51 29 113 PIM 2 2 38
Year 06-07 07-08 08-09 PHIL S Year 82-83 83-84 84-85 85-86	Team Buffalo Buffalo Totals YKES (1978-8 Team Los Angeles Los Angeles Los Angeles Los Angeles Los Angeles Los Angeles	GP 41 64 79 184 2) GP 7 3 79 76	G 13 16 20 49 G 2 0 17 20	A 14 22 5 61 A 0 0 15	27 38 45 110 Pts 2 0 32 44	33 51 29 113 PIM 2 2 38 97
Year 06-07 07-08 08-09 PHIL S Year 82-83 83-84 84-85 85-86 86-87	Team Buffalo Buffalo Totals YKES (1978-8 Team Los Angeles Los Angeles Los Angeles Los Angeles Los Angeles Los Angeles Los Angeles	GP 41 64 79 184 2) GP 7 3 79 76 58 40	G 13 16 20 49 G 2 0 17 20 6 9	A 14 22 5 61 A 0 0 15 24 15	27 38 45 110 Pts 2 0 32 44 21	33 51 29 113 PIM 2 2 38 97 133 82
Year 06-07 07-08 08-09 PHIL S Year 82-83 83-84 84-85 85-86 86-87 87-88	Team Buffalo Buffalo Totals YKES (1978-8 Team Los Angeles Los Angeles Los Angeles Los Angeles Los Angeles Los Angeles Los Angeles Los Angeles	GP 41 64 79 184 2) 79 76 58 40 23	G 13 16 20 49 G 2 0 17 20 6 9 0	 A 14 22 25 61 A 0 0 15 24 15 12 1 	27 38 45 110 Pts 2 0 32 44 21 21 21 1	33 51 29 113 PIM 2 2 38 97 133 82 8
Year 06-07 07-08 08-09 PHIL S Year 82-83 83-84 84-85 85-86 86-87 87-88 86-87 87-88 88-89 89-90	Team Buffalo Buffalo Totals YKES (1978-8 Team Los Angeles Los Angeles	GP 41 64 79 184 2) 79 76 58 40 23 48	G 13 16 20 49 G 2 0 17 20 6 9	A 14 22 5 61 A 0 0 15 24 15 12 1 6	27 38 45 110 Pts 2 0 32 44 21 21 1 15	33 51 29 113 PIM 2 2 38 97 133 82 8 26
Year 06-07 07-08 08-09 PHIL S Year 82-83 83-84 84-85 85-86 86-87 87-88 88-89 89-90 90-91	Team Buffalo Buffalo Totals YKES (1978-8 Team Los Angeles Los Angeles Us Angeles Us Angeles	GP 41 64 79 184 2) CP 70 79 76 58 40 23 48 70	G 13 16 20 49 G 2 0 17 20 6 9 9 0 9 12	A 14 22 25 61 A 0 0 0 15 24 15 12 1 6 10	27 38 45 110 Pts 2 0 32 44 21 21 1 5 22	33 51 29 113 PIM 2 2 38 97 133 82 8 26 59
Year 06-07 07-08 08-09 PHIL S Year 82-83 83-84 84-85 85-86 86-87 87-88 86-87 87-88 88-89 89-90	Team Buffalo Buffalo Totals YKES (1978-8 Team Los Angeles Los Angeles Us Angele	GP 41 64 79 184 2) 7 3 79 76 58 40 23 48 70 52	G 13 16 20 49 G 2 0 17 20 6 9 9 0 9 9 12 4	A 14 22 5 61 A 0 0 15 24 15 12 1 6	27 38 45 110 Pts 2 0 32 44 21 1 1 15 22 6	33 51 29 113 PIM 2 2 38 97 133 82 8 26 59 72
Year 06-07 07-08 08-09 PHIL S Year 82-83 83-84 84-85 85-86 86-87 87-88 88-89 89-90 90-91	Team Buffalo Buffalo Totals YKES (1978-8 Team Los Angeles Los Angeles Us Angeles Us Angeles	GP 41 64 79 184 2) CP 70 79 76 58 40 23 48 70	G 13 16 20 49 G 2 0 17 20 6 9 9 0 9 12	A 14 22 5 61 A 0 0 15 24 15 12 1 1 6 10 2	27 38 45 110 Pts 2 0 32 44 21 21 1 5 22	33 51 29 113 PIM 2 2 38 97 133 82 8 26 59
Year 06-07 07-08 08-09 PHIL S Year 82-83 83-84 84-85 85-86 86-87 87-88 88-89 89-90 90-91 91-92 MARK	Team Buffalo Buffalo Totals YKES (1978-8 Team Los Angeles Los Angeles Los Angeles Los Angeles Los Angeles Los Angeles Los Angeles Us Angeles Us Angeles Us Angeles Us Angeles Totals Totals	GP 41 64 79 184 2) GP 7 3 79 76 58 40 23 48 70 52 456 5-80)	G 13 16 20 49 G 2 0 17 20 6 9 0 9 12 4 79	A 14 22 25 61 A 0 0 0 15 24 15 12 1 6 10 2 85	27 38 45 110 Pts 2 0 32 44 21 21 1 5 22 6 164	33 51 29 113 PIM 2 2 2 38 97 133 82 8 8 26 59 72 519
Year 06-07 07-08 08-09 PHIL S Year 82-83 83-84 84-85 85-86 86-87 87-88 88-89 89-90 90-91 91-92 MARK Year	Team Buffalo Buffalo Totals YKES (1978-8 Team Los Angeles Los Angeles Los Angeles Los Angeles Los Angeles Los Angeles Los Angeles Us Angeles Us Angeles Us Angeles Us Angeles Us Angeles Totals Winnipeg Winnipeg Totals	GP 41 64 79 184 2) GP 7 3 79 76 58 40 23 48 70 52 456 6 7 8 456 6 7	G 13 16 20 49 G 2 0 17 20 6 9 0 0 9 12 4 79 G	A 14 22 25 61 A 0 0 0 15 24 15 12 1 6 10 2 85 A	27 38 45 110 Pts 2 0 32 44 21 1 15 22 6 164 Pts	33 51 29 113 PIM 2 2 2 38 97 133 8 26 59 72 519 PIM
Year 06-07 07-08 08-09 PHIL S Year 82-83 83-84 84-85 85-86 86-87 87-88 88-89 90-90 90-91 91-92 MARK Year 81-82	Team Buffalo Buffalo Totals YKES (1978-8 Team Los Angeles Los Angeles Los Angeles Los Angeles Los Angeles Los Angeles Los Angeles Us Angeles Us Angeles Us Angeles Us Angeles Us Angeles Totals Totals	GP 41 64 79 184 2) GP 7 3 79 76 58 40 23 8 40 23 8 40 23 58 40 52 5-80) GP 2	G 13 16 20 49 6 2 0 17 20 6 9 0 9 12 4 79 6 79 6 6 9 0 9 12 4 7 7 6 6 7 7 7 7 7 7 7 7 7 7	A 14 22 25 61 A 0 0 0 15 24 15 12 1 6 10 2 85 A 0 0 2 85	27 38 45 110 Pts 2 0 32 44 21 1 5 22 6 164 Pts 0	33 51 29 113 PIM 2 2 2 38 97 133 82 8 8 26 59 72 519 PIM 0
Year 06-07 07-08 08-09 PHIL S Year 82-83 83-84 84-85 85-86 86-87 87-88 88-89 99-90 90-91 91-92 91-92 MARK Year 81-82 82-83	Team Buffalo Buffalo Totals VKES (1978-8 Team Los Angeles Los Angeles Los Angeles Los Angeles Los Angeles Los Angeles Los Angeles Los Angeles Us Angeles Us Angeles Us Angeles Totals Totals TAYLOR (1976) Team Philadelphia Philadelphia	GP 41 64 79 184 2) GP 7 3 79 76 58 40 23 456 70 52 23 456 6 9 6 9 2 6 1	G 13 16 20 49 6 2 0 17 20 6 9 0 17 20 6 9 12 4 79 79 C G 8	A 14 22 25 61 A 0 0 0 15 24 15 12 1 6 0 0 2 85 A 0 25	27 38 45 110 Pts 2 0 32 44 21 1 5 22 6 164 Pts 0 33	33 51 29 113 PIM 2 2 2 38 97 133 82 8 6 59 72 519 PIM 0 24
Year 06-07 07-08 08-09 PHIL S Year 82-83 83-84 84-85 85-86 86-87 87-88 88-89 89-90 90-91 91-92 91-92 MARK Year 81-82 82-83 83-84	Team Buffalo Buffalo Totals YKES (1978-8 Team Los Angeles Los Angeles Los Angeles Los Angeles Los Angeles Los Angeles Los Angeles Los Angeles Us Angeles Us Angeles Los Angeles Us Angeles Totals TAYLOR (1976 Team Philadelphia Philadelphia Phi/Pit	GP 41 64 79 184 2) GP 7 3 79 76 58 40 23 456 70 52 23 456 5-80) GP 2 61 60	G 13 16 20 49 G 2 0 17 20 6 9 0 17 20 6 9 0 12 4 79 C 6 9 0 9 12 4 79 79	A 14 22 25 61 A 0 0 0 15 24 15 12 1 6 10 2 85 85 A 0 25 31	27 38 45 110 Pts 2 0 32 2 44 21 1 5 22 6 164 Pts 0 33 55	33 51 29 113 PIM 2 2 2 38 97 133 82 2 6 59 72 519 PIM 0 24 24
Year 06-07 07-08 08-09 PHIL S Year 82-83 83-84 84-85 85-86 86-87 87-88 88-89 89-90 90-91 91-92 MARK Year 81-82 82-83 83-84 84-85	Team Buffalo Buffalo Totals YKES (1978-8 Team Los Angeles Los Angeles Los Angeles Los Angeles Los Angeles Los Angeles Los Angeles Us Angeles Us Angeles Us Angeles Us Angeles Us Angeles Totals TAYLOR (1976 Team Philadelphia Philadelphia Phi/Pit Pit/Wsh	GP 41 64 79 184 2) GP 7 3 79 76 58 40 23 48 40 23 48 70 52 456 5-80) GP 2 61 60 56	G 13 16 20 49 G 2 0 17 20 6 9 0 9 9 12 4 79 6 79 12 6 9 0 9 9 12 4 79 13 16	A 14 22 5 61 0 0 0 5 24 15 12 1 6 10 2 85 85 A 0 25 31 11	27 38 45 110 Pts 2 0 32 44 21 1 5 22 6 164 Pts 0 33 55 19	33 51 29 113 2 PIM 2 2 2 38 97 133 82 26 59 72 519 PIM 0 24 24 24 21
Year 06-07 07-08 08-09 PHIL S Year 82-83 83-84 84-85 85-86 86-87 87-88 88-89 89-90 90-91 91-92 91-92 MARK Year 81-82 82-83 83-84	Team Buffalo Buffalo Totals YKES (1978-8 Team Los Angeles Los Angeles Los Angeles Los Angeles Los Angeles Los Angeles Los Angeles Los Angeles Us Angeles Us Angeles Los Angeles Us Angeles Totals TAYLOR (1976 Team Philadelphia Philadelphia Phi/Pit	GP 41 64 79 184 2) GP 7 3 79 76 58 40 23 456 70 52 23 456 5-80) GP 2 61 60	G 13 16 20 49 G 2 0 17 20 6 9 0 17 20 6 9 0 12 4 79 C 6 9 0 9 12 4 79 79	A 14 22 25 61 A 0 0 0 15 24 15 12 1 6 10 2 85 85 A 0 25 31	27 38 45 110 Pts 2 0 32 2 44 21 1 5 22 6 164 Pts 0 33 55	33 51 29 113 PIM 2 2 2 38 97 133 82 2 6 59 72 519 PIM 0 24 24


	IPPETT (1981					
Year	Team	GP	G	Α	Pts	
83-84	Hartford	17	4	2	6	2
84-85	Hartford	80	7	12	19	12
85-86	Hartford	80	14	20	34	18
86-87	Hartford	80	9	22	31	42
87-88	Hartford	80	16	21	37	32
88-89	Hartford	80	17	24	41	45
89-90	Hartford	66	8	19	27	32
90-91	Washington	61	6	9	15	24
91-92 92-93	Washington Pittsburgh	30	2	10	12	16 56
92-93 93-94	Philadelphia	74 72	6 4	19 11	25 15	38
95-94	Totals	73 721	93	169	262	30 317
	HAN TOEWS (2			-		
Year	Team	GP	G	A	Pts	PIM
07-08	Chicago	64	24 34	30	54	44
08-09	Chicago Totals	82 146	54 58	35 65	69 123	51 95
	IOLAIS	140	20	05	125	95
JEFF U	LMER (1995-9	9)				
Year	Team	GP	G	Α	Pts	ЫМ
00-01	NY Rangers	21	3	0	3	8
	Totals	21	3	0	3	8
CADDY	VALK (1987-	00)				
Year	Team	GP	G	Α	Pts	ЫМ
90-91	Vancouver	59	10	11	21	67
91-92	Vancouver	65	8	17	25	56
92-93	Vancouver	48	6	7	13	77
93-94	Anaheim	78	18	27	45	100
94-95	Anaheim	36	3	6	9	34
95-96	Anaheim	79	12	12	24	125
96-97	Anh/Pit	70	10	11	21	78
97-98	Pittsburgh	39	2	1	3	33
98-99	Toronto	77	8	21	29	53
99-00	Toronto	73	10	14	24	44
00-01	Toronto	74	8	18	26	46
01-02	Toronto	63	5	10	15	28
02-03	Chicago	16	0	1	1	6
	Totals	777	100	156	256	747
MICKE	Y VOLCAN (19	070-80				
Year	Team	GP	, G	Α	Pts	ЫМ
80-81	Hartford	49	2	11		
81-82	Hartford	26	1	5	6	29
82-83	Hartford	68	4	13	17	73
83-84	Calgary	19	1	4	5	18
	Totals	162	8	33	41	146
	RD WALKER (1070-0	201			
Year	Team	GP	G	Α	Pts	ЫМ
80-81	Washington	64	2	10	12	100
81-82	Washington	16	0	2	2	26
82-83	Calgary	3	0	0	0	7
	Totals	83	2	12	14	133
ייסעום	WARD (1000	02)				
Year	WARD (1988- Team	92) GP	G	А	Pts	PIM
92-93	Vancouver	70	22	30	52	82
92-93 93-94	Vancouver Van/LA	70 67	12	30	15	82 82
94-95	Toronto	22	0	3	3	31
95-96	Buffalo	8	2	2	4	6
96-97	Buffalo	79	13	32	45	36
97-98	Buffalo	71	10	13	23	42
98-99	Buffalo	78	20	24	44	44
99-00	Buffalo	71	11	9	20	41
00-01	Boston	63	5	13	18	65
02-03	NY Rangers	8	0	0	0	2
	Totals	537	95	129	224	431

LAND	ON WILSON (1	993-95	i), Da	llas		
Year	Team	GP	,, D.	A	Pts	ЫМ
95-96	Colorado	7	1	0	1	6
96-97	Colorado	9	1	2	3	2
97-98	Boston	28	1	5	6	7
98-99	Boston	22	3	3	6	17
99-00	Boston	40	1	3	4	18
00-01	Phoenix	70	18	13	31	92
01-02	Phoenix	47	7	12	19	46
02-03	Phoenix	31	, 6	8	14	26
02-05	Pittsburgh	19	5	1	6	31
08-09	Dallas	27	2	6	8	21
00 07	Totals	375	53	66	119	352
DICKN						
Year	VILSON (1969 Team	F72) GP	G	А	Pts	РІМ
73-74	Montreal	21	0	2	2	6
74-75	St. Louis	76	2	5	7	83
75-76	St. Louis	65	1	6	7	20
76-77	Detroit	77	3	13	, 16	20 56
/0-//	Totals	239	6	26	32	165
			•		-	
	AY WING (197	-	~		D 4 -	
Year	Team	GP	G	A	Pts	PIM
73-74	Detroit	1	0	1	1	0
	Totals	1	0	1	1	0
TRAVI	S ZAJAC (2004	I-06), N	lew J	ersey	,	
Year	Team	GP	G	A	Pts	PIM
06-07	New Jersey	80	17	25	42	16
07-08	New Jersey	82	14	20	34	31
08-09	New Jersey	82	20	42	62	29
	Totals	244	51	87	138	76
RICK Z	OMBO (1981-	-84)				
Year	Team	GP	G	Α	Pts	PIM
84-85	Detroit	1	0	0	0	0
85-86	Detroit	14	0	1	1	16
86-87	Detroit	44	1	4	5	59
87-88	Detroit	62	3	14	17	96
88-89	Detroit	75	1	20	21	106
89-90	Detroit	77	5	20	25	95
90-91	Detroit	77	4	19	23	55
91-92	Det/Stl	67	3	15	18	61
92-93	St. Louis	71	0	15	15	78
93-94	St. Louis	74	2	8	10	85
94-95	St. Louis	23	1	4		
95-96		67	4		14	
	Totals	652				728
					No.	
	State Street				1	
	The summer	10.000	2			and a



Dixon Ward





Ed Belfour

GOALIES (Years at UND in parentheses)


ED BE	LFOUR (1986	-87)				
Year	Team	GP	w	L	т	GAA
88-89	Chicago	23	4	12	3	3.87
89-90	Chicago					
90-91	Chicago	74	43	19	7	2.47
91-92	Chicago	52	21	18	10	2.70
92-93	Chicago	71	41	18	11	2.59
93-94	Chicago	70	37	24	6	2.67
94-95	Chicago	42	22	15	3	2.28
95-96	Chicago	50	22	17	10	2.74
96-97	Chi/SJ	46	14	24	6	2.89
97-98	Dallas	61	37	12	10	1.88
98-99	Dallas	61	35	15	9	1.99
99-00	Dallas	62	32	21	7	2.10
00-01	Dallas	63	35	20	7	2.34
01-02	Dallas	60	21	27	11	2.65
02-03	Toronto	62	37	20	5	2.26
03-04	Toronto	59	34	19	6	2.13
05-06	Toronto	49	22	22	4	3.29
06-07	Florida	58	27	17	10	2.77
	Totals	963	484	320	125	2.50
JON C	ASEY (1980-8	34)				
JON C. Year	ASEY (1980-8 Team	GP	w	L	т	GAA
	• • • • •		W 1	L 0	T 0	GAA 4.29
Year	Team	GP			-	
Year 83-84	Team Minnesota	GP 2	1	0	0	4.29
Year 83-84 85-86 87-88 88-89	Team Minnesota Minnesota	GP 2 26	1 11	0 11	0 1	4.29 3.89 3.71 3.06
Year 83-84 85-86 87-88	Team Minnesota Minnesota Minnesota	GP 2 26 14	1 11 1	0 11 7	0 1 4	4.29 3.89 3.71
Year 83-84 85-86 87-88 88-89	Team Minnesota Minnesota Minnesota	GP 2 26 14 55	1 11 1 18	0 11 7 17	0 1 4 12	4.29 3.89 3.71 3.06
Year 83-84 85-86 87-88 88-89 89-90	Team Minnesota Minnesota Minnesota Minnesota	GP 26 14 55 61	1 11 1 18 31	0 11 7 17 22	0 1 4 12 4	4.29 3.89 3.71 3.06 3.22
Year 83-84 85-86 87-88 88-89 89-90 90-91	Team Minnesota Minnesota Minnesota Minnesota Minnesota	GP 2 26 14 55 61 55	1 11 18 31 21	0 11 7 17 22 20	0 1 4 12 4 11	4.29 3.89 3.71 3.06 3.22 2.98
Year 83-84 85-86 87-88 88-89 89-90 90-91 91-92	Team Minnesota Minnesota Minnesota Minnesota Minnesota Minnesota	GP 2 26 14 55 61 55 52	1 11 18 31 21 19	0 11 7 17 22 20 23	0 1 4 12 4 11 5	4.29 3.89 3.71 3.06 3.22 2.98 3.40
Year 83-84 85-86 87-88 88-89 89-90 90-91 91-92 92-93	Team Minnesota Minnesota Minnesota Minnesota Minnesota Minnesota Minnesota	GP 2 26 14 55 61 55 52 60	1 11 18 31 21 19 26	0 11 7 17 22 20 23 26	0 1 4 12 4 11 5 5	4.29 3.89 3.71 3.06 3.22 2.98 3.40 3.33
Year 83-84 85-86 87-88 88-89 89-90 90-91 91-92 92-93 93-94	Team Minnesota Minnesota Minnesota Minnesota Minnesota Minnesota Boston	GP 2 26 14 55 61 55 52 60 57	1 11 18 31 21 19 26 30	0 11 7 17 22 20 23 26 15	0 1 4 12 4 11 5 5 9	4.29 3.89 3.71 3.06 3.22 2.98 3.40 3.33 2.88
Year 83-84 85-86 87-88 88-89 90-91 91-92 92-93 93-94 94-95	Team Minnesota Minnesota Minnesota Minnesota Minnesota Minnesota Boston St. Louis	GP 2 26 14 55 61 55 52 60 57 19	1 11 18 31 21 19 26 30 7	0 11 7 22 20 23 26 15 5	0 1 4 12 4 11 5 5 9 4	4.29 3.89 3.71 3.06 3.22 2.98 3.40 3.33 2.88 2.75
Year 83-84 85-86 87-88 88-89 89-90 90-91 91-92 92-93 93-94 94-95 95-96	Team Minnesota Minnesota Minnesota Minnesota Minnesota Minnesota Boston St. Louis St. Louis	GP 2 26 14 55 61 55 52 60 57 19 9	1 11 18 31 21 19 26 30 7 2	0 11 7 22 20 23 26 15 5 3	0 1 4 12 4 11 5 5 9 4 0	4.29 3.89 3.71 3.06 3.22 2.98 3.40 3.33 2.88 2.75 3.80
Year 83-84 85-86 87-88 88-89 89-90 90-91 91-92 92-93 93-94 94-95 95-96 96-97	Team Minnesota Minnesota Minnesota Minnesota Minnesota Minnesota Boston St. Louis St. Louis St. Louis	GP 2 26 14 55 61 55 52 60 57 19 9 15 425	1 11 18 31 21 19 26 30 7 2 3 7 2 3 170	0 11 7 22 20 23 26 15 5 3 8	0 1 4 12 4 11 5 5 9 4 0 0	4.29 3.89 3.71 3.06 3.22 2.98 3.40 3.33 2.88 2.75 3.80 3.39
Year 83-84 85-86 87-88 88-89 89-90 90-91 91-92 92-93 93-94 94-95 95-96 96-97	Team Minnesota Minnesota Minnesota Minnesota Minnesota Minnesota Boston St. Louis St. Louis St. Louis Totals	GP 2 26 14 55 61 55 52 60 57 19 9 15 425	1 11 18 31 21 19 26 30 7 2 3 7 2 3 170	0 11 7 22 20 23 26 15 5 3 8	0 1 4 12 4 11 5 5 9 4 0 0	4.29 3.89 3.71 3.06 3.22 2.98 3.40 3.33 2.88 2.75 3.80 3.39
Year 83-84 85-86 87-88 88-89 89-90 90-91 91-92 92-93 93-94 94-95 95-96 96-97	Team Minnesota Minnesota Minnesota Minnesota Minnesota Minnesota Boston St. Louis St. Louis St. Louis St. Louis Totals	GP 2 26 14 55 61 55 52 60 57 19 9 15 425 979-	1 11 18 31 21 19 26 30 7 2 3 170 82)	0 11 7 22 20 23 26 15 5 3 8 157	0 1 4 12 4 11 5 5 9 4 0 0 56	4.29 3.89 3.71 3.06 3.22 2.98 3.40 3.33 2.88 2.75 3.80 3.39 3.21
Year 83-84 85-86 87-88 88-89 89-90 90-91 91-92 92-93 93-94 94-95 95-96 96-97 DARRI Year	Team Minnesota Minnesota Minnesota Minnesota Minnesota Minnesota Boston St. Louis St. Louis St. Louis St. Louis Totals	GP 2 26 14 55 52 60 57 19 9 15 425 979- GP	1 11 18 31 21 19 26 30 7 2 3 170 82) W	0 11 7 22 20 23 26 15 5 3 8 157	0 1 4 12 4 11 5 5 9 4 0 0 56	4.29 3.89 3.71 3.06 3.22 2.98 3.40 3.33 2.88 2.75 3.80 3.39 3.21

UND'S ALL-TIME NHL AWARD WINNERS

STANLEY CUP CHAMPIONS

STANLEY CU	JP CHAMPIONS	
1985-86	Craig Ludwig	Montreal Canadiens
1990-91	Jay Caufield	Pittsburgh Penguins
1991-92	Jay Caufield	Pittsburgh Penguins
1995-96	Troy Murray	Colorado Avalanche
1998-99	Ed Belfour	Dallas Stars
1990-99		
	Tony Hrkac	Dallas Stars
	Craig Ludwig	Dallas Stars
1999-00	Brad Bombardir	New Jersey Devils
2005-06	Mike Commodore	Carolina Hurricanes
VEZINA TRO		
	nding Goalie)	
1990-91	Ed Belfour	Chicago Blackhawks
1992-93	Ed Belfour	Chicago Blackhawks
	JENNINGS TROPHY	
(Fewest Goal		
	Ed Belfour	Chicago Blackhawks
1994-95	Ed Belfour	Chicago Blackhawks
1998-99	Ed Belfour	Dallas Stars
	ER CROZIER SAVING G	RACE AWARD
(Best Save Pc		
1999-00	Ed Belfour	Dallas Stars
	MORIAL TROPHY	
(Rookie of th	-	
1990-91	Ed Belfour	Chicago Blackhawks
(Best Defensi	,	
1985-86	Troy Murray	Chicago Blackhawks
	RSON TROPHY	
	ce, Sportsmanship & Dec	dication)
2007-08		
2007-08	Jason Diake	Toronto Maple Leafs
	AR TEAM SELECTIONS	
(1st team/2n		
	Ed Belfour (1st)	Chicago Blachhawks
1992-93		Chicago Blackhawks
1994-95	Ed Belfour (2nd)	Chicago Blackhawks
2008-09	Zach Parise (2nd)	New Jersey Devils
	TEAM SELECTIONS	
1989-90	Geoff Smith	Edmonton Oilers
1990-91	Ed Belfour	Chicago Blackhawks
2007-08	Jonathan Toews	Chicago Blackhawks

TOP NHL CAREERS BY FORMER SIOUX



Jon Casey

POINTS

1.	Dave Christian (1979-94)	773
2.	James Patrick (1983-04)	639
3.	Troy Murray (1982-96)	584
4.	Dennis Hextall (1968-80)	503
5.	Doug Smail (1980-93)	459
6.	Jason Blake (1998-present)	401
	• • •	371
7.	Tony Hrkac (1987-03)	371 369
7. 8. 9.	Tony Hrkac (1987-03) Greg Johnson (1993-05)	371 369 275

GOALS

1.	Dave Christian (1979-94) 340
2.	Troy Murray (1982-96) 230
3.	Doug Smail (1980-93) 210
4.	Jason Blake (1998-present) 174
5.	Dennis Hextall (1968-80) 153
6.	James Patrick (1983-04) 149
7.	Greg Johnson (1993-05) 145
8.	Tony Hrkac (1987-03) 132
9.	Zach Parise (2005-present) 122
10.	John Marks (1972-82) 112

ASSISTS

1.	James Patrick (1983-04) 490
2.	Dave Christian (1979-94) 433
3.	Troy Murray (1982-96) 354
4.	Dennis Hextall (1968-80) 350
5.	Doug Smail (1980-93) 249
6.	Tony Hrkac (1987-03) 239
7.	Jason Blake (1998-present) 227
8.	Greg Johnson (1993-05) 224
9.	Craig Ludwig (1982-99) 184
10.	Dave Tippett (1983-94) 169
PE	NALTY MINUTES
1.	Craig Ludwig (1982-99) 1,437

10.	Mike Commodore (2000-present) 53	9
9.	Doug Smail (1980-93) 60)2
8.	Rick Zombo (1984-96) 72	28
7.	Garry Valk (1990-03) 74	ł7
	James Patrick (1983-04) 75	59
5.	Jay Caufield (1986-93) 75	59
4.	Troy Murray (1982-96) 87	7 5
3.	Murray Baron (1989-04) 1,30)9
2.	Dennis Hextall (1968-80) 1,39	98
••	Cruig Luarrig (1962 99)	••

GAMES PLAYED, GOALIE

1.	Ed Belfour (1988-07)	963
2.	Jon Casey (1983-97)	170

3.

GOALIE WINS

- 1. Ed Belfour (1988-07)..... 484 2. Jon Casey (1983-97)..... 170
- 3. Darren Jensen (1984-86)..... 15

GOALS AGAINST AVERAGE

- 1. Ed Belfour (1988-07)..... 2.50
- 2. Jon Casey (1983-97)..... 3.21
- 3. Darren Jensen (1984-86)...... 15

SHUTOUTS

- 2. Jon Casey (1983-97)..... 16
- 3. Darren Jensen (1984-86)...... 2


GAMES PLAYED

- 1. James Patrick (1983-04) 1,280
- 2. Craig Ludwig (1982-99)..... 1,256
- 3. Dave Christian (1979-94) 1,009
- 4. Murray Baron (1989-04) 988
- 5. Troy Murray (1982-96) 914
- Doug Smail (1980-93) 845 6. 7. Greg Johnson (1993-05)...... 785
- 8. Garry Valk (1990-03) 777


SEASONS

1.	James Patrick (1983-04)	
2.	Craig Ludwig (1982-99)	17
	Ed Belfour (1988-07)	18
4.	Murray Baron (1989-04)	15
	Troy Murray (1982-96)	15
	Dave Christian (1979-94)	15
7.	Tony Hrkac (1987-03)	13
	Dennis Hextall (1968-80)	13
	Doug Smail (1980-93)	13
	Garry Valk (1990-03)	13

Active players in **bold**







Ed Belfour

ALL-TIME NHL RANKS (Top 100)			
WIN	c		
Rk.	-		
3.			
80.	Jon Casey 170		
~ ~ ~			
GAN Rk.	IES PLAYED, GOALIES Player GP		
4.			
	, 		
	TOUTS		
кк. 9.	Player GP Ed Belfour76		
9.	Ed Bellour		
SAV	ES		
Rk.	Player GP		
4.	Ed Belfour 21,003		
GAN	NES PLAYED		
	Player GP		
	James Patrick1,280		
	Craig Ludwig1,256		
GAN	IES PLAYED, DEFENSEMEN		
	Plaver GP		
17.			
	Craig Ludwig		
88.	Murray Baron		
	NTS, DEFENSEMEN		
Rk. 28.	Player GP James Patrick		
28.	James Patrick		
GOA	LS, DEFENSEMEN		
	Player GP		
34.	James Patrick149		
ASSISTS, DEFENSEMEN			
	Player GP		
27.	James Patrick		



TOP NHL SEASONS BY FORMER SIOUX

POINTS

- 1. Troy Murray (Chicago, '85-86)...... 99
- 2. Zach Parise (New Jersey, '08-09)...... 94

GOALS

- 1. Zach Parise (New Jersey, '08-09)...... 45 Troy Murray (Chicago, '85-86)....... 45
- 3. Dave Christian (Washington, '85-86) 41

ASSISTS

1.	Dennis Hextall (Minnesota, '73-74) 6	2

PENALTY MINUTES

- 1. Jay Caufield (Pittsburgh, 1988-89) 285
- 2. Dennis Hextall (California, 1970-71) 217
- 3. Alan Hangsleben (Washington, '80-81).... 198
- 4. Dennis Hextall (Detroit, '77-78) 195
- 5. Murray Baron (St. Louis, '95-96) 190
- 6. Jay Caufield (Pittsburgh, '91-92)...... 175

GOALIE WINS

- 1. Ed Belfour (Chicago, '90-91).....*43
- 2. Ed Belfour (Chicago, '92-93)...... 41

- 8. Ed Belfour (Toronto, '03-04) 34
- 9. Ed Belfour (Dallas, '99-00) 32
- 10. Jon Casey (Minnesota, '89-90)...... 31



Former Sioux greats Dixon Ward (left) and Doug Smail, two of UND's longest-tenured NHL players, drop the ceremonial first puck prior to a game against Denver on Jan. 23, 2009. Ward and Smail combined to play in 1,382 games in the NHL.

GOALS AGAINST AVERAGE

1.	Ed Belfour (Dallas, '97-98) *1.88
2.	Ed Belfour (Dallas, '98-99) 1.99
3.	Ed Belfour (Dallas, '99-00) 2.10
4.	Ed Belfour (Toronto, '03-04) 2.13
5.	Ed Belfour (Toronto, '02-03) 2.26
6.	Ed Belfour (Chicago, '94-95) 2.28
7.	Ed Belfour (Dallas, '00-01) 2.34
8.	Ed Belfour (Chicago, '90-91) *2.47

- 9. Ed Belfour (Chicago, '92-93)...... 2.59
- 10. Ed Belfour (Dallas, '01-02) 2.65

SHUTOUTS

1.	Ed Belfour (Toronto, '03-04)	10
2.	Ed Belfour (Dallas, '97-98)	9
3.	Ed Belfour (Dallas, '00-01)	8
4.	Ed Belfour (Toronto, '02-03)	7
	Ed Belfour (Chicago, '93-94)	*7
	Ed Belfour (Chicago, '92-93)	*7
7.	Ed Belfour (Dallas, '98-99)	5
	Ed Belfour (Chicago, '94-95)	*5
	Ed Belfour (Chicago, '91-92)	*5
10.	Ed Belfour (Dallas, '99-00)	4
	Jon Casey (Boston, '93-94)	4
	Ed Belfour (Chicago, '90-91)	4

Active players in **bold;** *Indicates led NHL

FORMER SIOUX IN THE MINOR LEAGUES & EUROPE IN 2008-09

AMERICAN HOCKEY LEAGUE (AHL) Robbie Bina, Springfield Falcons (EDM) 37 GP, 1-7--8, 30 PIM

Brandon Bochenski, Norfolk Admirals (TB) 69 GP, 27-26--53, 48 PIM

Taylor Chorney, Springfield Falcons (EDM) 68 GP, 5-16--21, 22 PIM

Ryan Duncan, Bridgeport Sound Tigers (NYI) 2 GP, 0-0--0, 4 PIM

Joe Finley, Hershey Bears (WSH) 1 GP, 0-0--0, 7 PIM

Karl Goehring, Manitoba/San Antonio 32 GP, 19-10-2, 2.60, .905

Rylan Kaip, Chicago Wolves (ATL) 42 GP, 1-2--3, 17 PIM

Matt Jones, San Antonio Rampage (PHO) 58 GP, 2-4--6, 40 PIM

Andrew Kozek, Chicago Wolves (ATL) 5 GP, 2-0--2, 2 PIM

Brian Lee, Binghamton Senators (OTT) 27 GP, 2-10--12, 41 PIM

Bryan Lundbohm, Houston Aeros (MIN) 50 GP, 5-7--12, 19 PIM

Chris Porter, Peoria Rivermen (STL) 74 GP, 7-16--23, 72 PIM

Andy Schneider, Toronto Marlies (TOR) 32 GP, 0-5--5, 42 PIM

Matt Smaby, Norfolk Admirals (TB) 43 GP, 0-4-4, 50 PIM

CENTRAL HOCKEY LEAGUE (CHL) Aaron Schneekloth, Colorado Eagles 64 GP, 18-37--55, 82 PIM

EAST COAST HOCKEY LEAGUE (ECHL) Robbie Bina, Stockton Thunder 28 GP, 1-7--8, 26 PIM

Erik Fabian, Alaska Aces 44 GP, 10-14--24, 29 PIM

Jean-Philippe Lamoureux, Alaska Aces 52 GP, 33-16-2, 2.29, .923

Kyle Radke, Idaho Steelheads 54 GP, 1-4--5, 155 PIM BRITISH ELITE ICE HOCKEY LEAGUE (EIHL) Adam Calder, Coventry Blaze Stats not available

Mike Prpich, Cardiff Devils Stats not available

AUSTRIA Jordan Parise, Salzburg EC 47 GP, Stats not available

CZECH HOCKEY LEAGUE Rastislav Spirko, Pardubice HC 2 GP, 1-1--2, 0 PIM

DEUTSCHE EISHOCKEY LEAGUE (GERMANY) Andy Schneider, Mannheim Eagles 7 GP, 0-1--1, 10 PIM

Bill Trew, Straubing Tigers 52 GP, 27-23--50, 24 PIM

Jason Ulmer, Wolfsbury Grizzly Adams 50 GP, 17-47--64, 54 PIM

FINLAND Colby Genoway, Ilves Tampere 11 GP, 7-7--14, 8 PIM

GERMANY (2. BUNDESLIGA) Brad Williamson, Ravensburg Tower Stars 36 GP, 3-12-15, 42 PIM

KONTINENTAL HOCKEY LEAGUE

Jeff Ulmer, Minsk Dynamo 13 GP, 2-1--3, 8 PIM SWEDISH ELITE LEAGUE

Lee Goren, Farjestads BK Karlstad 37 GP, 18-13--31, 129 PIM Won Swedish Elite League championship

Jeff Ulmer, Modo Hockey Ornskoldsvik 27 GP, 8-7--15, 45 PIM


SWEDEN 1ST DIVISION Colby Genoway, Mora IK 30 GP, 13-17--30, 61 PIM

SWITZERLAND NATIONAL LEAGUE A Lee Goren, Zug 9 GP, 5-6--11, 10 PIM

Brady Murray, Lugano 36 GP, 26-15--41, 26 PIM

Travis Roche, Bern 49 GP, 16-32--48, 120 PIM

Jeff Ulmer, Fribourg-Gotteron 12 GP, 1-3--4, 2 PIM



Former Sioux players Brad Williamson (left) and Aaron Schneekloth pose after winning the 2006-07 President's Cup as members of the Colorado Eagles of the Central Hockey League. (Photo courtesy of Rimrock Photography and the Colorado Eagles)



NHL DRAFT PICKS

	Ŋ	Y	4	R
L	L	74	7	N
6	L		Н	R

Year	Picks	Year	Picks
1963		1987	
1964	0	1988	б
1965	0	1989	5
1966	0	1990	
1967	0	1991	б
1968		1992	2
1969	2	1993	
1970		1994	2
1971		1995	0
1972		1996	0
1973		1997	
1974	0	1998	0
1975		1999	
1976	0	2000	
1977		2001	
1978	2	2002	
1979		2003	5
1980	б	2004	2
1981	б	2005	7
1982	7	2006	
1983	5	2007	6
1984	9	2008	5
1985	2	2009	2
1986	6	Total	

Player	Team	Rd	Overall
1963 Roger Bamburak	Boston Bruins	3rd	14th
1968 John Marks	Chicago Blackhawks	1st	9th
1969 Mike Baumgartner Dave Hudson	Chicago Blackhawks Chicago Blackhawks	5th 6th	60th 71st
1970 Rick Wilson Murray Wing Al Henry	Montreal Canadiens Boston Bruins California Golden Seals	5th 6th 8th	66th 83rd 100th
1971 Jim Cahoon Earl Anderson Dave Murphy	Montreal Canadiens Detroit Red Wings Pittsburgh Penguins	3rd 5th 5th	31st 58th 60th
1972 Dennis Johnson	Detroit Red Wings	5th	74th
1973 Alan Hangsleben Bob Law Ken Gibb Rick Clubbe	Montreal Canadiens Atlanta Flames Detroit Red Wings Chicago Blackhawks	4th 8th 10th 10th	56th 117th 154th 156th
1974 Darryl Drader Peter Waselovich	Boston Bruins Boston Bruins	8th 10th	143rd 175th
1975 Tom Goddard	Los Angeles Kings	11th	186th
1977 Bill Himmelright	Montreal Canadiens	6th	108th

1978			
Mark Taylor	Philadelphia Flyers	6th	100th
Mark Berge	Philadelphia Flyers	11th	182nd
Mantberge	i maacipma i iyeis		102114
1979			
Dave Christian	Winnipeg Jets	2nd	40th
Kevin Maxwell	Minnesota North Stars	3rd	63rd
Marc Chorney	Pittsburgh Penguins	6th	115th
Marc Chomey	Fittsburgh Fenguins	ouri	115th
1090			
1980 Miskov Valson	Lievette vel M/h e leve	ام ہو	CO+h
Mickey Volcan	Hartford Whalers	3rd	50th
Troy Murray	Chicago Blackhawks	3rd	57th
Craig Ludwig	Montreal Canadiens	3rd	61st
Mark Huglen	Minnesota North Stars	4th	79th
Darren Jensen	Hartford Whalers	5th	92nd
Ed Christian	Winnipeg Jets	9th	170th
1981			
James Patrick	New York Rangers	1st	9th
Dave Donnelly	Minnesota North Stars	2nd	27th
Jim Archibald	Minnesota North Stars	7th	139th
Rick Zombo	Detroit Red Wings	8th	149th
Dan Brennan	Los Angeles Kings	8th	165th
Gord Sherven	Edmonton Oilers	10th	197th
dord bilerven	Editionton oners	Totti	197 (11
Player	Team	Rd	Overall
1982	lean	na	Overall
Scott Sandelin	Montreal Canadiens	2nd	40th
Chris Jensen		4th	78th
Tim Mishler	New York Rangers	5th	96th
	Winnipeg Jets		
Jay Ness	Chicago Blackhawks	7th	133rd
Mickey Krampotich	Hartford Whalers	8th	151st
Brian Williams	Montreal Canadiens	9th	187th
Tim Loven	Toronto Maple Leafs	11th	213th
1983			
Brad Berry	Winnipeg Jets	2nd	29th
Malcolm Parks	Minnesota North Stars	2nd	36th
Perry Berezan	Calgary Flames	3rd	55th
Bill Claviter	Calgary Flames	4th	77th
Tarek Howard	Chicago Blackhawks	4th	79th
1984			
Tony Hrkac	St. Louis Blues	2nd	32nd
Todd Norman	Edmonton Oilers	3rd	63rd
Lee Brodeur	Montreal Canadiens	4th	65th
Bob Joyce	Boston Bruins	4th	82nd
Greg Strome	Los Angeles Kings	6th	108th
Kevin Melrose	Calgary Flames	7th	138th
Rick Forst	Winnipeg Jets	10th	197th
Jim Steen		11th	
Scott Brower	Pittsburgh Penguins	12th	210th 243rd
Scott Brower	New York Rangers	1201	2 4 510
1005			
1985		0.1	152
Ross Johnson	Minnesota North Stars	8th	153rd
Scott Brickey	St. Louis Blues	8th	159th
1000			
1986			
George Pelawa	Calgary Flames	1st	16th
Brent Bobyck	Montreal Canadiens	4th	78th
Lee Davidson	Washington Capitals	8th	166th
Murray Baron	Philadelphia Flyers	8th	167th
Russ Parent	New York Rangers	11th	219th
lan Kidd	Detroit Red Wings	Suppl	emental
	-		



ф

NHL DRAFT PICKS

1987				James Massen	New Jersey Devils
Geoff Smith	Edmonton Oilers	3rd	63rd	Brandon Bochenski	Ottawa Senators
Garry Valk	Vancouver Canucks	6th	108th		
Mike McCormick	Chicago Blackhawks	6th	113th	2002	
David Marvin	St. Louis Blues	10th	201st	Matt Greene	Edmonton Oilers
Neil Eisenhut	Vancouver Canucks	12th	233rd	Matt Jones	Phoenix Coyotes
Steve Johnson*	Vancouver Canucks		emental		
Mike LeMoine*	Detroit Red Wings		emental	2003	
Grant Paranica*	Los Angeles Kings	Supple	emental	Zach Parise	New Jersey Devils
1988				Matt Smaby	Tampa Bay Lightning Los Angeles Kings
Russ Romaniuk	Winnipeg Jets	2nd	31st	Brady Murray Rylan Kaip	Atlanta Thrashers
Wade Bartley	Washington Capitals	2nd 2nd	41st	Chris Porter	Chicago Blackhawks
Dane Jackson	Vancouver Canucks	3rd	44th	children	chicago blackhawks
Chad Johnson	New Jersey Devils	6th	117th	2004	
Dixon Ward	Vancouver Canucks	7th	128th	Drew Stafford	Buffalo Sabres
Greg Geldart	Vancouver Canucks	8th	149th	Travis Zajac	New Jersey Devils
1989				2005	
Jason Herter	Vancouver Canucks	1st	8th	Brian Lee	Ottawa Senators
Greg Johnson	Philadelphia Flyers	2nd	33rd	T.J. Oshie	St. Louis Blues
Jace Reed	New York Islanders New York Islanders	5th 7th	86th 128th	Joe Finley Taylor Chorney	Washington Capitals Edmonton Oilers
Jon Larson Justin Duberman	Montreal Canadiens	11th	230th	Taylor Chorney Andrew Kozek	Atlanta Thrashers
Justin Duberman	Montreal Canadiens	1101	25001	Chris VandeVelde	Edmonton Oilers
1990				Matt Watkins	Dallas Stars
Chris Gotziaman	New Jersey Devils	2nd	29th		
Brad Bombardir	New Jersey Devils	3rd	56th	2006	
Brad Pascall	Buffalo Sabres	5th	103rd	Jonathan Toews	Chicago Blackhawks
Shane McFarland*	Buffalo Sabres	Supple	emental	Michael Forney	Atlanta Thrashers
				Derrick LaPoint	Florida Panthers
1991			4 - 41		
Scott Kirton	Chicago Blackhawks	7th	154th	2007	Novy Vork Jalon dore
Dean Grillo Jeff Lembke	San Jose Sharks Pittsburgh Penguins	8th 9th	155th 192nd	Jason Gregoire Matt Frattin	New York Islanders Toronto Maple Leafs
Kevin Rappana	St. Louis Blues	11th	241st	Brad Malone	Colorado Avalanche
Marty Schriner	New York Islanders	12th	246th	Brett Bruneteau	Washington Capitals
Jeff McLean*	San Jose Sharks		emental	Ben Blood	Ottawa Senators
				Brad Eidsness	Buffalo Sabres
1992					
Paxton Schulte	Quebec Nordiques	6th	124th	2008	
Nick Naumenko	St. Louis Blues	8th	182nd	David Toews	New York Islanders
				Corey Fienhage	Buffalo Sabres
1993	T , M (101	Brett Hextall	Phoenix Coyotes
Landon Wilson	Toronto Maple Leafs Ottawa Senators	1st 9th	19th 209th	Andrew MacWilliam Joe Gleason	Toronto Maple Leafs Chicago Blackhawks
Toby Kvalevog Mark Pivetz	Quebec Nordiques	9th 10th	209th 257th	Joe Gleason	
Markinetz	Quebec Norulques	Totti	25711	2009	
1994				Corban Knight	Florida Panthers
Ryan Johnson	Philadelphia Flyers	2nd	36th	Michael Cichy	Montreal Canadiens
Colin Forbes	Philadelphia Flyers	7th	166th	Listing includes player	s drafted prior to attending UND
1997		. .	201		HTING SIOUX FIRST ROUNDERS
Brad DeFauw Lee Goren	Carolina Hurricanes Boston Bruins	2nd 3rd	28th 63rd	Year Player 1968 John Marks	Team Chicago Blackhawks
Lee Goren	DOSTON DIVINS	510	0510	1981 James Patric	5
1999				1986 George Pela	3,
Mike Commodore	New Jersey Devils	2nd	42nd	1989 Jason Herte	
				1993 Landon Wils 2000 David Hale	on Toronto Maple Leafs New Jersey Devils
2000				2003 Zach Parise	New Jersey Devils
David Hale	New Jersey Devils	1st	22nd	2004 Drew Staffor	rd Buffalo Sabres
Ryan Bayda	Carolina Hurricanes	3rd	80th	2004 Travis Zajac	New Jersey Devils
Derrick Byfuglien	Ottawa Senators	4th	122nd	2005 Brian Lee 2005 T.J. Oshie	Ottawa Senators St. Louis Blues
				2005 Joe Finley	Washington Capitals
2001 Andre Cohnoider		F +1-	1564	2006 Jonathan To	÷ .
Andy Schneider	Pittsburgh Penguins	5th	156th		

4th 105th 4th 108th 4th 120th 5th 139th 3rd 3rd 6th 159th 188th 7th 7th 192nd 5th 135th 7th 199th Pick 9th 9th 16th 8th

6th

7th

2nd

3rd

1st 2nd

5th

9th

9th

1st

1st

1st

1st

1st 2nd

2nd

4th

5th

1st 3rd

4th

3rd

4th

194th

223rd

44th

80th

17th

41st

152nd

269th

282nd

13th

20th

9th

24th 27th

36th

53rd

97th

160th

3rd

80th

116th

76th

99th

66th

81st

19th 22nd 17th 13th 20th 9th 24th 27th 3rd The 2009-10 season marks the sixth year for UND's National Alumni Hockey Committee – created for the purpose of building and maintaining the strong tradition of excellence in the Fighting Sioux hockey program.

The committee was established within the University of North Dakota Foundation to improve the communication, involvement and support of former Fighting Sioux hockey players and friends.

The intention of the National Alumni Hockey Committee is to develop a system of networking with as many letterwinners as possible that will encourage former UND teammates and fellow letterwinners to become more involved with UND hockey and to participate in alumni events.

The group also intends to set up a series of UND "Alumni Ambassadors" to assist with the networking program, and to arrange hockey letterwinner events around the country and team reunions during Hockey Hall of Fame weekend.



The committee was formed by Jeff Bowen, former development officer for the UND Foundation. Bowen played on UND's 1987 national championship team and later was an assistant coach for the 2000 NCAA national championship UND Fighting Sioux hockey team.

Jeff Bowen

An executive committee and series of sub-committees will complete the actual work of the committee.

The chairman of the UND National Alumni Hockey Committee is Erwin W. Martens, a winger for the Sioux on their 1980 national championship team. Martens, a native of Cartwright, Manitoba, was an alternate captain on that team. He received degrees from UND in 1983 and 1985. A resident of Sudbury, Mass., he currently is the Chief Risk Officer for TIAA-Cref, one of the largest financial service providers in the world.



Chairman Erwin Martens

Co-chairs of the committee are Jeff Bowen, Paul Chadwick and Tarek Howard.

Also on the executive committee are UND head coach Dave Hakstol, associate head coach Cary Eades and assistant coach Dane Jackson.

In addition to the executive committee, individual sub-committees have been suggested. Possibilities include local sub-committees in Grand Forks and other areas of the country with a strong Sioux hockey following and an at-large sub-committee.

The role of the sub-committees would be to plan get-togethers in local areas and provide input and feedback to the executive committee. Mission and vision

Martens said, "Our mission is to improve the communication, involvement and support of the former Fighting Sioux hockey players and friends."

Bowen added, "It is our vision that the UND National Alumni Hockey Committee be recognized as one of the best in the country." Bowen said several factors will allow this to happen:

- The rich tradition and history of the Fighting Sioux hockey program.
- The reputation and recognition of the program both nationally and internationally.
- The loyal following and strong tradition of the program that will provide a solid foundation for future success.
- The program's solid and well-respected coaching staff, an excellent facility and the continued recruitment of quality players.

Many activities are being planned by the National Alumni Hockey Committee, to include:

- Meeting at Hockey Hall of Fame weekends each fall for an update on the UND Fighting Sioux Hockey team and to discuss ideas for the future.
- Arranging hockey letterwinner events around the country, such as pre-game socials and golf events.
- Setting up a system whereby a UND "Alumni Ambassador" can assist hockey letterwinners and current players with career opportunities and networking.
- Assisting the UND Alumni Association with team reunions, as well as the Hall of Fame nomination and induction process.

Other plans of the UND National Alumni Hockey Committee include listing information about activities of the committee on the UND alumni website, with links to the athletic department website, and setting up an e-mail list of letterwinners and possibly even a place to post resumes.

CONTACT INFORMATION

To get more information, get involved with the UND National Alumni Hockey Committee, and to begin receiving e-mail communication from Sioux coaches Dave Hakstol, Cary Eades and Dane Jackson, please contact:

Dave Hakstol 701-777-3118 (w) davehakstol@mail.und.nodak.edu or Jeff Bowen 701-330-1280 (c) jeff.bowen@bankforward.com




Head Coach Dave Hakstol



UND ATHLETICS HALL OF FAME

FORMER SIOUX GREAT AND NHL VETERAN DIXON WARD INDUCTED INTO UND ATHLETICS HALL OF FAME



ormer forward Dixon Ward, the only player in the storied history of Fighting Sioux hockey with 100 goals and 100 assists, was one of four inductees into UND's Letterwinners Athletics Hall of Fame in 2009.



Hall of Famer


Dixon Ward

Ward and the entire Class of 2009 was inducted into the UND Hall of Fame on Oct. 31 at the 35th annual induction ceremonies.


A native of Leduc, Alberta, Ward graduated as the program's all-time leader in career games played (since broken) and amassed 110 goals

and 109 assists for 219 points in 163 career games.

When he graduated following the 1991-92 season, only one other player in school history had scored more career goals and only one other had scored more career points.



Dixon Ward



Dixon Ward

Despite having graduated nearly two decades ago, Ward remains ranked second all-time at UND in goals and power-play goals (40) and is ranked fourth in points.

Ward was named to the All-Western Collegiate Hockey Association second team as a junior and senior and was a three-time member of the All-WCHA Academic team.

A seventh-round draft pick (128th overall) of the Vancouver Canucks in 1989, Ward went on to enjoy a 10-year National Hockey League career with Vancouver, Los Angeles, Toronto, Buffalo, Boston and the New York Rangers, reaching the Stanley Cup Finals in 1999 with Buffalo.

Ward retired from the NHL having scored 224 points (95 goals, 129 assists) in 537 career games. His best individual season came during his rookie year of 1992-93, when he scored 22 goals and 30 assists in 70 games for Vancouver.

Other members of the UND Letterwinners Athletics Hall of Fame Class of 2009 include Shannon Burnell (Football, 1990-93), Mikki Cochrane (Softball, 1993-95), Janine Etchepare (Swimming, 1988-91) and the 1993 Sioux football team.

Longtime boosters Pete and Eunice Kuhn received the Honorary Letterwinners Award.

TONY COUTURE RECEIVES TOM CLIFFORD AWARD

Little Falls (Minn.) High School boys hockey coach Tony Couture received the prestigious Tom Clifford Award and the 35th annual UND Letterwinners Athletics Hall of Fame cermony in Grand Forks on Oct. 31, 2009.

The Tom Clifford Award was established to honor former UND President Thomas J. Clifford and his long-time support of UND athletics. The award recognizes UND alumni who serve as athletic coaches at the high school or college level and have been notably successful in their sport the year preceding the award.

Couture recently completed his 16th year as head coach at Little Falls and in 2008-09 he led the Flyers to a 30-1 record and a thirdplace finish at the state tournament.

Couture has guided the program to the state tournament in each of the last five seasons and a 102-15-2 record over the last four.

Couture, a goalie at UND from 1988-91, lettered in each of his three seasons and appeared in 59 career games.

Originally from International Falls, Minn., Couture went 34-16-3 at UND and his lifetime winning percentage of .670 ranks seventh alltime in Sioux hockey history.



Tony Couture

UND ATHLETICS HALL OF FAME

MEN'S HOCKEY INDUCTEES

Chronological

The University of North Dakota instituted an athletics Hall of Fame in 1975, with eight individuals being inducted that year, including former hockey and golf standout Bill Reichart.

Following is a list of UND athletic Hall of Famers who played, coached or who were associated with the Fighting Sioux men's hockey program, with an alphabetical listing of men's hockey Hall of Famers on the following page:

1975 Inductee

F. William Reichart(H	H; Go	o 1954-57)
-----------------------	-------	------------

1976 Inductees

John M. Noah	(H 1947-51)
Albert C. Purpur	(Fields & Hockey Rink Supervisor 1936-75)
William R. Steenson	(H 1956-59)

1977 Inductees

Kenneth J. Johannson	(H 1950-53)
Calvin C. Marvin	(H 1947-50)
Reginald P. Morelli	(H 1957-60)
Clifford J. (Fido) Purpur	(H co 1949-56)

Fall 1978 Inductee

Ben A. Cherski(H 1951	-55)
-----------------------	------

Fall 1980 Inductees

Gordon G. (Ginny) Christian	(H 1947-50)
Donald F. Ross	(H 1962-64)

Fall 1981 Inductees

Raymond A. Bostrom	(FB 1942; 1946-47; H 1946-47)
Milton E. "Prince" Johnson	(H 1947-50)
Russell L. "Buzz" Johnson	(H 1947-50)
Dr. Robert H. May	(H 1949-51; H co 1957-59)
C. James Medved	(H 1947-50)

Spring 1982 Inductee

Fall 1982 Inductee

Daniel D. McKinnon(H 1947-50)
Fall 1983 Inductee Bartley W. Larson
1985 Inductee John G. Marks(H 1967-70)
1986 Inductee Bob Munro(H 1966-69)
1987 Inductee Ralph Engelstad(H 1948-50) John "Gino" Gasparini(H 1964-68; H co 1978-94) Dennis Hextall(H 1963-66)
1988 Inductee Mike "Lefty" Curran(H 1965-68)

1989 Inductee

Kenneth R. Purpur(H 1952-54))
------------------------------	---

Fall 1993 Inductees

Bill Selman	(H 1961-63; H co 1966-68)
Mark Taylor	(H 1976-80)
,	

1995 Inductee

Doug Smail(H 1977-80))
-----------------------	---

1996 Inductee

Terry Abram(H	1967-69)

Summer 1997 Inductees (Hockey's 50th Anniversary) Phil Sykes......(H 1978-82) Rick Wilson(H 1969-72)

Al McLean	(H 1961-63)
Guy LaFrance	(H 1957-60)

Fall 1998 Inductee

Marc Chorney(H 19	77-81)
-------------------	--------

Fall 2001 Inductee

Paul Chadwick(H	l 1977-81)
-----------------	------------

Fall 2002 Inductees

Jim Archibald	(H 1982-85)
1947-48 Men's Hockey Team	
1958-59 Men's Hockey Team	

November 2003 Inductees

Troy Murray(H 1980	-82)
1962-63 Men's Hockey Team	

November 2004 Inductees

David Christian	(H 1977-79)
Darren Jensen	(H 1979-82)
1979-80 Men's Hockey Team	

October 2005 Inductees

Bob Joyce(H	1984-87)
1986-87 Men's Hockey Team	

October 2006 Inductees

Alan Hangsleben	(H 1971-74)
Tony Hrkac	(H 1984-85, 1986-87)
1981-82 Men's Hockey Team	

2008 Inductee

Craig Ludwig(H	1979-82)
----------------	----------

2009 Inductee

Dixon Ward(H	1988-92)
--------------	----------

UND ATHLETICS HALL OF FAME

MEN'S HOCKEY INDUCTEES

Alphabetical-by-decade

(Year inducted in parentheses)

1930s

William E. (Dutch) Leidholdt ('82)(FB 1932, 34, 36; H 1932-33; Tr 1935-37) Albert C. Purpur ('76)...... (Fields & Hockey Rink Supervisor 1936-75)

1940s

1947-48 Men's Hockey Team	('02)

Raymond A. Bostrom ('81)	(FB 1942; 1946-47; H 1946-47)
Gordon G. (Ginny) Christian ('80)	(H 1947-50)
Ralph Engelstad ('87)	(H 1948-50)
Milton E. "Prince" Johnson ('81)	(H 1947-50)
Russell L. "Buzz" Johnson ('81)	(H 1947-50)
Calvin C. Marvin ('77)	(H 1947-50)
Daniel D. McKinnon ('82)	(H 1947-50)
C. James Medved ('81)	(H 1947-50)
John M. Noah ('76)	(H 1947-51)

1950s

1958-59 Men's Hockey Team ('02)	
Ben A. Cherski ('78)	(H 1951-55)
Kenneth J. Johannson ('77)	(H 1950-53)
Guy LaFrance ('97)	(H 1957-60)
Dr. Robert H. May ('81)	(H 1949-51; H co 1957-59)
Reginald P. Morelli ('77)	(H 1957-60)
Clifford J. (Fido) Purpur ('77)	(H coach 1949-56)
Kenneth R. Purpur ('89)	(H 1952-54)
F. William Reichart ('75)	(H; Go 1954-57)
William R. Steenson ('76)	(H 1956-59)

1960s

1962-63 Men's Hockey Team ('03)

Terry Abram ('96)	(H 1967-69)
Mike "Lefty" Curran ('88)	
Dennis Hextall ('87)	(H 1963-66)
Bartley W. Larson ('83)	(H 1958-61; Base 1959-61)
John G. Marks ('85)	(H 1967-70)
Al McLean ('97)	(H 1961-63)
Bob Munro ('86)	(H 1966-69)
Donald F. Ross ('80)	(H 1962-64)
Bill Selman ('93)	(H 1961-63; H co 1966-68)

1970s


Paul Chadwick ('01)	(H 1977-81)
Marc Chorney ('98)	(H 1977-81)
David Christian ('04)	(H 1977-79)
Alan Hangsleben ('06)	(H 1971-74)
Doug Smail ('95)	(H 1977-80)
Mark Taylor ('93)	(H 1976-80)
Rick Wilson ('97)	(H 1969-72)

1980s

1979-80 Men's Hockey Team ('04)	
1986-87 Men's Hockey Team ('05)	
1981-82 Men's Hockey Team ('06)	
Jim Archibald ('02)	(H 1982-85)
John "Gino" Gasparini ('87)	(H 1964-68; H co 1978-94)
Tony Hrkac	(H 1984-85, 1986-87)
Darren Jensen ('04)	(H 1979-82)
Bob Joyce ('05)	(H 1984-87)
Craig Ludwig ('08)	(H 1979-82)
Troy Murray ('03)	(H 1980-82)
Phil Sykes ('97)	(H 1978-82)

1990s

Dixon Ward ('09).....(H 1988-92)



Bill "Dutch" Leidholt starred on both the Sioux football and hockey teams in 1932-33.



Dennis Hextall, a member of UND's "Century Club" of 100-point scorers, enjoyed a 12-year career in the National Hockey League.



THE 2009 PARTICIPANTS



North Dakota

Fighting Sioux



Bemidji State Beavers

lii State

Miami RedHawks



Ohio State Buckeyes



THE 2009 PAIRINGS

Friday, Nov. 27	
Bemidji State vs. Miami	4:07 p.m.
Ohio State at North Dakota	
Saturday, Nov. 28	
Bemidji State vs. Ohio State	4:07 p.m.
Miami at North Dakota	

The 2009 Subway Holiday Classic boasts what is undoubtedly the most competitve four-team field in the young history of the tournament.

A pair of 2009 NCAA Frozen Four participants -- national runner-up Miami and national semifinalist Bemidji State -- join 2009 NCAA tournament qualifer Ohio State as the three visiting teams to this year's event.

Miami and Ohio State are both first-time participants in the Subway Holiday Classic, while Bemidji State returns for its second appearance. The Beavers took part in the inaugural Classic in 2002-03, falling 4-3 in the championship game to the host Sioux.

The 2009 season marks the first time the event will use a "Classic" format, with each of the four matchups pre-determined. The first two years of the event used a "tournament" format, with the host Sioux winning the championship both years.

In each of the last five seasons, UND hosted a non-conference opponent for a two-game series during the Subway Holiday Classic.

YEAR-BY-YEAR RESULTS (Attendance in parentheses)

2002-03 (Champion: North Dakota)

Dec. 27: North Dakota 5, Brown 2 (11.413) Dec. 27: Bemidji State 10, Manitoba 4 (2,500) Dec. 28: Brown 6, Manitoba 3 (2,625) Dec. 28: North Dakota 4, Bemidji State 3 (11,164)

All-Tournament Team: F Brandon Bochenski (UND), F Marty Goulet (BSU), F Andrew Murray (BSU), Andrew Kaminsky (MAN), Paul Esdale (Brown), D Dave Hale (UND), G Josh Siembida (UND) **Tournament MVP:** F Brandon Bochenski (UND)

2003-04 (Champion: North Dakota)

Dec. 27: North Dakota 3, Findlay 1 (9,410) Dec. 28: Wayne State 3, Brown 2 OT (9,110) Dec. 28: Findlay 1, Brown 1 OT (9,354) Dec. 28: North Dakota 8, Wayne State 2 (9,475) **All-Tournament Team:** F Ryan Hale (UND), F Chris Porter (UND), F Brian Ihnacak (Brown), F John Grubb (WSU), D Matt Jones (UND), G Yann Danis (Brown), G Jon Horrell (Findlay) **Tournament MVP:** F Ryan Hale (UND)

2004-05 (Non-conference series)

Dec. 17: North Dakota 5, Canisius 1 (9,791) Dec. 18: North Dakota 4, Canisius 1 (10,125)

2005-06 (Non-conference series)

Dec. 29: Harvard 1, North Dakota 0 (10,748) Dec. 30: North Dakota 3, Harvard 2 (10,598)

2006-07 (Non-conference series)

Dec. 15: Michigan Tech 3, North Dakota 1 (10,321) Dec. 16: Michigan Tech 3, North Dakota 2 (11,671)

2007-08 (Non-conference series)

Dec. 28: North Dakota 3, New Hampshire 1 (11,721) Dec. 29: New Hampshire 7, North Dakota 4 (11,735)

2008-09 (Non-conference series)

Nov. 28: North Dakota 7, Cornell 3 (11,363) Nov. 29: Cornell 2, North Dakota 1 (11,450)



Former All-American Brandon Bochenski was the most valuable player of the inaugural Subway Holiday Classic in 2002-03.

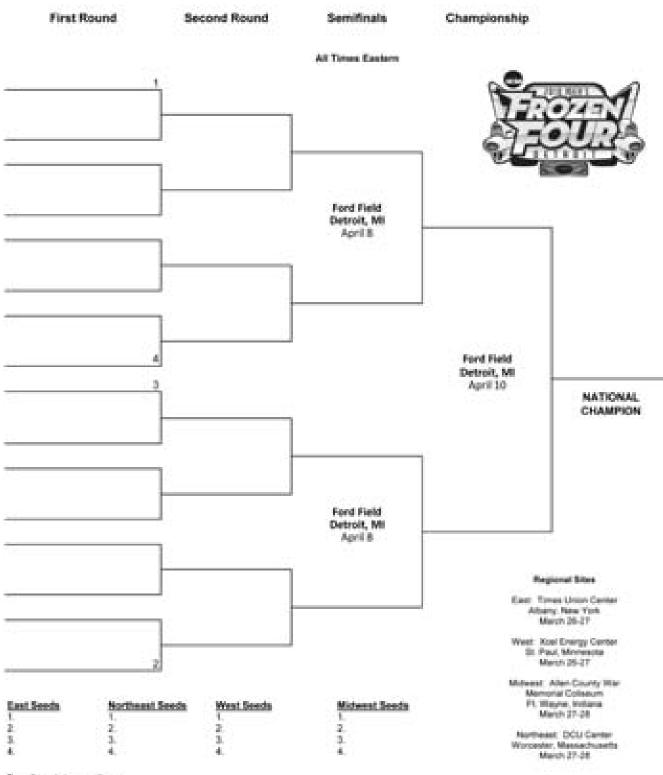




斡

2010 Division I Men's Ice Hockey Championship

www.NCAA.com




Overall seeds in parentheses.

200









EX



2009-10 SCHEDULE

10/4 **MANITOBA** 10/9-10 **MERRIMACK** 10/16-17 **MINNESOTA*** 10/23-24 at Alaska Anchorage* at Michigan Tech* 11/6-7 **ST. CLOUD STATE*** 11/13-14 11/20-21 at Denver* **SUBWAY HOLIDAY CLASSIC** 11/27 **OHIO STATE** 11/28 MIAMI (OHIO) at Minnesota Duluth* 12/4-5 12/11-12 WISCONSIN* 12/19 **US UNDER-20** Notre Dame Tournament (Hoffman Estates, IL) vs. Colgate or Notre Dame 1/8-9 **MINNESOTA STATE*** 1/15-16 at Minnesota* 1/22-23 at Cornell **DENVER*** 1/29-30 at St. Cloud State* 2/12 - 13**MINNESOTA DULUTH*** 2/19-20 at Colorado College* 2/26-27 3/5-6 **MICHIGAN TECH*** WCHA 1st Round 3/12-14 3/18-20 WCHA Final Five NCAA Regionals 3/26-28 NCAA Frozen Four (Detroit) 4/8-10

6:07 р.м. 7:37/7:07 р.м. 7:37/7:07 р.м. 10:07/10:07 р.м. 6:07/6:37 р.м. 7:37/7:07 р.м. 8:37/8:07 р.м.

> 7:37 р.м. 7:37 р.м. 7:07/7:07 р.м. 7:37/7:07 р.м. 7:07 р.м.

3:05 P.M. 2:05/5:05 P.M. 7:37/7:07 P.M. 7:07/7:07 P.M. 6:00/6:00 P.M. 7:37/7:07 P.M. 7:07/7:07 P.M. 8:37/8:07 P.M. 8:37/8:07 P.M. TBA TBA TBA TBA

* WCHA Games

aniano