WESTERN MICHIGAN UNIVERSITY

12 ALL-AMERICANS • 2 MAC CHAMPIONSHIPS • 2 MAC WEST DIVISION CHAMPIONSHIPS • 3 BOWL APPEARANCES

10

20

30

40

50

40

20 20 10

2007 INTERNATIONAL BOWL

WESTERN MICHIGAN UNIVERSITY BRONCOS (5-1, 3-0 MAC) AT UNIVERSITY AT BUFFALO BULLS (2-3, 1-1 MAC)





October 11, 2008 • UB Stadium • 3:30 p.m.

THE GAME • Western Michigan heads to Buffalo, N.Y., for only the second time and first since a 2002 match up - a 31-17 Bronco win. WMU is coming off its 500th program win, a 41-20 defeat of Ohio, and will now finish the month of October on the road during the next two weeks.

TELEVISION • The game will be televised regionally on Time Warner Sports Network. This station is available only in the Buffalo area. If you live in the Buffalo area, please contact your cable provider for local listings. The game will be available to Bronco Insider subscribers. Please visit the home page at www.wmubroncos.com to join.

RADIO • This and all Western Michigan football games will be broadcast live on the Bronco Radio Network and its new flagship station, WZUU - 92.5 FM. Robin Hook (play-by-play), calling WMU football games in his 25th season, and Monty Porter (analysis) will have the call as they have together for the past 10 seasons.

WEB SITE • WMU home football games (not televised by the ESPN family of networks) can be seen live via the official athletics web site (www.wmubroncos.com) by subscribing to Bronco Insider, which can be found on the home page of the site. You are able to listen to each Bronco football game on the Internet by signing up with Yahoo Sports through the link at the bottom of the home page. Live Stats are available for FREE for all Bronco home games by clicking the link atop the home football page.

SERIES IN BRIEF • The Broncos and Bulls have only met on the field three times in this series with WMU holding a 3-0 edge. The last meeting came during Bill Cubit's first season (2005), resulting in a 31-21 win. That game also marked the collegiate debut of Tim Hiller.

THE COACHES • Bill Cubit (Delaware, 1975) begins his fourth season as the head coach of Western Michigan. He is 25-17 overall (.595), 14-5 at Waldo Stadium (.737), at Western Michigan and led the Broncos to their first bowl game since 1988 following the 2006 season. Cubit has led WMU to road wins over BCS conference teams such as Virginia and Iowa during his tenure, outscoring those teams, 45-29.

Turner Gill (Nebraska, 1990) is in his third season as the head coach of the Buffalo football program. During the 2007 season, Gill earned Mid-American Conference Coach of the Year honors after leading the Bulls to five wins - the most in its Division I-A history. The program had won 10 games in its first seven years in I-A, they won half of that total in '07. UB finished with a 5-3 conference record, including a 4-2 mark in the MAC East Division to claim a share of the regular season title. Prior to the 2007 campaign, UB had won eight MAC games total in the previous eight years.

UP NEXT • Western Michigan will make the three-hour trek to Mount Pleasant, Mich., on Oct. 18 for the annual showdown between these two Mid-American Conference West Division, and in-state, rivals. This game will be WMU's first trip to Kelly/Shorts Stadium since the 2006 season and it will also be the Broncos' last game in the month of October.

www.wmubroncos.com

Notes opponents ht in 2006
ht in 2006
. 18, 1972
inder Cubit
since 2005
(Sept. 30)
since 2002
since 2005
hy in 2007
Ford Field
3 (Nov. 22)
on the road
1
000 rst s es s ropl e at 2003

1

BRONCO QUICK FACTS

SCHOOL INFORMATION

Name:

Location:

Founded:

Enrollment

Nickname:

Mascot:

Affiliation: Conference

Home Venue

Surface/Cap

President: Director of At

Football AD:

Senior Assoc

Faculty Athle

Head Coac

Record at W

Football Ph

Assistant C

Steve Morr

Tim Daoust

Mike Grant

Peter McCa

Jake Morel A.J. Ricker

Bob Stanle

Mike Saboo

Ryan Cubit Matt Luder

Tim Knox

Colors:

10

20

30

ORMATION	
	Western Michigan University
	Kalamazoo, Mich.
	1903
	24,433
	Broncos
	Buster Bronco
	Brown & Gold
	NCAA DIvsion I-A
	Mid-American Conference (West)
:	Waldo Stadium (1939)
acity:	Field Turf/30,200
	Dr. John M. Dunn
thletics:	Kathy Beauregard
	Monty Porter
ciate AD:	Dave Corstange
tic Representa	tive: Fred Sitkins

COACHING INFORMATION

n:	Bill Cubit (Delaware, 1975)
MU/D-I/MAC/Overall:	25-17/25-17/17-9/59-35-1
one:	269-387-8620
oaches:	
son	Defensive Coord./Linebackers
	Secondary
	Receivers
irty	Defensive Line
and	Tight Ends/Recruiting Coord.
	Offensive Asstistant
/	Offensive Line
k	Running Backs/Special Teams
	Quarterbacks
nan	Defensive Assistant
	Director of Football Operations

ATHLETIC MEDIA RELATIONS

Director of Media Relations/FB SI	D: Mat Kanan
Office Phone:	269-387-4125
Cell Phone:	269-998-2259
E-Mail:	mat.kanan@wmich.edu
Associate Director:	Matt Holmes
Assistant Director:	Kristin Keirns
Assistant Director:	Adam Bodnar
Media Relations Office:	Read Fieldhouse
	1903 W. Michigan Ave.
Ка	lamazoo, Mich. 49008-5406
Phone:	269-387-3120
Fax:	269-387-4139
Waldo Stadium Press Box Phone:	269-387-3064/3065
Web Site:	www.wmubroncos.com
Bronco Radio Network:	Robin Hook (Play-by-Play)
	Monty Porter (Analysis)
	WZUU - 92.5 FM (Flagship)
	WRCC - 104.9 FM
	WYVN - 92.7 FM
	WBCH - 100.1 FM/1220 AM
	WTKG - 1230 AM
	WTVB - 1590 AM

MEDIA SERVICES

PRACTICES

Players and coaches are available for interviews after practice, Monday through Thursday. Bill Cubit is available the entire week. Media wishing to conduct interviews should call ahead to the Athletic Media Relations Office (269) 387-4125 and arrive a half-hour before practice ends.

Please observe the following rules when attending practices:

- · Photo journalists must shoot from along the sidelines, keeping a safe distance from players
- Shooting team formations is prohibited
- Do not record audio from team huddles

CREDENTIALS

Requests for single game and season media credentials should be directed to the WMU Athletic Media Relations Office. Seating in the Waldo Press Box is limited, priority will be given to media on deadline.

PHONE LINES

Visiting commercial radio stations will receive a complimentary phone line (269) 387-2266. To order an additional line, contact Dannie Alexander at (269) 387-3346. A number of phones are available in the press box for reporters filing stories. Phones can be accessed by using a calling card. The press box phone numbers are (269) 387-3064 and 387-3065.

GAME DAY

Media parking lots are located at the top of Oliver Street hill. Look for the lot number on your parking pass. A complimentary pre-game meal will be served by The Radisson Hotel. Photographers are allowed to shoot along the sidelines (but not in the bench area) and in the end zones. Passes must be worn at all times. Bronco players and coach Bill Cubit will take part in a post-game news conference in the team meeting room after the visiting team is finished with its interviews. The WMU locker room is closed to the media at all times. Requested players will be brought outside the locker room for interviews. A post-game statistical package will include an Automated Scorebook® statistics print out, quotes and notes.

NEWS CONFERENCES

Bill Cubit addresses the media at a 11:00 a.m. news conference every Tuesday during the season in a conference room located on the second floor of the Radisson Plaza Hotel.

MAC TELECONFERENCE

Bill Cubit participates in the Mid-American Conference Teleconference every Monday during the season from 9:30-9:38 a.m. To participate (media only), call (877) 307-1996. An audio file of the teleconference will be available on the www.mac-sports.com every Monday afternoon by 2-3 p.m. (ET). It will be located on the football main page.

RADIO/TELEVISION PROGRAMS

Cubit appears on "Bronco Review," a weekly half-hour television show devoted to Bronco Athletics. "Bronco Review" is slotted for Thursdays at 7:30 p.m. on WLLA-TV. The show replays on Saturdays at 10 a.m. Cubit also joins Robin Hook on "Bronco Review," every Thursday evening (6-7 p.m.) from Old Burdicks Grille. The show airs live on WQSN 1660 AM.

WEB SITE

The official WMU Athletic Web Site contains information on all 16 varsity sports. Each sport's home page contains the latest news releases, statistics, roster, and schedule. It is necessary to have Adobe Acrobat Reader installed on your computer to view the PDF formatted news releases.

WHAT'S IN A NAME?

When referencing Western Michigan, please refer to the school as Western Michigan, WMU or the Broncos. Do not use Western. When referring to the Mid-American Conference, please use the Mid-American Conference or the MAC. Do not use the MAC Conference or the M-A-C.

OPPONENT INFORMATION

Buffalo Football SID: Jon Fuller Phone: 716-645-6762 E-Mail: jfuller3@buffalo.edu Web Site: www.ubathletics.buffalo.edu

GAME 7 – WESTERN MICHIGAN AT BUFFALO – GAME NOTES

LANDMARK WIN . Western Michigan's win over Ohio marked the 500th in program history. It also matched the Broncos' overall and Mid-American Conference win totals from 2007. It was WMU's third win in as many games at Waldo Stadium this season.

DECISIVE • WMU's 21-point victory over Ohio was its largest margin of victory over the Bobcats since claiming a 26-point (35-9) in Waldo Stadium on on Sept. 28, 1991. It was also the Broncos' largest win over a MAC opponent since Sept. 23, 2006 when Western Michigan defeated Temple, 41-7.

AND BOOM GOES THE DYNAMITE . WMU has a tradition of shooting off Boomer the Cannon after each score and that has been one busy (and loud) cannon in 2008. The Broncos' 41 points against Ohio marked the third time this season WMU has scored 40 or more points in a game and the 11th time during the Bill Cubit era.

The three games with 40 or more points in 2008 is one shy of the team's 2005 effort when the Broncos scored 40 or more points in four-consecutive games.

OPPONENT (DATE)	WMU SCORE (W/L)
Ball State (Oct. 8, 2005)	57 (L)
Bowling Green (Oct. 22, 2005)	45 (W)
Kent State (Oct. 29, 2005)	44 (W)
Eastern Michigan (Nov. 5, 2005)	44 (W)

WMU has scored 111 points at Waldo Stadium so far this season (37.0 points per game) against 82 points on the road. The Broncos scored 31.0 points per game at home in 2007, 26.6 per game in 2006 and 39.4 per game in 2005.

SAFETY DANCE · Western Michigan recorded its second safety of the season when Zach Davidson brought down Ohio's Boo Jackson in his own end zone. The Broncos' first came at Idaho on Sept. 13 and was recorded by true freshman Josh Price.

Price's safety was the program's first since another true freshman, Louis Delmas, recorded a safety for WMU against Kent State on Oct. 29, 2005 at Waldo Stadium. That had been the first safety for the program since Jack Gitler had one against Northern Illinois on Oct. 20, 2001 (also his true fresman season).

The last time Western Michigan had two safeties in a season was 1996. Both occurred on punts where the snap went out of the end zone and were credited to the team. The first occurred in the second game of the season at West Virginia (Sept. 7, 1996) and the second at home against Ball State (Oct. 5, 1996).

PASS HAPPY • Tim Hiller completed 64.9 percent of his passes for 347 yards (ninth 300-yard game of career) and four TD passes (17th multi-TD game of career) in WMU's 41-20 win over Ohio on Homecoming. Hiller connected for scores to a tight end, a wide receiver and two to a running back. He also rushed for 51 yards, including a 39-yard run for a first down. Hiller now has 19 TD passes on the season (59 for his career) and just 4 INTs. He has 1,701 yards passing half way through the season.

ONE IF BY LAND, TWO IF BY ... AIR • For the second week in a row a member of the Western Michigan football team has earned a weekly award from the Mid-American Conference. This week junior Brandon West was named the MAC West Special Teams Player of the Week thanks to his 239 all-purpose yard performance in WMU's 41-20 win over Ohio.

West amassed 239 all-purpose yards, recording at least 60 yards in kick returns (60), receiving (72) and rushing (107). West scored a touchdown rushing and two receiving for the first three-TD game of his career. It also marked the first time in his career he had more than one receiving TD in one game. West scored on a screen pass from 18 yards out on his first and took another screen 45 yards down the home side line for another. His running score came late in the fourth quarter from 26 yards out to put WMU back up by three touchdowns.

The Brunswick, Ga., native had his third 100-yard rushing game of the season and eighth of his career. He now has 574 yards on 103 carries (5.6) so far this season, leading the team with 95.7 rushing yards per game. He leads the team and the conference in all-purpose yards at 1,027 (171.2 per game). During the game he also matched Elan Banks for second-most kick returns in program history (71).

STEP BY STEP • Multiple Bron- cos on offense, defense and		TOUCHDOWN PASSES Tim Lester	
special teams have the chance		Tim Hiller	
to move upward on career		Brad Tayles	
record lists in 2008.		Jay McDonagh	
RECEPTIONS BY A TIG	HT END	PASSING YARDS	
Jake Moreland	143	Tim Lester	11
Kelly Spielmaker	140	Brad Tayles	8
Tony Scheffler	117	Jay McDonagh	6
Branden Ledbetter	116	Tim Hiller	6
Mobolaji Afariogun	107	Jeff Welsh	4
, ,		Ryan Cubit	4
RECEIVING YARDS BY A	TIGHT END	Chris Conklin	4
Kelly Spielmaker	1,747		
Jake Moreland	1,414	PASS COMPLETIONS	
Branden Ledbetter	1,352	Tim Lester	
Tony Scheffler	1,345	Brad Tayles	
Mobolaji Afariogun	1,079	Jay McDonagh	
		Tim Hiller	
RECEPTIONS		Ryan Cubit	
Greg Jennings	238	Jeff Welsh	
Steve Neal	235		
Jamarko Simmons	199	PASS BREAK UPS	
Kendrick Mosely	163	Ronald Rogers	
Andre Wallace	157	Demetrius Jones	
		Vern Brown	
RECEIVING YARDS		Paul Davis	
Steve Neal	3,599	Mike Wood	
Greg Jennings	3,539		
Corey Alston	2,456	Londen Fryar	
Jamarko Simmons	2,221		
Kendrick Mosely	2,042	ALL-PURPOSE YARDS	
Allan Boyko	1,957	Greg Jennings	5
Josh Bush	1,889	Robert Sanford	4
Bob Phillips	1,802	Brandon West	4
		Jim Vackaro	4
TOUCHDOWN RECEPT		Jerome Persell	4
Greg Jennings	39	Cliff Reed	3
Steve Neal	27		
Corey Alston	25	KICK OFF RETURN YARI	
Allan Boyko	19	Brandon West	1
Branden Ledbetter	18	Cliff Reed	1
Bob Phillips	16	Elan Banks	1
Jamarko Simmons	15		
Jamie Hence	15	KICK OFF RETURNS	
Andre Wallace	14	Cliff Reed	
		Brandon West Elan Banks	

87

59

49

45

.299

3,717

.148

,056

.849

,729

.463

875 663

529

516

459

382

38

33

30

29

27

23

,093 ,609

.490

446

.394

.812

.819

.737

,607

75

71

71

West was also named the MAC Offensive Player of the Week by the MAC Report Online. He joins Boston McCornell, who earned the Defensive Player of the Week nod a week ago. West is the fourth Bronco to earn a weekly award from the conference, joining Louis Delmas (Sept. 8), Tim Hiller (Sept. 15) and McCornell (Sept. 29).

Western Michigan travels to Buffalo for the first time since 2002 to take on the MAC

GAME 7 - WESTERN MICHIGAN AT BUFFALO - GAME NOTES

TEAM RANKINGS

Rushing

Passing

Total O

Scoring

Rushin

Pass F

Total De

Scoring

Net Pur

Punt Re

Kick Of

Turnove

Pass D

Passing

Sacks

Tackles

Sacks A

10

20

30

WESTERN MICHIGAN

	NCAA
gOffense	70 (141.17)
Offense	13 (287.83)
fense	25 (429.00)
Offense	37 (32.17)
g Defense	57 (130.83)
ficiency Defense	74 (127.89)
efense	67 (363.33)
Defense	53 (21.83)
nting	110 (30.55)
turns	82 (5.70)
f Returns	24 (21.50)
er Margin	T-59 (0.00)
efense	87 (232.50)
Efficiency	14 (155.62)
	15 (2.67)
for Loss	25 (6.83)
llowed	16 (1.00)

MAC

6

2

2

4

6

5

Δ

11

9

3

7

11

3

BUFFALO

Rush

Pass

Total

Scor

Rust

Pass

Total

Scor

Net

Punt

Kick

Turn

Pass Pass

Sack

Tack

Sack

	NCAA	MAC
ing Offense	89 (120.80)	9
ing Offense	28 (259.80)	3
Offense	55 (380.60)	5
ing Offense	58 (26.80)	4
iing Defense	52 (128.20)	2
Efficiency Defense	102 (140.21)	10
Defense	89 (391.40)	10
ing Defense	86 (28.20)	8
Punting	T-67 (34.16)	7
Returns	T-21 (15.20)	3
Off Returns	48 (22.68)	6
over Margin	T-45 (0.40)	5
Defense	109 (263.20)	12
ing Efficiency	24 (150.09)	3
S	T-107 (1.00)	12
les for Loss	89 (5.00)	9
s Allowed	103 (2.60)	13

East power Buffalo Bulls at 3:30 p.m., on Oct. 11. WMU's next home game will be Nov. 1 against Eastern Michigan. For tickets call 1-888-4-WMU-TIX.

68 CC's OF DEFENSE • The Milwaukee Brewers' CC Sabathia's season may be done but WMU's CC (Cody Cielenski) is just getting started. In three games this season, Cielenski has amassed 3.5 tackles for loss and 2.0 sacks to go along with 11 tackles. He was one off his career with five stops against Ohio but did set career marks in sacks and TFLs with 2.0 each.

PICK 'EM • The Western Michigan defense had its second game of the season with two interceptions (first was in the season opener at Nebrasak), recording the team's fifth and sixth picks of of the year. Harrison Porter recorded his first career interception on the game's opening drive, returning it 31 yards. C.J. Wilson recorded his second interception of the year and eighth of his career as well.

MARKO ... **POLO** • Jamarko Simmons led WMU's receiving attack against Ohio with eight receptions for 87 yards and one touchdown. Simmons, who is just one catch away from becoming only the third Bronco with 200 receptions in program history, has been the team's leader in receiving yards five out of the Broncos' six games so far this season.

Simmons, who also leads the team with five receiving TDs, has had at least 80 yards receiving in four of six games and 60 or more yards in five of six games. The only game Simmons did not lead in receiving yards was against Nebraska when Branden Ledbetter had nine catches for 123 yards.

Simmons has 43 catches through six games, 7.2 receptions per game. Holding onto that average for the remainder of the season would give him 242 career receptions and the record for most career receptions, four better than current record holder Greg Jennings.

POWER UP • For the second week in a row Western Michigian finds itself in ESPN.com's Non-BCS Power Rankings. The Broncos entered the top 10 on Sept. 29 at No. 7 and after a 41-20 win over Ohio, find themselves at No. 9.

REMEMBER WHEN • The last time Western Michigan faced Buffalo was Oct. 1, 2005. It was also the first time then true freshman Tim Hiller stepped onto a field during a collegiate game.

Hiller's debut began with the start of the second half against the Bulls. He threw seven passes, connecting on only three of them but two went for touchdowns.

EDGE OF REASON • WMU'S E.J. Biggers came off the edge on Ohio's point-after attempt in the fourth quarter, blocking the kick. It was Biggers' first career block and the Broncos' first PAT block since Nick Varcadipane accomplished the feat on Nov. 5, 2005 against Eastern Michigan. since Cory Flom's record-breaking season of 2006 when he blocked four kicks, including a field goal in the regular season finale at Akron on Nov. 24, 2006.

From 2002 through this season, WMU is among the nation's best in blocked kicks with 21. Fourteen of those came in 2005 and 2006.

READY IN FIVE MINUTES OR LESS • Western Michigan is tied for seventh in the country in touchdown drives of five minutes or less. The Broncos, with 11, share the seventh spot with Florida State and are two in back of No. 3/2 Missouri (13) and seven shy of the mark currently being set by undefeated Tulsa (18).

TEAM	5-MIN OR LESS TD DRIVES
Tulsa	18
Oklahoma State	16
Oregon	14
Louisiana-Lafayette	14
Missouri	13
Western Michigan	11
Florida State	11
Navy	10
Georgia Tech	10
Kansas State	10
North Carolina	10

WMU cracked into the top 10 thanks in part to its five touchdown drives of under five minutes against Ohio. The Broncos matched their quickest scoring drive of the season against the Bobcats, putting it in the end zone one minute, 21 seconds after taking possession.

FUMBLEROOSKI • Western Michigan's defense has forced seven fumbles this season with the opposition coughing up the ball on four of those forces. John Potter caused his second fumble of the season against Ohio, which resulted in a Tim Hiller to Jamarko Simmons touchdown.

The Broncos have scored 31 points off turnovers so far this season with drives starting with a take away resulting a touchdown four times and a field goal once.

DRIVE START (OPPONENT)	DRIVE RESULT
Interception (Nebraska)	Interception
Interception (Nebraska)	Turnover on Downs
Interception (Northern Illinois)	Fumble
Fumble (Northern Illinois)	Touchdown
Interception (Idaho)	*Touchdown
Fumble (Idaho)	Touchdown
Fumble (Temple)	End of Game
Interception (Ohio)	Field Goal
Fumble (Ohio)	Touchdown
Interception (Ohio)	* Fumble
3. II I I	14/8 41 1 1

* result occurred on same play as WMU take away

GAME 7 – WESTERN MICHIGAN AT BUFFALO – GAME NOTES

	 The following Broncos are h 	aving a
birthday in Octo	bber	
OCTOBER		
October 2	Blake Har	nmond
00000012		Stevens
October 4	Tim Daoust – Secondary	
October 7	Ryan Cubit – Quarterbacks	
October 9	Mat Kanan – Foot	
October 11	Phillip Sv	
	Paul Wasi	
October 12	Caleb	Morris
October 14	Bill Cubit – Head	l Coach
	Bob Stanley – Offensive Line	Coach
October 18		Riley, Jr.
October 19	Robert A	rnheim
October 22	Alex	Carder
	Kelly I	Dawsey
	Matt Loc	hmann
Oct. 24	Paul	Dreher
	Kevin G	Galeher
October 28	Alex	Jagels
October 29	Patrick	Lefere
Aug. 28 - UTE	Р	W, 42-17
Sept. 6 - at Pit	ttsburgh	L, 16-27
Sept.13 - Tem	ple	W, 30-28
Sept. 20 - at M	Aissouri	L, 21-42
Sept. 27 - at 0	Central Michigan	L, 25-27
Oct. 11 - West		
Oct. 18 - Army		
Oct. 28 - at Of		
Nov. 4 - Miam	•	
Nov. 13 - at Al		
Nov. 21 - at B	owling Green	

2008 MAC WEST POTW HONOREES

OFFENSE Tim Hiller - Sept. 15 DEFENSE Louis Delmas - Sept. 8 Boston McCornell - Sept. 29 SPECIAL TEAMS Brandon West - Oct. 6

Nov. 28 - Kent State

MOVERS AND SHAKERS . Western Michigan welcomed four new coaches to its staff prior to the 2008 season.

Mike Grant - Grant came to WMU after spending a season at Southern Miss and following nine season at Iowa State.

Rick Kravitz - Kravitz comes to WMU after spending a season as the defensive coordinator at Memphis. He brings 23 years of experience to Kalamazoo.

Mike Sabock - Sabock spent 24 seasons with MAC rival Northern Illinois under legendary head coach Joe Novak.

Ryan Cubit - Cubit, finishing graduate school, is in his first season with the Broncos as a member of the coaching staff, working with WMU's quarterbacks.

SILVER ANNIVERSARY . The Voice of Bronco Athletics, Robin Hook, is in his 25th year of calling Western Michigan games on the Bronco Radio Network. He has called two of the three postseason bowl games in WMU football history.

THE HOST WITH MOST • Western Michigan football will host a home game at Ford Field for the first time when the Broncos take on Illinois (currently ranked No. 19) on Nov. 8. The Broncos will continue the relationship with the Big Ten in 2009 when Michigan State is scheduled to take the field against WMU at the home of Detroit Lions.

HOW THEY SEE IT • Western Michigan was chosen to finish third in the MAC West Division by the MAC News Media Association but did receive a pair of first place votes.

West Division (6-5-4-3-2-1 Point System)

Central Michigan - 207 (29) Ball State - 168 (5) Western Michigan - 143 (2) Toledo - 98 Eastern Michigan - 80 Northern Illinois - 60

East Division (7-6-5-4-3-2-1 Point System)

Bowling Green - 206 (17) Miami - 202 (7) Buffalo - 145 (3) Kent State - 137 (2) Temple - 120 (2) Ohio - 119 (3) Akron - 78 (2)

CAPTAIN FOR A DAY . Western Michigan is returning to choosing captains for each game instead of having captains for the season. The Broncos had game captains during the first two games of 2007 as well.

Nebraska

Louis Delmas. Tim Hiller Northern Illinois E.J. Biggers, Branden Ledbetter, Jamelle Murray Idaho Dustin Duclo, Brandon West **Tennessee Tech** Schneider Julien, Boston McCornell Temple Kirk Elsworth, Nick Varcadipane Ohio

Austin Pritchard, C.J. Wilson

ARE YOU READY FOR SOME FOOTBALL? . Undergraduate students at WMU better be if they are enrolled in Coaching Football 1350. Director of Football Operations Tim Knox will be reprising his role as professor for the second-straight fall semester. The 12-year program veteran is the son of a 43-year teaching veteran AI Knox.

5

INDIVIDUAL RANKINGS

WESTERN MICHIGAN

	PLAYER	NCAA	MAC
Rushing	West	33 (95.67)	3
Passing Efficiency	Hiller	15 (158.45)	2
Total Offense	Hiller	14 (290.50)	2
Rec. Per Game	Simmons	13 (7.17)	1
Rec. Yds. Per Game	Simmons	35 (80.17)	2
Interceptions	Delmas	T-21 (0.50)	T-2
Punting			
Punt Returns	Julien	69 (5.70)	4
Kick Off Returns	West	77 (21.29)	7
Field Goals	Potter	T-95 (0.50)	T-11
Scoring	West	T-100 (7.00)	T-6
All-Purpose Runners	West	10 (171.17)	1
Sacks	Braska	T-78 (0.50)	T-4
Tackles	Delmas	T-74 (8.00)	T-12
Tackles for Loss	Davidson	NR (0.75)	T-15

BUFFALO

Rushing	PLAYER	NCAA	MA(
Passing Efficiency	Starks	29 (97.50)	2
Total Offense	Willy	20 (150.13)	3
Rec. Per Game	Willy	36 (246.40)	4
Rec. Yds. Per Game	Roosevelt	T-18 (6.80)	3
Interceptions	Roosevelt	T-8 (103.60)	1
Punting	Syty	T-35 (0.40)	T-4
Punt Returns	Farden	76 (38.13)	8
Kick Off Returns Field Goals Scoring All-Purpose Runners Sacks Tackles Tackles for Loss	Principe Roosevelt Roosevelt Winters Thompson	T-87 (0.60) NR (4.80) 50 (125.40) T-25 (9.60) NR (0.90)	10 T-21 5 5

WEEK 7 • BUFFALO • OCT. 11 • UB STADIUM

GAME 7 – WESTERN MICHIGAN AT BUFFALO – GAME NOTES

WMU FOOTBALL BY THE NUMBERS

ASSOCIATED PRESS — Top 25 WEEK 6

ank	Team	Record	Pts	
	Oklahoma (51)	5-0	1,608	
	Alabama (13)	6-0	1,537	
	Missouri (1)	5-0	1,487	
	LSU	4-0	1,444	
	Texas	5-0	1,374	
	Penn State	6-0	1,287	
	Texas Tech	5-0	1,163	
	USC	3-1	1,137	
	Brigham Young	5-0	1,103	
0.	Georgia	4-1	1,014	
1.	Florida	4-1	977	
2.	Ohio State	5-1	931	
3.	Vanderbilt	5-0	833	
4.	Utah	6-0	815	
5.	Boise State	4-0	677	
6.	Kansas	4-1	623	
7.	Oklahoma State	5-0	565	
8.	Virginia Tech	5-1	485	
9.	South Florida	5-1	392	
0.	Auburn	4-2	236	
1.	Wake Forest	3-1	205	
2.	North Carolina	4-1	196	
3.	Michigan State	5-1	161	
4.	Pittsburgh	4-1	121	
5.	Ball State	6-0	97	

OTHERS RECEIVING VOTES

Wisconsin 96, Tulsa 85, Illinois 81, California 80, Northwestern 78, TCU 70, Georgia Tech 59, Kentucky 49, Florida State 36, Notre Dame 6, Fresno State 5, Arizona 5, Oregon 4, Boston College 3.

DROPPED FROM RANKINGS

Wisconsin 18, Fresno State 22, Oregon 23, Connecticut 24.

WMU opponents ranked/receiving votes:										
25.	Ball State	6-0	97							
RV	Illinois	3-2	81							

55 Ni

Number of points scored by Buffalo in two MAC games (27.5 ppg)

Number of points allowed by WMU in three MAC games (16.3 ppg)

Number of tackles for Louis Delmas, leading the team and surpassing 2007 total

Number of receptions Jamarko Simmons needs to become WMU's career leader

Points scored by WMU in second half against Ohio

18 Points scored by WMU against Temple and in first half against Ohio



Most plays needed to score on ensuing drive after a take away in 2008



Fewest plays needed to score on ensuing drive after a take away in 2008



Number of penalties for WMU in the first half against Ohio (ended with three)

6

USA TODAY COACHES - Top 25 WEEK 6

Rank	Team	Record	Pts
1.	Oklahoma (60)	5-0	1,524
2.	Missouri	5-0	1,404
3.	LSU (1)	4-0	1,398
4.	Alabama	6-0	1,339
5.	Texas	5-0	1,305
6.	Penn State	6-0	1,203
7.	Texas Tech	5-0	1,101
8.	Brigham Young	5-0	1,086
9.	USC	3-1	1,055
10.	Georgia	4-1	937
11.	Ohio State	5-1	893
12.	Florida	4-1	883
13.	Utah	6-0	793
14.	Vanderbilt	5-0	704
15.	Kansas	4-1	667
16.	Boise State	4-0	624
17.	Oklahoma State	5-0	523
18.	Virginia Tech	5-1	393
19.	Michigan State	5-1	273
20.	South Florida	5-1	267
21.	Wake Forest	3-1	247
22.	Northwestern	5-0	231
23.	Auburn	4-2	121
24.	Wisconsin	3-2	105
25.	California	4-1	98

OTHERS RECEIVING VOTES

North Carolina 88, TCU 84, Tulsa 76, Ball State 75, Florida State 61, Georgia Tech 56, Kentucky 51, Pittsburgh 32, Illinois 25, Fresno State 19, Cincinnati 18, Arizona 16, Oregon 15, Notre Dame 11, Connecticut 8, Maryland 7, Boston College 6, Duke 1, Minnesota 1, South Carolina 1.

DROPPED FROM RANKINGS

Oregon 20, Fresno State 21, Connecticut 23.

ed/receivin	g votes:
6-0	75
3-2	25

GAME 7 - WESTERN MICHIGAN AT BUFFALO - GAME NOTES

<u>G</u>		
\equiv	SCORING P	LAYS
	Орр	Play
_	Nebraska	Brai
	Nebraska	Johr
_	Nebraska	Brar
10	Nebraska	Juar
\equiv	NIU	Jam
	NIU	Brai
—	NIU	Tim
_	NIU	Aust
20	UI	Loui
_	UI	Jam
—	UI	Brai
	UI	Brai
\equiv	UI	Josh
	UI	Brai
	UI UI	Jam
30	U	Drev
	TTU	Brai
_	TTU	Jam
	TTU	Brar
_	TTU	Kirk
—	TTU	Sch
	TTU	Kirk
40	110	T AITA
_	TU	Juar
_		500
_	OHIO	Johr
	OHIO	Zac
_	OHIO	Brai
50	OHIO	Johr
<u> </u>	OHIO	Jam
—	OHIO	Brai
	OHIO	Mat
—	OHIO	Brai
_		
40		
_		
	SCORING N	OTES
	Most Points	
_	Least Points	
—	Longest Sco	
	Quickest Tir	-
30	Most Points	
	Most Points	in Sec
\equiv		
_	WMU F	OOTE
—	Ahead After	the Firs
_	Trailing Afte	r the Fii
20	Tied After th	
	Ahead After	
\equiv	Trailing Afte	
	Tied After Se	
_	Ahead After	
_	Trailing Afte	r Third (
_	Tied After Th	
10	Winning the	
	Losing the C	
\equiv	Deferring th	
_	Leading in F	
	Trailing in R	-
_	Tied in Rush Leading in P	•
	Trailing in Pa	-
G	Tied in Pass	-
	Loading in T	-

Leading in Total Yards

									FFALO — GAINE NOTE				
	SCORING PL	AYS											
	Орр	Play			Qtr	Time	Plays-Yards	6	Drive Time				
	Nebraska	Branden Ledbetter 3 pas	ss from Tim Hille	er (John Potter kick)	2	11:07	10-80		3:43	BCS	S STANDINGS		
	Nebraska	John Potter 19 FG			2	1:15	8-42		3:02	FIN	AL — 2007		
	Nebraska	Brandon West 1 run (Joh	in Potter kick)		3	6:11	6-80		2:12		E BOWL SEAS		
	Nebraska	Juan Nunez 9 pass from	Tim Hiller (John	Potter kick)	4	14:43	8-80		2:05	(FR	E DUWL SEAS		
			ι.	,						Devil		Delate	D
	NIU	Jamarko Simmons 26 pa	ass from Tim Hill	ler (John Potter kick)	1	3:02	8-57		3:41		Team	Points	Prvs
	NIU	Brandon West 7 pass fro			2	13:54	8-55		2:56	1.	Ohio State	.9588	3
	NIU	Tim Hiller 5 run (Juan Nu		'	4	10:05	9-82		4:12	2.	LSU	.9394	7
	NIU	Austin Pritchard 1 pass fi		,	4	6:59	5-33		2:15	3.	Virginia Tech	.8703	6
				()						4.	Oklahoma	.8572	9
	UI	Louis Delmas 47 intercer	ntion return (loh	n Potter kick)	1	12:42	NA		NA	5.	Georgia	.8392	4
	UI	Jamarko Simmons 18 pa		,	2	2:48	7-75		2:35	6.	Missouri	.7763	1
	UI	Branden Ledbetter 1 pas			3	9:28	8-80		3:18	7.	USC	.7637	8
	UI	Brandon West 5 run (Joh			3	7:29	5-17		1:52	8.	Kansas	.7589	5
	UI	Josh Price safety			3	6:34	NA		NA	9.	West Virginia	.6628	2
	UI	Branden Ledbetter 16 pa	ass from Tim Hil	ler (John Potter kick)	3	4:56	4-39		1:28	10.	Hawaii	.6468	12
	UI	Jamarko Simmons 28 pa			4	9:36	4-59		2:24	10.	Arizona State	.6204	13
	UI	Drew Burdi 42 run (John			4	7:06	3-65		1:21				
	01	Diew Buildi 42 Tull (Solili	r ottor mony		т	1.00	0.00		1.21	12.	Florida	.6133	10
	TTU	Brandon Lodhottor 1 nac	e from Tim Hille	er (John Potter kick failed)	1	8:47	6-72		2:27	13.	Illinois	.4597	15
	TTU	Jamarko Simmons 19 pa		(1	4:22	5-76		2:05	14.	Boston College	.4586	11
	TTU			iei (Juliii Pullei Kick)	2	4.22	5-76		1:54	15.	Clemson	.3844	16
	TTU	Brandon West 6 run (Joh Kirk Elsworth 3 pass fron	,	n Dottor kiele)	2	1:36	9-83		4:03	16.	Tennessee	.3251	14
				'	2					17.	BYU	.3027	19
	TTU	Schneider Julien 23 pass		(11:21	7-67		3:39	18.	Wisconsin	.2915	18
	TTU	Kirk Elsworth 7 pass from	n IIm Hiller (Jon	IN POTTER KICK)	3	3:24	11-55		4:54	19.	Texas	.2523	20
	T 11	L N 00 (T 100 (11	D	<u>^</u>	0.40	0.77		5.05	20.	Virginia	.2349	22
	TU	Juan Nunez 30 pass fron	n Tim Hiller (Jon	IN POTTER KICK)	3	2:16	9-77		5:05	20.	South Florida	.2112	21
										21.	Cincinnati	.1789	23
	OHIO	John Potter 34 FG			1	9:51	3-3		1:34				
	OHIO	Zach Davidson safety	_		1	2:50	NA		NA	23.	Auburn	.1566	24
	OHIO	Brandon West 18 pass fr	rom Tim Hiller (J	ohn Potter kick failed)	2	0:04	9-86		2:35	24.	Boise State	.1179	25
	OHIO	John Potter 39 FG			3	4:03	10-68		4:53	25.	UConn	.0745	NR
	OHIO	Jamarko Simmons 16 pa		(3	2:36	4-27		1:21				
	OHIO	Brandon West 45 pass fr	,	,	4	12:44	5-92		2:05	WMU	J opponents ranke	d/receivii	ng votes:
	OHIO	Matt Stevens 32 pass fro		ohn Potter kick)	4	4:39	5-51		2:22	6.	Missouri	.7763	1
	OHIO	Brandon West 26 run (Jo	on Potter kick)		4	2:25	3-40		1:23	9.	West Virginia	.6628	2
,													
	SCORING NO					ints in Third Quarte		23	at Idaho				
	Most Points i		37	at Idaho (2nd)		ints in Fourth Quar		20	vs. Ohio				
	Least Points		10	2x, last vs. NIU (1st)		ints in First Quarte		0	2x, last at Temple				
	Longest Scor		43:44	at Temple		iints in Second Qua		0	at Temple				
	•	e Between Scores	0:55	at Idaho		ints in Third Quarte		0	vs. NIU				
		n First Quarter	13	vs. Tennessee Tech	Least Po	ints in Fourth Quar	rter	0	2x, last at Temple				
	Most Points i	n Second Quarter	14	vs. Tennessee Tech									
	WMU FO	OTBALL'S RECOR	RD WHEN		Trailing in Tota				2-1 Opponent has 300-		er		0-1
	Ahead After t	he First Quarter		2-0	More First Dov				3-0 Committing Less Pe				4-1
	Trailing After	the First Quarter		7-7	Less First Dow				2-1 Committing More P				1-0
	Tied After the	First Quarter		2*0	Tied in First D				0-0 Committing the San		of Penalties		0-0
	Ahead After t	he Second Quarter		4-0	-	00 yards or more			4-0 Playing a Day Game				3-0
	Trailing After	the Second Quarter		1-1	Rushing for 99	-			1-1 Playing a Night Gam				2-1
	Tied After Sec	cond Quarter		0.0	-	50 yards or more			3-1 Scoring Less than 1				1-0
	Ahead After t	he Third Quarter		5-0	-	49 yards or less			2-0 Scoring 11-24 point				0-1
	Trailing After	Third Quarter		0-1	Winning the Tu				0-0 Scoring More than 2	25 points			4-0
	Tied After Thi	rd Quarter		0-0	Losing the Tur				2-0 Scoring First				3-0
	Winning the (Coin Flip		4-1	Tied in Turnov		de Duel 1		3-1 On Grass				1-0
	Losing the Co	bin Flip		1-0	0 11	nent Under 100 Yar	•		0-0 On Artificial Turf				4-1
	Deferring the	Choice				nent Under 250 Yar	us Passing		3-0 Wearing Black Jerse				2-0
	Leading in Ru	Ishing		.	Intercepting a				3-1 Wearing Black Jerse				1-0
	Trailing in Rus	shing		± ±	-	an Interception			2-0 Wearing Black Jerse				0-0
	Tied in Rushi	ng		0-0	Leading in Tea				3-0 Wearing White Jerse				0-1
	Leading in Pa	0		5-0	Trailing in Tear				0-1 Wearing White Jerse				1-0
	Trailing in Pag	ssing		2-1	Tied in Team S	DICKS			2-0 Wearing White Jerse	ey/ black Pa	anus		1-0

0-1

0-0

2-1

0-0

3-0

WMU has 100-Yard Rusher

WMU has 300-Yard Passer

Opponent has 100-Yard Rusher

7

On Television

Against Ranked Opponents

3-0

1-0

3-1

GAME 7 – WESTERN MICHIGAN AT BUFFALO – GAME NOTES

WESTERN MICHIGAN	TEAM	STATIST	ics			
2008 STATISTICS All games						
TEAM STATISTICS Scoring			WMU 193		0PP 131	
Points Per Game			32.2		21.8	
FIRST DOWNS			131		115	
Rushing			36		41 67	
Passing			80 4 F			
Penalty			15		7	
RUSHING YARDAGE			847		785	
Yards gained rushing			963		957 470	
Yards lost rushing			116		172	
Rushing Attempts			175		216	
Average Per Rush			4.8		3.6	`
Average Per Game			141.2	<u>.</u>	130.8	3
TDs Rushing			6		4	
PASSING YARDAGE			1727		1395	
Att-Comp-Int				155-4	200-1	111-0
Average Per Pass			7.6		7.0	
Average Per Catch			11.1		12.6	
Average Per Game			287.8		232.5)
TDs Passing			19		12	
TOTAL OFFENSE			2574		2180	
Total Plays			403		416	
Average Per Play			6.4	`	5.2	`
Average Per Game			429.0		363.3	
KICK RETURNS: #-YAR			22-47		31-53	
PUNT RETURNS: #-YAF INT RETURNS: #-YARD			11-63 6-146		8-11(4-71	0
KICK RETURN AVERAG			21.5		17.2	
PUNT RETURN AVERA			5.7		14.5	
INT RETURN AVERAGE FUMBLES-LOST			24.3 12-8		17.8 13-4	
PENALTIES-YARDS			37-28		46-43	D /
			46.8)T	72.3	04
Average Per Game PUNTS-YARDS			40.0 22-8 8	00	72.5 30-12	015
Average Per Punt			40.4		40.9	210
Net punt average			40.4 30.5		40.9 35.7	
TIME OF POSSESSION	/CAM	E	28:16		31:44	1
3RD-DOWN CONVERS			34/7		35/9	
3rd-Down Pct	10113		34/1 43%	ฮ	33/9 38%	<u>.</u>
4TH-DOWN CONVERSI	ONC		43% 5/10		50% 6/ 1 0	
4th-Down Pct	0113		50%		60%	
SACKS BY-YARDS			14-82	,	6-44	
MISC YARDS			0	5	0-44	
TOUCHDOWNS SCORE	.n		26		16	
FIELD GOALS-ATTEMP			20 3-6		7-11	
ON-SIDE KICKS	15		0-0		2-4	
RED-ZONE SCORES				79%	13-18	2 72%
RED-ZONE SCORES	VNC			71%	11-18	
PAT-ATTEMPTS	VINO			92%		5 93%
ATTENDANCE			66.16		117,1	
Games/Avg Per Game	د		3/22		3/39	
Neutral Site Games	,		0/22	004	0/0	,001
SCORE BY QUARTERS		0	2.4	4.1	AT	T
Wootorn Michigan	1st	2nd			OT	Total
Western Michigan		44 20	61 20	56 43		193 121
Opponents	38	30	20	43		131

VESTERN MICHIGAN A	r Buffalo -	- GAN	IE NOTES				
2008 GAME-BY-GAME STARTE	RS — OFFENSE						
WR(X)WR(T)LTNUNunezSimmonsParkerNIUSimmonsParkerUISimmonsParkerTTUSimmonsParkerTUNunezSimmonsParkerOUNunezSimmonsParkerUBCMUSimmonsParkerUBLLINIJILLINIJILLINIUTBSUSUSimmons	LG C Swanson Mitchell Swanson Mitchell Swanson Mitchell Swanson Mitchell Swanson Wasikowski	RG Clemens Clemens Clemens Clemens Clemens	RT TE Johnson Ledbetter Johnson Stevens Johnson Ledbetter Johnson Ledbetter Johnson Ledbetter	QB Hiller Hiller Hiller Hiller Hiller Hiller	RB West West West West West	WR(Z) Julien Julien Stevens Julien Julien	RB/WR/TE Thompson Williams Winchester
NIU Marshall Flom Varcadipane UI Marshall Flom Varcadipane TTU Marshall Flom Varcadipane TU Marshall Flom Varcadipane	RDEWLBDavidsonMcCornellDavidsonMcCornellDavidsonMcCornellDavidsonMcCornell	MLB Duclo Duclo Duclo Duclo Porter	SLB HB Porter Biggers Porter Biggers Biggers Porter Biggers Pritchard Biggers	FS Delmas Delmas Delmas Delmas Delmas	SS Wilson Wilson Armstrong Armstrong Wilson	CB Fryar Fryar Fryar Fryar Fryar	NICKEL Wilson Wilson
	24					\leq	
EXPLOSIVE PLAYS – 2008 Top 10 Explosive Plays - Overall Return – Aaron Winchester 57-yard kick return at Pass – Tim Hiller to Aaron Winchester 56 yards w Run – Brandon West 51 yards vs. Tennessee Tecl Pass – Tim Hiller to Branden Ledbetter 50 yards Pass – Tim Hiller to Schneider Julien 50 yards at Return – Louis Delmas 47-yard interception retur Pass – Tim Hiller to Brandon West 45 yards vs. 0 Run – Drew Burdi 42 run at Idaho (TD) Run – Tim Hiller 39 run vs. Ohio Return – Brandon West 38-yard kick return Run – Kirk Elsworth 36 yards vs. Tennessee Tech	s. Ternessee Tech h at Nebraska Nebraska n at Idaho (TD) hio (TD)		Most Explosive Re Aaron Winchester 5 Louis Delmas 47-yr Brandon West 38-y Louis Delmas 33-yr Brandon West 32-y Harrison Porter 31- Aaron Winchester 2 Brandon West 26-y Brandon West 26-y Brandon West 25-y Brandon West 25-y	i7-yard kick i ard intercept ard kick retu ard intercept ard kick retu yard intercep IO-yard kick retu ard kick retu ard kick retu ard kick retu ard kick retu ard kick retu ard kick retu	ion return at Idal Im ion return at Nel Im at Idaho otion return vs. C return vs. Tenne: Im vs. Northem I Im at Nebraska Im vs. Northem I return vs. Tenne: Im vs. Ohio	ho (TD) oraska Ohio ssee Tech Illinois Illinois	
Top 5 Most Explosive Pass Plays (18 yards or m Page — Tim Hiller to Aaron Winchester 56 yards w			Brandon West 22-y	ard kick retu	irn at Nebraska		

Interesting Explosive Stats

- WMU has five explosive plays over 50 yards
- Most explosive return (57 yards) came on Winchester's first career KOR
- Delmas' 47-yard interception return is a career long; first return for TD

• At least one explosive play from overall, pass, run and return has resulted in a TD

Blocked Kicks

E.J. Biggers vs. Ohio (PAT)

.

Safeties Josh Price at Idaho Zach Davidson vs. Ohio

 $\label{eq:Pass-Tim} \begin{array}{l} \mbox{Pass}-\mbox{Tim Hiller to Aaron Winchester 56 yards vs. Tennessee Tech} \\ \mbox{Pass}-\mbox{Tim Hiller to Branden Ledbetter 50 yards at Nebraska} \end{array}$

Pass - Tim Hiller to Schneider Julien 50 yards at Nebraska

 ${\rm Pass}-{\rm Tim}$ Hiller to Brandon West 45 yards vs. Ohio (TD) ${\rm Pass}-{\rm Tim}$ Hiller to Branden Ledbetter 33 yards at Nebraska

Top 5 Most Explosive Run Plays (10 yards or more) Run – Brandon West 51 yards vs. Tennessee Tech

Run - Drew Burdi 42 run at Idaho (TD)

Run - Brandon West 26 yards vs. Ohio (TD)

Run – Tim Hiller 39 run vs. Ohio Run – Kirk Elsworth 36 yards vs. Tennessee Tech

```
WEEK 7 • BUFFALO • OCT. 11 • UB STADIUM
```

GAME 7 - WESTERN MICHIGAN AT BUFFALO - GAME NOTES

WESTERN MICHIGAN INDIVIDUAL LEADERS

No

103

6

11

Att

220 151 68.6 1701 19 158.45

7 4 57.1 26 0 88.34

1 0 0.0 0 0 0.00

No Yds Lg TD Avg

43 481 28 5 11.2

30 303 50 4 10.1

25

TD FG PAT SAF Pts

7

5 0 0 0 30

No Yds Avg TD Lg

3 98 32.7 1 47

2 17 8.5 0 15 0

1

ST AT TT TFL SK INT

28 20 48 2.5 0.0 3

31

19 17 36 25 0.0 0

No Yds

9 39 4.3 0 9

2 24 12.0 0 16

No Yds Avg TD Lg

14 298 21.3 0 38

3 112 37.3

2 61 30.5 0 43

No

21

1

FGM FGA Pct Lg Blk 39

3 6 50.0

Yds

863

25 25.0 25 0 0

Avg Lg

41.1 54

287 35

0 0 0 42

3

31

7

22 0 31

31.0

38 1.0 0.0 2

Avg

TD

0

2008 Statistics All games RUSHING

Name

Brandon West

Drew Burdi

PASSING

Tim Hiller

Drew Burdi

RECEIVING Name

Juan Nunez

SCORING Name

Brandon West

Jamarko Simmons

INTERCEPTIONS Name

Louis Delmas

Harrison Porter

C.J. Wilson

DEFENSE

C.J. Wilson

Boston McCornell

PUNT RETURNS

Schneider Julien

E.J. Biggers KICK OFF RETURNS Name

Brandon West

Aaron Winchester

Schneider Julien

PUNTING

Ben Armer

Tim Balice

FIELD GOALS Name

John Potter

Name

Name

Name Louis Delmas

John Potter

Robert Arnheim

Jamarko Simmons

Branden Ledbetter

Name

Kirk Elsworth

G

BUFFALO INDIVIDUAL LEADERS

TD Avg Yds Lg 574 51 4 5.6 86 42 1 14.3 59 36 0 5.4 Pct TD Effic Comp Yds

11.5

31

Lg

57

120 ΤB

2 5

0

2

2008 Statistics All games						
RUSHING Name James Starks Brandon Thermilus Mario Henry	No 81 47 24	Yds 390 194 104	Lg 34 19 17	TD 1 4 0	Avg 4.8 4.1 4.3	
PASSING Name Drew Willy	Att 165	Comp 105	Pct 63.6	Yds 1299	TD 12	Effic 150.13
RECEIVING Name Naam Roosevelt Ernest Jackson Brett Hamlin	No 34 14 12	Yds 518 154 161	Lg 68 32 39	TD 4 3 2	Avg 15.2 11.0 13.4	
SCORING Name Ernest Jackson Naam Roosevelt Brandon Thermilus A.J. Principe	TD 4 4 4 0	FG 0 0 3	PAT 0 0 0 15	SAF 0 0 0 0	Pts 24 24 24 24	
INTERCEPTIONS Name John Syty Dominic Cook Justin Winters	No 2 1 1	Yds 21 0 5	Avg 10.5 0.0 5.0	TD 0 0 0	Lg 21 0 5	
DEFENSE Name Justin Winters Mike Newton Davont Shannon	ST 20 23 21	AT 29 19 17	TT 49 42 38	TFL 3.0 1.5 0.5	SK 1.0 0.0 0.0	INT 1 0 0
PUNT RETURNS Name Naam Roosevelt Brett Hamlin Ernest Jackson Tom Drewes	No 2 1 1 1	Yds 17 31 12 16	Avg 8.5 31.0 12.0 16.0	TD 0 0 0	Lg 13 31 12 16	
KICK OFF RETURNS Name Naam Roosevelt Ernest Jackson Mario Henry	No 5 5 3	Yds 89 184 90	Avg 17.8 36.8 30.0	TD 0 1 0	Lg 24 97 38	
PUNTING Name Peter Fardon	No 18	Yds 689	Avg 38.3	Lg 53	120 7	TB 0
FIELD GOALS Name A.J. Principe	FGM 3	FGA 5	Pct 60.0	Lg 35	Blk 1	

ME NOTES						
BUFFALO TEAM STATI	STICS					
2008 STATISTICS All games						
TEAM STATISTICS SCORING			UB 134		0PP 141	
Points Per Game			26.8		28.2	
FIRST DOWNS			105		107	
Rushing			43		37	
Passing			54		67	
Penalty			8		3	
RUSHING YARDAGE			604		641	
Yards gained rushing			734		738	
Yards lost rushing			130		97	
Rushing Attempts			178		152	
Average Per Rush			3.4		4.2 128.2	
Average Per Game TDs Rushing			120.8 5		128.2 11	
PASSING YARDAGE			0 1299		1316	
Att-Comp-Int			165-1		175-12	3-4
Average Per Pass			7.9	000	7.5	
Average Per Catch			12.4		10.7	
Average Per Game			259.8		263.2	
TDs Passing			12		6	
TOTAL OFFENSE			1903		1957	
Total Plays			343		327	
Average Per Play			5.5		6.0	
Average Per Game			380.6		391.4	
KICK RETURNS: #-YAR			19-43	1	23-508	
PUNT RETURNS: #-YAF			5-76		6-46	
INT RETURNS: #-YARD			4-26		3-25	
KICK RETURN AVERAG			22.7 15.2		22.1 7.7	
INT RETURN AVERAGE			15.2 6.5		1.1 8.3	
FUMBLES-LOST			7-4		7-5	
PENALTIES-YARDS			25-24	0	19-166	
Average Per Game			48.0		33.2	
PUNTS-YARDS			19-69	5	12-475	
Average Per Punt			36.6		39.6	
Net punt average			34.2		31.6	
TIME OF POSSESSION			32:06		27:54	
3RD-DOWN CONVERS	IONS		29/67	1	34/64	
3rd-Down Pct			43%		53%	
4TH-DOWN CONVERSI	ONS		8/11		2/6	
4th-Down Pct SACKS BY-YARDS			73% 5-41		33% 13-78	
MISC YARDS			-3		0	
TOUCHDOWNS SCORE	D		18		17	
FIELD GOALS-ATTEMP			3-5		7-10	
ON-SIDE KICKS			1-1		0-1	
RED-ZONE SCORES			13-16	81 %	19-21 9	90%
RED-ZONE TOUCHDOW	VNS		10-16	63%	15-21 7	1%
PAT-ATTEMPTS			15-16		16-16 1	
ATTENDANCE			34,98		129,09	
Games/Avg Per Game Neutral Site Games			2/17,4	194	3/43,03 0/0	81
SCORE BY QUARTERS						
	1st	2nd	3rd	4th	OT	Total
Buffalo	30	33	34	37		134
Opponents	17	51	37	36		141

GAME 7 - WESTERN MICHIGAN AT BUFFALO - GAME NOTES

MID-AMERICAN CONFERENCE

WEST DIVISION

Akro Buff

Tem

Bow

Miar Kent Ohio

		MAC	;	OVERALL			
	W	L	PCT.	W	L	PCT.	
Ball State	3	0	1.000	6	0	1.000	
Western Michigan	3	0	1.000	5	1	.833	
Central Michigan	2	0	1.000	3	2	.600	
Northern Illinois	1	1	.500	2	3	.400	
Toledo	1	1	.500	1	4	.200	
Eastern Michigan	1	2	.333	2	4	.333	

EAST DIVISION

		MAC	;	OVERALL				
	W	L	PCT.	W	L	PCT.		
n	1	1	.500	3	3	.500		
alo	1	1	1.000	2	3	.400		
ple	1	2	.333	2	4	.333		
ling Green	0	1	.000	2	3	.400		
ni	0	1	.000	1	4	.200		
State	0	2	.000	1	5	.167		
	0	2	.000	1	5	.167		

LAST WEEK'S RESULTS

Oct. 4 (Saturday) Akron 30, Kent State 27 (OT) * Western Michigan 41, Ohio 20 * Temple 28, Miami 10 * Eastern Michigan 24, Bowling Green 21 * Tennessee 13, Northern Illinois 9 Ball State 31, Toledo 0 *

THIS WEEK'S SCHEDULE

Oct. 11 (Saturday) Toledo at Michigan, 12 p.m. Eastern Michigan at Army, 1 p.m. Kent State vs. Ohio, 2:30 p.m. * Buffalo vs. Western Michigan, 3:30 p.m. * Miami at Northern Illinois, 4 p.m. * Central Michigan vs. Temple, 4 p.m. * Akron vs. Bowling Green, 6 p.m. * No. 25 Ball State at Western Kentucky, 6 p.m.

All times are local to home team and subject to change * Mid-American Conference (MAC) contest



NEBRASKA (3-2, 0-1 Big 12) THIS WEEK: at No. 7 Texas Tech, Oct. 11, 2 p.m. (FSN) LAST: vs. No. 3/2 Missouri - L, 17-52

NEXT: at Iowa State (Oct. 18)



NORTHERN ILLINOIS (2-3, 1-1 MAC) THIS WEEK: vs. Miami, Oct. 11, 4 p.m. (CSN Chicago) LAST: at Tennessee - L, 9-13

NEXT: vs. Toledo (Oct. 18)



IDAHO (1-5, 0-2 WAC) THIS WEEK: at Fresno State, Oct. 11, 7 p.m. (BSN) LAST: vs. Nevada - L, 14-49

NEXT: at Louisiana Tech (Oct. 18)



TENNESSEE TECH (3-3, 0-1 OVC) THIS WEEK: at Murray State, Oct. 11, 3 p.m. LAST: vs. Eastern Kentucky - L, 12-33

NEXT: vs. Tennessee-Martin (Oct. 16)



TEMPLE (2-4, 1-2 MAC) THIS WEEK: at Central Michigan, Oct. 11, 4 p.m. LAST: at Miami - W, 28-10

NEXT: Open Week



OHIO (1-5, 0-2 MAC) THIS WEEK: at Kent State, Oct. 11, 2:30 p.m. (FSN Ohio) LAST: at Western Michigan - L, 20-41

NEXT: Open Week



BUFFALO (2-3, 1-1 MAC) THIS WEEK: vs. Western Michigan, Oct. 11, 3:30 p.m. (TimeWarner Sports Network) NEXT: vs. Army (Oct. 18) LAST: Open Week



CENTRAL MICHIGAN (3-2, 2-0 MAC) THIS WEEK: vs. Temple, Oct. 11, 4 p.m. LAST: Open Week

NEXT: vs. Western Michigan (Oct. 18)

EASTERN MICHIGAN (2-4, 1-2 MAC) THIS WEEK: at Army, Oct. 11, 1 p.m. LAST: at Bowling Green - W, 24-21

NEXT: vs. Akron (Oct. 18)



ILLINOIS (3-2, 1-1 BIG TEN) THIS WEEK: vs. Minnesota, Oct. 11, 11 a.m. (ESPN) LAST: at Michigan - W, 45-20

NEXT: vs. Indiana (Oct. 18)



TOLEDO (1-4, 1-1 MAC) THIS WEEK: at Michigan, Oct. 11, 12 p.m. (Big Ten Network) LAST: vs. Ball State - L, 0-31

NEXT: at Northern Illinois (Oct. 18)



NO. 25 BALL STATE (6-0, 3-0 MAC) THIS WEEK: at Western Kentucky, Oct. 11, 6 p.m. LAST: at Toledo - W, 31-0

All times local to home teams National Polls: Associate Press/USA Today NEXT: Open Week

30 _____ _____ 40 30 ______ _____ _____



LG

72 • Anthony Parker • 6-5 • 305 • RFr. 65 • Phillip Swanson • 6-4 • 307 • So. 63 • Paul Wasikowski • 6-3 • 291 • Jr. 61 • Nick Clemens • 6-5 • 307 • So. 76 • Steve Ellingsen • 6-4 • 307 • Sr. 79 • Jonathan Jack • 6-6 • 340 • RFr. 60 • Nick Mitchell • 6-1 • 290 • So.

RG

58 • Lee Pethan • 6-4 • 285 • RFr.

67 • Rob Johnson • 6-5 • 338 • Sr. 76 • Steve Ellingsen • 6-4 • 307 • Sr.

RT

WR(X) 81 • Juan Nunez • 6-0 • 172 • So.

5 • Deshon Lawrence • 6-0 • 175 RFr. 83 • Jordan White • 6-0 • 206 • So.



LT

27 · Jamarko Simmons · 6-2 · 234 · Sr. 89 • Seth Patterson • 6-3 • 185 • Fr.

TE

WR (Z) 11 • Schneider Julien • 5-10 • 175 • Sr. 10 _____ ____ ____ ____

82 • Branden Ledbetter • 6-5 • 230 • Sr. 84 • Matt Stevens • 6-4 • 243 • Jr. 42 • Chad Baliko • 6-3 • 239 • Jr.

20 • Caleb Clark • 6-2 • 212 • Jr.

3 • Tim Hiller • 6-5 • 228 • Jr. 18 • Drew Burdi • 6-1 • 198 • So. 12 • Robert Arnheim • 6-2 • 180 • RFr.

LDE

54 • Greg Marshall • 6-0 • 245 • Sr.

98 • Cory Flom • 6-4 • 276 • Sr. 80 • Fernand Kashama • 6-3 • 221 • Sr. 93 • John Russell • 6-3 • 269 • Sr.

NG

99 • Nick Varcadipane • 6-2 • 285 • Sr. 90 • Zach Davidson • 6-2 • 239 • Sr. 95 • Chris Pvant • 6-3 • 269 • So. 68 · Cody Cielenski · 6-2 · 280 · Jr.

B

59 • Dustin Duclo • 5-10 • 225 • Sr.

47 • Mitch Zajac • 6-1 • 220 • Fr.



RB 2 • Brandon West • 5-10 • 188 • Jr.

22 • Glenis Thomspon • 5-8 • 210 • Jr.

40 • Kirk Elsworth • 6-0 • 225 • Sr.

B 35 • Austin Pritchard • 6-4 • 233 • Jr.

51 • Harrison Porter • 6-0 • 220 • So. 29 • Scott Gajos • 6-0 • 223 • Jr.

CB

26 • C.J. Wilson • 6-2 • 206 • Sr. 33 • Mario Armstrong • 6-0 • 188 • So. 28 • Keith Dixson • 6-1 • 185 • RFr.

PAT

66 • Chris Kelly • 5-10 • 210 • Jr.

SS

6 • Londen Fryar • 5-11 • 192 • Sr. 15 • Andy Dorcely • 6-0 • 194 • Jr.

P

37 • Ben Armer • 5-10 • 201 • RFr. 36 • Tim Balice • 5-11 • 195 • So.

11 • Schneider Julien • 5-10 • 170 • Sr. 1 • E.J. Biggers • 6-0 • 180 • Sr.

HB

1 • E.J. Biggers • 6-0 • 180 • Sr. 19 • Josh Price • 6-0 • 195 • Fr.

KO

17 • John Potter • 6-2 • 195 • Fr.

66 • Chris Kelly • 5-10 • 210 • Jr.

SNAP 69 • Tom Harrington • 6-0 • 223 • So. 9 · Louis Delmas · 5-11 · 196 · Sr. 34 • Jamail Berry • 6-0 • 190 • So.

FS

B

43 • Boston McCornell • 6-1 • 233 • Sr.

41 • Dan Krasinski • 6-0 • 212 • Jr.

FG 17 • John Potter • 6-2 • 195 • Fr. 66 • Chris Kelly • 5-10 • 210 • Jr.

36 • Tim Balice • 5-11 • 195 • So. 37 • Ben Armer • 5-10 • 201 • RFr. 17 • John Potter • 6-2 • 195 • Fr.

2 • Brandon West • 5-10 • 169 • Jr. 23 • Aaron Winchester • 5-9 • 190 • Fr.

							2	008 BRONCO NI	JME	RICAL ROST	ΓER					
_	NO	NAME	POS	HT	WT	ELG/CL	HOMETOWN	LAST SCHOOL	NO	NAME	POS	HT	WT	ELG/CL	HOMETOWN	LAST SCHOOL
_	1	E.J. Biggers •••	CB	6-0	180	Sr./Sr.	North Miami Beach, Fla	a. North Miami Beach HS	50	Kyle Lackner	DE	6-3	230	Fr./Fr.	Naperville, III.	Naperville North HS
	1	Doug Wiggins ^%	S	5-11	197	So./So.	North Miami Beach, Fla	 North Miami Beach HS 	51	Harrison Porter •	LB	6-0	220	So./So.	Fort Lauderdale, Fla.	Dillard HS
_	2	Brandon West ••	RB	5-10	188	Jr./Jr.	Brunswick, Ga.	Camden County HS	52	Joe Smith !#	LB	5-10	230	Fr./Fr.	Three Rivers, Mich.	Mendon HS
_	3	Tim Hiller ••	QB	6-5	228	Jr./Sr.	Orrville, Ohio	Orrville HS	53	Matt Pickens •	LB	6-0	215	So./Jr.	Bloomfield, Mich.	Brother Rice HS
)	4	Jamelle Murray	WR	5-8	167	So./Jr.	Delray, Fla.	Atlantic HS	54	Greg Marshall • • •	DE	6-1	245	Sr./Sr.	Portage, Mich.	Northern HS
)	5	Deshon Lawrence	WR	6-0	175	R-Fr./So.	College Park, Ga.	Westlake HS	55	Doug Scott	LB	6-3	210	Fr./Fr.	San Diego, Calif.	Cathedral Catholic HS
_	6	Londen Fryar ••• Jamie Simpson	CB RB	5-11 6-1	192 237	Sr./5th Fr./Fr.	Jobstown, N.J. Dowagiac, Mich.	Holy Cross HS Dowagiac Union HS	57	Ryan Byrne ^	DT	6-0	275	Fr./Fr.	Woodstock, Ga.	Etowah HS
_	8	Kelly Dawsey	СВ	6-0	257	Fr./Fr.	Valdosta, Ga.	Lowndes HS	58	Lee Pethan	OL	6-4	285	R-Fr./So.	Hilbert, Wis.	Hilbert HS
	9	Louis Delmas •••	FS	6-0	196	Sr./Sr.	North Miami Beach, Fla		59	Dustin Duclo •••	LB	5-11	205	Sr./5th	Southgate, Mich.	Anderson HS
_	5	Edulo Delinido	10	00	100	01./01.	Nor ar miarri Deach, ric		55	Dustin Ducio	LD	0 11	220	01,7001	ooutigate, mien.	Anderson no
	10	Dennis Reedy	QB	6-3	200	Sr./5th	South Lyon, Mich.	South Lyon HS	60	Nick Mitchell	0L	6-1	290	So./Jr.	Palatine. III.	William Friend HS
_	11	Schneider Julien •	ŴŔ	5-10	175	Sr./Sr.	Miami, Fla.	Foothill CC	61	Nick Clemens •	0L	6-5	307	So./Jr.	Waunakee, Wisc.	Waunakee HS
)	12	Robert Arnheim	QB	6-2	195	R-Fr./So.	Orlando, Fla.	Edgewater HS	62	Kevin Galeher	OT	6-5	295	Fr./Fr.	Evergreen Park, III.	St. Rita HS
<u> </u>	14	Alex Carder	QB	6-2	205	Fr./Fr.	Shawnee, Kan.	Shawnee Mission Northwest HS	63	Paul Wasikowski ••	С	6-3	291	Jr./Sr.	Cudahy, Wis.	Cudahy HS
_	15	Andy Dorcely • •	FS	6-0	194	Jr./Jr.	Miami, Fla.	North Miami Beach HS	64	Sam Jaeger	0L	6-5	321	Fr./Fr.	Westville, Ind.	Chesteron HS
_	16	Anthony Williams	TE	6-3	230	So./Jr.	Miami, Fla.	Miami Edison HS	65	Phillip Swanson •	OG	6-4	307	So./Jr.	Grand Haven, Mich.	Grand Haven HS
	17	John Potter	K	6-2	195	Fr./Fr.	Grand Haven, Mich.	Grand Haven HS	66	Chris Kelly	K	5-10	210	Jr./Jr.	Walled Lake, Mich.	Walled Lake Central HS
_	18	Drew Burdi	QB	6-1	198	So./Jr.	Downers Grove, III.	Downers Grove HS	66	Alexander Starkey ^	OL	6-4	280	Fr./Fr.	Winter Park, Fla.	Lake Howell HS
_	19	Josh Price	CB	6-0	195	Fr./Fr.	Jacksonville, Fla.	Terry Parker HS	67	Rob Johnson • • •	OT	6-5	338	Sr./5th	Grand Blanc, Mich.	Grand Blanc HS
							0 1	D 1/ # 10	68	Cody Cielenski •	DT	6-2	280	Jr./Sr.	Downers Grove, III.	North HS
)	20	Caleb Clark	WR	6-2	212	Jr./Sr.	Calgary, Alberta	Bow Valley HS	69	Tom Harrington ••	LS	6-0	223	Jr./Jr.	Chicago, III.	St. Rita HS
_	21 22	Ravelle Sadler Glenis Thompson ••	CB RB	5-10 5-8	175 210	Fr./Fr.	Cincinnati, Ohio West Palm Beach, Fla.	Colerain HS	70	Anthony Dorker	01	65	205	D Er /Co	Miami Ela	North Miami Booch US
_	22	Aaron Winchester	RB	5-8 5-9	210 190	Jr./Jr. Fr./Fr.		Palm Beach Lake HS North Miami Beach HS	72 73	Anthony Parker Kevin Fretz !#	OL OL	6-5 6-3	305 233	R-Fr./So. Fr./Fr.	Miami, Fla. Kalamazoo. Mich.	North Miami Beach HS Kalamazoo Central HS
	23 25	Aaron winchester Alex Jagels ^#	0B	5-9 6-3	190 210	Fr./Fr. So./Jr.	North Miami Beach, Fla Rochester, Mich.	Rochester HS	73 76	Kevin Fretz !# Steve Ellingsen • •	OL OT	6-3 6-4	233 307	Fr./Fr. Sr./Sr.	Kalamazoo, Mich. Crown Point, Ind.	Crown Point HS
_	25 25	David Lewis	QB CB	6-3 5-10	210 170	50./Jr. So./So.	Deerfield Beach, Fla.	Deerfield Beach HS	76 77	Matt Lochmann	OT	6-4 6-4	307 299	Sr./Sr. Jr./Sr.	Hartland, Wis.	Arrowhead HS
_	25 26	Caleb Morris ^#	K	6-0	210	30./30. So./Jr.	Coudersport, Pa.	Coudersport HS	79	Jonathan Jack	OL	6-6	299 340	R-Fr./So.	Matteson. III.	Marian Catholic HS
_	26	C.J. Wilson •••	SS	6-2	206	Sr./5th	Chicago, III.	North Chicago HS	10	sonaanan saon	01	00	010	1111,000	maccoon, m.	
	27	Jamarko Simmons ••		6-2	234	Sr./5th	Flint, Mich.	Central HS	80	Fernand Kashama •	DE	6-3	221	Sr./5th	Toronto, Ontario	Notre Dame SS
	27	Vernon Stewart ^#	SS	5-11	190	R-Fr./So.	Canton, Mich.	Plymouth HS	80	E.J. Riley ^!#	WR	6-0	180	Fr./Fr.	Portage, Mich.	Portage Central HS
_	28	Keith Dixson	CB	6-1	185	R-Fr./So.	Flint, Mich.	Harmony PS	81	Juan Nunez •	WR	6-0	172	So./So.	Miami, Fla.	Miami Carol City HS
_	29	Scott Gajos •	SS	6-0	223	Jr./Sr.	Warren, Mich.	Fitzgerald HS	82	Branden Ledbetter ••	• TE	6-5	230	Sr./5th	Fort Lauderdale, Fla.	St. Thomas Aquinas HS
								-	83	Jordan White •	WR	6-0	206	So./Jr.	North Ridgeville, Ohio	North Ridgeville HS
_	30	Dervon Wallace	WR	6-0	180	R-Fr./So.	Stone Mountain, Ga.	Tower HS	84	Matt Stevens •	TE	6-4	243	Jr./Sr.	Wheaton, III.	Warrenville South HS
_	31	Paul Dreher !#	TE	6-5	260	Fr./Fr.	Buchanan, Mich.	Niles HS	85	Blake Hammond	TE	6-5	236	Fr./Fr.	Mokena, III.	Lincoln Way East HS
_	32	James O'Neill	TE	6-5	235	So./Jr.	Grand Haven, Mich.	Grand Haven HS	86	Scott Hinds	WR	6-3	190	Fr./Fr.	Fort Myers, Fla.	Fort Myers Highland HS
)	33	Mario Armstrong •	SS	6-0	188	So./So.	Warner Robbins, Ga.	Northside HS	87	Jeff Zipfel	TE	6-6	215	Fr./Fr.	Ixonia, Wis.	Kettle Moraine HS
<u> </u>	34	Jamail Berry	SS	6-0	190	So./Jr.		yville CC (Kan.)/William Penn HS	89	Seth Patterson	WR	6-3	185	Fr./Fr.	Round Rock, Texas	Stony Point HS
_	34	Eric Monette ^!#	WR	6-5	180	Fr./Fr.	Portage, Mich.	Portage Central HS	00	Zeek Devideen	55	~ ~	057	0/544	Desire Wie	Westington Ded. 10
	35	Austin Pritchard • •	LB P	6-4 5-11	233 195	Jr./Sr.	Lebanon, Ohio	Lebanon HS	90	Zach Davidson • • •	DE DT	6-2 6-2	257 270	Sr./5th	Racine, Wis.	Washington Park HS
_	36 36	Tim Balice Jaron Deshazor ^#	RB	5-11 5-8	195	So./Jr. R-Fr./So.	lonia, Mich. Portage, Mich.	Ionia HS Portage Central HS	91 92	Grant Nemeth • Drew Nowak	DE	6-2 6-4	270 250	Sr./Sr. Fr./Fr.	Wheaton, III. Green Bay, Wis.	Warrenville South HS De Pere HS
_	30	Ben Armer	P	5-10	201	R-Fr./So.	Janesville, Wis.	Portage Central HS Parker HS	92 93	John Russell	DE	6-3	269	Sr./Sr.	Loganville, Ga.	The Hun School
_	38	Chris Prom	TE	6-4	2201	Fr./Fr.	Saukville, Wis.	Port Washington HS	94	Deauntay Legrier	DE	6-1	200	Fr./Fr.	Rochelle, Ga.	Wilcox County HS
<u> </u>	39	Waymon Ross	LB	6-1	225	Fr./Fr.	Marathon, Fla.	Marathon HS	95	Chris Pyant	DT	6-3	269	So./Jr.	Farmington Hills, Mich.	Harrison HS
		najmon noce	20	• -	220	,	maracitori, ritar	marationing	96	Weston Peiffer	DE	6-4	245	Fr./Fr.	Chaska, Minn.	Chaska HS
_	40	Kirk Elsworth ••	RB	6-0	225	Sr./Sr.	Goodrich, Mich.	Goodrich HS	97	Freddie Bishop	DE	6-4	247	Fr./Fr.	Inkster, Mich.	Carleton Airport HS
_	40	Matt Murphy ^#	LB	6-1	218	So./So.	Palos Heights, III.	Drake/St. Rita HS	98	Cory Flom • • •	NG	6-4	276	sr./5th	Prior Lake, Minn.	Academy of Holy Angels
	41	Dan Krasinski	LB	6-0	212	Jr./Sr.	Mattawan, Mich.	Mattawan HS	99	Nick Varcadipane •••		6-2	285	Sr./5th	Totowa, N.J.	Passaic Valley HS
_	42	Chad Baliko #	TE	6-3	239	Jr./Sr.	Fenton, Mich.	Brighton HS						-		
_	42	Jason Polmanteer ^!#	LB	6-4	235	Fr./Fr.	Battle Creek, Mich.	Gull Lake HS		tters earned						
	43	Boston McCornell •	LB	6-1	233	Sr./Sr.	Macon, Ga.	Georgia MS		plicate Number						
_	43	Austin Zenere !#	WR	6-2	190	Fr./Fr.	Frankfort, III.	Lincoln Way East HS		alk-on						
	45	Shaun Vernon #	LB	5-11	220	R-Fr./So.	Lake Orion, Mich.	Lake Orion HS		ill sit out 2008 season di				o		o 1 1 1 1 1 1 1 1 1 1 1 1 1 1 1 1 1 1 1
_	46	Patrick Lefere ^!#	WR	6-0	175	Fr./Fr.	Jackson, Mich.	Jackson Lumen Christi HS	HS =	High School; CC = Comr	nunity Co	oilege; JC	= Junior	College; SS	= Secondary School; PS = Pre	p School; MS = Military School
-	46	Desman Stephen •	CB	6-0	190	Sr./5th	Flint, Mich.	Central HS								
_	47	Brooks Bunbury ^#	K	5-8	188	So./Jr.	Leland, Mich.	Central HS								
-	47	Mitch Zajac	ILB	6-1	220	Fr./Fr.	Holt, Mich.	Holt HS								
-	48	Justin Braska ••	DE	6-4	234	Jr./Sr.	DeWitt, Mich.	DeWitt HS								
-																
_																
_																
-																
-																
_																
_																
_																
_																
=																
<u> </u>																

_						2	008 BRONCO ALI	PHAB	ETICAL RO	STE	R				
NO	NAME	POS	HT	WT	ELG/CL	HOMETOWN	LAST SCHOOL	NO	NAME	POS	HT	WT	ELG/CL	HOMETOWN	LAST SCHO
37	Ben Armer	P	5-10	201	,	Janesville, Wis.	Parker HS	54		DE	6-1	245	'		Northern
					R-Fr./So.				Greg Marshall • • •				Sr./Sr.	Portage, Mich.	
— 33	Mario Armstrong •	SS	6-0	188	So./So.	Warner Robbins, Ga	Northside HS	43	Boston McCornell •	LB	6-1	233	Sr./Sr.	Macon, Ga.	Georgia M
12	Robert Arnheim	QB	6-2	195	R-Fr./So.	Orlando, Fla.	Edgewater HS	60	Nick Mitchell	OL	6-1	290	So./Jr.	Palatine, III.	William Friend I
								26	Caleb Morris ^#	Κ	6-0	210	So./Jr.	Coudersport, Pa.	Coudersport I
36	Tim Balice	Р	5-11	195	So./Jr.	Ionia, Mich.	Ionia HS	40	Matt Murphy ^#	LB	6-1	218	So./So.	Palos Heights, III.	Drake/St. Rita I
42	Chad Baliko #	TE	6-3	239	Jr./Sr.	Fenton, Mich.	Brighton HS	4	Jamelle Murray	WR	5-8	167	So./Jr.	Delray, Fla.	Atlantic
34	Jamail Berry	SS	6-0	190	So./Jr.	New Castle Del Co	ffeyville CC (Kan.)/William Penn HS								
1	E.J. Biggers •••	CB	6-0	180	Sr./Sr.	North Miami Beach,		91	Grant Nemeth •	DT	6-2	270	Sr./Sr.	Wheaton, III.	Warrenville South
	00				,								'		
97	Freddie Bishop	DE	6-4	247	Fr./Fr.	Inkster, Mich.	Carleton Airport HS	92	Drew Nowak	DE	6-4	250	Fr./Fr.	Green Bay, Wis.	De Pere
- 48	Justin Braska ••	DE	6-4	234	Jr./Sr.	DeWitt, Mich.	DeWitt HS	81	Juan Nunez •	WR	6-0	172	So./So.	Miami, Fla.	Miami Carol City
47	Brooks Bunbury ^#	K	5-8	188	So./Jr.	Leland, Mich.	Central HS								
18	Drew Burdi	QB	6-1	198	So./Jr.	Downers Grove, III.	Downers Grove HS	32	James O'Neill	TE	6-5	235	So./Jr.	Grand Haven, Mich.	Grand Haven
57	Ryan Byrne	DT	6-0	275	Fr./Fr.	Woodstock, Ga.	Etowah HS								
_	<i></i>				'			72	Anthony Parker	OL	6-5	305	R-Fr./So.	Miami, Fla.	North Miami Beach
14	Alex Carder	QB	6-2	205	Fr./Fr.	Shawnee, Kan.	Shawnee Mission Northwest HS	89	Seth Patterson	WR	6-3	185	Fr./Fr.	Round Rock, Texas	Stony Point
68		DT	6-2	200	,		North HS		Weston Peiffer	DE	6-4	245			,
	Cody Cielenski •				Jr./Sr.	Downers Grove, III.		96					Fr./Fr.	Chaska, Minn.	Chaska
20	Caleb Clark	WR	6-2	212	Jr./Sr.	Calgary, Alberta	Bow Valley HS	58	Lee Pethan	OL	6-4	285	R-Fr./So.	Hilbert, Wis.	Hilbert
- 61	Nick Clemens •	OL	6-5	307	So./Jr.	Waunakee, Wisc.	Waunakee HS	53	Matt Pickens •	LB	6-0	215	So./Jr.	Bloomfield, Mich.	Brother Rice
24	Bobby Crawford	RB	5-7	191	So./Jr.	Lauderdale Lakes, F	a. Saint Thomas Aquinas HS	51	Harrison Porter •	LB	6-0	220	So./So.	Fort Lauderdale, Fla.	Dillard
	,				,			17	John Potter	Κ	6-2	195	Fr./Fr.	Grand Haven, Mich.	Grand Haven
90	Zach Davidson •••	DE	6-2	257	Sr./5th	Racine, Wis.	Washington Park HS	19	Josh Price	CB	6-0	195	Fr./Fr.	Jacksonville. Fla.	Terry Parker
					,		0						,		
8	Kelly Dawsey	CB	6-0	177	Fr./Fr.	Valdosta, Ga.	Lowndes HS	35	Austin Pritchard ••	LB	6-4	233	Jr./Sr.	Lebanon, Ohio	Lebanon
9	Louis Delmas •••	FS	6-0	196	Sr./Sr.	North Miami Beach,	Fla. North Miami Beach HS	38	Chris Prom	TE	6-4	220	Fr./Fr.	Saukville, Wis.	Port Washington
36	Jaron Deshazor ^#	RB	5-8	190	R-Fr./So.	Portage, Mich.	Portage Central HS	95	Chris Pyant	DT	6-3	269	So./Jr.	Farmington Hills, Mich.	Harrison
28	Keith Dixson	CB	6-1	185	R-Fr./So.	Flint, Mich.	Harmony PS							- '	
- 15	Andy Dorcely • •	FS	6-0	194	Jr./Jr.	Miami, Fla.	North Miami Beach HS	80	E.J. Riley ^!#	WR	6-0	180	Fr./Fr.	Portage, Mich.	Portage Central
	, ,				,	- , -						200	,		•
31	Paul Dreher !#	TE	6-5	260	Fr./Fr.	Buchanan, Mich.	Niles HS	10	Dennis Reedy	QB	6-3		Sr./5th	South Lyon, Mich.	South Lyon
59	Dustin Duclo •••	LB	5-11	225	Sr./5th	Southgate, Mich.	Anderson HS	39	Waymon Ross	LB	6-1	225	Fr./Fr.	Marathon, Fla.	Marathon
								93	John Russell	DT	6-3	269	Sr./Sr.	Loganville, Ga.	The Hun Sch
76	Steve Ellingsen ••	OT	6-4	307	Sr./Sr.	Crown Point, Ind.	Crown Point HS								
40	Kirk Elsworth ••	RB	6-0	225	Sr./Sr.	Goodrich, Mich.	Goodrich HS	21	Ravelle Sadler	CB	5-10	175	Fr./Fr.	Cincinnati, Ohio	Colerain
					- / -			55	Doug Scott	LB	6-3	210	, Fr./Fr.	San Diego, Calif.	Cathedral Catholic
98	Cory Flom • • •	NC	6-4	076	Cr /Eth	Driar Laka Minn	Acadamy of Haly Angola	27	•	• WR	6-2	234	,	0,	
		NG		276	Sr./5th	Prior Lake, Minn.	Academy of Holy Angels		Jamarko Simmons ••				Sr./5th	Flint, Mich.	Central
- 73	Kevin Fretz !#	OL	6-3	233	Fr./Fr.	Kalamazoo, Mich.	Kalamazoo Central HS	7	Jamie Simpson	RB	6-1	237	Fr./Fr.	Dowagiac, Mich.	Dowagiac Unior
6	Londen Fryar •••	CB	5-11	192	Sr./5th	Jobstown, N.J.	Holy Cross HS	52	Joe Smith !#	LB	5-10	230	Fr./Fr.	Three Rivers, Mich.	Mendor
								66	Alexander Starkey ^	OL	6-4	280	Fr./Fr.	Winter Park, Fla.	Lake Howel
29	Scott Gajos •	SS	6-0	223	Jr./Sr.	Warren, Mich.	Fitzgerald HS	46	Desman Stephen •	CB	6-0	190	Sr./5th	Flint, Mich.	Central
62	Kevin Galeher	OT	6-5	295	Fr./Fr.	Evergreen Park, III.	St. Rita HS	84	Matt Stevens •	TE	6-4	243	Jr./Sr.	Wheaton, III.	Warrenville South
02	Nevin Galenei	01	0-0	233	11./11.	Lveigieen raik, in.	51. 1118 115				5-11		,		
05								27	Vernon Stewart ^#	SS		190	R-Fr./So.	Canton, Mich.	Plymouth
85	Blake Hammond	TE	6-5	236	Fr./Fr.	Mokena, III.	Lincoln Way East HS	65	Phillip Swanson •	OL	6-4	307	So./Jr.	Grand Haven, Mich.	Grand Haven
69	Tom Harrington • •	LS	6-0	223	Jr./Jr.	Chicago, III.	St. Rita HS								
— 3	Tim Hiller ••	QB	6-5	228	Jr./Sr.	Orrville, Ohio	Orrville HS	22	Glenis Thompson ••	RB	5-8	210	Jr./Jr.	West Palm Beach, Fla.	Palm Beach Lake
86	Scott Hinds	WR	6-3	190	Fr./Fr.	Fort Myers, Fla.	Fort Myers Highland HS								
								99	Nick Varcadipane	DT	6-2	285	Sr./5th	Totowa, N.J.	Passaic Valley
79	Jonathan Jack	OL	6-6	340	R-Fr./So.	Matteson, III.	Marian Catholic HS	45	Shaun Vernon #	LB	5-11	220	R-Fr./So.	Lake Orion, Mich.	Lake Orion
- 64		OL	6-5	321	,	Westville, Ind.	Chesteron HS	75		LD	0 11	220	NT1./00.	Lune onon, mien.	Lune onon
	Sam Jaeger				Fr./Fr.				5 W I		~ ~	400	D. E. (0	o	-
25	Alex Jagels ^#	QB	6-3	210	So./Jr.	Rochester, Mich.	Rochester HS	30	Dervon Wallace	WR	6-0	180	R-Fr./So.	Stone Mountain, Ga.	Tower
67	Rob Johnson •••	OT	6-5	338	Sr./5th	Grand Blanc, Mich.	Grand Blanc HS	63	Paul Wasikowski 🔹	С	6-3	291	Jr./Sr.	Cudahy, Wis.	Cudahy
11	Schneider Julien •	WR	5-10	175	Sr./Sr.	Miami, Fla.	Foothill CC	2	Brandon West • •	RB	5-10	188	Jr./Jr.	Brunswick, Ga.	Camden County
_					,			83	Jordan White •	WR	6-0	206	So./Jr.	North Ridgeville, Ohio	North Ridgeville
80	Fernand Kashama •	DE	6-3	221	Sr./5th	Toronto, Ontario	Notre Dame SS	1	Doug Wiggins %	S	5-11	197	So./So.	North Miami Beach, Fla.	North Miami Beach
66	Chris Kelly	K	5-10	210	Jr./Jr.	Walled Lake, Mich.	Walled Lake Central HS	23	Aaron Winchester	RB	5-9	190	Fr./Fr.	North Miami Beach, Fla.	North Miami Beach
41	Dan Krasinski	LB	6-0	212	Jr./Sr.	Mattawan, Mich.	Mattawan HS	16	Anthony Williams	TE	6-3	230	So./Jr.	Miami, Fla.	Miami Edison
-								26	C.J. Wilson •••	SS	6-2	206	Sr./5th	Chicago, III.	North Chicago
50	Kyle Lackner	DE	6-3	230	Fr./Fr.	Naperville, III.	Naperville North HS								
5	Deshon Lawrence	WR	6-0	175	, R-Fr./So.	College Park, Ga.	Westlake HS	47	Mitch Zajac	ILB	6-1	220	Fr./Fr.	Holt, Mich.	Holt
82	Branden Ledbetter •		6-5	230	Sr./5th	Fort Lauderdale. Fla		43	Austin Zenere !#	WR	6-2	190	Fr./Fr.	Frankfort, III.	Lincoln Way East
	Patrick Lefere ^!#	WR	6-0	230 175		Jackson, Mich.	Jackson Lumen Christi HS			TE	6-6	215			
- 46					Fr./Fr.			õí	Jeff Zipfel	ιĽ	0-0	210	Fr./Fr.	Ixonia, Wis.	Kettle Moraine
94	Deauntay Legrier	DE	6-1	240	Fr./Fr.	Rochelle, Ga.	Wilcox County HS								
25	David Lewis	CB	5-10	170	So./So.	Deerfield Beach, Fla	Deerfield Beach HS		etters earned						
77	Matt Lochmann	OT	6-4	299	Jr./Sr.	Hartland, Wis.	Arrowhead HS	^ Di	plicate Number						
_					-				alk-on						
									ill sit out 2008 season d	ue to NC	AA transfe	er rules			
									I 2008 Walk-on		. e i ci ci ci i ci i ci i				
								:10	12000 Walk-011						
_															
_															
						1/	win Colober				- 14/	nton P	oiffor		
WN	IU FOOTBALL PRON	UNCIATI	ON GUID)E			evin Galeher		GALE • hr			ston P			PIE∙fr
						S	am Jaeger		YAY•gr		Lee	Petha	in		PET • on
	nail Berry						ernand Kashama		kuh•SHAH•muh			e Sab			SAY • bok
Co	dy Cielenski			see •	uh•LEN•	SKEE									
	/Ryan Cubit					∩∙hit ^D	eauntay Legrier	D•AH	N∙tay luh∙GREER				adipane	var•k	AD•eh•pain
							eshon Lawrence		deh•SHAWN		Der	von W	allace		der • VON
Tin	n Daoust				D	owsi			mc • CORN • uhl				kowski	\\/\/LIC	
An	dy Dorcely					•slee B	oston McCornell							WARS • e	h•kow•skee
						i i i i i i i i i i i i i i i i i i i	melle Murray		juh • MELL		Mit	ch Zaji	ac		ZAY•jak
	stin Duclo				- 000	D•klo	us at NIs as atla		NEh • meth		loff	rey Zip	fol		715
	tt Caisa						rant Nemeth					Tev Zu)iei		ZIF•uhl

2008 WESTERN MICHIGAN FOOTBALL GAME NOTES

Juan Nunez

GUY•us

Scott Gajos

13

NOON • yez

WEEK 7 • BUFFALO • OCT. 11 • UB STADIUM

Tackles

Sacks

Tackles for Loss

Interceptions

Blocked Kicks

Fumble Recoveries

Forced Fumbles

Passes Deflected

Passes Defended

Tackles

Sacks

Tackles for Loss

Forced Fumbles

Interceptions

OB Hurries

Passes Deflected

Passes Defended

Kick Return Yards

Record a Safety

Longest Kick Return

Fumble Recoveries

Interception Return Yards

Interception Return TDs

Longest Interception Return

Interception Return Yards

Interception Return TDs

Longest Interception Return

E.J. BIGGERS

BRANDON

WEST

1 at Temple 1 at Temple NA Interception Return Yards Longest Interception Return NA NA NA 1 v Ohio 2 v Ohio 16 at Idaho NA NA NA NA 1 v Ohio

Season Highs 9 at Nebraska 2.0 v Northern Illinois

Career Highs 9 at Nebraska (8/30/08)

Career Highs

30 at Iowa (11/17/07)

175 v Northern Illinois (9/6/08)

8 (2 - 2006; 3 - 2007; 3 - 2008)

1, 10x - last v Ohio (10/4/08)

66 v Ball State (10/20/07)

9 at Iowa (11/17/07)

93 at Iowa (11/17/07)

45 v Ohio (TD) (10/4/08)

98 v Indiana (TD) (9/8/07)

2 at West Virginia (9/1/07)

212 v Indiana (9/8/07)

346 v Indiana (9/8/07)

Career Highs

51 v Indiana (9/8/07) 30 at Nebraska (8/30/08)

375 v Akron (10/6/07) 5, 2x - last v Tennessee Tech (9/20/08)

89 at Bowling Green (TD) (10/22/05)

8 (1 - 2005; 4 - 2007; 3 - 2008)

87.1 v Tennessee Tech (9/20/08)

51 v Ohio (10/4/08)

39 v Ohio (10/4/08)

1 at Missouri (9/15/07)

17 at Missouri (9/15/07) 17.0 at Missouri (9/15/07)

17 at Missouri (9/15/07)

1 at Missouri (9/15/07)

1, 3x - last v Ohio (10/4/08)

10, 3x - last v Ball State (10/20/07)

1. 4x - last v Northern Illinois (9/6/08)

2 v Ohio (10/4/08)

2.0 v Northern Illinois (9/6/08) 3 v Indiana (9/8/07) 3 v Indiana (9/8/07) 1 5x - last at lowa (11/17/07) 38 at Iowa (11/17/07) 38 at Iowa (11/17/07) 1 v Indiana (9/8/07) 1, 3x - last v Ohio (10/4/08) 14 at Central Michigan (11/10/06) 16 at Idaho (9/13/08) 1 v Cincinnati (1/6/07) 1 v Cincinnati (TD) (1/6/07) 76 v Cincinnati (TD) (1/6/07 1 v Cincinnati (TD) (1/6/07) 76 v Cincinnati (TD) (1/6/07 1 v Ohio (10/4/08

Receptions Receiving Yards Longest Reception Tackles

Season Highs 1 v Tennessee Tech 8 v Tennessee Tech 8 v Tennessee Tech 1 at Temple



DESHON

LAWRENCE **V**

Career Highs

1 v Tennessee Tech (9/20/08)

8 v Tennessee Tech (9/20/08)

8 v Tennessee Tech (9/20/08)

1 at Temple (9/27/08)

Career Highs 8, 2x - last v Akron (10/6/07) 2.0 at Toledo (9/29/07) 1.0 v Toledo (9/9/06) 2 v Toledo (9/9/06) 106 v Toledo (9/9/06) 92 v Toledo (TD) 9/9/06) 1 v Toledo (9/9/06) 2 at Indiana (9/2/06) 1, 2x - last v Central Michgian (11/6/07) 1 at Florida State (11/18/06) 6 v Akron (10/6/07) 6 v Akron (10/6/07)

Career Highs

12 at Bowling Green (10/22/05) 1.0, 8x - last at Idaho (9/13/08) 1.0, 2x - last at Iowa (11/17/07) 1, 3x - last v Northern Illinois (9/6/08) 1 at Iowa (11/17/07) 1, 11x - last at Idaho (9/13/08) 47 at Idaho (9/13/08) 47 at Idaho (9/13/08) (TD) 1 at Idaho (9/13/08) 1 at Eastern Michigan (10/27/07) 2 at Indiana (9/2/06) 49 at Toledo (9/29/07) 53 v Central Michigan (11/6/07) 1 v Kent State (10/29/05



5, 2x - last at Idaho (9/13/08) 85 at Nebraska (8/30/08) 50 at Nebraska (8/30/08) 1 v Tennessee Tech (9/20/08) 2 v Central Michigan (11/6/07) 13 at Northern Illinois (10/13/07) 13 at Northern Illinois (10/13/07) 43 at Idaho (9/13/08) 43 at Idaho (9/13/08) 39 at Toledo (9/29/07 53 at Toledo (9/29/07 115 at Idaho (9/13/08) 1 v Ball State (10/20/07)

Season Highs 25 v Northern Illinois 175 v Northern Illinois 1, 3x - last v Ohio 51 v Tennessee Tech 100-yd Rushing Games 3, last v Ohio 7 at Nebraska 72 v Ohio 2 v Ohio 45 v Ohio (TD)

38 at Idaho

Season Highs

49 at Nebraska 30 at Nebraska

5 v Tennessee Tech

56 v Tennessee Tech

3, last v Ohio 87.1 v Tennessee Tech

1 v Northern Illinois

347 v Ohio

8 at Nebraska

51 v Ohio

39 v Ohio NA

NA NA NA NA

1 v Ohio

82 at Nebraska

2 at West Virginia

257 v Northern Illinois

TIM

HILLER

JAMELLE

MURRAY

Receptions Receiving Yards Receiving TDs Longest Reception Longest Kick Return Kick Return Yards All-Purpose Yards Tackles

10

20

10

Tackles

Tackles for Loss Passes Deflected Passes Defended

Intercentions

Forced Fumbles

Completions Yards Touchdowns

Fumble Recoveries

Longest Kick Return Longest Punt Return Passing Attempts

Longest Completion Blocked PATs

Rushing Attempts

Rushing Yards

Rushing TDs

Longest Run

Passing Attempts Completions Yards Touchdowns Longest Completion 300-yard passing games Completion Percentage Rushing Attempts Rushing Yards Rushing TDs Longest Run Punts Yards Punt Average



Receptions Receiving Yards Receiving TDs Longest Reception

Sea on Highs NA NA NA NA

Career Highs

- 3 v Central Connecticut State (9/22/07) 27 v Central Connecticut State (9/22/07) 1 v Central Connecticut State (9/22/07) 1 v Central Connecticut State (TD) (9/22/07
- Receptions Receiving Yards Longest Reception Receiving TDs Rushing Attempts Rushing Yards Longest Run Longest Kick Return Kick Return Yards Longest Punt Return Punt Return Yards All-Purpose Yards Tackles

Season Highs 5, 2x - last at Idaho 85 at Nebraska 50 at Nebraska NA NA NA

1 v Tennessee Tech 43 at Idaho 43 at Idaho 9 v Northern Illinois 18 v Tennessee Tech 115 at Idaho NA

1, 2x - last at Temple DELMAS

> Season Highs 11 at Nebraska

Season Highs

NA

NA

NA

NA

NA

NA

NA

NA

NA

7 v Tennessee Tech

1, 2x - last at Temple

1.0, 2x - last at Idaho NA 1 Northern Illinois NA 1, 3x - last at Idaho 47 at Idaho 47 at Idaho (TD) 1 at Idaho NA 1. 2x - last at Idaho 2, 2x - last at Idaho NA NA

NA

SCHNEIDER JULIEN

LOUIS

Passing Attempts

Completions

Touchdowns

Rushing TDs

Longest Run

Tackles

Sacks

Tackles for Loss

Forced Fumbles

Record a Safety

Receptions

Receiving Yards

Pass Attempts

Longest Reception

Yards

ROBERT ARNHEIM

Season Highs 1 v Ohio 1 v Tennessee Tech 5 v Tennessee Tech 5 v Tennessee Tech Longest Reception

Passing Attempts

Receiving Yards

Receptions

Tackles

Interceptions

Passes Deflected

Passes Defended

Interception Return Yards

Longest Interception Return

10

20

30

40

40

20

10

ANDY

DORCELY

Career Highs 1 v Ohio (10/4/08) 1 v Tennessee Tech (9/20/08) 5 v Tennessee Tech (9/20/08) 5 v Tennessee Tech (9/20/08)

Career Highs

6 v Indiana (9/8/07)

1 v Indiana (9/8/07)

5 v Indiana (9/8/07)

5 v Indiana (9/8/07)

1 v Indiana (9/8/07)

2 v Indiana (9/8/07)

Season Highs 7 v Tennessee Tech 4 v Tennessee Tech 26 v Tennessee Tech

NA Longest Completion 8 v Tennessee Tech 57.1 v Tennessee Tech Completion Percentage Rushing Attempts 4 v Tennessee Tech Rushing Yards 54 at Idaho 1, at Idaho 42 at Idaho



Season Highs

5 at Idaho

1.0 at Idaho

1.0 at Idaho

1 at Idaho

1, 2x - last v Ohio

DREW

BURDI

42 at Idaho (9/13/08)

Career Highs

Career Highs

5 at Idaho (9/13/08) 1.0 at Idaho (9/13/08) 1.0 at Idaho (9/13/08) 1, 2x - last v Ohio (10/4/08) 1 at Idaho (9/13/08)

Receptions Receiving Yards Longest Reception Season Highs 2 at Nebraska

Season Highs

NΔ

NA

NA

NA

NA

1, 2x - last v Ohio

28 at Nehraska 19 at Nebraska

JOHN

ANTHONY WILLIAMS **Career Highs** 2 at Nebraska (8/30/08)

28 at Nebraska (8/30/08) 19 at Nebraska (8/30/08)

Season Highs 2 v Tennessee Tech 13 v Tennessee Tech 8 v Tennessee Tech NA

GLENIS

22 THOMPSON



Career Highs


2 v Tennessee Tech (9/20/08) 13 v Tennessee Tech (9/20/08) 8 v Tennessee Tech (9/20/08) 1 v Temple (9/23/06)

Field Goal Attempts Field Goals Made Longest Field Goal Extra Point Attempts Extra Points Made Kick Offs Kick Off Yards Kick Off Average Touchbacks Tackles Passing Attempts

Season Highs 3 v Ohio 2 v Ohio (10/4/08) 39 v Ohio 7 at Idaho 7 at Idaho 8. 2x - last v Ohio 545 at Idaho 68.1 at Idaho 2 v Northern Illinois 1. 3x - last v Ohio 1 v Ohio

POTTER

Career Highs 3 v Ohio (10/4/08) 2 v Ohio (10/4/08) 39 v Ohio (10/4/08) 7 at Idaho (9/13/08) 7 at Idaho (9/13/08) 8. 2x - last v Ohio (10/4/08) 545 at Idaho (9/13/08) 68.1 at Idaho (9/13/08) 2 v Northern Illinois (9/6/08) 1. 3x - last v Ohio (10/4/08) 1 v Ohio (10/4/08)



7 v Tennessee Tech 25 v Tennessee Tech 9 v Tennessee Tech NA NA NA NA NA

Career Highs

9 v Central Connecticut State (9/22/07) 49 v Central Connecticut State (9/22/07) 15 at Ball State (10/21/06) 1 v Central Connecticut State (9/22/07) 1 at Missouri (9/15/07) 8 at Missouri (9/15/07)

8 at Missouri (9/15/07) 1, 4x - last at lowa (11/17/07)

7 v Tennessee Tech (9/20/09) 4 v Tennessee Tech (9/20/08) 26 v Tennessee Tech (9/20/08) 1 v Central Connecticut State (9/22/07) 17 v Central Connecticut State (TD) (9/22/07) 100.0 v Central Connecticut State (9/22/07) 4 v Tennessee Tech (9/20/08) 54 at Idaho (9/13/08) 1 at Idaho (9/13/08)

Rushing TDs

Receptions

Tackles

Tackles

Tackles Tackles for Loss

Sacks Fumble Recoveries

Tackles

Tackles

Passed Deflected

Passed Defended



SCOTT

GAJOS

DERVON

Season Highs

Season Highs

NA

NA

NA

1, 2x - last v Tennessee Tech

1 v Ohio

1 v Ohio

1 v Tennessee Tech



Career Highs 1 v Tennessee Tech (9/20/08) 1 v Ohio (10/4/08) 1 v Ohio (10/4/08)



Career Highs

2 v Central Connecticut State (9/22/07) 0.5 v Central Connecticut State (9/22/07) 0.5 v Central Connecticut State (9/22/07) 1 v Central Connecticut State (9/22/07)



G

Tackles Tackles for Loss Forced Fumbles Interceptions Interception Return Yards Longest Interception Return Interception Return TDs QB Hurries Passes Deflected Passes Defended Forced Fumbles

Season Highs 12 v Northern Illinois 1.0 at Idaho NA

AARON

WINCHESTER

DAVID

FWIS

Career Highs

7 v Tennessee Tech (9/20/08)

32 v Tennessee Tech (9/20/08)

56 v Tennessee Tech (9/20/08)

56 v Tennessee Tech (9/20/08)

143 v Tennessee Tech (9/20/08)

57 at Nebraska (8/30/08)

57 at Nebraska (8/30/08)

1, 2x - last v Ohio (10/4/08)

1, 2x - last v Tennessee Tech (9/20/08)

11 at Idaho (9/13/08)

Season Highs

11 at Idaho

Rushing Attempts

Rushing Yards

Longest Run

Receptions

. Receiving Yards

Longest Reception

Kick Return Yards

All-Purpose Yards

Tackles

Tackles

Longest Kick Return

7 v Tennessee Tech

32 v Tennessee Tech

56 v Tennessee Tech

56 v Tennessee Tech

143 v Tennessee Tech

57 at Nebraska

57 at Nebraska

1. 2x - last v Ohio

Season Highs

1, 2x - last at Idaho

1, 2x - last v Tennessee Tech

1, 2x - last v Ohio 15 at Nebraska 15 at Nebraska NA NA 1 v Tennessee Tech 1. 3x - last v Ohio NA

JAMARKO

SIMMONS



Career Highs

1, 3x - last at Idaho (9/13/08)

Career Highs

13 v Indiana (9/8/07) 1.0, 5x - last at Idaho (9/13/08) 1. 2x - last at Toledo (9/29/07) 1, 8x - last v Ohio (10/4/08) 66 at Ohio (10/7/06) 66 at Ohio (TD) (10/7/06) 1, 3x - last at Missouri (9/15/07) 1 at Bowling Green (10/22/05) 3 v Temple (11/24/07) 3 v Temple (11/24/07) 1 at West Virginia (9/1/07)



Season Highs 3 v Ohio

Career Highs 3 v Ohio (10/4/08)





Receptions Receiving Yards Longest Reception Receiving TDs 100-Yd Receiving Games Rushing Attempts Rushing Yards Longest Run Longest Kick Return Tackles Forced Fumbles Punt Block TD Return

10

G

Season Highs 10 v Tennessee Tech 110 v Tennessee Tech 26 v Northern Illinois (TD) 2 at Idaho 2, last v Tennessee Tech NA NA NA NA 1 v Tennessee Tech NA NA

Career Highs

14, 2x - last v Indiana (9/8/07) 172. 2x - last v Akron (10/6/07) 76 v Cincinnati (TD) (1/6/07) 2, 3x - last at Idaho (9/13/08) 8 (2 - 2006: 4 - 2007: 2 - 2008) 3 v Kent State (10/29/05) 15, 2x - last at Florida State (11/18/06) 13 at Florida State (11/18/06) 26 at Virginia (9/3/05) 2 v Southern Illinois (9/24/05) 1 at Toledo (9/10/05) 1 at Toledo (9/10/05)

Season Highs 1 at Idaho

Career Highs 1 at Idaho (9/13/08)



MARIO ARMSTRONG

Tackles Fumble Recoveries Interceptions Interception Return Yards Longest Interception Return

10

_____ ____ 20

10

Tackles

Season Highs 8 v Ohio NA NA NA NA

Career Highs 8 v Ohio (10/4/08) 1 v Akron (10/6/07) 1 v Akron (10/6/07) 7 v Akron (10/6/07) 7 v Akron (10/6/07)

Rushing Attempts Rushing Yards Longest Run

Season Highs 1 v Tennessee Tech 1 v Tennessee Tech 1 v Tennessee Tech

JARON

DESHAZOR

BEN

ARMER

KIRK

Career Highs 1 v Tennessee Tech (9/20/08) 1 v Tennessee Tech (9/20/08) 1 v Tennessee Tech (9/20/08)

Season Highs 3 v Tennessee Tech

JAMAIL

RFRRY

Career Highs 3 v Tennessee Tech (9/20/08) Punt Yards Longest Punt Punt Average Punts Inside 20 Touchbacks

Punts

Tackles

Rushing Yards Longest Run

Receiving Yards

Receiving TDs

Blocked Kicks

Tackles

Sacks

Receptions

Season Highs 8 at Temple 319 at Temple 54 v Ohio 52.0 v Ohio 1, 2x - last at Idaho 2 2x - last v Ohio 1, 3x - last at Temple **Career Highs** 8 at Temple (9/27/08)

319 at Temple (9/27/08) 54 v Ohio (10/4/08) 52.0 v Ohio (10/4/08) 1, 2x - last at Idaho (9/13/08) 2 2x - last v Ohio (10/4/08) 1, 3x - last at Temple (9/27/08)

AUSTIN PRITCHARD

Interceptions Interception Return Yards Longest Interception Return Passes Deflected Passes Defended Receptions Receiving Yards Longest Reception Receiving TDs

8 v Ohio 1.0. 4x - last v Ohio 1.0 v Ohio NA NA NA NA NA 1, 2x - last v Tennessee Tech 1. 2x - last v Tennessee Tech 1 v Northern Illinois 1 v Northern Illinois 1 v Northern Illinois 1 v Northern Illinois

Season Highs

Career Highs

14 v Ball State (10/8/05) 2.0 v Eastern Michigan (10/28/06) 1.5 v Buffalo (10/1/05) 1, 2x - last v Kent State (10/29/05) 1 v Cincinnati (1/6/07) 1 v Central Michigan (11/12/05) 12 v Central Michigan (11/12/05) 12 v Central Michigan (11/12/05) 1, 4x - last v Tennessee Tech (9/20/08) 1, 4x - last v Tennessee Tech (9/20/08) 1 v Northern Illinois (9/6/08) 1 v Northern Illinois (9/6/08) 1 v Northern Illinois (9/6/08) 1 v Northern Illinois (9/6/08)

Season Highs Rushing Attempts 4 v Tennessee Tech Longest Reception Longest Kick Return Longest Punt Return Fumble Recoveries

43 v Tennessee Tech 36 v Tennessee Tech 3 v Tennessee Tech 26 v Tennessee Tech NA NA NA

16 v Tennessee Tech 2 v Tennessee Tech 1 at Idaho 1 at Idaho



Season Highs 10 at Temple 1.5 at Nebraska

NA 1 at Idaho NA NA NA NA 1. 2x - last at Temple 1 at Temple 1 v Northern Illinois 1 v Northern Illinois NA

ELSWORTH

Career Highs 10 v Ball State (10/8/05)

43 v Tennessee Tech (9/20/08) 36 v Tennessee Tech (9/20/08) 3, 2x - last v Tennessee Tech (9/20/08) 26 v Tennessee Tech (9/20/08) 16 v Tennessee Tech (9/20/08) 2 v Tennessee Tech (9/20/08) 45 v Central Michigan (11/12/05) 14 at Toledo (9/10/05) 2 at Toledo (9/10/05) 1 at Idaho (9/13/08) 1 at Toledo (9/10/05)

Career Highs 12, 2x - Central Michigan (11/6/07) 2.0 v Central Connecticut State (9/22/07) 1.0, 2x - last v Central Michigan (11/6/07) 2 at Eastern Michigan (10/27/07)



1. 4x - last v Northern Illinois (9/6/08) 1 at Eastern Michigan (10/27/07)



Punt Yards Longest Punt Punt Average Rushing Attempts Rushing Yards Longest Run

Season Highs 1 at Temple 25 at Temple 25 at Temple 25.0 at Temple 1 at Idaho 1 at Idaho

1 at Idaho

TIM

BALICE



Career Highs

1 at Temple (9/27/08) 25 at Temple (9/27/08) 25 at Temple (9/27/08) 25.0 at Temple (9/27/08) 1 at Idaho (9/13/08) 1 at Idaho (9/13/08) 1 at Idaho (9/13/08)

Tackles Tackles for Loss QB Hurries Interceptions Interception Return Yards Interception Return TDs Longest Interception Return Forced Fumbles Fumble Recoveries Passes Deflected Passes Defended Record a Safety



Tackles

Tackles

Sacks

Plays

Tackles for Loss

Forced Fumbles

Passes Deflected

Passes Defended

QB Hurries

DESMAN **STEPHEN**

Tackles Interceptions Interception Return Yards Interception Return TDs Longest Interception Return Passes Deflected Passes Defended

G

10

20

30

_____ ____ 20

Season Highs 3 at Nebraska NA NA NA NA 1 v Ohio

1 v Ohio

Career Highs

4. 2x - last at West Virginia (9/1/07) 1, 2x - last at lowa (11/17/07) 34 at Virginia (TD) (9/16/06) 1 v Virginia (9/16/06) 34 at Virginia (TD) (9/16/06) 1, 2x - last v Ohio (10/4/08) 1, 4x - last v Ohio (10/4/08)

Season Highs NA

MATT

PICKENS

GREG

LEE

PETHAN

Career Highs

3 at Missouri (9/15/07)

Tackles Tackles for Loss Passes Deflected Passes Defended Season Highs 4 at Idaho 1.0 v Ohio 1 v Tennessee Tech 1 v Tennessee Tech Career Highs 4 at Idaho (9/13/08) 1.0 v Ohio (10/4/08)

MITCH

ZAJAC

1 v Tennessee Tech (9/20/08) 1 v Tennessee Tech (9/20/08)

54 MARSHALL NA

NA NA NA

Season Highs 6 v Northern Illinois 1.0. 2x - last v Northern Illinois 1.0 v Northern Illinois

Career Highs 14 at Temple (9/24/05) 3.0 at Eastern Michigan (10/27/07) 2.0 v Akron (10/6/07) 2 v Akron (10/6/07) 1 at Toledo (9/29/07)

h

1 v Ball State (10/20/07 1 v Ball State (10/20/07)

Tackles Tackles for Loss Sacks Forced Fumbles Pass Deflected Pass Defended

6 v Ohio 1.5 v Ohio 1 at Idaho 1 at Idaho

1 at Idaho

Season Highs 1.0.3x - last v Ohio

HARRISON

JUSTIN BRASKA

Career Highs 6 v Ohio (10/4/08) 1.5 v Ohio (10/4/08) 1.0.7x - last v Ohio (10/4/08) 1 at Idaho (9/13/08) 1 at Idaho (9/13/08) 1 at Idaho (9/13/08)

Games Played Plays in a Game

58

Season Highs 5 87 34 at Idaho

Season Highs

Career Highs 5 (2008) 87 (2008) 34 at Idaho (9/13/08)

Tackles Tackles for Loss Sacks Interceptions Interception Return Yards Longest Interception Return Passes Defended

QB Hurries

Season Highs 5 v Ohio 1.0. 2x - last at Idaho 1.0 at Idaho 1 v Ohio 31 v Ohio 31 v Ohio 1 v Ohio NA

PORTER

Career Highs 5, 2x - last v Ohio (10/4/08) 1.0. 2x - last at Idaho (9/13/08) 1.0 at Idaho (9/13/08) 1 v Ohio (10/4/08) 31 v Ohio (10/4/08) 31 v Ohio (10/4/08) 1 v Ohio (10/4/08) 1 at Toledo (9/29/07)

59 Tackles for Loss

6, 2x - last at Idaho 2.0 at Nebraska NA 1 at Nebraska Fumble Recoveries NA NA NA Passes Deflected Passes Defended NA

DUSTIN DUCLO

Career Highs

13 v Indiana (9/8/07) 2.5 at Akron (11/24/05) 1.0, 3x - last at Toledo (9/29/07) 1, 5x - last at Nebraska (8/30/08) 2, 2x - last at Northern Illinois (10/13/07) 2 v Southern Illinois (9/17/05) 1, 5x - last at Missouri (9/15/07) 2 v Southern Illinois (9/17/05)



Tackles

Sacks

Forced Fumbles

Interceptions

G	-	2	008 BRONCO BIO QUICK HIT	ſS	<u></u>
	60		LG 66	CHRIS KELLY	K
	Games Played Games Started Plays Plays in a Game	Season Highs Career Highs 6 6 (2008) 3 3 (2008) 206 206 (2008) 75 at Nebraska 75 at Nebraska	Field Goals Points Longest Field Goal Kick Offs Kick Off Yards Kick Off Average OB Kicks Tackles	NA 1,2 NA 4 vi NA 33' NA 1,4' NA 1,4' NA 1,4' NA 70' NA 70' NA 1'	ser Highs 10 k - last V Emple (11/24/07)
30 	Games Played Games Started Plays Plays in a Game	NICK CLEEMEENS Season Highs 6 10 (2007) 6 2008) 360 73 at Temple 73 at Temple	P/27/08) 67	6 11 (6 10 (420 555	Per Highs 2006) (2006) (2006) (1 Florida State (11/18/06)
	Games Played Games Started Plays Plays in a Game	PAUL PAUL WASSIKOWSKI Season Highs 6 12 (2006) 2 4 (2007) 20 422 (2007) 67 v Northern Illinois 96 v Ball State	C 68 Tackles Tackles for Loss Sacks	CODY CIELENSKU Season Highs Care 6 at Temple 6 at 2.0 v Ohio 2.0' 2.0 v Ohio 2.0'	40 50 50 50 50 50 50 50 50 50 5
30 30 20 10 10 G	Plays in a Game Games Played Games Started Plays Plays in a Game Tackles	6 / v Northern Illinois 96 v Ball State	Passes Deflected Passes Defended	NA 1.2 NA 1.2 TOM HARRINGTON Season Highs Car 1.2x- last at Temple 3 v	<- last v Temple (11/24/07) <- last v Temple (11/24/07) <- last v Temple (11/24/07) 30 Ber Highs Miami (11/4/06) :West Virginia (9/1/07) 10 6 6

JUAN NUNEZ

BRANDEN

Season Highs 6, 2x - last v Ohio 81 v Ohio 1, 2x -last at Temple 35 v Ohio 1 v Northern Illinois (Reception) 1, 2x - last at Temple

Career Highs 6. 2x - last v Ohio (10/4/08)

95 at Northern Illinois (10/13/07) 1, 3x - last at Temple (9/27/08) 77 at Northern Illinois (10/13/07) 1 v Northern Illinois (Reception) (9/6/08) 1, 2x - last at Temple (9/27/08)

LEDBETTER

Career Highs 9, 2x - last at Nebraska (8/30/08) 124 v Central Michigan (11/6/07) 2, 2x - last at Idaho (9/13/08) 3 (1 - 2006 - 1 - 2007 - 1 - 2008) 81 at Ball State (TD) (10/21/06) 14 at Toledo (8/10/05) 2 v Miami (11/4/06)

5 33

5

Career Highs

3 (2x, last - 2006)

68 v Eastern Michigan (10/28/06)

8 (2006)

311 (2006)

16 v Tennessee Tech (9/20/08)

NA NA NΔ NA



Season Highs

32 v Ohio (TD)

1 at Nebraska

32 v Ohio

1 v Ohio

NA

NA

NA

1, 3x - last v Ohio



MATT

STEVENS

Career Highs 6 v Temple (11/24/07)

80 v Ball State (10/20/07) 1 v Ball State (10/20/07) 50 v Ball State (TD) (10/20/07)

Tackles Tackles for Loss Sacks Fumble Recoveries QB Hurries

Season Highs 1 v Ohio NA NA NA NA

Career Highs 1.0 v Temple (11/24/07) 1.0 v Temple (11/24/07) 1 at Toledo (9/29/07)

3 v Central Connecticut State (9/22/07) 1 at Toledo (9/29/07)

Receptions Receiving Yards Receiving TDs Longest Reception Tackles Kickoff Returns

Kickoff Return Yards Longest Kickoff Return Career Highs

2 v Ohio (10/4/08) 32 v Ohio (10/4/08) 1, 2x - last v Ohio (10/4/08) 32 v Ohio (TD) (10/4/08) 1, 2x - last at Nebraska (8/30/08) 1 v Central Michigan (11/6/07) 11 v Central Michigan (11/6/07) 11 v Central Michigan (11/6/07)

10 20 20 30 30 40 40 40 10 10

Season Highs 16 v Tennessee Tech

FERNAND

KASHAMA

JONATHAN

JACK

Career Highs 5 (2008) 33 (2008)

20

Receiving Yards 100-Yd Receiving Games Longest Reception Longest Kick Return

82

Season Highs 9 at Nebraska 123 at Nebraska 2 at Idaho 1 at Nebraska 50 at Nebraska NA NA

Receptions

Receiving TDs

Tackles

Receptions

. Receiving Yards

Receiving TDs

Longest Reception

5

5

10

Games Played

Games Started

Games Played

Plays Plays in a Game Season High 427 79 at Nebraska

Season Highs

68 v Eastern Michigan

NA

31

ANTHONY

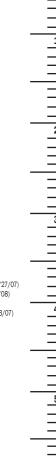
PARKER

STEVE ELLINGSEN

Career Highs 5 (2008) 5 (2008) 427 (2008) 79 at Nebraska (8/30/08) Receptions Receiving Yards Receiving TDs Longest Reception Two-Point Conversion Tackles



Career Highs 2 at Idaho (9/13/08) 0.5 at Idaho (9/13/08)



G

Career Highs

8 at Central Michigan (11/10/06) 1.5,2x - last at Eastern Michigan (10/27/07) 1.0, 2x - last v Northern Illinois (9/6/08) 2 at Indiana (9/2/06) 1, 3x - last at Northern Illinois (10/13/07) 1 at Nebraska (8/30/08) 1, 4x - last v Akron (10/6/07) 1, 4x - last v Akron (10/6/07)

10

Tackles

Sacks

Tackles for Loss

Forced Fumbles

QB Hurries

Interceptions

Passes Deflected

Passes Defended

Tackles

Sacks

Tackles for Loss

Fumble Recoveries

Interception Return Yards

Longest Interception Return

Tackles Tackles for Loss Sacks

Season Highs 2 v Tennessee Tech

1.0. 2x - last v Tennessee Tech 1.0 at Idaho

NOWAK **Career Highs**

ZACH

DAVIDSON

GRANT

NEMETH

DREW

JOHN

RUSSELL

2.5 v Cincinnati (1/6/07)

2 v Cincinnati (1/6/07)

Career Highs

1, 3x - last v Cincinnati (1/6/07

1, 2x - last v Cincinnati (1/6/07)

1 at Central Michigan (11/10/06)

1, 2x - last v Central Michigan (11/12/05) 31 v Kent State (10/29/05) 31 v Kent State (TD) (10/29/05)

1, 9x - last at Central Michigan (11/10/06)

2, 2x - last at Eastern Michigan (10/27/07)

1.0, 2x - last v Temple (11/24/07)

1.0 at Iowa (11/17/07)

Season Highs

3.0 v Northern Illinois

2.0 v Northern Illinois

5 v Ohio

NA

NA

NA

NA

NA

NA

NA

NA

Season Highs

NA

NA

1, 2x - last at Idaho

2 v Tennessee Tech (9/20/08) 1.0, 2x - last v Tennessee Tech (9/20/08) 1.0 at Idaho (9/13/08)

Tackles Tackles for Loss Sacks Interceptions QB Hurries Passes Deflected Passes Defended Forced Fumbles Fumble Recoveries Blocked Kicks

Tackles

Sacks

Tackles for Loss

Blocked Kicks

Forced Fumbles

Passes Defended

QB Hurries Passes Deflected

> Season Highs 5 at Temple 2.0 at Temple 1.0 at Idaho NA NA 2 at Nebraska 2 at Nebraska 1 at Temple NA NA

Season Highs

NA

NA 1 at Nebraska

NA

NA

5, 2x - last v Ohio

1.0, 2x - last at Temple

1.0 v Northern Illinois

VARCADIPANE

CORY

FLOM

Career Highs 9, 3x - last at Bowling Green (10/22/05) 2.5 v Buffalo (10/1/05) 2.0 v Buffalo (10/1/05) 1 v Central Michigan (11/10/05) 1, 3x - last at Ball State (10/21/06) 2 at Nebraska (8/30/08) 2 at Nebraska (8/30/08) 1 at Temple (9/27/08) 1 v Temple (11/24/07) 1, 3x - last v Eastern Michigan (10/28/06)

Tackles Tackles for Loss Sacks

Season Highs NA NA NA

Career Highs 3 at Ball State (10/21/06) 1.0 at Ball State (10/21/06) 1.0 at Ball State (10/21/06)



2008 PLAYER & TEAM RANKINGS

E.J. Biggers

Honorable Mention (CB), *Phil Steele's* Second Team (DB), *MACReportOnline.com*

Zach Davidson

10

20

30

40

50

40

30

20

10

Second Team (DE), Phil Steele's First Team (DL), MACReportOnline.com Second Team (DL), Athlon Sports

Louis Delmas

Second Team (FS), *Phil Steele's* Second Team (S), *Athlon Sports* Ranked No. 22 (of 44) free safeties in nation, *Phil Steele's* East-West Shrine Game Watch List

Londen Fryar

Bronco Nagurski Award Watch List Jim Thorpe Award Watch List First Team (CB), *Phil Steele's* First Team (DB), *MACReportOnline.com* First Team (CB), *Athlon Sports* Ranked No. 28 (of 65) cornerbacks in nation, *Phil Steele's* East-West Shrine Game Watch List

Tim Hiller

Ranked No. 45 (of 62) quarterback in nation, *Phil Steele's* One of only three QB's in Division I-A (FBS) to finish 2007-08 academic year with a 4.0 GPA

Branden Ledbetter

John Mackey Award Watch List Second Team (TE), *Phil Steele's* Ranked No. 29 (of 41) tight end in nation, *Phil Steele's*

Greg Marshall Honorable Mention (DE), *Phil Steele's*

Boston McCornell Second Team (LB), Phil Steele's

Jamarko Simmons

First Team (WR), Phil Steele's Second Team (WR), *MACReportOnline.com* Second Team (WR), *Athlon Sports* Ranked No. 54 (of 67) wide receiver in nation, *Phil Steele's* East-West Shrine Game Watch List

Phillip Swanson

Fourth Team (OG), Phil Steele's

Nick Varcadipane

Fourth Team (DT), Phil Steele's

C.J. Wilson

Honorable Mention (SS), Phil Steele's

Brandon West

Third Team (RB), Phil Steele's Fourth Team (KR), Phil Steele's Second Team (RB), MACReportOnline.com Second Team (RB), Athlon Sports

Freddie Bishop

Ranked No. 16 overall prospect in Michigan, Detroit Free Press Ranked No. 20 among 2008 MAC recruits, Athlon Sports

Alex Carder

Ranked No. 12 overall prospect in Kansas, Scout.com and Rivals.com Ranked No. 76 quarterback, ESPN.com

Kevin Galeher

Ranked No. 43 overall prospect in Illinois, Scout.com Ranked No. 56 offensive tackle, ESPN.com Ranked No. 14 among 2008 MAC recruits, Athlon Sports

Drew Nowak Ranked No. 8 prospect in Wisconsin, Scout.com and WisconsinPreps.com

Weston Peiffer Ranked No. 89 linebacker, ESPN.com

Josh Price Ranked No. 112 safety, ESPN.com

Chris Prom

Ranked No. 10 overall prospect in Wisconsin, Scout.com and WisconsinPreps.com Ranked Top 100 tight ends, ESPN.com

Ravelle Sadler Ranked No. 60 overall prospect in Ohio, Scout.com

Jamie Simpson

Ranked No. 12 fullback, ESPN.com Ranked No. 28 overall prospect in Michigan, Rivals.com Ranked No. 32 overall prospect in Michigan, Scout.com

Doug Wiggins

Ranked No. 4 cornerback in nation (2007), *Rivals.com* Ranked No. 17 cornerback in nation (2007), *Scout.com* Ranked No. 33 overall prospect in nation (2007), *Rivals.com* Ranked No. 44 overall prospect in Florida (2007), *Scout.com* Ranked No. 119 overall prospect in the nation (2007), *Scout.com*

Mitch Zajac

Ranked No. 50 overall prospect in Michigan, *Rivals.com* Ranked No. 56 linebacker, *ESPN.com*

Jeff Zipfel

Ranked No. 9 overall prospect in Wisconsin, Scout.com and WisconsinPreps.com

WMU Preseason Team/Unit Rankings

Ranked as one of five non-BCS surprise teams for 2008, *Phil Steele's* Ranked 40th in Preseason Top-40, *Phil Steele's* Wide receivers unit ranked 29th (of 30) in nation, *Phil Steele's* Defensive backs unit ranked 18th (of 31) in nation, *Phil Steele's* Special teams unit ranked 18th (of 30) in nation, *Phil Steele's* Defensive backs unit ranked 1st in the MAC, *Athlon Sports* Secondary unit ranked 1st in the MAC, *Rivals.com* Defensive line unit ranked 1st in the MAC, *Rivals.com* Coaching staff ranked 1st in the MAC, *Rivals.com* Linebacker unit ranked 2nd in the MAC, *Rivals.com* Receivers/Tight Ends unit ranked 3rd in the MAC, *Rivals.com*

GAME 7 – WESTERN MICHIGAN AT BUFFALO – GAME NOTES

WESTERN MICHIGAN FOOTBALL - THE LAST TIME ...

Punt Return (downfield), Touchdown:

WMU: Greg Jennings (93 yards) vs. Northern Illinois, Oct. 23, 2004 Opponent: Chris Garrett (88 yards) at Ohio, Oct. 7, 2006

Kickoff Return, Touchdown:

WMU: Brandon West (98 yards) vs. Indiana, Sept. 8, 2007 Opponent: Andre Jones (89 yards) vs. Akron, Oct. 6, 2007

Interception Return, Touchdown:

WMU: Louis Delmas (47 yards) at Idaho, Sept. 13, 2008 Opponent: Lawrence Timmons (22 yards) at Florida State, Nov. 18, 2006

Fumble Return, Touchdown:

WMU: Paul Tithof (44 yards) vs. Kent State, Oct. 29, 2005 Opponent: Greg Middleton (44 yards) vs. Indiana, Sept. 8, 2007

Safety

G

10

20

30

40

50

40

30

20

-10

WMU: Zach Davidson, Oct. 4, 2008 Opponent: Ross Kolodziej at Wisconsin, Aug. 31, 2000

Blocked Punt:

WMU: Seth Quivey at Temple (0 yards), Sept. 24, 2005 Opponent: Greg Turner vs. Northern Illinois, Oct. 14, 2006

Blocked Field Goal:

WMU: Cory Flom vs. Akron, Nov. 24, 2006 TD - Cory Flom vs. Temple, Sept. 23, 2006 (returned by Londen Fryar) _Opponent: Bryan Gattas at Iowa, Nov. 17, 2007, Bryan Mattison at Iowa, Nov. 17, 2007; TD - Chad Brown (68 yards), Toledo, Oct. 10. 1992

Blocked PAT:

WMU: E.J. Biggers vs. Ohio, Oct. 4, 2008 Opponent: T.J. Lang vs. Eastern Michigan, Nov. 5, 2005

PAT Return:

WMU: Louis Delmas vs. Ball State (recovered after Cory Flom blocked kick), Oct. 8, 2005 Opponent: Marlon Llewellyn at Ball State (intercepted Tim Lester pass), Nov. 7, 1998

Two-Point Conversion

WMU: Tim Hiller to Juan Nunez vs. Northern Illinois, Sept. 6, 2008 Opponent: Anthony Turner to Charles Sharon (Bowling Green), Oct. 22, 2005

Shutout:

-WMU: Akron (17-0), Nov. 24, 2006 Opponent: Bowling Green (52-0), Nov. 6, 2004

Game-Winning Field Goal:

WMU: Nate Meyer (21 yards, 1:13, 4th) vs. Miami, Nov. 4, 2006 Opponent: Kevin Lovell (33 yards, 6:11, 4th) vs. Cincinnati, Jan. 6, 2007

200-Yard Rusher:

WMU: Phil Reed (226) vs. Northern Illinois, Oct. 26, 2002 Opponent: P.J. Pope (205) at Bowling Green, Nov. 6, 2004

Overtime Game:

WMU: vs. Ball State (60-57, L - 50T), Oct. 8, 2005

600 Yards Total Offense:

WMU: 633 vs. Tenneessee Tech, Sept. 20, 2008 Opponent: 619 at Missouri, Sept. 15, 2007

200-Yard Receiver:

WMU: Greg Jennings (244) vs. Ball State, Oct. 8, 2005 Opponent: Jabari Arthur (223) vs. Akron, Oct. 6, 2007

400-Yard Passer:

WMU: Chad Munson (450) vs. William & Mary, Sept. 6, 2003 Opponent: Walt Church (439) vs. Eastern Michigan, Oct. 17, 1998

Four Touchdowns:

WMU: Greg Jennings (all receiving) vs. Ball State, Oct. 8, 2005 Opponent: Steve Slaton (3 rushing, 1 receiving) at West Virginia, Sept. 1, 2007

WH	AT 2	WAT	CH 4

Londen Fryar, CB, Sr. – Nagurski, Thorpe Tim HIller, QB, Jr. – O'Brien (Nominee) Branden Ledbetter, TE, Sr. – Mackey

We will follow their progress throughout the season on their way to helping WMU towards its ultimate goal of a Mid-American Conference Championship.

LONDEN FRYAR SR., CORNERBACK JOBSTOWN, N.J.

5-11 • 192



	ТК	PBU	INT
NU	2	1	0
NIU	1	0	0
UI	4	0	0
TTU	7	0	0
TU	6	1	0
оню	3	0	0
UB			
CMU			
EMU			
ILL			
UT			
BSU			
TOTALS	23	2	0

BRANDEN LEDBETTER SR., TIGHT END FORT LAUDERDALE, FLA.

6-5 · 230

NU

NIU

UI

TU

UB

ILL

UT

TD

2

3

4

5

4

19



TIM

HILLER

6-5 · 228

NU

NIU

UI

TTU

TU

OHIO

UB

CMU EMU ILL UT BSU TOTALS

JR., QUARTERBACK

ATT-COMP

49-30

30-21

31-23

31-27

26-42

24-37

YDS

342

186

241

333

252

347

1,701

ORRVILLE, OHIO

151-220

WESTERN MICHIGAN AT NEBRASKA

WESTERN MICHIGAN (0-1)24NEBRASKA (1-0)47Memorial Stadium • Lincoln, Neb.								
SCORING Western Micl Nebraska	nigan 0 14		7 10		-	24 47		
1ST QUARTEL NU 8:06 NU 0:55 2ND QUARTE NU 14:50 WMU 11:07 NU 10:14 NU 4:27 WMU 1:15 NU 0:32 3RD QUARTE NU 8:23 WMU 6:11	Lucky 14 run McNeill 3 pa R Henery 44 F Ledbetter 3 Swift 61 pas Henery 44 F Potter 19 FC Swift 2 pass R Henery 44 F West 1 run (G, 4-4 pass from G, 8-2 G, 8-42 from G, 8-3 From	m Gar 0:51 from H n Ganz 2 - 3:02 Ganz (kick),	iz (He iller (F (Hen 5 2 Hene 21 6-80	nery kic Potter ki ery kick ry kick), - 2:12	k), 8-62 - 4:24 ck), 10-80 - 3:43), 4-73 - 0:47 4-59 - 0:37		
NU 1:48 Lucky 19 pass from Ganz (Henery kick), 2-74 - 0:37 4TH QUARTER WMU 14:43 Nunez 9 pass from Hiller (Potter kick), 8-80 - 2:05 NU 5:22 Henery 44 FG, 5-31 - 1:46								

TEAM STATISTICS

20

10

G

	WMU	NU
FIRST DOWNS	19	24
RUSHES-YARDS	25-8	31-138
PASSING YARDS	342	345
PASS ATT-COMP-INT	49-30-1	36-20-2
PLAYS-TOTAL YARDS	74-350	67-483
PUNTS-AVG	5-36.2	3-37.7
FUMBLES-LOST	4-1	2-0
PENALTIES-YARDS	5-45	6-60
POSSESSION TIME	29:36	30:24
THIRD DOWN CONV.	6-17	5-13

INDIVIDUAL STATISTICS


RUSHING: WMU-West 12-29; Thompson 3-5; Elsworth 2-3; Hiller 8-minus 29. NU-Helu 7-52; Lucky 12-43; Ganz 6-38; Castille 6-5.

PASSING: WMU-Hiller 30-49-1-342. NU-Ganz 20-36-2-345.

RECEIVING: WMU-Ledbetter 9-123; West 7-40; Julien 5-85; Simmons 3-24; Nunez 3-18; Williams 2-28; Stevens 1-24. NU-Swift 5-121; Holt 5-59; Castille 3-38; Peterson 3-34; Lucky 2-35; Young 1-55; McNeill 1-3.

ATTENDANCE: 84,485 KICK OFF TIME: 6:10 p.m. END OF GAME: 9:21 p.m. ELAPSED TIME: 3:11 TEMPERATURE: 87 WIND: S 19 mph WEATHER: Sunny/Clear





GAME NOTES

• Branden Ledbetter recorded third career 100-yard receiving game (123) and moved into third on the all-time receiving yards list for tight ends

• Ledbetter's third career 100-yard receiving game ties Kelly Spielmaker for most by at tight end in WMU history

• Jamarko Simmons moved into fourth place on the alltime receptions list (158)

• Nebraska crowd of 84,485 is fourth largest crowd played in front of by WMU

Nick Clemens and Nick Mitchell each made their first career start on the offensive line

· WMU had three drives of exactly 80 yards

• Tim Hiller's 30 pass completions ranked fourth all-time, also moving him into fifth on the career list

 Louis Delmas registered his ninth career interception (active leader) and recorded his career long interception return (33 yards)

WESTERN MICHIGAN VS NORTHERN ILLINOIS

NORTHERN ILLINOIS (0-2, 0-1 MAC)26WESTERN MICHIGAN (1-1, 1-0 MAC)29Waldo Stadium • Kalamazoo, Mich.							
SCORING Northern Illin Western Mich		7 7		3 0	13 15		26 29
1ST QUARTER NIU 11:33 Brown 26 run (Salerno kick), 7-84 - 3:27 WMU 3:02 Simmons 26 pass from Hiller (Potter kick), 8-57 - 3:41 2ND QUARTER WMU 13:54 West 7 pass from Hiller (Potter kick), 8-55 - 2:56							
NIU 1:16 Salerno 20 FG, 10-56 - 5:02 3RD QUARTER NIU 11:17 Salerno 39 FG, 8-39 - 2:08							
4TH QUARTER NIU 14:17 Grady 3 run (Nicholson pass failed), 9-67 - 4:54 WMU 10:05 Hiller 5 run (Nunez pass from Hiller), 9-82 - 4:12 WMU 6:59 Pritchard 1 pass from Hiller (Potter kick), 5-33 - 2:15 NIU 0:40 Turner 16 pass from Nicholson (Salerno kick), 9-80 - 1:48							

TEAM STATISTICS

20

10

	NIU	WMU
FIRST DOWNS	23	19
RUSHES-YARDS	44-142	32-198
PASSING YARDS	297	186
PASS ATT-COMP-INT	33-18-1	30-21-0
PLAYS-TOTAL YARDS	77-439	62-384
PUNTS-AVG	2-35.5	3-42.3
FUMBLES-LOST	4-1	2-2
PENALTIES-YARDS	7-60	5-45
POSSESSION TIME	34:20	25:40
THIRD DOWN CONV.	7-15	3-10

INDIVIDUAL STATISTICS

RUSHING: NIU-Brown 13-54; Grady 7-43; Crider 6-22; Nicholson 9-21; Harnish 3-9; Anderson 4-4; Team 1-minus 2; Dittbenner 1-minus 9. WMU-West 25-175; Thompson 1-12; Hiller 3-11; Elsworth 2-2; Team 1-minus 2.

PASSING: NIU-Nicholson 16-29-1-239: Harnish 2-4-0-58. WMU-Hiller 21-30-0-186.

RECEIVING: NIU-Perez 6-77; Palmer 4-78; Cox 2-21; Simon 1-45; Skarb 1-24; Turner 1-16; Beal 1-15; Brown 1-13; Cunningham 1-8. WMU-Simmons 8-102; Nunez 4-32; Julien 4-27; Ledbetter 2-15; West 2-9; Pritchard 1-1.

ATTENDANCE: 26,262 KICK OFF TIME: 7:05 p.m. END OF GAME: 10:15 p.m. ELAPSED TIME: 3:10 **TEMPERATURE: 68** WIND: SW 5-10 WEATHER: Clear





GAME NOTES

· WMU improved to 10-1 in home season openers going back to 1997 with victory over NIU

- · WMU improved to 18-11 in home openers against a MAC opponent and 4-0 when that opponent was NIU
- · Jamarko Simmons' eight receptions against NIU gives him 167 for his career, moving him into third place on the career list; he also has at least one reception in his last 20 games

• Brandon West rushed for a career-high 175 yards and moved into second place all-time on the career kick return yards list (1,676) and fifth in career all-purpose yards (3,871)

 Linebacker Austin Pritchard recorded his first career reception and touchdown in fourth quarter against NI

- WMU collected 496th program victory
- . The Broncos have now forced at least one turnover in the last 38 of 39 games
- Tim Hiller had his 14th career multi-touchdown game and has 45 career passing TDs, tied for third all-time

WESTERN MICHIGAN AT IDAHO

WESTERN MI IDAHO (1-2) Kibbie Dome		. ,			51 28		
SCORING Western Mich Idaho	igan	7 7		23 7	14 14		51 28
1ST QUARTER WMU 12:42 UI 2:29 2ND QUARTER WMU 2:48 3RD QUARTER UI 12:39 WMU 9:28 WMU 9:28 WMU 7:29 WMU 6:34 WMU 4:56 4TH QUARTER UI 12:09 WMU 9:36 WMU 7:06	Delmas E. Willian Simmon Jackson Ledbette West 5 r Price sa Ledbette Shaw 10	ms 50 Is 18 p 2 run er 1 pa run (Pc fety er 16 p D pass Is 28 p	pass pass (Am ass fi otter pass fron pass	s from from H ancio rom Hi kick), from H n Ende from H	Ende Hiller (I kick), Iller (P 5-17 - Hiller (I erle (Ar Hiller (I	rle (Amancic Potter kick), 7-53 - 2:14 otter kick), 8 1:52 Potter kick), nancio kick) Potter kick),	kick), 11-90 - 5:46 7-75 - 2:35 -80 - 3:18 4-39 - 1:28 , 9-70 - 4:09

TEAM STATISTICS

10

G

	WMU	UI
FIRST DOWNS	23	27
RUSHES-YARDS	25-175	42-121
PASSING YARDS	241	334
PASS ATT-COMP-INT	31-23-0	39-25-1
PLAYS-TOTAL YARDS	56-416	81-455
PUNTS-AVG	2-43.0	5-52.6
FUMBLES-LOST	2-2	3-1
PENALTIES-YARDS	6-44	9-95
POSSESSION TIME	24:00	36:00
THIRD DOWN CONV.	4-8	7-15

INDIVIDUAL STATISTICS

RUSHING: WMU-West 15-95; Burdi 2-54; Winchester 3-20; Elsworth 1-4; Balice 1-1; Hiller 3-1. Ul-Jackson 21-110; McCarty 7-19; E. Williams 1-17; Vital 5-12; Ashley 1-minus 3; Enderle 7-minus 34.

PASSING: WMU-Hiller 23-31-0-241. UI-Enderle 25-39-1-334.

RECEIVING: WMU-Simmons 6-86; Nunez 6-56; Julien 5-66; Ledbetter 3-21; Winchester 1-12; Elsworth 1-3; West 1-minus 3. UI-E. Williams 9-161; Shaw 4-31; Jackson 2-28; Small 2-20; Davis 2-9; Komar 1-18; Ashley 1-18; Vital 1-16; McCarty 1-13; Greenwood 1-11; White 1-9.

ATTENDANCE: 15,003 KICK OFF TIME: 2:07 p.m. END OF GAME: 5:11 p.m. ELAPSED TIME: 3:04 TEMPERATURE: Indoors WIND: SW Indoors WEATHER: Indoors





GAME NOTES

 Western Michigan forced a turnover for the 39th time in its last 40 games with an interception and a fumble recovery against Idaho

• The Broncos had a take away in seven straight games. WMU returned an interception for a touchdown for the fifth time since 2005 with Louis Delmas' pick-six in the first quarter

• WMU captured 497th program victory and its fourth over a team from the Western Athletic Conference

• Jamarko Simmons scored two touchdowns for the third time in his career

• Branden Ledbetter scored two touchdowns for second time in career

• Brandon West had 70 kick return yards and took over as the WMU career record holder with 1,746, moving into sixth all-time in the MAC

 $\bullet\,$ Tim Hiller had four TD passes for third time in his career and first since 2005

WESTERN MICHIGAN VS. TENNESSEE TECH

TENNESSEE WESTERN M Waldo Stadiu	7 41						
SCORING							
Tennessee Te	ech	7	0	0	0		7
Western Mich	nigan	13	14	14	0		41
1ST QUARTEI WMU 8:47 WMU 4:22 TTU 0:57 2ND QUARTE	Ledbe Simm Benfo	ons 19	pass	from	Hiller	Potter k	ck failed), 6-72 - 2:27 ick), 5-76 - 2:05 er kick), 8-78 - 3:25
WMU 10:14	West	6 run (Potter	kick),	5-64	- 1:54	
WMU 1:36	Elswo	rth 3 p	ass fr	om Hil	ler (Po	otter kic	k), 9-83 - 4:03
3RD QUARTE	R						
WMU 11:21	Julien	23 pa	ss froi	m Hille	er (Pot	ter kick)	, 7-67 - 3:39
WMU 3:24	Elswo	rth 7 p	ass fr	om Hil	ler (Po	otter kic	k), 11-55 4:54
TEAM STATIS	TICS						

TTU WMU FIRST DOWNS 13 30 RUSHES-YARDS 24-100 39-274 PASSING YARDS 151 359 PASS ATT-COMP-INT 33-19-0 38-31-1 PLAYS-TOTAL YARDS 57-251 77-633 8-40.2 1-46.0 PUNTS-AVG 0-0 FUMBLES-LOST 1-0 PENALTIES-YARDS 5-45 10-65 POSSESSION TIME 27:45 32:15 THIRD DOWN CONV. 5-14 8-13

INDIVIDUAL STATISTICS


RUSHING: TTU-Sailes 12-45; Hudson 4-38; Wilkerson 4-12; Waters 2-3; Gay 2-2. WMU-West 14-133; Elsworth 4-43; Burdi 4-32; Winchester 7-32; Thompson 7-25; Hiller 2-8; Deshazor 1-1.

PASSING: Lowery 19-33-0-151. WMU-Hiller 27-31-1-333; Burdi 4-7-0-26.

RECEIVING: Benford 7-70; Hudson 3-35; Sailes 3-11; Robinson 2-10; Watson 1-16; Baines 1-12; Waters 1-1; Gay 1-minus 4. WMU-Simmons 10-115; Ledbetter 8-56; Julien 3-27; Elsworth 3-26; Nunez 2-47; Clark 2-13; Winchester 1-56; Lawrence 1-8; Arnheim 1-5; West 0-6.

ATTENDANCE: 19,678 KICK OFF TIME: 7:05 p.m. END OF GAME: 9:52 p.m. ELAPSED TIME: 2:47 TEMPERATURE: 72 WIND: WNW 6 mph WEATHER: Mostly Clear





GAME NOTES

 Western Michigan amassed over 600 yards of total offense (633) for the first time since Sept. 6, 2003 vs. William & Mary (638)

• Tim Hiller completed 27-of-31 passes (87.1 percent) and started the game completing his first 13 passes

• Tim Hiller threw five touchdown passes in a game for the first time since Oct. 8, 2005 vs. Ball State and is now second all-time in career TD passes (54)

 Branden Lebetter (18) and Jamarko Simmons (14) moved into fifth and a tie for eighth, respectively in career TD receptions

• Londen Fryar led WMU with seven solo tackles, one off his career best of eight in a game and doubling his previous tackle total in previous three games

• Western Michigan did not record a take away against Tennessee Tech, snapping a seven-game streak and the Broncos now have at least one take away in 39 of 41 games

WMU captured 498th program victory

WESTERN MICHIGAN AT TEMPLE

WESTERN MICHIGAN (4-1, 2-0 MAC) TEMPLE (1-4, 0-2 MAC) Lincoln Financial Field • Philadelphia, Pa.													
SCORING Western Michigan Temple	0 3	0 0	7 0	0 0			7 3						
1ST QUARTER	oll /15	FG 1'	1_37 _	5./11									

TU 9:19 Brownell 45 FG, 11-37 - 5:41 3RD QUARTER WMU 2:16 Nunez 30 pass from Hiller (Potter kick), 9-77 - 5:05

TEAM STATISTICS

20

30

30

20

WMU	TU
18	10
26-36	38-136
252	60
42-26-1	22-10-0
68-288	60-196
9-38.2	8-37.1
1-1	3-1
8-57	10-76
30:08	29:52
4-16	4-16
	18 26-36 252 42-26-1 68-288 9-38.2 1-1 8-57 30:08

INDIVIDUAL STATISTICS

RUSHING: WMU-West 15-35; Elsworth 2-7; Hiller 2-0; Team 1-minus 3; Winchester 6-minus 3. TU-Nixon 3-53; Jones 15-49; Stewart 12-29; Liverpool 5-7; Grigsby 2-0; Team 1-minus 2.

PASSING: WMU-Hiller 26-42-1-252. TU-Stewart 10-20-0-60; Francis 0-2-0-0.

RECEIVING: WMU-Simmons 8-67; Ledbetter 5-52; West 5-31; Nunez 4-53; Elsworth 2-23; Stevens 1-18; Julien 1-8. TU-Francis 4-27; Shelton 2-10; Crudup 1-21; Armstrong 1-5; Liverpool 1-2; Jones 1-minus 5.

ATTENDANCE: 17,624 KICK OFF TIME: 2:06 p.m. END OF GAME: 5:03 p.m. ELAPSED TIME: 2:57 TEMPERATURE: 72 WIND: ESE 8 mph WEATHER: Cloudy





GAME NOTES

• Western Michigan scored the fewest amount of points in a win (7) for the first time since defeating Akron by the score of 7-3 at Waldo Stadium in 1995

• WMU is 2-0 to start the MAC season for the first time under Bill Cubit

• WMU went undefeated during the month of September (4-0)

• The Broncos improved to 7-0 over Temple with the 7-3 win - the Owls and Buffaloare the only teams in the MAC that WMU has a perfect record against

Western Michigan's defense forced Temple into six three-and-outs

Jamarko Simmons hauled in a reception for the 22nd straight game

• WMU captured 499th program victory

WESTERN MICHIGAN VS. OHIO

TEAM STATISTICS

G

	OHIO	WMU
FIRST DOWNS	18	22
RUSHES-YARDS	37-148	28-156
PASSING YARDS	208	347
PASS ATT-COMP-INT	37-19-2	38-24-1
PLAYS-TOTAL YARDS	74-356	66-503
PUNTS-AVG	4-37.2	2-52.0
FUMBLES-LOST	1-1	2-2
PENALTIES-YARDS	9-98	3-25
POSSESSION TIME	32:04	27:56
THIRD DOWN CONV.	7-18	9-15

INDIVIDUAL STATISTICS

RUSHING: OHIO-Harden 12-65; Garrett 6-27; Jackson 14-21; Brazill 1-18; Davidson 3-11; Jones 1-6. WMU-West 22-107; Hiller 5-51; Team 1-minus 2.

PASSING: OHIO-Jackson 13-22-2-144; Jones 6-15-0-64. WMU-Hiller 24-37-1-347; Arnheim 0-1-0-0.

RECEIVING: OHIO-Mooney 5-67; Brazill 3-21; Dunlop 2-28; McCrae 2-11; Carter 2-5; Harden 1-41; Price 1-29; Peterson 1-5; Davidson 1-3; Flintall 1-minus 2. WMU-Simmons 8-87; Nunez 6-81; West 4-72; Ledbetter 3-36; Julien 2-39; 1-32.

ATTENDANCE: 20,133 KICK OFF TIME: 2:05 p.m. END OF GAME: 5:06 p.m. ELAPSED TIME: 3:01 TEMPERATURE: 58 WIND: NNW 2 mph WEATHER: Sunny





GAME NOTES

• WMU captured 500th program victory with 41-20 win over Ohio on Homecoming

• With 36 yards receiving against Ohio, Branden Ledbetter moved into third on the all-time receiving yards list for tight ends, moving past Tony Scheffler, with 1,352 yards

• Tim Hiller is one TD pass away from matching his career high for a season (20) and from 60 for his career

 Brandon West, 239 all-purpose yards against Ohio, scored two receiving TDs in a game for first time in his career, taking it to the end zone three times - one rushing, two receiving

• WMU blocked a PAT for the first time since Eastern Michigan on Nov. 5, 2005.

• Jamarko Simmons hauled in a reception for the 23rd straight game

• Tim Hiller recorded 17th career game with multiple touchdowns, ninth career 300-yard game and fourth career game with at least four TD passes

WESTERN MICHIGAN COMBINED STATISTICS

G

Western Michigan Combined Team Statistics (as of Oct 04, 2008) All games

Date Opponent Aug 30, 2008 at Nebraska * 9/6/2008 NIU Sep 13, 2008 at University of Idaho 9/20/2008 TENNESSEE TECH * Sep 27, 2008 at TEMPLE * 10/4/2008 OHIO	Score Att. L 24-47 84485 W 29-26 26262 W 51-28 15003 W 41-7 19768 W 7-3 17624 W 41-20 20133	Record: Overall All games 5-1 Conference 3-0 Non-Conference 2-1 Team Statistics FIRST DOWNS Rushing	Home Away Neutral 3-0 2-1 0-0 2-0 1-0 0-0 1-0 1-1 0-0 WMU OPP 131 115 36 41	P 5
DESHAZOR, Jaron 1-0 1 1 BALICE, Tim 6-0 1 1	$\begin{array}{cccccccccccccccccccccccccccccccccccc$	Passing Penalty RUSHING YARDAGE Rushing Attempts Average Per Rush Average Per Game TDs Rushing PASSING YARDAGE Att-Comp-Int Average Per Catch Average Per Catch Average Per Game TDs Passing	$\begin{array}{cccccccccccccccccccccccccccccccccccc$	7 7 5 6 6 8 4 5 6 0 6 5
Passing gp-gs effic comp-al HILLER, Tim 6-6 158.45 151-22 BURDI, Drew 5-0 88.34 4-7- ARNHEIM, Robert 5-0 0.00 0-1-I Total 6 155.60 155-22 Opponents 6 127.89 111-20 Receiving gp-gs no. yds a	D-4 68.6 1701 19 56 283.5 57.1 26 0 8 5.2 0.0 0 0 0 0.0 3-4 68.0 1727 19 56 287.8	TOTAL OFFENSE Average Per Play Average Per Game KICK RETURNS: #-Yards PUNT RETURNS: #-Yards INT RETURNS: #-Yards FUMBLES-LOST PENALTIES-Yards	2574 2180 6.4 5.2 429.0 363.3 21-455 31-532 12-81 8-116 6-146 4-71 12-8 13-4 37-281 46-434	0 2 3 2 6 1 4
SIMMONS, Jamarko 6-6 43 481 1 LEDBETTER, Branden 6-5 30 303 10 NUNEZ, Juan 6-3 25 287 1 JULIEN, Schneider 6-5 20 252 1	.Ž 5 28 80.Ž .1 4 50 50.5 .5 2 35 47.8 .6 1 50 42.0	PUNTS-AVG TIME OF POSSESSION/Game 3RD-DOWN Conversions 4TH-DOWN Conversions	22-40.4 31-40.9 28:16 31:44 34/79 35/91 5/10 6/10	9 4 1
ELSWORTH, Kirk 6-0 6 52 52 STEVENS, Matt 6-2 3 74 24 WINCHESTER, Aaron 6-1 2 68 3 WILLIAMS, Anthony 6-1 2 28 14	.7 2 16 8.7 .7 1 32 12.3 .0 0 56 11.3 .0 0 19 4.7	Interceptionsno.DELMAS, Louis3WILSON, C.J.2PORTER, Harrison1	yds avg td lg 98 32.7 1 47 17 8.5 0 15 31 31.0 0 31	
LAWRENCE, Deshon 3-0 1 8 6 ARNHEIM, Robert 5-0 1 5 9 PRITCHARD, Austin 6-2 1 1 1 Total 6 155 1727 1		ARMEŘ, Ben 21 86 BALICE, Tim 1 2	ds avg lg tb fc i20 50+ blk 33 41.1 54 5 0 2 5 0 25 25.0 25 0 0 0 0 0	
Field Goals fg pct. 01-19 20-2 POTTER, John 3-6 50.0 1-1 0-2	2-3 0-0 0-0 3Ў 0	Punt Returnsno.JULIEN, Schneider10BIGGERS, E.J.2Total12Opponents8	yds avg td lg 57 5.7 0 18 24 12.0 0 16 81 6.8 0 18 116 14.5 0 28	
Scoring td fg kick ru WEST, Brandon 7 - - - - - POTTER, John - 3-6 22-24 SIMMONS, Jamarko 5 -	PAT Free pass dxp saf pts sh rcv pass dxp saf pts - - - 42 - 42 - 0-1 - 31 - 30 - - - - 24 - 1 - - 12 - 14 - - - 12 - 6	Kick Returnsno.WEST, Brandon14WINCHESTER, Aaron3TEAM2BIGGERS, E.J.1JULIEN, Schneider1Total21Opponents31	yds avg td lg 298 21.3 0 38 112 37.3 0 57 0 0.0 0 0 2 2.0 0 2 43 43.0 0 43 455 21.7 0 57 532 17.2 0 29	
BURDI, Drew 1 - - STEVENS, Matt 1 - - JULIEN, Schneider 1 - - HILLER, Tim 1 - - DAVIDSON, Zach - - - PRICE, Josh - - - BIGGERS, E.J. - - - Total 26 3-6 22-24	$\begin{array}{cccccccccccccccccccccccccccccccccccc$	WEST, Brandon 6 574 SIMMONS, Jama 6 0 4 JULIEN, Schneid 6 0 2 LEDBETTER, Br 6 0 NUNEZ, Juan 6 0 Total 6 847 1	rcv pr kr ir total avg/g 155 0 298 0 1027 171.2 181 0 0 481 80.2 252 57 43 0 352 58.7 303 0 0 303 50.5 303 50.2 287 0 0 287 47.8 3256 542.7 727 81 455 146 3256 542.7 395 116 532 71 2899 483.2	2 2 .7 .5 .8 .7
орроненся то 7-тт 14-13	131	HILLER, Tim 6 WEST, Brandon 6 BURDI, Drew 5 ELSWORTH, Kirk 6 WINCHESTER, Aaron 6 Total 6	ays rush pass total avg/g 243 42 1701 1743 290.5 103 574 0 574 95.7 13 86 26 112 22.4 11 59 0 59 9.8 16 49 0 49 8.2 403 847 1727 2574 429.0 416 785 1395 2180 363.3	
9 DELMAS, Louis 6-6 26 WILSON, C.J. 6-6	Tackles ua a tot tfl/yds 28 20 48 2.5-4 31 7 38 1.0-3 19 17 36 2.5-6	Sacks Pass defense no-yds int-yds brup 0 . 3-98 2 . 2-17 1 . . 1	Fumbles blkd gbh rcv-yds ff kick . 1-0 1 1-0 2 .	saf

G

WESTERN MICHIGAN DEFENSIVE STATISTICS

Western Michigan Overall Defensive Statistics (as of Oct 05, 2008) All games

_____G

			Tackles			Sacks	Pass	defense		Fumbles		blkd		
##	Defensive Leaders	gp-gs	ua	а	tot	tfl/yds	no-yds	int-yds	brup	qbh	rcv-yds	ff	kick	saf
9	DELMAS, Louis	6-6	28	20	48	2.5-4		3-98	2		1-0			
26	WILSON, C.J.	6-6	31	7	38	1.0-3		2-17	1				-	
43	MCCORNELL, Boston	6-5	19	17	36	2.5-6			1	1	1-0	2	-	
35	PRITCHARD, Austin	6-2	19	9	28	4.0-10	1.0-1		2					
59	DUCLO, Dustin	6-5	18	6	24	3.0-8						1		
1	BIGGERS, E.J.	6-6	18	5	23	2.0-12			1		1-0		1	
6	FRYAR, Londen	6-6	18	5	23				2					
33	ARMSTRONG, Mario	6-2	16	5	21									
99	VARCADIPANE, Nick	6-6	11	6	17	3.5-14	1.0-8		3			1		
90	DAVIDSON, Zach	6-6	9	7	16	4.0-20	2.0-10							1
48	BRASKA, Justin	6-1	10	6	16	4.0-23	3.0-22		1			1		
51	PORTER, Harrison	6-4	9	5	14	2.0-10	1.0-9	1-31						
98	FLOM, Cory	6-6	9	5	14	2.0-6	1.0-1			1				
19	PRICE, Josh	6-0	11	3	14	1.0-6	1.0-6					2		1
	CIELENSKI, Cody	3-0	7	4	11	3.5-13	2.0-10							
	MARSHALL, Greg	6-5	10	1	11	2.0-7	1.0-5							
	BERRY, Jamail	3-0	4	2	6									
	STEPHEN, Desman	6-0	4	2	6				1					
	ZAJAC, Mitch	5-0	5	1	6	1.0-2			1					
	WALLACE, Dervon	1-0	1	2	3									
	POTTER, John	6-0	2	1	3									
	NOWAK, Drew	4-0	3	•	3	2.0-14	1.0-10		·				·	
	ARMER, Ben	6-0	3		3	2.0 11	1.0 10	•	•		•		•	•
	NUNEZ, Juan	6-3	2		2				•				•	•
	LEWIS, David	2-0	2		2			•				•		-
	HARRINGTON, Tom	4-0	1		2				•				•	•
	WINCHESTER, Aaron		1	1	2			•	•		•	•	•	•
	NEMETH, Grant	4-0	1	1	2				•		•		•	
	PYANT, Chris	4-0 4-0	1	1	2		0.5-0	•	•		•	•	•	•
	GAJOS, Scott	6-0	2	1	2		0.5-0		•		•	•	•	•
29 15	DORCELY, Andy	5-0	2	2	2	•		•	•		•	•	•	•
	STEVENS, Matt	6-2		2	2				•				•	•
	,	-	1	•				•	•	•	•	-	•	•
	O'NEILL, Jim	3-0			1			•	•			•	•	
5	LAWRENCE, Deshon	3-0		1				•	•			•	•	•
	ELSWORTH, Kirk	6-0	1	•	1				•		1-0	•	·	•
3	HILLER, Tim	6-6	-	•	1			•	•		•	•	•	•
	SIMMONS, Jamarko	6-6	1	÷	1						•	•		
	KASHAMA, Fernand	5-0		1	1					1				
28	DIXSON, Keith	5-0	1		1				1					
	Total	6	281	127	408	40-158	14-82	6-146	16	3	4-0	7	1	2
	Opponents	6	270	121	391	27-115	6-44	4-71	22	7	6-3	6		

G

Western Michigan Red-Zone Results (as of Oct 04, 2008) All games

Western Michigan Inside Opponent Red-Zone

				Times	Times	Total		Rush	Pass	FGs	Failed to score inside RZ					
Date	Opponent		Score	In RZ	Scored	Pts	TDs	TDs	TDs	Made	FGA	Down	Int	Fumb	Half	Game
Aug 30, 2008	at Nebraska	L	24-47	5	4	24	3	1	2	1	0	0	1	0	0	0
9/6/2008	NIU	W	29-26	4	3	22	3	1	2	0	1	0	0	0	0	0
Sep 13, 2008	at University of Idaho	W	51-28	5	4	28	4	1	3	0	0	1	0	0	0	0
9/20/2008	TENNESSEE TECH	W	41-7	6	5	34	5	1	4	0	0	1	0	0	0	0
Sep 27, 2008	at TEMPLE	W	7-3	1	0	0	0	0	0	0	1	0	0	0	0	0
10/4/2008	OHIO	W	41-20	3	3	16	2	0	2	1	0	0	0	0	0	0
	Totals			24	19	124	17	4	13	2	2	2	1	0	0	0
	19 of 24 (79.2%)															

Opponents Inside Western Michigan Red-Zone

				Times	Times	Total		Rush	Pass	FGs	Failed to score inside RZ					
Date	Opponent		Score	In RZ	Scored	Pts	TDs	TDs	TDs	Made	FGA	Down	Int	Fumb	Half	Game
Aug 30, 2008	at Nebraska	L	24-47	5	5	31	4	1	3	1	0	0	0	0	0	0
9/6/2008	NIU	W	29-26	4	3	16	2	1	1	1	0	1	0	0	0	0
Sep 13, 2008	at University of Idaho	W	51-28	4	3	21	3	1	2	0	0	0	0	0	1	0
9/20/2008	TENNESSEE TECH	W	41-7	0	0	0	0	0	0	0	0	0	0	0	0	0
Sep 27, 2008	at TEMPLE	W	7-3	2	0	0	0	0	0	0	2	0	0	0	0	0
10/4/2008	OHIO	W	41-20	3	2	13	2	0	2	0	0	1	0	0	0	0
	Totals			18	13	81	11	3	8	2	2	2	0	0	1	0
	13 of 18 (72.2%)															

G

WESTERN MICHIGAN BY-QUARTER STATISTICS

Western Michigan By-Quarter Statistics (as of Oct 04, 2008) All games

3rd-Down Conversions

Date	Opponent		Score	Overall		1st C	Dtr	2nd C	0tr	3rd	Qr	4th Qt		Overtin	ne
Aug 30, 2008	at Nebraska	L	24-47	6-17	35.3	0-2	0.0	1-4	25.0	4-6	66.7	1-5	20.0		
9/6/2008	NIU	W	29-26	3-10	30.0	1-4	25.0	1-3	33.3	0-1	0.0	1-2	50.0		
Sep 13, 2008	at University of Idaho	W	51-28	4-8	50.0	2-3	66.7	0-1	0.0	1-3	33.3	1-1	100.0		
9/20/2008	TENNESSEE TECH	W	41-7	8-13	61.5	1-1	100.0	2-3	66.7	4-4	100.0	1-5	20.0		
Sep 27, 2008	at TEMPLE	W	7-3	4-16	25.0	0-3	0.0	0-3	0.0	4-6	66.7	0-4	0.0		
10/4/2008	OHIO	W	41-20	9-15	60.0	1-3	33.3	3-5	60.0	3-5	60.0	2-2	100.0		
	Western Michigan			34-79	43.0	5-16	31.2	7-19	36.8	16-25	64.0	6-19	31.6	0-0	0.0
	Opponents			35-91	38.5	10-22	45.5	9-23	39.1	6-18	33.3	10-28	35.7	0-0	0.0

4th-Down Conversions

Date	Opponent		Score	Overall		1st (Qtr	2nd (Qtr	3rd	Qr	4th Qt		Overtir	ne
Aug 30, 2008	at Nebraska	L	24-47	2-4	50.0	0-0	0.0	1-1	100.0	0-0	0.0	1-3	33.3		
9/6/2008	NIU	W	29-26	1-2	50.0	1-1	100.0	0-1	0.0	0-0	0.0	0-0	0.0		
Sep 13, 2008	at University of Idaho	W	51-28	1-2	50.0	0-0	0.0	0-1	0.0	1-1	100.0	0-0	0.0		
9/20/2008	TENNESSEE TECH	W	41-7	1-2	50.0	0-0	0.0	0-0	0.0	0-0	0.0	1-2	50.0		
Sep 27, 2008	at TEMPLE	W	7-3	0-0	0.0	0-0	0.0	0-0	0.0	0-0	0.0	0-0	0.0		
10/4/2008	OHIO	W	41-20	0-0	0.0	0-0	0.0	0-0	0.0	0-0	0.0	0-0	0.0		
	Western Michigan			5-10	50.0	1-1	100.0	1-3	33.3	1-1	100.0	2-5	40.0	0-0	0.0
	Opponents			6-10	60.0	1-1	100.0	0-1	0.0	0-0	0.0	5-8	62.5	0-0	0.0

Time of Possession

Date	Opponent		Score	Overall	1st Qtr	2nd Qtr	3rd Qtr	4th Qt	Overtime
Aug 30, 2008	at Nebraska	L	24-47	29:36	4:29	8:59	9:49	6:19	
9/6/2008	NIU	W	29-26	25:40	7:35	2:43	5:49	9:33	
Sep 13, 2008	at University of Idaho	W	51-28	24:00	4:37	6:42	8:47	3:54	
9/20/2008	TENNESSEE TECH	W	41-7	32:15	5:29	8:11	8:39	9:56	
Sep 27, 2008	at TEMPLE	W	7-3	30:08	5:52	6:57	9:05	8:14	
10/4/2008	OHIO	W	41-20	27:56	6:13	6:21	9:22	6:00	
	Western Michigan		Total	169:35	34:15	39:53	51:31	43:56	0:00
			Avg.	28:15	5:42	6:38	8:35	7:19	0:00
	Opponents		Total	190:25	55:45	50:07	38:29	46:04	0:00
			Avg.	31:44	9:17	8:21	6:24	7:40	0:00

WESTERN MICHIGAN SUPERLATIVE STATISTICS

G

Western Michigan Game Superlatives (as of Oct 05, 2008) All games

INDIVIDUAL GAME HIGHS

		h
Rushes	25	WEST, Brandon vs NIU (9/6/2008)
Yards Rushing	175	WEST, Brandon vs NIU (9/6/2008)
TD Rushes	1	WEST, Brandon at Nebraska (Aug 30, 2008)
	1	HILLER, Tim vs NIU (9/6/2008)
	1	WEST, Brandon at University of Idaho (Sep 13, 2008)
	1	BURDI, Drew at University of Idaho (Sep 13, 2008)
	1	WEST, Brandon vs Tennessee Tech (9/20/2008)
	1	WEST, Brandon vs OHIO (10/4/2008)
Long Rush	51	WEST, Brandon vs Tennessee Tech (9/20/2008)
Pass attempts	49	HILLER, Tim at Nebraska (Aug 30, 2008)
Pass completions	30	HILLER, Tim at Nebraska (Aug 30, 2008)
Yards Passing	347	HILLER, Tim vs OHIO (10/4/2008)
TD Passes	5	HILLER, Tim vs Tennessee Tech (9/20/2008)
Long Pass	56	HILLER, Tim vs Tennessee Tech (9/20/2008)
Receptions	10	SIMMONS, Jamarko vs Tennessee Tech (9/20/2008)
Yards Receiving	123	LEDBETTER, Branden at Nebraska (Aug 30, 2008)
TD Receptions	2	SIMMONS, Jamarko at University of Idaho (Sep 13, 2008)
	2	LEDBETTER, Branden at University of Idaho (Sep 13, 2008)
	2	ELSWORTH, Kirk vs Tennessee Tech (9/20/2008)
	2	WEST, Brandon vs OHIO (10/4/2008)
Long Reception	56	WINCHESTER, Aaron vs Tennessee Tech (9/20/2008)
Field Goals	2	POTTER, John vs OHIO (10/4/2008)
Long Field Goal	39	POTTER, John vs OHIO (10/4/2008)
Punts	8	ARMER, Ben at TEMPLE (Sep 27, 2008)
Punting Avg	52.0	ARMER, Ben vs OHIO (10/4/2008)
Long Punt	54	ARMER, Ben vs OHIO (10/4/2008)
Long Punt Return	16	BIGGERS, E.J. at University of Idaho (Sep 13, 2008)
Long Kickoff Return	57	WINCHESTER, Aaron at Nebraska (Aug 30, 2008)
Tackles	12	WILSON, C.J. vs NIU (9/6/2008)
Sacks	2.0	DAVIDSON, Zach vs NIU (9/6/2008)
	2.0	CIELENSKI, Cody vs OHIO (10/4/2008)
Tackles For Loss	3.0	DAVIDSON, Zach vs NIU (9/6/2008)
Interceptions	1	DELMAS, Louis at Nebraska (Aug 30, 2008)
	1	WILSON, C.J. at Nebraska (Aug 30, 2008)
	1	DELMAS, Louis vs NIU (9/6/2008)
	1	DELMAS, Louis at University of Idaho (Sep 13, 2008)
	1	WILSON, C.J. vs OHIO (10/4/2008)
	1	PORTER, Harrison vs OHIO (10/4/2008)

Western Michigan Game Superlatives (as of Oct 05, 2008) All games

TEAM GAME HIGHS

Rushes	39	vs Tennessee Tech (9/20/2008)
Yards Rushing	274	vs Tennessee Tech (9/20/2008)
Yards Per Rush	7.0	vs Tennessee Tech (9/20/2008)
TD Rushes	2	at University of Idaho (Sep 13, 2008)
Pass attempts	49	at Nebraska (Aug 30, 2008)
Pass completions	31	vs Tennessee Tech (9/20/2008)
Yards Passing	359	vs Tennessee Tech (9/20/2008)
Yards Per Pass	9.4	vs Tennessee Tech (9/20/2008)
TD Passes	5	vs Tennessee Tech (9/20/2008)
Total Plays	77	vs Tennessee Tech (9/20/2008)
Total Offense	633	vs Tennessee Tech (9/20/2008)
Yards Per Play	8.2	vs Tennessee Tech (9/20/2008)
Points	51	at University of Idaho (Sep 13, 2008)
Sacks By	5	at University of Idaho (Sep 13, 2008)
First Downs	30	vs Tennessee Tech (9/20/2008)
Penalties	10	vs Tennessee Tech (9/20/2008)
Penalty Yards	65	vs Tennessee Tech (9/20/2008)
Turnovers	3	vs OHIO (10/4/2008)
Interceptions By	2	at Nebraska (Aug 30, 2008)
	2	vs OHIO (10/4/2008)