

The Magic of Open Strings

One thing a guitar has that no other instrument can replicate is the sound of open strings. The use of open strings automatically brings out the guitar part in any song. Knowing how to make the most of open strings is something that serious players should be familiar with. This lesson introduces several important open string concepts.


GUITAR FUNDAMENTALS

advanced

The song illustrated in the video is in the key of E. The key of E is perfect for open string uses because the two most important notes in any key, the root and the fifth, are the open string notes of E and B.

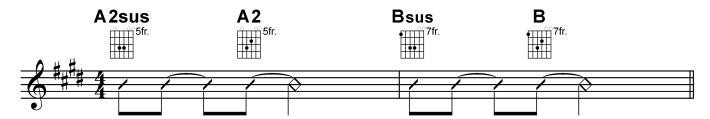
Open String Song Part 1: Thirds Combined with Open Strings

One technique to incorporate open strings is to combine them with thirds. Here is the example to the first part of the song as shown in the video. This is a descending E major scale played in thirds on the 3rd and 4th strings. Playing the scale on the 3rd and 4th strings allows you to add the open 1st and 2nd strings to create some beautiful sounds.



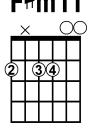
Open String Song Part 2: Suspended Chords

The second part of the song shows how suspended chords can be formed using open strings. Here the basic rhythm is shown, along with the chord forms used to incorporate the open strings.



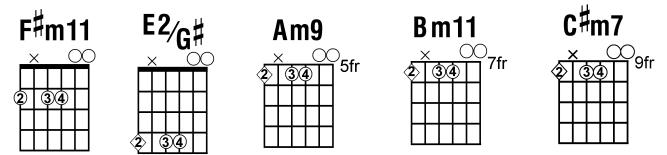
Open String Song Part 3: F#m11 based Drone Chords

The third part of the song uses a simple technique of taking an open chord form, in this case an F#mII, and moving that form to other parts of the neck to make several other chords. To the right is the chord form that we will be using.





When the F#mII form is moved to other parts of the neck, several new colorful chords are created.



You see that even in this simple song, you have created several wonderful sounds by combining simple ideas with the magic of open strings. Learn these various chord forms. Experiment with your own patterns and see what kind of open string magic you can create.

For more ideas and instruction check out the award-winning Gibson's Learn & Master Guitar course at www.LearnAndMaster.com and the lessons section at www.gibson.com for all the help you need to become the player you want to be!



Comprehensive learning in the comfort of your home.

What's in the box?

20 DVDs in HD with over 40 hours of instruction.

5 Jam-Along CDs.

100+ page lesson book.

Bonus Content: The Life of Les Paul, Gibson USA, and more.

Unlimited access to our online student support site.



