2011-2012 MEDIA GUIDE

bobcats.com

SLAMERESHMENT SLAMERESHMENT

Los

2009 Online Dunk Champion Sprite Slam Dunk Ambassador



333 East Trade Street, Charlotte, NC 28202



BOBCATS SPORTS & ENTERTAINMENT

OFFICE ADDRESS

TELEPHONE	704-688-8600
ARENA	Time Warner Cable Arena (19,077)
TICKET INFORMATION	704-BOBCATS
WEBSITE	bobcats.com
BASKETBALL COMMUNICATIONS CONTACT INFORMATION	
B.J. EVANS Director, Basketball Communications	704-688-8865 bevans@bobcats.com
JOSH ROSEN Manager, Basketball Communications	704-688-8863 jrosen@bobcats.com
BASKETBALL COMMUNICATIONS GAME NIGHT OFFICE	704-688-8864
BASKETBALL COMMUNICATIONS FAX	704-688-7864
BASKETBALL COMMUNICATIONS PRESS ROW LINE	704-688-8867

CREDITS	
EDITORS	B.J. Evans, Josh Rosen
DESIGN, LAYOUT, PRODUCTION AND PRINTING	iTek Graphics
PHOTOGRAPHY	Kent Smith, NBAE/Getty Images
SPECIAL THANKS	Elias Sports Bureau, Bonnie Adams, Nicole Greiner, Andrea McGavin, Jordan Puckett, Matt Rochinski, Alex Stefanescu, Past Basketball Communications Interns

© 2011 Charlotte Bobcats

All NBA and team insignia depicted in this publication are the property of NBA Properties, Inc. and the respective teams of the NBA and may not be reproduced for commercial purposes without the prior written consent of NBA Properties, Inc. The information contained in this publication was compiled by the Charlotte Bobcats and is provided as a courtesy to our fans and the press and may be used only for personal or editorial purposes. Any commercial use of this information is prohibited without the prior written consent of the Charlotte Bobcats.

TABLE OF CONTENTS

FRONT OFFICE	
Staff Directory	4-5
Michael Jordan	6
Ownership Group	7
Fred A. Whitfield	8
Curtis Polk	9
Bill Duffy	9
Pete Guelli	10
Donna Julian	10
Office of the Chairman/Executive Staff	11
Front Office Staff	12-14
BASKETBALL OPERATIONS	
Rod Higgins	16
Rich Cho	17
Paul Silas	18
Ralph Lewis	19
Stephen Silas	19
Rob Werdann	20
Chris Whitney	20
Scott Howard	21
Adam Filippi	21
Scouting Staff	21
Steve Stricker	22
Matt Friia	22
Dennis Williams	22
Drew Perry	23
Fred Glover	23
Basketball Staff	23
Basketball Facilities	24-26
PLAYERS	
Roster	28
How the Bobcats were built	29
D.J. Augustin	30-33
Bismack Biyombo	34-35
Derrick Brown	36-39
Matt Carroll	40-43
Boris Diaw	44-47
DeSagana Diop	48-51
Gerald Henderson	52-55

Final Roster/Record Breakdown/ Honor	rs 82
Game-by-Game Results	83
Team Cumulatives/Season and Career	
Miscellaneous Stats	85
Team Records/Starting Lineups	86
Player Performance/Games Missed	87
Team Highs and Lows	88
Individual Highs	89
Bobcats Individual High Games	90
RECORDS	
	00.00
Bobcats Team Highs	92-93
Bobcats Team Lows	93-94
Bobcats Individual Highs	95-96
Opponents Team Highs	97-98
Opponents Team Lows	98-99
Opponents Individual Highs	100-101
Bobcats Team Firsts	102
Bobcats Miscellaneous Stats	103
Bobcats Career/Season Records	104-105
Time Warner Cable Arena Firsts	16
Time Warner Cable Arena Highs	107
Time Warner Cable Arena Lows	108
Time Warner Cable Arena Individual Hi	ighs 109
PLAYOFFS	
Results/Cumulatives	112
Bobcats Team Highs	113
Bobcats Team Lows	114
Bobcats Individual Highs	115
Opponents Team Highs	116
Opponents Team Lows	117
Opponents Individual Highs	118
HISTORY	
2009-10 History	120-122
2008-09 History	123-125
2007-08 History	126-128
2006-07 History	129-131
2005-06 History	132-134
2004-05 History	135-137

NBA	
NBA Directory	164
D-League Directory	165
Atlanta Hawks	166
Boston Celtics	166
Chicago Bulls	166
Cleveland Cavaliers	167
Dallas Mavericks	167
Denver Nuggets	167
Detroit Pistons	168
Golden State Warriors	168
Houston Rockets	168
Indiana Pacers	169
Los Angeles Clippers	169
Los Angeles Lakers	169
Memphis Grizzlies	170
Miami Heat	170
Milwaukee Bucks	170
Minnesota Timberwolves	171
New Jersey Nets	171
New Orleans Hornets	171
New York Knicks	172
Oklahoma City Thunder	172
Orlando Magic	172
Philadelphia 76ers	173
Phoenix Suns	173
Portland Trail Blazers	173
Sacramento Kings	174
San Antonio Spurs	174
Toronto Raptors	174
Utah Jazz	175
Washington Wizards	175
Key Dates	176
NBA Cares	176
MISCELLANEOUS	
Media Information	178-179
Beat Media/Stat Crew	180

Corey Maggette

Eduardo Najera

Tyrus Thomas

Kemba Walker

Reggie Williams Byron Mullens

DJ White

56-59

60-63

64-67

68-69

70-73

74-77

78-79

Awards/National Team Appearances

Key Dates In Bobcats History

Draft History

All-Time Roster

138

139-140

140-151

152-161





bobcats.com

Executive Assistant to the Chairman			Tina Parke
Vice Chairman & Alternate Governor .			Curtis J. Poll
Office of the Chairman			Estee Portno
President Chief Operating Officer & J	Alternate Governo		Fred Whitfield
r resident of basketban operations			Nou miggins
Basketball Operations		Senior Manager, Technical Operations	
General Manager		Coordinator, Broadcasting	
Head Coach		Coordinator, Digital Marketing	
Assistant Coach		Coordinator, Event Presentation	
Assistant Coach		Coordinator, Interactive Media	
Assistant Coach		Coordinator, Marketing	
Director, Scouting		Coordinator, Marketing Coordinator, Special Appearances	
Director, International Scouting		Coordinator, Technical Operations	
Scout		Graphic Designer	
Scout	,	Graphic Designer	
Scout		Graphic Designer and Animator	
Scout	Jim Thrash	Radio Play-by-Play Announcer	
Head Athletic Trainer	Steve Stricker	Administrative Assistant	
Strength & Conditioning Coach			
Assistant Athletic Trainer	Dennis Williams	Partnership Marketing	
Equipment Manager		Vice President, Partnership Marketing	
Video Coordinator/Advance Scout		Director, Partnership Services	
Team Physician		Account Executive, Partnership Sales	
Team Physician		Account Executive, Partnership Sales	,
Team Dentist		Account Executive, Partnership Sales	
Locker Room Attendant		Senior Account Manager, Partnership Services	
Administrative Assistant, Basketball Operations Assistant, Basketball Operations	.,	Account Manager, Partnership Services	Andy Sipes
Assistant, Basketball Operations		Ticket Sales and Services	
Assistant, Basketball Operations		Vice President, Ticket Sales & Database Marketing	Flavil Hampeton
Assistant, Basketball Operations		Vice President	
Assistant, Dasketban Operations	Judy Edvill	Director, Inside Sales.	
Communications		Director, Season Ticket Sales	
Director, Communications	B.J. Evans	Director, Suite Sales & Services	
Manager, Communications	Josh Rosen	Senior Manager, Group Sales	
		Manager, Database Marketing	
Office of the President		Manager, Organizational Group Sales	Seth Roberts
Director, Special Projects	Larry Jordan	Manager, Premium Services	Sindi Schug
Senior Manager, Administration	Ann Kunak	Manager, Season Ticket Services	
		Senior Account Executive, Group Sales	
		Account Executive, Group Sales	
Executive Vice President & Chief Sales and Market		Account Executive, Group Sales	
Manager Cales and Maddating Operations		Account Executive, Group Sales	
Manager, Sales and Marketing Operations	Ilna Courtney	Account Executive, Premium Sales	
Community Relations		Account Executive, Premium Sales	
Senior Advisor, Community Relations	Carl Schoor	Account Executive, Premium Sales	
Senior Director, Community Relations		Account Executive, Freinfull Sales	
Coordinator, Community Relations		Account Executive, Season Ticket Sales	
, , , , , , , , , , , , , , , , , , , ,		Account Executive, Season Ticket Sales	
Marketing		Account Executive, Season Ticket Sales	
Vice President, Marketing	Seth Bennett	Account Executive, Season Ticket Sales	
, ,		Account Manager, Premium Services	
Senior Director, Marketing			
Senior Director, Marketing		Account Manager, Premium Services	
Director, Creative Services	Tru FilyawJason Simon	Account Manager, Premium Services Senior Account Manager, Season Ticket Services	Alan Wheeling Cedric Roberts
Director, Creative Services	Tru FilyawJason Simon	Account Manager, Premium Services	Alan Wheeling Cedric Roberts Chris Brown

RONT OFFICE

BALL OPS

10-11 REVIE

Account Manager, Season Ticket Services	Marcus Osb
Inside Sales Consultant	Kyla Canada
Inside Sales Consultant	Katie Culbertsor
Inside Sales Consultant	Deon Gra
Inside Sales Consultant	Connor Hughe
Inside Sales Consultant	Erin LaMa
Inside Sales Consultant	Tom Marin
Inside Sales Consultant	Macgregor Perkin
Inside Sales Consultant	Dominick Principat
Inside Sales Consultant	Justin Van Kleec
Inside Sales Consultant	Kevin Yor
Coordinator, Ticket Sales	Lindsey Beckne

Executive Vice President & Chief Financial and Administrative Officer

Bill Duffy

Finance

Director, Finance	Jim Dunlevy
Manager, Financial Analysis and Budgeting	Travis Ferguson
Accounting Manager	Ansel Gardiner
Accounting Manager	Kyra Nance
Staff Accountant	Nadia Qadir

Human Resources

Vice President, Human Resources	Kay Lowery
Senior Manager, Human Resources	Renee Pomales
Coordinator Human Resources	Jackie Mannon

Information Technology

Legal Affair

Senior Director, Legal Affairs......Andre Walters


Time Warner Cable Arena

Senior Vice President, Arena & Event Operations/General Manager

	Donna Julian
Vice President, Guest Services & Event Staffing	Marlene Hendricks
Senior Director, Ticket Operations	Andrew Shure
Director, Arena Booking	Glenn Grabski
Director, Arena Events & Operations	Trista Langdon
Director, Arena Marketing	Andrea McGavin
Director, Public Safety & Special Projects	Anthony Datcher
Director, Retail	Dave Cromar
Director of Ticketing, Arena Events	Mike Tanda
Senior Manager, Arena Events & Operations	Shawn Holden
Manager, Public Safety	Kevin Dooley
Manager, Warehouse	Bob Clark
Coordinator, Ticket Operations	Brienne Cole
Coordinator, Ticket Operations	Brandon Law
Coordinator, Ticket Operations	Kyle Trenthem
Executive Assistant	

Bobcats Game Night Statistical Crew

Game Clock Operator	Richard Ward
Shot Clock Operator	Mark Arcilesi
Scoreboard Operator	Kevin Earp
Shot Clock/Scoreboard Operator	Tony Folden
Official Scorer	Michael Harwood
Statistician	Paul Denny
Statistician	David Hixon
Statistician	Malinda Murray
Statistician	Laura Sullivan
Talent Stats	Frank Kay
Talent Stats	Bill Magrath
Game Night Staff	Laura Adkins
Game Night Staff	Deandra Alex
Game Night Staff	Emily Arceneaux
Game Night Staff	Alexis Broome
Game Night Staff	Jerry Duncan
Game Night Staff	Carlisle Hamrick
Game Night Staff	Monica Lewis
Public Address Announcer	Patrick Doughty



Michael Jordan Chairman

An NBA legend, Michael Jordan was inducted into the Naismith Memorial Basketball Hall of Fame in September 2009. As a player, Jordan virtually rewrote the record book. He played 13 seasons for the Chicago Bulls, leading the league in scoring a record 10 times. His 30.1 points per game average is the highest in NBA history and, with 32,292 points, he ranks third on the all-time scoring list. Jordan led the Chicago Bulls to six NBA Championship titles and was named NBA Finals MVP during each of those series. A five-time regular season MVP, in 1991 and 1992, he became the only player to win back-to-back regular season and Finals MVP awards.

In March 2010, Jordan became the majority owner of the Charlotte Bobcats, after four years as part of the team's ownership group and its Managing Member of Basketball Operations. Jordan is the first former player to become the majority owner of an NBA franchise.

Jordan burst onto the national stage as a freshman at the University of North Carolina, leading his team to the NCAA Championship with a dramatic game-winning shot. Following a stellar college career during which he was a two-time College Player of the Year and first team All-America, Jordan was chosen with the third pick of the 1984 NBA Draft. Jordan is a two-time Olympic Gold Medal winner, most famously as a member of the 1992's "Dream Team."

After a brief stint as an owner and executive with the Washington Wizards in 2000-01, Jordan returned to the court as a player for the team for the 2001-02 and 2002-03 seasons before retiring.

Off the court, Michael Jordan has also proven to be a successful businessman. Since its creation, his Jordan Brand (a division of NIKE) has been an innovator of athletic shoes and apparel. The Jordan Brand has grown to become a market leader under Jordan's creative design input. As one of the world's most popular and recognizable figures, Jordan's endorsement portfolio includes Gatorade, Upper Deck and Hanes, among others. In 2004, Jordan formed Michael Jordan Motorsports as a result of his passion for motorcycle racing. Among Jordan's other Jordan's business ventures are several thriving restaurants.

Jordan serves as the Make-A-Wish Foundation's Chief Wish Ambassador and supports many other charitable causes including the James R. Jordan Boys and Girls Club in Chicago and the Jordan Institute for Families at the University of North Carolina, among others. His annual Michael Jordan Celebrity Invitational golf tournament has raised nearly \$6 million for several worthy charities since its inception.

OWNERSHIP GROUP



Claude Alexander PSIG



Lynn Beck



Charles Bowman Bank of America



Carlos Evans Wachovia Corporation



Mac Everett



Cornell "Nelly" Haynes Jr.



Bob Johnson



Jason LaBonte Bank of America



Howard Levine



Hugh McColl



Felix Sabates



Nelson Schwab III



Jeffrey Shames



Henry Shaw



Anderson Warlick



Bob Washington



Spurgeon Webber III
PSIG



Ed Weisiger

Not Pictured: Christopher Davis



Fred A. Whitfield President & Chief Operating Officer

A talented sports executive with experience as a player, coach, agent, sports marketer and basketball operations administrator, Fred Whitfield was named President and Chief Operating Officer of Bobcats Sports & Entertainment in July 2006. In this role, Whitfield oversees all business operations for the Charlotte Bobcats and Time Warner Cable Arena.

Since coming to Charlotte, Whitfield has overseen the most dramatic growth in both franchise and arena history. From simultaneously signing an arena naming rights deal with Time Warner Cable and a television broadcast rights deal with Fox Sports, to doubling the number of corporate partners and launching the Cats Care community initiative with the largest donation ever made to Charlotte Mecklenburg Schools by a professional sports franchise, Whitfield has presided over a significant increase in every business metric the company keeps. He is also responsible for positioning Time Warner Cable Arena as the premiere destination for sports

and entertainment in the Carolinas, attracting the CIAA, ACC and NCAA Tournaments, global concert tours like Paul McCartney, who made Charlotte one of just 11 stops in North America, and the 2012 Democratic National Convention

A native of Greensboro, North Carolina, Whitfield brings a portfolio that includes the Jordan Brand, a division of Nike, Inc.; the Washington Wizards; Nike Basketball; Falk Associates Management Enterprises (F.A.M.E.); and a private law practice.

Before joining the Bobcats, Whitfield most recently served as Director of Business and Legal Affairs for Jordan Brand, where he managed endorsements and sports marketing strategy. Jordan Brand's clients include some of the top athletes in professional sports, including Ray Allen, Carmelo Anthony, Derek Jeter, Joe Johnson, Chris Paul and Dwyane Wade. From 2000 to 2003, Whitfield served as Director of Player Personnel and Assistant Legal Counsel for the Washington Wizards. While there, he was responsible for the team's salary cap administration, contractual issues and player scouting. He is widely credited with facilitating the methods to correct the team's troubled salary cap situation, enabling that franchise to rebuild through trades and free agency.

Whitfield served as Director of Player Development for Nike Basketball prior to joining the Wizards. At Nike Basketball, he was responsible for scouting new potential endorsers, negotiating endorsement contracts and overseeing business relationships for more than 150 NBA players. His career in sports began as a player agent representing professional athletes with F.A.M.E. as Director of the Carolinas Region, based in Greensboro. Before joining F.A.M.E., Whitfield established and managed a successful law practice in Greensboro.

A graduate of Campbell University, Whitfield was an all-south, team MVP and captain basketball player and was inducted into the school's Sports Hall of Fame in 1995. He earned a B.B.A. degree in economics and then completed his M.B.A. at Campbell in marketing while serving as assistant basketball coach for the Camels. From there, he earned a Juris Doctorate degree from North Carolina Central University School of Law where he served as Student Bar Association President.

Whitfield also formed HoopTee Charities, Inc, a North Carolina based non-profit corporation whose mission is to provide scholarships for disadvantaged youngsters to attend camps and other educational youth based programs throughout the Carolinas. In addition, for the past 27 years he has run the Achievements Unlimited Basketball School in Greensboro and Charlotte serving more than 9,000 kids, including many who attend on need-based scholarships.

Whitfield and his wife Mary reside in Charlotte.

Curtis Polk Vice Chairman

Curtis Polk is the Vice Chairman of the Charlotte Bobcats. In addition, he manages the financial and business affairs of Michael Jordan and his related companies. Prior to working exclusively for Mr. Jordan in 2001, he was an Executive Vice President of SFX Sports and was President of its related financial services affiliate SFX Financial Advisory Management Enterprises. He founded Falk Associates Management Enterprises (FAME) with David Falk in 1992.

In May 1998, FAME merged with SFX Entertainment, the country's leading producer, promoter and presenter of live entertainment events. Polk was involved in the integration and consolidation of all the sports properties under the SFX Entertainment umbrella into a single business entity.

During the summer of 1996, Polk negotiated four of the five highest contracts in NBA history. He negotiated Alonzo Mourning's \$105 million contract with

the Miami Heat and Dikembe Mutombo's \$56 million contract with the Atlanta Hawks. Polk was the key player in asserting Juwan Howard's rights during the contract dispute between the NBA and the Miami Heat; he subsequently negotiated Howard's \$105 million deal with the Washington Bullets. He assisted David Falk in negotiating Michael Jordan's record-setting contracts in 1996 and 1997.

Polk served as Co-Producer of Space Jam, starring Michael Jordan and the Looney Tunes. Space Jam, Warner Bros. first full-length film featuring the Looney Tunes, grossed a record-setting \$29.3 million during its opening weekend. Polk also was an Executive Producer of Michael Jordan to the Max, an IMAX format movie released in May 2000.

A 1981 graduate of the University of Maryland, Polk earned his law degree at the National Law Center at George Washington University in 1988 and served on the Center's Law Review. Polk was named to the Sporting News' "100 Most Powerful People in Sports" list in 1997 and 1998. He was also selected to the Sports Business Journal's "40 Under 40" in 1999.

The 51-year old Polk began his career as a Certified Public Accountant for Touche Ross and Co. in Washington, DC in 1983.

Polk and his wife, Amanda, are involved in many Washington charities including Johns Hopkins affiliate, Suburban Hospital, Kids Enjoy Exercise Now (KEEN) and DC Humane Society.



Bill Duffy is in his second year as Executive Vice President and Chief Financial & Administrative Officer of Bobcats Sports & Entertainment, having joined the club on a full-time basis in August 2010. Prior to that, Duffy spent 17 months assisting the organization, first as a consultant and then as interim Chief Financial Officer. In his current role, Duffy oversees the finance, human resources, legal, information technology and arena administration departments.


Duffy's career in the sports industry spans more than 23 years with experience at the franchise level in the NBA, NFL and NHL, as well as a stint in the NFL league office where he helped design and implement the league's salary cap.

Duffy entered the sports industry in 1988 as Treasurer of the Miami Dolphins and Robbie Stadium Corp. He spent six years with the Dolphins,

before being named Director of Compliance for the NFL Management Council. He returned to the team side in 1996 as Vice President of Business Operations and Chief Financial Officer for the San Francisco 49ers, then moved to the Buffalo Bills in 1999 as Executive Vice President of Administration.

In 2001, Duffy was named Executive Vice President and Chief Financial Officer for the NHL's Florida Panthers. After two years with the Panthers, he joined Atlanta Spirit LLC, which owned and operated the Atlanta Hawks, Atlanta Thrashers and Philips Arena. While in Atlanta, Duffy became a Principal in The Aspire Group, a global sports and entertainment firm with clients in the NBA, NHL, NCAA, Canadian Football League and Major League Baseball. Through The Aspire Group, Duffy initially joined the Bobcats as a consultant and interim CFO.

A Certified Public Accountant, Duffy earned an undergraduate degree from Princeton University and a Master's degree from New York University. He is a member of the Advisory Council of the Assistance League of Charlotte. Duffy and his wife, Cathryn, have two daughters, Erin and Caitlin.





Pete Guelli Executive Vice President and Chief Sales & Marketing Officer

Pete Guelli is in his third season with Bobcats Sports & Entertainment after being named Executive Vice President and Chief Sales & Marketing Officer in April 2009. Guelli, who is responsible for all revenue generation and marketing functions for the organization, oversees the ticket sales and services, corporate partnerships, marketing, merchandising, public relations and community relations departments.

Guelli brings more than 20 years of sales and marketing experience to the Bobcats, including 11 years with the Buffalo Bills. He initially joined the Bills in July 1999 as Senior Manager of Rochester Operations and was promoted to Executive Director in 2003 and Vice President in 2006 before being named Senior Vice President of Business Ventures in 2008. While with the Bills, Guelli developed the business plan surrounding the relocation of the team's training camp to Rochester in 2000 and spearheaded the development and execution of the team's business model

in Toronto, which included a joint venture with Rogers Communications to play eight games over five seasons in Toronto. In addition to overseeing the regionalization of the club's business strategies, Guelli was also responsible for business-to-business sales operations, including sponsorships, advertising and luxury suites, as well as the sales of team-controlled inventory for television, radio and Internet.

Guelli began his career with Giltspur Inc., a division of Viad Corp. Based in the company's Rochester office, he rose to Director of Major Accounts, where he created the division's new business development department and negotiated consulting relationships with properties including the NFL, the NHL, Walt Disney, Hitachi, Xerox and Kodak.

A native of Rochester and a graduate of SUNY Brockport, Guelli and his wife, Patty, have two sons, Gunner and Grayson.



Donna Julian Senior Vice President of Arena & Event Operations/General Manager

Donna P. Julian is the Senior Vice President of Arena & Event Operations for Bobcats Sports & Entertainment and the General Manager of Time Warner Cable Arena. Julian, who joined the organization on February 1, 2005, serves as the lead executive for all aspects of the day-to-day operations of the arena, including oversight of the arena's master calendar, booking, budgeting and administration. She directs and oversees the preparation, production and execution of all arena events, as well as the booking of ancillary spaces within the arena. Julian also manages staff in departments including event administration, guest services and event staffing, public safety, arena operations and arena administration.

Prior to joining Bobcats Sports & Entertainment, Julian spent 15 years as General Manager of 1st Mariner Arena. She assumed management of 1st Mariner Arena after serving in a number of roles in sales, marketing and

event administration for Centre Management, the operating company for the Capital Centre (later USAir Arena), home to the Washington Bullets, Washington Capitals and numerous other events. In 2002, she was named to the Baltimore Business Journal's Top 40 Under 40 list, honoring her achievements as a leading Baltimore executive.

Julian has been a member of the International Association of Venue Managers (IAVM) since 1990. She is a graduate, former teacher and former member of the Board of Regents of the IAVM School for Venue Management. She is currently on the Board of Directors of the Charlotte Children's Theatre and previously served on the Board of Directors of the Baltimore Area Convention and Visitors' Association (BACVA) and the Board of Directors of the Maryland Chapter of the Cystic Fibrosis Foundation.

Julian received her bachelor's degree in athletics administration from Ohio University, where she was a four-year letter winner and co-captain of the tennis team as a senior. She and her husband, David, have two sons, Griffin and Donovan

OFFICE OF THE CHAIRMAN



Estee Portnoy Member of Executive Board



Tina Parker Executive Assistant

EXECUTIVE STAFF



Seth Bennett Vice President, Marketing



Flavil Hampsten Vice President, Ticket Sales & Database Marketing



Marlene Hendricks
Vice President,
Guest Services & Event Staffing



Ed Lewis Vice President



Kay Lowery Vice President, Human Resources



Michael Wandell Vice President, Partnership Marketing

10-11 REVIEW



Account Executive, Premium Sales



Executive Assistant, Arena



Senior Manager, Technical Operations



Account Executive, **Group Sales**



Mike Barbato Director, Inside Sales



Lindsey Beckner Coordinator Ticket Sales



David Bennett Coordinator. Technical Operations



Alex Berg Account Executive. Season Ticket Sales



Chris Brown Account Manager, Season Ticket Services



Ronnie Bryant Director. Information Technology



Ron Chase Coordinator. Marketing



Richard Chatham **Graphic Designer**



Elizabeth Clagon Senior Director, Community Relations



Bob Clark Manager, Warehouse



Brienne Cole Coordinator, Ticket Operations



Tina Courtney Manager, Sales and Marketing Operations



Dave Cromar Director, Retail



Anthony Datcher Director, Public Safety & Special Projects



Wade Davennort Account Manager, Season Ticket Services



Kevin Dooley Manager, Public Safety



Jim Dunlevy Director, Finance



Rod Emmons Director, Suite Sales & Services



Travis Ferguson Manager, Financial Analysis & Budgeting



Tru Filyaw Director, Creative Services



Kameron Florence Account Executive, Partnership Sales



Jacob Gallagher Manager, Season Ticket Services



Rich Gandolfo Account Executive, Season Ticket Sales



Ansel Gardiner Accounting Manager



Sophie Grabinski Account Manager, Premium Services



Matt Grable Director, Partnership Services



Inside Sales



Account Executive, Season Ticket Sales



Senior Manager, Arena **Events & Operations**



Inside Sales



Administrative Assistant, Marketing



Director, Season Ticket Sales



Larry Jordan Director, Special Projects



Josh Kramer Senior Director, Marketing



Ann Kunak Senior Manager, Administration



Jennifer Kushner Account Executive, Group Sales



Emily Ladd Coordinator, Event Presentation



Trista Langdon
Director, Arena Events
& Operations



Brandon Law Coordinator, Ticket Operations



Kristi Maddigan Account Executive, Season Ticket Sales



Joe Mancuso Account Executive, Season Ticket Sales



Jackie Mannon Coordinator, Human Resources



Travis Mincey
Account Executive,
Partnership Sales



Kyra Nance Accounting Manager



Sean O'Connor Senior Manager, Group Sales



Marcus Osby Account Manager, Season Ticket Services



Macgregor Perkins Inside Sales Consultant



Josh Pfeiffer Account Executive, Group Sales



Sean Phaler Coordinator, Interactive Media



Steve Pinczkowski Coordinator, Digital Marketing



Jordan Polk Account Executive, Premium Sales



Renee Pomales Senior Manager, Human Resources



Drew Praster Account Executive, Premium Sales



Jordan Puckett Coordinator, Community Relations



Nadia Qadir Staff Accountant



Liz Ralon Senior Manager, Marketing



Colin Riley
Account Executive,
Premium Sales



Cedric Roberts Sr Account Manager, Season Ticket Services



Seth Roberts Manager, Organizational Group Sales



Matt Rochinski Director, Interactive Media



Travis Rockey Senior Developer, IT and Dynamic CRM



Amir Sanjar Account Executive, Partnership Sales



Senior Advisor, Community Relations



Kathy Schmid Graphic Designer and Animator



Sindi Schug Manager, Premium Services



Andrew Shure Senior Director, Ticket Operations



Director,
Event Presentation



Account Manager,
Partnership Services

PLAYERS

RECORDS

NBA



Joanne Stewart Sr Account Executive, Group Sales



Dave Stogdill Coordinator, Special Appearances



Mike Tanda Director of Ticketing, Arena Events



Lauryn Ulma Coordinator, Marketing



Justin Van Kleeck Inside Sales Consultant



Andre Walters Senior Director Legal Affairs



Alan Wheeling Account Manager, Premium Services



Kevin York Inside Sales Consultant



Chris Zeppenfeld Manager, Database Marketing



Chris Ziegler Sr Account Manager, Partnership Services





bobcats.com



Rod Higgins President of Basketball Operations

Rod Higgins was promoted to President of Basketball Operations on June 14, 2011, after four successful seasons the team's General Manager. Higgins, who initially joined the Bobcats as General Manager on May 31, 2007, brings more than 25 years of NBA experience as a player, coach and front office executive to Charlotte. Higgins manages and oversees all player personnel matters, including professional and collegiate scouting, draft preparations, training camp, preseason scheduling and the team's athletic training, equipment and conditioning programs. Among Higgins' accomplishments in his tenure with the Bobcats are the December 2008 acquisition of Boris Diaw, the February 2010 acquisition of Tyrus Thomas and the June 2011 acquisition of Corey Maggette and the draft rights to Bismack Biyombo, as well as the drafting of D.J. Augustin (2008), Gerald Henderson (2009) and Kemba Walker (2011).

Before joining the Bobcats, Higgins spent three seasons as General Manager of the Golden State Warriors. Prior to that, he spent three seasons as Assistant General Manager for the Washington Wizards, where he worked with Bobcats Chairman & CEO Michael Jordan, his one-time teammate with the Bulls. His responsibilities there included collaborating on all basketball decisions, including transactions and trades, and working with player personnel and scouting. Before moving to the front office with the Wizards, Higgins was an assistant coach from 1994-2000 with the Warriors.

In 13 seasons as an NBA player, Higgins averaged 9.0 points, 3.6 rebounds and 1.6 assists in 779 games spread between Golden State, Chicago, Seattle, San Antonio, New Jersey, Sacramento and Cleveland. Originally selected by the Bulls in the second round of the 1982 NBA Draft, Higgins appeared in 33 playoff games, averaging 7.9 points, 3.4 rebounds and 1.7 assists. He spent seven seasons with the Warriors, including playing the first five games of the 1994-95 campaign for the team before moving to the bench as an assistant coach on November 19, 1994. Higgins still ranks among the Warriors all-time leaders in free throw percentage (seventh), three-point field goals (eighth) and three-point field goal attempts (ninth), as well as among the franchise playoff leaders in three-point field goal attempts (fifth), three-point field goals (tied for sixth), free throw percentage (seventh), blocked shots (eighth) and steals (tenth).

Higgins played four years at Fresno State University (1978-82), where he led the Bulldogs in scoring in each of his last three seasons and guided the team to two PCAA Championships. A First Team All-Conference selection as both a junior and senior, he earned Honorable Mention All-America honors from both the Associated Press and The Sporting News as a senior.

Higgins and his wife, Concetta, have two sons, Rick and Cory. Rick works for the Bobcats as a basketball operations assistant and Cory was a three-time All-Big 12 guard at the University of Colorado before graduating in May 2011.



Rich Cho

General Manager

Rich Cho became the third General Manager in Charlotte Bobcats history on June 14, 2011, and will enter his first season with the Bobcats in 2011-12. As General Manager, Cho will collaborate with Bobcats President of Basketball Operations Rod Higgins in areas including player acquisitions, salary cap management and compliance with league rules and the collective bargaining agreement.

A native of Burma who immigrated to the United States with his family in 1968 when he was three years old, Cho became the first Asian-American general manager in American major league sports when he served as General Manager of the Portland Trail Blazers in 2010-11.

Prior to his stint in Portland, Cho spent the previous 10 seasons as Assistant General Manager of the Seattle SuperSonics/Oklahoma City Thunder. Cho entered the NBA as an intern with the SuperSonics in 1995 while earning a law degree from Pepperdine University School of Law. After serving as a part-time consultant for the SuperSonics in 1997, Cho was hired as the team's Director of Basketball Affairs in 1998 before being promoted to Assistant General Manager in 2000. A member of the Washington State Bar, Cho also served as Vice President of Legal for the SuperSonics from 2005-07 in addition to his duties as Assistant GM. In that role, he was responsible for all legal work involved with sponsorship agreements, licensing issues, employment contracts and immigration issues. Following the team's move to Oklahoma City, Cho also oversaw the Thunder's D-League affiliate, the Tulsa 66ers, and their run to the championship game in 2009-10.

Cho earned an engineering degree from Washington State University and worked as an engineer at Boeing in Seattle from 1989-94 before leaving to enroll at Pepperdine University School of Law in order to pursue his passion in professional sports. His law degree from Pepperdine includes an emphasis in sports law, contract negotiations and dispute resolution.

During his internship with the SuperSonics, Cho, along with two Microsoft programmers, helped design and implement one of the NBA's most advanced and comprehensive college and professional player-evaluation systems that integrates player statistics, scouting information and contract details.

An avid explorer of restaurants and cuisine, Cho enjoys staying active by playing basketball, tennis, ping-pong and softball in his spare time. He and his wife, Julie, have two daughters, Miranda and Annika.





Paul Silas Head Coach

Paul Silas is in his first full season as Head Coach of the Bobcats, after having been named Interim Head Coach on December 22, 2010, and having the interim title removed on February 16, 2011. Silas has more than 10 years experience as an NBA head coach, posting a career record of 380-429 with the Clippers (1980-83), Hornets (1999-2003) and Cavaliers (2003-05) and Bobcats. Silas, who has a playoff record of 13-16, also spent 11 seasons as an assistant coach for the Hornets, Knicks, Nets and Suns.

Silas most recently served as head coach of the Cavaliers from 2003-05, posting a 69-77 record. Prior to that, he spent four-plus seasons as head coach of the Hornets. Silas, who was initially named Interim Head Coach of the Hornets on March 7, 1999, and led the team to a 22-13 record over the final 35 games of the 1998-99 season, compiled a 208-155 record. He remains the team's all-time leader in coaching wins and ranks second in winning percentage (.573). Silas led the Hornets to the playoffs in each of his

four full seasons as head coach, amassing a 13-16 record in the postseason and advancing to the second round in 2001 and 2002.

Silas also has extensive experience as an assistant coach in the NBA. He served as an assistant coach for the Nets in 1998-89, then moved to the Knicks from 1989-92. Silas returned to the Nets from 1992-95, before going to the Suns from 1995-97. Silas was an assistant for the Hornets from 1997-99 before becoming the team's head coach.

A 16-year NBA veteran, Silas averaged 9.4 points and 9.9 rebounds in 1,254 career games for the Hawks, Suns, Celtics, Nuggets and SuperSonics. He was a two-time All-Star (1972 and 1975) and won three NBA Championships (1974 and 1976 with Boston and 1979 with Seattle). Silas currently ranks 19th on the NBA's career rebounding list (12,357) and 20th in games played (1,254). Silas was a two-time NBA All-Defensive First Team selection, winning the awards in 1975 and 1976. He was also selected to the NBA All-Defensive Second Team for three consecutive seasons from 1971-73.

Silas was originally drafted by the St. Louis Hawks in the second round of the 1964 NBA Draft (12th overall). He played for the Hawks in St. Louis and Atlanta from 1964-68, before being was traded to the Phoenix Suns in 1969, where he played three seasons. In 1972, Silas was traded to the Boston Celtics, where he played four seasons (1972-76) and won two NBA Championships (1974 and 1976). Silas was traded to the Denver Nuggets before the 1976-77 season and played one season with Denver before being traded to the Seattle Supersonics. Silas finished his career in Seattle, playing three seasons for the SuperSonics and winning an NBA Championship in 1979. He signed with the San Diego Clippers after the 1979-80 season, but retired before becoming the Clippers head coach.

Silas graduated from Creighton in 1964, where he was one of only five players in NCAA history to average 20 points and 20 rebounds in a college career. He led the country in rebounds in each of his three seasons and holds the NCAA record for most rebounds in a three-year career with 1,751 career rebounds. He ranks sixth all-time in total rebounds and is the only player in the top ten that did not play four seasons, also ranking third all-time in rebounding average. He owns three of the top 30 single-season rebounding totals in NCAA history, including the fifth-best single-season total of 631 rebounds in 1964.

Silas was born in Prescott, Arkansas, and played high school basketball at McClymonds High in Oakland, California. He and his wife, Carolyn, have three children, Donna, Paula and Stephen, and three grandchildren, Jonathan, Kyler Elyse and Kaelyn.

NBA HEAD COACHING RECORD

	Team	Regular	Regular Season		Playoffs	
Year		Record	Pct.	Record	Pct.	
80-81	San Diego Clippers	36-46	.439			
81-82	San Diego Clippers	17-65	.207			
82-83	San Diego Clippers	25-57	.305			
98-99	Charlotte Hornets	22-13	.629			
99-00	Charlotte Hornets	49-33	.598	1-3	.250	
00-01	Charlotte Hornets	46-36	.561	6-4	.600	
01-02	Charlotte Hornets	44-38	.537	4-5	.444	
02-03	New Orleans Hornets	47-35	.573	2-4	.333	
03-04	Cleveland Cavaliers	35-47	.427			
04-05	Cleveland Cavaliers	34-30	.531			
10-11	Charlotte Bobcats	25-29	.463			
Totals		380-429	470	13-16	.448	

Ralph Lewis Assistant Coach

Ralph Lewis is in his first full season as an assistant coach for the Bobcats after joining the team on December 26, 2010. Lewis brings nine years of experience as an NBA assistant coach and both a head coach and assistant coach in the NBA Development League.

Prior to joining the Bobcats, Lewis was most recently a scout for the Hornets. He has previously been an assistant coach for the Kings (1997-98) and SuperSonics/Thunder (2005-09). He served as assistant coach of the Huntsville Flight during the inaugural season of the NBA Development League in 2001-02 before becoming head coach from 2002-05. During his three seasons as head coach, the Flight compiled a 73-71 record and made consecutive playoff appearances in 2003-04 and 2004-05. The team also set franchise records for number of wins in a season with 24 in 2003-04 and 27 in 2004-05.



Before entering coaching, Lewis played basketball professionally in the NBA, CBA and internationally for 10 years. Originally drafted in the sixth round of the 1985 NBA Draft by the Boston Celtics, he played three years in the NBA (1987-90) with the Detroit Pistons and Charlotte Hornets, averaging 2.3 points and 1.2 rebounds in 99 regular-season games. During three seasons in the CBA, Lewis averaged 17.1 points and 5.4 rebounds. Lewis also spent four seasons playing internationally in France, Belgium and Canada.

A 1985 graduate of LaSalle University, Lewis averaged 15.6 points and 8.3 rebounds during his collegiate career and shot .530 from the field. A member of the school's Hall of Athletes, Lewis was named First Team All-MAAC following the 1983-84 and 1984-85 seasons. He was also selected First Team All-Big 5 in 1983-84 and 1984-85, receiving the Geasey Award as the Big 5 Player of the Year in 1983-84. Lewis remains among LaSalle's all-time leaders in rebounding (fourth, 966), field goal percentage (fourth, .530), blocks (fourth, 94), free throws made (fourth, .53), steals (sixth, 200), scoring (11th, 1807) and field goals made (11th, 677).

In addition to his playing and coaching experience, Lewis has worked as an executive in the social services field. He and his wife, Keami, have two children, Ralph III and Bianca.

Stephen Silas Assistant Coach

Currently in his 11th season as an NBA assistant coach, Stephen Silas joined the Bobcats coaching staff on December 26, 2010, where he was reunited with his father, Bobcats Head Coach Paul Silas. Stephen Silas came to the Bobcats after spending the previous four and a half seasons as an assistant coach for the Golden State Warriors. Prior to joining the Warriors, Silas served as an advance scout for the Washington Wizards during the 2005-06 season.

Silas previously spent five seasons on his father's staffs with the Hornets (2000-03) and Cavaliers (2003-05). At the time of his hiring as an assistant with the Hornets on June 5, 2000, he was the youngest assistant in the NBA at the age of 27. Silas originally joined the Hornets in the summer of 1999 as an advance and college scout, scouting nearly 200 NBA and college games in that role.



Silas has also served as a Summer League head coach for the Hornets (2002), Cavaliers (2003) and Warriors (2010). In addition to his work with NBA teams, Silas coached at the 2003 and 2007 NBA Pre-Draft camps and the 2011 adidas EuroCamp in Treviso. Italy.

Internationally, Silas has worked at camps and clinics across the globe to help promote the game of basketball and the NBA. In 2010, he served as coach at the Korea Development Camp in Seoul, South Korea, working in conjunction with the NBA and Korean Basketball League. He served as a coach at the NBA's Basketball Without Borders camp in Africa in the summer of 2008, as well as in Beijing, China, during the summer of 2005. He also represented the NBA Coaches Association at the Dirk Nowitzki Basketball Academy in Berlin, Germany, in July of 2004.

The Boston native graduated from Brown University in 1996, where he earned bachelor's degrees in sociology and management and played four seasons for the Bears basketball team. Upon graduation, Silas spent three years as the assistant executive director of the National Basketball Retired Players Association (NBRPA) in Providence, Rhode Island.

Silas and his wife, Keryl, were married in 2002 and have two daughters, Kyler Elyse and Kaelyn.



Rob Werdann Assistant Coach

Rob Werdann is in his first season as an assistant coach with the Bobcats, bringing eight seasons experience as an NBA assistant coach or scout to Charlotte. Werdann served as an assistant coach with the Golden State Warriors in 2010-11 after spending the previous six seasons with the New Orleans Hornets, where he served as an advance scout from 2004-2009 and as an assistant coach in 2009-10. He was also the Hornets Summer League head coach in 2009.

Werdann began his coaching career as an assistant coach with the CBA's Yakima Sun Kings in 2000-01 before spending three seasons in the as an assistant coach for the Columbus Riverdragons of the NBA D-League from 2001-04.

Before entering coaching, Werdann played basketball professionally in the NBA, CBA and IBL for eight seasons. Originally drafted by the Denver Nuggets with the 46th overall selection in the 1992 NBA Draft, Werdann appeared in 47 NBA games over three seasons with the Nuggets and the New Jersey Nets.

He played collegiately at St. John's University, where he remains the school's career leader in blocked shots (181). Playing for Hall of Fame coach Lou Carnesecca, Werdann helped the school win the 1989 NIT Championship as a freshman and then made three straight trips to the NCAA Tournament, including a Big East Championship and NCAA Regional Finals appearance as a junior in 1990-91.

Werdann and his wife, Suzanne, have two sons, Jack and Max,



Chris Whitney
Director of Player Development

Chris Whitney is in his second season with the Bobcats as Director of Player Development. In this role, the 11-year NBA veteran works with the team's players to help them develop, improve and evolve their skills in all facets of the game.

Whitney, who was initially selected by San Antonio with the 47th overall pick in the 1993 NBA Draft, played in 579 career NBA games for San Antonio, Washington, Denver and Orlando, averaging 6.5 points, 2.8 assists and 1.4 rebounds. Eight of his 11 seasons came with the Bullets/Wizards, where he remains the team's all-time career leader in free-throw percentage (.885) and ranks third all-time in three-point field goals (481).

Whitney played collegiately at Clemson University from 1991-93, following two seasons at Lincoln Trail College in Robinson, Illinois, where he was named First Team NICAA All-American in 1991. He is Clemson's career leader in three-point field goals per game (2.88), while ranking second in steals per game (1.97), second in assists per game (6.10) and fifth in three-point percentage (.413). Despite playing only two seasons, Whitney ranks seventh among the school's career leaders in three-point field goals (167) and ninth in career assists (354). He is one of just four players in school history with consecutive seasons of 80 or more three-point field goals.

While playing with the Wizards, Whitney created the C-WHIT (Children with Hope in Tomorrow) Foundation to assist programs dedicated to helping children in Washington, DC, and his hometown of Hopkinsville, Kentucky. He was the runner-up for the NBA's Sportsmanship Award in 2000-01.

Whitney and his wife, Charlotta, were married on January 1, 2009.

Scott Howard Director of Scouting

Scott Howard is in his fifth season with the Bobcats as Director of Scouting. He spent the previous season as a scout with the Milwaukee Bucks, and prior to that, he spent two years with the Toronto Raptors as Director of International Player Personnel, where he was responsible for all aspects of player personnel outside of North America and coordinated player workouts ahead of the NBA Draft. He also served as a scout for the Washington Wizards from 2000-04.

Howard also spent 17 years as a collegiate coach, including seven seasons at the University of Miami, three seasons at the University of Nebraska, and one season each at Southern Illinois, Drake and Southern California.

Howard received his bachelor's degree in physical education in 1983 from lowa State University, where he was a two-year letterman for the basketball team. He earned his master's degree in educational administration from the University of lowa in 1985 while serving as a volunteer assistant and graduate assistant coach.



Adam Filippi

Director of International Scouting

Adam Filippi is in his first season with the Bobcats as Director of International Scouting, after spending the previous 10 years with the Lakers. Filippi, who is based in Bologna, Italy, brings 14 years of scouting experience to the Bobcats.

Born in Michigan, Filippi moved to Italy when he was eight years old. Following a five-year semi-pro playing career in Italy, Filippi received his first scouting job with Fortitudo in 1997. After starting his own scouting service in Italy, he became the youngest scout in the NBA in 1999 when was hired by the New Jersey Nets. He later founded Global Vision, a Europe-based scouting service that consulted with 12 NBA teams, including the Lakers, before joining the Lakers scouting staff full-time in the summer of 2001.

In addition to his scouting work, Filippi has worked with over 100 NBA and top overseas players as a player development coach, instructing at clinics and camps in Africa, China, Italy and throughout the United States. In February 2011, he released his first instructional book, "Shoot Like the Pros: the Road to a Successful Shooting Technique," which includes a forward by Jerry West. A Certified Personal Trainer and Performance Enhancement Specialist, Filippi speaks four languages: English, Italian, Spanish and French. Filippi and his wife, Gaia, have three daughters, Jade, Amber and Ally.



SCOUTING STAFF



Anthony Gacona



Marlon Harrison



Dickey Simpkins



Jim Thrash

10-11 REVIEW



Steve Stricker
Head Athletic Trainer

Steve Stricker is in his fourth season with the Bobcats as head athletic trainer, where he monitors the medical needs of the Bobcats players and also manages the team's travel needs. Stricker brings over 20 years of experience to the Bobcats in a career that includes stops with the Washington Wizards, University of Michigan, University of Texas-Arlington and lowa State University.

Stricker began his career at his alma mater, lowa State, where he served as both a student trainer and assistant athletic trainer while earning his Bachelor's and Master's degrees. He went on to serve as head athletic trainer at UT-Arlington from 1993-95 before moving on to Michigan, where he held the positions of assistant athletic trainer and associate supervisor of athletic medicine. In 2001, Stricker joined the Wizards, serving as the team's athletic trainer for three seasons.

Most recently he served as marketing manager for team sports at Gatorade, handling all contracted college and professional teams in the Central and Northeast regions of the United States.

A recipient of the NBA Trainers Association's Joe O'Toole NBA Athletic Trainer of the Year Award in 2010-11, Stricker is a Certified Athletic Trainer and is a member of the National Athletic Trainers Association. He and his wife. Pam. have two children. Jonathan and Samantha.



Matt Friia Strength & Conditioning Coach

Matt Frira is in his first season with the Bobcats as the team's Strength & Conditioning Coach, after spending the previous seven seasons with the Denver Nuggets as Assistant Athletic Trainer/Assistant Strength & Conditioning Coach. Friia is responsible for the strength, speed, power, conditioning and nutrition of Bobcats players and assists with the rehabilitation of injuries.

Prior to joining the Nuggets, Friia attended Ithaca College, where he received a dual bachelor's degree in athletic training and sports medicine. During his time at Ithaca, he worked as an athletic trainer with several of the school's sports teams, including men's basketball and football.

Friia is a Certified Athletic Trainer, holding memberships with the National Athletic Trainers Association, the National Basketball Athletic Trainers Association and the National Academy of Sports Medicine. He is currently working on a master's degree in human movement at A.T. Still University.

A native of Ithaca, NY, Friia and his wife, Carey, have one daughter, Elise.



Dennis Williams
Assistant Athletic Trainer

Dennis Williams is in his sixth season as the Bobcats' assistant athletic trainer, where he assists with the team's medical needs.

Prior to joining the Bobcats in July of 2006, Williams spent four years as athletic trainer for the men's basketball and cheerleading teams at the University of South Carolina. Before that, he served as head athletic trainer for the Greenville Groove during the inaugural 2001-02 season of the NBA Development League. He also spent time at the collegiate level as the head athletic trainer for North Greenville College in South Carolina and assistant athletic trainer at North Carolina &&T.

Williams is a Certified Athletic Trainer and Performance Enhancement Specialist and Corrective Exercise Specialist. He holds membership with the National Athletic Trainers Association, the National Basketball Athletic Trainers Association, the National Academy of Sports Medicine, and the National Strength and Conditioning Association.

A recipient of the NBA Trainers Association's David Craig NBA Assistant Athletic Trainer of the Year Award in 2010-11, Williams received a Bachelor's degree in science in physical education from the University of South Carolina in 1995 and a Masters from Furman University in 1999. He and his wife, Dana, have one son, Robert Floyd Williams.

Drew Perry Video Coordinator/Advance Scout

Drew Perry is in his eighth season with the Bobcats as video coordinator, assisting the coaching and basketball operations staffs through use of video technology and statistical data. This season, he has also added advance scouting to his responsibilities, after assisting with scouting for the past four seasons. Perry joined the Bobcats from XOS Technologies, a company that provides video software to numerous NBA and college basketball teams. In his two-year stint with the company, it achieved a 96 percent growth in basketball client base and he successfully sold the product to teams throughout the NBA. From 1996-2002, he was the video coordinator for the Charlotte Hornets and Sting, assisting the coaching and basketball operations staffs with preparation and evaluation of players. Perry also served as director of scouting for the Sting in 1999.

as director of scouting for the Sting in 1999.

A 1992 graduate of Wake Forest, he earned a Master's degree from the University of Richmond. Perry and his wife, Susan, have three children, Jackson, Sallie and Andrew.



Fred Glover is in his fifth season with the Bobcats as equipment manager, where he oversees the purchase and dispersal of equipment. In his role, Glover is responsible for setting up each player's locker with uniforms, warm-ups, shoes, towels and other items.

Previously, Glover spent five years as equipment manager for the D-League Fayetteville Patriots from the team's inception in 2001 to its relocation in 2006. He also spent one season as a D-League mentor.

Glover spent 23 years as assistant director of Achievements Unlimited Basketball School, a camp in Greensboro started in 1985 by Bobcats President & COO Fred Whitfield that combines teaching fundamental basketball skills, stressing the importance of academics and living a life free of substance abuse. In addition, Glover was academic athletic advisor for three years at South View High School in his hometown of Hope Mills, North Carolina.

Glover began his career as a student manager at Chowan College and Campbell University, where he earned his undergraduate degree in 1984.

Glover and his wife, Tracy, have one daughter, Kenita. He also has an older daughter, Torrie.

SUPPORT STAFF



Sam Alston Team Security



David Duquette
Assistant,
Basketball Operations



James Mccullough
Locker Room Attendant



Dr. Joe Garcia Team Physician



Dr. Glenn Perry Team Physician



Brad Green Assistant, Basketball Operations



Ray Rios
Administrative Assistant,
Basketball Operations





Rick Higgins
Assistant,
Basketball Operations



Team Dentist



PLAYERS



Practice Court



Team Theatre



Weight Room







Hot and Cold Tubs

Since our founding in 1988, IOA has grown to be one of the largest independent insurance brokers in America. Our growth is a function of sound business practices and a steadfast dedication to our core beliefs.

What is the IOA ADVANTAGE?

NATIONAL REACH AND SERVICE WITH OFFICES COAST TO COAST

IN-HOUSE CLAIMS, AUDIT AND LOSS CONTROL SERVICES

IN-HOUSE HR CONSULTING AND PROPRIETARY HR SOFTWARE

IN-HOUSE PAYROLL COMPANY

LEARNING MANAGEMENT SYSTEM FOR EMPLOYEE TRAINING

We work hard every day to make sure that this is a different kind of company, one that offers opportunity and long-term value to each of us.

704-608-1070 www.IOAUSA.com The official insurance broker for the Charlotte Bobcats









bobcats.com

NBA



D.J. AUGUSTIN



BISMACK BIYOMBO



DERRICK BROWN



MATT CARROLL



BORIS DIAW



DESAGANA DIOP



GERALD **HENDERSON**



COREY MAGGETTE



BYRON MULLENS



EDUARDO NAJERA



TYRUS THOMAS



KEMBA WALKER



DJ WHITE



REGGIE WILLIAMS

2011-12 ROSTER

No.	Player	Pos.	Ht.	Wt.	Birthdate	Prior to NBA/Home Country	Yrs Pro
14	D.J. Augustin	G	6-0	180	11/10/87	Texas/USA	3
0	Bismack Biyombo	F	6-9	245	8/28/92	Fuenlabrada (Spain)/Dem. Rep. of Co	ngo R
4	Derrick Brown	F	6-8	233	9/8/87	Xavier/USA	2
33	Matt Carroll	G	6-6	212	8/28/80	Notre Dame/USA	8
32	Boris Diaw	F	6-8	245	4/16/82	Pau-Orthez (France) /France	8
7	DeSagana Diop	C	7-0	280	1/30/82	Oak Hill Academy (VA)/Senegal	10
15	Gerald Henderson	G	6-5	215	12/9/87	Duke/USA	2
50	Corey Maggette	F	6-6	225	11/12/79	Duke/USA	12
22	Byron Mullens	C	7-0	275	2/14/89	Ohio State/USA	2
21	Eduardo Najera	F	6-8	235	7/11/76	Oklahoma/Mexico	11
12	Tyrus Thomas	F	6-10	225	8/17/86	Louisiana State/USA	5
1	Kemba Walker	G	6-1	184	5/8/90	Connecticut/USA	R
8	DJ White	F	6-9	235	8/31/86	Indiana/USA	3
55	Reggie Williams	G	6-6	205	9/14/86	Virginia Military Institute/USA	2

COACHING STAFF

HEAD COACH: Paul Silas (Creighton) ASSISTANT COACHES: Ralph Lewis (LaSalle), Stephen Silas (Brown), Rob Werdann (St. John's) HEAD ATHLETIC TRAINER: Steve Stricker (Iowa State)

STRENGTH & CONDITIONING COACH: Matt Friia (Ithaca) ASSISTANT ATHLETIC TRAINER: Dennis Williams (South Carolina) EQUIPMENT MANAGER: Fred Glover (Campbell)

NUMERICAL ROSTER

Bismack Biyombo

1 Kemba Walker

4 Derrick Brown 1 DeSagana Diop

8 DJ White

14 D.J. Augustin

12 Tyrus Thomas

15 Gerald Henderson

21 Eduardo Najera

22 Byron Mullens

32 Boris Diaw

33 Matt Carroll

50 Corey Maggette

55 Reggie Williams



HOW THE BOBCATS WERE BUILT

D.J. Augustin	Selected with the ninth overall pick in the 2008 NBA Draft
Bismack Biyombo	Draft rights acquired from Sacramento Kings as part of three-team trade on June 23, 2011, in which the Bobcats also acquired Corey Maggette from the Milwaukee Bucks and sent Stephen Jackson, Shaun Livingston and the draft rights to Tobias Harris to Milwaukee
Derrick Brown	Signed as a free agent on December 10, 2011
Matt Carroll	Acquired from Dallas Mavericks with Erick Dampier and Eduardo Najera on July 13 2010, for Alexis Ajinca and Tyson Chandler
Boris Diaw	Acquired from Phoenix Suns with Raja Bell and Sean Singletary on December 10, 2008, for Jared Dudley and Jason Richardson
DeSagana Diop	Acquired from Dallas Mavericks on January 16, 2009, for Matt Carroll and Ryan Hollins
Melvin Ely	Signed as a free agent on December 14, 2011
Corey Maggette	Acquired from Milwaukee Bucks as part of a three-team trade on June 23, 2011, in which the Bobcats also acquired the draft rights to Bismack Biyombo from the Sacramento Kings and sent Stephen Jackson, Shaun Livingston and the draft rights to Tobias Harris to Milwaukee
Byron Mullens	Acquired from Oklahoma City Thunder on December 19, 2011, for a 2013 second-round draft pick
Eduardo Najera	Acquired from Dallas Mavericks with Matt Carroll and Erick Dampier on July 13, 2010, for Alexis Ajinca and Tyson Chandler
Tyrus Thomas	Acquired from Chicago Bulls on February 18, 2010, for Acie Law, Ronald "Flip" Murray and a future first-round draft pick
Kemba Walker	Selected with the ninth overall pick in the 2011 NBA Draft
DJ White	Acquired from Oklahoma City Thunder with Morris Peterson on February 24, 2011, for Nazr Mohammed
Reggie Williams	Signed as a free agent on December 15, 2011





o.J. AUGUSTIN

POSITION

Guard

HEIGHT

6' 0"

WEIGHT

180

BORN

November 10, 1987 New Orleans, LA

FROM

Texas

YEARS PRO

3







PRO CAREER

Selected by the Bobcats with the ninth overall pick in the 2008 NBA Draft... Has career averages of 10.8 points, 4.0 assists and 1.9 rebounds in 27.0 minutes in 234 games played for the Bobcats... In three NBA seasons, is shooting, 414 from the field (834-2014), .382 (289-757) from beyond the three-point line and .876 from the free-throw line (579-661)... Is the team's career leader in free-throw percentage... In 2010-11, Finished the season ranked fourth in the NBA in free-throw percentage, sixth in assist-to-turnover ratio (3.21) and 19th in assists, and was the only player in the league with an assist-to-turnover ratio of 3.0 or better and averages of at least 25.0 minutes, at least 5.0 assists and fewer than 2.0 turnovers...Named to the 2008-09 All-Rookie Second Team after averaging 11.8 points, 3.5 assists and 1.8 rebounds in 26.5 minutes in 72 games played as a rookie... Ranked sixth in the NBA in free-throw percentage (.890) and tied for ninth in three-point percentage (.439) in his first season, while leading all NBA rookies in free-throw percentage and ranking second in three-point percentage, fourth in assists, eighth in scoring and ninth in minutes played... Selected as the Southeast Division winner for the 2010-11 NBA Sportsmanship Award.

2010-11

Appeared in 82 games, with 82 starts... Averaged 14.4 points, 6.1 assists, 2.7 rebounds, 0.7 steals and 0.04 blocks in 33.6 minutes... Shot. 4.15 from the field (399-958), .333 from beyond the three-point line (111-333) and .906 from the free-throw line (269-297)... Scored in double figures on 59 occasions, including 20 games of 20 points or more... Handed out double-figure assists in 10 games, recording seven double-doubles...Led the team in scoring 16 times, assists 50 times and steals eight times... Finished the season ranked fourth in the NBA in free-throw percentage, sixth in assist-to-turnover ratio (3.21) and 19th in assists... Was the only player in the NBA with an assist-to-turnover ratio of 3.0 or better and averages of at least 25.0 minutes, at least 5.0 assists and fewer than 2.0 turnovers... Recorded more double-figure scoring games, 20-point games, double-figure assist games and double-doubles than in his first two NBA seasons combined... Posted the two longest double-figure scoring streaks of his career with 10 games (Dec. 27-Jan. 15) and nine games (Jan. 18-Feb. 2)... Scored a career-high 31 points on Jan. 20 against Philadelphia... Handed out a career-high 14 assists on April 10 against Detroit.... Grabbed a career-high eight rebounds on two occasions (Nov. 24 vs. New York and Jan. 31 at Utah)... Had a career-high five steals on April 5 at Cleveland.... Selected as the Southeast Division winner for the 2010-11 NBA Sportsmanship Award.

2009-10

Appeared in 80 games, with two starts... Averaged 6.3 points, 2.4 assists, 1.2 rebounds, 0.6 steals and 0.1 blocks in 18.3 minutes... Shot .386 from the field (168-435), .393 from beyond the three-point line (70-178) and .779 from the free-throw line (102-131)... Scored in double figures on 20 occasions, including two games of 20 points or more... Led the team in scoring twice, assists eight times and steals eight times... Finished the season tied for 26th in the NBA in three-point percentage... Scored a season-high 22 points on Jan. 23 against Orlando... Handed out a season-high nine assists on April 10 against Detroit... In two starts, averaged 12.5 points, 8.0 assists and 3.0 rebounds... Made at least one three-point field goal in 10 straight games from March 29-April 14, going 19-30 from beyond the three-point line during the stretch, which included a 4-5 effort in the Bobcats playoff-clinching win at New Orleans on April 7... In four playoff games against Orlando, averaged 4.3 points and 1.8 assists in 18.3 minutes.

2008-09

Named to the All-Rookie Second Team... Played in 72 games, starting 12... Averaged 11.8 points, 3.5 assists and 1.8 rebounds in 26.5 minutes... Ranked sixth in the NBA in free-throw percentage (.890) and tied for ninth in three-point percentage (.439)... Led all NBA rookies in free-throw percentage and ranked second in three-point percentage, fourth in assists, eighth in scoring and ninth in minutes played... Scored in double figures 38 times, including 10 games with 20 points or more, and totaled three games with double-figure assists... Recorded his first NBA double-double with 25 points and a career-high 11 assists on Nov. 24 vs. Philadelphia...Led or tied for the team lead in scoring 11 times, assists 11 times and steals six times... Set a Bobcats franchise record with 42 consecutive free throws made from Dec. 6-23... Set a franchise record with 11 points in an overtime period on Jan. 6 vs. Boston.

PLAYERS

COLLEGE

Played two seasons at the University of Texas, leaving for the NBA after his sophomore season... Earned Consensus First Team All-American honors and First Team All-Big 12 honors as a sophomore, after leading the Big 12 in assists (5.8 per game) and ranking second in scoring (19.2 points per game)... Received the Bob Cousy Award as the nation's top point guard and was a finalist for the Naismith and Wooden Awards... Also earned First Team Academic All-American honors, becoming the 15th player in NCAA history (since 1962-63) to earn both First Team All-American and Academic All-American honors in the same season... Scored 20 or more points 19 times and dished out 10 or more assists on four occasions, tallying three double-doubles... As a freshman, named Second Team All-Big 12 and a consensus Freshman All-American after leading the Big 12 and ranking fourth nationally in assists (6.7 per game)... His 233 assists marked the fourth-best single-season total in school history and the 10th-best in Big 12 history... Also led the team in three-point field goal percentage (.441) and ranked third on the team in scoring (14.4 points) per game)... Scored 20 or more points seven times, including a career-high 31 points vs. lowa State... Finished Texas career ranked fifth in school history in assists (452), fourth in three-point field goal percentage (.402), ninth in free throw percentage (.808) and 18th in scoring (1,234 points).

PERSONAL

Full name is Darryl Gerard Augustin Jr... Parents gave him the name "D.J." at birth (stands for Darryl Jr.)... Son of Darryl and Vanessa Augustin... Has two older sisters, Mia and Greer... Spent first three years of high school at Brother Martin in New Orleans before being forced to relocate to the Houston area due to Hurricane Katrina... Played his senior season at Fort Bend Hightower before returning to New Orleans to receive his high school diploma from Brother Martin... Majored in education... Favorite food is salmon... Also plays the drums.

REGULAR SEASON STATISTICS

					FIELD G	OALS		FREE THE	ROWS	REBOL	INDS						A۱	/ERAG	ES
YR	TEAM	GP	MIN	FGM-FGA	PCT	3FGM-3FG/	A PCT.	FTM-FTA	PCT.	OR-DR	TOT	AST	STL	BS	TO	PTS	RPG	APG	PPG
08-09	CHA	72	1908	267-621	.430	108-246	.439	208-233	.893	17-116	133	250	42	2	119	850	1.8	3.5	11.8
09-10	CHA	80	1472	168-435	.386	70-178	.393	102-131	.779	11-86	97	193	45	5	74	508	1.2	2.4	6.4
10-11	CHA	82	2757	399-958	.416	111-333	.333	269-297	.906	38-187	225	498	54	3	155	1178	2.7	6.1	14.4
TOTALS		234	6137	834-2014	.414	289-757	.382	579-661	.876	66-389	455	941	141	10	348	2536	1.9	4.0	10.8

Personal Fouls-DQ: 2008-09, 140-1; 2009-10, 127-0; 2010-11, 152-0. Totals: 419-1.

PLAYOFF STATISTICS

				FIELD GOALS				FREE THROWS REBOUNDS				AVERAGES							ES
YR	TEAM	GP	MIN	FGM-FGA	PCT 3FG	M-3FGA	PCT.	FTM-FTA	PCT.	OR-DR	TOT	AST	STL	BS	TO	PTS	RPG	APG	PPG
09-10	CHA	4	73	5-17	.294	2-6	.333	5-6	.833	1-3	4	7	1	1	4	17	1.0	1.8	4.3
TOTALS		4	73	5-17	.294	2-6	.333	5-6	.833	1-3	4	7	1	1	4	17	1.0	1.8	4.3

Personal Fouls-DQ: 2009-10, 4-0. Totals: 4-0

CAREER HIGHS

Minutes	45	(12/16/2008, Charlotte vs. Chicago)
Field Goals	11	(01/20/2011, Charlotte vs. Philadelphia)
Field Goal Attempts	22	(03/04/2011, Charlotte at L.A. Lakers)
Three-Point Field Goals	7	(11/21/2008, Charlotte at Atlanta)
Three-Point Attempts	11	(Two Times, last: 02/08/2009, Charlotte at Miami)
Free Throws	13	(12/16/2008, Charlotte vs. Chicago)
Free Throw Attempts	13	(12/16/2008, Charlotte vs. Chicago)
Offensive Rebounds	3	(11/24/2010, Charlotte vs. New York)
Defensive Rebounds	7	(01/31/2011, Charlotte at Utah)
Total Rebounds	8	(Two Times, last: 01/31/2011, Charlotte at Utah)
Assists	14	(04/10/2011, Charlotte vs. Detroit)
Steals	5	(04/05/2011, Charlotte at Cleveland)
Turnovers	7	(11/26/2008, Charlotte at Toronto)
Blocked Shots	1	(Ten Times, last: 02/09/2011, Charlotte at Indianapolis)
Points	31	(01/20/2011, Charlotte vs. Philadelphia)



FRONT OFFICE

BBALL OPS

AYERS

10-11 REVIEW

RECORDS

PLAYOFFS

HISTORY

NBA

MISC.





BISMACK RIVOMRO

POSITION

Forward

HEIGHT

6' 9"

WEIGHT

245

BORN

August 28, 1992 Lubumbashi, Democratic Republic of Congo

FROM

Democratic Republic of Congo

YEARS PRO

F





Draft rights (No. 7 overall pick) acquired by the Bobcats on June 23, 2011, from Sacramento in a three-team trade in which the Bobcats sent Stephen Jackson, Shaun Livingston and the draft rights to Tobias Harris (No. 19 overall pick) to Milwaukee... An early entry candidate in the 2011 Draft... A member of the World Select Team for the 2011 Nike Hoop Summit... Tallied 12 points, 11 rebounds and a Hoop Summit-record 10 blocks to record the only triple-double in the game's history... Played professionally in Spain from 2009-11... Started the 2009-10 season with Fuenlabrada-Getafe Madrid in the EBA before moving to C.B. Illescas in the LEB Silver league... Began the 2010-11 season with C.B. Illescas before moving to Baloncesto Fuenlabrada in the ACB league.

INTERNATIONAL CAREER:

Played professionally in Spain from 2009-11... Split the 2010-11 season between C.B. Illescas in the LEB Silver league and Baloncesto Fuenlabrada in the ACB league... Appeared in 14 games for C.B. Illescas, averaging 9.0 points, 6.4 rebounds and 1.9 blocks in 21.9 minutes per game and shooting .588 from the field... Scored 28 points on 12-15 shooting and grabbed 10 rebounds in 32 minutes against Prat Juventud... Tallied 14 points, a career-high 14 rebounds and four blocks in 26 minutes against Andorra... Was promoted to Fuenlabrada in January, averaging 6.4 points, 5.1 rebounds and a league-best 2.3 blocks in 17.1 minutes and shooting .552 from the field in 14 games with the team... In 2009-10, began the season with Fuenlabrada-Getafe Madrid in the EBA... Played in 19 games for Fuenlabrada-Getafe Madrid, averaging 9.4 points, 6.8 rebounds and 3.3 blocks in 23.9 minutes, while shooting .579 from the field, before moving C.B. Illescas... In 31 games with C.B. Illescas, averaged 5.6 points, 4.9 rebounds and 1.5 blocks in 20.0 minutes and shot .581 from the field.

PERSONAL:

The son of Ngoie Francoise and Biyombo Francois... Has three brothers, Billy, Biska and Bikim, and three sisters, Bimeline, Bikelene and Bimela... Speaks five languages: English, Spanish and French, along with Swahili and Lingala, which are two of the recognized national languages of the Democratic Republic of Congo.

STATISTICS WITH BALONCESTO FUENLABRADA (SPANISH ACB)

				1	FIELD GO	DALS		FREE THE	ROWS	REBOL	INDS						A۱	/ERAG	ES
YR	TEAM	GP	MIN	FGM-FGA	PCT 3	FGM-3FG	A PCT.	FTM-FTA	PCT.	OR-DR	TOT	AST	STL	BS	TO	PTS	RPG	APG	PPG
10-11		14	232	32-58	.552	0-0		26-47	.553	27-44	71	4	5	32	24	90	5.1	0.3	6.4

STATISTICS WITH C.B. ILLESCAS (SPANISH LEB SILVER)

					FIELD 6	OALS		FREE THI	ROWS	REBOL	JNDS						A۱	/ERAGE	ES
YR	TEAM	GP	MIN	FGM-FGA	PCT	3FGM-3FG	A PCT.	FTM-FTA	PCT.	OR-DR	TOT	AST	STL	BS	TO	PTS	RPG	APG	PPG
09-10		31	620	79-136	.581	0-0		15-46	.326		152	3	15	46		173	4.9	0.1	4.9
10-11		14	306	50-85	.588	0-0		26-53	.491		89	7	7	26		126	6.4	0.5	9.0
TOTALS		45	926	129-221	.584	0-0		41-99	.414		241	10	22	72		299	5.4	0.2	6.6

STATISTICS WITH FUENLABRADA-GETAFE MADRID (SPANISH EBA)

				1	FIELD G	DALS		FREE THE	ROWS	REBOU	INDS						A۱	/ERAG	ES
YR	TEAM	GP	MIN	FGM-FGA	PCT 3	BFGM-3FG	A PCT.	FTM-FTA	PCT.	OR-DR	TOT	AST	STL	BS	TO	PTS	RPG	APG	PPG
09-10		19	454	70-121	.579	0-1	.000	38-75	.507		129	13	13	62		178	6.8	0.7	9.3



DERRICK RRAIIIN

POSITION

Forward

HEIGHT

6' 8"

WEIGHT

233


BORN

September 8, 1987 Oakland, CA

FROM

Xavier

YEARS PRO





Signed by the Bobcats as a free agent on Dec. 10, 2011... Initially selected by the Bobcats with the 40th overall pick in the 2009 NBA Draft as an early-entry candidate from Xavier University... Played in 98 games for the Bobcats, averaging 3.4 points and 1.7 rebounds in 10.4 minutes, before being waived on Feb. 24, 2011... Claimed on waivers on March 1, 2011, by the Knicks, where he finished the 2010-11 season... In two NBA seasons with the Bobcats and Knicks, has played in 106 career games with averages of 3.5 points and 1.7 rebounds in 10.5 minutes

2010-11:

Averaged 3.8 points and 2.0 rebounds in 11.7 minutes in 49 total games between the Bobcats and Knicks... Shot .565 from the field for the season (74-131)... Played in 41 games for the Bobcats, averaging 3.8 points and 2.1 rebounds in 12.0 minutes, before being waived on Feb. 24, 2011... Claimed on waivers by the Knicks on March 1... Scored in double figures twice on the season, both with the backs, including a season-high 12 points on a career-high sik sifeld goals on Nov. 23 at New York... Scored 11 points and grabbed six rebounds in a career-high 33 minutes on Dec. 21 against Oklahoma City... Scored nine points, grabbed a career-high seven rebounds, included a career-best five defensive rebounds, and handed out a career-high four assists on Nov. 5 at Detroit... Tied his career high with four assists in Nov. 20 against Phoenix... Saw action in eight games for New York, averaging 4.3 points and 1.9 rebounds in 11.0 minutes... Tied his career high set earlier in the season with seven rebounds and posted career highs of six offensive rebounds and three steals for the Knicks on April 13 at Boston.

2009-10

Appeared in 57 games as a rookie, averaging 3.3 points, 1.4 rebounds, 0.4 steals, 0.3 assists and 0.2 blocks in 9.4 minutes... Shot .463 from the field (68-147), .286 from beyond the three-point line (2-7) and .667 from the free-throw line (48-72)... Scored in double figures on four occasions... Led the team in blocks four times and in steals three times... Recorded a career-high 18 points in 29 minutes on Jan. 16 vs. Phoenix... Saw action in two playoff games against Orlando, averaging 1.0 point.

COLLEGE

PLAYERS

Played three seasons at Xavier University... Earned Second Team All-Atlantic 10 honors and First Team NABC All-District honors as a junior... Ranks 36th on Xavier's all-time scoring list with 1,096 career points... As a junior in 2008-09, ranked second on team in scoring (13.7 ppg), first in rebounding (6.1 rpg), second in field-goal percentage (.504), and first in three-point percentage (.433)... Ranked 15th in the Atlantic 10 in scoring and tied for 10th in rebounding... Scored in double figures 27 times, including four double-doubles... Scored a career-high 23 points twice, against Miami of Ohio and Massachusetts... Grabbed a season-high 12 rebounds along with 11 points against Dayton... As a sophomore in 2007-08, ranked second on team in scoring (10.9 ppg), first in rebounding (6.5 rpg), first in field-goal percentage (.609), and third in assists (1.7 apg)... Scored in double figures 23 times, including five double-doubles... Scored a season-high 19 points on 7-9 shooting and grabbed 11 rebounds in the NCAA Tournament against Georgia... Grabbed a season-high 12 rebounds while also adding 14 points against Kansas State... Earned Atlantic 10 All-Rookie Team honors as a redshirt freshman in 2006-07, after averaging 6.3 points and 4.1 rebounds while posting a team-high .706 field-goal percentage... Scored in double figures six times... Scored 11 points along with six rebounds in his collegiate debut against Coastal Carolina... Scored a season-high 13 points on 5-for-7 shooting against Bucknell... Grabbed a career-high 16 rebounds in just 16 minutes in an NCAA Tournament win over BYU.

PERSONAL

Full name is Derrick Paul Brown... The son of Hermita and Robert Brown... Graduated from Xavier with a bachelor's degree in entrepreneurial studies and marketing... Enjoys magic in his spare time.

REGULAR SEASON STATISTICS

					IELD G	OALS		FREE THI	ROWS	REBOU	JNDS						A۱	VERAGE	ES
YR	TEAM	GP	MIN	FGM-FGA	PCT	3FGM-3FG	A PCT.	FTM-FTA	PCT.	OR-DR	TOT	AST	STL	BS	TO	PTS	RPG	APG	PPG
09-10	CHA	57	535	68-147	.463	2-7	.286	48-72	.667	31-47	78	19	21	10	19	186	1.4	0.1	3.3
10-11	CHA/NYK	(49	575	74-131	.565	5-10	.500	32-60	.533	41-58	99	33	20	10	35	185	2.0	0.7	3.8
TOTALS	;	106	1110	142-278	.511	7-17	.412	80-132	.606	72-105	177	52	41	20	54	371	1.7	0.5	3.5

Personal Fouls-DQ: 2009-10, 53-0; 2010-11, 59-0. Totals: 112-0.

PLAYOFF STATISTICS

					FIELD G	DALS		FREE TH	ROWS	REBOL	JNDS						A۱	/ERAGI	ES
YR	TEAM	GP	MIN	FGM-FG	APCT 3F6	M-3FGA	PCT.	FTM-FTA	PCT.	OR-DR	TOT	AST	STL	BS	TO	PTS	RPG	APG	PPG
09-10	CHA	2	1	1-1	1.000	0-0		0-0		0-0	0	0	0	0	0	2	0.0	0.0	1.0
TOTALS		2	1	1-1	1.000	0-0		0-0		0-0	0	0	0	0	0	2	0.0	0.0	1.0

Personal Fouls-DQ: 2009-10, 0-0. Totals: 0-0.

Minutes	33	(12/21/2010, Charlotte vs. Oklahoma City)
Field Goals	6	(11/23/2010, Charlotte at New York)
Field Goal Attempts	11	(1/16/2010, Charlotte vs. Phoenix)
Three-Point Field Goals	2	(Two times, last: 4/8/2011, New York at New Jersey)
Three-Point Attempts	3	(11/5/2010, Charlotte at Detroit)
Free Throws	8	(1/16/2010, Charlotte vs. Phoenix)
Free Throw Attempts	8	(1/16/2010, Charlotte vs. Phoenix)
Offensive Rebounds	6	(4/13/2011, New York at Boston)
Defensive Rebounds	5	(11/5/2010, Charlotte at Detroit)
Total Rebounds	7	(Two Times, last: 4/13/2011, New York at Boston)
Assists	4	(Two Times, last: 11/20/2010, Charlotte vs. Phoenix)
Steals	3	(4/13/2011, New York at Boston)
Turnovers	5	(4/13/2011, New York at Boston)
Blocked Shots	2	(Four Times, last: 11/5/2010, Charlotte at Detroit)
Points	18	(1/16/2010, Charlotte vs. Phoenix)

FRONT OFFICE BBALL OPS

7

10-11 REVIEW

RECORDS

PLAYOFFS

HISTORY

NBA

MISC.







CARROLL

POSITION

Guard

HEIGHT

6' 6"

WEIGHT

212

BORN

August 28, 1980 Pittsburgh, PA

FROM

Notre Dame

YEARS PRO





Acquired by the Bobcats from Dallas with Erick Dampier and Eduardo Najera on July 13, 2010, in exchange for Tyson Chandler and Alexis Ajinca... Remains first on the Bobcats all-time free-throw percentage list (.849), while ranking second in three-point field goals (313) and third in three-point percentage (.403)... Has played in 405 career NBA games with Portland, San Antonio, Charlotte and Dallas, averaging 7.1 points and 2.0 rebounds in 17.3 minutes while shooting, 4.18 from the field, .394 from beyond the three-point line and .844 from the free-throw line... Initially signed with the Bobcats as a free agent on Feb. 23, 2005, averaging 8.8 points and 2.4 rebounds in 289 games for the Bobcats before being traded to Dallas with Ryan Hollins on Jan. 16, 2009, in exchange for DeSagana Diop... Among Bobcats career leaders, ranks second in free-throw percentage (.843), second in three-point field goals (330) and third in three-point percentage (.401)... Named 2004-05 NBA Development League MVP after averaging a league-best 20.1 points per game, along with 2.8 rebounds, 1.6 assists and 1.1 steals, for the Roanoke Dazzle... Entered the NBA with Portland, signing as a free agent on Nov. 7, 2003... Played in 13 games for Portland before being released on Jan. 7, 2004... Also played three games for San Antonio after being signed on March 8, 2004.

2010-11

Played in 54 games with one start, averaging 4.4 points and 1.3 rebounds in 10.8 minutes... Scored in double figures six times, including one game of 20 points or more... Led the team in scoring twice, steals six times and blocks once... Scored a season-high 26 points on a career-high-tying 11 field goals on April 3 against Washington... Tied a career high with five assists on Nov. 20 against Phoenix... Scored 19 points on 6-11 shooting in a season-high 27 minutes on March 2 at Denver.

2009-10

Played in 25 games for Dallas, averaging 1.8 points in 4.9 minutes... Scored a season-high seven points in eight minutes on Jan. 24 at New York... Scored six points in nine minutes on April 12 at the Clippers... Tallied 36 DNP-CDs and spent 20 games on the inactive list... Saw action on one playoff game, scoring two points in five minutes in Game 5 of the Western Conference First Round series against San Antonio.

2008-09

Appeared in 55 games for Charlotte and Dallas, averaging 3.0 points and 1.3 rebounds in 11.2 minutes... In 34 games for Charlotte, averaged 4.1 points and 1.6 rebounds in 14.0 minutes... Traded from Charlotte to Dallas with Ryan Hollins on Jan. 16, in exchange for DeSagana Diop... Appeared in 21 games for Dallas following the trade, averaging 1.2 points in 6.7 minutes... Scored a season-high 10 points on 5-6 shooting in 17 minutes for Charlotte on Dec. 19 at Memphis... Saw action in four playoff games for Dallas, averaging 0.5 points and 0.5 rebounds in 3.8 minutes.

2007-08

Appeared in 80 games, starting 18... Averaged 9.0 points, 2.8 rebounds and 0.9 assists in 25.2 minutes... Set a franchise record for three-point field goal percentage in a season (436) and ranked ninth in the NBA... Scored in double figures 35 times, including three games with 20 points or more... Grabbed a career-high 11 rebounds and tied a career high with four steals on March 5 vs. Golden State... Tallied a career-high two blocked shots on two occasions, Jan. 16 vs. Orlando and Feb. 2 at Denver... Scored a season-high 23 points on March 8 at Washington... Led the Bobcats in scoring four times... Averaged 12.1 points, 4.1 rebounds and 1.3 assists in 18 games started... Converted two four-point plays on the season, bringing his career total to seven... Shot .500 from beyond the three-point line over the season's final 26 games.

2006-07

Appeared in 72 games, starting 47... Averaged 12.1 points, 2.9 rebounds and 1.3 assists in 25.6 minutes... Converted five four-point plays, the second-best single-season number in NBA history behind Mitch Richmond's 1996-97 season with the Sacramento Kings... Finished the season tied for second in the NBA in free-throw percentage (.904) and tied for 13th in three-point field goal percentage (.416)... Led the team in scoring eight times... Scored in double figures 45 times, including 11 games scoring 20 or more... Twice scored a career-high 27 points, against New Jersey on March 24 and against the LA. Lakers on Dec. 29... His 27 points on Dec. 29 began a string of 12 straight double-figure scoring games through Jan. 22, in which he averaged 18.1 points per game... His 27 points on March 24 included a career-high 11 field goals in an overtime game in which he played a career-high 48 minutes... Dished out a career-high five assists on March 14 against Sacramento... Averaged 13.3 points, 3.6 rebounds and 1.4 assists in 47 starts.

2005-06

Appeared in 78 games, starting six times... Averaged 7.6 points, 2.0 rebounds and 0.4 assists... Shot a team-high .821 (138-168) from the free-throw line (min. 50 attempts)... Ranked 37th in NBA with .389 shooting from three-point range... Averaged 14.1 points in 22 games when he played 20-plus minutes, compared to 5.1 points when playing less than 20 minutes... Scored 10-plus points 25 times and had three games with 20-plus points... Scored a season-high 26 points against Toronto on Feb. 10, shooting 5-7 from beyond the arc.

2004-05

Signed with Charlotte on Feb. 23 . . . Appeared in 25 games and averaged 9.0 points and 2.4 rebounds in 17.2 minutes . . . Reached double-figure scoring 12 times . . . Scored a season-high 22 points at Washington on April 17 . . . Played a season-high 27 minutes at Chicago on April 2 and scored 20 points . . Posted six consecutive games with 10-plus points from April 5-16 . . Made at least one three-pointer in 11 of the 25 games he appeared . . . Signed with the Roanoke Dazzle of the NBA Development League (D-League) on Dec. 11 . . . Named 2004-05 D-League Most Valuable Player, leading all scorers with 20.1 points in 24 games . . . Also averaged 2.8 rebounds, 1.6 assists and 1.1 steals in 31.7 minutes . . . Connected on .503 from the field and .605 from the three-point line . . . Scored a D-League season-high 43 points against the Florida Flame on Feb. 9 . . . Was named D-League Player of the Month in January after averaging 22.3 points.

2003-04

Signed by Portland as a free agent on Nov. 7... Appeared in 13 games for Portland and averaged 1.0 point... Released by Portland on Jan. 7... Signed by San Antonio as a free agent on March 8 for the remainder of the season... Appeared in three games for San Antonio and averaged 2.0 points... Appeared in 11 games with the Roanoke Dazzle of the D-League prior to being acquired by San Antonio... Scored 15.5 points and registered 2.8 rebounds as a member of the Dazzle.

COLLEGE

Played in 133 games over his four-year career at the University of Notre Dame and averaged 13.9 points, 4.3 rebounds, 2.4 assists and 0.9 steals... Ranks among Notre Dame's all-time leaders in games played (first, 133), game started (second, 125), scoring (sixth, 1,850 points), three-point field goals (third, 301), three-point field goal attempts (third, 762) and free-throw percentage (fourth, 825)... Scored in double figures in 96 of 133 career games... Named First Team All-Big East and Honorable Mention All-America by the Associated Press as a senior.

PERSONAL

Full name is Matthew John Carroll... He and his wife, Melanie, have two children, Matthew John Carroll Jr. and Charlotte Grace Carroll... Brother Pat was Atlantic 10 Co-Player of the Year in 2004-05 at St. Joseph's University... Father John played football at Penn State University... Grandfather coached basketball at Pittsburgh's North Catholic High School and is the winningest coach in Pennsylvania history... Was a member of the United States Junior National Team during the summers of 1998 and 1999... Helped that team to the Silver Medal at the FIBA World Championship in the summer of 1999... Played high school basketball at Habtoro-Horsham High School in Pennsylvania... The only player in the history of Pennsylvania high school basketball to win Associated Press Player of the Year honors twice... Scored 2,667 career points in high school, trailing only Kobe Bryant on the career scoring list in southeastern Pennsylvania... Participated in the 2007 Basketball Without Borders Asia in Shanghai, China.

REGULAR SEASON STATISTICS

					TELD G	OALS		FREE TH	ROWS	REBOI	UNDS						AV	ERAG	ES
YR	TEAM	GP	MIN	FGM-FGA	PCT	3FGM-3FG/	A PCT.	FTM-FTA	PCT.	OR-DR	TOT	AST	STL	BS	TO	PTS	RPG	APG	PPG
03-04	POR/SA	16	70	7-16	.438	1-3	.333	4-6	.667	1-5	6	2	1	0	6	19	0.4	0.1	1.2
04-05	CHA	25	430	70-180	.389	13-39	.333	71-83	.855	13-47	60	17	17	2	25	224	0.4	0.7	9.0
05-06	CHA	78	1275	192-476	.403	72-185	.389	138-168	.821	34-123	157	35	47	11	48	594	2.0	0.5	7.6
06-07	CHA	72	1878	285-658	.433	111-267	.416	188-208	.904	35-172	207	91	53	9	73	869	2.9	1.3	12.1
07-08	CHA	80	2016	252-589	.428	105-241	.436	111-138	.804	33-193	226	73	46	19	58	720	2.8	0.9	9.0
08-09	CHA/DAL	55	616	65-171	.380	13-53	.245	21-25	.840	7-62	69	27	21	6	33	164	1.3	0.5	3.0
09-10	DAL	25	121	18-50	.360	4-19	.211	6-6	1.000	4-8	12	6	5	0	7	46	0.5	0.2	1.8
10-11	CHA	54	582	89-199	.447	17-46	.370	40-52	.769	12-56	68	23	17	6	23	235	1.3	0.4	4.4
TOTALS		405	6988	978-2339	.418	336-853	.394	579-686	.844	139-666	805	274	207	53	273	2871	2.0	0.7	7.

Personal Fouls-DQ: 2003-04, 8-0; 2004-05, 37-0; 2005-06, 120-0; 2006-07, 176-1; 2007-08, 187-0; 2008-09, 67-0; 2009-10, 13-0; 2010-11, 43-0. Totals: 651-1



PLAYOFF STATISTICS

					FIELD GO	IALS		FREE TH	ROWS	REBOU	JNDS						A۱	/ERAG	ES
YR	TEAM	GP	MIN	FGM-FG	APCT 3FG	M-3FGA	PCT.	FTM-FTA	PCT.	OR-DR	TOT	AST	STL	BS	TO	PTS	RPG	APG	PPG
08-09	DAL	4	14	1-2	.500	0-0		0-0		0-2	2	0	0	0	1	2	0.5	0.0	0.5
09-10	DAL	1	5	1-1	1.000	0-0		0-0		0-1	1	0	0	0	0	2	1.0	0.0	1.0
TOTALS		5	19	2-3	1.500	0-0		0-0		0-3	3	0	0	0	- 1	4	0.8	0.0	0.8

Minutes	48	(03/24/2007, Charlotte vs. New Jersey)
Field Goals	11	(Two times, last: 04/03/2011, Charlotte vs. Washington)
Field Goal Attempts	19	(03/24/2007, Charlotte vs. New Jersey)
Three-Point Field Goals	6	(03/08/2008, Charlotte at Washington)
Three-Point Attempts	13	(03/08/2008, Charlotte at Washington)
Free Throws	11	(01/25/2006, Charlotte at Houston)
Free Throw Attempts	12	(01/25/2006, Charlotte at Houston)
Offensive Rebounds	3	(Five times, last: 04/16/2008, Charlotte at Philadelphia)
Defensive Rebounds	8	(03/05/2008, Charlotte vs. Golden State)
Total Rebounds	11	(03/05/2008, Charlotte vs. Golden State)
Assists	5	(Two times, last: 11/20/2010, Charlotte vs. Phoenix)
Steals	4	(Two times, last: 03/05/2008, Charlotte vs. Golden State)
Turnovers	5	(01/30/2005, Charlotte vs. Cleveland)
Blocked Shots	2	(Three times, last: 04/05/2011, Charlotte at Cleveland)
Points	27	(03/24/2007, Charlotte vs. New Jersey)



BORIS DIA III

POSITION

Forward

HEIGHT

6' 8"

WEIGHT

245

BORN

April 16, 1982 Cormeille-en-Parisis, France

FROM

France

YEARS PRO





Acquired by the Bobcats along with Raja Bell and Sean Singletary from the Phoenix Suns on Dec. 10, 2008, in exchange for Jason Richardson and Jared Dudley... In seven NBA seasons, has played in 541 games for Atlanta, Phoenix and Charlotte, with career averages of 9.6 points, 4.8 rebounds and 4.0 assists... Won the 2005-06 NBA Most Improved Player Award after averaging 13.3 points, 6.9 rebounds and 6.2 assists in his first season with Phoenix... Initially selected by the Atlanta Hawks with the 21st overall pick in the 2003 NBA Draft... Traded to Phoenix along with two lottery-protected first-round draft picks for Joe Johnson on Aug. 19, 2005... Prior to coming to the NBA, played three seasons with Pau Orthez in France from 2000-03.

2010-11

Played and started in all 82 games... Averaged 11.3 points, 5.0 rebounds, 4.1 assists, 0.9 steals and 0.56 blocks in 44 minutes... Shot .492 from the field (381-774), .345 from beyond the three-point line (78-226) and .683 from the free-throw line (84-123)... Scored in double figures on 51 occasions, including nine games of 20 points or more... Recorded five games with double-figure rebounds, tallying seven double-doubles... Led the team in scoring seven times, rebounding 12 times, assists 20 times, steals 15 times and blocks 12 times... Finished the season tide for 36th in the NBA in assists... Recorded the sixth triple-double of his career and the second in Bobcats history on Jan. 17 against Philadelphia, tallying 25 points, 11 rebounds and 11 assists... Grabbed a career-high 16 rebounds on Dec. 3 against New Jersey... Tied a career-high with four steals on Feb. 22 against Toronto... Became the Bobcats franchise record holder for consecutive games played and consecutive games started (223 each).

2009-10

The only Bobcats player to appear in all 82 games, starting each game... Averaged 11.3 points, 5.2 rebounds, 4.0 assists, 0.7 steals and 0.7 blocks in 35.4 minutes... Shot .483 from the field (373-773), .320 from beyond the three-point line (66-206) and .769 from the free-throw line (113-147)... Scored in double figures on 48 occasions, including eight games of 20 points or more... Recorded seven games with double-figure rebounds, tallying five double-doubles... Led the team in scoring eight times, rebounding nine times, assists 25 times, steals 13 times and blocks 18 times... Finished the season tied for 35th in the NBA in assists, tied for 38th in minutes played and ranked 40th in field goal percentage... Scored in double figures in 29 of the season's final 34 games, averaging 12.7 points, 5.9 rebounds and 4.4 assists during the stretch... Came within one rebound and one assist of the franchise's first triple-double with 17 points, nine rebounds and nine assists against Atlanta in April 6... In four playoff games against Orlando, averaged 7.5 points, 5.0 rebounds and 4.0 assists in 38.0 minutes.

2008-09

Acquired by the Bobcats along with Raja Bell and Sean Singletary from the Phoenix Suns on Dec. 10, 2008, in exchange for Jason Richardson and Jared Dudley... Averaged 13.2 points, 5.3 rebounds, 4.1 assists, 0.8 steals and 0.7 blocks in 34.0 minutes in 81 total games... In 59 games in Charlotte, averaged 15.1 points, 5.9 rebounds, 4.9 assists, 0.9 steals and 0.8 blocks in 37.6 minutes... Ranked 19th in the NBA in field goal percentage (.507), 21st in three-point percentage (.414) and tied for 37th in assists... One of only two players among qualifiers for league leaders to shoot at least .500 from the field and at least .400 from beyond the three-point line (Phoenix's Steve Nash was the other)... Scored in double figures in 21 straight games from Jan. 23-March 7, the longest streak of his career and the longest by a Bobcats player on the season... Scored in double figures 48 times with the Bobcats, including 13 games with 20 points or more and a season-high 30 points on March 20 at Toronto... Recorded double-figure rebounds on seven occasions and double-figure assists twice, tallying eight double-doubles... Led or tied for the Bobcats team lead in scoring 10 times, in assists 15 times, in rebounds seven times, in steals 10 times and in blocked shots eight times... Made 75 three-point field goals on the season, besting his career total of 51 through his first five NBA seasons... Made a career-high 15 field goals on March 20 at Toronto... Recorded a career-high seven blocked shots on Feb. 11 vs. Washington, besting his previous high of four... Tied a career high with four steals on Feb. 27 at Golden State.





2007-08

Averaged 8.8 points, 4.6 rebounds and 3.9 assists in 28.1 minutes for Phoenix... Was one of only two Suns to play in every game in 2007-08, along with Leandro Barbosa... Scored in double figures 31 times (11 as a starter, 20 as a reserve), including two 20-point efforts... Posted four double-doubles (three pts/rebs, one pts/asts) and had seven double-digit rebounding efforts... Led all NBA centers and power forwards in assists, ranking second on the team behind only Steve Nash... As a reserve averaged 7.9 points, 4.3 rebounds and 3.5 assists in 62 appearances compared to 11.9 points, 5.7 rebounds and 5.0 assists as a starter... Averaged 14.6 points, 5.6 rebounds and 4.6 assists in 35.6 minutes in five playoff games.

2006-07

Played in 73 games for the Suns, averaging 9.7 points, 4.8 assists and 4.3 rebounds in 31.1 minutes... Shot a career-high. 538 from the field (305-569) and .333 from beyond the three-point line (15-45)... Recorded a triple-double with 21 points, 14 rebounds and 10 assists on Dec. 15 vs. Golden State... The 14 rebounds set a career high, which he tied on March 22 vs. Sacramento... Scored in double figures 36 times, including two 20-point efforts... Had five double-figure assists games and three double-figure rebound games... Averaged 6.6 points, 3.2 rebounds and 3.0 assists in 23.5 minutes in 10 playoff games

2005-06

Named NBA Most Improved Player in his first season with Phoenix...
Averaged 13.3 points, 6.9 rebounds and 6.2 assists in 35.5 minutes over
81 games, all career highs... Ranked 17th in the NBA in assists and tied
for 31st in rebounds... Was one of only three NBA players (LeBron James,
Jason Kidd) to average at least six rebounds and six assists... Tallied four
triple-doubles – April 16, 2006 (11 points, 10 rebounds, 10 assists vs.

LA Lakers), April 14, 2006 (11 points, 11 rebounds, 16 assists at Golden
State), March 5, 2006 (24 points, 10 rebounds, 10 assists), Jan. 31,
2006 (14 points, 11 rebounds, 13 assists at Philadelphia) – trailing only
Kidd (8) and James (6)... His 16 assists at Philadelphia) – trailing only
Kidd (8) and James (6)... His 16 assists at Golden State marked a career
high... Scored in double figures 61 times and reached 20 points 11 times,
including a career-high 31 points on Dec. 26 at Minnesota... Recorded
18 double-figure rebound games and nine double-figure assist games...
Averaged 18.7 points, 6.7 rebounds and 5.2 assists in 39.8 minutes in
20 playoff games.

2004-05

Played in 66 games for Atlanta, averaging 4.8 points, 2.6 rebounds and 2.3 assists in 18.2 minutes... Scored in double figures nine times, including a season-high 20-point outing on April 17 at New York.

2003-04

Appeared in 76 games for the Hawks as a rookie, averaging 4.5 points, 4.5 rebounds and 2.4 assists in 25.3 minutes... Scored in double figures six times and recorded double-figure rebounds on four occasions, posting one double-double — a 13-point, 12-rebound effort on April 14 at Boston.

INTERNATIONAL CAREER

Member of the France Senior National Team since 2003... Averaged 9.3 points, 5.8 rebounds and 1.2 assists for the French National Team at the 2007 European Championships in Madrid, Spain, as France finished in eighth place... Named captain of the French National Team and led his club to a fifth-place finish at the 2006 FIBA World Championships in Japan... Averaged 11.9 points, 6.0 rebounds and 2.4 assists in nine games (5-4 record)... Also competed in the European Championships in 2003 and 2005... Played for Pau Orthez in France from 2000-03, averaging 6.3 points, 4.2 rebounds and 2.3 assists in 93 games... In 2002-03, averaged 7.3 points, 5.3 rebounds and 3.8 assists in 23 contests and connected on 59.6 percent of his shots... Two days after being drafted by the Hawks, helped his team to their second French League championship, along with teammate Mickael Pietrus, who was selected by the Warriors with the 11th overall pick in the 2003 draft... Named 2001 Pro A Newcomer of the Year for Pau Orthez as they took home the league championship... Played in the league's All-Star Game and won the slam dunk contest in 2001-02.

PERSONAL

Full name is Boris Babacar Diaw-Riffiod... The son of Issa Diaw, a lawyer in Dakar, Senegal, and Elisabeth Riffiod, who played 13 years and 247 international matches for the French National Team... According to the Suproleague Yearbook, a basketball publication in France, his mother is considered to be the best center in French women's basketball history, while his father is a former Senegalese high jump champion... He has two brothers, Martin, who played in the French B (second league) at Golbey-Epinal, and younger half-brother Papa "Paco" who previously played guard at Georgia Tech... Created a not-for-profit organization in 2005 (Babac'Ards) to help young Senegalese children become productive citizens with a focus on education and basketball... Babac'Ards is named after his Senegalese middle name, Babacar, and a few letters standing for: Association to Realize Development based on international Solidarity... Annually holds a basketball camp in Dakar, Senegal... Joined fellow French NBA players, including Orlando's Mickael Pietrus, Golden State's Ronny Turiaf and Miami's Yakouba Diawara, at Basketball Without Borders Europe in Paris, France... Participated in the 2006 Basketball Without Borders Africa in Johannesburg, South Africa at the America International School of Johannesburg, where he helped teach awareness of AIDS and the importance of education.

REGULAR SEASON STATISTICS

				F	TELD G	OALS		FREE THE	ROWS	REBOU	INDS						AV	ERAG	ES
YR	TEAM	GP	MIN	FGM-FGA	PCT	3FGM-3FG/	A PCT.	FTM-FTA	PCT.	OR-DR	TOT	AST	STL	BS	T0	PTS	RPG	APG	PPG
03-04	ATL	76	1919	140-313	.447	6-26	.231	56-93	.602	111-231	342	182	59	37	126	342	4.5	2.4	4.5
04-05	ATL	66	1201	124-294	.422	9-50	.180	57-77	.740	54-116	170	149	37	18	87	314	2.6	2.3	4.8
05-06	PHX	81	2874	449-853	.526	8-30	.267	174-238	.731	159-399	558	503	58	85	189	1080	6.9	6.2	13.3
06-07	PHX	73	2268	306-569	.538	15-45	.333	82-120	.683	91-226	317	352	28	38	154	709	4.3	4.8	9.7
07-08	PHX	82	2308	308-646	.477	13-41	.317	96-129	.744	97-281	378	317	61	39	155	725	4.6	3.9	8.8
08-09	PHX/CHA	81	2754	448-884	.507	75-181	.414	101-147	.687	118-314	432	333	61	53	215	1072	5.3	4.1	13.2
09-10	CHA	82	2906	373-773	.483	66-206	.320	113-147	.769	131-293	424	325	60	57	178	925	5.2	4.0	11.3
10-11	CHA	82	2778	381-774	.492	78-226	.345	84-123	.683	105-309	414	337	74	46	166	924	5.0	4.1	11.3
TOTALS		623	19007	2529-5106	.495	270-805	.335	763-1092	.698	866-2169	3035	2498	438	373	1104	6091	4.9	4.0	9.8

Personal Fouls-DQ: 2003-04, 191-2; 2004-05, 123-0; 2005-06, 260-5; 2006-07, 177-6; 2007-08, 166-3; 2008-09, 202-1; 2009-10, 219-3 2010-11, 190-1. Totals: 1528-21.

PLAYOFF STATISTICS

YR	TEAM	GP	MIN	FGM-FGAF	FIELD GO PCT 3FG		PCT.	FREE THI FTM-FTA	ROWS PCT.	REBOU OR-DR	JNDS Tot	AST	STL	BS	TO	PTS		ERAG APG	
05-06	PHX	20	796	152-289	.526	3-7	.429	67-88	.761	39-94	133	104	18	22	55	374	6.7	5.2	18.7
06-07	PHX	10	235	28-59	.475	0-6	.000	10-15	.667	13-19	32	30	7	2	17	66	3.2	3.0	6.6
07-08	PHX	5	178	35-64	.547	0-2	.000	3-6	.500	7-21	28	23	3	4	11	73	5.6	4.6	14.6
09-10	CHA	4	152	14-28	.500	1-9	.111	1-2	.500	7-13	20	16	1	3	12	30	5.0	4.0	7.5
TOTALS		39	1361	229-440	.520	4-29	.138	81-111	.730	66-147	213	173	29	31	95	543	5.5	4.4	13.9

Minutes	52	(10/30/2009, Charlotte vs. New York)
Field Goals	15	(3/20/2009, Charlotte at Toronto)
Field Goal Attempts	24	(1/27/2009, Charlotte at L.A. Lakers)
Three-Point Field Goals	5	(12/05/2009, Charlotte vs. Philadelphia)
Three-Point Attempts	10	(1/05/2011, Charlotte at Minnesota)
Free Throws	10	(2/25/2006, Phoenix vs. Charlotte)
Free Throw Attempts:	10	(Five Times, last: 3/31/2006, Phoenix at Toronto)
Offensive Rebounds	8	(Two Times, last: 2/25/2006, Phoenix vs. Charlotte)
Defensive Rebounds	12	(12/03/2010, Charlotte vs. N.J.)
Total Rebounds	16	(12/03/2010, Charlotte vs. N.J.)
Assists	16	(4/14/2006, Phoenix at Golden State)
Steals	4	(Six times, last: 2/22/2011, Charlotte vs. Toronto)
Turnovers	8	(Three Times, last: 2/2/2009, Charlotte at Utah)
Blocked Shots	7	(2/11/09, Charlotte vs. Washington)
Points	31	(12/26/2005, Phoenix at Minnesota)





DESAGANA **DINP**

POSITION

Center

HEIGHT

7' 0'

WEIGHT

280


BORN

January 30, 1982 Dakar, Senegal

FROM

Oak Hill Academy (VA)

YEARS PRO







PRO CARFFR

Acquired by the Bobcats on Jan. 16, 2009, in exchange for Matt Carroll and Ryan Hollins... Has played in 536 career games for Cleveland, Dallas, New Jersey and Charlotte, with career averages of 2.2 points, 3.8 rebounds and 1.1 blocks... In 28 playoff games, has averaged 2.9 points, 5.4 rebounds and 1.4 blocks in 19.5 minutes per game... Initially selected by Cleveland with the eighth overall pick in the 2001 NBA Draft... Signed by Dallas as a free agent in August 2005... Traded by Dallas to New Jersey on Feb. 19, 2008, with Devin Harris, Trenton Hassell, Keith Van Horn, Maurice Ager and two first-round draft picks in exchange for Jason Kidd, Malik Allen and Antoine Wright... Re-signed with the Mavericks as a free agent in July 2008.

2010-11

Appeared in 16 games, averaging 1.3 points, 2.5 rebounds, 0.9 blocks, 0.4 assists and 0.3 steals in 11.3 minutes... Shot .333 from the field (8-24)... Led the team in blocks four times... Suffered a ruptured right Achilles tendon on Dec. 31 vs. Golden State, ending his season.

2009-10

Appeared in 27 games, averaging 1.2 points, 2.4 rebounds, 0.5 blocks, 0.2 assists and 0.2 steals in 9.7 minutes... Shot .517 from the field (15-29)... Led the team in blocks five times... Scored a season-high eight points in a season-high 27 minutes on Jan. 3 at Cleveland... Recorded a season-high three blocked shots against Phoenix on Jan. 16.

2008-09

Acquired by the Bobcats on Jan. 16, 2009, in exchange for Matt Carroll and Ryan Hollins...Averaged 2.3 points, 3.6 rebounds, 0.8 blocks, 0.4 assists and 0.4 steals in 13.8 minutes played in 75 total games... In 41 games with the Bobcats, averaged 2.8 points, 3.8 rebounds, 0.8 blocks, 0.5 assists and 0.4 steals in 13.8 minutes... Led or tied for the team lead in blocks nine times, in rebounds three times and in steals three times... Tallied season highs of eight points on four occasions and nine rebounds twice.

2007-08

Averaged 2.9 points, 5.0 rebounds and 1.1 blocks in 16.5 minutes in 79 games (23 starts) with Dallas and New Jersey... Averaged 3.1 points, 5.2 rebounds and 1.2 blocks in 17.4 minutes, while shooting, 580 from the field (67-115) in 50 games with 18 starts for Dallas before being traded to New Jersey on Feb. 19... Averaged 2.5 points, 4.5 rebounds and 0.9 blocks in 14.9 minutes in 27 games with five starts for New Jersey... Recorded his second career double-double with 10 points and 13 rebounds in a career-high 40 minutes played on Nov. 5 vs. Houston... Scored in double figures twice and grabbed double-figure rebounds eight times.

>>>

2006-07

PLAYERS

Averaged 2.3 points, 5.4 rebounds and a team-high 1.4 blocks in 18.3 minutes per game in 81 games (9 starts) for Dallas... Shot. 470 from the field (71-151) and .558 from the line (48-86)... Recorded his first career double-double with a career-high-tying 10 points and 15 rebounds in 34 minutes on April 11 at Minnesota... Grabbed double-figure rebounds 10 times... Tallied 3+ blocks 17 times, including a season-high five blocks on Nov. 15 vs. Chicago and on March 23 at Boston... In six first-round playoff games vs. Golden State, averaged 3.5 points, 6.8 rebounds and 1.7 blocks in 23.3 minutes... Shot. 600 from the field (9-15)... Set playoff career highs of 11 points in Game 5 on May 1 and 13 rebounds in Game 4 on April 29.

2005-06

Averaged 2.3 points, 4.6 rebounds and 1.8 blocks in 18.6 minutes in 81 games (45 starts) for Dallas... Shot .487 from the field (75-154) and .542 from the free-throw line (39-72)... Ranked 14th in the NBA in blocks per game... Blocked 3+ shots 24 times, including a career-high tying six blocks on Nov. 15 vs. Denver and on Dec. 9 at Memphis... Also tallied a career-high 16 rebounds on Nov. 15 vs. Denver... Scored seven points, grabbed nine rebounds, had a career-high five steals and blocked three shots, while making the lone three-point field goal of his NBA career, on April 18 vs. the Clippers... Appeared in 22 playoff games with 18 starts during the Mavericks run to the NBA Finals, average 2.7 points, 5.0 rebounds and 1.3 blocks in 18.5 minutes... Shot .615 from the field (24-39) and .611 from the free-throw line (11-18).

2004-05

Averaged 1.0 point, 1.8 rebounds and 0.7 blocks in 7.8 minutes in 39 games for Cleveland... Recorded 2+ blocks 7 times... Led or tied team-high in blocks on 10 occasions... Recorded season highs of eight rebounds and four blocks on Feb. 16 vs. Atlanta... Was on the injured list with a sprained right long finger from Nov. 3-10 and a left elbow contusion from Jan. 8-18, missing a total of 10 games... Recorded 33 DNP-CDs.

2003-04

Averaged 2.3 points and 3.6 rebounds in 13.0 minutes per game in 56 games (3 starts) with Cleveland... Led or tied team-high in blocks 12 times and in steals on 7 occasions... Recorded a season-high eight points with five blocks on Nov. 7 at Indiana)... Grabbed a season-high 10 rebounds on Feb. 3 at Detroit... Missed 16 games (Dec. 8-Jan. 6) after having surgery to repair a torn right meniscus... Missed two games (Feb. 18-20) with a right ankle sprain... Recorded eight DNP-CDs.

2002-03

Averaged 1.5 points, 2.7 rebounds and 1.0 block in 11.8 minutes in 80 games (I start) for Cleveland... Finished third on the team in blocks ... Led the team in blocks 23 times... Scored a career-high 10 points in 21 minutes on Nov. 23 vs. New Orleans... Handed out a career-high four assists on March 2 vs. Orlando... Had four blocks in 9 minutes on Nov. 8 at Philadelphia... Recorded eight rebounds and four blocks in 17 minutes on March 16 vs. Utah.

2001-02

Averaged 1.4 points, 0.9 rebounds and 0.6 blocks in 6.1 minutes in 18 games (I start) as a rookie with Cleveland per game...Became the youngest player in team history to appear in a game on Oct. 30 vs. Boston and the youngest player in team history to start a game on Feb. 28 vs. Seattle... Missed 15 games (Oct. 31-Nov. 29) due to a mild sprain of the posterior cruciate ligament of his left knee, which was injured on opening night ... Was placed on the injured list on Feb. 28 with a right plantar fascia strain and missed the last 26 games of the season.

PERSONAL

Full name is DeSagana N'gagne Diop... Name ia pronounced sa-GAH-na JOP... Goes by "Gana"... The son of Rama N'diaye and Souleymane Diop... Has three siblings, Code', Mamadou and N'Doumbe'... Played for the Senegalese national team during the 2009 FIBA Africa Championship... Has participated in the NBA's "Basketball Without Borders" Program in Africa... Didn't start playing basketball until he was 15... Can speak English, Wolof, French, Arabic and some Spanish... Lists his mother as the person he admires most and his father as his greatest influence.



NBA

REGULAR SEASON STATISTICS

YR	TEAM	GP	MIN	FGM-FGA		GOALS 3FGM-3FG	A PCT.	FREE THI FTM-FTA	ROWS PCT.	REBOL OR-DR	INDS Tot	AST	STL	BS	TO	PTS		ERAGI APG	ES PPG
01-02	CLE	18	109	12-29	.414	0-0		1-5	.200	5-12	17	5	1	10	12	25	0.9	0.3	1.4
02-03	CLE	80	943	54-154	.351	0-0		11-30	.367	63-152	215	43	33	81	56	119	2.7	0.5	1.5
03-04	CLE	56	730	57-147	.388	0-0		12-20	.600	72-127	199	34	26	51	29	126	3.6	0.6	2.3
04-05	CLE	39	306	20-69	.290	0-2	.000	0-5	.000	30-40	70	15	8	27	12	40	1.8	0.4	1.0
05-06	DAL	81	1510	75-154	.487	1-2	.500	39-72	.542	145-229	374	23	44	146	36	190	4.6	0.3	2.3
06-07	DAL	81	1480	71-151	.470	0-1	.000	48-86	.558	166-272	438	30	40	113	63	190	5.4	0.4	2.3
07-08	DAL/NJ	79	1300	94-180	.522	0-0		38-70	.543	160-232	392	40	26	88	58	226	5.0	0.5	2.9
08-09	DAL/CHA	75	1036	74-171	.433	0-0		22-66	.333	114-159	273	32	29	56	39	170	3.6	0.4	2.3
09-10	CHA	27	262	15-29	.517	0-0		2-9	.222	24-41	65	5	5	14	12	32	2.4	0.2	1.2
10-11	CHA	16	181	8-24	.333	0-0		4-11	.364	12-28	40	7	4	15	11	20	2.5	0.4	1.3
TOTALS		552	7857	480-1108	.433	1-5	.200	177-374	.473	791-1292	2083	234	216	601	328	1182	3.8	0.4	2.1

 $Personal \ Fouls-DQ: \ 2001-02, \ 19-0; \ 2002-03, \ 148-4; \ 2003-04, \ 116-1; \ 2004-05, \ 53-1; \ 2005-06, \ 253-3; \ 2006-07, \ 244-2; \ 2007-08, \ 146-1; \ 2008-09, \ 128-1; \ 2009-10, \ 148-1; \ 2008-10, \ 2008-1$ 31-1.; 2010-11, 26-1 Totals: 1164-15.

PLAYOFF STATISTICS

					FIELD GOALS M-FGAPCT 3FGM-3FGA PO			FREE THI	ROWS	REBOU	JNDS						A۱	ERAG	ES
YR	TEAM	GP	MIN	FGM-FGA			PCT.	FTM-FTA	PCT.	OR-DR	TOT	AST	STL	BS	TO	PTS	RPG	APG	PPG
05-06	DAL	22	407	24-39	.615	0-0		11-18	.611	40-69	109	2	14	28	11	59	5.0	0.1	2.7
06-07	DAL	6	140	9-15	.600	0-0		3-7	.429	16-25	41	2	3	10	4	21	6.8	0.3	3.5
TOTALS		28	547	33-54	.611	0-0		14-25	.560	56-94	150	4	17	38	15	80	5.4	0.1	2.9

Personal Fouls-DQ: 2005-06, 81-2; 2006-07, 21-0. Totals: 102-2.

Minutes	40	(11/05/2007, Dallas vs. Houston)
Field Goals	5	(04/11/2007, Dallas at Minnesota)
Field Goal Attempts	9	(Two Times, last: 03/03/2006, Dallas vs. Charlotte)
Three-Point Field Goals	1	(04/19/2006, Dallas vs. L.A. Clippers)
Three-Point Attempts	1	(Five Times, last: 12/18/06, Dallas at Sacramento)
Free Throws	6	(11/22/2005, Dallas vs. Houston)
Free Throw Attempts	8	(11/22/2005, Dallas vs. Houston)
Offensive Rebounds	9	(Two Times, last: 11/10/07, Dallas at Portland)
Defensive Rebounds	10	(Three Times, last: 03/23/07, Dallas at Boston)
Total Rebounds	16	(11/15/2005, Dallas vs. Denver)
Assists	4	(Two Times, last: 11/01/2008, Dallas at Minnesota)
Steals	5	(04/09/2006, Dallas vs. L.A. Clippers)
Turnovers	5	(Two Times, last: 11/05/2007, Dallas vs. Houston)
Blocked Shots	6	(Three Times, last: 11/02/07, Dallas at Atlanta)
Points	10	(Four Times, last: 01/11/08, Dallas at Seattle)





GERALD HENDERSON

POSITION

Guard

HEIGHT

6' 5"

WEIGHT

215


BORN

December 9, 1987 Caldwell, NJ

FROM

Duke

YEARS PRO





Selected by the Bobcats with the 12th overall pick in the 2009 NBA Draft as an early-entry candidate from Duke University... Has played in 111 career games for the Bobcats, averaging 6.9 points, 2.4 rebounds and 1.0 assist in 18.2 minutes.

2010-1

Appeared in 68 games for the Bobcats, starting 30... Averaged 9.6 points, 3.0 rebounds, 1.5 assists, 0.7 steals and 0.5 blocks in 24.4 minutes... Shot .454 from the field (259-570) and .785 from the free-throw line (128-163)... Scored in double figures 31 times, including seven games of 20 points or more and one game of at least 30 points... Led the team in scoring on nine occasions, in assists once, steals 17 times and in blocks 11 times... Scored in double figures in 10 consecutive games from March 19-April 6, the longest streak of his career... Scored a career-high 32 points on a career-high 12 field goals in a career-high 45 minutes on Apr. 6 vs. Orlando... Scored 19 points, grabbed a career-high nine rebounds and blocked a career-high three shots on Jan. 8 vs. Washington... Scored 20 points and handed out a career-highs eight assists on Mar. 9 vs. Chicago... Had a career-high four steals on three occasions... Scored in double figures in 22 of the season's final 28 games, after doing so just 12 times in 83 career games played prior to that... The 28-game stretch including all seven of his career 20-point games... In 30 games as a starter, averaged 13.4 points, 3.6 rebounds and 2.2 assists in 33.3 minutes, up from 6.6 points, 2.6 rebounds and 0.9 assists in 17.4 minutes in 38 games as a reserve.

2009-10

Appeared in 43 games as a rookie, averaging 2.6 points, 1.3 rebounds, 0.3 assists, 0.2 steals and 0.2 blocks in 8.3 minutes... Shot .356 from the field (37-104) and .745 from the free-throw line (35-47)... Scored in double figures three times... Scored a season-high 15 points on Nov. 25 vs. Toronto... Scored 14 points and grabbed a season-high seven rebounds on April 12 at New Jersey.

COLLEGE

Played three seasons at Duke University... Named Wooden Award All-America and Third Team AP All-America, as well as First Team All-ACC as a junior... Ranks 39th in Duke history with 1,262 career points and 20th with 69 blocks... As a junior in 2008-09, led team in scoring (16.5 ppg), while ranking second in rebounding (4.9 rpg), second in assists (2.5 apg), second in field-goal percentage (.450), and third in steals (1.2 spg). Ranked 11th in the ACC in scoring and ninth in field goal percentage... Scored in double figures 31 times including 10 games with 20 or more points... Scored a career-high 35 points on 11-15 shooting from the field and 12-14 from the free throw line against Wake Forest... Grabbed a career-high 10 rebounds while also adding 21 points against Florida State... Dished out a career-high six assists while adding 21 points against Virginia Tech... As a sophomore in 2007-08, ranked third on team in scoring (12.7 ppg), third in rebounding (4.7 rpg), and second in field-goal percentage (.474)... Scored in double figures 25 times, including four games with 20 or more points... Scored a season-high 23 points twice, against Illinois and Maryland... Grabbed a season-high nine rebounds against North Carolina... Scored 21 points against Belmont in the NCAA Tournament, followed by 18 points against West Virginia... As a freshman in 2006-07, averaged 6.8 points and 2.9 rebounds while shooting .451 from the field... Started 10 of 32 games... Scored in double figures seven times including a season-high 16 points against North Carolina.

>>>



PERSONAL

Full name is Jerome McKinley Henderson Jr., but, like his father, goes by Gerald... The son of Marie and Gerald Henderson... Father Gerald played 13 seasons in the NBA for Boston, Seattle, New York, Philadelphia, Milwaukee, Detroit and Houston and won three NBA championships with the Celtics (1980-81, 1983-84) and Pistons (1989-90)... Majored in psychology at Duke

REGULAR SEASON STATISTICS

					FIELD 0	OALS		FREE THI	ROWS	REBOU	JNDS						A۱	/ERAGE	ES
YR	TEAM	GP	MIN	FGM-FGA	PCT	3FGM-3FG	A PCT.	FTM-FTA	PCT.	OR-DR	TOT	AST	STL	BS	TO	PTS	RPG	APG	PPG
09-10	CHA	43	355	37-104	.356	4-19	.211	35-47	.745	15-40	55	13	10	9	14	113	1.3	0.3	2.6
10-11	CHA	68	1661	259-570	.454	7-36	.194	128-163	.785	49-158	207	101	50	32	64	653	3.0	1.5	9.6
TOTALS		111	2016	296-674	.439	11-55	.200	163-210	.776	64-198	262	114	60	41	78	766	2.4	1.0	6.9

Personal Fouls-DQ: 2009-10, 25-0; 2010-11, 118-1. Totals: 143-1.

Minutes	45	(04/06/2011, Charlotte vs. Orlando)
Field Goals	12	(04/06/2011, Charlotte vs. Orlando)
Field Goal Attempts	22	(04/06/2011, Charlotte vs. Orlando)
Three-Point Field Goals	2	(Two times, last: 04/10/2011, Charlotte vs. Detroit)
Three-Point Attempts	5	(04/10/2011, Charlotte vs. Detroit)
Free Throws	10	(02/15/2011, Charlotte at Chicago)
Free Throw Attempts	12	(02/15/2011, Charlotte at Chicago)
Offensive Rebounds	5	(01/28/2011, Charlotte at Golden State)
Defensive Rebounds	8	(01/08/2011, Charlotte vs. Washington)
Total Rebounds	9	(01/08/2011, Charlotte vs. Washington)
Assists	8	(03/09/2011, Charlotte vs. Chicago)
Steals	4	(Three Times, last: 04/13/2011, Charlotte vs. Atlanta)
Turnovers	4	(12/20/2010, Charlotte at Washington)
Blocked Shots	3	(Three times, last: 03/26/2011, Charlotte vs. New York)
Points	32	(04/06/2011, Charlotte at Orlando)

FRONT OFFICE

BBALL OPS

10-11 REVIEW

RECORDS

PLAYOFFS


HISTORY

NBA

MISC.







MAGGETTE

POSITION

Forward

HEIGHT

6' 6"

WEIGHT

225

BORN


November 12, 1979 Melrose Park, IL

FROM

Duke

YEARS PRO





Acquired by the Bobcats from Milwaukee as part of a three-team trade in which the Bobcats also received the draft rights to Bismack Biyombo from Sacramento in exchange for sending Stephen Jackson, Shaun Livingston and the draft rights to Tobias Harris to Milwaukee on June 23, 2011... In 777 career NBA games for the Magic, Clippers, Warriors and Bucks, has averaged 16.2 points, 5.0 rebounds and 2.1 assists in 28.6 minutes played... Has also seen action in 12 career playoff games, averaging 15.3 points, 7.3 rebounds and 1.4 assists in 24.3 minutes... Originally selected by Seattle with the 13th overall pick in the 1999 NBA Draft before having his draft rights traded with Dale Ellis, Don McLean and Billy Owens to Orlando in exchange for Horace Grant and two second-round draft picks on June 30, 1999... After his rookie season in Orlando, traded with Keyon Dooling, Derek Strong and a 2000 second-round draft pick to the Clippers on June 28, 2000, in exchange for a 2006 first-round draft pick... Signed with Golden State as a free agent on July 10, 2008... Traded by Golden State along with a 2010 second-round draft pick to Milwaukee in exchange for Charlie Bell and Dan Gadzuric on June 22, 2010... Enters the 2011-12 season ranked eighth among active players and 46th in NBA history in free throws made and ninth among active players and 60th in NBA history in free throw attempts... Also ranks second in franchise history in three-point field goals and three-point field goal attempts, third in minutes played and fourth in both points and games played...

2010-11

Appeared in 67 games (18 starts) for Milwaukee, averaging 12.0 points, 3.6 rebounds and 1.3 assists in 20.9 minutes played... Shot .453 from the field (253-559), marking his fifth consecutive season shooting .450 or better, and .834 from the free-throw line (271-325), marking his 10th straight season with a free-throw percentage of .800 or better... Scored in double figures 41 times, with 16 games of 20 points or more... Posted season highs of 29 points and 11 rebounds and tied a season high with five assists on Jan. 28 at Toronto, recording his lone double-double of the season... In 18 games as a starter, averaged 17.1 points, 4.7 rebounds and 1.9 assists, up from 10.2 points, 3.2 rebounds and 1.0 assist in 49 games as a reserve.

2009-10

Appeared in 70 games (49 starts) for Golden State, averaging 19.8 points, 5.3 rebounds and 2.5 assists in 29.7 minutes... Shot a career-best .516 from the filed (457-886)... Ranked 17th in the NBA in scoring, 19th in field goal percentage and 30th in free throw percentage (.835)... Was one of only seven NBA players to average at least 19.0 points and shoot at least .500 from the floor, joining LeBron James, Chris Bosh, Amar'e Stoudemire, David Lee, Carlos Boozer and David West... Was one of only five players in the NBA to average double figures in scoring, shoot .500 from the floor and .800 from the free throw line, joining Steve Nash, David West, Carl Landry and David Lee... Posted the NBA's highest scoring average (19.8) for a player who averaged fewer than 30.0 minutes per game (29.7)... Averaged 21.5 points, 5.4 rebounds and 2.7 assists in 49 games as a starter... Scored in double figures in 66 of 70 games, including 44 consecutive games from Nov. 8-Feb. 16... Tallied five double-doubles... Scored 20 points or more 38 times, including eight games of 30 points or more... Scored 21 points or more in three consecutive games from Jan. 15-Jan. 20... Scored a season-high 35 points on Jan. 5 at Denver... Scored 33 points on a career-high 13 field goals on Dec. 26 against Phoenix.

2008-09

Appeared in 51 games (19 starts) in his first season with the Warriors, averaging 18.6 points, 5.5 rebounds and 1.8 assists in 31.1 minutes... Was the second-leading bench scorer in the NBA, as his 18.6 points as a reserve was second only to NBA Swth Man of the Year Jason Terry's 19.6... Ranked fifth in the NBA in free throws made per game (6.7) and sixth in free throw attempts per game (8.1)... Scored in double figures 46 times, including 25 games with 20 points or more... Tallied four double-doubles... Scored a season-high 32 points on two occasions, Nov. 26 at Boston and Nov. 29 at New York... Led the Warriors reserves in scoring 26 times, including a stretch of 16 consecutive games... In 19 starts, averaged 18.7 points and 5.8 rebounds in 35.0 minutes.

PLAYERS

2007-08

Appeared in 70 games (65 starts) for the Clippers, averaging 22.1 points, 5.6 rebounds and 2.7 assists in 35.7 minutes... Ranked 11th in the NBA in scoring, fourth in free throws made (553) and sixth in free throw attempts (681)... Posted career highs in points scored (1,547), field goals made (458), three-point field goals made (78) and three-point percentage (.384)... Led the Clippers in scoring for the third time in his career... Scored in double figures in 68 of 70 games, including 52 games of 20 points or more and eight games of 30 points or more... Tallied six double-doubles... Scored a season-high 35 points on Jan. 26 at Memphis and matched that total on Feb. 8 at Toronto... Tallied 27 points, seven rebounds and career-high six steals on Dec. 16 against the Lakers.

2006-07

Appeared in 75 games (31 starts) for the Clippers, averaging 16.9 points, 5.9 rebounds and 2.8 assists in 30.5 minutes... Ranked third in the NBA in free throws made (519) and sixth in attempts (633)... Scored in double figures 68 times, including 24 games with 20 points or more... Tallied nine double-doubles... Scored a career-high 39 points and dished out a career-high-tying nine assists on April 12 against the Lakers.

2005-06

Appeared in 32 games (13 starts) for the Clippers, averaging 17.8 points, 5.3 rebounds and 2.1 assists in 29.5 minutes... Scored in double figures 29 times, including 13 games of 20 points or more... Scored a seasonhigh 30 points on two occasions, Nov. 23 vs. Toronto and Nov. 29 at Minnesota...Tallied five double-doubles... Missed 50 games due to injury, including 31 games with a separated ligament in his left foot from Dec. 23-March... In 12 playoff games, averaged 15.3 points, 7.3 rebounds and 1.4 assists in 24.3 minutes... Shot. 467 from the field (57-122) and .910 from the free-throw line (61-67) during the postseason... Scored in double figures in eight of the 12 games, including four games with 20 points or more... Scored a playoff career-high 25 points on May 18 vs. Phoenix... Recorded his first playoff double-double with 18 points and a playoff career-high 15 rebounds on May 14 vs. Phoenix.

2004-05

Appeared in 66 games (60 starts) for the Clippers, averaging career highs of 22.2 points, 6.0 rebounds, 3.4 assists and 36.9 minutes... Shot a career-best. 857 from the free-throw line (563-657)... Ranked 13th in the NBA in scoring, fifth in free throws made (563) and eighth in free throw attempts (657)... Scored in double figures in 64 of 66 games, including 43 games of 20 points or more and a career-high 12 games of 30 points or more... Tallied a career-high 10 double-doubles... Scored 25 points and grabbed a career-high 19 rebounds on Nov. 8 vs. Detroit... Scored a then-career-high 38 points in a career-high-tying 49 minutes played on Dec. 13 against Boston.

2003-04

Appeared in 73 games (72 starts) for the Clippers, averaging 20.7 points, 5.9 rebounds and 3.1 assists in 36.0 minutes... Led the NBA in free throws made (526), ranked third in free throw attempts (620) and ranked 14th in points per game... Scored in double figures 67 times, including 42 games of 20 points or more and seven games of 30 points or more... Recorded five double-doubles... Scored a season-high 34 points on two occasions, Feb. 10 at Minnesota and April 2 at Chicago.

2002-03

Appeared in 64 games (57 starts) for the Clippers, averaging 16.8 points, 5.0 rebounds and 1.9 assists in 31.3 minutes... Scored in double figures 55 times, including 19 games with 20 points or more and three games with 30 points or more... Tallied three double-doubles... Scored a season-high 34 points on two occasions, Jan. 3 at Memphis and Jan. 27 at Cleveland, adding 11 rebounds against the Cavaliers.

2001-02

Appeared in 63 games (52 starts) for the Clippers, averaging 11.4 points, 3.7 rebounds and 1.8 assists in and 25.6 minutes... Scored in double figures 34 times, including nine games of 20 points or more... Scored a season-high 28 points on two occasions, Nov. 16 against Toronto and Jan. 23 against the Lakers... Recorded his lone double-double of the season with 15 points and 11 rebounds on Jan. 29 at Dallas.

2000-01

Appeared in 69 games (nine starts) in his first season with the Clippers, averaging 10.0 points, 4.2 rebounds and 1.2 assists in 19.7 minutes... Scored in double figures 42 times, including three games of 20 points or more... Tallied four double-doubles... Scored 15 points and grabbed a season-high 15 rebounds on April 7 against San Antonio... Scored a season-high 23 points on March 2 against Sacramento... Competed in the NBA.com Slam Dunk contest presented by Real at the 2001 NBA All-Star Weekend.

1999-2000

Played in 77 games (five starts) as a rookie for the Magic, averaging 8.4 points and 3.9 rebounds in 17.8 minutes... Ranked fourth among NBA rookies in field goal percentage (.478), eighth in rebounding, ninth in free-throw percentage (.751) and 11th in scoring... Scored in double figures 32 times, including a season-high 20 points on Jan. 3 against Detroit... Recorded two double-doubles, with 16 points and 10 rebounds on Jan. 31 against Phoenix and 12 points and 11 rebounds on March 28 against Boston.

COLLEGE

Played one season at Duke, averaging 10.6 points, 3.9 rebounds and 1.5 assists in 39 games en route to reaching the NCAA Championship Game... Named to the ACC All-Rookie Team and All-ACC Tournament Second Team... Averaged 14.3 points per game during the ACC Tournament, including a season-high 24 points vs. N.C. State.

PERSONAL

Full name is Corey Antoine Maggette... The son of Jimmie and Marguerite Maggette... In 2006, established the Corey Cares Foundation, a non-profit organization that aims to serve, mentor and inspire by giving back to those less fortunate... Has run the annual Flight 50 Basketball Camp in his native Chicagoland area for the last 10 years... In the summer of 2008, made a \$50,000 donation to his high school alma mater, Fenwick High School in Oak Park, IL... At Fenwick, earned 1998 Gatorade National Player of the Year and McDonald's All-American honors after averaging 25.0 points, 12.0 rebounds and 4.0 assists for team that went 27-4... Also named a Parade All-American three times and had his No. 50 uniform retired by the school.

REGULAR SEASON STATISTICS

YR	TEAM	GP	MIN	FGM-FGA	TELD (OALS 3FGM-3FG <i>A</i>	PCT.	FREE THR FTM-FTA	OWS PCT.	REBOL OR-DR	INDS Tot	AST	STL	BS	TO	PTS	AV RPG	ERAG APG	ES PPG
99-00	ORL	77	1370	224-469	.478	2-11	.182	196-261	.751	123-180	303	61	24	26	138	646	3.9	0.8	8.4
00-01	LAC	69	1359	225-487	.462	17-56	.304	223-281	.774	88-203	291	82	35	9	106	690	4.2	1.2	10.0
01-02	LAC	63	1615	235-530	.443	46-139	.331	201-251	.801	54-177	231	112	41	19	116	717	3.7	1.8	11.4
02-03	LAC	64	2006	343-773	.444	62-177	.350	325-405	.802	77-245	322	123	55	16	147	1073	5.0	1.9	16.8
03-04	LAC	73	2628	453-1013	.447	76-231	.329	526-620	.848	96-334	430	224	65	16	207	1508	5.9	3.1	20.7
04-05	LAC	66	2436	425-986	.431	51-168	.304	563-657	.848	70-324	394	225	70	8	195	1464	6.0	3.4	22.2
05-06	LAC	32	943	167-375	.445	24-71	.338	212-256	.857	28-141	169	66	19	4	78	570	5.3	2.1	17.8
06-07	LAC	75	2291	367-808	.454	13-65	.200	519-633	.828	90-352	442	208	65	14	201	1266	5.9	2.8	16.9
07-08	LAC	70	2502	458-1000	.458	78-203	.384	553-681	.820	78-316	394	189	71	7	195	1547	5.6	2.7	22.1
08-09	GSW	51	1588	292-634	.461	24-95	.253	342-415	.812	49-233	282	192	44	8	120	950	5.5	1.8	18.6
09-10	GSW	70	2081	457-886	.516	13-50	.260	460-551	.824	92-281	373	172	52	4	168	1387	5.3	2.5	19.8
10-11	MIL	67	1401	253-559	.453	28-78	.359	271-325	.834	44-197	241	84	21	5	127	805	3.6	1.3	12.0
TOTALS		777	22220	3899-8530	.457	434-1344	.323	4391-5343	.822	889-2983	3872	1638	562	136	1798 1	12,623	4.98	2.1	16.2

Personal Fouls-D0: 1999-00, 169-1; 2000-01, 140-1; 2001-02, 155-0; 2002-03, 194-6; 2003-04, 217-2; 2004-05, 191-1; 2005-06, 95-1; 2006-07, 244-2; 2007-08, 210-4; 2008-09, 192-6; 2009-10, 231-3; 2010-11, 175-2. Totals: 2213-29.

PLAYOFF STATISTICS

					FIELD GOALS GM-FGAPCT 3FGM-3FGA PCT			FREE THI	ROWS	REBOL	INDS						A۱	/ERAG	ES
YR	TEAM	GP	MIN	FGM-FGAI	PCT 3FG	M-3FGA	PCT.	FTM-FTA	PCT.	OR-DR	TOT	AST	STL	BS	TO	PTS	RPG	APG	PPG
05-06	LAC	12	292	57-122	.467	8-24	.333	61-67	.910	7-80	87	17	7	5	26	183	7.3	1.4	15.3
TOTALS		12	292	57-122	.467	8-24	.333	61-67	.910	7-80	87	17	7	5	26	183	7.3	1.4	15.3

Personal Fouls-DQ: 2005-06, 39-0. Totals: 39-0

Minutes	49	(Two times, last: 12/13/2004, L.A. Clippers vs. Boston)
Field Goals	13	(12/26/2009, Golden State vs. Phoenix)
Field Goal Attempts	25	(Three times, last: 12/11/2004, L.A. Clippers vs. L.A. Lakers)
Three-Point Field Goals	6	(03/15/2008, L.A. Clippers at Washington)
Three-Point Attempts	9	(03/15/2008, L.A. Clippers at Washington)
Free Throws	19	(Two times, last: 02/26/2007, L.A. Clippers vs. Charlotte)
Free Throw Attempts	24	(04/12/2007, L.A. Clippers at L.A. Lakers)
Offensive Rebounds	8	(03/08/2001, L.A. Clippers at Houston)
Defensive Rebounds	17	(11/08/2004, L.A. Clippers vs. Detroit)
Total Rebounds	19	(11/08/2004, L.A. Clippers vs. Detroit)
Assists	9	(Two times, last: 04/12/2007, L.A. Clippers at L.A. Lakers)
Steals	6	(12/16/2007, L.A. Clippers at L.A. Lakers)
Turnovers	7	(Nine times, last: 03/31/2008, L.A. Clippers vs. Dallas)
Blocked Shots	2	(Eleven times, last: 03/07/2009, Golden State at Milwaukee)
Points	39	(04/12/2007, L.A. Clippers at L.A. Lakers)





NAJERA NAJERA

POSITION

Forward

HEIGHT

6' 8"

WEIGHT

235

BORN

July 11, 1976 Meoqui, Chihuahua, Mexico

FROM

Oklahoma

YEARS PRO







Acquired by the Bobcats from Dallas with Matt Carroll and Erick Dampier on July 13, 2010, in exchange for Tyson Chandler and Alexis Ajinca... In 566 career games (85 starts) with Dallas, Golden State, Denver and New Jersey, has career averages of 5.2 points and 3.9 rebounds in 18.7 minutes per game... Was the second Mexican-born player to appear in an NBA game (Horacio Llamas, PHO, 1996-97)... Initially selected by Houston with the 38th overall pick of the 2000 NBA Draft before having his draft rights traded along with a future second-round pick to Dallas in exchange for the rights to Dan Langhi... Traded by Dallas along with Christian Laettner, the rights to Mladen Sekularac, two future first round picks and cash considerations to Golden State in exchange for Erick Dampier, Evan Eschmeyer, Dan Dickau and the rights to Steve Logan on August 2, 2004... Traded by Golden State along with Luis Flores to Denver in exchange for Nikoloz Tskitishvili and Rodney White on February 24, 2005... Signed with New Jersey as a free agent on July 16, 2008... Traded from New Jersey to Dallas in exchange for Kris Humphries and Shawne Williams on January 11, 2010.

2010-11

Played in 31 games, averaging 2.2 points and 1.4 rebounds in 12.0 minutes... Scored in double figures once, tallying a season-high 11 points on Jan. 5 at Minnesota... Led the team in steals three times and in blocks once... Scored eight points on 3-4 shooting and grabbed four rebounds in 25 minutes on Feb. 9 at Indiana.

2009-10

Played in 46 games for New Jersey and Dallas, averaging 3.4 points and 2.5 rebounds in 14.9 minutes... Traded from New Jersey to Dallas in exchange for Kris Humphries and Shawne Williams on Jan. 11... In 13 games (two starts) with New Jersey prior to being traded, averaged 3.8 points, 2.9 rebounds and 1.2 assists in 15.7 minutes... In 33 games (three starts) with Dallas after the trade, averaged 3.3 points and 2.3 rebounds in 14.5 minutes... Scored in double figures three times on the season, including a season-high 14 points for New Jersey on Nov. 4 vs. Denver... Also scored 11 points twice for Dallas (March 6 at Chicago and April 3 vs. Oklahoma City)... Played in five playoff games for Dallas, averaging 0.8 points and 1.8 rebounds in 7.2 minutes.

2008-09

Appeared in 27 games for New Jersey, averaging 2.9 points and 2.5 rebounds in 11.8 minutes... Scored a season-high nine points on two occasions and grabbed a season-best six rebounds twice, including a nine-point, six-rebound outing at San Antonio on Jan. 23.

2007-08

Appeared in a career-best 78 games for Denver, averaging 5.9 points, 4.3 rebounds and a career-high 1.2 assists in 21.3 minutes... Shot a career-high .361 from beyond the three-point line, making 53 three-point field goals after hitting only 14 in his previous seven seasons combined... Scored in double figures 17 times... Tied career highs of 19 points and eight field goals on March 7 vs. San Antonio... Grabbed a season-high 11 rebounds on Dec. 23 at Sacramento... Recorded the 2,000th rebound of his NBA career on April 1 vs. Phoenix... Appeared in four playoff games, averaging 4.0 points and 3.3 rebounds in 19.8 minutes per game.

2006-07

Appeared in 75 games for Denver with a career-high 36 starts... Averaged 6.6 points and 4.1 rebounds in 22.1 minutes... Shot a career-high .576 from the field (204-354)... Scored in double figures 18 times and posted three games with 10 or more rebounds, tallying two double-doubles... Scored a season-high 18 points on Feb. 9 at Indiana... Tied a career high with eight offensive rebounds on Dec. 1 at Minnesota... Scored the 2,000th point of his NBA career on Feb. 3 at Sacramento... Appeared in five playoff games, averaging 1.8 points and 5.6 rebounds in 19.2 minutes... Recorded a playoff-career-high 10 rebounds in Game Three of the Western Conference first round against San Antonio.

2005-06

PLAYERS

Appeared in 64 games for Denver, averaging 5.4 points and 5.1 rebounds in 22.9 minutes... Shot a career-best 7.86 from the free-throw line (88-112)... Scored in double figures nine times and grabbed 10 or more rebounds seven times, posting three double-doubles... Led the team in rebounding six times... Had a season-high 16 points and a season-high 12 rebounds to go along with a season-high-tying four steals and three blocked shots on Jan. 18 vs. Cleveland... Had a career-high four blocked shots vs. Seattle on Dec. 29... Played in four playoff games, starting three, and averaged 2.0 points and 3.8 rebounds in 22.3 minutes.

2004-05

Appeared in 68 games for Golden State and Denver, averaging 5.2 points and 3.6 rebounds in 17.4 minutes... Traded by Golden State along with Luis Flores to Denver in exchange for Nikoloz Tskitishvili and Rodney White on February 24... In 42 games for the Warriors prior to being traded, averaged 4.2 points and 2.8 rebounds in 14.5 minutes... Led the Warriors in scoring once, rebounds once and assists once... In 26 games with the Nuggets following the trade, averaged 6.9 points and 4.8 rebounds in 22.1 minutes... Scored in double figures 11 times on the season, including eight with Denver... Posted two double-doubles — one with each club... Led the Nuggets in two playoff games due to a 4th metacarpal fracture in his right hand.

2003-04

Appeared in 58 games for Dallas, including seven starts... Averaged 3.0 points and 2.7 rebounds in 12.4 minutes per contest... Scored in double figures three times and posted one game with double-figure rebounds... Recorded his lone double-double of the season with season highs of 11 points and 11 rebounds on Dec. 2 vs. Washington... Played in five playoff games, averaging 2.4 points, and 3.4 rebounds in 11.4 minutes.

2002-03

Appeared in 48 games for Dallas, including 12 starts... Averaged 6.7 points and 4.6 rebounds in 23.0 minutes per game... Shot a team-best and career-high. 558 from the field (129-231)... Scored in double figures 12 times and had three games with 10 or more rebounds, posting three double-doubles... Scored a season-high 16 points on Nov. 9 vs. Detroit... Scored 14 points and grabbed a season-high 11 rebounds on Nov. 21 vs. Houston... Played in 19 playoff games, starting five, as the Mavericks advanced to the Western Conference Finals... Averaged 6.1 points and 3.9 rebounds in 20.7 minutes... Scored in double figures three times during the postseason.

2001-02

Appeared in 61 games for Dallas, including 11 starts... Averaged 6.5 points and 5.5 rebounds in 21.9 minutes... Shot. 500 from the field (150-300)... Scored in double figures 14 times and had 10 or more rebounds seven times, tallying six double-doubles... In 11 games as a starter, averaged 8.9 points and 7.5 rebounds... Scored a career-high 19 points on Feb. 26 at the L.A. Clippers... Grabbed a career-high 15 rebounds in a career-high 42 minutes on April 11 vs. Houston... Had a career-high six steals on Jan. 21 vs. New Jersey... Played in eight playoff games, starting four, and averaged 4.6 points and 1.6 rebounds... Scored a playoff career-high 13 points in Game Two of the Western Conference first round against Minnesota.

2000-01

Appeared in 40 games as a rookie for Dallas, starting four times... Averaged 3.3 points and 2.4 rebounds in 10.8 minutes... Shot. 523 from the field (58-111)... Scored a season-high 10 points vs. Milwaukee on Oct. 31 in his first career NBA start... Tallied nine points and a career-high 12 rebounds in 27 minutes vs. Boston on Feb. 22... Appeared in seven playoff games, averaging 3.0 points and 2.1 rebounds in 6.3 minutes.

COLLEGE:

Named Third-Team All-America by The Associated Press and the National Association of Basketball Coaches as a senior after averaging 18.4 points and 9.2 rebounds... Received the Chip Hilton Player of the Year Award from the Basketball Hall of Fame, an award given to a player who has demonstrated personal character both on and off the court... Named First Team All-Big 12 and selected to the Big 12 All-Defensive Team... Ranked 25th in the nation in rebounding... Finished Oklahoma career ranked third in minutes played (3,856), fourth in steals (193), fifth in rebounds (910), sixth in blocked shots (89), seventh in field goal attempts (1,423), eighth in points scored (1,646), ninth in field goals (612), 10th in free throws (337) and 10th in free throw attempts (504)... As a junior, led the team in scoring (15.5) and rebounding (8.3) and ranked second in assists (2.2), steals (1.8) and blocks (0.8), en route to Second Team All-Big 12 honors... As a sophomore, ranked third on team in scoring (10.5) and in rebounding (5.4)... Named to the Big 12 All-Freshman Team and finished second in Big 12 Freshman of the Year voting after averaging 7.0 points and a team-high 5.6 rebounds.

PERSONAL

Last name pronounced Na-he-RAH... Full name is Eduardo Alonso Najera... The son of Servando Najera and Rosa Irene Perez... He and his wife, Jennifer, have a daughter and two sons.... In 2004, launched the Eduardo Najera Foundation for Latin Achievement in order to help less privileged children receive a college education... Took part in the first-ever Basketball without Borders Americas Tournament in Rio de Janeiro, Brazil, in 2004... Since joining the NBA, has held more than 30 basketball clinics throughout Mexico, organizing events in several states including Monterrey, Mexico City, Guadalajara and Chiapas... Along with the NBA, the US Fund for UNICEF and Pier 1, hosted a fundraising event for children of war-torn Afghanistan.



NBA

REGULAR SEASON STATISTICS

YR	TEAM	GP	MIN	FGM-FGA	TELD G	OALS 3FGM-3FG/	A PCT.	FREE THE	ROWS PCT.	REBOU OR-DR	JNDS Tot	AST	STL	BS	TO	PTS		/ERAGI APG	ES PPG
00-01	DAL	40	432	58-111	.523	1-3	.333	14-33	.424	41-54	95	27	13	8	17	131	2.4	0.7	3.3
01-02	DAL	62	1351	150-300	.500	0-2	.000	100-148	.676	149-193	342	38	56	30	40	400	5.5	0.6	6.5
02-03	DAL	48	1100	129-231	.558	0-1	.000	90-133	.677	90-133	223	47	40	22	23	320	4.6	1.0	6.7
03-04	DAL	58	717	72-162	.444	2-4	.500	30-46	.652	67-89	145	25	35	19	29	176	2.5	0.4	3.0
04-05	DEN	68	1183	145-322	.450	6-21	.286	58-91	.637	102-141	243	65	41	24	61	354	3.6	1.0	5.2
05-06	DEN	64	1449	127-301	.422	4-12	.333	89-114	.781	128-197	325	52	53	34	54	347	5.1	0.8	5.4
06-07	DEN	75	1660	204-354	.576	1-12	.083	88-123	.715	131-179	310	64	73	26	56	497	4.1	0.9	6.6
07-08	DEN	78	1663	174-368	.473	53-147	.361	63-89	.708	113-224	337	95	69	40	59	464	4.3	1.2	5.9
08-09	DEN	27	318	33-75	.446	5-25	.200	8-22	.364	17-59	67	29	10	4	18	79	2.5	1.0	2.9
09-10	DAL	46	685	62-146	.425	19-64	.297	14-24	.583	34-81	115	29	26	14	25	157	2.5	0.6	3.4
10-11	CHA	31	372	26-72	.361	11-34	.324	6-11	.545	14-30	44	20	11	6	13	69	1.4	0.6	2.2
TOTALS		597	10930	1176-2441	.482	102-325	.313	560-834	.671	886-1380	2246	271	393	227	395	2994	3.8	0.5	5.

 $Personal \ Fouls-D0:\ 2000-01,\ 48-1;\ 2001-02,\ 156-1;\ 2002-03,\ 129-1;\ 2003-04,\ 90-1;\ 2004-05,\ 148-0;\ 2005-06,\ 165-0;\ 2006-07,\ 207-3;\ 2007-08,\ 199-3;\ 2008-09,\ 50-0;\ 2009-10,\ 94-0,\ 2010-11,\ 52-0.\ Totals:\ 1338-10$

PLAYOFF STATISTICS

					FIELD GI	DALS		FREE TH	ROWS	REBOU	JNDS						AV	ERAGI	ES
YR	TEAM	GP	MIN	FGM-FGAI	PCT 3FG	M-3FGA	PCT.	FTM-FTA	PCT.	OR-DR	TOT	AST	STL	BS	TO	PTS	RPG	APG	PPG
00-01	DAL	7	44	9-17	.529	3-4	.750	0-0		7-8	15	1	1	1	1	21	2.1	0.1	3.0
01-02	DAL	8	123	16-23	.696	0-0		5-8	.625	3-10	13	1	3	0	2	37	1.6	0.1	4.6
02-03	DAL	19	394	39-86	.453	0-0		38-48	.792	36-38	74	14	14	4	16	116	3.9	0.7	6.1
03-04	DAL	5	57	5-11	.455	0-0		2-2	1.000	10-7	17	3	3	2	2	12	3.4	0.6	2.4
04-05	DEN	2	12	0-2	.000	0-0		0-0		1-1	2	1	0	0	1	0	1.0	0.5	0.0
05-06	DEN	4	88	3-14	.214	0-0		2-4	.500	4-11	15	2	3	0	4	8	3.8	0.5	2.0
06-07	DEN	5	95	4-17	.235	0-3	.000	1-2	.500	11-17	28	2	2	1	2	9	5.6	0.4	1.8
07-08	DEN	4	78	7-14	.5	2-5	.400	0-0		5-8	13	6	3	1	5	16	3.3	1.5	4.0
09-10	DAL	5	36	2-8	.25	0-5	.000	0-0		5-4	9	0	2	0	1	4	1.8	0.0	0.8
TOTALS		59	927	85-192	.443	5-17	.294	48-64	.750	82-104	186	30	31	9	34	223	3.2	0.5	3.8

Minutes	43	(Two times, last: 02/02/2005, Golden State vs. Sacramento)
Field Goals	8	(Four times, last: 03/26/2005, Denver vs. San Antonio)
Field Goal Attempts	13	(11/09/2005, Denver vs. Sacramento)
Three-Point Field Goals	3	(Three times, last: 03/27/2010, Dallas at Golden State)
Three-Point Attempts	6	(Four times, last: 03/27/2010, Dallas at Golden State)
Free Throws	7	(Two times, last: 01/26/2002, Dallas at Los Angeles)
Free Throw Attempts	9	(Two times, last: 01/26/2002, Dallas at Los Angeles)
Offensive Rebounds	8	(Two times, last: 12/01/2006, Denver at Minnesota)
Defensive Rebounds	9	(Four times, last: 12/23/2007, Denver at Sacramento)
Total Rebounds	15	(04/11/2002, Dallas vs. Houston)
Assists	7	(1/09/2009, New Jersey at Milwaukee)
Steals	6	(Two times, last: 03/22/2007, Denver at Chicago)
Turnovers	4	(Two times, last: 11/15/2005, Denver at. Dallas)
Blocked Shots	4	(12/29/2005, Denver vs. Seattle)
Points	19	(Two times, last: 03/07/2008, Denver vs. San Antonio)





TYRUS THOMAS

POSITION

Forward

HEIGHT

6' 10"

WEIGHT

225

BORN

August 17, 1986 Baton Rouge, LA

FROM

Louisiana State

YEARS PRO





Acquired by the Bobcats from the Chicago Bulls on Feb. 18, 2010, in exchange for Acie Law, Ronald "Flip" Murray and a future first-round draft pick... In 279 career games for Chicago and Charlotte, has averaged 8.0 points, 5.2 rebounds, 1.4 blocks, 0.9 assists and 0.9 steals in 20.4 minutes... Originally selected by Portland with the fourth overall pick in the 2006 NBA Draft before having his rights traded to Chicago with Viktor Khryapa in exchange for the draft rights to LaMarcus Aldridge.

2010-11

Appeared in 41 games for the Bobcats, starting two... Averaged 10.2 points, 5.5 rebounds, 1.6 blocks, 0.7 steals and 0.7 assists in 21.0 minutes... Shot .471 from the field (156-331) and .787 from the free-throw line (107-136)... Scored in double figures 18 times, including five games of 20 points or more.. Recorded five games with double-figure rebounds, tallying four double-doubles... Led the team in scoring four times, rebounding eight times, steals nine times and blocks 24 times... Scored a season-high 26 points on a career-high 11 field goals and grabbed 11 rebounds, including a career-high seven offensive rebounds, on Nov. 24 against New York... Scored 21 points on 10-18 shooting and grabbed 11 rebounds in a season-high 36 minutes on Jan. 5 at Minnesota... Scored 17 points and grabbed a season-high 13 rebounds on Jan. 12 against Chicago... Missed 24 games from Jan. 20-March 9 after suffering a form meniscus in his left knee, and missed the season's final nine games with soreness in the same knee.

2009-10

Acquired by the Bobcats from the Chicago Bulls on Feb. 18, 2010, in exchange for Acie Law, Ronald "Flip" Murray and a future first-round draft pick... Appeared in 25 games for the Bobcats, averaging 10.1 points, 6.1 rebounds, 1.5 blocks, 0.9 steals and 0.9 assists in 21.7 minutes... Shot. 442 from the field (95-215) and .729 from the free-throw line (62-85)... Scored in double figures 14 times occasions, including a 20-point outing on Feb. 24 at Utah... Recorded four games with double-figure rebounds, tallying three double-doubles... Led the team in scoring twice, rebounding seven times, steals four times and blocks 10 times... In 29 games with Chicago before being traded, averaged 8.8 points, 6.3 rebounds, 1.7 blocks, 1.4 steals and 1.1 assists in 23.4 minutes... Scored 21 points on a career-high-tying 10 field goals on Dec. 26 vs. New Orleans... Had a career-high six steals on Jan. 11 against Detroit... Tied career highs with six offensive rebounds on Jan. 14 at Boston and 13 defensive rebounds on Dec. 29 vs. Indiana... In four playoff games against Orlando, averaged 8.8 points and 5.5 rebounds in 17.0 minutes, including a playoff career-high 21 points in Game Four on April 26.

2008-09

Appeared in 79 games for the Bulls, including 61 starts, with averages of 10.8 points, 6.4 rebounds, 1.9 blocks, 1.2 steals and 1.0 assists in 27.5 minutes... Shot. 451 from the field and .783 from the free throw line... Ranked eighth in the NBA in blocks... Set a Bulls franchise record for consecutive games with at least one block - 29 straight games... Registered a team-high 151 blocks... Recorded a team-high 18 double-doubles... Led the team in scoring twice and in rebounds 20 times... Posted 38 games with 10 or more points and five games with 20 or more points... Notched 18 contests with 10 or more rebounds... Scored a season-high 24 points, including a career-best 14-14 from the free-throw line, on April 9 vs. Philadelphia... Scored 15 points and grabbed a career-high 16 rebounds on March 21 vs. the Lakers... Tallied 15 points, eight boards, a career-high eight blocks and four assists on Jan. 3 vs. Minnesota... Started all seven of Chicago's playoff games, averaging 9.6 points, 6.3 rebounds, a team-high and NBA postseason-high 2.86 blocks and 1.0 steals in 27.9 minutes.

2007-08

PLAYERS

Appeared in 74 games for the Bulls, including 27 starts, and averaged 6.8 points, 4.6 rebounds, 1.2 assists and 1.0 blocks in 18.0 minutes... Shot .423 from the field and .741 from the free throw line... Scored in double figures 20 times, including four games of 20 points or more, and tallied eight games of 10-plus rebounds... Recorded five double-doubles... Scored a season-high 26 points in the season finale vs. Toronto on April 16... Had 18 points, six boards and a career-high fying five assists on Feb. 24 at Houston... Scored a team-high 19 points and grabbed a then-career-high 14 rebounds on Nov. 8 vs. Detroit.

2006-07

Appeared in 72 games as a rookie for the Bulls, with four starts, and averaged 5.2 points, 3.7 rebounds and 1.1 blocks in 13.4 minutes... Shot. 475 from the field... Scored in double figures 10 times, including two games with 20 points or more... Posted two double-doubles... Scored a career-high 27 points on 9-11 FG and grabbed eight boards in a season-high 39 minutes on March 31 vs. Cleveland... Recorded his first career double-double with 14 points and 10 rebounds on Dec. 15 against Milwaukee... Played in 10 playoff games, averaging 5.1 points, 3.4 rebounds and 1.0 steals in 12.2 minutes... Scored in double figures three times.

COLLEGE

Played one season at Louisiana State... Named 2006 SEC Freshman of the Year and 2006 SEC Co-Defensive Player of the Year... Averaged 12.3 points, 9.2 rebounds and 3.1 blocks, while shooting, 608 from the field... Led the SEC in blocks and defensive rebounds, while ranking second in rebounding and 20th in scoring... Scored in double figures 21 times, including four games of 20 points or more, and grabbed double-figure rebounds 15 times... Posted the fourth-best single-season blocks total in school history (99), trailing only Shaquille O'Neal's three seasons at LSU, and recorded the seventh-best single-season field goal percentage... Named MVP of the Atlanta NCAA Regional after two games versus Duke and Texas... Granted a medical redshirt his freshman season after suffering a neck injury in preseason practices.

PERSONAL

Full name is Tyrus Wayne Thomas... Nickname is "T-Time"... Mother is Jessica Johnson... Has one brother, Travis, and one sister, Brandy... Received the prestigious national Nobel Prize for public service, the Jefferson Award, as the Outstanding Athlete as a Newcomer in Service and Philanthropy at the 38th annual Jefferson Awards gala in Washington, DC, on June 21, 2010... In 2007, established the Tyrus Thomas Foundation, a non-profit organization dedicated to improving the lives of children in his home state of Louisiana and in other areas... The foundation funds educational and recreational programs that target at-risk children and is administered by the Baton Rouge Area Foundation, which facilitated the distribution of more than \$30 million in grants in 2006 and raised \$44 million for Hurricane Katrina relief... While in Chicago, was named the 2008-09 CDW/Blackberry Bulls Community Player of the Year and received the Chicago Bulls 2009 Charles Lubin Award for his community achievements... Assisted 9Lives icon "Morris the Cat" in kicking off the Million Cat Rescue Campaign, a national initiative that is dedicated to saving one million homeless cats... Favorite music is R&B and hip hop.



REGULAR SEASON STATISTICS

YR	TEAM	GP	MIN	FGM-FGA	IELD G	OALS 3FGM-3FG	A PCT.	FREE THE	ROWS PCT.	REBOU OR-DR	JNDS Tot	AST	STL	BS	TO	PTS		/ERAGI APG	ES PPG
00-01	DAL	40	432	58-111	.523	1-3	.333	14-33	.424	41-54	95	27	13	8	17	131	2.4	0.7	3.3
01-02	DAL	62	1351	150-300	.500	0-2	.000	100-148	.676	149-193	342	38	56	30	40	400	5.5	0.6	6.5
02-03	DAL	48	1100	129-231	.558	0-1	.000	90-133	.677	90-133	223	47	40	22	23	320	4.6	1.0	6.7
03-04	DAL	58	717	72-162	.444	2-4	.500	30-46	.652	67-89	145	25	35	19	29	176	2.5	0.4	3.0
04-05	DEN	68	1183	145-322	.450	6-21	.286	58-91	.637	102-141	243	65	41	24	61	354	3.6	1.0	5.2
05-06	DEN	64	1449	127-301	.422	4-12	.333	89-114	.781	128-197	325	52	53	34	54	347	5.1	0.8	5.4
06-07	DEN	75	1660	204-354	.576	1-12	.083	88-123	.715	131-179	310	64	73	26	56	497	4.1	0.9	6.6
07-08	DEN	78	1663	174-368	.473	53-147	.361	63-89	.708	113-224	337	95	69	40	59	464	4.3	1.2	5.9
08-09	DEN	27	318	33-75	.446	5-25	.200	8-22	.364	17-59	67	29	10	4	18	79	2.5	1.0	2.9
09-10	DAL	46	685	62-146	.425	19-64	.297	14-24	.583	34-81	115	29	26	14	25	157	2.5	0.6	3.4
10-11	CHA	41	861	156-331	.471	0-3	.000	107-136	.787	65-159	224	29	30	66	65	419	5.5	0.7	10.2
TOTALS		320	6552	978-2156	.453	4-23	.174	700-964	.726	485-1193	1678	292	278	450	457	2660	5.2	0.9	8.3

Personal Fouls-DQ: 2006-07, 162-2; 2007-08, 170-0; 2008-09, 220-0; 2009-10, 129-2; 2010-11, 113-1. Totals: 794-5.

PLAYOFF STATISTICS

				FIELD GOALS				FREE THI	ROWS	REBOU						/ERAG	ES		
YR	TEAM	GP	MIN	FGM-FGA	PCT 3FG	M-3FGA	PCT.	FTM-FTA	PCT.	OR-DR	TOT	AST	STL	BS	TO	PTS	RPG	APG	PPG
06-07	CHI	10	122	16-41	.390	0-0	.000	19-30	.633	12-22	34	6	10	5	15	51	3.4	0.6	5.1
08-09	CHI	7	195	28-64	.438	0-1	.000	11-14	.786	8-36	44	6	7	20	11	67	6.3	0.9	9.6
09-10	CHA	4	68	15-24	.625	0-0		5-6	.833	6-16	22	2	2	2	4	35	5.5	0.5	8.8
TOTALS		21	385	59-129	.457	0-1	.000	35-50	.700	26-74	100	14	19	27	30	153	4.8	0.7	7.3

Personal Fouls-DQ: 2006-07, 23-0; 2008-09, 33-0; 2009-10, 9-0. Totals: 55-0.

Minutes	45	(02/07/2009, Chicago at Dallas)
Field Goals	11	(11/24/2010, Charlotte vs. N.Y. Knicks)
Field Goal Attempts	20	(11/24/2010, Charlotte vs. N.Y. Knicks)
Three-Point Field Goals	1	(Four Times, last: 02/07/2009, Chicago at Dallas)
Three-Point Attempts	1	(21 Times, last: 12/17/2010, Charlotte at. Atlanta)
Free Throws	14	(04/09/2009, Chicago vs. Philadelphia)
Free Throw Attempts	14	(04/09/2009, Chicago vs. Philadelphia)
Offensive Rebounds	7	(11/24/2010, Charlotte vs. N.Y. Knicks)
Defensive Rebounds	13	(Two Times, last: 12/29/2009, Chicago vs. Indiana)
Total Rebounds	16	(03/21/2009, Chicago vs. L.A. Lakers)
Assists	5	(Four Times, last: 03/24/2009, Chicago vs. Detroit)
Steals	6	(01/11/2010, Chicago vs. Detroit)
Turnovers	7	(Two times, last: 11/15/2010, Charlotte vs. Minnesota)
Blocked Shots	8	(01/03/2009, Chicago vs. Minnesota)
Points	27	(03/31/2007, Chicago vs. Cleveland)





WALKER

POSITION

Guard

HEIGHT

6' 1"

WEIGHT

184

BORN


May 8, 1990 Bronx, NY

FROM

Connecticut

YEARS PRO

R







Selected by the Bobcats with the ninth overall pick in the 2011 NBA Draft.

COLLEGE

Played three seasons at the University of Connecticut, averaging 16.1 points, 4.4 rebounds, 4.1 assists and 1.7 steals in 111 career games... Led the Huskies to the 2011 NCAA Championship and earned Final Four Most Outstanding Player honors after averaging 23.5 points, 6.0 rebounds and 5.6 assists in six NCAA Tournament Games... As a junior in 2010-11, earned Consensus First Team All-America honors after averaging 23.5 points, 5.4 rebounds, 4.5 assists and 1.9 steals in 37.6 minutes in 41 games played... Received the Bob Cousy Award as the nation's top point guard... Was one of only two players in the nation to average at least 20 points, five rebounds and four assists... Named First Team All-Big East... Named Big East Tournament Most Outstanding Player after setting a new tournament record with 130 points in five games... Set UConn single-season records with 965 points, 316 field goals, 258 free throws and 1,543 minutes played... Ranked fourth nationally and second in the Big East in scoring... Led the Big East in minutes played, ranked third in steals, ranked eighth in assists and ranked ninth in both free-throw percentage and assist-to-turnover ratio... Scored in double figures in 40 of 41 games, tallying 20 points or more 27 times, including a school-record 11 games of 30 points or more... Scored a career-high 42 points on Nov. 17 against Vermont, tying an XL Center record... Recorded his first career triple-double with 24 points, a career-high 13 rebounds and 10 assists on Dec. 3 against UMBC... As a sophomore in 2009-10, averaged 14.6 points, 5.1 assists, 4.3 rebounds and 2.1 steals in 35.3 minutes per game... Named Third Team All-Big East and to the NIT All-Tournament Team... Led the Big East in steals, ranked second in assists and ranked seventh in minutes played... Scored in double figures in 27 of 34 games, including five games with 20 points or more, and tallied three double-doubles... As a freshman in 2008-09, averaged 8.9 points, 3.5 rebounds, 2.9 assists and 1.1 steals in 25.2 minutes per game... Named to the Big East All-Rookie Team... Scored in double figures 11 times, including four games of 20 points or more... Named to the West Region All-Tournament Team during the NCAA Tournament after scoring a game-high 23 points in the Elite Eight win over Missouri.

PERSONAL

Full name is Kemba Hudley Walker... The son of Paul and Andrea Walker... Has three siblings, Sharifa Nesbitt, Akil Nesbitt and Keya Edwards... Majored in sociology at the University of Connecticut... During the summer of 2010, was one of 10 collegiate athletes named to the USA Select Team that trained with the U.S. National Team from August 10-13 in preparation for the 2010 FIBA World Championships..

REGULAR SEASON STATISTICS

				FIELD GOALS			FREE THROWS REBOUND			INDS						A۱	AVERAGES		
YR	TEAM	GP	MIN	FGM-FGA	PCT	3FGM-3FG	A PCT.	FTM-FTA	PCT.	OR-DR	TOT	AST	STL	BS	TO	PTS	RPG	APG	PPG
08-09	CONN	36	907	110-234	.470	13-48	.271	88-123	.715	31-94	125	104	38	6	66	321	3.5	2.9	8.9
09-10	CONN	34	1199	152-377	.403	38-112	.339	155-202	.767	32-113	145	172	70	15	99	497	4.3	5.1	14.6
10-11	CONN	41	1543	316-739	.428	75-227	.330	258-315	.819	53-170	223	184	77	7	93	965	5.4	4.5	23.5
TOTALS		111	3649	578-1350	.428	126-387	.326	501-640	.783	116-377	493	460	185	28	258	1783	4.4	4.1	16.1

Personal Fouls-DQ: 2008-09, 56-1; 2009-10, 59-1; 2010-11, 56-0. Totals: 171-2..





DJ WHITE

POSITION

Forward

HEIGHT

6' 9"

WEIGHT

235


BORN

August 31, 1986 Tuscaloosa, AL

FROM

Indiana

YEARS PRO







PRO CAREER

Acquired by the Bobcats from the Oklahoma City Thunder with Morris Peterson on Feb. 24, 2011, in exchange for Nazr Mohammed... In 66 career NBA games for Oklahoma City and Charlotte, has averages of 5.9 points and 3.3 rebounds in 13.9 minutes per game, while shooting, 522 from the field (162-310) and .747 from the free-throw line (65-87)... Also played in 16 total games for the Thunder's D-League affiliate, the Tulas 66ers, between the 2008-09 and 2009-10 seasons, averaging 19.5 points and 9.6 rebounds in 36.4 minutes... Originally selected by the Detroit Pistons with the 29th overall pick in the 2008 NBA Draft before having his rights traded to Oklahoma City in exchange for the 32nd (Walter Sharpe) and the 46th (Trent Plaisted) picks in the 2008 NBA Draft.

2010-11

Acquired by the Bobcats from the Oklahoma City Thunder with Morris Peterson on Feb. 24, 2011, in exchange for Nazr Mohammed... Appeared in 24 games with the Bobcats, averaging 8.5 points and 4.4 rebounds in 19.4 minutes... Shot. 5.26 from the field (81-154) and .759 from the free-throw line (41-54)... Scored in double figures in nine of 24 games with the Bobcats after doing so just five times in 42 career games with the Thunder prior to the trade... Led the team in scoring and steals once, rebounds three times and blocks six times... Scored a career-high 17 points on a career-high-tying seven field goals on Mar. 25 at Boston... Tallied 12 points and a career-high nine rebounds on Mar. 5 at Portland, then scored 16 points and tied the career-high nine rebounds on Mar. 11 also against Portland... For the season, appeared in 47 games for Oklahoma City and Charlotte, averaging 5.7 points and 3.4 rebounds... Averaged 2.8 points on .462 shooting (30-65) and 2.3 rebounds in 9.5 minutes in 23 games played for the Thunder.

2009-10

Played in 12 games for Oklahoma City, averaging 4.9 points and 1.9 rebounds in 8.5 minutes per game... Also played in 10 games for the Thunder's D-League affiliate, the Tulsa 66ers, averaging 20.2 points and 11.1 rebounds in 39.2 minutes... Scored a season-high 12 points on 6-7 shooting in 15 minutes played on Nov. 22 against the Lakers... On Nov. 29 against Houston, scored eight points on 3-3 shooting in just three minutes played.

2008-09

Appeared in seven games for Oklahoma City, averaging 8.9 points and 4.6 rebounds in 18.6 minutes... Missed the first 75 games of the season recovering from jaw surgery... In his NBA debut on April 5 against Indiana, scored 14 points on 7-8 shooting in 18 minutes... Scored 11 points and grabbed eight rebounds in a season-high 26 minutes on April 11 at Milwaukee... Recorded his first career double-double with season highs of 15 points and 11 rebounds on April 15 against the Clippers... Also played in six games for the Tulsa 66ers, averaging 18.3 points and 7.2 rebounds in 31.3 minutes.

COLLEGE

Finished Indiana career ranked second in school history in field goal percentage (.562), ninth in rebounding (748) and 16th in scoring (1,447)... As a senior in 2007-08, named Big Ten Player of the Year, First Team All-Big Ten and Second Team All-America... Averaged 17.4 points on .605 shooting and 10.3 rebounds, becoming the first Hoosier to average a double-double since 1994... Led the Big Ten in rebounding and field goal percentage, ranked second in scoring and ranked fourth in blocked shots (1.6)... Recorded 20 double-doubles... As a junior in 2006-07, named Second Team All-Big Ten after averaging 13.8 points, 7.3 rebounds and 2.3 blocks... Ranked second in the Big Ten in blocked shots... As a sophomore in 2005-06, averaged 9.2 points and 6.0 rebounds in five games played before sitting out the rest of the season due to a broken left foot... As a freshman in 2004-05, averaged 13.3 points, 4.9 rebounds and 2.2 blocks, while shooting .572 from the field.

PERSONAL

The son of Dewayne and Julia White... Majored in general studies with minors in criminal justice and African American studies at Indiana... Reads Psalms 121 before every game.

REGULAR SEASON STATISTICS

YR	TEAM	GP	MIN	FGM-FGA	IELD G	DALS BFGM-3FG	A PCT	FREE THI	ROWS PCT.	REBOU OR-DR	JNDS Tot	AST	STL	BS	TO	2T9	AV RPG	/ERAG	
08-09	OKC	7	130	26-50	.520	0-0		10-13	.769	10-22	32	6	312	5	3	62	4.6	0.9	89
09-10	OKC	12	101	25-41	.610	0-0		9-10	.900	10-22	23	4	5	_	2	59	1.9	0.3	4.9
		12	101	20 12											3				1.0
	OKC/CHA		685	111-219	.507	0-2	.000	46-64	.719	43-115	158	19	12	20	14	268	3.4	0.4	0.3
TOTALS		66	916	162-310	.522	0-2	.000	65-87	.747	63-150	213	29	20	28	20	389	3.3	0.4	5.9

Personal Fouls-DQ: 2008-09, 10-0; 2009-10, 12-0; 2010-11, 77-0. Totals: 99-0.

CAREER HIGHS

PLAYERS

Minutes	28	(3/24/2007, Charlotte vs. Portland)
Field Goals	7	(Two times, last: 03/25/2011, Charlotte at Boston)
Field Goal Attempts	19	(04/15/2009, Oklahoma at Boston)
Three-Point Field Goals	0	
Three-Point Attempts	1	(Two times, last: 04/08/2011, Charlotte at Miami)
Free Throws	4	(Three times, last: 04/05/2011, Charlotte at Cleveland)
Free Throw Attempts	6	(03/16/2011, Charlotte at Houston)
Offensive Rebounds	5	(03/11/2011, Charlotte at Portland)
Defensive Rebounds	7	(04/15/2009, Oklahoma at Los Angeles Clippers)
Total Rebounds	11	(04/15/2009, Oklahoma at Los Angeles Clippers)
Assists	2	(Five times, last: 04/05/2011, Charlotte vs. Cleveland)
Steals	4	(Two times, last: 03/05/2008, Charlotte vs. Golden State)
Turnovers	1	(Twenty 04/13/2011, Charlotte vs. Atlanta)
Blocked Shots	3	(4/15/2011, Oklahoma at Los Angeles Clippers)
Points	17	(3/25/2011, Charlotte at Boston)



FRONT OFFICE **BBALL OPS**

10-11 REVIEW

RECORDS

PLAYOFFS

HISTORY

NBA

MISC.







REGGIE WILLIAMS

POSITION

Guard

HEIGHT

6' 6"

WEIGHT

205

BORN

September 14, 1986 Prince George, VA

FROM

Virginia Military Institute

YEARS PRO

2





PRO CAREER

Signed with the Bobcats as a free agent on December 15, 2011... Played in 104 career NBA games, all with the Warriors, with averages of 10.6 points, 3.1 rebounds and 18 assists in 23.1 minutes... Was not selected in the 2008 NBA Draft... Signed the first of two 10-day contracts with the Warriors on March 2, 2010 as a call-up from the Sioux Falls Skyforce of the NBA D-League, before being signed for the remainder of the season on March 22, 2010... Remained with the Warriors for the 2010-11 season.

2010-11

Appeared in 80 games (nine starts) for the Warriors, averaging 9.2 points, 2.7 rebounds and 1.5 assists in 20.3 minutes... Ranked ninth in the NBA in three-point field goal percentage (.423)... Scored in double figures 33 times, including five games of 20 points or more... Scored a career-high 31 points on a career-best eight three-point field goals on Jan. 28 at San Antonio... Scored in double figures in seven consecutive games from Dec. 8-21, marking the longest such streak of his career... Made eight consecutive three-point attempts over three games from Jan. 28-Feb. 3, matching the franchise record for most consecutive three-point field goals made without a miss (joining Jon Barry & Jerry Richardson)... Played a career-high 48 minutes in the season finale against Portland on April 13, recording 28 points on a career-high 12 made field goals.

2009-10

Appeared in 24 games (10 starts) for the Warriors after joining the team on March 2... Averaged 15.2 points, 4.6 rebounds and 2.8 assists in 32.6 minutes... In 10 starts, averaged 16.1 points, 5.6 rebounds, 3.6 assists and 1.3 steals in 41.5 minutes... Scored in double figures 19 times, including eight games with 20 points or more... Scored 20 points or more in four of six games from March 22-April 2, averaging 19.7 points, 5.0 rebounds and 2.5 assists during the stretch... Was one of just three players in the NBA to score 18 points or more in the fourth quarter of a game on more than one occasion (LeBron James and Amar'e Soudemire were others)... Prior to joining the Warriors, played in 31 games with the Sioux Falls Skyforce of the NBA D-League... Averaged 26.4 points, 5.5 rebounds, 3.2 assists and 1.5 steals in 40.0 minutes... Appeared in 2010 D-League All-Star Game and posted 17 points, four rebounds and one assist in 19 minutes... Named NBA Development League Player of the Month in February... At the time of his call-up, led D-League in scoring among all qualified players... Scored 20 points or more 23 times, including 12 games of 30 points or more and three games of at least 40 points.

2008-09

Appeared in 30 games for JDA Dijon Bourgogne in France's ProA league, averaging 12.5 points, 5.3 rebounds and 2.6 assists in 29.0 minutes.

COLLEGE

Appeared in 112 career games in four seasons at VMI, averaging 22.8 points, 7.8 rebounds, 3.3 assists and 1.5 steals... Led the nation in scoring his junior (28.1) and senior (27.6) seasons, becoming the ninth player in NCAA Division I history to lead the country in scoring in multiple seasons... Finished collegiate career as the all-time leading scorer in both VMI and Big South Conference history with 2,556 points... Ranks 41st in NCAA Division I history in career points... Also ranks first in VMI history in career field goals (933), second in free throws (494), fourth in reboth months (820), sixth in assists (368) and sixth in steals (175)... Named First Team All-Big South as a junior and senior... Earned Second Team All-Big South honors as a sophomore... Scored a school record 45 points vs. Virginia Intermont as a junior... Had his #55 jersey retired at halftime of a VMI football game in 2010, becoming just the third basketball player in school history to have his jersey retired.

PERSONAL

Full name is Reginald Leon Williams II... Has one younger brother, Eric... Was active in Warriors community outreach programs during his two seasons in Golden State... Majored in Psychology... Enjoys all sports and is a fan of the Oakland Raiders and the San Francisco Giants... Also enjoys watching English Premier League soccer as a Chelsea supporter... His favorite beverage is an Arnold Palmer.

REGULAR SEASON STATISTICS


				F	IELD G	OALS		FREE TH	ROWS	REBOU	REBOUNDS AVERAGES								
YR	TEAM	GP	MIN	FGM-FGA	PCT	3FGM-3FG	A PCT.	FTM-FTA	PCT.	OR-DR	TOT	AST	STL	BS	TO	PTS	RPG	APG	PPG
09-10	GSW	24	782	140-283	.495	33-92	.359	52-62	.839	18-92	110	66	22	6	29	365	4.6	2.8	15.2
10-11	GSW	80	1626	268-572	.469	102-241	.423	100-134	.746	45-171	216	121	28	3	57	738	2.7	1.5	9.2
TOTALS		104	2407	408-855	.477	135-333	.405	152-196	.776	63-263	326	187	50	9	86	1103	3.1	1.8	10.6


Personal Fouls-DQ: 2009-10, 49-0; 2010-11, 124-1. Totals: 173-1.

CAREER HIGHS

PLAYERS

Minutes	48	(Two times, last: 4/13/2011, Golden State vs. Portland)
Field Goals	12	(4/13/2011, Golden State vs. Portland)
Field Goal Attempts	22	(3/28/2010, Golden State at L.A. Clippers)
Three-Point Field Goals	8	(12/8/2010, Golden State at San Antonio)
Three-Point Attempts	10	(12/8/2010, Golden State at San Antonio)
Free Throws	9	(2/10/2011, Golden State at Phoenix)
Free Throw Attempts	10	(2/10/2011, Golden State at Phoenix)
Offensive Rebounds	4	(3/20/2010, Golden State at Memphis)
Defensive Rebounds	9	(4/11/2010, Golden State vs. Oklahoma City)
Total Rebounds	9	(Two times, last: 4/13/2010, Golden State vs. Utah)
Assists	8	(11/3/2010, Golden State vs. Memphis)
Steals	3	(Two times, last: 4/11/2010, Golden State vs. Oklahoma City)
Turnovers	5	(1/13/2011, Golden State at Orlando)
Blocked Shots	2	(4/6/2010, Golden State at Washington)
Points	31	(12/8/2010, Golden State at San Antonio)







Byron Mullens

Center

Height: 7'0" Years Pro:2 Weight: 275 Born: February 14, 1989 (Canal Winchester, OH)

From: Ohio State

PRO CAREER

Acquired by the Bobcats on December 19, 2011 from Oklahoma City in exchange for a 2013 secondround draft pick... Initially selected by Dallas with the 24th overall pick in the 2009 NBA Draft before having his rights traded to Oklahoma City in exchange for the rights to Rodrique Beaubois and a 2010 second-round draft pick... Has played in 26 career NBA games for the Thunder, averaging 1.5 points and 1.3 rebounds in 5.3 minutes per game...Also played in 41 career games with the Thunder's NBA D-League affiliate, the Tulsa 66ers, averaging 15.1 points, 7.2 rebounds and 1.1 blocks in 30.2 minutes.

2010-11

Appeared in 13 games for the Thunder, averaging 1.9 points and 1.8 rebounds in 6.5 minutes... On April 13 against Milwaukee, scored a career-high 10 points and grabbed a career-high-tying five rebounds in a career-best 29 minutes played... Played in 14 games (all starts) for the Thunder's NBA D-League affiliate, the Tulsa 66ers, averaging 14.9 points, 6.8 rebounds and 1.4 blocks in 27.7 minutes while shooting .531 from the field (86-162).

2009-10

Appeared in 13 games for the Thunder, averaging 1.1 points in 4.2 minutes per contest... Scored his first NBA points vs. Indiana on Jan. 9... Saw action in 27 games (all starts) for the Thunder's NBA D-League affiliate, the Tulsa 66ers, and averaged 15.1 points and 7.5 rebounds in 31.5 minutes... Played in three D-League Playoff games, averaging 14.0 points and 8.3 rebounds in 25.7 minutes

COLLEGE

Played one season at Ohio State... Appeared in 33 games, averaging 8.8 points, 4.7 rebounds and 1.1 blocks in 20.3 minutes while shooting .642 from the field... Named to the 2008-09 Big Ten All-Freshmen team and named 2008-09 Big Ten Sixth Man of the Year... Set a school record for field goal percentage by a freshman... Scored in double-figures in 12 of the season's final 17 games... Scored 11 points and grabbed a career-high 11 rebounds at Northwestern to record his lone double-double.

PERSONAL

Has five siblings, Gabriel, Tabby, Steve, Danny and Ronald... When speaking to children, tells them to enjoy life because it goes by fast... Favorite actors include Will Ferrell and Vince Vaughn... Favorite TV show is Entourage.



REGULAR SEASON STATISTICS

					TELD (GOALS		FREE THI	ROWS	REBOU	UNDS						A۱	/ERAG	ES
YR	TEAM	GP	MIN	FGM-FGA	PCT	3FGM-3FG	A PCT.	FTM-FTA	PCT.	OR-DR	TOT	AST	STL	BS	TO	PTS	RPG	APG	PPG
09-10	OKC	13	54	7-19	.368	0-0		0-0		3-7	10	1	2	0	4	14	0.8	0.1	1.1
10-11	OKC	13	85	9-28	.321	0-0		7-14	.500	6-18	24	0	2	3	8	25	1.8	0.0	1.9
TOTALS		26	139	16-47	.340	0-0		7-14	.500	9-25	34	1	4	3	12	39	1.3	0.0	1.5

Personal Fouls-DQ: 2009-10, 13-0; 2010-11, 11-0. Totals: 24-0.

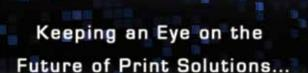
PLAYOFF STATISTICS

					FIELD GOALS			FREE THROWS RE		REBOUNDS					AVERAGES				
YR	TEAM	GP	MIN	FGM-FGA	PCT 3FG	M-3FGA	PCT.	FTM-FTA	PCT.	OR-DR	TOT	AST	STL	BS	TO	PTS	RPG	APG	PPG
09-10	OKC	1	4	0-2	.000	0-0		1-2	.500	0-0	0	0	0	0	0	1	0.0	0.0	1.0
TOTALS		1	4	0-2	.000	0-0		1-2	.500	0-0	0	0	0	0	0	1	0.0	0.0	1.0

Personal Fouls-DQ: 2009-10, 0-0. Totals: 0-0.

CAREER HIGHS

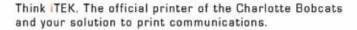
Minutes	45	(02/07/2009, Chicago at Dallas)
Minutes	29	(4/13/2011, Oklahoma City vs. Milwaukee)
Field Goals	4	(4/13/2011, Oklahoma City vs. Milwaukee)
Field Goal Attempts	9	(4/13/2011, Oklahoma City vs. Milwaukee)
Three-Point Field Goals	0	
Three-Point Attempts	0	
Free Throws	2	(4/13/2011, Oklahoma City vs. Milwaukee)
Free Throw Attempts	4	(4/13/2011, Oklahoma City vs. Milwaukee)
Offensive Rebounds	2	(Two times, last: 12/15/2010, Oklahoma City vs. Houston)
Defensive Rebounds	5	(12/12/2010, Oklahoma City vs. Cleveland)
Total Rebounds	5	(Two times, last: 4/13/2011, Oklahoma City vs. Milwaukee)
Assists	1	(1/9/2010, Oklahoma City vs. Indiana)
Steals	1	(Four times, last: 4/13/2011, Oklahoma City vs. Milwaukee)
Turnovers	2	(Four times, last: 4/13/2011, Oklahoma City vs. Milwaukee)
Blocked Shots	1	(Three times, last: 12/29/2010, Oklahoma City vs. New Jersey)
Points	10	(4/13/2011, Oklahoma City vs. Milwaukee)



Over four decades of forward-thinking, cutting-edge solutions for printing, binding and mailing make iTEK Graphics the preferred source for Ink-On-Paper deliverables. Count on iTEK to deliver quality on time and at competitive pricing. Short or long run, static or personalized, we deliver results.



2200 Interstate North Drive Charlotte, NC 28206 (704) 357-6002









bobcats.com

2010-11 CHARLOTTE BOBCATS



2010)-11 FINAL ROSTER	Record:	34-48	Home: 21-20	Road: 13-28	Overtime: 3-2	
14	D.J. Augustin	G	6-0	180	11/10/87	Texas	2
54	Kwame Brown	C	6-11	270	3/10/82	Glynn Academy HS (GA)	9
33	Matt Carroll	G	6-6	212	8/28/80	Notre Dame	7
44	Dante Cunningham	F	6-8	230	4/22/87	Villanova	1
32	Boris Diaw	F	6-8	245	4/16/82	Cormeille-en-Parisis, France	7
7	DeSagana Diop	C	7-0	280	1/30/82	Oak Hill Academy (VA)	9
15	Gerald Henderson	G	6-5	215	12/9/87	Duke	1
1	Stephen Jackson	G/F	6-8	230	4/5/78	Oak Hill Academy (VA)	10
2	Shaun Livingston	G	6-7	190	9/11/85	Peoria Central HS (IL)	5
5	Dominic McGuire	F	6-9	235	10/20/85	Fresno State	3
21	Eduardo Najera	F	6-8	235	7/11/76	Oklahoma	10
10	Joel Przybilla	C	7-1	245	10/10/79	Minnesota	10
41	Garrett Temple	G	6-5	180	5/8/86	Louisiana State	1
12	Tyrus Thomas	F	6-10	225	8/17/86	Louisiana State	4
8	DJ White	F	6-9	235	8/31/86	Indiana	2

Head Coach: Paul Silas (Creighton)

Assistant Coaches: Ralph Lewis (LaSalle), Charles Oakley (Virginia Union), Stephen Silas (Brown)

CONFERENCE RECORDS

	Overall	Home	Road	Overtime
Eastern	22-30	13-13	9-17	1-2
Western	12-18	8-7	4-11	2-0

DIVISION RECORDS

	Overall	Home	Road	Overtime
Atlantic	11-7	6-3	5-4	1-1
Central	7-11	5-4	2-7	0-0
Southeast	4-12	2-6	2-6	0-1
Northwest	4-6	3-2	1-4	1-0
Pacific	6-4	3-2	3-2	1-0
Southwest	2-8	2-3	0-5	0-0

Head Athletic Trainer: Steve Stricker (lowa State)
Strength & Conditioning Coach: Michael Irr (Connecticut)
Assistant Athletic Trainer: Dennis Williams (South Carolina)
Equipment Manager: Fred Glover (Campbell)

RECORDS BY MONTH

	Overall	Home	Road	Overtime
Oct./Nov.	6-11	3-5	3-6	0-0
December	5-9	5-3	0-6	1-0
January	9-7	4-3	5-4	2-1
February	6-6	4-3	2-3	0-0
March	6-9	4-3	2-6	0-0
April	2-6	1-3	1-3	0-1

Playoff Results: None NBA Honors: None

G Dat		Орр	W/L	Record	Atten.	Streak	Charlotte High Scorer	Charlotte High Rebounder	Charlotte High Assist	Opponent High Scorer	Opponent High Rebounder
1 10/2		@DAL	L	0-1	19,440	L1	Thomas (22)	Wallace (9)	Augustin (5)	Nowitzki (28)	Nowitzki (13)
2 10/2		IND @MIL	L	0-2 0-3	18,351 16,519	L2 L3	Wallace (29) Augustin (26)	Diaw (8) Thomas (7)	Jackson/Augustin (6) Augustin (5)	Granger (33) Delfino (23)	Hibbert (8) Jennings (10)
4 11/		@NJ	W	1-3	11,778	W1	Diaw (24)	Wallace (11)	Augustin (7)	Harris (19)	Favors (8)
5 11/		@DET	L	1-4	13,291	L1	Jackson (28)	Diaw/D.Brown (7)	Augustin (8)	Gordon (20)	Monroe/Wallace (6)
6 11/ 7 11/		ORL SAS	L	1-5 1-6	18,136 14.152	L2 13	Wallace (25) Thomas (16)	Wallace (14) Thomas (8)	Augustin (8)	Lewis/Howard (22) Ginobili (26)	Howard (8) Duncan (10)
8 11/1		@TOR	W	2-6	14,152	W1	Jackson (20)	Wallace (14)	Augustin (6) Augustin (7)	Bargnani (25)	Evans (10)
9 11/1:		@WAS	W	3-6	14,855	W2	Wallace (25)	Wallace (14)	Augustin (10)	Blatche (22)	Blatche (9)
10 11/1		UTA	L	3-7	15,486	L1	Jackson (24)	Mohammed (20)	Augustin (10)	Jefferson (19)	Kirilenko (7)
11 11/1		MIN @MIA	W	4-7 4-8	11,211 19,600	W1	Jackson/Wallace (26) Jackson (30)	Thomas (10) Wallace (9)	Augustin (11) Diaw (7)	Beasley (28) James (32)	Milicic (12) Bosh (14)
13 11/2		PHO	W	5-8	16,428	W1	Diaw (26)	Jackson (10)	Jackson (10)	Hill (23)	Frye (6)
14 11/2		@NY	L	5-9	19,763	L1	Augustin (24)	Wallace (8)	Augustin (7)	Douglas (22)	Fields/Stoudemire (7)
15 11/2 16 11/2		NY HOU	L W	5-10 6-10	15,588 16,473	L2 W1	Thomas (26) Wallace (21)	Thomas (11) Wallace (14)	Augustin (7) Augustin (11)	Felton (23) Budinger (19)	Fields (10) Hayes (10)
17 11/2		@MIL	Ľ	6-11	15,213	L1	Augustin (26)	McGuire (15)	Augustine (6)	Jennings (32)	Mbah a Moute (10)
18 12/	73-89	@NOH	L	6-12	10,866	L2	Wallace (18)	Thomas (10)	Augustin (6)	West (22)	Okafor (13)
19 12/		NJ	W	7-12	12,183	W1	Jackson (25)	Diaw (16)	Diaw (8)	Outlaw (21)	Humphries/Murphy (8)
20 12/-		@PHI DEN	L W	7-13 8-13	14,611 15,737	L1 W1	Diaw (19) Jackson (23)	K. Brown (7) Jackson/Wallace (9)	Diaw (6) Jackson (7)	Meeks (26) Phillips (25)	Brand (10) Anthony/Nene (7)
22 12/1	92-100	@IND	L	8-14	13,128	L1	Wallace (26)	Wallace (13)	Jackson (8)	Granger (18)	Hibbert (14)
23 12/1		BOS	L	8-15	19,603	L2	Mohammed (14)	K. Brown (9)	Jackson (7)	Davis/Allen (16)	Garnett (11)
24 12/1 25 12/1		TOR @MEM	W	9-15 9-16	12,482 12,219	W1 L1	Mohammed (18) Jackson (16)	Mohammed (8) McGuire (7)	Augustin (7) Augustin (7)	Bayless (17) Mayo (24)	Johnson (12) Gasol (10)
26 12/1		@ATL	Ĺ	9-17	15,006	L2	Diaw/Augustin (22)	McGuire (17)	Livingston (5)	3 players tied (16)	Smith (11)
27 12/2	75-108	@WAS	L	9-18	13,825	L3	Jackson (13)	Diaw (7)	Diaw/Augustin (4)	Young (21)	Hinrich (11)
28 12/2 29 12/2		OKC DET	L W	9-19 10-19	16,876 14,418	L4 W1	Jackson (20) Augustin (27)	Diaw (7) Jackson (9)	Diaw (8) Diaw (6)	Durant (32) Villanueva (25)	Collison (10) Wilcox (8)
30 12/2		CLF	W	11-19	15,287	W2	Jackson (38)	Wallace (10)	Augustin (6)	Sessions (22)	Varejao (10)
31 12/3		GSW	L	11-20	16,249	L1	Jackson (22)	3 players tied (8)	Augustin (6)	Ellis (25)	Amundson/Lee (8)
32 1/		MIA	L	11-21	19,233	L2	Jackson (22)	McGuire/K.Brown (7)	Diaw/Jackson (5)	James (38)	Anthony/Wade (11)
33 1/ 34 1/		@MIN WAS	W	12-21 13-21	14,881 16,038	W1 W2	Thomas (21) Jackson (21)	K.Brown (14) Diaw/Jackson (10)	Augustin (8) Augustin (9)	Love (35) Hinrich (18)	Love (15) Blatche (8)
35 1/1		MEM	W	14-21	10,188	W3	Jackson (27)	Diaw (9)	Augustin (9)	Randolph (15)	Randolph (15)
36 1/1	96-91	CHI	W	15-21	12,468	W4	Augustin (22)	Thomas (13)	Augustin (12)	Boozer (23)	Thomas (14)
37 1/1 38 1/1		@BOS NO	L	15-22 15-23	18,624 17,486	L1 L2	Wallace (20) Jackson/Wallace (15)	Thomas (9) K. Brown (14)	Augustin (6) Augustin (7)	S. O'Neal (23) West (26)	Rondo (6) Okafor (10)
39 1/1		@PHI	i	15-23	13,508	L3	Diaw (25)	K. Brown (16)	Diaw (11)	Williams (23)	Brand (13)
40 1/1	83-82	@CHI	W	16-24	21,263	W1	Augustin (15)	Wallace (16)	Augustin (5)	Rose (33)	Thomas (10)
41 1/2		PHI	W	17-24 17-25	14,326 17,286	W2	Augustin (31)	K. Brown (9) Wallace (8)	Augustin (8)	Young (21)	Brand (10)
42 1/2		@SAC	W	17-25	17,286	W1	Augustin (20) Jackson (21)	K. Brown (18)	Augustin (7) Livingston (3)	Johnson (32) Evans/ Landry (19)	Bibby/Pachulia (8) 3 players tied (8)
44 1/2	5 114-107	@PH0	W	19-25	16,986	W2	Jackson (23)	K. Brown/Wallace (10)	Augustin (10)	Nash (27)	Carter/Frye (6)
45 1/2		@GSW	W	20-25	18,407	W3	Jackson (31)	Jackson (7)	Augustin (12)	Curry (27)	Biedrins (12)
46 1/2 47 1/3		@LAC @UTA	L	20-26 20-27	18,332 19,499	L1 .	lackson/Henderson (14) Jackson (24)	K. Brown (12) Jackson/ Augustin (8)	Diaw (5) Augustin (7)	Griffin (24) Jefferson (21)	Griffin (10) Millsap (12)
48 2/	2 97-87	@DET	W	21-27	14,376	W1	Jackson (39)	K. Brown (10)	Diaw (9)	Gordon (20)	Monroe (8)
49 2/		MIA	L	21-28	19,592	L1	Jackson/Wallace (25)	Wallace (10)	Augustin (8)	Wade (22)	Wade (12)
50 2/ 51 2/		DAL BOS	L W	21-29 22-29	17,743 19,081	L2 W1	Augustin (21) Wallace (19)	Wallace (11) Wallace (16)	Jackson (5) Augustin (4)	Nowitzki (25) Allan (25)	Chandler (15) Garnett (14)
52 2/		@IND	Ľ	22-23	10,258	L1	Jackson (27)	Wallace (10)	Wallace (6)	Hibbert (29)	Hibbert (10)
53 2/1		NJ	L	22-31	15,386	L2	Jackson (21)	Wallace (9)	Diaw/Jackson (4)	Lopez (31)	Humphries (14)
54 2/1: 55 2/1:		@ATL I AI	W	23-31 24-31	16,948	W1 W2	Jackson (32)	Wallace (13)	Wallace (7)	Smith (28)	Horford (10)
56 2/1		@CHI	L	24-31	19,488 21.391	W2 11	Wallace (20) Henderson (22)	Wallace (11) Wallace (8)	Augustin (9) Jackson (6)	Bryant (20) Deng (24)	Gasol (10) Boozer (9)
57 2/2	2 114-101	TOR	W	25-32	12,976	W1	Augustin (23)	Mohammed (14)	Diaw (9)	Weems (19)	Bargnani (8)
58 2/2		SAC	W	26-32	15,782	W2	Jackson (30)	K. Brown (13)	Livingston (5)	Dalembert (18)	Thompson (13)
59 2/2 60 3/3		@ORL @DEN	L	26-33 26-34	18,846 14,255	L1 L2	Jackson (35) Carroll (19)	Diaw (9) Diaw (6)	Augustin (4) Livingston (7)	Howard (20) Chandler (16)	Howard (10) Martin/Nene (8)
61 3/		@LAL	Ĺ	26-35	18,997	L3	Augustin (22)	McGuire/Przybilla (8)	Livingston/Augustin(4)	Bryant (27)	Bynum (17)
62 3/		@POR	L	26-36	25,588	L4	Henderson (16)	White (9)	Diaw (5)	Aldridge (26)	Camby (10)
63 3/ 64 3/		LAC CHI	L L	26-37 26-38	16,438 15,286	L5 L6	Henderson (20) Henderson (21)	Diaw (8) K. Brown (11)	Diaw (8) Henderson (8)	Griffin/Williams (17) Korver/Rose (20)	Griffin (15) Noah (13)
65 3/1		POR	W	27-38	18,176	W1	Jackson (29)	Jackson (10)	Augustin (5)	Matthews (20)	Camby (11)
66 3/1	95-90	@TOR	W	28-38	16,557	W2	Augustin (23)	Jackson/K.Brown (5)	Diaw (6)	Bargnani (17)	Evans (17)
67 3/1		@H0U	L	28-39	14,822	L1	Augustin (22)	K. Brown/White (6)	Jackson/Augustin (4)	Martin (21)	Hayes (17)
68 3/1 69 3/1		@OKC @SAS	L	28-40 28-41	18,203 19,075	L2 L3	Jackson (18) Henderson (19)	K. Brown (8) K. Brown (7)	Augustin (8) Livingston (8)	Durant (25) Novak (19)	lbaka (13) Splitter/Blair (6)
70 3/2		@SAS IND	L	28-41	14,703	L3 L4	Henderson (19) Augustin (17)	K. Brown (7) K. Brown (9)	Livingston (8) Diaw (7)	Granger (33)	Splitter/Blair (6) Hibbert (14)
71 3/2	5 83-81	@BOS	W	29-42	18,624	W1	White (17)	McGuire/K. Brown (7)	Augustin (4)	Pierce (18)	Garnett (9)
72 3/2		NY	W	30-42	19,356	W2	Diaw (20)	Diaw (8)	Augustin (9)	Anthony (36)	Williams (9)
73 3/2 74 3/3		MIL	W	31-42 32-42	12,368 12,584	W3 W4	Jackson (18) Diaw (26)	Thomas (6) K. Brown (8)	Diaw/Augustin (8) Augustin (12)	Jennings/Bogut (26) Sessions (24)	Bogut/Jennings (9) Hickson (7)
75 4/	1 77-89	@ORL	L	32-43	18.969	L1	Cunningham (21)	K. Brown (11)	Diaw/Augustin (6)	Howard (26)	Howard (14)
76 4/	91-97	WAS	L	32-44	16,444	L2	Carroll (26)	White (8)	Augustin (7)	Blatche (25)	Blatche (17)
77 4/		@CLE	L	32-45	19,835	L3		Cunningham/Diaw (11)	Augustin (8)	Sessions (18)	Hickson (19)
78 4/ 79 4/		ORL @MIA	L	32-46 32-47	16,234 19,897	L4 L5	Henderson (32) K. Brown (23)	Cunningham (10) K. Brown (13)	Diaw (7) McGuire (4)	Arenas (25) Wade/Bosh (27)	Bass (8) Bosh (10)
80 4/1	101-112	DET	L	32-48	16,234	L6	Henderson (21)	K. Brown (7)	Augustin (14)	Stuckey (24)	Monroe (9)
				00 10	40.050	1411		I/ D (7)	Augustin (11)		0 1 1 (0)
81 4/1 82 4/1		@NJN ATI	W	33-48 34-48	13,853 16,138	W1 W2	Cunningham (21) Henderson (20)	K. Brown (7) K. Brown (8)	Diaw (9)	Lopez (31) Powell (16)	Gadzuric (8) Pachula (10)

FINAL STATISTICS

RECORD (34-48)

Player	G	GS	MIN	FG	FGA	PCT	3FG	FGA	PCT	FT	FTA	PCT	OFF	DEF	TOT	AST	PF	DQ	STL	TO	BLK	PTS	AVG
Jackson	67	67	2405	435	1059	.411	121	359	.337	249	305	.816	53	251	304	241	161	2	80	209	28	1240	18.5
Wallace	48	48	1872	252	582	.433	35	106	.330	210	284	.739	72	322	394	116	120	2	59	100	48	749	15.6
Augustin	82	82	2757	399	958	.416	111	333	.333	269	297	.906	38	187	225	498	152	0	54	155	3	1178	14.4
Diaw	82	82	2778	381	774	.492	78	226	.345	84	123	.683	105	309	414	337	190	1	74	166	46	924	11.3
Thomas	41	2	861	156	331	.471	0	3	.000	107	136	.787	65	159	224	29	113	1	30	65	66	419	10.2
Henderson	68	30	1661	259	570	.454	7	36	.194	128	163	.785	49	158	207	101	118	1	50	64	32	653	9.6
K. Brown	66	50	1714	194	375	.517	0	0	_	136	231	.589	147	303	450	43	174	0	26	69	39	524	7.9
Mohammed	51	30	851	159	317	.502	0	1	.000	52	88	.591	94	158	252	17	121	0	14	51	46	370	7.3
Livingston	73	0	1261	185	397	.466	1	4	.250	108	125	.864	29	120	149	164	109	0	47	88	29	479	6.6
Cunningham (TOT)	78	18	1637	218	472	.462	1	13	.077	45	62	.726	96	181	277	43	177	1	54	51	43	482	6.2
	22	9	529	92	181	.508	1	9	.111	13	17	.765	23	65	88	13	38	0	15	18	11	198	9.0
White (TOT)	47	0	685	111	219	.507	0	2	.000	46	64	.719	43	115	158	19	77	0	12	14	20	268	5.7
White (CHA)	24	0	466	81	154	.526	0	2	.000	41	54	.759	31	75	106	15	46	0	6	7	12	203	8.5
Carroll	54	1	582	89	199	.447	17	46	.370	40	52	.769	12	56	68	23	43	0	17	23	6	235	4.4
D. Brown	41	1	488	62	113	.549	2	6	.333	25	47	.532	32	52	84	29	48	0	16	28	8	151	3.7
McGuire	52	8	760	72	182	.396	0	2	.000	30	39	.769	63	136	199	43	94	0	10	25	33	174	3.3
Temple (TOT)	24	0	230	20	68	.294	10	37	.270	7	17	.412	1	22	23	32	24	0	11	23	6	57	2.4
Temple (CHA)	12	0	126	12	42	.286	7	26	.269	7	11	.636	0	15	15	24	14	0	9	20	4	38	3.2
Najera	31	0	372	26	72	.361	11	34	.324	6	11	.545	14	30	44	20	52	0	11	13	6	69	2.2
Przybilla (TOT)	36	9	520	25	44	.568	0	0		14	27	.519	37	108	145	13	79	1	5	29	15	64	1.8
Przybilla (CHA)	5	0	74	4	10	.400	0	0		1	4	.250	9	15	24	0	16	1	0	7	1	9	1.8
Marks (TOT)	29	0	208	19	44	.432	2		1.000	5	8	.625	16	24	40	4	44	0	3	11	5	45	1.6
Diop	16	0	181	8	24	.333	0	0		4	11	.364	12	28	40	/	26	1	4	11	15	20	1.3
Peterson (TOT)	4	0	23	2	5	.400	0	10	.000	0	0	1 000	0	3	3	1	5	0	0	0	0	4	1.0
Collins	20	0	66	7	25	.280	2	10	.200	1		1.000	0	5	5	8	2	0	2	4	0	17	0.9
BOBCATS Opponents	82 82		9805 9805	2873 2956	6365 6492	.451 .455		1203 1609	.327 .359	1511 1489		.756 .780		2444 2446		1728 1777	1637 1730		524 601	1192 1082			93.3 97.3

	SINGL	E-GAM	E HIGH	S				AVERA	GE PER	GAME	
В	AST	STL	TO	BLK	PTS	MIN	REB	AST	STL	TO	E

PLAYER	MIN	REB	AST	STL	TO	BLK	PTS	MIN	REB	AST	STL	T0	BLK	PTS		FG	FGA	FT	FTA	REB	AST	PTS
Jackson	45	10	10	4	9	3	39	35.9	4.5	3.6	1.19	3.1	0.42	18.5		16	30	15	17	12	15	43
Wallace	45	16	7	3	6	5	29	39.0	8.2	2.4	1.23	2.1	1.00	15.6		17	30	17C	22	20	10	42
Augustin	42	8	14	5	6	1	31	33.6	2.7	6.1	0.66	1.9	0.04	14.4	1	1C	22C	13	13	8C	14C	31C
Diaw	44	16	11	4	6	3	26	33.9	5.0	4.1	0.90	2.0	0.56	11.3		15	24	10	10	16C	16	31
Thomas	36	13	3	2	7	5	26	21.0	5.5	0.7	0.73	1.6	1.61	10.2	1	1C	20C	14	14	16	5	27
Henderson	45	9	8	4	4	3	32	24.4	3.0	1.5	0.74	0.9	0.47	9.6	1	2C	22C	10C	12C	9C	8C	32C
K. Brown	45	18	3	2	4	3	23	26.0	6.8	0.7	0.39	1.0	0.59	7.9		12	16	9	12	19	7	30
Mohammed	36	20	2	2	5	5	22	16.7	4.9	0.3	0.27	1.0	0.90	7.3		14	21	10	11	20T	4	30
Livingston	30	7	8	3	4	3	22	17.3	2.0	2.2	0.64	1.2	0.40	6.6		10	17	8	9	9	14	25
Cunningham (TOT)	45	13	3	3	4	4	21	21.0	3.6	0.6	0.69	0.7	0.55	6.2	1	0C	20C	5C	6C	13C	3C	21C
Cunningham (CHA) 45	11	3	3	3	2	21	24.0	4.0	0.6	0.68	8.0	0.50	9.0								
White (TOT)	28	9	2	2	1	2	17	14.6	3.4	0.4	0.26	0.3	0.43	5.7		7T	12	4C	6C	11	2T	17C
White (CHA)	28	9	2	2	1	2	17	19.4	4.4	0.6	0.25	0.3	0.50	8.5								
Carroll	27	5	5	2	3	2	26	10.8	1.3	0.4	0.31	0.4	0.11	4.4	1	1T	19	11	12	11	5T	27
D. Brown	33	7	4	2	3	2	12	11.9	2.0	0.7	0.39	0.7	0.20	3.7		6C	11	8	8	7T	4C	18
McGuire	40	17	4	1	2	3	13	14.6	3.8	0.8	0.19	0.5	0.63	3.3		6	13C	6	7	17C	9	16
Temple (TOT)	26	3	6	3	3	1	17	9.6	1.0	1.3	0.46	1.0	0.25	2.4		6	13	6C	9C	4	6C	17C
Temple (CHA)		3	6	3	3	1	17	10.5	1.3	2.0	0.75	1.7	0.33	3.2								
Najera	29	5	3	2	2	2	11	12.0	1.4	0.6	0.35	0.4	0.19	2.2		8	13	7	9	15	7	19
Przybilla (TOT		11	3	1	3	3	6	14.4	4.0	0.4	0.14	8.0	0.42	1.8		8	16	6	10	26	4	19
Przybilla (CH/	A) 17	8	0	0	3	1	5	14.8	4.8	0.0	0.00	1.4	0.20	1.8								
Marks (TOT)	24	5	1	1	2	2	6	7.2	1.4	0.1	0.10	0.4	0.17	1.6		8	12	6	9	13	2	18
Diop	23	7	2	1	2	3	4	11.3	2.5	0.4	0.25	0.7	0.94	1.3		5	9	6	8	16	4	10
Peterson (TO)		3	1	0	0	0	2	5.8	0.8	0.3	0.00	0.0	0.00	1.0		13	27	10	12	14	8	38
Collins	14	2	2	2	1	0	5	3.3	0.3	0.4	0.10	0.2	0.00	0.9		2C	6C	1C	1C	2C	2C	5C
BOBCATS	265	62	37	13	29	13	123	241.5	40.1	21.1	6.39	14.5	5.28	93.3		51	112	43	52	64	39	133
OPPONENTS	265	56	34	15	21	14	120	241.5	39.6	21.7	7.33	13.2	6.05	97.3		50	100	38	50	63	40	136

CAREER HIGHS (C=SET, T=TIED THIS SEASON)

REGULAR SEASON MISC. STATS

1	PTS/REB	PTS/AST	PTS/BLK	REB/AST	TOTAL	Stephen Jackson		
Kwame Brown	8	0	0	0	8	D.J. Augustin		
D.J. Augustin	0	7	0	0	7	Boris Diaw		
Boris Diaw	4	2	1	0	7	Gerald Henderson		
Stephen Jackson	3	1	1	0	5	Tyrus Thomas		
Tyrus Thomas	4	0	0	0	4	Dante Cunningham		
Dante Cunningham	2	0	0	0	2	Kwame Brown		
Dominic McGuire	1	0	0	0	1	Matt Carroll		
#Gerald Wallace	14	0	0	0	14	Shaun Livingston		
#Nazr Mohammed	2	0	0	0	2	#Gerald Wallace		
CHARLOTTE TOTALS	38	10	2	0	50	#Nazr Mohammed		
OPPONENTS	50	18	1	0	68	CHARLOTTE TOTALS		
OI I ONENIO	00	10		Ü	00	OPPONENTS		
TRIPLE-DOUBL	ES					30-PLUS POINTS G	AMES	
Boris Diaw					1		AIVIES	
Stephen Jackson					1	Stephen Jackson		
BOBCATS TOTAL					2 2	D.J. Augustin		
OPPONENTS TOTAL					2	Gerald Henderson		
DOLIDI E ELOLIE	F 000F	NNO FEE	ODTO			CHARLOTTE TOTALS OPPONENTS		
DOUBLE-FIGUR D.J. Augustin	E SCUR	(ING EFF	JK15		59	0.10.11.0		
Stephen Jackson					59	20-PLUS REBOUND	OS GAMES	
Boris Diaw					51	Nazr Mohammed		
Gerald Henderson					31	CHARLOTTE TOTALS		
Kwame Brown					23	OPPONENTS		
Tyrus Thomas					18			
Shaun Livingston					16	20-PLUS POINTS/1	0-PLUS REBOUN	DS GAMES
Dante Cunningham					11	Chamban Jackson		
DJ White					9	Stephen Jackson Tyrus Thomas		
Matt Carroll					6	Boris Diaw		
Dominic McGuire					4	Kwame Brown		
Eduardo Najera					1	#Gerald Wallace		
Garrett Temple					1			
#Gerald Wallace					36	#Nazr Mohammed CHARLOTTE TOTALS		
#Nazr Mohammed					16	OPPONENTS		
#Derrick Brown					2	UPPUNENIS		
CHARLOTTE TOTALS					343	20-PLUS POINTS/1	0-PLUS ASSISTS	GAMES
OPPONENTS					371	D.J. Augustin		
DOUBLE-FIGUR	E REPO	TINDING	FFFORTS			Boris Diaw		
	LIVEDU	שאוועאוטע	LITURIS	,		Stephen Jackson		
Kwame Brown					13	BOBCATS TOTAL		
Boris Diaw					5	OPPONENTS TOTAL		
Tyrus Thomas					5	011 01121110 101112		
Stephen Jackson					3	LONGEST CONSESS	ITIVE ET MANDE O	TDEAKS
Dante Cunningham					2	LONGEST-CONSECU	JIIVE FI MADE S	IKEAKS
Dominic McGuire					2		FTM	DAT
#Gerald Wallace					15	D.J. Augustin	25-25	Nov. 23- Dec.
#Nazr Mohammed					3	D.J. Augustin	22-22	Oct. 27- Nov.
CHARLOTTE TOTALS					48	D.J. Augustin	22-22	Jan. 12- Jan.
OPPONENTS					67	D.J. Augustin	19-19	Dec. 14- Jan
						Stephen Jackson	17-17	Dec. 3- Dec.
DOUBLE-FIGUR	E ASSIS	STS EFFO	RTS			Stephen Jackson	17-17	Jan. 28– Feb
) I Augustin					10	D.J. Augustin	17-17	March 25– Apr
O.J. Augustin					10	Stephen Jackson	15-15	Feb. 4– Fel
Boris Diaw					2	Stephen Jackson	12-12	Nov. 3— Nov.
Stephen Jackson					1	D.J. Augustin	12-12	Jan. 20 – Jan.
CHARLOTTE TOTALS OPPONENTS					13	5.5. Augustiii	12 12	Juli. 20 – Juli.
					20			

NBA

BOBCATS RECORD WHEN...

	Home	Road	Overall		Home	Road	Overall
Lead at end of the 1st quarter	13-10	8-2	21-12	Make more turnovers than opponent	10-11	6-17	16-28
Trail at end of the 1st quarter	7-10	4-25	11-35	Make fewer turnovers than opponent	11-7	4-9	15-16
Tied at end of the 1st quarter	1-0	1-1	2-1	Make equal turnovers as opponent	0-2	3-2	3-4
Lead at the end of 2nd quarter	15-6	7-0	22-6	Bobcats score less than 80 points	0-1	0-6	0-7
Trail at the end of 2nd quarter	4-14	5-27	9-41	Bobcats score 80-89 points	1-9	4-11	5-20
Tied at the end of 2nd quarter	2-0	1-1	3-1	Bobcats score 90-99 points	9-7	4-7	13-14
				Bobcats score 100-109 points	6-3	3-4	9-7
Lead at the end of 3rd quarter	14-4	7-0	21-4	Bobcats score 110-119 points	4-0	1-0	5-0
Trail at the end of 3rd quarter	4-16	6-27	10-43	Bobcats score 120 points or more	1-0	1-0	2-0
Tied at the end of 3rd quarter	3-0	0-1	3-1				
				Opponent scores less than 80 points	0-0	0-0	0-0
Shoot higher FG% than opponent	18-3	12-6	30-9	Opponent scores 80-89 points	8-1	7-3	15-4
Shoot lower FG% than opponent	3-16	1-22	4-38	Opponent scores 90-99 points	8-11	2-11	10-22
Shoot equal FG% than opponent	0-1	0-0	0-1	Opponent scores 100-109 points	4-5	3-10	9-15
				Opponent scores 110-119 points	1-3	1-3	2-6
Shoot 50% FG or higher	9-1	5-2	14-3	Opponent scores 120 points or more	0-0	0-1	0-1
Shoot lower than 50% FG	12-19	8-26	20-45				
				7 players score in double figures	1-0	0-0	1-0
Make more 3-PT FG than opponent	10-4	4-7	14-11	6 players score in double figures	2-1	2-2	4-3
Make fewer 3-PT FG than opponent	10-14	6-21	16-35	5 players score in double figures	9-8	3-3	12-11
Make equal 3-PT as opponent	1-2	3-0	4-2	4 or less score in double figures	9-11	8-23	17-34
Attempt more FT than opponent	13-10	8-11	21-21	Outscore opponents bench	11-9	6-12	17-21
Attempt fewer FT than opponent	7-10	5-16	12-26	Outscored by opponents bench	10-10	7-15	17-25
Attempt equal FT as opponent	1-0	0-1	1-1	Score equal to opponents bench	0-1	0-1	0-2
Outrebound their opponent	11-6	7-12	18-18	First game of back-to-back	4-4	4-10	8-14
Outrebounded by their opponent	6-14	5-15	11-29	Second game of back-to-back	2-8	4-8	6-16
Equal rebounds as opponent	4-0	1-1	5-1				

BOBCATS STARTING LINEUPS

STARTING FIVE	RECORD	LAST TIME
Cunningham, Diaw, K. Brown, Henderson, Augustin	2-7	Apr. 13
Jackson, Diaw, K. Brown, Henderson, Augustin	7-7	Mar. 30
Jackson, Diaw, Thomas, Henderson, Augustin	1-0	Mar. 28
McGuire, Diaw, K. Brown, Henderson, Augustin	1-3	Mar. 25
Wallace, Diaw, K. Brown, Jackson, Augustin	11-10	Feb. 22
Wallace, Diaw, Mohammed, Jackson, Augustin	10-15	Feb. 9
D. Brown, Diaw, K. Brown, Henderson, Augustin	1-0	Jan. 5
Jackson, Diaw, Mohammed, Henderson, Augustin	1-0	Dec. 27
Jackson, Diaw, K. Brown, Carroll, Augustin	0-1	Dec. 21
McGuire, Diaw, Mohammed, Jackson, Augustin	0-3	Dec. 20
Wallace, Diaw, Mohammed, McGuire, Augustin	0-1	Dec. 1
Wallace, Diaw, Thomas, Jackson, Augustin	0-1	Nov. 24

TEAM LEADERSHIP

PLAYER	POINTS	REBOUNDS	ASSISTS	STEALS	BLOCKS
Augustin	16	1	50	8	2
*D. Brown	1	3	4		
K. Brown	1	25	8	14	
Carroll	2	6	1		
*Collins	1				
Cunningham	2	2	3	5	
Diaw	7	12	20	15	12
Diop		4			
Henderson	9	1	17	11	
Jackson	30	8	10	20	9
Livingston	6	13	9		
McGuire	7	1	1	13	
*Mohammed	2	4	2	12	
Najera	3	1			
Przybilla	1	1			
Temple	5	3			
Thomas	4	8	9	24	
*Wallace	13	23	2	16	15
White	1	3	1	6	
*1. 1. 1. 21. 21. 21.	-	<u> </u>	-		

^{*}denotes player no longer with Bobcats

GAMES MISSED DUE TO INJURY / ILLNESS / SUSPENSION — TOTAL: 119

Player	Injury	Record	Games
Kwame Brown	Left Ankle Sprain	3-7	10/27, 10/29, 10/30, 11/3, 11/5, 11/6, 11/8, 11/10, 11/12, 11/13
DeSagana Diop	Ruptured Right Achilles Tendon	23-28	1/3, 1/5, 1/8, 1/10, 1/12, 1/14, 1/15, 1/17, 1/18, 1/20, 1/22, 1/25, 1/26,
			1/28, 1/29, 1/31, 2/2, 2/4, 2/5, 2/7, 2/9, 2/11, 2/12, 2/14, 2/15, 2/22,
			2/25, 2/27, 3/2, 3/4, 3/5, 3/7, 3/9, 3/11, 3/13, 3/16, 3/18, 3/19, 3/23,
			3/25, 3/26, 3/28, 3/30, 4/1, 4/3, 4/5, 4/6, 4/8, 4/10, 4/11, 4/13
Gerald Henderson	Left Knee Inflammation	5-9	11/13, 11/15, 11/19, 11/20, 11/23, 11/24, 11/26, 11/27, 12/1, 12/3,
			12/4, 12/7, 12/10, 12/11
Stephen Jackson	NBA Suspension	0-1	12/1
	Hyperextended Left Knee	1-0	1/5
	Left Hamstring Strain	3-10	3/5, 3/7, 3/9, 3/19, 3/25, 4/1, 4/3, 4/5, 4/6, 4/8, 4/10, 4/11, 4/13
Shaun Livingston	Bruised Tailbone	3-6	3/30, 4/1, 4/3, 4/5, 4/6, 4/8, 4/10, 4/11, 4/13
Dominic McGuire	Stress Fracture, Left Shin	4-8	10/27, 10/29, 10/30, 11/3, 11/5, 11/6, 11/8, 11/10, 11/12, 11/13, 11/15, 11/19
Nazr Mohammed	Bone Bruise, Right Knee	4-1	1/3, 1/5, 1/8, 1/10, 1/12
Eduardo Najera	Left Elbow Strain	2-1	12/3, 12/4, 12/7
	Flu-Like Symptoms	0-1	2/4
	Groin Strain	0-1	2/15
	Right Shoulder Contusion	1-0	3/26
	Lower Back Spasms	2-5	4/3, 4/5, 4/6, 4/8, 4/10, 4/11, 4/13
Joel Przybilla	Right Knee Soreness	8-11	3/9, 3/11, 3/13, 3/16, 3/18, 3/19, 3/23, 3/25, 3/26, 3/28, 3/30, 4/1, 4/3,
			4/5, 4/6, 4/8, 4/10, 4/11, 4/13
Garrett Temple	Left Ankle Sprain	0-2	3/19, 3/23
Tyrus Thomas	Left Quad Strain	0-2	12/10, 12/11
	Right Wrist Sprain	1-1	12/29, 12/31
	NBA Suspension	0-1	1/17
	Torn Meniscus, Left Knee	10-14	1/20, 1/22, 1/25, 1/26, 1/28, 1/29, 1/31, 2/2, 2/4, 2/5, 2/7, 2/9, 2/11, 2/12, 2/14,
			2/15, 2/22, 2/25, 2/27, 3/2, 3/4, 3/5, 3/7, 3/9
	Bruised Ribs	2-0	3/23, 3/26
	Left Knee Soreness	3-6	3/30, 4/1, 4/3, 4/5, 4/6, 4/8, 4/10, 4/11, 4/13
Gerald Wallace	Left Ankle Sprain	4-5	12/15, 12/17, 12/20, 12/21, 12/27, 1/3, 1/5, 1/8, 1/10

INACTIVE (without injury): Derrick Brown (6), Kwame Brown (6), Matt Carroll (1) Sherron Collins (17), Dante Cunningham (1), DeSagana Diop (10), Sean Marks (3), Dominic McGuire (4), Eduardo Najera (28), Morris Peterson (2), Joel Przybilla (1), Garrett Temple (2), Tyrus Thomas (1)

BOBCATS HIGHS & LOWS

	HIGHS	LOWS		
TOTAL PTS	123	(vs. Phoenix, Nov. 20)	62	(vs. Boston, Dec. 11)
PTS, 1ST QTR	40	(vs. Detroit, Apr. 10)	13	(at San Antonio, Mar. 19)
PTS, 2ND QTR	38	(vs. Minnesota, Nov. 15)	12	(at Atlanta, Feb. 12)
PTS, 3RD QTR	34	(vs. Phoenix, Nov. 20)	11	(at Washington, Dec. 20)
PTS, 4TH QTR	34	(vs. PHX/at MIA, Nov. 20, Apr. 8)	11	(at New Orleans, Dec. 1)
PTS, 1ST HALF	64	(vs. New York, Mar. 26)	32	(vs. Boston, Dec. 11)
PTS, 2ND HALF	68	(vs. Phoenix, Nov. 20)	30	(vs. BOS/at WAS, Dec. 11/Dec. 20)
PTS, OVERTIME	20	(at Golden State, Jan. 28)	6	(at PHI/vs. ORL, Jan. 17/Apr. 6)
FGM	50	(vs. Phoenix, Nov. 20)	24	(vs. Boston, Dec. 11)
FGA	98*	(at Minnesota, Jan. 5)	62	(at Washington, Dec. 20)
FG%	.575	(vs. Phoenix, Nov. 20)	.338	(vs. Boston, Dec. 11)
3-PT FGM	10	(vs. DET/at GSW*, Dec. 27/Jan. 28)	0	(at Chicago, Jan. 18)
3-PT FGA	30*	(at Philadelphia, Jan. 17)	6	(vs. TOR/at SAS, Dec. 14/Mar. 19)
FTM	35	(vs. IND/at MIL, Oct. 29/Nov. 27)	7	(at DET/vs. CHI, Nov. 5/Mar. 9)
FTA	45	(vs. Indiana, Oct. 29)	9	(at L.A. Lakers, Mar. 4)
FT%	1.000	(at L.A. Lakers, Mar. 4)	.450	(vs. Detroit, Apr. 10)
OFF REBS	18	(Four Times, MR: at Philadelphia*, Jan. 17)	2	(at Miami, Nov. 19)
DEF REBS	45*	(vs. New Jersey, Dec. 3)	21	(vs. DET/at NJN, Apr. 10/Apr. 11)
TOTAL REBS	62*	(vs. New Jersey, Dec. 3)	28	(at MIL/at DEN/vs. IND, Oct. 30/Mar. 2/Mar. 23)
ASSISTS	37	(vs. Phoenix, Nov. 20)	12	(at SAC/at UTA/at POR, Jan. 25/Jan. 31/Mar. 5)
STEALS	13	(at NYK/at GSW*, Nov. 23/Jan. 28)	2	(Five Times, MR: vs. Milwaukee, Mar. 28)
TURNOVERS	29	(at Washington, Dec. 20)	6	(vs. New York, Mar. 26)
BLOCKED SHOTS	13	(at TOR/vs. TOR/vs. DET, Nov. 10/Dec. 14/Dec. 27)	1	(Four Times, MR: at Denver, Mar. 2)
POINTS IN THE PAINT	64	(vs. PHX/at NYK, Nov. 20/Nov. 23)	26	(at Utah, Jan. 31)
SECOND CHANCE POINTS	24	(at Golden State, Jan. 28)	0	(at Miami, Nov. 19)
FAST BREAK POINTS	26	(vs. Toronto, Feb. 22)	2	(at DEN/at POR/at OKC, Mar. 2/Mar. 5/Mar. 18)

OPPONENTS HIGHS & LOWS

	HIGHS	LOWS		
TOTAL PTS	120	(at Denver, Mar. 2)	81	(at Boston, Mar. 25)
PTS, 1ST QTR	34	(at Cleveland, Apr. 5)	13	(vs. Utah, Nov. 13)
PTS, 2ND QTR	35	(at Memphis, Dec. 15)	14	(vs. DET/vs. SAC, Dec. 27/Feb. 25)
PTS, 3RD QTR	34	(vs. Detroit, Apr. 10)	16	(vs. HOU/vs. NJN, Nov. 26/Dec. 3)
PTS, 4TH QTR	33	(vs. Utah, Nov. 13)	14	(at ATL/vs. MIL, Feb. 12/Mar. 28)
PTS, 1ST HALF	62	(at Denver, Mar. 2)	31	(vs. Memphis, Jan. 10)
PTS, 2ND HALF	63	(vs. Utah, Nov. 13)	34	(at Atlanta, Feb. 12)
POINTS, OVERTIME	15	(vs. Orlando, Apr. 6)	5	(vs. New Jersey, Dec. 3)
FGM	45	(at DEN/vs. DET, Mar. 2/Apr. 10)	29	(vs. NJN*/at BOS, Dec. 3/Mar. 25)
FGA	93	(vs. MIN/at PHI*, Nov. 15/Jan. 17)	69	(at BOS/vs. CLE/at MIA, Jan. 14/Mar. 30/Apr. 8)
FG%	.608	(at Denver, Mar. 2)	.319*	(vs. New Jersey, Dec. 3)
3-PT FGM	17	(at San Antonio, Mar. 19)	1	(at SAC/vs. ATL, Jan. 25/Apr. 13)
3-PT FGA	35*	(vs. Orlando, Apr. 6)	8	(at UTA/vs. ATL, Jan. 31/Apr. 13)
FTM	32	(vs. Phoenix, Nov. 20)	8	(at Washington, Nov. 12)
FTA	39	(vs. Phoenix, Nov. 20)	10	(at WAS/at PHO, Nov. 12/Jan. 26)
FT%	.963	(at Detroit, Nov. 5)	.524	(vs. Toronto, Dec. 14)
OFF REBS	20	(vs. Toronto, Dec. 14)	3	(at Boston, Jan. 14)
DEF REBS	45*	(at Philadelphia, Jan. 17)	17	(at Washington, Nov. 12)
TOTAL REBS	56*	(at Philadelphia, Jan. 17)	29	(at BOS/at NJN, Jan. 14/Apr. 11)
ASSISTS	32	(vs. Detroit, Apr. 10)	14	(at DET/at MIA/vs. MEM, Nov. 5/Nov. 19/Jan. 10)
STEALS	15	(vs. Boston, Dec. 11)	3	(Nine Times, MR: vs. Atlanta, Apr. 13)
TURNOVERS	21	(at Toronto, Mar. 13)	5	(vs. New Jersey, Feb. 11)
BLOCKED SHOTS	14	(vs. Dallas, Feb. 5)	1	(at ATL/at TOR, Feb. 12/Mar. 13)
POINTS IN THE PAINT	62	(at MEM/at MIA, Dec. 15/Apr. 8)	24	(vs. New Orleans, Jan. 15)
SECOND CHANCE POINTS	23	(vs. SAS/vs. MEM, Nov. 8/Jan. 10)	2	(at ORL/vs. CLE, Feb. 27/Mar. 30)
FAST BREAK POINTS	36	(at Toronto, Nov. 10)	2	(at Orlando, April 1)

INDIVIDUAL GAME HIGHS

BOBCATS		
POINTS	39	Stephen Jackson (at Detroit, Feb. 2)
MINS	45:22	Kwame Brown (vs. Sacramento, Feb. 25)
FGM	14	Stephen Jackson (at Detroit, Feb. 2)
FGA	26	Stephen Jackson (at Detroit, Feb. 2)
3-PT FGM	5	Five Times, MR: D.J. Augustin
		(vs. Cleveland, Dec. 29)
3-PT FGA	13	Stephen Jackson (vs. Utah, Nov. 13)
FTM	17	Gerald Wallace (vs. Minnesota, Nov. 15)
FTA	19	Gerald Wallace (vs. Minnesota, Nov. 15)
OFF REBS	8	Nazr Mohammed (vs. Utah, Nov. 13)
DEF REBS	14	Kwame Brown (at Sacramento, Jan. 25)
	14	Gerald Wallace (vs. Orlando, Nov. 6)
TOTAL REBS	20	Nazr Mohammed (vs. Utah, Nov. 13)
ASSISTS	14	D.J. Augustin (vs. Detroit, Apr. 10)
STEALS	5	D.J. Augustin (at Cleveland, Apr. 5)
BLOCKS	5	Four Times, MR: Tyrus Thomas
		(vs. Detroit, Dec. 27)
TURNOVERS	9	Stephen Jackson (vs. Detroit, Dec. 27)

OPPONENTS		
POINTS	38	LeBron James (vs. Miami, Jan. 3)
MINS	48:02	Monta Ellis (at Golden State, Jan. 28)
FGM	15	LeBron James (vs. Miami, Jan. 3)
FGA	28	Derrick Rose (at Chicago, Jan. 18))
3-PT FGM	7	Jodie Meeks (at Philadelphia, Dec. 4)
3-PT FGA	13	Brandon Jennings (at Milwaukee, Nov. 27)
FTM	15	Dwyane Wade (at Miami, Apr. 8)
FTA	16	Dwyane Wade (at Miami, Apr. 8)
	16	Kevin Durant (vs. Oklahoma City, Dec. 21)
OFF REBS	8	Reggie Evans (at Toronto, Mar. 13)
	8	Tyson Chandler (vs. Dallas, Feb. 5)
DEF REBS	16	J.J. Hickson (at Cleveland, Apr. 6)
TOTAL REBS	19	J.J. Hickson (at Cleveland, Apr. 6)
ASSISTS	18	Jason Kidd (at Dallas, Oct. 27)
STEALS	6	Trevor Ariza (vs. New Orleans, Jan. 15)
BLOCKS	6	Four Times, MR: D. Howard (vs. ORL, Apr. 6)
TURNOVERS	7	Four Times, MR: Cousins (vs. SAC, Feb. 25)

^{*}Denotes Number of Overtime Periods

INDIVIDUAL HIGH GAMES

Player	Minutes	Field Goals	Free Throws	Offensive	Rebounds Defensive	Total	Assists	Steals	Turnovers	Blocks	Points
D.J. AUGUSTIN	42 (4) APR. 5 at Clev.	11C JAN. 20 vs Phil.	9 JAN. 28 at G.S.		7C JAN. 31 at Utah	8C(2) JAN. 31 at Utah	14C APR. 10 vs Det.	5C APR. 5 at Clev.	6 MAR. 5 at Port.	1T(3)	31C JAN. 20 vs Phil.
DERRICK BROWN	33C DEC. 21 vs OKC.	6C NOV. 23 at N.Y.	4 OCT. 29 vs Ind.	4 DEC. 21 vs OKC.	5C NOV. 5 at Det.	7T NOV. 5 at Det.	4C(2) NOV. 20 vs Phoe.	2 (5) DEC. 27 vs Det.	3 DEC. 20 at Wash.	2T(2) NOV. 5 at Det.	12 NOV. 23 at N.Y.
KWAME BROWN	45 FEB. 25 vs Sac.	10 APR. 8 at Miami	8 DEC. 20 at Wash.	6 (2) FEB. 25 vs Sac.	14 JAN. 25 at Sac.	18 JAN. 25 at Sac.	3 (3) APR. 6 vs Orl.	2 (4) APR. 8 at Miami	4 DEC. 15 at Mem.		23 APR. 8 at Miami
MATT CARROLL	MAR. 2	11T APR. 3 vs Wash.	5 (2) APR. 5 at Clev.	DEC. 27 vs Det.	4 (2) MAR. 19 at S.A.	5 DEC. 27 vs Det.	5T NOV. 20 vs Phoe.		APR. 10		26 APR. 3 vs Wash.
SHERRON COLLINS at Det.	14C DEC. 21 at Phil.	2C(2) FEB. 2 at Det.	1C DEC. 4 at Det.	OC FEB. 2 vs Wash.	2C FEB. 2 vs OKC.	2C JAN. 8 vs LA-L	2C(2) DEC. 21	2C FEB. 14 vs OKC.	1C(4) DEC. 21	0C	5C vs OKC.
DANTE CUNNINGHAM PorCha.	45C APR. 6 vs Orl.	10C(2) APR. 11 at N.J.	5C NOV. 7 at LA-L	8C FEB. 14 at Minn.	8T APR. 5 at Clev.	13C FEB. 14 at Minn.	3C(2) APR. 11 at N.J.	3 (4) MAR. 13 at Tor.	4C FEB. 2 at Den.	4C JAN. 24 vs Sac.	21C(2) APR. 11 at N.J.
DANTE CUNNINGHAM Cha.	45C APR. 6 vs Orl.	10C(2) APR. 11 at N.J.	3 MAR. 19 at S.A.	3 (4) APR. 6 vs Orl.	8T APR. 5 at Clev.	APR. 5 at Clev.	3C(2) APR. 11 at N.J.	3 MAR. 13 at Tor.	3 APR. 3 vs Wash.	2 MAR. 25 at Bos.	21C(2) APR. 11 at N.J.
BORIS DIAW	44 DEC. 3 vs N.J.	11 (2) MAR. 30 vs Clev.	5 (2) MAR. 26 vs N.Y.	DEC. 10 at Ind.	12C DEC. 3 vs N.J.	16C DEC. 3 vs N.J.	11 (2) MAR. 30 vs Clev.	4T(2) FEB. 22 vs Tor.	6 (2) NOV. 27 at Milw.	3 (2) APR. 13 vs Atl.	26 (2) MAR. 30 vs Clev.
DESAGANA DIOP	23 DEC. 27 vs Det.	2 (2) DEC. 27 vs Det.	2 DEC. 15 at Mem.	3 OCT. 29 vs Ind.	4 (2) DEC. 29 vs Clev.	7 OCT. 29 vs Ind.	2 NOV. 6 vs Orl.	1 (4) DEC. 29 vs Clev.	2 (4) DEC. 20 at Wash.	3 DEC. 27 vs Det.	4 (2) DEC. 27 vs Det.
GERALD HENDERSON	45C APR. 6 vs Orl.	12C APR. 6 vs Orl.	10C FEB. 15 at Chi.	vs Ind. 5C JAN. 28 at G.S.				4C(3) APR. 13 vs Atl.	4C DEC. 20 at Wash.	3C(3) MAR. 26 vs N.Y.	32C APR. 6 vs Orl.
STEPHEN JACKSON vs Miami	45 (2) FEB. 4 at Det.	14 FEB. 2 vs Clev.	13 DEC. 29 vs Port.	4 (2) MAR. 11 vs Det.	9 (3) DEC. 27 vs Port.	10 (3) MAR. 11 vs Phoe.	10 NOV. 20 vs Mem.	4 (3) JAN. 10 vs Det.	9C DEC. 27 vs N.J.	3 FEB. 11 at Det.	39 FEB. 2
SHAUN LIVINGSTON	30 (2) MAR. 2 at Den.	8 FEB. 12 at Atl.	6 (2) FEB. 12 at Atl.	JAN. 17 at Phil.	7T DEC. 27 vs Det.	7 (2) JAN. 17 at Phil.	8 MAR. 19 at S.A.	3 (2) MAR. 19 at S.A.	4 (2) MAR. 5 at Port.	MAR. 9 vs Chi.	22 FEB. 12 at Atl.

"C" indicates a new career-high, "T" a tied career-high.

Numbers in parentheses indicate the number of games in which a player or team has reached a given total (if more than one).

INDIVIDUAL HIGH GAMES continued

Player	Minutes	Field Goals	Free Throws	Offensive	Rebounds Defensive	Total	Assists	Steals	Turnovers	Blocks	Points
SEAN MARKS PorCha.	24 DEC. 20 vs Milw.	3 (2) DEC. 18 vs G.S.	2 (2) DEC. 20 vs Milw.	4 (2) DEC. 20 vs Milw.	NOV. 13 at N.O.	5 (2) DEC. 20 vs Milw.	1 (4) DEC. 28 at Den.	1 (3) FEB. 4 at Ind.	2 (3) DEC. 28 at Den.	DEC. 20 vs Milw.	6 (3) DEC. 20 vs Milw.
DOMINIC MCGUIRE Cha.	40 DEC. 17 at Atl.	5 (2) JAN. 5 at Minn.	4 APR. 13 vs Atl.	7T DEC. 17 at Atl.	11C NOV. 27 at Milw.	17C DEC. 17 at Atl.	4 APR. 8 at Miami	1 (10) MAR. 25 at Bos.	2 (4) MAR. 5 at Port.	3 (2) APR. 3 vs Wash.	13 NOV. 27 at Milw.
NAZR MOHAMMED	36 NOV. 13 vs Utah	10 NOV. 13 vs Utah	4 OCT. 27 at Dall.	8 NOV. 13 vs Utah	12 NOV. 13 vs Utah	20T NOV. 13 vs Utah	2 (3) FEB. 14 vs LA-L	2 (2) FEB. 9 at Ind.	5 NOV. 12 at Wash.	5 DEC. 10 at Ind.	22 NOV. 13 vs Utah
EDUARDO NAJERA	29 FEB. 12 at Atl.	4 JAN. 5 at Minn.	2 JAN. 25 at Sac.	3 MAR. 2 at Den.	4 FEB. 9 at Ind.	5 JAN. 25 at Sac.	3 (3) FEB. 25 vs Sac.	2 FEB. 14 vs LA-L	2 (2) JAN. 31 at Utah	2 MAR. 9 vs Chi.	11 JAN. 5 at Minn
MORRIS PETERSON OKCCha.	9 DEC. 3 at Tor.	1 (2) DEC. 12 vs Clev.	0	0	3 DEC. 3 at Tor.	3 DEC. 3 at Tor.	DEC. 3 at Tor.	0	0	0	2 (2) DEC. 12 vs Clev.
JOEL PRZYBILLA PorCha.	29 JAN. 19 at Sac.	3 (2) JAN. 22 vs Ind.	2 (4) FEB. 23 vs LA-L	5 MAR. 4 at LA-L	9 JAN. 19 at Sac.	11 JAN. 19 at Sac.	JAN. 19 at Sac.	1 (5) FEB. 13 at Det.	3 MAR. 5 at Port.	3 FEB. 13 at Det.	6 (2) JAN. 22 vs Ind.
JOEL PRZYBILLA Cha.	17 MAR. 5 at Port.	2 (2) MAR. 5 at Port.	1 MAR. 5 at Port.	5 MAR. 4 at LA-L	4 (2) MAR. 2 at Den.	8 MAR. 4 at LA-L	0 MAR. 5 at Port.	0 MAR. 5 at Port.	3 MAR. 5 at Port.	1	5
GARRETT TEMPLE S.AMilCha.	26 JAN. 29 vs N.J.	4 APR. 8 at Miami	6C APR. 8 at Miami	NOV. 1 at LA-C	3T(3) APR. 6 vs Orl.	3 (3) APR. 6 vs Orl.	6C APR. 3 vs Wash.	3C APR. 3 vs Wash.	3 (3) APR. 10 vs Det.	1 (6) APR. 11 at N.J.	17C APR. 8 at Miam
GARRETT TEMPLE Cha.	19 APR. 8 at Miami	4 APR. 8 at Miami	6C APR. 8 at Miami	0	3T(2) APR. 6 vs Orl.	3 (2) APR. 6 vs Orl.	6C APR. 3 vs Wash.	3C APR. 3 vs Wash.	3 (3) APR. 10 vs Det.	1 (4) APR. 11 at N.J.	17C APR. 8 at Miam
TYRUS THOMAS	36 JAN. 5 at Minn.	11C NOV. 24 vs N.Y.	9 OCT. 29 vs Ind.	7C NOV. 24 vs N.Y.	9 (2) JAN. 12 vs Chi.	13 JAN. 12 vs Chi.	3 (3) MAR. 19 at S.A.	2 (7) JAN. 18 at Chi.	7T NOV. 15 vs Minn.	5 (2) DEC. 27 vs Det.	26 NOV. 24 vs N.Y.
GERALD WALLACE	45 DEC. 14 vs Tor.	10 DEC. 10 at Ind.	17C NOV. 15 vs Minn.	NOV. 12 at Wash.	14 NOV. 6 vs Orl.	16 (2) FEB. 7 vs Bos.	7 FEB. 12 at Atl.	3 (5) FEB. 15 at Chi.	6 OCT. 30 at Milw.	5 DEC. 3 vs N.J.	29 OCT. 29 vs Ind.
D.J. WHITE OKCCha.	28C MAR. 11 vs Port.	7T MAR. 25 at Bos.	4C(3) APR. 5 at Clev.	5C MAR. 11 vs Port.	6 (3) APR. 8 at Miami	9 (2) MAR. 11 vs Port.	2T(3) APR. 5 at Clev.	2T(2) MAR. 11 vs Port.	1T(14) APR. 13 vs Atl.	2 (5) MAR. 11 vs Port.	17C MAR. 25 at Bos.
D.J. WHITE Cha.	28C MAR. 11 vs Port.	7T MAR. 25 at Bos.	4C(3) APR. 5 at Clev.	5C MAR. 11 vs Port.	6 (3) APR. 8 at Miami	9 (2) MAR. 11 vs Port.	2T(2) APR. 5 at Clev.	2T MAR. 11 vs Port.	1T(7) APR. 13 vs Atl.	2 (2) MAR. 11 vs Port.	17C MAR. 25 at Bos.
BOBCATS High Games	265 (5) APR. 6 vs Orl.	50 NOV. 20 vs Phoe.	35 (2) NOV. 27 at Milw.	18 (4) JAN. 17 at Phil.	45 DEC. 3 vs N.J.	62 DEC. 3 vs N.J.	37 NOV. 20 vs Phoe.	13 (2) JAN. 28 at G.S.	29 DEC. 20 at Wash.	13 (3) DEC. 27 vs Det.	123 NOV. 20 vs Phoe.
BOBCATS Low Games	240 (77) APR. 13 vs Atl.	24 DEC. 11 vs Bos.	7 (2) MAR. 9 vs Chi.	NOV. 19 at Miami	21 (2) APR. 11 at N.J.	28 (3) MAR. 23 vs Ind.	12 (3) MAR. 5 at Port.	2 (5) MAR. 28 vs Milw.	6 MAR. 26 vs N.Y.	1 (5) MAR. 2 at Den.	62 DEC. 11 vs Bos.
OPPONENTS High Games	265 (5) APR. 6 vs Orl.	45 (2) APR. 10 vs Det.	32 NOV. 20 vs Phoe.	20 DEC. 14 vs Tor.	45 JAN. 17 at Phil.	56 JAN. 17 at Phil.	34 MAR. 2 at Den.	15 DEC. 11 vs Bos.	21 MAR. 13 at Tor.	14 FEB. 5 vs Dall.	120 MAR. 2 at Den.
OPPONENTS Low Games	240 (77) APR. 13 vs Atl.	29 (2) MAR. 25 at Bos.	8 NOV. 12 at Wash.	JAN. 14 at Bos.	17 NOV. 12 at Wash.	29 (2) APR. 11 at N.J.	14 (3) JAN. 10 vs Mem.	3 (9) APR. 13 vs Atl.	5 FEB. 11 vs N.J.	1 (2) MAR. 13 at Tor.	81 MAR. 25 at Bos.

"C" indicates a new career-high, "T" a tied career-high.

Numbers in parentheses indicate the number of games in which a player or team has reached a given total (if more than one).





bobcats.com

BOBCATS TEAM HIGHS

POINTS				STEALS o	ontinue	d	
Game	133	vs. L.A. Lakers***	12/29/06	012/1200		-	
uallie	126	at New York	1/12/07		19	vs. Milwaukee	1/13/06
	125	vs. Phoenix	1/16/10	Half	12	at Miami (1st)	4/8/07
	125	vs. Atlanta	3/28/06	IIdii	12	vs. Milwaukee (2nd)	1/13/06
Half	74	vs. Phoenix (1st)	1/16/10	Quarter	9	vs. Miami (4th)	11/12/05
IIaII	74	at Phoenix (1st)	2/25/06	Overtime	3	at Golden State (1st)	1/28/11
	69	vs. Orlando (1st)	3/21/06	Overtime	3	vs. Washington (1st)	11/21/07
Quarter	43	vs. Phoenix (1st)	1/16/10		J	vs. washington (1st)	11/21/07
Quarter	42	vs. L.A. Lakers (2nd)	12/29/06				
Overtime	20	at Golden State (1st)	1/28/11	TURNOVE	RS		
Jvertille	19	at Miami (1st)	4/8/07	Game	29	at Washington	12/20/10
	13	at Milaliii (15t)	4/0/0/	damo	29	at Philadelphia	11/7/07
					29	vs. Denver	11/12/06
REBOUND	S				27	at Houston	2/10/07
Game	64	vs. L.A. Lakers***	12/29/06	Half	18	at Houston (2nd)	2/10/07
441110	62	vs. New Jersey*	12/3/10	Quarter	10	Six times	2,10,07
	61	at Washington	3/23/10	Overtime	Δ	at Cleveland (1st)	1/11/08
Half	35	vs. New Jersey (1st)	12/3/10	Overtime	-	at olevelana (13t)	1/11/00
IIaII	35	vs. Philadelphia (2nd)	2/8/06				
Quarter	21	vs. New Jersey (2nd)	12/3/10				
Overtime	9	at L.A.Lakers (1st)	1/26/07	BLOCKED	SHOTS	3	
				Game	16	vs. Toronto	11/25/09
OFFENSIV	F RFR	DLINDS			15	vs. Boston	12/16/06
				Half	11	vs. Toronto (2nd)	12/14/10
Game	23	at Washington	3/23/10	Quarter	7	vs. Detroit (2nd)	12/27/10
	23	vs. Phoenix	11/6/07		7	vs. Toronto (4th)	12/14/10
	23	at New York	2/27/04		7	vs. Minnesota (2nd)	3/24/10
	21	Six times			7	vs. Boston (3rd)	12/16/06
Half	15	vs. New Jersey (1st)	12/3/10	Overtime	2	Six times	
	15	vs. Phoenix (2nd)	11/6/07				
	15	vs. Milwaukee (2nd)	1/15/07	PERSONA	I FOLII	c	
Quarter	10	vs. Phoenix (4th)	11/6/07	FERSUNA	IL FUUL	_3	
	10	vs. Milwaukee (3rd)	3/30/07	Game	37	vs. Utah	11/7/05
	10	vs. Milwaukee (4th)	1/15/07		36	vs. Cleveland	11/4/06
	10	at Dallas (1st)	3/19/05		36	at Utah	2/1/05
Overtime	4	at Orlando (1st)	2/17/09	Half	21	vs. New York (2nd)	4/18/07
0 1 0 1 1 1 1 1 0	4	at L.A. Lakers (1st)	1/26/07		21	at Utah (2nd)	2/1/05
	7	ut E.H. Eukoro (15t)	1/20/07		21	vs. Utah (2nd)	11/16/05
				Quarter	16	at Boston (3rd)	10/28/09
DEFENSIV	E REBO	DUNDS			16	at Utah (3rd)	2/1/05
Game	45	vs. New Jersey*	12/3/10	Overtime	11	vs. Portland (1st)	2/9/07
	44	vs. Atlanta	11/6/09				
	44	vs. L.A. Lakers***	12/29/06	FIELD GO	ALS MA	NDE.	
Half	25	vs. Philadelphia (2nd)	2/8/06				
Quarter	15	vs. Atlanta (4th)	11/6/09	Game	51	vs. Washington	4/3/07
Overtime	7	vs. New Jersey (1st)	12/3/10		50	vs. Phoenix	11/20/10
		, , ,			50	at Memphis	12/19/08
ACCICTO					50	vs. Atlanta	3/28/06
ASSISTS				Half	29	at Phoenix (1st)	2/25/06
Game	39	vs. Orlando	3/12/07		29	vs. Seattle (1st)	2/6/06
	39	at Milwaukee	4/14/07	Quarter	17	vs. Detroit (1st)	4/10/11
	37	vs. Phoenix	11/20/10	Quartor	17	vs. Phoenix (1st)	1/16/10
Half	21	vs. Phoenix (2nd)	11/20/10		17	vs. Atlanta (1st)	3/6/09
Пан	21	at Dallas (1st)	3/12/08		17		
				0		vs. Memphis (3rd)	1/19/08
	21 21	at Milwaukee (2nd)	4/14/07	Overtime	7	at Golden State (1st)	1/28/11
		vs. Washington (1st)	4/3/07				
			3/12/07	FIELD GO	ALS AT	TEMPTED	
	21	vs. Orlando (1st)					
	21 14	vs. Atlanta (1st)	3/6/09	0	110	I A I alamatet	10/00/00
	21		3/6/09 1/28/11	Game	112	vs. L.A. Lakers***	12/29/06
	21 14	vs. Atlanta (1st)			109	at Phoenix	12/10/04
Overtime	21 14	vs. Atlanta (1st)		Half	109 59	at Phoenix at Phoenix (1st)	12/10/04 12/10/04
Overtime	21 14 5	vs. Atlanta (1st) at Golden State (1st)	1/28/11	Half Quarter	109 59 33	at Phoenix at Phoenix (1st) at Phoenix (2nd)	12/10/04 12/10/04 12/10/04
Quarter Overtime STEALS Game	21 14	vs. Atlanta (1st)		Half	109 59	at Phoenix at Phoenix (1st)	12/10/04 12/10/04

FIELD GOAL PERCENTAGE

Game	.658	at Memphis (50-76)	12/19/08
	.646	vs. Atlanta (42-65)	1/20/07
Half	.722	at Memphis (1st) (26-36)	12/19/08
Quarter	.824	vs. Miami (1st) (14-17)	1/20/10
Overtime	.875	at Golden State (1st) (7-8)	1/28/11

THREE-POINT FIELD GOALS MADE

14	vs. Orlando	3/12/07
12	vs. Toronto	3/29/10
12	at Chicago	11/7/09
12	at Cleveland **	1/11/08
12	vs. Sacramento	3/14/07
8	Six times	
6	at Miami (4th)	1/2/10
6	at Chicago (1st)	11/7/09
3	at Miami (1st)	4/8/07
	12 12 12 12 12 8 6	12 vs. Toronto 12 at Chicago 12 at Cleveland ** 12 vs. Sacramento 8 Six times 6 at Miami (4th) 6 at Chicago (1st)

THREE-POINT FIELD GOALS ATTEMPTED

Game	30	at Philadelphia*	1/17/11
	29	vs. Washington	11/21/07
	29	vs. Milwaukee	1/13/06
Half	18	vs. Golden State (1st)	2/3/07
Quarter	13	vs. New York (4th)	12/30/08
Overtime	5	at Philadelphia (1st)	1/17/11
	5	at Atlanta (1st)	3/19/10

THREE-POINT FIELD GOAL PERCENTAGE

Game	.750	vs. Orlando (3-4)	11/6/04
	.727	vs. Boston (8-11)	11/24/07
Half	1.000	Six times	4/6/11
Quarter	1.000	Several times	
Overtime	1.000	at Miami (1st) (3-3)	4/8/07
	1.000	vs. Cleveland (1st) (2-2)	3/20/07
	1.000	at Cleveland (1st) (1-1)	1/11/05

FREE THROWS MADE

THEE THROWS WASE						
Game	43	at Golden State	12/2/05			
	41	at Boston*	11/8/06			
Half	26	vs. Cleveland (2nd)	12/8/07			
Quarter	21	vs. Cleveland (4th)	12/8/07			
Overtime 0	10	vs. Boston (1st)	1/6/09			
	10	vs. Chicago (1st)	12/16/08			

FREE THROWS ATTEMPTED

Game	52 52	at Boston* at Golden State	11/8/06 12/2/05
	52	vs. Dallas	11/11/05
Half	36	vs. Orlando (2nd)	11/6/04
Quarter	27	vs. Milwaukee (4th)	11/2/07
Overtime	13	vs. Chicago (1st)	12/16/08

FREE THROW PERCENTAGE

Game	1.000	at L.A. Lakers (9-9)	3/4/11
	.958	at Dallas (23-24)	10/27/10
Half	1.000	Several times	
Quarter	1.000	Several times	
Overtime	1.000	Several times	

BOBCATS TEAM LOWS

POINTS			
Game	59	at Boston	10/28/09
	62	vs. Boston	12/11/10
	62	vs. Houston	12/8/06
Half	24	at Orlando (2nd)	1/5/07
Quarter	8	at Toronto (3rd)	1/22/07
Overtime 0	4	vs. Boston (1st)	11/5/05
	4	at L.A. Clippers (2nd)	12/6/04

REBOUNDS

Game	21	at Utah	3/5/07
	24	at Chicago	12/1/07
Half	9	vs. New York (2nd)	4/18/07
	9	at Utah (2nd)	3/5/07
	9	at Dallas (1st)	3/19/05
Quarter	1	vs. Atlanta (2nd)	1/20/07
Overtime	1	at New Jersey (1st)	4/15/08
	1	at Cleveland (1st)	1/11/05

OFFENSIVE REBOUNDS

Game	1	vs. Chicago	1/5/10
	2	at Miami	11/19/10
Half	0	Seven times	
Quarter	0	Several times	
Overtime	0	Ten times	

DEFENSIVE REBOUNDS

Game	14	at New Jersey	11/30/04
Half	5	at New Jersey (1st)	11/30/04
Quarter	1	at Denver (4th)	1/30/09
	1	at L.A. Clippers (4th)	1/28/08
	1	vs. New York (4th)	11/23/05
	1	vs. Cleveland (2nd)	1/3/05
Overtime	0	at New Jersey (1st)	4/15/08
	0	vs. New Jersey (1st)	3/24/07

ASSISTS

3/20/10
10/28/09
2/27/11
2/26/05
) 1/25/11
2/26/05
t) 2/22/08
2/13/08
12/20/06
3/6/06
11/21/04

NBA

HISTORY

STEALS				Half	.165	at Miami (2nd) (6-36)	3/20/1
Game	0	vs. Atlanta	3/6/09	Quarter	.071	at Washington (3rd) (1-14)	12/20/1
	2	Nine times		Overtime	.100	vs. Sacramento (1st) (1-10)	2/22/0
Half	0	Several times					
Quarter	0	Several times		THREE-P	OINT FI	ELD GOALS MADE	
Overtime 0	0	Several times		Game	0	at Chicago	1/18/1
				daille	0	at Boston	3/3/1
TURNOVE	RS				0	at New Jersey	4/13/0
TORNOVE					0	at Philadelphia	11/7/0
Game	5	at Boston	1/4/06		0	at Orlando	1/7/0
	5	vs. L.A. Lakers	3/12/05	Half	0	Several times	1///
Half	1	Six times		Quarter	0	Several times	
Quarter	0	Several times		Overtime	0	Several times	
Overtime	0	Several times		Overtime	U	Several tillies	
BLOCKED	SHOTS	8		THREE-P		ELD GOALS ATTEMPTED	
Game	0	Six times		Game	2	vs. Detroit	11/23/0
Half	0	Several times			3	at Atlanta	12/27/0
Quarter	0	Several times		Half	0	vs. Detroit (2nd)	11/23/0
Overtime	0	Several times		Quarter	0	Several times	
Jvertille	U	Several tilles		Overtime	0	Six times	
PERSONA	L FOUL	.S		THREE-P	OINT FI	ELD GOAL PERCENTAGE	
Game	10	vs. Minnesota	4/8/08	Game	.000	at Chicago (0-13)	1/18/1
	12	at Phoenix	1/26/11	dallle	.000	at Boston (0-9)	3/3/
	12	at Miami	3/31/10		.000	at New Jersey (0-6)	4/13/
	12	vs. L.A. Lakers	3/31/09		.000		11/7/
Half	2	at Atlanta (1st)	1/22/10		.000	at Philadelphia (0-13) at Orlando (0-11)	1/7/
	2	vs. New Jersey (1st)	11/2/09	Half	.000	Several times	1///
	2	vs. Minnesota (1st)	4/8/08	Quarter	.000	Several times	
Quarter	0	vs. Detroit (1st)	4/10/11	Overtime	.000	Several times	
	0	at New Jersey (1st)	4/12/10	Overtime	.000	Several times	
	0	vs. L.A. Lakers (4th)	3/31/09				
	0	at Philadelphia (1st)	3/23/07	FREE TH	ROWS N	MADE	
	0	at Indiana (1st)	1/18/06	Game	5	at Boston **	4/1/0
Overtime 0	0	Six times		danie	6	at Miami	2/8/0
					6	at New Orleans	1/18/0
FIELD GO	AIS MA	IDE			6	vs. Indiana	12/29/0
				Half	1	Seven times	12/23/1
Game	21	at Miami	3/20/10	Quarter	0	Several times	
	21	vs. Toronto	2/10/06	Overtime	0	Several times	
	22	at San Antonio	2/19/08	Overtille	U	Several tilles	
Half	8	vs. New Jersey (1st)	11/2/09				
	8	at New Jersey (2nd)	4/15/08	FREE TH	ROWS A	TTEMPTED	
Quarter	1	at Washington (3rd)	12/20/10	Game	7	at Boston **	4/1/
Overtime	1	vs. Sacramento (1st)	2/22/08	damo	7	at New Orleans	1/18/0
	1	at L.A. Clippers (2nd)	12/6/04		9	at L.A. Lakers	3/4/
				Half	1	vs. Chicago (1st)	3/9/
FIELD GO	ALC AT	TEMPTED		Hall	1	at Boston (1st)	4/1/
FIELD GO.	ALS AI	IEWIFIED		Quarter	0	Several times	4/1/
Game	59	vs. Detroit	11/3/08	Quarter Overtime	0	Several times Several times	
	62	at Washington	12/20/10	Overtille	U	PEAGLGI FILLIGY	
	62	vs. Philadelphia	11/24/08				
Half	26	at Milwaukee (2nd)	11/20/09	FREE TH	ROW PE	RCENTAGE	
	26	vs. Detroit (2nd)	11/3/08	Game	.450	vs. Detroit (9-20)	4/10/
Quarter	9	vs. Cleveland (4th)	12/8/07	daille	.450	at Atlanta (9-20)	1/15/
Overtime	4	vs. Boston (1st)	1/6/09				
	4	vs. Chicago (1st)	12/16/08	Half	.467 .222	at Cleveland (7-15)	3/16/
	4	vs. Atlanta (1st)	2/13/08			at New Orleans (2nd) (2-9)	11/14/
			_, _, _,	Quarter	.000	Several times	0/17/
				Overtime	.000	at Orlando (1st) (0-2)	2/17/
	AL DES	OFNITAGE					
FIELD GO	AL PER	CENTAGE			.000	at Cleveland (1st) (0-1)	1/11/
FIELD GO.	AL PER	CENTAGE at Seattle (22-78)	2/19/08		.000	at Cleveland (1st) (0-1) at Boston (1st) (0-1) vs. Boston (1st) (0-2)	1/11/ 11/8/ 11/5/

BORCATS INDIVIDUAL HIGHS

POINTS				TURNOVE	RS	
Game	43	Stephen Jackson vs. Houston	1/12/10	Game	9	Stephen Jackson vs. Detroit 12/27/1
	42	Jason Richardson vs. Golden State	3/5/08		9	Raymond Felton vs. Cleveland* 3/20/0
	42	Gerald Wallace vs. New York	1/31/07		8	Five times
	41	Gerald Wallace vs. Atlanta	3/28/06	Half	6	Boris Diaw vs. Sacramento (2nd) 3/18/0
lalf	27	Gerald Wallace vs. Atlanta (2nd)	3/28/06		6	Gerald Wallace vs. Milwaukee 1/6/0
	26	Jason Richardson vs. Golden State (1			6	Brevin Knight vs. L.A. Lakers (2nd) 2/3/0
	26	Adam Morrison at Minnesota (2nd)	2/21/07		6	Raymond Felton vs. New Orleans (1st) 1/16/0
Quarter	19	Gerald Wallace at Sacramento (3rd)	1/30/10	Quarter	5	Gerald Wallace vs. Indiana (3rd) 1/18/0
)vertime	11	D.J. Augustin vs. Boston (1st)	1/6/09		5	Raymond Felton vs. New Orleans (2nd) 1/16/0
				Overtime	2	Emeka Okafor vs. Atlanta 2/13/0
REBOUND	S				2	Emeka Okafor at Cleveland (1st) 1/11/0 Keith Bogans at L.A. Clippers (2nd) 12/6/0
Same	25	Emeka Okafor vs. L.A. Lakers***	12/29/06		2	neith bugans at E.A. Unppers (2nd) 12/0/0
	23	Emeka Okafor vs. Indiana	11/09/07	BLOCKED	SHOTS	
Half	15	Emeka Okafor vs. New York (2nd)	12/4/04	BLUCKED	зпота)
Quarter	11	Kwame Brown at Sacramento (3rd)	1/25/11	Game	10	Emeka Okafor at New York 1/12/0
	11	Emeka Okafor vs. New York (4th)	12/4/04		8	Emeka Okafor vs. Boston 12/16/0
Overtime	4	Nine times			8	Emeka Okafor vs. Dallas 11/20/0
				Half	8	Emeka Okafor at New York (1st) 1/12/0
OFFENSIV	E REBO	UNDS		Quarter	5	Emeka Okafor at New York (1st) 1/12/0
Game	11	Emeka Okafor at Minnesota	2/21/07		5	Emeka Okafor vs. Dallas (2nd) 11/20/0
Jaille	11	Emeka Okafor at New York	12/27/04		5	Gerald Wallace at Chicago (4th) 12/20/0
	10	Emeka Okafor at Memphis	4/10/05	Overtime	2	Emeka Okafor vs. Atlanta (1st) 2/13/0
Half	7	Emeka Okafor at Indiana (1st)	11/28/08			
Idii	7	Emeka Okafor at Minnesota (2nd)	2/21/07	PERSONA	L FOUL	S
	7	Emeka Okafor vs. Dallas (2nd)	1/21/05	Game	6	Several times
Quarter	6	Emeka Okafor vs. Toronto (3rd)	3/2/08	Half	5	Several times
quartor	6	Emeka Okafor vs. Milwaukee (3rd)	3/30/07	Quarter	5	Dante Cunningham at Boston (4th) 3/25/1
	6	Theron Smith at New York (1st)	2/13/05	quartor	5	Derek Anderson vs. New York (4th) 4/18/0
	6	Emeka Okafor vs. Dallas (4th)	1/21/05		5	Kevin Burleson at Detroit (4th) 3/12/0
Overtime	3	Gerald Wallace vs. Cleveland (1st)	3/20/07	Overtime	5	Matt Carroll vs. Portland (1st) 2/9/0
5 4 61 61 111 10	3	Emeka Okafor at L.A. Lakers (1st)	1/26/07	0.000.000		mate outlon vo. i ordana (10t)
				FIELD GO	ALS MA	DE
DEFENSIV	E REBO	DUNDS		Game	17	Gerald Wallace vs. Atlanta 3/28/0
Game	19	Emeka Okafor vs. L.A. Lakers***	12/29/06	damo	16	Jason Richardson vs. Memphis 1/19/0
201110	17	Emeka Okafor vs. Chicago	2/14/07	Half	11	Gerald Wallace vs. Atlanta (2nd) 3/28/0
Half	13	Emeka Okafor vs. New York (2nd)	12/4/04	Quarter	9	Gerald Wallace vs. Milwaukee (3rd) 11/2/0
Quarter	9	Emeka Okafor vs. New York (4th)	12/4/04	Overtime	3	Stephen Jackson at Golden State (1st) 1/28/1
Overtime	4	Gerald Wallace vs. Portland (1st)	2/9/07		3	Walter Herrmann at Miami (1st) 4/8/0
					3	Adam Morrison at Phoenix (1st) 3/7/0
ASSISTS					3	Raymond Felton vs. Cleveland (1st) 3/22/0
	00	Davida Kailaht at Olyvalia de	1/11/05			
Game	20 19	Brevin Knight at Cleveland* Raymond Felton at Indiana	1/11/05 12/30/06	FIELD GOA	ALS AT	ΓΕΜΡΤΕD
	19	Brevin Knight vs. Detroit	11/23/04	Game	32	Jason Richardson vs. Golden State 3/5/0
Half	13	Brevin Knight vs. L.A. Lakers (2nd)	3/12/05	danic	30	Gerald Wallace vs. Orlando 1/16/0
Quarter	9	D.J. Augustin vs. Detroit (1st)	4/10/11	Half	18	Jason Richardson vs. Golden State (1st) 3/5/0
Overtime	5	D.J. Augustin at Golden State (1st)	1/28/11	Quarter	13	D.J. Augustin vs. Washington (3rd) 4/3/1
51	J	(13t/	1, 20/11	Overtime	5	Dante Cunningham vs. Orlando (1st) 4/6/1
STEALS					5	Raymond Felton vs. Cleveland (1st) 3/20/0
					5	Raymond Felton at Cleveland (1st) 3/22/0
		Jason Richardson at New Jersey	4/15/08			
	8		1/13/06	THREE-PC	INT FI	ELD GOALS MADE
	8	Gerald Wallace vs. Milwaukee				
	8	Brevin Knight at Orlando	3/24/05		-	D.I. Atim at Atlant
	8 8 7	Brevin Knight at Orlando Raymond Felton vs. Milwaukee	3/24/05 11/22/08	Game	7	D.J. Augustin at Atlanta 11/21/0
Same	8 8 7 7	Brevin Knight at Orlando Raymond Felton vs. Milwaukee Gerald Wallace vs. Memphis	3/24/05 11/22/08 1/19/08		7	Jason Richardson vs. Philadelphia 1/26/0
Game Half	8 8 7 7 7	Brevin Knight at Orlando Raymond Felton vs. Milwaukee Gerald Wallace vs. Memphis Jason Richardson at New Jersey (1st)	3/24/05 11/22/08 1/19/08 4/15/08	Game	7 6	Jason Richardson vs. Philadelphia 1/26/0 Eight times
Game Half	8 8 7 7 7 7 5	Brevin Knight at Orlando Raymond Felton vs. Milwaukee Gerald Wallace vs. Memphis Jason Richardson at New Jersey (1st) Gerald Wallace vs. Milwaukee (2nd)	3/24/05 11/22/08 1/19/08 4/15/08 1/13/06	Game Half	7 6 5	Jason Richardson vs. Philadelphia 1/26/0 Eight times Nine times
Same Half Quarter	8 8 7 7 7 5 5	Brevin Knight at Orlando Raymond Felton vs. Milwaukee Gerald Wallace vs. Memphis Jason Richardson at New Jersey (1st) Gerald Wallace vs. Milwaukee (2nd) Eddie House at Boston (1st)	3/24/05 11/22/08 1/19/08 4/15/08 1/13/06 11/12/04	Game	7 6 5 4	Jason Richardson vs. Philadelphia 1/26/0 Eight times Nine times Jason Richardson vs. Washington (1st)12/26/
Game Half Quarter	8 8 7 7 7 7 5	Brevin Knight at Orlando Raymond Felton vs. Milwaukee Gerald Wallace vs. Memphis Jason Richardson at New Jersey (1st) Gerald Wallace vs. Milwaukee (2nd)	3/24/05 11/22/08 1/19/08 4/15/08 1/13/06	Game Half	7 6 5 4 4	Jason Richardson vs. Philadelphia 1/26/0 Eight times Nine times Jason Richardson vs. Washington (1st)12/26/ Jason Richardson vs. Seattle (3rd) 11/17/0
Game Half Quarter Overtime	8 8 7 7 7 5 5	Brevin Knight at Orlando Raymond Felton vs. Milwaukee Gerald Wallace vs. Memphis Jason Richardson at New Jersey (1st) Gerald Wallace vs. Milwaukee (2nd) Eddie House at Boston (1st)	3/24/05 11/22/08 1/19/08 4/15/08 1/13/06 11/12/04	Game Half	7 6 5 4	Jason Richardson vs. Philadelphia 1/26/0 Eight times Nine times Jason Richardson vs. Washington (1st)12/26/

12/31/07

Gerald Wallace vs. Indiana (1st)

THREE-POINT FIELD GOALS ATTEMPTED

THINELT	THIREE FORTH FIELD GOREO MITEMITIED					
Game	13	Stephen Jackson vs. Utah	11/13/10			
	13	Jason Richardson at Boston	2/29/08			
	13	Jumaine Jones at Cleveland*	3/22/06			
	12	Jason Richardson vs. L.A. Lakers	3/26/08			
	12	Jason Richardson vs. Golden State	3/5/08			
Half	9	Stephen Jackson vs. Denver (2nd)	12/7/10			
	9	Vladimir Radmanovic vs. WAS (2nd)	2/11/09			
Quarter	6	Six times				
Overtime	3	Walter Herrmann at Miami (1st)	4/8/07			

FREE THROWS MADE

Game	17	Gerald Wallace vs. Minnesota	11/15/10
	16	Gerald Wallace vs. Indiana*	12/31/07
Half	11	Raymond Felton vs. Cleveland (2nd)	12/8/07
	11	Matt Carroll at Houston (2nd)	1/25/06
Quarter	11	Raymond Felton vs. Cleveland (4th)	12/8/07
Overtime	5	D.J. Augustin at Golden State (1st)	1/28/11
	5	Derek Anderson vs. L.A. Lakers (3rd)	12/29/06

FREE THROWS ATTEMPTED

Game	22 19	Gerald Wallace vs. Indiana* Gerald Wallace vs. Minnesota	12/31/07 11/15/10
Half	14	Emeka Okafor vs. Golden State (2nd)	3/5/08
Quarter	12	Raymond Felton vs. Cleveland (4th)	12/8/07
Overtime 0	5	D.J. Augustin at Golden State (1st)	1/28/11
	5	Derek Anderson vs. L.A. Lakers (3rd)	12/29/06

MINUTES	5		
Game	57	Raymond Felton vs. L.A. Lakers***	12/29/06
	55	Raymond Felton at Cleveland**	1/11/08
	55	Jason Richardson at Cleveland**	1/11/08

*Denotes Number of Overtime Periods



OPPONENTS TEAM HIGHS

Overtime

at Philadelphia (1st)

at Cleveland (1st)

1/17/11

1/11/08

POINTS				TURNOVE	RS		
Game	136	at Phoenix	2/25/06	Game	28	at San Antonio	12/11/09
	135	at Sacramento	2/28/07		27	at Miami	11/12/05
	131	at Golden State	1/27/07	Half	15	Six times	
alf	73	at Sacramento (2nd)	2/28/07	Quarter	11	vs. Minnesota (2nd)	4/4/06
	72	vs. Minnesota (2nd)	4/8/08		11	at Miami (4th)	11/12/05
uarter	43	vs. Denver (2nd)	1/14/08	Overtime	4	vs. Boston (1st)	1/6/09
	43	at Portland (3rd)	3/1/07			,	
	41	vs. Washington (1st)	12/27/07	DI COME	OLIOTA		
	41	vs. New Orleans (2nd)	1/16/06	BLOCKED	SHOTS	5	
	41	vs. Phoenix (2nd)	3/23/05	Game	14	vs. Dallas	2/5/11
vertime	21	vs. Portland (1st)		damo	14	vs. Phoenix	1/16/10
vertille	18		2/9/07		13	vs. Miami	3/20/10
		vs. New Jersey (1st)	12/27/08	Half	8	vs. Portland (2nd)	2/9/07
	18	at New Jersey (1st)	4/15/08	Hall	8	at Memphis (1st)	4/10/05
				Quarter	6	at Atlanta (4th)	12/15/08
REBOUND	OS			Quarter	6		
	0.0	101 1 144	1/11/00			vs. Cleveland (1st)	12/6/08
ame	63	at Cleveland **	1/11/08		6	at Sacramento (4th)	1/30/08
	63	at San Antonio*	11/15/06		6	vs. Chicago (4th)	12/28/05
	57	at Dallas	3/3/06	Overtime	4	vs. Sacramento (1st)	2/22/08
	57	vs. L.A. Clippers	12/23/05				
	57	at Golden State	12/2/05	PERSONA	L FOUI	S	
alf	34	at Sacramento (2nd)	1/30/08				44.00
	34	at Miami (1st)	11/12/05	Game	39	vs. Boston*	11/5/05
uarter	22	vs. Golden State (2nd)	3/8/06		36	at Boston*	11/8/06
vertime	8	at Orlando (1st)	2/17/09		36	vs. Orlando	11/6/04
	8	at San Antonio (1st)	11/15/06	Half	25	vs. Orlando (2nd)	11/6/04
	-			Quarter	16	vs. Milwaukee (4th)	11/2/07
FFENSI	/E REBO	DUNDS		Overtime	8	vs. Chicago (1st)	12/16/08
ame	24	at San Antonio*	11/15/06				
anic	23	at Portland	3/29/08	FIELD GO	ALS MA	NDE	
lalf	16	at Utah (1st)	3/25/08	Game	50	vs. Minnesota	4/8/08
	13			damo	49	at Portland	3/1/07
luarter		vs. Golden State (2nd)	3/8/06	Half	30	vs. Chicago (1st)	3/31/06
vertime	6	at San Antonio (1st)	11/15/06	Quarter	18	vs. Toronto (1st)	3/31/00
				Overtime	6	vs. Orlando (1st)	4/6/11
EFENSI\	/E REB	DUNDS		Overtime	6	vs. New York (2nd)	
١	40	at Cleveland**	1/11/00		6		10/30/09
Game	48		1/11/08			vs. New Jersey (1st)	12/27/08
	45	at Philadelphia*	1/17/11		6	at New Jersey (1st)	4/15/08
	45	at San Antonio	2/19/08		6	at Phoenix (1st)	3/7/07
	45	at Miami	11/12/05				
lalf	28	at Miami (1st)	11/12/05	FIELD GO	ALS AT	TEMPTED	
(uarter	17	vs. New Jersey (1st)	2/8/08				40
vertime	6	at Indianapolis (1st)	11/28/08	Game	100	vs. L.A. Lakers***	12/29/06
	6	vs. Sacramento (1st)	2/22/08		99	vs. L.A. Lakers**	1/27/09
	6	at Cleveland (2nd)	1/11/08	Half	54	vs. Denver (1st)	11/12/06
				Quarter	31	vs. Golden State (2nd)	3/8/06
SSISTS				Overtime	12	vs. New Jersey (1st)	12/3/10
1991919					12	at San Antonio (1st)	11/15/06
ame	40	at Denver	3/16/05		12	vs. Boston (1st)	11/5/05
	37	vs. Milwaukee	2/22/05				
alf	21	at Denver (1st)	3/16/05	FIELD OO	AL DED	CENTACE	
uarter	12	vs. Memphis (2nd)	12/15/10	FIELD GO	AL PER	CENTAGE	
aditor	12	vs. L.A. Clippers (1st)	3/16/07	Game	.627	at Sacramento (42-67)	2/28/07
	12			GG0	.620	at Miami (44-71)	2/5/07
		vs. New Jersey (3rd)	2/15/06	Half	.719	vs. Washington (1st) (23-32)	12/27/06
	12	at Atlanta (1st)	4/11/05	Quarter	.867		2/10/06
vertime	6	at New Jersey (1st)	4/15/08	Overtime	.857	vs. Toronto (3rd) (13-15) vs. Orlando (1st) (6-7)	4/6/11
TEALS							
ame	20	at Houston	2/10/07				
anne			2/10/07				
16	17	at Philadelphia	11/7/07				
alf	13	at Houston (2nd)	2/10/07				
	13	at Washington (2nd)	4/17/05				
luarter	8	at Houston (4th)	2/10/07				
Overtime	2	at Philadelphia (1ct)	1/17/11				

OPPONENTS TEAM HIGHS continued

THREE-F	POINT FI	ELD GOALS MADE		FREE TH	IROWS N	MADE	
Game	19	at Phoenix*	3/7/07	Game	38	at L.A. Clippers	2/26/07
	16	at Phoenix	1/26/11		37	at Utah	3/5/07
	16	at Phoenix	2/14/08		37	at Sacramento	2/28/07
Half	12	at Phoenix (2nd)	1/26/11	Half	26	vs. Atlanta (2nd)	2/1/06
Quarter	7	at Indiana (4th)	4/12/08	Quarter	19	vs. Toronto (4th)	3/31/08
	7	vs. Washington (1st)	12/26/07	Overtime	14	vs. Portland (1st)	2/9/07
Overtime	3	vs. Orlando (1st)	4/6/11				
	3	at New Jersey (1st)	4/15/08	EDEE TL	IDUMS V	TTEMPTED	
	3	at Phoenix (1st)	3/7/07				
				Game	50	at Sacramento	2/28/07
THREE-E	OINT FI	ELD GOALS ATTEMPTED			48	vs. Washington	12/27/06
				Half	33	vs. Atlanta (2nd)	2/1/06
Game	39	at Indiana	4/12/08	Quarter	24	vs. Chicago (4th)	3/31/06
	38	at Phoenix*	3/7/07	Overtime	19	vs. Portland (1st)	2/9/07
Half	27	at Indiana (2nd)	4/12/08				
Quarter	16	at Indiana (4th)	4/12/08	FREE TH	ROW PE	RCENTAGE	
Overtime 0	5	vs. Detroit (1st)	1/12/08		1 000	1.811 1. (17.17)	11/00/00
				Game	1.000	at Atlanta (17-17)	11/29/06
THREE-F	POINT FI	ELD GOAL PERCENTAGE			1.000	vs. L.A. Clippers (22-22)	12/23/05
0	750	4414- (C 0)	0/12/00	Half	1.000	Several times	
Game	.750	vs. Atlanta (6-8)	2/13/08	Quarter	1.000	Several times	
	.750	vs. Cleveland (6-8)	11/18/04	Overtime	1.000	Nine times	
	.643	at Philadelphia (9-14)	12/9/05				
Half	1.000	at Atlanta (1st) (2-2)	11/14/07	~venotes N	iumber of C	Overtime Periods	
0 1	1.000	at Sacramento (1st) (4-4)	11/29/05				
Quarter	1.000	Several times	0./10./00				
Overtime 0	1.000	vs. Atlanta (1st) (2-2)	2/13/08				

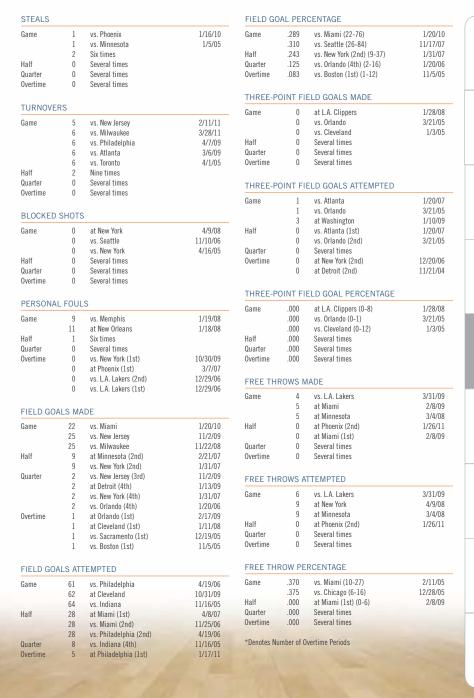
3/24/07

OPPONENTS TEAM LOWS

at New Jersey (1st) (2-2)

1.000

POINTS				OFFENSIV	E REB	OUNDS continued	
Game	65	vs. Miami	1/20/10	Half	0	vs. Miami (2nd)	4/3/09
	68	vs. New Jersey	11/2/09		0	vs. Indiana (1st)	3/21/09
	72	vs. Washington	12/23/08		0	vs. Cleveland (2nd)	12/6/08
Half	27	vs. New Jersey (2nd)	11/2/09		0	at Chicago (1st)	12/23/06
	30	Six times			0	at L.A. Lakers (2nd)	1/30/05
Quarter	7	vs. New Jersey (3rd)	11/2/09	Quarter	0	Several times	
	7	vs. New Orleans (2nd)	11/7/08	Overtime	0	Several times	
	8	at Detroit (2nd)	1/10/07				
Overtime	2	vs. Boston (1st)	11/5/05	DEFENSIV	E REB	OUNDS	
DEDOUNG				Game	16	at Philadelphia	3/27/09
REBOUND)5				16	vs. Miami	11/1/08
Game	23	at Memphis	12/19/08		17	vs. Washington	11/12/10
	27	vs. Miami	11/1/08		17	vs. Atlanta	1/20/07
	27	vs. Atlanta	1/20/07	Half	6	vs. Miami (1st)	11/1/08
Half	8	at Utah (2nd)	2/1/05		6	vs. Seattle (2nd)	12/31/04
Quarter	2	at Memphis (1st)	12/19/08	Quarter	0	vs. Seattle (3rd)	12/31/04
	2	vs. Atlanta (4th)	1/20/07	Overtime	0	vs. Milwaukee (1st)	4/2/10
Overtime 0	1	at Golden State (1st)	1/28/11				
	1	at Boston (1st)	4/1/09	ASSISTS			
	1	at L.A. Lakers (2nd)	1/27/09				
	1	vs. New Jersey (1st)	12/27/08	Game	8	vs. Portland	11/14/09
	1	vs. Houston (2nd)	1/10/06		9	vs. Washington	12/23/08
					9	vs. Washington	3/5/05
OFFENSIV	/F REB	TINDS		Half	1	vs. Boston (2nd)	1/6/09
OF LIVOIV				Quarter	0	Five times	
Game	3	at Boston	1/14/11	Overtime	0	Six times	
	3	vs. Miami	4/3/09				
	3	vs. Philadelphia	4/19/06				



NBA

Overtime

POINTS				BLOCKED	SHOTS	8	
Game	58	Kobe Bryant vs. L.A. Lakers***	12/29/06	Game	8	Dwight Howard at Orlando*	2/17/09
	50	Jamal Crawford vs. Golden State	12/20/08		7	Andrei Kirilenko vs. Utah	11/7/05
	48	Allen Iverson at Philadelphia	4/6/05		7	Marcus Camby vs. Denver	2/16/05
Half	30	Allen Iverson at Philadelphia (1st)	4/6/05	Half	5	Andrew Bynum at L.A. Lakers (2nd)	3/4/11
	29	Ben Gordon vs. Chicago (2nd)	3/30/05		5	Zydrunas Ilgauskas at Cleveland (1st)	10/31/09
Quarter	26	Will Bynum at Detroit (4th)	4/5/09		5	Josh Smith at Atlanta (1st)	11/14/07
Overtime 0	12	Jarrett Jack vs. Portland (1st)	2/9/07		5	Marcus Camby vs. Denver (2nd)	1/29/07
					5	Tony Battie vs. Orlando (1st)	1/20/06
REBOUND	S			Quarter	5	Andrew Bynum at L.A. Lakers (3rd)	3/4/11
Game	24	Shawn Marion at Phoenix	2/25/06	0 1:	5	Tony Battie vs. Orlando (1st)	1/20/06
uanic	23	Marcus Camby vs. Denver	1/14/08	Overtime	3	Andrew Bynum at L.A. Lakers (2nd)	1/27/09
Half	15	Kevin Garnett vs. Minnesota (1st)	1/5/05				
Quarter	12	Dwight Howard at Orlando (3rd)	11/18/06	PERSONA	L FOUL	_S	
Overtime	4	Anderson Varejao at Cleveland (1st)	1/11/08	Game	6	Several times	
0 1 0 1 1 1 1 1 0	4	Kwame Brown at L.A. Lakers (1st)	1/26/07	Half	5	Several times	
		Tillano Bronn at Esta Editoro (100)	17 2 07 0 7	Quarter	5	Brevin Knight vs. Utah (4th)	11/14/08
OFFENSIV	E RER	OLINDS		Overtime	4	Brandon Roy vs. Portland (1st)	1/17/09
			1/05/00				
Game	10 9	Jeff Foster at Indiana David Lee vs. New York	1/25/09 12/21/07	FIELD GO	ALS MA	ADE	
	9	Elton Brand vs. L.A. Clippers	12/23/05	Game	22	Kobe Bryant vs. L.A. Lakers***	12/29/06
Half	9	David Lee vs. New York (2nd)	12/23/03	danie	18	Al Jefferson vs. Minnesota	4/8/08
Quarter	8	David Lee vs. New York (4th)	12/21/07	Half	12	Al Jefferson vs. Minnesota (2nd)	4/8/08
Overtime	3	Kendrick Perkins vs. Boston (1st)	1/6/09	Quarter	9	Andrew Bogut vs. Milwaukee (1st)	3/28/11
OVCILINIC	3	Tim Duncan at San Antonio (1st)	11/15/06	quarter	9	Joe Johnson at Atlanta (2nd)	11/29/06
	3	Ricky Davis vs. Boston (1st)	11/5/05	Overtime	4	Shaquille O'Neal vs. Miami (1st)	3/6/06
DEFENSIV Game	E REB	OUNDS Shawn Marion at Phoenix	2/25/06	FIELD GO	ALS AT	TEMPTED Kobe Bryant vs. L.A. Lakers***	12/29/06
aamo	19	Chris Kaman vs. L.A. Clippers	12/23/05	damo	34	Dirk Nowitzki at Dallas*	12/12/09
Half	12	Chris Kaman vs. Clippers (2nd)	12/23/05	Half	21	LeBron James vs. Cleveland (2nd)	3/20/07
Quarter	10	Dwight Howard at Orlando (3rd)	11/18/06	Quarter	14	Blake Griffin at L.A. Clippers (1st)	1/29/11
Overtime 0	3	Kris Humphries vs. New Jersey (1st)	12/3/10	Overtime	6	Dirk Nowitzki at Dallas (1st)	12/12/09
	3	Paul Pierce at Boston (1st)	11/8/06				
				THREE-PC	INT FI	ELD GOALS MADE	
ASSISTS				Game	7	Jodie Meeks at Philadelphia	12/4/10
Game	18	Jason Kidd at Dallas	10/27/10		7	Raja Bell at Phoenix	2/4/08
	17	Antonio Daniels at Washington	4/4/07		7	Leandro Barbosa at Phoenix*	3/7/07
Half	12	Jason Kidd at Dallas (2nd)	10/27/10		7	Mike Bibby at Sacramento	2/28/07
Quarter	9	Jason Kidd at Dallas (3rd)	10/27/10	Half	6	Jodie Meeks at Philadelphia (1st)	12/4/10
Overtime	3	Vince Carter at New Jersey (1st)	4/15/08		6	Mike Bibby at Sacramento (2nd)	2/28/07
				Quarter	6	Jodie Meeks at Philadelphia (1st)	12/4/10
STEALS				Overtime	2	Ray Allen at Boston (2nd)	4/1/09
Game	9	Rafer Alston at Houston	2/10/07		2	Leandro Barbosa at Phoenix (1st)	3/7/07
danic	8	Morris Peterson vs. Toronto	2/10/06				
Half	8	Rafer Alston at Houston (2nd)	2/10/07	THREE-PC	INT FI	ELD GOALS ATTEMPTED	
Quarter	5	Chris Paul vs. New Orleans (4th)	11/7/08	Game	14	Chucky Atkins vs. L.A. Lakers	3/12/05
Overtime	2	Devin Harris vs. New Jersey (1st)	12/27/08	GG0	13	Brandon Jennings at Milwaukee	11/27/10
	-				13	Rashard Lewis vs. Orlando	1/23/10
TURNOVE	DC			Half	9	Quentin Richardson at Miami (1st)	3/20/10
IOKNOVE	пS				9	A. Igoudala vs. Philadelphia (2nd)	4/16/08
Game	12	Paul Pierce at Boston*	11/8/06		9	D. Stevenson vs. Washington (2nd)	3/8/08
	10	Yao Ming at Houston	12/22/04	Quarter	7	A. Igoudala vs. Philadelphia (3rd)	4/16/08
		D 111 11 1 1 011 1 011 14 11	4/10/00				
Half	7	R. Westbrook at Oklahoma City (1st)	4/10/09	Overtime	4	Richard Hamilton vs. Detroit (1st)	1/12/08
Half	7	Paul Pierce at Boston (2nd)	11/8/06	Overtime	4	Richard Hamilton vs. Detroit (1st)	1/12/08
Half Quarter				Overtime	4	Richard Hamilton vs. Detroit (1st)	1/12/08

LeBron James at Cleveland (3rd)

Kwame Brown vs. L.A. Lakers (3rd) 12/29/06

1/11/05

OPPONENTS INDIVIDUAL HIGHS continued

FREE	THROWS	MADE

TREE INF	LOWS IV	IADE	
Game	20	Richard Hamilton at Detroit	11/21/04
	19	Chris Bosh at Toronto	3/29/09
	19	Corey Maggette at L.A. Clippers	2/26/07
	19	Corey Maggette at L.A. Clippers	12/6/04
Half	16	Marvin Williams vs. Atlanta (2nd)	2/6/09
Quarter	14	Will Bynum at Detroit (4th)	4/5/09
Overtime	9	Jarrett Jack vs. Portland (1st)	2/9/07

FREE THROWS ATTEMPTED

Game	23	LeBron James at Cleveland*	3/22/06
	22	Dwyane Wade vs. Miami	11/25/06
Half	19	Dwyane Wade vs. Miami (2nd)	11/25/06
Quarter	16	Will Bynum at Detroit (4th)	4/5/09
Overtime	12	Jarrett Jack vs. Portland (1st)	2/9/07

MINITES PLAYED

WITHOTES	PLATE	υ	
Game	56	Chris Duhon vs. New York**	10/31/09
	56	David Wesley vs. Houston**	1/10/06
	54	Kobe Bryant vs. L.A. Lakers***	12/29/06
	54	Jamal Crawford at New York**	12/20/06

^{*}Denotes Number of Overtime Periods



10-11 REVIEW

NBA

BOBCATS TEAM FIRSTS

NOVEMBER 4, 2004 VS. WASHINGTON

First Starting Lineup	F Gerald Wallace, F Emeka Okafor, C Primoz Breze	c, G Brevin Knight, G Jason Kapono
First Point Scored	Primoz Brezec	11:38 of the first quarter (Layup)
First FGA	Primoz Brezec	11:38 of the first quarter (Layup)
First FGM	Primoz Brezec	11:38 of the first quarter (Layup)
First FTA	Primoz Brezec	10:49 of the first quarter
First FTM	Primoz Brezec	10:49 of the first quarter
First 3PA	Steve Smith	1:44 of the first quarter
First 3PM	Steve Smith	1:44 of the first quarter
First Dunk	Emeka Okafor	0:47.3 of the first quarter (Putback)
First Rebound	Emeka Okafor	11:51 of the first quarter (Jarvis Hayes miss)
First Offensive Rebound	Emeka Okafor	8:23 of the first quarter (Jason Kapono miss)
First Defensive Rebound	Emeka Okafor	11:51 of the first quarter (Jarvis Hayes miss)
First Assist	Brevin Knight	11:38 of the first quarter (Primoz Brezec)
First Steal	Jason Hart	3:11 of the first quarter (Gilbert Arenas turnover)
First Turnover	Primoz Brezec	11:11 of the first quarter (Bad pass)
First Block	Jason Kapono	8:44 of the first quarter (Larry Hughes)
First Substitution	Tamar Slay for Jason Kapono	5:28 of the first quarter
First Personal Foul	Gerald Wallace	11:07 of the first quarter (Antawn Jamison)



BOBCATS MISCELLANEOUS STATS

10

26.8

25.1

24.4

11/10/04 to 12/12/04

Jason Richardson

Jason Richardson

Stephen Jackson

TOP SCORING MONTHS

BIGGI	EST VICTOR	IES		TOP RE	BOUNDING MONTHS		
39	104-65	vs. Miami	1/20/10	13.1	Emeka Okafor	February	v 2008
35	116-81	vs. Toronto	11/25/09	13.3	Emeka Okafor	December	
32	122-90	vs. Indiana	11/16/05	12.9	Emeka Okafor	February	
BIGGE	EST DEFEAT	'S		TOP ASS	SISTS MONTHS		
40	120-80	at Denver	3/2/11	10.7	Brevin Knight	February	2006
39	115-76	at Chicago	12/23/06	10.5	Brevin Knight	March	1 2005
37	104-78	at Portland	3/1/07	10.0	Brevin Knight	December	r 2004
BIGGE	EST COMEB	ACKS IN WINS		MOST C	ONSECUTIVE DOUBLE	-FIGURE SCORING	
22	at Atl	anta (trailed 51-29)	2/12/11	45	Stephen Jackson	11/16/09 to 2/	/20/10
19	vs. 0	klahoma City (trailed 51-32)	3/17/10	39	Gerald Wallace	2/14/07 to 11/	21/07
19	at Mi	ami (trailed 29-10)	1/2/10	36	Jason Richardson	12/14/07 to 2/	/23/08
19	at Orl	lando (trailed 62-43)	1/16/08				
LONG	ECT WINNIE	NG STREAKS		MOST C	ONSECUTIVE DOUBLE	-FIGURE REBOUNDI	iNG
				19	Emeka Okafor	11/21/04 to 1	
6		0 to 3/14/10		10	Emeka Okafor	3/19/05 to 4/	
6		0 to 1/20/10		7	Emeka Okafor	2/9/07 to 2/	24/0
6		09 to 3/7/09					
5	3/2/0	8 to 3/8/08			ONSECUTIVE DOUBLE	-FIGURE ASSISTS	
LONG	FST HOME	WINNING STREAKS		6	Brevin Knight	3/23/05 to 4	
				4	Jason Hart	1/21/05 to 1/	
9		2/09 to 1/20/10		4	Brevin Knight	Two	time
7		0 to 3/26/10					
5	11/23	3/04 to 12/18/04		MOST C	ONSECUTIVE 20-PLUS	POINT GAMES	
LONG	EST ROAD \	WINNING STREAKS		10	Jason Richardson	12/22/07 to 1	
4	1/10/	11 to 1/00/11		9	Jason Richardson Gerald Wallace	3/17/08 to 4 12/29/07 to 1	
4		11 to 1/28/11 09 to 3/7/09		0	Geraid Wallace	12/29/07 t0 1	1/0/00
4		08 to 4/4/08					
3		10 to 1/30/10		MOST 2	0-PLUS POINT/10-PLU	IS REBOUND GAMES	ŝ
3		07 to 1/19/07		61	Gerald Wallace		
3		6 to 4/17/06		45	Emeka Okafor		
	17070	0 10 1/1//00		8	Primoz Brezec		
LONG	EST LOSING	G STREAKS		TOP SC	ORING GAMES OFF TH	F RENCH	
13		06 to 2/1/06					/1 / / /
10		5 to 3/19/05		32 31	Sean May		/14/0
10	1/7/0	5 to 1/27/05		31 29	Ronald Murray D.J. Augustin		/16/0 /16/0
LONG	EST HOME	LOSING STREAKS		23	DJ. Augustiii	vs. omeago 12/	110/0
6		06 to 2/1/06		MOST C	ONSECUTIVE GAMES	WITH A THREE-POIN	ITER
5		08 to 2/11/08		33	Jason Richardson	11/11/07 to 1/	/16/08
5		05 to 1/25/05		32	Jumaine Jones	1/16/06 to 3/	/22/0
	1/14/	00 to 1/20/00		27	Jason Richardson	1/19/08 to3/	
LONG	EST ROAD I	LOSING STREAKS		MOSTO	ONSECUTIVE EDEF TO	IDOWS MADE	
14		6 to 2/27/06		_	ONSECUTIVE FREE TH		
12		5 to 3/19/05		42	D.J. Augustin	12/6/08 to 12/	
11		07 to 1/4/08		37	Matt Carroll	11/28/06 to 1	
10	11/12	2/05 to 12/9/05		35	Stephen Jackson	12/19/09 to 1	1/5/1

April 2008

March 2008

February 2010

HISTORY

GAMES F	PLAYED			REBOUN	NDS		
Career	454	Gerald Wallace	2004-11	Career	3516	Emeka Okafor	2004-0
oarcci	399	Raymond Felton	2005-10	Garcer	3398	Gerald Wallace	2004-0
	330	Emeka Okafor	2004-09		1366	Raymond Felton	2005-1
				0			
Season	82	D.J. Augustin	2010-11	Season	876	Emeka Okafor	2007-0
	82	Boris Diaw	2010-11		827	Emeka Okafor	2008-0
	82	Boris Diaw	2009-10		795	Emeka Okafor	2004-0
	82	Raymond Felton	2008-09	OFFENS	IVE REBO	DUNDS	
	82	Emeka Okafor	2008-09				
	82	Emeka Okafor	2007-08	Career	1157	Emeka Okafor	2004-0
	82	Jason Richardson	2007-08		775	Gerald Wallace	2004-1
					501	Primoz Brezec	2004-0
CAMES	STARTED			Season	275	Emeka Okafor	2008-0
JAIVIES (STARTED				275	Emeka Okafor	2004-0
Career	445	Gerald Wallace	2004-10		258	Emeka Okafor	2006-0
	369	Raymond Felton	2005-10				
	326	Emeka Okafor	2004-09	DEFENC	IVE REBO	TINDO	
Season	82	D.J. Augustin	2010-11	DEFENS	IVE KEBU	201102	
ocuson	82	Boris Diaw	2010-11	Career	2359	Emeka Okafor	2004-0
	82	Boris Diaw	2010-11		2623	Gerald Wallace	2004-1
	82	Emeka Okafor	2007-08		1094	Raymond Felton	2005-1
	82 82			Season	621	Emeka Okafor	2007-0
		Jason Richardson	2007-08	3043011	612	Gerald Wallace	2009-1
	81	Raymond Felton	2008-09		552	Emeka Okafor	
	81	Emeka Okafor	2008-09		332	EIIIeka Okaior	2008-0
CONSEC	UTIVE GA	AMES PLAYED		ASSISTS	8		
Career	233	Boris Diaw	12/13/08 to 4/13/11	Career	2573	Raymond Felton	2005-1
541001	175	Emeka Okafor	3/28/07 to 4/15/09		1497	Brevin Knight	2004-0
	170	Raymond Felton	1/28/08 to 2/9/10		1100	Gerald Wallace	2004-1
Season	82		10/27/10 to 4/13/11	Season	610	Brevin Knight	2005-0
3642011	82 82	D.J. Augustin Boris Diaw		0000011	591	Brevin Knight	2004-0
			10/27/10 to 4/13/11		583	Raymond Felton	2007-0
	82	Boris Diaw	10/28/09 to 4/14/10		303	Nayillollu i citoli	2007-0
	82	Raymond Felton	10/31/08 to 4/15/09				
	82	Emeka Okafor	10/31/08 to 4/15/09	STEALS			
	82	Emeka Okafor	11/2/07 to 4/16/08	Career	827	Gerald Wallace	2004-1
	82	Jason Richardson	11/2/07 to 4/16/08	Garcer	575	Raymond Felton	2005-1
					355	Brevin Knight	2004-0
CONSEC	LITIVE GA	AMES STARTED		0			
				Season	157	Brevin Knight	2005-0
Career	233	Boris Diaw	12/13/08 to 4/13/11		144	Gerald Wallace	2006-0
	173	Emeka Okafor	3/30/07 to 4/13/09		138	Gerald Wallace	2005-0
	96	Jason Richardson	11/2/07 to 12/10/08				
Season	82	D.J. Augustin	10/27/10 to 4/13/11	TURNO	/ERS		
	82	Boris Diaw	10/27/10 to 4/13/11				
	82	Boris Diaw	10/28/09 to 4/14/10	Career	1024	Gerald Wallace	2004-1
	82	Emeka Okafor	11/2/07 to 4/16/08		1021	Raymond Felton	2005-1
	82	Jason Richardson	11/2/07 to 4/16/08		597	Emeka Okafor	2004-0
	δZ	Jason Kichardson	11/2/07 [0 4/16/08	Season	233	Stephen Jackson	2009-1
MINHITE	S PLAYE				230	Raymond Felton	2006-0
Career	16718	Gerald Wallace	2004-11		228	Raymond Felton	2008-0
	13939	Raymond Felton	2005-10	BLOCKE	D SHOTS		
	11212	Emeka Okafor	2004-09	PLOCKE	دا ۱۱۱۰ م	•	
Season	3149	Jason Richardson	2007-08	Career	621	Emeka Okafor	2004-0
Juasull					531	Gerald Wallace	2004-1
	3119	Gerald Wallace	2009-10		164	Primoz Brezec	2004-0
	3086	Raymond Felton	2008-09	Season	172	Emeka Okafor	2006-0
POINTS					138	Emeka Okafor	2007-0
	7407	Gerald Wallace	2004 11		136	Emeka Okafor	2008-0
		defaid Wallace	2004-11				
	7437		0005 10				
	5311	Raymond Felton	2005-10				
Career	5311 4630	Raymond Felton Emeka Okafor	2004-09				
Career	5311 4630 1788	Raymond Felton Emeka Okafor Jason Richardson	2004-09 2007-08				
Career Season	5311 4630	Raymond Felton Emeka Okafor	2004-09				

BOBCATS CAREER AND SEASON RECORDS continued

PERSON	IAL FOUL	ERSONAL FOULS				FREE THROWS MADE		
Career	1254	Gerald Wallace	2004-11	Career	1998	Gerald Wallace		
	1000	Emeka Okafor	2004-09		976	Raymond Felton		
	908	Raymond Felton	2005-10		898	Emeka Okafor		
Season	247	Emeka Okafor	2008-09	Season	422	Gerald Wallace		
	241	Emeka Okafor	2007-08		365	Gerald Wallace		
	241	Jason Richardson	2007-08		313	Gerald Wallace		

FIELD GOALS MADE

Career	2586	Gerald Wallace	2004-11
	1980	Raymond Felton	2005-10
	1866	Emeka Okafor	2004-09
Season	648	Jason Richardson	2007-08
	544	Stephen Jackson	2009-10
	478	Gerald Wallace	2006-07

FIELD GOALS ATTEMPTED

Career	5422	Gerald Wallace	2004-11
	4833	Raymond Felton	2005-10
	3691	Emeka Okafor	2004-09
Season	1468	Jason Richardson	2007-08
	1285	Stephen Jackson	2009-10
	1083	Raymond Felton	2008-09

FIELD GOAL PERCENTAGE*

Career	.515	Nazr Mohammed (633-1229)	2007-11
	.506	Emeka Okafor (1866-3691)	2004-09
	.502	Primoz Brezec (935-1864)	2004-08
Season	.561	Emeka Okafor (433-772)	2008-09
	.553	Nazr Mohammed (189-342)	2009-10
	.538	Gerald Wallace (317-589)	2005-06

THREE-POINT FIELD GOALS MADE

Career	375	Raymond Felton	2005-10
	330	Matt Carroll	2004-09, 2010-11
	289	D.J. Augustin	2008-11
Season	243	Jason Richardson	2007-08
	121	Stephen Jackson	2010-11
	118	Stephen Jackson	2009-10

THREE-POINT FIELD GOALS ATTEMPTED

Career	.410	Jason Richardson (270-6	58) 2007-09
	.401	Matt Carroll (330-823)	2004-09, 2010-11
	.382	D.J. Augustin (289-757)	2008-11
Season	.439	D.J. Augustin (108-246)	2008-09
	.436	Matt Carroll (105-241)	2007-08
	.419	Boris Diaw (70-167)	2008-09

THREE-POINT FIELD GOAL PERCENTAGE**

.410	Jason Richardson (270-65	58) 2007-09
.401	Matt Carroll (330-823)	2004-09, 2010-11
.382	D.J. Augustin (289-757)	2008-11
.439	D.J. Augustin (108-246)	2008-09
.436	Matt Carroll (105-241)	2007-08
.419	Boris Diaw (70-167)	2008-09
	.401 .382 .439 .436	.401 Matt Carroll (330-823) .382 D.J. Augustin (289-757) .439 D.J. Augustin (108-246) .436 Matt Carroll (105-241)

Caraar	1998	Carald Wallage	2004-11
Career	1996	Gerald Wallace	2004-11
	976	Raymond Felton	2005-10
	898	Emeka Okafor	2004-09
Season	422	Gerald Wallace	2009-10
	365	Gerald Wallace	2008-09
	313	Gerald Wallace	2007-08

FREE THROWS ATTEMPTED

Career	2752	Gerald Wallace	2004-11
	1506	Emeka Okafor	2004-09
	1248	Raymond Felton	2005-10
Season	544	Gerald Wallace	2009-10
	454	Gerald Wallace	2008-09
	447	Gerald Wallace	2006-07

FREE THROW PERCENTAGE***


Career	.876	D.J. Augustin (579-661)	2008-11
	.843	Matt Carroll (563-668)	2004-09, 2010-11
	.818	Brevin Knight (522-638)	2004-07
Season	.906	D.J. Augustin (269-297)	2010-11
	.904	Matt Carroll (188-208)	2006-07
	.893	D.J. Augustin (208-233)	2008-09

DOUBLE-DOUBLES

Career	179	Emeka Okafor	2004-08
	109	Gerald Wallace	2004-11
	53	Raymond Felton	2005-08
Season	47	Emeka Okafor	2004-05
	39	Emeka Okafor	2008-09
	39	Emeka Okafor	2007-08

^{*}career min 500 att/season min 200 att

^{***} career min 300 att/season min 150 att



^{**}career min 250 att/season min 100 att

HISTORY

TIME WARNER CABLE ARENA FIRSTS

NOVEMBER 5, 2005 VS. BOSTON

First Win	Charlotte Bobcats 107, Boston Celtics 105 (OT)		
First Starting Lineups		Boston: Delonte West, Ricky Davis, Mark Blount, Raef LaFrentz, Paul Pierce Charlotte: Brevin Knight, Matt Carroll, Primoz Brezec, Emeka Okafor, Gerald Wallace	
First Point Scored	Ricky Davis (Boston)	11:44 of the first quarter (Jump shot)	
First FGA	Ricky Davis (Boston)	11:44 of the first quarter (Jump shot)	
First FGM	Ricky Davis (Boston)	11:44 of the first quarter (Jump shot)	
First FTA	Delonte West (Boston)	8:05 of the first quarter	
First FTM	Delonte West (Boston)	8:05 of the first quarter	
First 3PA	Delonte West (Boston)	8:54 of the first quarter	
First 3PM	Delonte West (Boston)	8:54 of the first quarter	
First Dunk	Gerald Wallace (Charlotte)	10:49 of the first quarter	
First Rebound	Emeka Okafor (Charlotte)	11:20 of the first quarter (Matt Carroll miss)	
First Offensive Rebound	Emeka Okafor (Charlotte)	11:20 of the first quarter (Matt Carroll miss)	
First Defensive Rebound	Ricky Davis (Boston)	11:02 of the first quarter (Emeka Okafor miss)	
First Assist	Delonte West (Boston)	11:44 of the first quarter (Ricky Davis basket)	
First Steal	Gerald Wallace (Charlotte)	10:53 of the first quarter (Mark Blount)	
First Turnover	Mark Blount (Boston)	11:02 of the first quarter (Bad pass)	
First Block	Delonte West (Boston)	5:57 of the second quarter (Brevin Knight)	
First Substitution	Jumaine Jones for Emeka Okafor (Charlotte)	3:07 of the first quarter	
First Personal Foul	Matt Carroll	11:51 of the first quarter	



NBA

TIME WARNER CABLE ARENA TEAM HIGHS

POINTS				FIELD G	DALS MA	DE	
Game	133	Charlotte vs. L.A. Lakers***	12/29/06	Game	51	Charlotte vs. Washington	4/3/07
	125	Charlotte vs. Phoenix	1/16/10	Half	30	Chicago (1st)	3/31/06
	125	Charlotte vs. Atlanta	3/28/06	Quarter	18	Toronto (1st)	3/31/08
lalf	74	Charlotte vs. Phoenix (1st)	1/16/10	Overtime	6	New York (2nd)	10/30/09
\aukau	72 43	Minnesota (2nd) Charlotte vs. Phoenix (1st)	4/8/08 1/16/10		6	New Jersey (1st)	12/27/08
Quarter	43	Denver (2nd)	1/14/08	FIFLD GO	TTA 2 IAC	EMPTED	
Overtime	21	Portland (1st)	2/9/07	Game	112		12/29/06
/ictory Margin		Charlotte vs. Miami (104-65)	1/20/10	Half	54	Charlotte vs. L.A. Lakers*** Denver (1st)	11/12/06
				Quarter	31	Golden State (2nd)	3/8/06
REBOUNDS	5			Overtime	12	New Jersey (1st)	12/3/10
ame	64	Charlotte vs. L.A. Lakers***	12/29/06		12	Boston (1st)	11/5/05
lalf	35	Charlotte vs. New Jersey (1st)	12/3/10				
Quarter	35 22	Charlotte vs. Philadelphia (2nd)	2/8/06 3/8/06			CENTAGE	
)vertime	7	Golden State (2nd) Charlotte vs. New Jersey (1st)	12/3/10	Game	.646	Charlotte vs. Atlanta (42-65)	1/20/07
7401111110	7	New Jersey (1st)	12/3/10	Half Quarter	.719 .867	Washington (1st) (23-32)	12/27/06 2/10/06
	7	Charlotte vs. Houston (2nd)	1/10/06	Overtime	.750	Toronto (3rd) (13-15) Charlotte vs. Chicago (1st) (3-4)	12/16/08
				Overtime	.700	onanotto vs. omougo (13t) (0 4)	12/10/00
OFFENSIVE				THREE-F	POINT FIE	ELD GOALS MADE	
Game	23	Charlotte vs. Phoenix	11/6/07	Game	14	Orlando	1/23/10
lane Laif	23 15	Charlotte vs. Phoenix	11/6/07		14	Charlotte vs. Orlando	3/12/07
lalf	15	Charlotte vs. New Jersey (1st) Charlotte vs. Phoenix (2nd)	12/3/10 11/6/07	Half	8	Charlotte vs. Denver (2nd)	12/7/10
	15	Charlotte vs. Milwaukee (2nd)	1/15/07		8	Orlando (1st) Charlotte vs. Sacramento (1st)	2/20/09 2/22/08
Quarter	13	Golden State (2nd)	3/8/06		8	Charlotte vs. New York (1st)	3/11/06
)vertime	4	Three times		Quarter	7	Washington (1st)	12/26/07
				Overtime	3	Orlando (1st)	4/6/11
DEFENSIVE							
Game	45	Charlotte vs. New Jersey*	12/3/10	THREE-F		ELD GOALS ATTEMPTED	
Half Duarter	26 17	New Orleans (1st)	12/28/07 2/8/08	Game	29	Indiana	10/29/10
Quarter Overtime	7	New Jersey (1st) Charlotte vs. New Jersey (1st)	12/3/10		29	Charlotte vs. Washington	11/21/07
JVCILIIIIC	,	Glialiotte vs. New Jersey (1st)	12/3/10	Half	29 21	Charlotte vs. Milwaukee Orlando (1st)	1/13/06 2/20/09
ASSISTS				Quarter	13	Charlotte vs. New York (4th)	12/30/09
Game	39	Charlotte vs. Orlando	3/12/07	Overtime	5	Detroit (1st)	1/12/08
Half	21	Charlotte vs. Phoenix (2nd)	11/20/10	0.01011110	·	2011011 (101)	1, 12, 00
iuii	21	Charlotte vs. Washington (1st)	4/3/07	THREE-F	OINT FIE	ELD GOAL PERCENTAGE	
	21	Charlotte vs. Orlando (1st)	3/12/07	Game	.750	Atlanta (6-8)	2/13/08
Quarter	14	Charlotte vs. Atlanta (1st)	3/6/09	Half	1.000	Charlotte vs. Orlando (2nd) (4-4)	4/6/11
Overtime	5	New Jersey (1st)	3/24/07		1.000	Charlotte vs. Washington (2nd) (2-	
					1.000	Charlotte vs. Miami (1st) (4-4)	2/4/11
STEALS					1.000 1.000	Charlotte vs. Boston (2nd) (4-4) Charlotte vs. Boston (1st) (1-1)	11/24/07 11/5/05
Game	19	Charlotte vs. Milwaukee	1/13/06	Quarter	1.000	Several times	11/3/03
Half	12	Denver (1st)	11/12/06	Overtime	1.000	Atlanta (1st) (2-2)	2/13/08
)	12 9	Charlotte vs. Milwaukee (2nd) Charlotte vs. Miami (4th)	1/13/06 11/12/05	0.01.11110	1.000	Charlotte vs. Cleveland (1st) (2-2)	3/20/07
Quarter Overtime	3	Charlotte vs. Washington (1st)	11/12/05				
, voitimo	o	onanotte vs. Mashington (13t)	11/21/07	FREE TH	ROWS M	ADE	
ΓURNOVER	S			Game	38	Charlotte vs. Dallas	11/11/05
Game	29	Charlotte vs. Denver	11/12/06	Half	26	Charlotte vs. Cleveland (2nd)	12/8/07
Half	16	Charlotte vs. Boston (1st)	11/29/08	Ouertor	26 21	Atlanta (2nd) Charlotte vs. Cleveland (4th)	2/1/06 12/8/07
	16	Charlotte vs. Denver (1st)	11/12/06	Quarter Overtime	14	Portland (1st)	2/9/07
Quarter	11	Minnesota (2nd)	4/4/06	0.01111110	1.7		210101
Overtime	4	Boston (1st)	1/6/09	FREE TH	ROWS AT	TEMPTED	
BLOCKED S	SHOTS			Game	52	Charlotte vs. Dallas	11/11/05
Same	16	Charlotte vs. Toronto	11/25/09	Half	33	Atlanta (2nd)	2/1/06
lalle	11	Charlotte vs. Toronto (2nd)	12/14/10	Quarter	27	Charlotte vs. Milwaukee (4th)	11/2/07
uarter	7	Charlotte vs. Detroit (2nd)	12/27/10	Overtime	19	Portland (1st)	2/9/07
	7	Charlotte vs. Toronto (4th)	12/14/10	EDEE TH	DOW DE	ROENTAGE	
	7	Charlotte vs. Minnesota (2nd)	3/24/10			RCENTAGE	40100:
	7	Charlotte vs. Boston (3rd)	12/16/06	Game	1.000	L.A. Clippers (22-22)	12/23/05
Overtime	4	Sacramento (1st)	2/22/08	Half Quarter	1.000 1.000	Several times Several times	
PERSONAL	FOLLIS			Overtime	1.000	Several times	
			11/5/05	Overtime	1.000	Sorti di timo	
	39	Boston*	11/5/05	*Denotes N	umber of Ov	vertime Periods	
Same Half	22						
Same Half	22	Utah (2nd) Charlotte vs. New York (2nd)	11/7/05				
	22 21 16	Utah (2nd) Charlotte vs. New York (2nd) Milwaukee (4th)	4/18/07 11/2/07				

TIME WARNER CABLE ARENA TEAM LOWS

POINTS				FIELD GO	ALS MA	DE	
Game	62	Charlotte vs. Boston	12/11/10	Game	21	Charlotte vs. Toronto	2/10/0
	62	Charlotte vs. Houston	12/8/06	Half	8	Charlotte vs. New Jersey (1st)	11/2/0
lalf	26	Charlotte vs. Detroit (1st)	12/17/05	Quarter	2	New Jersey (3rd)	11/2/0
uarter	7	New Jersey (3rd)	11/2/09		2	New York (4th)	1/31/0
vertime	2	Boston (1st)	11/5/05	0	2	Orlando (4th)	1/20/0
REBOUND	S			Overtime	1 1	Charlotte vs. Sacramento (1st) Sacramento (1st)	2/22/0 12/19/0
ame	25	Charlotte vs. Atlanta	1/20/07		1	Boston (1st)	11/5/0
alf	9	Charlotte vs. New York (2nd)	4/18/07				
uarter	1	Charlotte vs. Atlanta (2nd)	1/20/07	FIELD GO	ALS ATT	TEMPTED	
vertime	1	New Jersey (1st)	12/27/08	Game	59	Charlotte vs. Detroit	11/3/0
	1	Houston (2nd)	1/10/06	Half	26	Charlotte vs. Detroit (2nd)	11/3/0
FFENSIV	E REBO	UNDS		Quarter Overtime	8 4	Indiana (4th) Charlotte vs. Boston (1st)	11/16/0
ame	1	Charlotte vs. Chicago	1/5/10		4	Charlotte vs. Chicago (1st)	12/16/0
lalf	Ô	Miami (2nd)	4/3/09		4	Charlotte vs. Atlanta (1st)	2/13/0
	0	Indiana (1st)	3/21/09				
	0	Cleveland (2nd)	12/6/08			CENTAGE	
Quarter (0	Several times		Game	.284	Charlotte vs. Houston (23-81)	12/8/0
)vertime	0	Several times		Half	.190	New Jersey (1st)	11/2/0
DEFENSIV	E DEBO	LINDS		Quarter Overtime	.125	Orlando (4th) (2-16) Boston (1st) (1-12)	1/20/0 11/5/0
ame	16	Miami	11/1/08	Overtime	.003	DOSTOII (15t) (1-12)	11/3/0
iaille Ialf	6	Miami (1st)	11/1/08	THREE-P	OINT FIE	ELD GOALS MADE	
Quarter	1	Charlotte vs. New York (4th)	11/23/05	Game	1	Seven times	
Overtime	Ō	Charlotte vs. New Jersey (1st)	3/24/07	Half	Ō	Several times	
	0	Milwaukee (1st)	4/02/10	Quarter	0	Several times	
ASSISTS				Overtime	0	Several times	
ame	8	Portland	11/14/09	THREE-P	OINT FIE	ELD GOALS ATTEMPTED	
lalf	1	Boston (2nd)	1/6/09	Game	1	Atlanta	1/20/0
)uarter	Ō	Boston (4th)	1/6/09	Half	Ō	Atlanta (1st)	1/20/0
	0	Milwaukee (2nd)	11/22/08	Quarter	0	Several times	
	0	Miami (3rd)	4/10/07	Overtime	0	Charlotte vs. New Jersey (1st)	12/27/0
	0	Philadelphia (3rd)	2/23/07		0	Charlotte vs. Chicago (1st)	12/16/0
)vertime	0	Charlotte vs. Sacramento (1st) Charlotte vs. Atlanta (1st)	2/22/08 2/13/08		0	Charlotte vs. Houston (2nd)	1/10/0
	0	L.A. Lakers (2nd)	12/29/06	THREE D	OINT EIG	ELD GOAL PERCENTAGE	
	0	Charlotte vs. Miami (1st)	3/6/06	Game	.091	Charlotte vs. Boston (1-11)	12/11/1
				Gaille	.091	Charlotte vs. Dallas (1-11)	11/20/0
STEALS				Half	.000	Several times	11,20,0
Game	0	Charlotte vs. Atlanta	3/6/09	Quarter	.000	Several times	
lalf	0	Several times		Overtime	.000	Several times	
Quarter (0	Several times					
vertime	0	Several times		FREE TH			
URNOVER	25			Game Half	4 1	L.A. Lakers L.A. Clippers (1st)	3/31/0 3/12/1
ame	5	New Jersev	2/11/11	IIaII	1	Charlotte vs. New Jersey (1st)	2/8/0
lalf	1	Six times	2/11/11		î	Charlotte vs. San Antonio (1st)	1/21/0
luarter	0	Several times			ī	Charlotte vs. Indiana (1st)	4/15/0
)vertime	Ö	Several times		Quarter	0	Several times	
				Overtime	0	Several times	
BLOCKED Game	SHOTS	Seattle	11/10/06	FREE TH	ROWS A	ГТЕМРТЕО	
adille.	0	Charlotte vs. Toronto	2/10/06	Game	6	L.A. Lakers	3/31/0
lalf	0	Several times	2/10/00	Half	1	Charlotte vs. Chicago (1st)	3/9/1
Quarter	0	Several times			1	L.A. Clippers (1st)	3/12/1
vertime	0	Several times		Quarter	0	Several times	
PERSONAL	FOULS			Overtime	U	Several times	
iame	9	Memphis	1/19/08	FREE TH	ROW PE	RCENTAGE	
lalf	1	Four times	2, 23, 00	Game	.375	Chicago (6-16)	12/28/0
Quarter	0	Four times		Half	.200	Miami (1st) (1-5)	4/3/0
)vertime	0	Charlotte vs. Orlando (1st)	4/6/11	Quarter	.000	Several times	
	0	New York (1st)	10/30/09	Overtime	.000	Charlotte vs. Boston (1st) (0-2)	11/5/0
	0	Charlotte vs. Portland (1st) L.A. Lakers (2nd)	1/17/09 12/29/06	*D		vertime Periods	

NBA

POINTS				BLOCKED	SHOTS	continued
Game	58 50		12/29/06 12/20/08	Quarter	5 5	Emeka Okafor vs. Dallas (2nd) 11/20/06 Tony Battie vs. Orlando (1st) 1/20/06
Half	27	Kobe Bryant vs. L.A. Lakers (1st)	12/29/06	Overtime	2	Jameer Nelson vs. Orlando (1st) 4/6/11
	27	Gerald Wallace vs. Atlanta (2nd)	3/28/06		2	Emeka Okafor vs. Atlanta (1st) 2/13/08
Quarter	18 18	Andrew Bogut vs. Milwaukee (1st) Stephen Jackson vs. Portland (4th)	3/28/11 3/11/11		2	Andray Blatche vs. Washington (1st) 11/21/07
	18	Gerald Wallace vs. Washington (3rd)			2	Kwame Brown vs. L.A. Lakers (2nd) 12/29/06
	18	Gerald Wallace vs. Atlanta (4th)	3/28/06	PERSONAL	FOUL	S
Overtime	12	Jarrett Jack vs. Portland (1st)	2/9/07	Game	6	Several times
REBOUND	S			Half Quarter	5 5	Several times Brevin Knight vs. Utah (4th) 11/14/08
Game	25	Emeka Okafor vs. L.A. Lakers***	12/29/06	quarter	5	Derek Anderson vs. New York (4th) 4/18/07
Half	14	Emeka Okafor vs. New Jersey (2nd)	1/17/07	Overtime	5	Matt Carroll vs. Portland (1st) 2/9/07
Quarter	11 4	Marcus Camby vs. Denver (3rd)	1/14/08	FIELD COA	10 144	
Overtime	4	Emeka Okafor vs. Sacramento (1st) Gerald Wallace vs. Portland (1st)	2/22/08 2/9/07	FIELD GOA		
		acrara manaco ro: i ornama (100)	2,0,0,	Game Half	22 12	Kobe Bryant vs. L.A. Lakers*** 12/29/06 Al Jefferson vs. Minnesota (2nd) 4/8/08
OFFENSIV	E REBO	UNDS		Quarter	9	Andrew Bogut vs. Milwaukee (1st) 3/28/11
Game	9	Emeka Okafor vs. Philadelphia	1/26/08		9	Gerald Wallace vs. Milwaukee (3rd) 11/2/07
	9 9		12/21/07	Overtime	4	Shaquille O'Neal vs. Miami (1st) 3/6/06
	9		11/12/06 12/23/05	FIELD GOA	I C ATT	EMPTED
Half	9		12/21/07	Game	45	Kobe Bryant vs. L.A. Lakers*** 12/29/06
Quarter	8	David Lee vs. New York (4th)	12/21/07	Half	21	LeBron James vs. Cleveland (2nd) 3/20/07
Overtime	3	Kendrick Perkins vs. Boston (1st)	1/6/09	Quarter	13	D.J. Augustin vs. Washington (3rd) 4/3/11
	3	Gerald Wallace vs. Cleveland (1st) Ricky Davis vs. Boston (1st)	3/24/07 11/5/05		13	Allen Iverson vs. Philadelphia (3rd) 2/8/06
	J	Nicky Davis Vs. Dostoii (15t)	11/3/03	Overtime	5	Dante Cunningham vs. Orlando (1st) 4/6/11
DEFENSIV	E REBO	UNDS			5 5	Richard Hamilton vs. Detroit (1st) 1/12/08 Raymond Felton vs. Cleveland (1st) 3/20/07
Game	19	Emeka Okafor vs. L.A. Lakers***	12/29/06		0	Raymond Telebii vs. Olevelana (15t) 0/20/07
	19	Chris Kaman vs. L.A. Clippers	12/23/05	THREE-PO	INT FIE	LD GOALS MADE
Half	12	Chris Kaman vs. L.A. Clippers (2nd)		Game	7	Jason Richardson vs. Philadelphia 1/26/08
Quarter	8	Nazr Mohammed vs. Miami (4th) Jason Kidd vs. New Jersey (1st)	3/22/08 2/8/08	Half	5	Matt Carroll vs. Atlanta (2nd) 3/7/08
	8		12/10/06		5	Jason Richardson vs. Philadelphia (2nd) 1/26/08
	8	Kevin Garnett vs. Minnesota (3rd)	4/4/06		5	Jason Richardson vs. Washington (1st) 12/26/07 Matt Carroll vs. Milwaukee (1st) 1/15/07
	8	David Lee vs. New York (4th)	3/11/06		5 5	Gerald Wallace vs. New York (2nd) 11/23/05
Overtime	8 4	Chris Kaman vs. L.A. Clippers (3rd) Gerald Wallace vs. Portland (1st)	2/9/07	Quarter	4	Jason Richardson vs. Washington (1st) 12/26/07
Overtille	4	delaid Wallace VS. I Ultialid (15t)	2/3/0/		4	Jason Richardson vs. Seattle (3rd) 11/17/07 Matt Carroll vs. Minnesota (2nd) 4/4/06
ASSISTS					4	Matt Carroll vs. Minnesota (2nd) 4/4/06 Jumaine Jones vs. New York (1st) 3/11/06
Game	18	Brevin Knight vs. Houston **	1/10/06	Overtime	2	Gerald Wallace vs. Indiana (1st) 12/31/07
Half	11	D.J. Augustin vs. Detroit (1st)	4/10/11			
	11 11	Raymond Felton vs. Washington (1st) Brevin Knight vs. Houston (2nd)	4/3/07 1/10/06			ELD GOALS ATTEMPTED
Quarter	9	D.J. Augustin vs. Detroit (1st)	4/10/11	Game	13	Stephen Jackson vs. Utah 11/13/10
Overtime	3	Brevin Knight vs. Houston (1st)	1/10/06	Half	13 9	Rashard Lewis vs. Orlando 1/23/10 Stephen Jackson vs. Denver (2nd) 12/7/10
				Hall	9	V. Radmanovic vs. Washington (2nd) 2/11/09
STEALS					9	A. Igoudala vs. Philadelphia (2nd) 4/16/08
Game	8	Gerald Wallace vs. Milwaukee	1/13/06	0	9 7	D. Stevenson vs. Washington (2nd) 3/8/08
Half	8 7	Morris Peterson vs. Toronto Morris Peterson vs. Toronto (2nd)	2/10/06 2/10/06	Quarter Overtime	4	A. Igoudala vs. Philadelphia (3rd) 4/16/08 Richard Hamilton vs. Detroit (1st) 1/12/08
Quarter	5	Chris Paul vs. New Orleans (4th)	11/7/08	OVERTIME	4	Michard Hammon VS. Detroit (13t) 1/12/00
	5	Gerald Wallace vs. Milwaukee (3rd)	1/13/06	FREE THR	OWS M	ADE
Overtime	2	Devin Harris vs. New Jersey (1st)	12/27/08	Game	18	Marvin Williams vs. Atlanta 2/6/09
TURNOVEI	ne			Half	16	Marvin Williams vs. Atlanta (2nd) 2/6/09
Game	9	Otrobon Indiana Data it	10/07/10	Quarter	11	Raymond Felton vs. Cleveland (4th) 12/8/07
Gaille	9	Stephen Jackson vs. Detroit Rajon Rondo vs. Boston	12/27/10 1/7/09	Overtime	9	Jarrett Jack vs. Portland (1st) 2/9/07
	9	Raymond Felton vs. Cleveland*	3/20/07	FREE THR	OWS AT	TEMPTED
Half	6	Brook Lopez vs. New Jersey (2nd)	11/2/09	Game	22	Gerald Wallace vs. Indiana* 12/31/07
	6	Boris Diaw vs. Sacramento (2nd)	3/18/09	Ga	22	Dwyane Wade vs. Miami 11/25/06
	6 6	Gerald Wallace vs. Milwaukee (2nd) Brevin Knight vs. L.A. Lakers (2nd)	1/6/08 2/3/06	Half	19	Dwyane Wade vs. Miami (2nd) 11/25/06
	6	Raymond Felton vs. L.A. Lakers (2nd)	1/16/06	Quarter	13	Dwight Howard vs. Orlando (4th) 12/14/07
Quarter	5	Gerald Wallace vs. Indiana (3rd)	1/18/06	Overtime	12	Jarrett Jack vs. Portland (1st) 2/9/07
	5	Raymond Felton vs. New Orleans (2nd)	1/16/06	MINUTES		
Overtime	3	Kwame Brown vs. L.A. Lakers (3rd)	12/29/06	Game	57	Raymond Felton vs. L.A. Lakers*** 12/29/06
BLOCKED	SHOTE			danie	56	Chris Duhon vs. New York** 10/31/09
		Emoko Okofor vo. Posten	12/16/00		56	David Wesley vs. Houston** 1/10/06
Game	8		12/16/06 11/20/06	**		
Half	6		11/20/06	* Denotes Nur	nber of O	vertime Periods
1 4						





Presbyterian Hospital has been named one of the 50 best hospitals in America.*

Based on national hospital rankings for quality patient care, Presbyterian Hospital joins the elite 50 best list along with nationally renowned medical centers such as Johns Hopkins, Cleveland Clinic and Mayo Clinic. Presbyterian Hospital is the only hospital in the region on the "best hospitals" list for 2011. Thanks to all of our staff for delivering exceptionally high-quality care.

www.presbyterian.org/quality.



Remarkable People. Remarkable Medicine.





bobcats.com



2010 FIRST ROUND VS ORLANDO MAGIC

				FIE	LD GO	ALS	3-1	POINT	FG	FRE	E THR	ows	RE	BOUN	DS								
PLAYER	G	GS	MIN	FG	FGA	PCT	FG	FGA	PCT	FT	FTA	PCT	OFF	DEF	TOT	AST	PF	DQ	STL	T0	BLK	PTS	AVG
Jackson	4	4	156	24	67	.358	3	18	.167	21	26	.808	6	14	20	15	13	0	5	17	1	72	18.0
Wallace	4	4	164	21	44	.477	5	11	.455	23	35	.657	2	34	36	9	9	0	5	3	6	70	17.5
Felton	4	4	130	17	42	.405	4	13	.308	9	12	.750	3	7	10	20	8	0	2	6	0	47	11.8
Thomas	4	0	68	15	24	.625	0	0		5	6	.833	6	16	22	2	9	0	2	4	2	35	8.8
Diaw	4	4	152	14	28	.500	1	9	.111	1	2	.500	7	13	20	16	11	0	1	12	3	30	7.5
Hughes	4	0	58	8	17	.471	4	10	.400	4	7	.571	1	12	13	6	8	0	0	3	0	24	6.0
Mohammed	4	0	48	11	19	.579	0	0		2	3	.667	5	3	8	2	13	0	1	1	2	24	6.0
Augustin	4	0	73	5	17	.294	2	6	.333	5	6	.833	1	3	4	7	4	0	1	4	1	17	4.3
Chandler	4	0	60	6	11	.545	0	0		2	3	.667	3	7	10	2	16	1	2	4	3	14	3.5
Ratliff	4	4	47	3	8	.375	0	0		1	2	.500	0	3	3	1	15	0	2	2	0	7	1.8
Brown	2	0	1	1	1	1.000	0	0		0	0		0	0	0	0	0	0	0	0	0	2	1.0
Graham	2	0	5	0	4	.000	0	1	.000	0	0		0	0	0	1	1	0	1	1	0	0	0.0
BOBCATS	4	-	960	125	282	.443	19	68	.279	73	102	.716	34	112	146	81	107	1	22	62	18	342	85.5
MAGIC	4	-	960	121	275	.440	45	120	.375	92	129	.713	37	114	151	62	94	4	31	51	26	379	94.8

	SINGLE-GAME HIGHS						AVERAGE PER GAME						CAREER HIGHS (C=SET, T=TIED THIS SERIES)									
PLAYER	MIN	REB	AST	ST	TO	BL	PTS	MIN	REB	AST	STL	T0	BLK	PTS		FG	FGA	FT	FTA	REB	AST	PTS
Jackson	42	9	8	3	7	1	27	39.0	5.0	3.8	1.25	4.3	0.25	18.0		10T	20T	12	15	10	8C	33
Wallace	43	17	4	3	1	4	25	41.0	9.0	2.3	1.25	0.8	1.50	17.5		80	13C	9C	13C	17C	4C	25C
Felton	35	4	6	1	2	0	19	32.5	2.5	5.0	0.50	1.5	0.00	11.8		7C	14C	3C	5C	4C	6C	19C
Thomas	29	9	1	1	2	2	21	17.0	5.5	0.5	0.50	1.0	0.50	8.8		90	16	8	11	10	2	21C
Diaw	43	7	6	1	5	2	13	38.0	5.0	4.0	0.25	3.0	0.75	7.5		13	23	11	11	11	9	34
Hughes	20	4	2	0	2	0	14	14.5	3.3	1.5	0.00	0.8	0.00	6.0		11	24	10	14	10	12	33
Mohammed	16	3	1	1	1	1	10	12.0	2.0	0.5	0.25	0.3	0.50	6.0		8	11	8	10	15	1T	19
Augustin	23	2	3	1	2	1	6	18.3	1.0	1.8	0.25	1.0	0.25	4.3		20	6C	3C	3C	2C	3C	6C
Chandler	20	5	2	2	2	1	6	15.0	2.5	0.5	0.50	1.0	0.75	3.5		9	11	11	15	15	3	22
Ratliff	18	2	1	1	1	0	5	11.8	0.8	0.3	0.50	0.5	0.00	1.8		10	16	6	7	12	2	26
Brown	1	0	0	0	0	0	2	0.5	0.0	0.0	0.00	0.0	0.00	1.0		10	10	00	00	00	00	2C
Graham	4	0	1	1	1	0	0	2.5	0.0	0.5	0.50	0.5	0.00	0.0		00	3C	00	00	0C	10	00
BOBCATS	240	41	27	10	21	6	90	240.0	36.5	20.3	5.50	15.5	4.50	85.5		33C	74C	21C	33C	41C	27C	90C
OPPONENTS	240	43	18	11	21	10	99	240.0	37.8	15.5	7.75	12.8	6.50	94.8		33C	74C	30C	42C	43C	18C	99C

BOBCATS TEAM HIGHS

POINTS				FIELD G	OALS AT	TEMPTED	
Game	90	vs. Orlando	4/26/10	Game	74	vs. Orlando	4/24/10
	89	at Orlando	4/18/10	Half	41	at Orlando (1st)	4/18/10
Half	47	at Orlando(2nd)	4/21/10	Quarter	22	vs. Orlando (1st)	4/26/10
Quarter	27	vs. Orlando (1st)	4/24/10		22	at Orlando (1st)	4/18/10
REBOUNI	DS			FIELD G	OAL PER	CENTAGE	
Game	41	at Orlando	4/18/10	Game	.465	at Orlando (33-71)	4/18/10
Half	21	at Orlando (2nd)	4/18/10	Half	.514	at Orlando (2nd) (18-35)	4/21/10
Quarter	12	at Orlando (3rd)	4/18/10	Quarter	.625 .625	vs. Orlando (3rd) (10-16) at Orlando (4th) (10-16)	4/26/10 4/21/10
OFFENSI	VE REB	OUNDS					7/21/10
Game	11	at Orlando	4/21/10	THREE-I	POINT FI	ELD GOALS MADE	
Half	7	at Orlando (1st)	4/18/10	Game	6	at Orlando	4/21/10
Quarter	4	at Orlando (1st)	4/18/10	Half	4	vs. Orlando (1st)	4/26/10
	4	at Orlando (3rd)	4/21/10		4	at Orlando (2nd)	4/21/10
				Quarter	3	vs. Orlando (1st)	4/26/10
DEFENSI	VE REB	OUNDS			3	at Orlando (3rd)	4/21/10
Game	31	at Orlando	4/18/10	THREF-	POINT FI	ELD GOAL ATTEMPTED	
Half	18	at Orlando (2nd)	4/18/10				
Quarter	11	at Orlando (3rd)	4/18/10	Game	23	vs. Orlando	4/24/10
				Half	13	vs. Orlando (2nd)	4/24/10
ASSISTS				Quarter	7	vs. Orlando (3rd)	2/24/10
	0.7	0.11	4/00/10		7	at Orlando (3rd)	4/21/10
Game	27	vs. Orlando	4/26/10				
Half	14	vs. Orlando (2nd)	4/26/10	THREE-I	POINT FI	ELD GOAL PERCENTAGE	
Quarter	9	vs. Orlando (3rd)	4/26/10	Game	.429	at Orlando (6-14)	4/21/10
CTEALC				Half	.444	at Orlando (2nd) (4-9)	4/21/10
STEALS				Quarter	.600	vs. Orlando (1st) (3-5)	4/26/10
Game	10	vs. Orlando	4/24/10			(, (,	
Half	7	vs. Orlando (1st)	4/24/10	FREE TH	IDOME I	MADE	
Quarter	4	vs. Orlando (1st)	4/24/10				
				Game	21	vs. Orlando	4/26/10
TURNOVE	ERS			Half	16	at Orlando (2nd)	4/18/10
Game	19	at Orlando	4/01/10	Quarter	11	vs. Orlando (4th)	4/26/10
			4/21/10		11	at Orlando (3rd)	4/18/10
Half	13 7	at Orlando (1st)	4/21/10				
Quarter	7	vs. Orlando (2nd)	4/24/10	FREE TH	ROWS A	TTEMPTED	
	7	at Orlando (2nd)	4/21/10	Como	33	vo Orlanda	1/20/10
	1	at Orlando (3rd)	4/18/10	Game		vs. Orlando	4/26/10
				Half	22	at Orlando (2nd)	4/18/10
BLOCKED	SHOTS	S		Quarter	15 15	vs. Orlando (4th) at Orlando (3rd)	4/26/10 4/18/10
Game	7	at Orlando	4/18/10		10		., 13/10
Half	5	at Orlando (2nd)	4/18/10	EDEE TI	IDOM DE	RCENTAGE	
Quarter	4	at Orlando (3rd)	4/18/10	Game	.826	vs. Orlando (19-23)	4/24/10
PERSONA	AL FOUI	_S		Half	.857	vs. Orlando (16-22)	4/24/10
			4/00/10	Quarter	1.000	vs. Orlando (3-3)	4/24/10
Game	29	vs. Orlando	4/26/10		1.000	at Orlando (4-4)	4/21/10
	29	at Orlando	4/21/10				
Half	20	vs. Orlando (2nd)	4/26/10				
Quarter	13	vs. Orlando (4th)	4/24/10				
	13	vs. Orlando (4th)	4/26/10				
FIELD GO	ALS MA	ADE					
Game	33	at Orlando	4/18/10				
Half	19	at Orlando (1st)	4/18/10				
Quarter	11	vs. Orlando (1st)	4/24/10				
		(22)					

NBA

BOBCATS TEAM LOWS

POINTS				FIELD G	OALS AT	TEMPTED	
Game	77	at Orlando	4/21/10	Game	66	at Orlando	4/21/10
	86	vs. Orlando	4/24/10	Half	30	at Orlando (2nd)	4/18/10
Half	30	at Orlando (1st)	4/21/10	Quarter	10	at Orlando (3rd)	4/18/10
Quarter	14	at Orlando (1st)	4/21/10				
REBOUND	20				OAL PER	CENTAGE	
	33	vs. Orlando	4/24/10	Game	.419	vs. Orlando (31-74)	4/24/10
Game Half	33 15	vs. Orlando vs. Orlando (2nd)	4/24/10 4/24/10	Half Quarter	.355 .278	at Orlando (1st) (11-32) vs. Orlando (4th) (5-18)	4/21/10 4/26/10
Quarter	4	vs. Orlando (3rd)	4/24/10	Quarter	.270	V3. Orialido (4til) (3=10)	4/20/10
quartor	-	vs. orialido (ora)	4/24/10	THREE-E	POINT FI	ELD GOALS MADE	
OFFENSIV	E REB	DUNDS		Game	3	at Orlando	4/18/10
Game	6	vs. Orlando	4/24/10	Half	1	vs. Orlando (2nd)	4/26/10
Half	1	vs. Orlando (2nd)	4/24/10		1	at Orlando (1st)	4/18/10
Quarter	0	vs. Orlando (3rd)	4/24/10	Quarter	0	Five times	
DEFENSIV	/F RFR	OUNDS		THREE-E	POINT FI	ELD GOALS ATTEMPTED	
Game	25	at Orlando	4/21/10	Game	12	at Orlando	4/18/10
Half	12	at Orlando (2nd)	4/21/10	Half	5	at Orlando (1st)	4/16/10
Quarter	4	vs. Orlando (3rd)	4/24/10	riail	5	at Orlando (1st)	4/21/10
quartor	-	vs. orialido (ora)	4724710	Quarter	0	vs. Orlando (4th)	4/24/1
ASSISTS							
Game	17	vs. Orlando	4/24/10	THREE-F	POINT FI	ELD GOAL PERCENTAGE	
Half	6	at Orlando (1st)	4/21/10	Game	.217	vs. Orlando (5-23)	4/24/10
	6	at Orlando (2nd)	4/18/10	Half	.125	vs. Orlando (1-8)	4/26/10
Quarter	1	at Orlando (1st)	4/21/10	Quarter	.000	Five times	
STEALS				FREE TH	IROWS N	MADE	
Game	2	vs. Orlando	4/26/10	Game	13	at Orlando	4/21/10
Half	0	vs. Orlando (2nd)	4/26/10	Half	4	at Orlando (1st)	4/18/10
Quarter	0	Six times		Quarter	0	at Orlando (1st)	4/18/10
TURNOVE	RS			FREE TH	IROWS A	TTEMPTED	
Game	10	vs. Orlando	4/26/10	Game	18	at Orlando	4/21/10
Half	5	vs. Orlando (2nd)	4/26/10	Half	6	at Orlando (1st)	4/18/10
	5	vs. Orlando (1st)	4/26/10	Quarter	0	at Orlando (1st)	4/18/10
Quarter	1	vs. Orlando (1st)	4/24/10				
	1	at Orlando (4th)	4/18/10	FREE TH	IROW PE	RCENTAGE	
BLOCKED	SHOTS			Game	.636	vs. Orlando (21-33)	4/26/10
Game	2	vs. Orlando	4/26/10	Half Quarter	.538	vs. Orlando (1st) (7-13) at Orlando (2nd) (2-5)	4/26/10 4/21/10
Half	0	vs. Orlando (1st)	4/26/10	Quarter	.400	at onaliuu (Ziiu) (Z=J)	4/21/10
	0	at Orlando (1st)	4/18/10				
Quarter	0	Five times	77 107 10				
DEDCOMA	LEOU	c					
PERSONA			4/10/10				
Game Half	22 9	at Orlando vs. Orlando (1st)	4/18/10 4/26/10				
Hait Quarter	3	vs. Orlando (3rd)	4/24/10				
FIELD GO							
Game	29	at Orlando	4/21/10				
Half	11	at Orlando (1st)	4/21/10				
Quarter	5	vs. Orlando (4th)	4/26/10				
	5	at Orlando (1st)	4/21/10				

BBALL OPS

BOBCATS INDIVIDUAL HIGHS

POINTS				FIELD GO	ALS MA	ADE	
Game	27	Stephen Jackson at Orlando	4/21/10	Game	10	Stephen Jackson at Orlando	4/21/10
	25	Gerald Wallace at Orlando	4/18/10	Half	5	Tyrus Thomas vs. Orlando (2nd)	4/26/10
Half	16	Stephen Jackson at Orlando (2nd)	4/21/10		5	Gerald Wallace vs. Orlando (2nd)	4/24/10
Quarter	11	Gerald Wallace at Orlando (3rd)	4/21/10		5	Raymond Felton at Orlando (2nd)	4/18/10
					5	Gerald Wallace at Orlando (1st)	4/18/10
REBOUND)S			Quarter	4	Tyrus Thomas vs. Orlando (3rd)	4/26/10
					4	Larry Hughes vs. Orlando (2nd)	4/24/10
Game	17	Gerald Wallace at Orlando	4/18/10		4	Stephen Jackson at Orlando (4th)	4/21/10
Half	9	Gerald Wallace at Orlando (2nd)	4/18/10				
Quarter	6	Gerald Wallace at Orlando (3rd)	4/18/10	FIELD GO	ALS AT	TEMPTED	
OFFENSIV	E REB	OUNDS		Game	20	Stephen Jackson at Orlando	4/21/10
Game	3	Boris Diaw at Orlando	4/21/10	Half	13 8	Stephen Jackson at Orlando (2nd)	4/21/10
damo	3	Stephen Jackson at Orlando	4/18/10	Quarter	8	Stephen Jackson vs. Orlando (1st) Stephen Jackson at Orlando (1st)	4/24/10 4/18/10
Half	2	Five times			0	Stephen Jackson at Orlando (15t)	4/10/10
Quarter	2	Tyrus Thomas vs. Orlando (2nd)	4/24/10				
	2	Nazr Mohammed vs. Orlando (1st)	4/24/10	THREE-PO	DINT FI	ELD GOALS MADE	
	2	Stephen Jackson at Orlando (4th)	4/18/10	Game	2	Seven times	
				Half	2	Five times	
DEFENSIV	/E DED/	SUMPS		Quarter	2	Raymond Felton vs. Orlando (1st)	4/26/10
DEFENSIV	/E KED				2	Larry Hughes vs. Orlando (2nd)	4/24/10
Game	16	Gerald Wallace at Orlando	4/18/10		2	D.J. Augustin at Orlando (2nd)	4/21/10
Half	9	Gerald Wallace at Orlando (2nd)	4/18/10		2	Raymond Felton at Orlando (4th)	4/18/10
Quarter	6	Gerald Wallace at Orlando (3rd)	4/18/10				
ASSISTS				THREE-PO	DINT FI	ELD GOALS ATTEMPTED	
				Game	7	Stephen Jackson vs. Orlando	4/24/10
Game	8	Stephen Jackson vs. Orlando	4/26/10	Half	5	Stephen Jackson vs. Orlando (2nd)	4/24/10
Half	5	Raymond Felton vs. Orlando (2nd)	4/26/10	Quarter	3	Stephen Jackson vs. Orlando (3rd)	4/24/10
	5	Raymond Felton vs. Orlando (2nd)	4/24/10		3	Raymond Felton at Orlando (4th)	4/18/10
	5	Boris Diaw vs. Orlando (1st)	4/24/10				
Quarter	5	Raymond Felton vs. Orlando (3rd)	4/24/10	FREE THE	ROWS N	IADE	
STEALS				Game	9	Gerald Wallace at Orlando	4/18/10
				Half	7	Gerald Wallace at Orlando (2nd)	4/21/10
Game	3	Gerald Wallace vs. Orlando	4/24/10		7	Gerald Wallace at Orlando (2nd)	4/18/10
	3	Stephen Jackson vs. Orlando	4/24/10	Quarter	6	Gerald Wallace at Orlando (3rd)	4/21/10
Half	3	Stephen Jackson vs. Orlando (1st)	4/24/10				
Quarter	2	Stephen Jackson vs. Orlando (1st)	4/24/10	FREE THE	ROWS A	TTEMPTED	
TURNOVE	RS			Game	13	Gerald Wallace at Orlando	4/18/10
Game	7	Stephen Jackson at Orlando	4/21/10	Half	11	Gerald Wallace at Orlando (2nd)	4/18/10
Half	4	Stephen Jackson at Orlando (2nd)	4/21/10	Quarter	8	Gerald Wallace at Orlando (3rd)	4/18/10
Quarter	3	Stephen Jackson at Orlando (4th)	4/21/10				
Quarter	3	Stephen Jackson at Orlando (3rd)	4/18/21	MINUTES			
		,		Game	43	Boris Diaw at Orlando	4/18/10
BLOCKED	SHOTS	3					
Game	4	Gerald Wallace at Orlando	4/21/10				
Half	3	Gerald Wallace at Orlando (1st)	4/21/10				
Quarter	2	Gerald Wallace at Orlando (1st)	4/21/10				
PERSONA	L FOUL	.S					
Game	6	Tyson Chandler at Orlando	4/21/10				
Half	5	Nazr Mohammed vs. Orlando (2nd)	4/24/10				
Quarter	4	Stephen Jackson at Orlando (4th)	4/26/10				
	4	Nazr Mohammed vs. Orlando (4th)	4/24/10				

OPPONENTS TEAM HIGHS

Game 99 vs. Orlando 4/26/10 Game 33 at Orlando 98 at Orlando 4/18/10 Half 22 at Orlando (1st) Half 59 at Orlando (1st) 4/18/10 Quarter 12 at Orlando (3rd) Quarter 34 at Orlando (3rd) 4/21/10 12 at Orlando (1st) REBOUNDS FIELD GOALS ATTEMPTED Game 43 vs. Orlando 4/24/10 Game 74 at Orlando Half 25 vs. Orlando (2nd) 4/24/10 Half 38 vs. Orlando (1st) Quarter 13 vs. Orlando (1st) 4/26/10 Quarter 22 vs. Orlando (3rd) OFFENSIVE REBOUNDS Game 11 4/24/10 Half 595 at Orlando (1st) (1st) (2st) (2st	4/18/1 4/18/1 4/21/1 4/18/1 4/18/1 4/26/1 4/24/1
Half 59 at Orlando (1st) 4/18/10 Quarter 12 at Orlando (3rd) 4/21/10 12 at Orlando (3rd) 12 at Orlando (1st)	4/21/1 4/18/1 4/18/1 4/18/1 4/26/1
Quarter 34 at Orlando (3rd) 4/21/10 12 at Orlando (1st) REBOUNDS Game 43 vs. Orlando 4/24/10 Game 74 at Orlando 41 orlando 41 st 38 vs. Orlando 41 st 42 st 43 st 43 st 43 st 43 st 43 st 43 st 44	4/18/1 4/18/1 4/26/1
FIELD GOALS ATTEMPTED	4/18/1 4/26/1
Game 43 vs. Orlando 4/24/10 Game 74 at Orlando 4/24/10 Half 38 vs. Orlando (1st) 4/26/10 Quarter 13 vs. Orlando (1st) 4/26/10 Quarter 22 vs. Orlando (3rd) 4/24/10 FIELD GOAL PERCENTAGE	4/26/1
Half 25 vs. Orlando (2nd) 4/24/10 Half 38 vs. Orlando (1st) Quarter 13 vs. Orlando (1st) 4/26/10 Quarter 22 vs. Orlando (3rd) FIELD GOAL PERCENTAGE OFFENSIVE REBOUNDS Game .446 at Orlando (33-74) Half .595 at Orlando (1st) (2st) (2st)	4/26/1
Quarter 13 vs. Orlando (1st) 4/26/10 Quarter 22 vs. Orlando (3rd) FIELD GOAL PERCENTAGE OFFENSIVE REBOUNDS Game 11 vs. Orlando 4/24/10 Half .595 at Orlando (1st) (2st) (2st) (2st) (2st)	
13 vs. Orlando (4th) 4/24/10 FIELD GOAL PERCENTAGE	4/24/1
FIELD GOAL PERCENTAGE OFFENSIVE REBOUNDS Game .446 at Orlando (33-74) Game 11 vs. Orlando 4/24/10 Half .595 at Orlando (1st) (2	
OFFENSIVE REBOUNDS Game .446 at Orlando (33-74) Game 11 vs. Orlando 4/24/10 Half .595 at Orlando (1st) (2	
Game 11 vs. Orlando 4/24/10 Half .595 at Orlando (1st) (2	4/10/1
Half 6 vs. Orlando (1st) 4/26/10	2-10) 4/21/1
C us Orlando (15t) A/24/10	_
6 at Orlando (1st) 4/24/10 THREE-POINT FIELD GOALS MAD	Æ
Quarter 5 vs. Orlando (3rd) 4/24/10 Game 13 vs. Orlando	4/26/1
5 vs. Orlando (2nd) 4/24/10 13 at Orlando	4/18/1
Half 9 at Orlando (1st)	4/18/1
Quarter 6 vs. Orlando (1st)	4/24/1
DEFENSIVE REBOUNDS 6 at Orlando (2nd)	4/18/1
Game 32 vs. Orlando 4/24/10	
Half 20 vs. Orlando (2nd) 4/24/10 THREE-POINT FIELD GOALS ATTE	MPTFD
Quarter 13 vs. Orlando (4th) 4/24/10	
Game 33 vs. Orlando	4/26/1
ASSISTS Half 19 vs. Orlando (1st)	4/24/1
Quarter 10 vs. Orlando (1st)	4/26/1
Game 18 vs. Orlando 4/26/10 10 vs. Orlando (1st)	4/24/1
Half 9 vs. Orlando (2nd) 4/26/10 10 at Orlando (2nd)	4/21/1
9 vs. Orlando (1st) 4/26/10	
9 at Orlando (2nd) 4/21/10 THREE-POINT FIELD GOAL PERCI Quarter 7 at Orlando (3rd) 4/21/10	ENTAGE
Game .433 at Orlando (13-30)	4/18/1
STEALS Half .500 at Orlando (1st) (9	1-18) 4/18/1
Quarter .66/ at Orlando (2nd) (6	6-9) 4/18/1
Game 11 at Orlando 4/21/10	
Half 6 at Orlando (1st) 4/21/10 FREE THROWS MADE	
Quarter 4 at Orlando (3rd) 4/18/10 Game 30 vs. Orlando	4/26/1
Half 23 vs. Orlando (2nd)	4/26/1
TURNOVERS Quarter 15 vs. Orlando (2th)	4/26/1
Game 19 vs. Orlando 4/24/10	
Half 12 vs. Orlando (1st) 4/24/10 FREE THROWS ATTEMPTED	
Quarter 6 vs. Orlando (2nd) 4/24/10	
6 vs. Orlando (1st) 4/24/10 Game 42 vs. Orlando	4/26/1
6 at Orlando (1st) 4/21/10 Half 33 vs. Orlando (2nd) Quarter 23 vs. Orlando (4th)	4/26/1 4/26/1
BLOCKED SHOTS	
Game 10 at Orlando 4/18/10 FREE THROW PERCENTAGE	
Half 8 at Orlando (1st) 4/18/10 Game .769 vs. Orlando (19-25	5) 4/24/1
Quarter 6 at Orlando (1st) 4/18/10 Half 1.000 vs. Orlando (1st) (3	
Quarter 1.000 vs. Orlando (3rd) (3rd)	3-3) 4/24/1
PERSONAL FOULS 1.000 vs. Orlando (2nd) (
1.000 VS. Offalido (1St) (.	1-1) 4/24/1
Game 25 vs. Orlando 4/24/10	
Half 15 at Orlando (2nd) 4/18/10	
Quarter 9 vs. Orlando (4th) 4/26/10	

OPPONENTS TEAM LOWS

POINTS				PERSON	AL FOUL	_S	
Game	90	vs. Orlando	4/24/10	Game	22	at Orlando	4/21/1
	92	at Orlando	4/21/20	Half	9	at Orlando (1st)	4/18/1
Half	39	at Orlando (2nd)	4/18/10	Quarter	2	vs. Orlando (3rd)	4/26/1
Quarter	12	vs. Orlando (2nd)	4/24/10			(,	
				FIELD G	DALS MA	ADE	
REBOUND)S			Game	28	vs. Orlando	4/26/1
Game	34	at Orlando	4/18/10	Half	11	at Orlando (2nd)	4/18/1
Half	15	at Orlando (2nd)	4/21/10	Quarter	5	Five times	
Quarter	5	vs. Orlando (3rd)	4/26/10				
OFFENSIV	/E DED/	OLINDS		FIELD G	DALS AT	TEMPTED	
				Game	64	at Orlando	4/21/1
Game	7	vs. Orlando	4/26/10	Half	29	vs. Orlando (2nd)	4/26/1
Half	1	vs. Orlando (2nd)	4/26/10	Quarter	12	vs. Orlando (4th)	4/24/1
Quarter	0	vs. Orlando (4th)	4/26/10				
	0	vs. Orlando (4th)	4/24/10	FIELD G	OAL PER	CENTAGE	
	0	at Orlando (2nd)	4/18/10	Game	.418	vs. Orlando (28-67)	4/26/1
				Half	.297	at Orlando (2nd) (11-37)	4/20/1
DEFENSIV	/E REB	DUNDS		Quarter	.238	at Orlando (3rd) (5-21)	4/18/1
Game	25	at Orlando	4/21/10	quartor	.200		., 10/1
Half	10	at Orlando (2nd)	4/21/10	THREE	OINT EI	ELD GOALS MADE	
Quarter	4	vs. Orlando (3rd)	4/26/10	TTINEL-I		LLD GOALS MADE	
	4	at Orlando (4th)	4/21/10	Game	9	vs. Orlando	4/24/1
	4	at Orlando (3rd)	4/18/10	Half	3	vs. Orlando (2nd)	4/24/1
				Quarter	0	vs. Orlando (2nd)	4/24/1
ASSISTS				TUDEE	OINT EI	ELD GOALS ATTEMPTED	
Game	13	at Orlando	4/18/10				
Half	6	vs. Orlando (2nd)	4/24/10	Game	27	at Orlando	4/21/1
	6	at Orlando (2nd)	4/18/10	Half	11	vs. Orlando (2nd)	4/24/1
Quarter	2	vs. Orlando (4th)	4/24/10	Quarter	4	vs. Orlando (4th)	4/24/1
	2	vs. Orlando (2nd)	4/24/10		4	at Orlando (1st)	4/21/1
	2	at Orlando (4th)	4/21/10				
	2	at Orlando (1st)	4/18/10	THREE-F	POINT FI	ELD GOAL PERCENTAGE	
				Game	.300	vs. Orlando (9-30)	4/24/1
STEALS				Half	.273	vs. Orlando (2nd) (3-11)	4/24/1
Game	6	at Orlando	4/18/10	Quarter	.250	vs. Orlando (4th) (1-4)	4/24/1
Half	2	at Orlando	4/18/10		.250	vs. Orlando (2nd) (2-8)	4/24/1
Quarter	0	vs. Orlando (4th)	4/24/10		.250	at Orlando (1st) (1-4)	4/21/1
qualto	0	at Orlando (4th)	4/18/10				
	0	at Orlando (4th)	4/18/10	FREE TH	IROWS N	MADE	
				Game	19	vs. Orlando	4/24/1
TURNOVE	RS				19	at Orlando	4/18/1
Game	7	vs. Orlando	4/26/10	Half	3	vs. Orlando (1st)	4/24/1
	7	at Orlando	4/18/10	Quarter	1	vs. Orlando (1st)	4/24/1
Half	2	at Orlando (1st)	4/18/10				
Quarter	0	vs. Orlando (3rd)	4/26/10	FREE TH	IROWS A	TTEMPTED	
guul tõi	0	at Orlando (1st)	4/18/10				
	U	at Orialian (13t)	7/10/10	Game	25	vs. Orlando	4/24/1
BLOCKED	SHOTS			Half	3	vs. Orlando (1st)	4/24/1
	3		A/01/10	Quarter	1	vs. Orlando (1st)	4/24/1
Game Half	3	at Orlando vs. Orlando (1st)	4/21/10 4/26/10	EDEC TO	IDOM BE	RCENTAGE	
Quarter	0	vs. Orlando (3rd)	4/26/10	FREE IH	IKUW PE	NUENTAGE	
uddi tël	0			Game	.686	at Orlando (24-35)	4/21/1
	0	vs. Orlando (2nd) vs. Orlando (1st)	4/26/10 4/26/10	Half	.545	at Orlando (1st) (6-11)	4/18/1
	0	at Orlando (3rd)	4/21/10	Quarter	.500	at Orlando (2nd) (2-4)	4/18/1

HISTORY

POINTS				FIELD GO	ALS AT	TEMPTED	
Game	32	Jameer Nelson vs. Orlando	4/24/10	Game	19	Vince Carter at Orlando	4/18/10
	32	Jameer Nelson at Orlando	4/18/10	Half	12	Jameer Nelson at Orlando (1st)	4/18/1
Half	19	Jameer Nelson vs. Orlando (1st)	4/24/10	Quarter	8	Jameer Nelson vs. Orlando (3rd)	4/24/1
Quarter	19	Jameer Nelson vs. Orlando (1st)	4/24/10		8	Jameer Nelson at Orlando (1st)	4/18/1
REBOUNE	os			THREE-PC	INT FI	ELD GOALS MADE	
Game	13	Dwight Howard vs. Orlando	4/26/10	Game	5	Jameer Nelson vs. Orlando	4/24/10
Half	7	Dwight Howard vs. Orlando (1st)	4/26/10	Half	4	Jameer Nelson vs. Orlando (1st)	4/24/10
Quarter	6	Dwight Howard vs. Orlando (1st)	4/26/10	Quarter	4	Jameer Nelson at Orlando (1st) Jameer Nelson vs. Orlando (1st)	4/18/1 4/24/1
OFFENSIV	/E REBO	OUNDS		quuitoi	7	Junico Nolson Vs. Orlando (15t)	7/2-7/1
Game	7	Dwight Howard at Orlando	4/21/10	THREE-PC	INT FI	ELD GOALS ATTEMPTED	
Half	4	Dwight Howard at Orlando (1st)	4/21/10	Game	9	Jameer Nelson vs. Orlando	4/24/10
Quarter	4	Dwight Howard at Orlando (1st)	4/21/10	Half	6	Rashard Lewis at Orlando (2nd)	4/21/10
				Quarter	6 4	Jameer Nelson at Orlando (1st) Five times	4/18/10
DEFENSI				Quarter	4	rive tilles	
Game Half	12 6	Dwight Howard vs. Orlando Dwight Howard vs. Orlando (2nd)	4/26/10 4/26/10	FREE THR	OWS N	MADE	
IIaii	6	Dwight Howard vs. Orlando (1st)	4/26/10	Game	9	Vince Carter at Orlando	4/21/10
Quarter	5	Dwight Howard vs. Orlando (4th)	4/26/10	Half	8	Jameer Nelson vs. Orlando (2nd)	4/26/10
	5	Dwight Howard vs. Orlando (1st)	4/26/10		8	Jameer Nelson at Orlando (2nd)	4/18/10
		3		Quarter	6	Jameer Nelson vs. Orlando (3rd)	4/26/10
ASSISTS					6	Jameer Nelson at Orlando (4th)	4/18/10
Game	6	Jameer Nelson at Orlando	4/18/10	EREE THR	OWS A	TTEMPTED	
Half	4	Matt Barnes at Orlando (2nd)	4/21/10				
Quarter	3	Jameer Nelson vs. Orlando (1st)	4/26/10	Game	12	Dwight Howard at Orlando	4/21/10
	3	Jameer Nelson at Orlando (3rd)	4/21/10	Half	10 10	Jameer Nelson vs. Orlando (2nd)	4/26/10
STEALS				Quarter	9	Dwight Howard vs. Orlando (2nd) Dwight Howard vs. Orlando (4th)	4/24/10 4/24/10
Game	4	Jameer Nelson vs. Orlando	4/24/10	MINUITEO			
Half	2	Nine times		MINUTES			
Quarter	2	Six times		Game	44	Rashard Lewis vs. Orlando	4/26/10
TURNOVE	RS						
Game	6	Dwight Howard at Orlando	4/21/10				
Half	4	Vince Carter vs. Orlando (1st)	4/24/10				
Quarter	3	Vince Carter vs. Orlando (1st) Dwight Howard at Orlando (1st)	4/24/10 4/21/10				
	3	DMIBIIT HOMAIN AT OLIVINO (121)	4/21/10				
BLOCKED	SHOTS	3					
Game	9	Dwight Howard at Orlando	4/18/10				
Half Quarter	8	Dwight Howard at Orlando (1st) Dwight Howard at Orlando (1st)	4/18/10 4/18/10				
quuitoi	0	Diffici nomara at oriando (13t)	4/10/10				
PERSONA							
Game	6	Vince Carter vs. Orlando	4/26/10				
	6 6	Dwight Howard vs. Orlando	4/26/10				
	6	Dwight Howard vs. Orlando Vince Carter at Orlando	4/24/10				
Half	5	Vince Carter at Orlando (2nd)	4/18/10 4/18/10				
Quarter	4	Vince Carter vs. Orlando (4th)	4/16/10				
	A I C A 4 4						
FIELD GO	ALS MA		A /O A /1 O				
	17	Jameer Nelson vs. Orlando	4/24/10				
Game Half	10	Jameer Nelson at Orlando (1st)	4/18/10				

HISTORY



bobcats.com

2009-10 CHARLOTTE BOBCATS



2009	-10 FINAL ROSTER	Record:	44-38	Home: 31-10	Road: 13-28	Overtime: 4-3	
No.	Player	Pos.	Ht.	Wt.	Birthdate	College/Country	Yrs Pro
21	Alexis Ajinca	С	7-1	262	5/6/88	Saint Etienne, France	1
14	D.J. Augustin	G	6-0	180	11/10/87	Texas	1
4	Derrick Brown	F	6-7	225	9/8/87	Xavier	R
6	Tyson Chandler	C	7-1	235	10/2/82	Dominguez HS (CA)	8
32	Boris Diaw	F	6-8	235	4/16/82	Cormeille-en-Parisis, France	6
7	DeSagana Diop	C	7-0	280	1/30/82	Oak Hill Academy (VA)	8
20	Raymond Felton	G	6-1	198	6/26/84	North Carolina	4
23	Stephen Graham	F	6-6	215	6/11/82	Oklahoma State	4
15	Gerald Henderson	G	6-5	215	12/9/87	Duke	R
0	Larry Hughes	G	6-5	185	1/23/79	St. Louis	11
1	Stephen Jackson	G/F	6-8	215	4/5/78	Oak Hill Academy (VA)	9
13	Nazr Mohammed	C	6-10	250	9/5/77	Kentucky	11
42	Theo Ratliff	С	6-10	235	4/17/73	Wyoming	14
12	Tyrus Thomas	F	6-10	225	8/17/86	Louisiana State	3
3	Gerald Wallace	F	6-7	220	7/23/82	Alabama	8

Head Coach: Larry Brown (North Carolina)

Assistant Coaches: Herb Brown (Vermont), Jeff Capel (Fayetteville State), Phil Ford (North Carolina), Dave Hanners (North Carolina), LaSalle Thompson (Texas)

Home

Road

Overtime.

Overall

Eastern: Western:	27-25 17-13	20-6 11-4	7-19 6-9	3-2 1-1
DIVISION	RECORDS			
	Overall	Home	Road	Overtime
Atlantic	8-10	6-3	2-7	1-0
Central	9-9	8-1	1-8	1-0
Southeast	10-6	6-2	4-4	1-2
Southwest	5-5	3-2	2-3	0-1
Northwest	4-6	3-2	1-4	0-0
Pacific	8-2	5-0	3-2	1-0

Head Athletic Trainer: Steve Stricker (lowa State)
Strength & Conditioning Coach: Michael Irr (Connecticut)
Assistant Athletic Trainer: Dennis Williams (South Carolina)
Equipment Manager: Fred Glover (Campbell)

RECORDS BY MONTH

	Overall	Home	Road	Overtime
Oct./Nov.	7-9	6-2	1-7	1-0
December	5-9	5-2	0-7	0-1
January	12-4	7-1	5-3	1-1
February	4-7	2-2	2-5	0-0
March	11-6	8-2	3-4	1-1
April	5-3	3-1	2-2	1-0

Playoff Results: Lost 0-4 to Orlando in Eastern Conference first round NBA Honors: Gerald Wallace, First Team All-Defensive; Gerald Wallace, Eastern Conference All-Star Team; Larry Brown, Eastern Conference Coach of the Month (January 2010); Gerald Wallace, Eastern Conference Player of the Week (Nov. 29, 2009); Stephen Jackson, Eastern Conference Player of the Week (Jan. 17, 2010)

NBA

3 59-92 0 **102-100 1 79-90 2 79-68 6 103-83	@BOS NY @CLF	L W	0-1	18,624	11	W II (10)		4 11 14	D All (10)	
1 79-90 2 79-68		W			LI	Wallace (10)	Wallace (12)	Augustin (4		Williams (9)
79-68			1-1	18,624	W1	Felton (22)	Wallace (15)	Felton (9		Lee (18)
	WULE NI	L W	1-2 2-2	20,562 9,380	L1 W1	Radmanovic (12) Wallace (24)	Wallace (9) Wallace (20)	Diaw (9 Diaw/Felton (3		Varejao (8 Simmons (7
	ATI	W	3-2	15,874	W2	Bell (24)	Wallace (18)	Felton (7		Smith (7)
7 90-93	@CHI	L	3-3	21,108	L1	Diaw (20)	Wallace (9)	Felton (10) Salmons (27)	Noah (16
81-93	ORL	L	3-4	13,415	L2	Felton (18)	Wallace (9)	Diaw (8		Howard (10)
1 75-98 1 74-80	@DET POR	L	3-5	15,417	L3 L4	Mohammed (13)	Mohammed (13)	Diaw/Felton (4		Wallace (9)
74-80 91-97	@ORL	L	3-6 3-7	15,872 17,461	L4 L5	Diaw (21) Murray (31)	Chandler/Wallace (8) Jackson/Wallace (9)	Felton (4 Felton (5		3 players tied (7, Howard (11)
84-86	@PHI	Ĺ	3-8	11,585	L6	Jackson (26)	Wallace (12)	Felton/Jackson (5) Iguodala (25)	Brand (11
		L						Murray (6) Jennings (29)	Warrick (9)
										Murphy (8) Bosh (14)
										Varejao (11)
	@WAS	W	7-9	17,311	W4	Wallace (14)	Wallace (14)			Haywood (9)
	BOS	L	7-10	15,129	L1	Mohammed (16)	Wallace (8)			Perkins (12
										Lopez (14 Iguodala/Young (11
										Nene (10
	@SA	L	9-12	17,508	L1	Jackson (23)	Wallace (6)			Duncan (9)
	@DAL	L	9-13	20,151	L2	Jackson (28)	Wallace (16)			Dampier (18
										Lee (8 Murphy (15
										Boozer (11)
	@NY	L	10-16	18,767	L3	Felton (27)	Chandler (14)			Lee (15
2 88-76	DET	W	11-16	16,864	W1	Wallace (29)	Wallace (12)			Wallace (8)
										Krstic (10) Mbah a Moute (10)
										Bosh (13)
	@MIA	W	13-18	17,856	W1	Jackson (25)	Jackson/Wallace (8)	Felton (6) Wade (29)	Haslem (10
	@CLE	W	14-18	20,562	W2	Jackson (22)	Wallace (12)			James/O'Neal (7)
									Rose (24)	Deng (9) Jeffries (10)
	MFM	W			W1					Randolph (12
2 102-94	HOU	W	17-19	11,463	W2	Jackson (43)	Jackson/Wallace (8)	Diaw (6) Ariza (19)	Scola (14
	SA				W3	Diaw (26)	Diaw (11)) 4 players (11)	Blair (16
									Stoudemire (19)	Amundson/Stoudemire(7 Brockman (14
	MIA				W6					Wright (7
	@ATL	Ľ	21-20	14,701	L1	Wallace (25)	3 players (6)			Horford (9)
	ORL	L	21-21	19,277	L2	Augustin (22)	Diaw/Wallace (10)	Diaw (5) Carter/Nelson (21)	Howard (20)
										Billups/Smith (6) Dudley (10)
		W								Biedrins (7)
103-96	@SAC	W	24-22	14,186	W3	Wallace (38)	Wallace (11)) Martin (31)	Thompson (16)
		L			L1	Jackson (23)	Wallace (10)) Aldridge (17)	Batum (9)
						Jackson (30)	Mohammed (17)			Bynum (14) Posev (8)
	WAS	W			W1	Jackson (22)	Wallace (13)			Havwood (11)
	@MIN	W	26-25	13,352	W2	Jackson (33)	Mohammed (20)	Augustin (7) Jefferson (19)	Jefferson (10)
										Boone/Humphries (8)
										3 players (7, Bogut (13)
	@LAC	Ĺ	27-28	15.892	L2	Wallace (32)				Kaman (13)
	@UTA	L	27-29	19,911	L3	Wallace (27)	Wallace (8)	Felton (5) Boozer (33)	Boozer (16
										Randolph (10)
										Nowitzki (13) Daniels/Garnett (5)
	LAL	W	29-31	19,568	W1	Jackson (21)	Wallace (10)			Gasol (13)
	GS	W	30-31	19,392	W2	Augustin (19)	Diaw (12)	Diaw (9) Curry (25)	Hunter (13)
										Haslem (11)
							Jackson (10) Chandler (9)) Garney (14)) R Davis (24)	Dalembert (10 Kaman (11
	@ORL	W	34-31	17.461	W6					Howard (16
	@IND	L	34-32	10,850	L1	Diaw/Jackson (20)	Jackson (9)			Murphy (13)
										Durant (26
				17,697						Williams (14 Haslem (13
	@WAS	W	36-34	12,742	W1	Diaw/Wallace (17)	Wallace (19)			McGee (12
	MIN	W	37-34	14,457	W2	Jackson (37)	Chandler (9)			Love (9
	WAS		38-34	16,365	W3	Wallace (23)	Wallace (6)			Miller/Singleton (7)
						reiton/Jackson (18)				Bosh (11) Dalembert (9)
	MIL	W	40-35	18,118	W2	Jackson (32)	Wallace (11)	Felton (6) Salmons (28)	Bogut (12)
88-96	@CHI	L	40-36	20,996	L1	Diaw (18)	Diaw (7)	Diaw (6) Rose (26)	Noah (16
	ATL	W	41-36	18,610	W1	Wallace (28)	Diaw (9)	Diaw (9) Evans (20)	Horford (12)
							Chandler (10)	Felton (7) Thornton (36)	Okafor (9) Ariza (9)
	DET									Wallace (10)
2 105-95	@NJ	W	44-37	14,118	W2	Jackson (17)	Jackson (9)	Felton (8) Harris (22)	Williams (13)
	CHI	L	44-38	17,439	L1	Thomas (16)	Thomas (9)			Gibson/Noah (13)
	1 90-108 4 91-97 5 106-105 8 107-96 6 105-106 105 107-97 106-105 107-97	2 104-88 IND 3 105-80 105-80 105-80 4 91-97 6N 5 106-105 106-105 106-105 6 107-95 108-101 109-10 7 91-97 6N 8 107-95 108-101 109-10 8 107-95 108-101 109-10 9 102-11 109-10 109-10 9 102-11 109-10 109-10 103-107 207 207 103-107 207 207 103-107 207 207 103-107 207 207 103-107 207 207 103-107 207 207 103-107 207 207 103-107 207 207 103-107 207 207 103-107 207 207 103-107 207 207 103-107 207 207 104-105 207 207 104-105 207 207 104-105 207 207 108-107 207 207 108-107 207 207 108-107 207 207 108-107 207 207 109-107 207 207	18-95	0	0 88.8-95 @MIL L 3-9 15.578 104-88 IND W 4-9 14,730 5 116-81 TOR W 5-9 13,689 8 92-76 @WIS W 7-9 17,311 1 99-108 BOS L 7-10 15,129 4 91-97 @NI L 7-10 15,129 5 16-105 PHI W 8-11 13,352 1 85-104 @SA L 9-12 17,508 6 98-101 @IDD L 10-14 11,888 107-95 102-110 UTA L 10-15 14,963 6 98-101 @IDD L 10-15 14,963 6 99-101 UTA L 10-15 14,963 6 99-10 102-110 UTA L 10-15 14,963 10 94-84 MIL W 12-17 15,473 10 94-84 MIL W 12-17 15,473 10 13-107 TOR L 12-18 18,979 2 107-97 @MIA W 13-18 17,856 5 13-108 CH W 11-16 18,767 5 13-108 CH W 11-15 14,838 19 188 @CICE W 11-16 18,765 5 13-108 CH W 15-18 13,749 6 103-107 "90 W 1 11-18 18,379 9 89-87 MEM W 16-19 15,433 9 18-88 @CICE W 11-15 19,19,753 10 10-104 11,808 10 104-65 MIA W 12-19 11,433 10 104-65 MIA W 12-19 11,433 10 104-65 MIA W 21-19 14,212 10 103-86 W 22-22 17,750 10 103-96 @SAC W 22-22 17,780 10 103-96 @SAC W 23-22 17,780 10 103-96 @SAC W 23-22 17,780 10 103-96 @SAC W 33-31 11,358 10 102-87 @PHI W 32-31 11,358 11 109-89 MIA W 33-31 11,358 11 109-99 MIA L 2-22 15,762 110-39 GSAC W 33-31 11,358 11 109-99 MIA L 2-22 15,762 110-39 GSAC W 33-31 11,358 11 109-99 MIA L 2-22 15,762 110-39 GSAC W 33-31 11,358 11 109-99 MIA L 2-23 11,158 11 103-84 MIA W 33-31 11,358 11 109-99 MIA L 2-37 11,174 12 100-90 MIA L 33-31 11,358 13 110-90 MIA L 33-31 11,358 14 10-90 MIA L 33-31 11,358 15 110 MIA L 33-33 11,358 15 110 MIA L 40-35 13,313 15 110 MIA L 40-35 13,333 15 110 MIA L 40-35 13,313 15 110 MIA L 40-35 13,333 15 110	18	10	2	2	2


FINAL STATISTICS

RECORD (44-38)

Player	G	GS	MIN	FG	FGA	PCT	3FG	FGA	PCT	FT	FTA	PCT	OFF	DEF	TOT	AST	PF	DQ	STL	TO	BLK	PTS	AVG
Jackson (TOT)	81	81	3129	600	1418	.423	129	393	.328	338	434	.779	78	323	401	300	197	1	132	259	43	1667	20.6
Jackson (CHA)	72	72	2829	544	1285	.423	118	353	.334	312	397	.786	72	294	366	258	181	1	118	233	37	1518	21.1
Wallace	76	76	3119	456	943	.484	52	140	.371	422	544	.776	150	612	762	161	194	1	117	178	83	1386	18.2
Felton	80	80	2643	388	846	.459	60	156	.385	132	173	.763	53	235	288	446	172	1	123	168	22	968	12.1
Bell	5	5	157	24	55	.436	9	24	.375	3	3	1.000	5	16	21	10	13	0	4	5	2	60	12.0
Diaw	82	82	2906	373	773	.483	66	206	.320	113	147	.769	131	293	424	325	219	3	60	178	57	925	11.3
Murray	46	1	993	160	411	.389	41	131	.313	93	131	.710	15	83	98	84	77	0	28	65	12	454	9.9
Thomas (TOT)	54	3	1220	194	420	.462	0	3	.000	120	175	.686	81	254	335	56	129	2	63	92	85	508	9.4
Thomas (CHA)	25	0	542	95	215	.442	0	2	.000	62	85	.729	39	113	152	23	65	0	23	40	37	252	10.1
Hughes (TOT)	45	16	1115	137	386	.355	43	139	.309	94	113	.832	23	119	142	137	70	0	52	75	15	411	9.1
Hughes (CHA)	14	2	295	35	107	.327	15	42	.357	29	34	.853	7	25	32	28	17	0	12	19	4	114	8.1
Mohammed	58	29	984	189	342	.553	0	0		81	125	.648	114	190	304	28	105	0	15	53	43	459	7.9
Chandler	51	27	1163	109	190	.574	0	0		115	157	.732	114	206	320	16	138	1	17	91	55	333	6.5
Augustin	80	2	1472	168	435	.386	70	178	.393	102	131	.779	11	86	97	193	127	0	45	74	5	508	6.4
Radmanovic	8	0	133	14	42	.333	7	22	.318	4	6	.667	8	21	29	7	18	0	3	5	1	39	4.9
Graham	70	8	804	119	240	.496	16	50	.320	42	65	.646	24	111	135	23	94	0	20	36	10	296	4.2
Ratliff (TOT)	49	29	806	70	152	.461	0	0		38	50	.760	59	98	157	25	87	1	12	41	61	178	3.6
Ratliff (CHA)	28	26	624	54	116	.466	0	0		36	46	.783	44	73	117	16	60	1	9	25	43	144	5.1
Brown	57	0	535	68	147	.463	2	7	.286	48	72	.667	31	47	78	19	53	0	21	19	10	186	3.3
Henderson	43	0	355	37	104	.356	4	19	.211	35	47	.745	15	40	55	13	25	0	10	14	9	113	2.6
Law	9	0	33	5	16	.313	0	1	.000	6	7	.857	0	1	1	3	3	0	1	3	1	16	1.8
Ajinca	6	0	30	5	10	.500	0	0		0	1	.000	1	3	4	0	5	0	1	2	1	10	1.7
Diop	27	0	262	15	29	.517	0	0		2	9	.222	24	41	65	5	31	1	5	12	14	32	1.2
BOBCATS	82	-	19880	2858	6306	.453	460	1331	.346	1637	2180	.751	858	2490	3348	1658	1597	9	632	1290	446	7813	95.3
OPPONENTS	82	-	19880	2925	6536	.448	573	1696	.338	1270	1710	.743	868	2382	3250	1666	1804	11	614	1256	502	7693	93.8

		SINGLE-GAME HIGHS AVERAGE PER GAME						CARE	ER HIGH	IS (C=9	SET, T=	TIED TH	IS SEA	SON)							
PLAYER	MIN	REB	AST	STL	TO	BLK	PTS	MIN	REB	AST	STL	TO	BLK	PTS	FG	FGA	FT	FTA	REB	AST	PTS
Jackson (TOT)	48	11	15	5	7	3	43	38.6	5.0	3.7	1.63	3.2	0.53	20.6	16	30	15	17	12	15C	43C
Jackson (CHA) 48	11	8	5	7	3	43	39.3	5.1	3.6	1.64	3.2	0.51	21.1							
Wallace	53	20	5	4	5	5	38	41.0	10.0	2.1	1.54	2.3	1.09	18.2	17	30	16	22	20C	10	42
Felton	49	9	11	6	8	2	28	33.0	3.6	5.6	1.54	2.1	0.28	12.1	13	24	13	16	11	19	32
Bell	34	7	4	3	3	1	24	31.4	4.2	2.0	0.80	1.0	0.40	12.0	12	19	12	14	13	8	31
Diaw	52	12	9	3	6	5	28	35.4	5.2	4.0	0.73	2.2	0.70	11.3	15	24	10	10	14	16	31
Murray	34	6	9	2	4	2	31	21.6	2.1	1.8	0.61	1.4	0.26	9.9	13C	26	12	13	9	12	31T
Thomas (TOT)	36	15	4	6	6	6	21	22.6	6.2	1.0	1.17	1.7	1.57	9.4	10T	17T	14	14T	16	5	27
Thomas (CHA) 31	12	3	3	4	6	20	21.7	6.1	0.9	0.92	1.6	1.48	10.1							
Hughes (TOT)	41	10	12	4	6	2	25	24.8	3.2	3.0	1.16	1.7	0.33	9.1	17	32	14T	17T	13	13	44
Hughes (CHA)	41	6	5	3	5	2	18	21.1	2.3	2.0	0.86	1.4	0.29	8.1							
Mohammed	40	20	2	2	4	3	23	17.0	5.2	0.5	0.26	0.9	0.74	7.9	14	21	10	11	20T	4	30
Chandler	40	14	2	2	8	6	16	22.8	6.3	0.3	0.33	1.8	1.08	6.5	10	17	14	16	23	6	27
Augustin	42	4	9	3	4	1	22	18.4	1.2	2.4	0.56	0.9	0.06	6.4	10	20	13	13	6	11	29
Radmanovic	37	8	2	1	2	1	12	16.6	3.6	0.9	0.38	0.6	0.13	4.9	11	20	7	8	14	6	30
Graham	32	8	2	2	3	2	19	11.5	1.9	0.3	0.29	0.5	0.14	4.2	8C	12T	7	7	8T	3	19C
Ratliff (TOT)	32	11	2	2	3	4	11	16.4	3.2	0.5	0.24	0.8	1.24	3.6	12	18	11	14	17	5	27
Ratliff (CHA)	32	9	2	2	3	4	11	22.3	4.2	0.6	0.32	0.9	1.54	5.1							
Brown	29	6	2	2	2	2	18	9.4	1.4	0.3	0.37	0.3	0.18	3.3	5C	11C	8C	8C	6C	20	18C
Henderson	25	7	2	2	2	2	15	8.3	1.3	0.3	0.23	0.3	0.21	2.6	6C	9C	4C	4C	7C	2C	15C
Law	8	1	1	1	1	1	4	3.7	0.1	0.3	0.11	0.3	0.11	1.8	7	12	9	10	6	8	22
Ajinca	9	2	0	1	1	1	4	5.0	0.7	0.0	0.17	0.3	0.17	1.7	5	9	2	4	4	1	12
Diop	27	7	2	1	2	3	8	9.7	2.4	0.2	0.19	0.4	0.52	1.2	5	9	6	8	16	4	10
BOBCATS	290	61	31	15	23	16	125	242.4	40.8	20.2	7.71	15.7	5.44	95.3	51	112	43	52	64	39	133
OPPONENTS	290	56	32	14	28	14	110	242.4	39.6	20.3	7.49	15.3	6.12	93.8	50	100	38	50	63	40	136

2008-09 CHARLOTTE BOBCATS



2008-	-09 FINAL ROSTER	Record	: 35-47	Home: 23-	18 Road:	12-29 Overtime: 5-3	
No.	Player	Pos.	Ht.	Wt.	Birthdate	College/Country	Yrs Pro
21	Alexis Ajinca	C	7-0	220	5/6/88	France	R
14	D.J. Augustin	G	6-0	180	11/10/87	Texas	R
19	Raja Bell	G	6-5	215	9/19/76	Florida International	8
32	Boris Diaw	F	6-8	235	4/16/82	France	5
7	DeSagana Diop	C	7-0	280	1/30/82	Oak Hill Academy (VA)	7
20	Raymond Felton	G	6-1	198	6/26/84	North Carolina	3
5	Juwan Howard	F	6-9	250	2/7/73	Michigan	14
2	Dontell Jefferson	G	6-5	195	12/15/83	Arkansas	R
1	Cartier Martin	F	6-7	220	11/20/84	Kansas State	R
42	Sean May	F	6-9	266	4/4/84	North Carolina	3
6	Nazr Mohammed	C	6-10	250	9/5/77	Kentucky	10
50	Emeka Okafor	F/C	6-10	255	9/28/82	Connecticut	4
10	Vladimir Radmanovic	F	6-10	235	10/10/80	Serbia	7
44	Sean Singletary	G	6-0	185	9/6/85	Virginia	R
3	Gerald Wallace	F	6-7	220	7/23/82	Alabama	7

Head Coach: Larry Brown (North Carolina)

Assistant Coaches: Herb Brown (Vermont), Jeff Capel (Fayetteville State), Phil Ford (North Carolina), Dave Hanners (North Carolina), LaSalle Thompson (Texas)

CONFERENCE RECORDS

8-2

Pacific

Southwest

Eastern Western	0verall 20-32 15-15	Home 13-13 10-5	Road 7-19 5-10	0vertime 3-3 2-0
DIVISION	RECORDS			
	Overall	Home	Road	Overtime
Atlantic	9-9	5-4	4-5	1-2
Central	6-12	4-5	2-7	2-0
Southeast	5-11	4-4	1-7	1-0
Northwest	4-6	4-1	0-5	1-0

4-1

4-1

1-4

1-0

0-0

Head Athletic Trainer: Steve Stricker (lowa State)
Strength & Conditioning Coach: Michael Irr (Connecticut)
Assistant Athletic Trainer: Dennis Williams (South Carolina)
Equipment Manager: Fred Glover (Campbell)

RECORDS BY MONTH

	Overall	Home	Road	Overtime
Oct/Nov	5-11	4-7	1-4	1-0
December	6-10	4-5	2-5	1-1
January	8-7	5-1	3-6	0-1
February	6-7	3-2	3-5	0-0
March	9-5	6-2	3-3	0-0
April	1-7	1-1	0-6	0-1

Playoff Results: None

NBA Honors: D.J. Augustin, Second Team All-Rookie

RECORDS

2008-09 GAME-BY-GAME

10/	/30											
- 11		79-96	@CLE	L	0-1	20,562	L1	Richardson (24)	Okafor (12)	Felton (5)	Gibson (25)	Wallace
		100-87	MIA	W	1-1	19,238	W1	Wallace (34)	Okafor (13)	Felton (8)	Beasley (25)	Mario
	1/3	83-101	DET	L	1-2	11,023	L1	Brown (16)	Wallace (12)	Richardson (5)	Hamilton (19)	Brown
	1/5 1/7	98-101 92-89	@NY NO	L W	1-3 2-3	17,977	L2 W1	Felton (18) Felton/Richardson (20)	Okafor (15)	Felton (6)	Randolph (25)	Randolph
						13,435			Okafor (10)	Augustin (4)	Paul/Stojakovic (20)	Chandler/Stojakovi
11/	1/9	79-89 80-88	TOR DEN	L	2-4 2-5	12,111 10.753	L1 L2	Augustin (14) Richardson (23)	Wallace (8) Okafor (8)	Felton (6) Felton (5)	Bosh (30) Anthony (25)	Bosh Kleiza/Nen
11/		104-96	UTA	W	2-5 3-5	14.189	W1		Wallace (9)			
11/		85-90	ORL	L	3-6	12,639		Felton (23)	Okafor/Wallace (9)	Felton (6)	Boozer (26)	Boozer Battie/Howan
11/		83-100	DAL		3-0	10 935	L1 12	Wallace (19)	Okafor/Wallace (9)	Felton (6)	Turkoglu (20)	
11/		83-88	@ATL	L	3-7	15,068	13	Augustin (21) Augustin (26)	Okafor (11)	Augustin (4) Augustin (7)	Nowitzki (32) Johnson (30)	Dampier Evans/Williams
11/		74-79	MIL	Ĺ	3-9	12,096	L4	Wallace (18)	Okafor (18)	Felton (5)	Sessions (18)	Evalis/Willialis Bogut
11/		93-84	PHI	W	4-9	10,848	W1		Okafor (9)			Bran
11/		86-93	@TOR	L	4-10	17,414	L1	Augustin (25) Wallace (23)		Augustin (11) Felton (7)	Brand (18) Bosh (39)	
	/20 /28	*115-108	@IND	W	5-10		W1		Okafor (14)	Felton (7)		Bosh
						17,160		Felton (31)	Okafor (20)		Granger (35)	Murphy
11/	2/1	84-89 100-90	BOS MIN	L W	5-11 6-11	19,177 9,285	L1 W1	Wallace (23) Richardson (25)	Wallace (8) Okafor (10)	Felton (6) Felton (14)	Pierce (19) Foye (23)	Perkins Mille
	2/1	100-90	OKC	W	7-11		W2					
	2/5 2/5		@MIL		7-11	11,629		Okafor (25)	Okafor (13)	Felton (12)	Durant (24)	Gree
	2/5 2/6	96-101 74-94	CLE	L	7-12 7-13	14,875 19.133	L1 L2	Richardson (20)	Okafor (8) Okafor (8)	Felton (8)	Redd (25) James (25)	Bogu
					7-13			Augustin (17)		Felton (5)		Ilgauskas
	2/8	96-100	@MIA	L		15,024	L3	Richardson (24)	Okafor (12)	Felton (8)	Wade (41)	Hasle
12/	/10	89-105 90-95	@N0 @nai	L	7-15 7-16	15,750	L4 1.5	Augustin (28)	Okafor (8)	Augustin (7)	Stojakovic/West (17)	Chandle
				L		19,736		Okafor (27)	Okafor (17)	Augustin (10)	Terry (26)	Nowitzk
	/13	86-90	DET	L	7-17	17,373	L6	Wallace (22)	Okafor (12)	Diaw (5)	Iverson (20)	McDyess/Prin
	/15	79-83	@ATL	L	7-18	12,733	L7	Diaw (25)	Okafor (11)	Felton (7)	Johnson (28)	Horford
	/16	*110-101	CHI	W	8-18	11,225	W1	Augustin (29)	Okafor (13)	Augustin/Felton (7)	Gordon (25)	Gooden/Thom:
	/19	112-83	@MEM	W	9-18	11,869	W2	Diaw (26)	Diaw (10)	Augustin (10)	Gay (17)	Gas
12/		103-110	GS	L	9-19	13,068	L1	Wallace (26)	Okafor (13)	Felton (8)	Crawford (50)	Azubuik
	/23	80-72	WAS	W	10-19	13,776	W1	Okafor (29)	Okafor (18)	Felton (8)	Butler (31)	McGuin
	/26	95-87	@NJ	W	11-19	16,852	W2	Felton (22)	Wallace (13)	Diaw (7)	Carter (19)	Lop
12/	/27	*103-114	NJ	L	11-20	15,837	L1	Wallace (32)	Okafor (10)	Diaw (7)	Carter (28)	Lope
	/30	89-93	NY	L	11-21	15,108	L2	Wallace (21	Okafor (15)	Felton (8)	Chandler (19)	Lei
	1/2	75-103	@MIL	L	11-22	15,107	L3	Diaw (16)	Okafor (12)	Diaw (6)	Redd (31)	Mbah a Mou
	1/3	102-92	MIL	W	12-22	14,201	W1	Wallace (24)	BD/RF/E0 (6)	Diaw (7)	Jefferson (19)	Jefferson/Villanue
	1/6	*114-106	BOS	W	13-22	17,112	W2	Felton (25)	Okafor (17)	Felton (8)	Pierce (28)	Garnet
	1/7	81-111	@CLE	L	13-23	20,562	L1	Felton (15)	Diaw (8)	Diaw (6)	James (21)	Walla
1	1/9	87-93	@PHI	L	13-24	14,235	L2	Okafor (24)	Okafor (11)	Felton (8)	Miller (22)	Dalembe
	/10	92-89	@WAS	W	14-24	20,173	W1	Bell (19)	Okafor (6)	Felton (11)	Butler (19)	Blatch
	/13	80-78	@DET	W	15-24	22,076	W2	Felton (23)	Wallace (10)	Felton (9)	Stuckey (22)	Prin
	/17	*102-97	POR	W	16-24	17,842	W3	Wallace (31)	Wallace (16)	Diaw/Felton (7)	Aldridge (21)	Przybill
	/19	84-86	SAN	L	16-25	16,160	L1	Bell (25)	Diaw (13)	Felton (9)	Duncan (17)	Dunca
	/21	101-86	MEM	W	17-25	11,249	W1	Bell (25)	Okafor (15)	Wallace (9)	Gay (26)	Gas
	/23	98-76	PH0	W	18-25	19,104	W2	Wallace (28)	Diaw (11)	Bell (8)	O'Neal (20)	Stoudem
	/25	93-98	@IND	L	18-26	10,936	L1	Bell/Diaw (18)	Okafor (8)	Felton (12)	Granger (27)	Murph
		**117-110	@LAL	W	19-26	18,997	W1	Diaw (23)	Felton/Okafor (11)	Diaw/Felton (9)	Bryant (38)	Bynun
	/28	74-88	@POR	L	19-27	20,380	L1	Okafor (18)	Felton/Okafor (5)	Felton (8)	Aldridge (25)	Ode
	/30	99-110	@DEN	L	19-28	18,463	L2	Bell (27)	Diop (7)	Felton (9)	Nene (22)	Nen
2	2/2	86-105	@UTA	L	19-29	19,911	L3	Felton (16)	Okafor (7)	Felton (9)	Okur (22)	Kon
	2/6	97-102	ATL	L	19-30	15,140	L4	Bell (17)	Okafor (19)	Felton (8)	Williams (29)	Pachu
	2/8	92-96	@MIA	L	19-31	17,656	L5	Augustin (27)	Okafor (8)	Felton (11)	Wade (22)	Mario
	2/9	94-73	LAC	W	20-31	10,852	W1	Okafor (19)	Okafor (16)	Diaw (9)	Randolph (20)	Camb
	/11	101-89	WAS	W	21-31	10,237	W2	Augustin (24)	Okafor (13)	Felton (9)	Butler (26)	Jamis
2/	/17	*102-107	@ORL	L	21-32	17,461	L1	Felton (22)	Felton (10)	Felton (5)	Howard (45)	Howar
	/18	103-94	IND	W	22-32	12,374	W1	Wallace (25)	Okafor (12)	Wallace (7)	Jack/Murphy (18)	Murph
2/	/20	80-92	ORL	L	22-33	19,244	L1	Felton (16)	Okafor (11)	Felton (5)	Turkoglu (24)	Howar
	/22	78-99	HOU	L	22-34	17,124	L2	BD/RF/E0 (13)	Okafor (11)	Felton (4)	Artest (26)	Scol
	/24	102-112	@PH0	L	22-35	18,422	L3	Diaw (27)	Diaw (10)	Felton (9)	Nash (22)	O'Nea
	/25	98-91	@SAC	W	23-35	10,439	W1	Wallace (27)	Okafor (11)	Felton (9)	Martin (27)	Goode
	/27	112-109	@GS	W	24-35	18,653	W2	Felton (26)	Okafor/Wallace (11)	Felton (9)	Jackson (33)	Biedrin
	/28	100-95	@LAC	W	25-35	16,349	W3	Okafor (28)	Okafor/Wallace (9)	Augustin (8)	Randolph (33)	Camb
	3/3	96-80	CHI	W	26-35	14,216	W4	Bell/Felton (18)	Okafor (10)	Felton (9)	Gordon/Ty. Thomas (14)	Ty. Thoma
	3/6	98-91	ATL	W	27-35	15,058	W5	Wallace (21)	Okafor (11)	Diaw (13)	Horford (15)	Willian
	3/7	114-105	@NY	W	28-35	19,763	W6	Wallace (23)	Wallace (13)	Felton (10)	Harrington (24)	Richards
	/10	86-100	@SAN	L	28-36	18,254	L1	Bell/Okafor (16)	Diop/Wallace (7)	Diaw (8)	Mason/Parker (21)	Dunca
	/13	86-91	HOU	L	28-37	16,809	L2	Wallace (17)	Okafor/Wallace (8)	Felton (8)	Yao (23)	Y
	/14	100-108	@MIN	L	28-38	15,276	L3	Wallace (26)	Wallace (10)	Felton (5)	Love (22)	Love/Sm
3/	/16	112-86	TOR	W	29-38	11,349	W1		allace/Radmanovic (9)	Felton (8)	Bosh (18)	Bos
	/18	104-88	SAC	W	30-38	13,594	W2	Wallace (25)	Wallace (12)	Felton (7)	McCants (30)	Thompso
	/20	102-89	@TOR	W	31-38	18,641	W3	Diaw/Wallace (30)	Wallace (9)	Wallace (8)	Bosh (35)	Bargnani/Bo
	/21	83-108	IND	Ï.	31-39	15,721	L1	Diaw (15)	Okafor (9)	Felton/Wallace (5)	Jack (31)	Ja
3/	/25	93-95	@WAS	Ĺ	31-40	14,657	L2	Wallace (21)	Wallace (11)	Felton (8)	Jamison (27)	Jamis
	/27	100-95	@PHI	W	32-40	19,098	W1	Diaw (24)	Wallace (11)	Diaw (6)	Iguodala (25)	You
	/28	96-85	NY	W	33-40	19.133	W2	Wallace (23)	Okafor (14)		Chandler/Harrington (18)	Le
	/31	94-84	LAL	W	34-40	19,568	W3	Wallace (21)	Wallace (13)	Diaw (12)	Bryant (25)	Gaso
	4/1 *	**109-111	@BOS	Ë	34-41	18,624	L1	Wallace (20)	Okafor/Wallace (10)	Felton (12)	Pierce (32)	Perkin
	4/3	92-97	MIA	Ĺ	34-41	19 568	12	Wallace (21)	Okafor (13)	Felton (10)	Wade (27)	Wad
	4/5	97-104	@DET	i	34-42	22,076	L3	Augustin (22)	Okafor (16)	Diaw (6)	Bynum (32)	Brown/McDye
	4/7	101-98	PHI	W	35-43	16,499	W1	Felton (32)	Okafor (12)	Augustin/Diaw (6)	Miller (23)	Dalembe
		81-84	@OKC	L	35-43	19,136	L1	Augustin (20)	Wallace (14)	Felton (5)	Durant (20)	Gree
. 44		01-04						nugustiii (20)			Durant (20)	
4/		106 112	@CHI	1	35,45	20.266						
4/	/11	106-113 87-91	@CHI @NI	L	35-45 35-46	20,265 14,519	L2 L3	Felton (26) Felton (19)	Okafor (14) BD/DD/EO (5)	Augustin (8) Felton (5)	Gordon (39) Lopez (18)	Noal Lope:

FRONT OFFICE

BBALL OPS

10-11 REVIEW

RECORDS

NBA

2008-09 FINAL STATISTICS

RECORD (35-47)

Player	G	GS	MIN	FG	FGA	PCT	3FG	FGA	PCT	FT	FTA	PCT	OFF	DEF	TOT	AST	PF	DQ	STL	TO	BLK	PTS	AVG
Richardson	14	14	491	97	220	.441	27	59	.458	41	55	.745	13	45	58	36	43	1	14	24	3	262	18.7
Wallace	71	71	2669	389	811	.480	39	131	.298	365	454	.804	112	441	553	189	210	7	121	148	67	1182	16.6
Felton	82	81	3086	442	1083	.408	59	207	.285	219	272	.805	54	256	310	553	191	1	126	228	30	1162	14.2
Diaw (TOT)	81	59	2754	448	884	.507	75	181	.414	101	147	.687	118	314	432	333	202	1	61	215	53	1072	13.2
Diaw (CHA)	59	59	2216	368	743	.495	70	167	.419	83	121	.686	94	254	348	287	163	1	50	178	44	889	15.1
Okafor	82	81	2691	433	772	.561	0	0		219	369	.593	275	552	827	53	247	3	48	144	136	1085	13.2
Bell (TOT)	67	66	2315	299	684	.437	114	271	.421	87	102	.853	41	202	243	142	166	1	50	86	8	799	11.9
Bell (CHA)	45	44	1603	223	507	.440	70	177	.395	71	81	.877	33	146	179	113	109	0	37	68	6	587	13.0
Augustin	72	12	1908	267	621	.430	108	246	.439	208	233	.893	17	116	133	250	140	1	42	119	2	850	11.8
Radmanovic (TOT)	78	31	1445	196	466	.421	105	262	.401	43	58	.741	45	177	222	81	111	0	46	98	15	540	6.9
Radmanovic (CHA)	32	3	674	101	252	.401	45	126	.357	20	31	.645	27	78	105	43	60	0	18	51	8	267	8.3
Dudley	20	7	427	45	96	.469	3	8	.375	15	24	.625	25	34	59	19	40	1	18	10	2	108	5.4
Jefferson	6	0	84	11	22	.500	1	2	.500	6	9	.667	1	11	12	9	9	0	4	6	1	29	4.8
S. Brown	30	0	341	56	123	.455	8	28	.286	24	30	.800	8	16	24	28	33	0	18	29	5	144	4.8
Morrison	44	5	667	76	211	.360	31	92	.337	16	21	.762	16	56	72	38	73	0	9	29	4	199	4.5
Howard (TOT)	42	2	472	75	147	.510	0	0		23	34	.676	30	46	76	26	71	0	7	26	6	173	4.1
Howard (CHA)	39	2	450	74	145	.510	0	0		23	34	.676	29	43	72	24	67	0	6	26	5	171	4.4
Carroll	34	10	475	56	138	.406	12	45	.267	15	19	.789	5	50	55	24	53	0	18	26	5	139	4.1
May	24	12	301	39	98	.398	1	1	1.000	14	20	.700	20	49	69	10	32	0	5	26	4	93	3.9
Hollins	18	1	184	19	35	.543	0	0		26	39	.667	19	17	36	4	34	0	3	10	17	64	3.6
Mohammed	39	1	341	41	101	.406	0	0		22	40	.550	35	44	79	8	63	0	5	23	16	104	2.7
Martin	33	1	266	28	77	.364	10	33	.303	20	25	.800	7	26	33	13	33	0	8	9	4	86	2.6
Singletary (TOT)	37	2	303	31	85	.365	10	25	.400	18	21	.857	10	25	35	29	45	0	11	23	0	90	2.4
Singletary (CHA)	24	1	181	19	48	.396	6	15	.400	12	15	.800	5	14	19	17	31	0	5	18	0	56	2.3
Diop (TOT)	75	1	1036	74	171	.433	0	0		22	66	.333	114	159	273	32	128	1	29	39	56	170	2.3
Diop (CHA)	41	1	584	52	113	.460	0	0		10	37	.270	69	86	155	19	73	0	17	28	31	114	2.8
Ajinca	31	4	182	25	69	.362	0	2	.000	20	28	.714	9	21	30	3	34	0	7	12	6	70	2.3
Jones	6	0	52	4	7	.571	0	0		4	6	.667	6	6	12	0	6	0	0	4	1	12	2.0
A. Brown	4	0	41	1	7	.143	0	0		2	2	1.000	7	5	12	1	9	0	1	5	0	4	1.0
Johnson	2	0	13	0	0		0	0		0	0		0	0	0	0	1	0	0	0	0	0	0.0
BOBCATS	82	-	19930	2866	6299	.455	490	1339	.366	1455	1965	.740	886	2366	3252	1741	1754	15	580	1279	397	7677	93.6
OPPONENTS	82	-	19930	2883	6349	.454	558	1526	.366	1457	1928	.756	877	2310	3187	1604	1714	24	626	1206	488	7781	94.9

			SING	LE-GAM	E HICH	2				WED	CE DEI	R GAME			CVDE	ER HIGH	15 (L=	CFT T_	TIEN TH	IS SEV	CUN)
PLAYER	MIN	REB	AST	STL	TO	BLK	PTS	MIN	REB	AST	STL	TO	BLK	PTS	FG	FGA	FT	FTA	REB	AST	PTS
Richardson	42	9	A31	2	3	1	25	35.1	4.1	2.6	1.00	1.7	0.21	18.7	18	32	12	14	14	8 8	44
Wallace	46	16	9	5	5	5	34	37.6	7.8	2.7	1.70	2.1	0.21	16.6	17	30	16	22	17	10	42
Felton	53	11	14	7	7	2	32	37.6	3.8	6.7	1.54	2.8	0.34	14.2	13	24	13	16	11C	19	32C
Diaw (TOT)	48	13	13	4	8	7	30	34.0	5.3	4.1	0.75	2.7	0.65	13.2	15C	24C	10	10	14	16	31
Diaw (CHA)	48	13	13	4	8	7	30	37.6	5.9	4.9	0.75	3.0	0.75	15.1	100	240	10	10	14	10	31
Okafor	47	20	4	4	6	5	29	32.8	10.1	0.6	0.59	1.8	1.66	13.2	13	26	13	18	25	5	30
Bell (TOT)	49	8	8	4	4	1	27	34.6	3.6	2.1	0.75	1.3	0.12	11.9	12	19T	12	14	13	80	31
Bell (CHA)	49	8	8	4	4	1	27	35.6	4.0	2.5	0.73	1.5	0.12	13.0	12	131	12	14	10	00	01
Augustin	45	6	11	4	7	1	29	26.5	1.8	3.5	0.58	1.7	0.03	11.8	10C	20C	13C	13C	6C	11C	29C
Radmanovic (TO		9	4	4	4	2	21	18.5	2.8	1.0	0.59	1.3	0.19	6.9	11	20	7	8	14	6	30
Radmanovic (CH	-,	9	4	3	3	2	21	21.1	3.3	1.3	0.56	1.6	0.25	8.3	- 11	20	,		17	0	00
Dudley	39	7	4	3	3	1	13	21.4	3.0	1.0	0.90	0.5	0.10	5.4	8	14	8	12	18	6	19
Jefferson	29	5	4	2	2	1	10	14.0	2.0	1.5	0.67	1.0	0.17	4.8	3C	6C	3C	3C	5C	4C	10C
S. Brown	26	4	3	4	5	2	16	11.4	0.8	0.9	0.60	1.0	0.17	4.8	8	16	7C	8C	5	4	20
Morrison	37	6	4	2	4	1	16	15.2	1.6	0.9	0.20	0.7	0.09	4.5	12	23	10	11	7	7	30
Howard (TOT) 31	5	4	1	3	2	14	11.2	1.8	0.6	0.17	0.6	0.14	4.1	19	29	15	17	16	9	42
Howard (CHA		5	4	1	3	2	14	11.5	1.8	0.6	0.15	0.7	0.13	4.4						-	
Carroll	30	4	3	2	3	1	10	14.0	1.6	0.7	0.53	0.8	0.15	4.1	11	19	11	12	11	5	27
Mav	27	11	2	2	3	2	10	12.5	2.9	0.4	0.21	1.1	0.17	3.9	10	17	14	17	17	6	32
Hollins	21	4	2	1	2	3	9	10.2	2.0	0.2	0.17	0.6	0.94	3.6	6	9	6	8	12	2T	13
Mohammed	17	8	2	2	2	2	12	8.7	2.0	0.2	0.13	0.6	0.41	2.7	14	21	10	11	20	4	30
Martin	24	4	2	2	2	1	11	8.1	1.0	0.4	0.24	0.3	0.12	2.6	4C	8C	3C	4C	4C	2C	11C
Singletary (TOT) 23	5	3	2	3	0	13	8.2	0.9	0.8	0.30	0.6	0.00	2.4	4C	7C	4C	4C	5C	3C	13C
Singletary (CHA	4) 20	3	3	1	3	0	13	7.5	0.8	0.7	0.21	0.8	0.00	2.3							
Diop (TOT)	29	9	4	3	3	5	8	13.8	3.6	0.4	0.39	0.5	0.75	2.3	5	9	6	8	16	4T	10
Diop (CHA)	29	7	3	3	3	5	8	14.2	3.8	0.5	0.41	0.7	0.76	2.8							
Ajinca	20	4	1	2	3	1	12	5.9	1.0	0.1	0.23	0.4	0.19	2.3	5C	9C	2C	4C	4C	10	12C
Jones	18	6	0	0	2	1	4	8.7	2.0	0.0	0.00	0.7	0.17	2.0	3	4	4	6	13	2	9
A. Brown	15	6	1	1	3	0	2	10.3	3.0	0.3	0.25	1.3	0.00	1.0	8	14	4	9	18	2	19
Johnson	10	0	0	0	0	0	0	6.5	0.0	0.0	0.00	0.0	0.00	0.0	7	16	4	4	14	3	17
BOBCATS	290	53	35	15	25	13	117	243.0	39.7	21.2	7.07	15.6	4.84	93.6	51	112	43	52	64	39	133
OPPONENTS	290	55	29	14	25	12	114	243.0	38.9	19.6	7.63	14.7	5.95	94.9	50	100	38	50	63	40	136
21. 31121110		-				-		_ 10.0	23.0	. 5.0						. 30	-	30	-		

NBA

2007-08 CHARLOTTE BOBCATS



2007	-08 FINAL ROSTER	Record	32-50	Home: 21-2	0 Road: 11-30	Overtime: 2-5	
No.	Player	Pos.	Ht.	Wt.	Birthdate	College/Country	Yrs Pro
1	Derek Anderson	G	6-5	195	7/18/74	Kentucky	10
11	Earl Boykins	G	5-5	135	6/2/76	Eastern Michigan	9
13	Matt Carroll	G	6-6	212	8/28/80	Notre Dame	4
33	Jermareo Davidson	F/C	6-10	230	11/17/84	Alabama	R
4	Jared Dudley	G/F	6-7	225	7/10/85	Boston College	R
20	Raymond Felton	G	6-1	198	6/26/84	North Carolina	2
4	Othella Harrington	F	6-9	235	1/31/74	Georgetown	11
15	Ryan Hollins	C	7-0	230	10/10/84	UCLA	1
42	Sean May	F	6-9	266	4/4/84	North Carolina	2
6	Nazr Mohammed	C	6-10	250	9/5/77	Kentucky	9
35	Adam Morrison	F	6-8	205	7/19/84	Gonzaga	1
50	Emeka Okafor	F/C	6-10	255	9/28/82	Connecticut	3
23	Jason Richardson	G	6-6	225	1/20/81	Michigan State	6
3	Gerald Wallace	G/F	6-7	220	7/23/82	Alabama	6

Head Coach: Sam Vincent Lead Assistant Coach: Lee Rose Assistant Coaches: Phil Ford, Paul Mokeski, Jeff Capel, Mike Sanders Head Athletic Trainer: Joe Sharpe

CONFERENCE RECORDS

A.I	Overall	Home	Road	Overtime
DIVISIO	N RECORDS			
Western:	13-17	8- 7	5-10	0- 1
Eastern:	Overall 19-33	Home 13-13	Road 6-20	Overtime 2- 4

211101011				
	Overall	Home	Road	Overtime
Atlantic	6-12	4- 5	2- 7	0- 1
Central	6-12	4- 5	2- 7	1-2
Southeast	7-9	5- 3	2-6	1-1
Southwest	1-9	1-4	0- 5	0-0
Northwest	8-2	5- 0	3- 2	0-0
Pacific	4-6	2-3	2- 3	0- 1

Strength & Conditioning Coach: Mark Coffelt Assistant Athletic Trainer: Dennis Williams Equipment Manager: Fred Glover

RECORDS BY MONTH

	Overall	Home	Road	Overtime
November	6-8	5-4	1-4	0-1
December	5-10	5-4	0-6	1-0
January	7-10	4-6	3-4	0-2
February	1-11	1-3	0-8	1-1
March	9-7	4-1	5-6	0-0
April	4-4	2-2	2-2	0-1

Playoff Results: None

NBA Honors: Gerald Wallace, Eastern Conference Player of the Week (Jan. 20, 2008); Jason Richardson, Eastern Conference Player of the Week (March 9, 2008; March 30, 2008)

2007-08 GAME-BY-GAME

1	G	Date	Score	Орр	W/L	Record	Atten.	Streak	Charlotte High Scorer	Charlotte High Rebounder	Charlotte High Assist	Opponent High Scorer	Opponent High Rebounder
1									Felton (26)				Bogut (17)
1													
5					_								
1													
1 11 12 13 13 14 15 15 15 15 15 15 15	6	11/11	82-85	HOU	L	3-3	11,936	L1	Carroll (17)	Okafor (11)		Yao-34	Battier (10)
1													
10 11/22 111-14	-												
11 11 12 12 13 13 14 14 15 15 15 15 15 15													
12 11/2 92-16 96/14 1.6													
14 11/2 90-11 600 600 600 70 70 70 70	12		92-105	@ORL	L	6-6	17,136	L2				Howard (34)	
15 12 95-11 60-04 Confront 14 Walkness (27) Confront 15 Walkness (27) Confront 15 Walkness (27) Confront 15 Walkness (27) Confront 15 Walkness (27) Walkness (27) Confront 15 Walkness (27) Confront 15 Walkness (27) Walkn												Garnett/ Pierce (23)	Garnett (11)
16													
12 125 82-91 CH C													
19 129 83-104 60FT L 7-12 22-076 L1 Rehardson (15) Anderson (5) Anderson (7) Billups (20) Mchyes (9) 21-21 21-21 31-31 31-31 L2 L2 31-31 31-31 L2 L2 31-31 31-31 L2 L2 31-31 31-31 L2 Mallace (16) Mchart (16) Mchart (18) Mchyes (9) Mchart (18) Mchyes (19) Mchart (18) Mchyes (19) Mchart (18) Mchyes (19) Mchart (18) Mchyes (19) Mchyes (19) Mchyes (19) Mchart (19) Mchyes (19) Mchart (19) Mchyes (19) Mchyes (19) Mchart (19) Mchyes (19) Mchart (19						6-11				Okafor (10)			
20 1212 103-133 LAC W 8-12 107-51 W1 Felton (26) Okafor (16) McInnis (8) Maggette (23) Manama (13) Call 12 Call 12 Call 13 Call 13 Call 14 Call 14 Call 14 Call 15 Call 15													
February													
22 12/2 98-193 online 1.0													
22 12 19 58-82 UIV W 9-14 13,014 WI Wallace (26) Okafor (9) Felton (7) Boozer (21) Congress (12) 12-12 12-													
25 12/22 99-130 6MH L 10-15 15/796 L1 Richardson (30) Mohammed (11) Felton (9) Yi (29) Boguth** (10)							13,014		Wallace (26)	Okafor (9)	Felton (7)	Boozer (21)	Boozer (15)
26 12/6 104-108 W.S. L. 10-16 14/05 12 Wallace (32) Mohammed (12) Wallace (3) Jamisson (14) 28 12/29 95-104 GORL L. 10-18 12/35 VII. Wallace (3) Okafer (9) Wallace (7) Turkoglu (22) Howard (22) 29 12/31 10-17 13/35 VII. Wallace (3) Okafer (10) Felton (6) Okafer (10) Felton (10) Okafer (10) Okafer (10) Felton (10) Okafer (1													
22 12/28 85-99 NoH L 10-17 18/237 13 Richardson (25) Mohammed (14) Mothers (65) West (20) Chandler (17)													
28 12/29 15/1-103 100 W 11-8 12/23 13/21 10/21 11-8 12/23 13/21 10/21 11-8													
29 1231 *107-103 MO W 11-18 12.223 W Wallace (15) Okafor (10) Felton (6) Ordeol (12) Ordeol (13) 31 M 95-102 GMNN L 11-20 15.276 L Richardson (28) Okafor (13) Felton (8) Carter (39) Gardon (12) Gardon (13) Felton (14) Felton (13) Felton (14) Felton (13) Felton (14) Felton (13) Felton (14) Felton (_								
21			*107-103										
32													
34													
34													
Methods 12 101-103 DET 1 1-22 19.991 L2 Wallace (26) Okafor (15) Richardson (8) Billups (27) McDyess (11)													
37		1/11	**106-113		L				Wallace (27)	Mohammed (15)			
No.													
19			119-116			14-23			Wallace (40)		Felton (15)		
19													
121 86-95 SAS L 16-25 17,124 L1 Oktofr (21)													
1.25 90-77 @CH W 17-26 21.761 W Okafor (21) Okafor (16) Felton (8) Necioni (25) Sefosba (10)						16-25	17,124		Okafor (21)	Okafor (10)	McInnis (9)	Duncan (19)	Duncan (10)
14													
45 17/8 107-100 641-6C W 18-27 14-429 W1 Wallace (23) Okafor (15) Felton/Mallace (8) Thomas (29) Thomas (13) 47 47 47 47 47 47 48 47 47													
46 13/0 91-105 @SAC L 18-28 12-627 L1 Wallace (25) Okafor (15) Felton (7) Martin/Miler (22) Ambier (21) Azubule (7)											Felton/Wallace (10)		
47 2/1 96-127 @GSW L 18-29 20,064 L2 Okafor (20) Okafor (18) Teld with (4) Ellis (21) Astholike (7) Astholike (7) Okafor (18) Felton (9) Asthory (5) Anthony (7) Astholike													
194 194 194 194 195									Okafor (20)	Okafor (18)		Ellis (21)	Azubuike (7)
Second Color													
Standard													
52 211 97-106 LAL L 18-34 19-270 L7 Felton (29) Okafor (21) Felton (8) Bryant (31) Odom (10)													
Section Sect			97-106	LAL		18-34			Felton (29)				Odom (10)
Section													
66 2/23 95-110 @WMS L 19-38 20,173 L3 Richardson (25) Okafor (14) Felton (9) Jamisson (22) Lamisson (22) Lee (14) 57 227 89-113 @WNYK L 19-38 18,076 L4 Carroll (19) Okafor (14) Felton (5) Robinson (22) Lee (14) 58 279 100-108 @BOS L 19-39 18,624 L5 Richardson (30) Okafor (15) Felton (10) R. Allen (23) GarrrettPretrisrs (9) 60 3/10-89 @MIN V 21-39 11,474 W3 Richardson (25) Okafor (15) Felton (10) Pefferson (18) Befferson (18) Jefferson (18) Jefferson (18) Jefferson (16) Befferson (18) Jefferson (16) Befferson (18) Jefferson (19) Jefferson (18													
February													
58 2/29 100-108 @BOS L 19-39 18,624 L5 Richardson (30) Tied with (7) Felton (10) R. Allen (23) Gamett/Perkins (9) 59 3/2 110-98 TOR W 20-39 12,083 WI Richardson (25) Okafor (11) Felton (10) Jefferson (12) Defino/Parker (6) 60 37 118-109 GSW W 22-39 13,747 W3 Richardson (22) Dudley (18) Felton (11) J. Johnson (20) Hofford (11) 63 37 108-93 All W 22-39 15,203 W Felton (23) Okafor (15) Felton (11) J. Johnson (20) Hofford (11) 63 378 100-93 All 24-39 20,173 W5 Richardson (34) Okafor (9) Felton (12) Jamisson (30) Jamisson (30) Jamisson (10) 65 3716 91-98 @CLE L 24-41 18,265 L2 Richardson (28) Mohammed/Okafor (12) Felton (6) Morardy (
59 3/2 110-98 TOR W 20-39 12,083 W1 Richardson (30) Okafor (15) Felton (8) Parker (24) Delfino/Parker (16) 6 3/1 09-89 @MIN W 21-39 10,019 W2 Richardson (25) Okafor (11) Felton (10) Lefferson (18) Leff													Garnett/Perkins (9)
61 3/5 118-109 GSW W 22-39 13/47 W3 Richardson (42) Dudley (18) Felton (6) Ellis (32) Ellis (8) 62 3/7 108-93 A/IL W 23-39 15,203 W4 Felton (23) Okafor (15) Felton (11) Johnson (20) Horford (11) 63 3/8 100-97 6W8S W 24-39 20,173 W5 Richardson (34) Okafor (11) Felton (12) Jamison (30) Jamison (30) Jamison (30) Batter (9) 64 3/12 93-118 60DL L 24-41 18,265 L2 Richardson (20) Moharmed/User (12) Felton (12) Jamison (30) Batter (9) 66 3/16 91-98 60EME L 24-42 20,562 L3 Richardson (33) Moharmed/User (12) Felton (9) James (33) Maller(15) 7/7 80-98 60ME L 24-44 10,813 L5 Richardson (20) Richardson (10) Richardson (38) M													Delfino/Parker (6)
62 3/7 108-93 ATI. W 23-39 15,203 W4 Felton (23) Okafor (15) Felton (11) J.Johnson (20) Horford (11) 63 3/8 109-97 @WS W 24-39 20,173 W5 Richardson (34) Okafor (19) Felton (12) Jamison (30) Jamison (10) Jamison (1													
63 3.88 1.00-97 6WMS W 24-39 20.173 WS Richardson (34) Okafor (19) Felton (2) Jamisson (30) Jamisson (10) 64 3/12 33-118 80-DAL L 24-40 20,279 L1 Felton (21) Okafor (11) Felton (6) Novitzki (26) Movitzki (26) 65 3/16 91-98 ØCLE L 24-42 20,562 L3 Richardson (28) MohammedUkafor (12) Felton (9) Jamisson (30) Battier (9) 68 3/16 91-98 ØCLE L 24-42 20,562 L3 Richardson (20) MohammedUkafor (12) Felton (9) Jamisson (30) Battier (9) 68 3/19 95-102 ØND L 24-44 10,813 L5 Richardson (20) Richardson (10) Richardson (8) Murray (22) Murphy (13) 70 3/25 106-128 ØUTA L 25-45 19,911 L1 Richardson (20) JD/MW/R (5) Felton (10) Williams (19)		3/5				22-39							
64 3/12 93-118 @DAL L 24-40 20.279 L1 Felton (21) Okafor (11) Felton (6) Novitzia (26) Novitzia (26) 55 3/14 80-99 @HOL L 24-42 20,562 L3 Richardson (33) MohammedGloafer (12) Felton (9) James (33) Wallace(15) 67 3/17 80-98 @MEM L 24-42 20,562 L3 Richardson (33) MohammedGloafer (12) Felton (9) James (33) Wallace(15) 67 3/17 80-98 @MEM L 24-42 20,562 L3 Richardson (33) MohammedGloafer (12) Felton (9) James (33) Wallace(15) 68 3/19 95-102 @MDM L 24-44 10,813 L Alvariant MohammedGloafer (17) Boykins (5) Navarro (21) Miller (13) Navarro (21) Miller (13) Pelton (10) Miller (13) Mohammed (14) Felton (10) Miller (13) Davis (9) Bozer (28) Bozer (28) Bozer (28)													
66 3/16 91-98 @CLE L 24-42 20,562 L3 Richardson (33) Wahamed/Wahar (12) Felton (9) James (33) Wallace(15) 7 3/17 80-98 @MRM L 24-44 10,813 L5 Richardson (70) Richardson (10) Richardson (8) Murray (22) Murphy (13) 68 3/19 95-102 @MND L 24-44 10,813 L5 Richardson (70) Richardson (10) Richardson (8) Murray (22) Murphy (13) 70 3/25 106-128 @UTA L 25-45 19,911 L1 Richardson (26) JD/NM/R (5) Felton (10) Williams (19) Davis (9) 71 3/25 106-128 @UTA L 25-45 19,911 L1 Richardson (26) JD/NM/R (5) Felton (6) Boozer (28) Boozer (13) 71 3/25 106-128 @UTA L 25-45 18,997 W1 Richardson (27) Mohammed (11) Felton (10) Bryant (27) Odom (9) 3/25 80-93 @SEA W 27-45 13,592 W2 Richardson (27) Mohammed (11) Felton (10) Bryant (27) Ddom (9) 43/29 93-85 @POR W 28-45 19,990 W3 Nokafor (21) Carroll (7) Felton (6) Durant (18) Collison (10) Ryant (27) Wallace (14) Wallace (14) Wallace (15) Wal	64	3/12		@DAL		24-40		L1	Felton (21)		Felton (6)		
67 3/17 80-98 @MEM L 24-43 10,971 L4 Anderson (17) Mehammed/Mallace (10) Replant (3) Navarro (21) Miller (13) 68 3/19 95-102 @ND L 24-44 10,813 L5 Richardson (20) Richardson (10) Richardson (8) Murray (22) Murphy (13) 69 3/72 94-82 Mill W 25-45 19,911 L1 Richardson (26) Mohammed (14) Felton (10) Williams (19) Davis (9) 70 3/25 106-128 @UTA L 25-45 19,911 L1 Richardson (26) JD/MM/R (5) Felton (10) Broat (17) Down (13) 71 3/26 96-93 @SEA W 27-45 13,592 W2 Richardson (27) Okafor (1) Felton (10) Durant (18) Collison (10) 72 3/28 99-93 @POR W 28-45 19,980 W3 Nokafor (21) Carroll (7) Felton (10) Durant (18) Collison (_						Richardson (5)		
68 3/19 95-102 ØND L 24-44 10.813 L5 Richardson (20) Richardson (10) Richardson (8) Murray (22) Murray (13) 70 3/25 106-128 @UTA L 25-44 17,522 WI Wallace (26) Mohammed (14) Felton (10) Williams (19) Davis (9) 71 3/25 106-128 @UTA L 25-54 18,997 WI Richardson (26) JD/NWJR (5) Felton (6) Boozer (28) Boozer (23) 72 3/26 108-95 @ULA W 26-45 18,997 WI Richardson (27) Okafor (11) Felton (6) Boozer (28) Boozer (27) 73 3/29 99-85 @DR W 28-45 19,990 W3 Okafor (21) Carroll (7) Felton (10) Both (26) Pryzbilla (18) 74 3/31 100-104 Tor. L 28-46 12,188 L1 Richardson (20) Okafor (21) Felton (10) Both (26) Pryzbilla (18)													
69 3/22 94-82 MIA W 25-44 17/522 WI Wallace (26) Mohammed (14) Felton (10) Williams (19) Davis (9) 70 3/25 106-128 BUTA L 25-45 19.911 L1 Richardson (26) JD/NMWR (5) Felton (16) Boozer (28) Boozer (27) Dodom (9) 71 3/26 108-95 GULL W 26-45 18.997 W1 Richardson (27) Okafor (11) Felton (16) Durant (18) Collison (10) 72 3/28 96-93 «SEKA W 27-45 13.592 W2 Richardson (27) Okafor (19) Felton (6) Durant (18) Collison (10) 74 3/31 100-104 TOR L 28-46 12.188 L1 Richardson (27) Okafor (12) Felton (10) Bosh (32) Nesterovic (21) 75 4/2 114-118 CLE L 28-47 15,106 L2 Richardson (27) Okafor (12) Felton (10) Bosh (Nesterovic (2													
70 3/25 106-128 @UTA L 25-45 19-911 L1 Richardson (26) JDAMM/R (5) Felton (6) Boozer (28) Boozer (13) 71 3/26 108-95 @LAL W 26-45 18,997 WI Richardson (34) Okafor (11) Felton (10) Bryant (27) Odom (9) 72 3/28 96-93 @SEA W 27-45 13,992 W2 Richardson (27) Okafor (12) Carroll (7) Felton (6) Durant (18) Collison (10) 73 3/31 100-104 Tor L 28-46 11,898 L1 Richardson (27) Okafor (12) Felton (10) Bosh (32) Nesterwice (10) 75 4/2 114-118 CLE L 28-47 15,106 L2 Richardson (31) Okafor (9) Felton (10) Bosh (Nesterwice (23) Nesterwice (17) 76 4/4 105-100 @TOR W 29-47 19,800 W1 Richardson (27) Okafor (13) Boykins (8) Bosh (Ne													
72 3/28 96-93 @SEA W 27-45 13,592 W2 Richardson (27) Okafor (9) Felton (6) Durant (18) Collison (10) 73 3/29 93-85 @POR W 28-45 19,980 W3 Okafor (21) Carroll (7) Felton (9) Outlaw (26) Pryzbilla (18) 74 3/31 100-104 TOR L 28-46 12,188 L1 Richardson (26) Okafor (12) Felton (10) Bosh (32) Mesterwice (10) 75 4/2 114-118 CLE L 28-47 15,106 L2 Richardson (31) Okafor (9) Felton (9) James (29) Hgauskas/Vareja (12) 76 4/4 105-100 2070 W 29-47 19,800 L1 Richardson (7) Okafor (13) Bosh/Nesterwic (20) Nesterwic (20) 77 4/5 78-101 BOS L 29-48 19,403 L1 Okafor (17) Okafor (8) Felton (10) Bosh/Nesterwic (20) Powe (9) Powe (9)													
73 37.29 93.85 @POR W 28.45 19.980 W3 Okafor (21) Carroll (17) Felton (9) Outaw (26) Pypzbilla (18) 74 3731 100-104 TOR L 28.46 12.188 L1 Richardson (31) Okafor (12) Felton (10) Bosh (32) Nesterovic (11) 75 4/2 114-118 CLE L 28.47 15.106 L2 Richardson (31) Okafor (13) Boykins (8) Bosh / Nesterovic (23) Nesterovic (10) 76 4/4 105-100 @TOR W 29.47 19.800 W1 Richardson (17) Okafor (13) Boykins (8) Bosh / Nesterovic (23) Nesterovic (10) 78 78.101 805 L 29.48 19.403 L Okafor (17) Okafor (13) Boykins (8) Bosh / Nesterovic (23) Nesterovic (10) 78 4.78 12.1-119 MIN W 30-48 15,728 W1 Richardson (36) Mohammed (8) Felton (11) Jefferson (40) <t< td=""><td></td><td>3/26</td><td>108-95</td><td></td><td></td><td>26-45</td><td></td><td></td><td></td><td>Okafor (11)</td><td></td><td></td><td></td></t<>		3/26	108-95			26-45				Okafor (11)			
74 3/31 100-104 TOR L 28-46 12,188 L1 Richardson (26) Okafor (12) Felton (10) Bosh (32) Mesterovic (11) 75 4/2 114-118 CLE L 28-47 15,106 L2 Richardson (31) Okafor (13) Boykins (8) Bosh // Besterovic (23) Mesterovic (11) 76 4/4 105-100 ©10R W 29-48 19,403 L1 Okafor (17) Okafor (18) Felton (10) Powe (22) Powe (9) 78 4/8 121-119 MINI W 30-48 15,728 WI Richardson (36) Mohammed (8) Felton (11) Jefferson (40) Jefferson (10) 79 4/9 107-109 @NWK L 30-49 18,943 L1 Richardson (25) Richardson (10) Felton (11) Jefferson (40) Jefferson (10) 80 4/12 107-103 @NND W 31-49 14,255 WI Richardson (26) Okafor (18) Felton (12) Granger (37)									Richardson (27)				Collison (10)
75 4/2 114-118 CLE L 28-47 15,106 L2 Richardson (31) Okafor (9) Felton (9) James (29) Ilgauskas/Varejao (12) 76 4/4 105-100 @TOR W 29-47 19,800 WI Richardson (27) Okafor (13) Boykins (8) Bosh/ Nesterovic (23) Nosterovic (10) 77 4/5 78-101 BOS L 29-48 19,403 L1 Okafor (17) Okafor (18) Felton (10) Powe (2) Powe (9) 78 4/8 121-119 MIN W 30-48 15,728 WI Richardson (36) Mohammed (8) Felton (11) Jefferson (40) Jefferson (10) 79 4/9 107-109 @WNK L 30-49 18,943 L1 Richardson (25) Richardson (25) Richardson (26) Okafor (18) Felton (12) Gramper (18) Lee/Randolphor (18) 80 4/12 107-103 @NIN W 31-49 14,265 WI Richardson (25) Okafor (18) <td>7.1</td> <td></td>	7.1												
76 4/4 105-100 @TOR W 29-47 19,800 W1 Richardson (27) Okafor (13) Boykins (8) Bosh/ Nesterovic (23) Nesterovic (10) 77 4/5 78-101 BOS L 29-48 19,403 L1 Okafor (17) Okafor (18) Felton (10) Powe (9) Powe (9) 78 4/8 121-119 MIN W 30-48 15,728 W1 Richardson (26) Mohammed (8) Felton (11) Jefferson (10) Felton (12) Crawford (18) Lee/Randolph (11) 79 4/9 107-103 GNN L 30-49 18,943 L1 Richardson (25) Richardson (10) Felton (8) Crawford (18) Lee/Randolph (11) 80 4/12 107-103 GNN 31-49 14,265 W1 Richardson (25) Okafor (18) Felton (12) Grawford (18) Lee/Randolph (11) 81 4/15 *108-112 GNN X 31-49 14,525 W1 Richardson (31) Okafor (18) Felton													
77 4/5 78-101 BOS L 29-48 19,403 L1 Okafor (17) Okafor (8) Felton (10) Powe (22) Powe (9) 78 4/8 121-119 MIN W 30-48 15,728 W1 Richardson (36) Mohammed (8) Felton (11) Jefferson (40) Jefferson (40) Jefferson (10) 79 4/9 107-109 @NNK L 30-49 18,943 L1 Richardson (25) Richardson (10) Felton (8) Crawford (18) Lee/Randolph (11) 80 4/12 107-103 @NND W 31-49 14,265 W1 Richardson (26) Okafor (18) Felton (12) Granger (37) Foster (9) 81 4/15 *108-112 @NND L 31-50 14,532 L1 Richardson (31) Okafor (15) Felton (8) Jefferson (28) Diop (7) 82 4/16 115-109 PHI W 32-50 17,043 W1 Richardson (29) Okafor (9) Felton (12) Green (27) Smith (9)	76	4/4	105-100	@TOR		29-47	19,800		Richardson (27)	Okafor (13)	Boykins (8)	Bosh/ Nesterovic (23)	Nesterovic (10)
79 4/9 107-109 @NVK L 30-49 18,943 L1 Richardson (25) Richardson (10) Felton (8) Crawford (18) Lee/Randolph (11) 80 4/12 107-103 @NND W 31-49 14,265 W1 Richardson (25) Okafor (18) Felton (12) Granger (37) Foster (9) 81 4/15 **108-112 @NN L 31-50 14,532 L1 Richardson (31) Okafor (15) Okafor (15) Felton (8) Jefferson (28) Diop (7) 82 4/16 115-109 PHI W 32-50 17,043 W1 Richardson (29) Okafor (9) Felton (12) Green (27) Smith (9)	77	4/5	78-101	BOS	L	29-48	19,403	L1	Okafor (17)	Okafor (8)	Felton (10)	Powe (22)	Powe (9)
80 4/12 107-103 GNND W 31-49 14/65 WI Richardson (26) Okafor (18) Felton (12) Grapper (37) Foster (9) 81 4/15 *108-112 @NNN L 31-50 14/532 L1 Richardson (31) Okafor (15) Felton (8) Jefferson (28) Diop (7) 82 4/16 115-109 Pril W 32-50 17/043 WI Richardson (29) Okafor (19) Felton (12) Green (27) Smith (9)													Jefferson (10)
81 4/15 *108-112 @NUN L 31-50 14,532 L1 Richardson (31) Okafor (15) Felton (8) Jefferson (28) Diop (7) 82 4/16 115-109 PHI W 32-50 17,043 W1 Richardson (29) Okafor (9) Felton (12) Green (27) Smith (9)							18,943						Lee/Randolph (11)
82 4/16 115-109 PHI W 32-50 17,043 W1 Richardson (29) Okafor (9) Felton (12) Green (27) Smith (9)													
* overtime, ** double overtime, *** triple overtime													
	* 01	vertime, 3	** double ove	ertime, **	* triple	overtime							

PLAYOFFS

2007-08 FINAL STATISTICS

		(32 -	

Player	G	GS	MIN	FG	FGA	PCT	3FG	FGA	PCT	FT	FTA	PCT	OFF	DEF	TOT	AST	PF	DQ	STL	TO	BLK	PTS	AVG
Richardson	82	82	3149	648	1468	.441	243	599	.406	249	331	.752	80	361	441	258	241	3	116	166	57	1788	21.8
Wallace	62	59	2376	408	908	.449	71	221	.321	313	428	.731	58	315	373	216	189	1	131	180	58	1200	19.4
Felton	79	79	2972	412	997	.413	56	200	.280	260	325	.800	37	199	236	583	184	0	96	213	12	1140	14.4
Okafor	82	82	2718	460	860	.535	0	0		213	374	.570	255	621	876	70	241	3	62	164	138	1133	13.8
Carroll	80	18	2016	252	589	.428	105	241	.436	111	138	.804	33	193	226	73	187	0	46	58	19	720	9.0
Mohammed (TOT)	82	29	1650	272	528	.515	0	1	.000	95	163	.583	194	300	494	72	230	1	45	101	60	639	7.8
Mohammed (CHA)	61	29	1422	244	469	.520	0	0		82	133	.617	165	256	421	66	194	1	38	90	52	570	9.3
Dudley	73	14	1384	163	348	.468	9	41	.220	87	118	.737	121	165	286	81	128	1	55	50	10	422	5.8
Boykins	36	0	577	61	172	.355	14	44	.318	49	59	.831	9	25	34	96	21	0	13	41	0	185	5.1
Anderson	28	0	396	47	125	.376	19	52	.365	28	38	.737	9	43	52	44	49	0	12	25	1	141	5.0
McInnis	54	26	1410	108	249	.434	3	19	.158	23	30	.767	16	80	96	220	120	0	23	76	3	242	4.5
Herrmann	17	0	174	25	65	.385	9	26	.346	9	10	.900	10	26	36	4	12	0	4	4	15	120	3.2
Davidson	38	2	322	51	125	.408	0	0		18	28	.643	21	41	62	13	46	0	7	17	15	120	3.2
Hollins	60	1	532	46	94	.489	0	0		55	82	.671	53	54	107	14	96	1	10	25	30	147	2.5
Harrington	22	0	166	18	42	.429	0	0		10	16	.625	11	31	42	4	34	0	1	11	4	46	2.1
Brezec	20	18	267	17	43	.395	0	0		3	5	.600	14	30	44	6	35	0	0	15	3	37	1.9
BOBCATS	82	-	19880	2960	6554	.452	529	1443	.367	1510	2115	.714	892	2440	3332	1748	1777	10	614	1204	402	7959	97.1
OPPONENTS	82	-	19880	3115	6684	.466	517	1456	.355	1571	2102	.747	999	2588	3587	1785	1721	16	625	1177	476	8318	101.4

			SING	LE-GAM	E HIGH	IS				AVER/	AGE PE	R GAME			CARE	ER HIG	HS (C=	SET, T=	TIED TH	IIS SEA	SON)
PLAYER	MIN	REB	AST	STL	TO	BLK	PTS	MIN	REB	AST	STL	T0	BLK	PTS	FG	FGA	FT	FTA	REB	AST	PTS
Richardson	51	14	8	8	7	3	42	38.4	5.4	3.1	1.41	2.0	0.70	21.8	18	32C	12C	14	14T	8T	44
Wallace	55	14	10	7	8	5	40	38.3	6.0	3.5	2.11	2.9	0.94	19.4	17	30C	16C	22C	17	10C	42
Felton	55	7	15	4	6	1	29	37.6	3.0	7.4	1.22	2.7	0.15	14.4	13	24	13C	16C	8	19	31
Okafor	46	23	4	4	6	5	25	33.1	10.7	0.9	0.76	2.0	1.68	13.8	13	26	13	18C	25	5	30
Carroll	46	11	4	4	3	2	23	25.2	2.8	0.9	0.58	0.7	0.24	9.0	11	19	11	12	11C	5	27
Mohammed (TC	T) 38	15	4	3	6	4	22	20.1	6.0	0.9	0.55	1.2	0.73	7.8	14	21	10	11	20	4C	30
Mohammed (Ch	4A) 38	15	4	3	6	4	22	23.3	6.9	1.1	0.62	1.5	0.85	9.3							
Dudley	42	18	4	4	3	2	19	19.0	3.9	1.1	0.75	0.7	0.14	5.8	80	14C	8C	12C	18C	4C	19C
Boykin	33	4	8	2	4	0	15	16.0	0.9	2.7	0.36	1.1	0.00	5.1	13	23	15	16	7	13	36
Anderson	27	8	8	2	3	1	17	14.1	1.9	1.6	0.43	0.9	0.04	5.0	14	23	16	17	14	14	35
McInnis	41	7	9	3	5	1	13	26.1	1.8	4.1	0.43	1.4	0.06	4.5	14	25	8	10	12	15	33
Herrmann	33	6	1	2	2	0	16	10.2	2.1	0.2	0.24	0.2	0.00	4.0	12	19	5	5	10	4	30
Davidson	20	7	3	2	2	2	9	8.5	1.6	0.3	0.18	0.4	0.39	3.2	4C	10C	4C	6C	7C	3C	9C
Hollins	25	7	2	2	2	3	11	8.9	1.8	0.2	0.17	0.4	0.50	2.5	5C	8C	6C	80	7C	20	11C
Harrington	14	5	2	1	1	1	6	7.5	1.9	0.2	0.05	0.5	0.18	2.1	11	20	13	14	20	5	27
Brezec	26	5	1	0	3	1	7	13.4	2.2	0.3	0.00	0.8	0.15	1.9	13	24	8	9	18	4	27
BOBCATS	290	60	34	15	29	11	121	242.4	40.6	21.3	7.49	14.7	4.90	97.1	51	112	43	52	64	39	133
OPPONENTS	290	63	34	17	27	11	128	242.4	43.7	21.8	7.62	14.4	5.80	101.4	50C	100	38	50	63T	40	136

2006-07 CHARLOTTE BOBCATS



2006	-07 FINAL ROSTER	Record	: 33-49	Home: 20-2	l Road: 13-28	Overtime: 5-5	
No.	Player	Pos.	Ht.	Wt.	Birthdate	College/Country	Yrs Pro
15	Alan Anderson	G/F	6-6	220	10/16/82	Michigan State	1
23	Derek Anderson	G	6-5	195	7/18/74	Kentucky	9
7	Primoz Brezec	C	7-1	252	10/2/79	Slovenia	5
13	Matt Carroll	G	6-6	212	8/28/80	Notre Dame	3
20	Raymond Felton	G	6-1	198	6/26/84	North Carolina	1
24	Othella Harrington	F/C	6-9	235	1/31/74	Georgetown	10
5	Walter Herrmann	F	6-9	225	6/26/79	Argentina	R
1	Ryan Hollins	C	7-0	230	10/10/84	UCLA	R
22	Brevin Knight	G	5-10	170	11/8/75	Stanford	9
42	Sean May	F	6-9	266	4/4/84	North Carolina	1
0	Jeff McInnis	G	6-4	190	10/22/74	North Carolina	9
35	Adam Morrison	F	6-8	205	7/19/84	Gonzaga	R
50	Emeka Okafor	F/C	6-10	252	9/28/82	Connecticut	2
43	Jake Voskuhl	C	6-11	255	11/1/77	Connecticut	6
3	Gerald Wallace	F	6-7	215	7/23/82	Alabama	5

General Manager & Head Coach: Bernie Bickerstaff Assistant Coaches: John-Blair Bickerstaff, Jeff Capel, Gary Kloppenburg, John Outlaw

Strength & Conditioning Coach: Mark Coffelt Assistant Athletic Trainer/Equipment Manager: Dennis Williams

CONFERENCE RECORDS

	Overall	Home	Road	Overtime
Eastern:	24-28	15-11	9-17	2-3
Western:	9-21	5-10	4-11	3-2
DIVISION	N RECORDS			

	Overall	Home	Road	Overtime
Atlantic:	7-11	4-5	3-6	0-3
Central:	8-10	5-4	3-6	1-0
Southeast:	9-7	6-2	3-5	1-0
Northwest:	3-7	1-4	2-3	0-1
Pacific:	4-6	3-2	1-4	2-1
Southwest:	2-8	1-4	1-4	1-0

RECORDS BY MONTH

Head Athletic Trainer: Joe Sharpe

	Overall	Home	Road	Overtime
November:	4-11	2-5	2-6	1-1
December:	5-10	4-5	1-5	1-1
January:	8-7	3-4	5-3	1-0
February:	5-8	4-2	1-6	0-1
March:	6-9	5-3	1-6	1-2
April:	5-4	2-2	3-2	1-0

Playoff Results: None

NBA Honors: Adam Morrison, Second Team All-Rookie; Walter Herrmann, Second Team All-Rookie; Adam Morrison, Eastern Conference Rookie of the Month (November 2006); Walter Herrmann, Eastern Conference Rookie of the Month (April 2007); Gerald Wallace, Eastern Conference Player of the Week (March 25, 2007; April 8, 2007)

2006-07 GAME-BY-GAME

Date	Score	Орр	W/L	Record		Streak	Charlotte High Scorer	Charlotte High Rebounder	Charlotte High Assist	Opponent High Scorer	Oppon High Reboun
11/1	99-106	IND	L	0-1	18,518		Okafor (19)	Okafor (13)		D'Neal/Jasikevicius (20)	Foster (
11/3	83-96 92-88	@MEM CLE	L W	0-2 1-2	13,787 19,147	L2 W1	Morrison (21) Felton (23)	Okafor (8) May (9)	Felton (8) Knight (7)	Miller (27) Gooden (21)	Roberts (Gooden (
11/4		@ BOS	Ľ	1-2	15,147		Okafor (28)	Okafor (18)	Knight (7)	Szczerbiak/Pierce (35)	Pierce (
11/10		SEA	Ĺ	1-4	13,515	L2	Okafor (20)	Okafor (15)	Knight (7)	Allen (26)	Collison
11/12		DEN	Ĺ	1-5	13,203	L3	Okafor (22)	Okafor (15)	Knight (7)	Anthony (36)	Camby
11/14		@NOK	L	1-6	16,623	L4	Okafor (25)	Okafor (16)	Felton (5)	Stojakovic (42)	Chandler
11/15	95-92	@SA	W	2-6	18,797	W1	Morrison (27)	Okafor (9)	Knight (9)	Parker (25)	Duncan
11/18	83-97	@ORL	L	2-7	17,451	L1	Okafor (26)	Okafor (9)	Felton (10)	Howard (24)	Howard
11/20		DAL	L	2-8	13,237	L2	Okafor (22)	Okafor (13)	Knight/Wallace (5)	Nowitzki (24)	Dampier
11/22	92-83 95-104	BOS @DET	W	3-8 3-9	14,129 22,076	W1 L1	Morrison (26) Okafor (23)	Okafor (13) Okafor (12)	Felton (9) Knight (9)	Pierce (28) Hamilton (26)	Pierce Wallace
11/24	93-104	MIA	L	3-10	19,403	L1 L2	Morrison (27)	Wallace/Okafor (11)	Knight (8)	Wade (35)	Wright
11/28	96-92	@NJ	W	4-10	14,531	W1	Morrison (22)	Okafor/May (7)	Three tied (5)	Carter (25)	Kidd
11/29	90-99	@ATL	ï.	4-11	13,296	L1	May/Felton (21)	May (17)	Felton (7)	Johnson (36)	Pachulia/Smith
12/1	109-121	@WAS	Ĺ	4-12	18,853		Morrison (23)	Okafor (13)	Knight (9)	Arenas (33)	Jamisor
12/3	97-89	DET	W	5-12	13,272		Okafor (18)	Wallace (10)	Knight (14)	Wallace (19)	Wallace
12/6		SA	L	5-13	14,066	L1	May (18)	Okafor (9)	Felton (9)	Duncan (25)	Elson/Finle
12/8	62-92	HOU	L	5-14	14, 414	L2	Felton (16)	Three tied (6)	Felton (6)	McGrady (23)	Mutombo
12/10	84-114	PH0	L	5-15	13,571	L3	May (26)	May (10)	Felton (9)		Stoudemire/Thomas
12/13		@CLE	L	5-16	20,562	L4	Morrison (16)	May (13)	Knight (14)	James (22)	Varejao
12/14		ORL BOS	W	6-16	17,751	W1	May (32)	Okafor (11)	Knight (7)	Dooling (20)	Howard
12/16 12/20		@NA RO2	L L	6-17 6-18	15,109	L1 L2	Wallace (31)	Okafor (19)	Felton (6)	Pierce (35)	Pierce
12/20	101-89	LITA	W	7-18	17,462 14,310	W1	Wallace (28) Okafor (21)	Okafor (13) Brezec (11)	Felton (16) Felton (12)	Frye (30) Boozer (22)	Lee Boozer
12/22	76-115	@CHI	Ľ	7-10	22,093	L1	Ely (13)	Okafor (12)	Felton (9)	Gordon (23)	Nocioni
12/26		@DAL	Ĺ	7-20	20,423	L2	Morrison (17)	Okafor (7)	Felton (9)	Howard (27)	Dampier
12/27	107-114	WAS	ī	7-21	17,221	L3	Wallace (40)	Wallace (14)	Felton (8)	Arenas (39)	lamison
12/29		LAL	W	8-21	19,561	W1	Wallace (28)	Okafor (25)	Felton (15)	Bryant (58)	Brown
12/30	113-102	@IND	W	9-21	17,305	W2	Morrison (30)	Okafor (14)	Felton (19)	O'Neal (27)	O'Neal
1/1	96-102	MIN	L	9-22	14,827	L1	Carroll (23)	Okafor (14)	Felton (9)	Garnett (32)	Garnett
1/5	74-106	ORL	L	9-23	17,154	L2	Carroll (19)	Brezec (12)	Felton (7)	Howard (22)	Howard
1/10		@DET	W	10-23	22,076		Felton (18)	Okafor (10)	Felton (7)	Hamilton (23)	Maxie
1/12		@NY	W	11-23	19,171	W2	Anderson (29)	Okafor/May (9)	Felton (14)	Marbury (28)	Richardson
1/13	89-83 91-99	PHI	W	12-23 12-24	15,081	W3	Morrison (17)	May (10)	Felton (9)	Green (19)	Dalembert
1/15	85-92	MIL	L	12-24	14,360 13,077	L1 L2	Carroll (22) Felton (18)	Okafor (12) Okafor (21)	Felton (9) Morrison (7)	Boykins (30) Carter (26)	Bogut Moor
1/17	96-75	@ATL	W	13-25	10.147	W1	Okafor (22)	Wallace (15)	Anderson (5)	Johnson (19)	Johnson
1/20		ATL	W	14-25	16,781	W2	Carroll (22)	Okafor (7)	McInnis (9)	Johnson (22)	Three tie
1/22	84-105	@TOR	ï	14-26	13,997	11	Wallace/Felton (19)	Wallace (9)	Felton (8)	Bosh (20)	Grahar
1/24	92-103	DET	Ĺ	14-27	15,148	L2	Wallace (29)	Okafor (16)	Felton (8)	Hamilton (22)	Webbe
1/26	106-97	@LAL	W	15-27	18,997	W1	Carroll (24)	Okafor (18)	McInnis (6)	Bryant (32)	Bynum
1/27	105-131	@GS	L	15-28	17,381	L1	Morrison (21)	Okafor (12)	McInnis (8)	Harrington (28)	Barne
1/29		@DEN	W	16-28	15,898	W1	Wallace (25)	Wallace (13)	Felton (11)	Iverson (31)	Camby
1/31	104-87	NY	W	17-28	13,985	W2	Wallace (42)	Okafor (15)	Felton (10)	Crawford (28)	Lee
2/2	81-101 98-90	@CLE GS	L	17-29 18-29	20,562	L1 W1	Wallace (16)	Okafor (7)	Felton/McInnis (4)	James (18)	Varejao
2/3	98-90	@MIA	W	18-29	15,171		Felton (22)	Wallace (16) Okafor (11)	Wallace/McInnis (6) Felton/McInnis (7)	Davis (21)	Biedrins Haslen
2/7	83-113	@PHI	L	18-31	19,600 11,027	L1 L2	Felton (20) Wallace/Okafor (16)	Three tied (8)	Felton (10)	Wade (27) Iguodala (27)	Dalembert
2/9	100-108	POR	Ĺ	18-32	15,013	L3	Wallace (30)	Wallace (15)	Felton (8)	Randolph (40)	Randolpl
2/10		@HOU	Ĺ	18-33	18,061	L4	Felton (16)	Okafor (12)	Three tied (5)	Head (17)	Mutombo
2/14		CHI	W	19-33	14,908	W1	Wallace (32)	Okafor (21)	Felton (9)	Gordon (20)	Deng/Wallac
2/20		NOK	W	20-33	13,007	W2	Wallace/Felton (21)	Okafor (15)	Felton (11)	Paul (20)	Chandler
2/21	100-95	@MIN	W	21-33	16,576	W3	Morrison (26)	Okafor (19)	Felton (7)	Garnett (22)	Garnett
2/23	102-87	PHI	W	22-33	15,781	W4	Three tied (19)	Okafor (16)	Felton (7)	Korver (21)	Dalember
2/24	76-93	TOR	L	22-34	17,091	L1	Carroll/Morrison (13)	Okafor (12)	Felton (5)	Bosh (24)	Bargnani/Bosh
2/26		@LAC	L	22-35	18,442		Wallace (20)	Wallace (12)	Felton (7)	Maggette (25)	Brand
2/28		@SAC	L	22-36	17,317	L3	Wallace (31)	Wallace (6)	Wallace (9)	Martin (36)	Three tie
3/1	90-127 89-96	@POR @SFA	L	22-37 22-38	15,063 15,574	L4 L5	Carroll (20)		Knight (4)	Aldridge (30)	Ro
3/4	95-120	@SEA @UTA	L	22-38	19,911	L5	Wallace (19) Wallace (33)	Wallace (9) Voskuhl (5)	Morrison (5) McInnis (5)	Allen (34)	Collison Boozer/Oku
3/7	*106-115	@PHO	Ĺ	22-39	18,422	L0	Wallace (33) Wallace/Morrison (22)	Wallace (15)	Knight (9)	Okur (32) Barbosa (32)	Marion
3/10		MEM	Ĺ	22-40	17,106	18	Wallace/Felton (24)	Wallace (17)	Knight (7)	Gasol (31)	Gasol
3/12		ORI	W	23-41	13,762	W1	Anderson (24)	Three tied (5)	Anderson (10)	Howard (26)	Howard
3/14	111-108	SAC	W	24-41	12,848	W2	Carroll (22)	Voskuhl (13)	Felton (8)	Martin (26)	Martin/Mille
3/16		LAC	Ĺ	24-42	17,103	L1	Felton (18)	Voskuhl (9)	Felton/Wallace (5)	Thomas (24)	Brand
3/17	91-97	@MIL	L	24-43	16,674	L2	Wallace (20)	Wallace (13)	McInnis (8)	Redd (27)	Skinner
3/20		CLE	W	25-43	17,043	W1	Wallace (27)	Wallace (11)	Felton (6)	James (37)	Ilgauskas/Vareja
3/21	92-84	@BOS	W	26-43	14,743	W2	Felton (19)	Wallace (8)	Knight (8)	Pierce (23)	Jefferson/Perkins
3/23	97-106	@PHI	L	26-44	17,104	L1	Wallace (21)	Morrison (5)	Wallace (7)	Miller (19)	Hunte
3/24		NJ	L	26-45	18,180	L2	Herrmann (20)	Herrmann (7)	Knight (8)	Carter (40)	Kidd
3/28		ATL	W	27-45	14,470		Wallace (31)	Wallace (9)	Felton (10)	Smith (25)	Smith
3/30		MIL	W	28-45	14,739	W2	Wallace (24)	Wallace (13)	Felton (11)	Patterson (14)	Skinne
4/1	94-107 122-102	@TOR WAS	L	28-46 29-46	19,023	L1 W1	Herrmann (22)	Herrmann (8)	Knight (7)	Bosh (24)	Bosh
4/3		@WAS	W	29-46 30-46	14,345	WI	Wallace (34)	Wallace (14)	Felton (14)	Arenas (33)	Thomas
4/4		IND	W	30-46	15,292 18,939	W2	Wallace (27) Wallace (29)	Wallace (12) Wallace/Okafor (9)	Wallace (8) Felton (7)	Jamison (25) Granger (32)	Jamison Dunleavy
4/8	*111-103	@MIA	W	31-47	19,600	W1	Wallace (30)	Wallace/Okafor (8)	Knight (7)	Mourning (20)	O'Nea
4/10		MIA	W	32-47	17,105	W2	Wallace (24)	Wallace/Okafor (10)	Knight (8)	Walker (17)	Walke
4/10	81-100	@CHI	, v	32-47	22.340	11	Herrmann (14)	Okafor (11)	Knight (5)	Gordon (20)	Wallace
4/13											
4/13	113-92	@MIL	W	33-48	17,976	W1	Herrmann (30)	Herrmann (9)	McInnis (11)	Williams (16)	Gadzuric

NBA

HISTORY 🐻

2006-07 FINAL STATISTICS

RECORD (33-49)

Player	G	GS	MIN	FG	FGA	PCT	3FG	FGA	PCT	FT	FTA	PCT	OFF	DEF	TOT	AST	PF	DQ	STL	TO	BLK	PTS	AVG
Wallace	72	71	2640	478	952	.502	39	120	.325	309	447	.691	142	376	518	185	209	3	144	160	69	1304	18.1
Okafor	67	65	2329	394	740	.532	0	0		175	295	.593	258	499	757	80	210	4	57	111	172	963	14.4
Felton	78	75	2832	393	1024	.384	103	312	.330	204	256	.797	51	216	267	545	180	1	118	230	10	1093	14.0
Carroll	72	47	1878	285	658	.433	111	267	.416	188	208	.904	35	172	207	91	176	1	53	73	9	869	12.1
May	35	8	838	164	328	.500	2	3	.667	86	112	.768	73	160	233	66	100	0	19	56	24	416	11.9
Morrison	78	23	2326	355	944	.376	87	258	.337	120	169	.710	54	176	230	163	179	0	28	130	6	917	11.8
Herrmann	48	12	936	174	330	.527	53	115	.461	41	53	.774	28	111	139	26	76	0	17	32	7	442	9.2
Knight	45	25	1273	152	363	.419	1	18	.056	103	128	.805	14	101	115	296	113	2	67	95	3	408	9.1
D. Anderson	50	32	1190	126	294	.429	54	152	.355	93	106	.877	29	84	113	133	115	1	52	56	7	399	8.0
A. Anderson	17	0	256	37	81	.457	5	20	.250	19	23	.826	11	21	32	21	33	0	7	22	0	98	5.8
Brezec	58	40	838	122	274	.445	1	3	.333	43	68	.632	80	104	184	23	161	3	11	38	23	288	5.0
Voskuhl	73	9	1043	121	255	.475	0	0		77	113	.681	84	172	256	44	199	2	30	56	24	319	4.4
McInnis (TOT)	38	3	702	71	181	.392	1	8	.125	22	32	.688	14	48	62	124	72	0	14	42	0	165	4.3
McInnis (CHA)	38	3	702	71	181	.392	1	8	.125	22	32	.688	14	48	62	124	72	0	14	42	0	165	4.3
Ely	24	0	244	23	60	.383	0	0		24	35	.686	12	27	39	14	39	0	2	23	6	70	2.9
Harrington	26	0	220	25	56	.446	0	0		17	22	.773	13	25	38	6	49	0	1	15	1	67	2.6
Williams (TOT)	21	0	121	19	47	.404	8	19	.421	8	14	.571	3	14	17	7	12	0	3	7	0	54	2.6
Williams (CHA)	5	0	33	4	13	.308	0	2	.000	4	7	.571	2	1	3	1	6	0	1	2	0	12	2.4
Robinson	21	0	241	16	54	.296	0	2	.000	19	22	.864	9	33	42	17	28	0	13	16	1	51	2.4
Hollins	27	0	185	20	36	.556	0	0		24	40	.600	11	20	31	1	40	1	4	16	7	64	2.4
BOBCATS	82	-	20005	2960	6643	.446	457	1280	.357	1568	2136	.734	920	2346	3266	1836	1985	18	638	1224	369	7945	96.9
OPPONENTS	82	-	20005	2999	6450	.465	452	1245	.363	1802	2404	.750	929	2562	3491	1717	1786	8	603	1296	437	8252	100.6

	SINGLE-GAME HIGHS									AVER/	GE PEI	R GAME			CARE	ER HIGI	HS (C=S	SET, T=	TIED TH	IIS SEA	SON)
PLAYER	MIN	REB	AST	STL	TO	BLK	PTS	MIN	REB	AST	STL	T0	BLK	PTS	FG	FGA	FT	FTA	REB	AST	PTS
Wallace	49	17	9	6	7	5	42	36.7	7.2	2.6	2.00	2.2	0.96	18.1	17T	27C	14	17T	17C	9C	42C
Okafor	51	25	5	5	6	10	28	34.8	11.3	1.2	0.85	1.7	2.57	14.4	13T	26	13	16	25C	5C	30
Felton	57	8	19	4	9	2	24	36.3	3.4	7.0	1.51	2.9	0.13	14.0	13	24C	11C	13T	8T	19C	31
Carroll	48	9	5	3	3	1	27	26.1	2.9	1.3	0.74	1.0	0.13	12.1	11C	19C	11	12	9T	5C	27C
May	39	17	6	3	4	3	32	23.9	6.7	1.9	0.54	1.6	0.69	11.9	10C	17C	14C	17C	17C	6C	32C
Morrison	48	7	7	3	5	1	30	29.8	2.9	2.1	0.36	1.7	0.08	11.8	12C	23C	10C	11C	7C	7C	30C
Herrmann	44	10	3	2	3	1	30	19.5	2.9	0.5	0.35	0.7	0.15	9.2	12C	19C	5C	5C	10C	3C	30C
Knight	45	8	14	4	7	1	22	28.3	2.6	6.6	1.49	2.1	0.07	9.1	11	24	12	15	9	20	31
D. Anderson	40	5	10	5	4	2	29	23.8	2.3	2.7	1.04	1.1	0.14	8.0	14	23	16	17	14	14	35
A. Anderson	35	8	4	2	5	0	24	15.1	1.9	1.2	0.41	1.3	0.00	5.8	10C	16	5C	6C	8T	4T	24C
Brezec	34	12	3	1	3	2	21	14.4	3.2	0.4	0.19	0.7	0.40	5.0	13	24	8	9	18	4	27
Voskuhl	37	13	4	4	5	3	14	14.3	3.5	0.6	0.41	8.0	0.33	4.4	9	13	8T	11	16	4T	20
McInnis (TOT) 42	6	11	3	4	0	17	18.5	1.6	3.3	0.37	1.1	0.00	4.3	14	25	8	10	12	15	33
McInnis (CH	A) 42	6	11	3	4	0	17	18.5	1.6	3.3	0.37	1.1	0.00	4.3							
Ely	23	5	2	1	3	2	13	10.2	1.6	0.6	0.08	1.0	0.25	2.9	11	19	8	12	17	5	23
Harrington	19	4	1	1	2	1	10	8.5	1.5	0.2	0.04	0.6	0.04	2.6	11	20	13	14	20	5	27
Williams (TO	T) 18	4	2	1	2	0	14	5.8	0.8	0.3	0.14	0.3	0.00	2.6	12	20	13	19	12	7	31
Williams (CH	IA) 12	1	1	1	1	0	5	6.6	0.6	0.2	0.20	0.4	0.00	2.4							
Robinson	27	8	3	2	3	1	11	11.5	2.0	0.8	0.62	0.8	0.05	2.4	8	14	7C	8T	14	6	21
Hollins	23	4	1	1	3	2	8	6.9	1.1	0.0	0.15	0.6	0.26	2.4	2C	5C	4C	6C	4C	1C	8C
BOBCATS	315	64	39	20	29	15	133	244.0	39.8	22.4	7.78	14.9	4.50	96.9	51C	112C	43	52T	64C	39C	133C
OPPONENTS	315	63	35	20	26	12	135	244.0	42.6	20.9	7.35	15.8	5.33	100.6	49C	100C	38C	50C	63C	40	136

PLAYOFFS

2005-06 CHARLOTTE BOBCATS



2005	5-06 FINAL ROSTER	Record:	26-56	Home: 17-24	Road: 9-32	Overtime: 4-4	
No.	Player	Pos.	Ht.	Wt.	Birthdate	College	Yrs Pro
15	Alan Anderson	G/F	6-6	220	10/16/82	Michigan State	R
35	Lonny Baxter	F	6-8	260	1/27/79	Maryland	3
7	Primoz Brezec	C	7-1	252	10/2/79	Slovenia	4
12	Kevin Burleson	G	6-3	205	9/4/79	Minnesota	R
13	Matt Carroll	G	6-6	212	8/28/80	Notre Dame	2
2	Melvin Ely	F/C	6-10	261	5/2/78	Fresno State	3
20	Raymond Felton	G	6-1	198	6/26/84	North Carolina	R
33	Jumaine Jones	F	6-8	218	2/10/79	Georgia	6
22	Brevin Knight	G	5-10	170	11/8/75	Stanford	8
42	Sean May	F	6-9	266	4/4/84	North Carolina	R
50	Emeka Okafor	F/C	6-10	252	9/28/82	Connecticut	1
21	Bernard Robinson	F	6-6	210	12/26/80	Michigan	1
43	Jake Voskuhl	С	6-11	255	11/1/77	Connecticut	5
3	Gerald Wallace	F	6-7	215	7/23/82	Alahama	Δ

General Manager & Head Coach: Bernie Bickerstaff
Assistant Coaches: John-Blair Bickerstaff, Gary Brokaw, Jeff Capel,
Gary Kloppenburg, John Outlaw

Hama

Dood

0....

CONFERENCE RECORDS

Eastern: Western:	18-34 8-22	11-15 6-9	7-19 2-13	2-3 2-1
DIVISION	RECORDS			
	Overall	Home	Road	Overtime
Atlantic:	9-9	5-4	4-5	1-0
Central:	4-14	3-6	1-8	1-2
Southeast:	5-11	3-5	2-6	0-1
Northwest:	4-6	2-3	2-3	0-1
Pacific:	3-7	3-2	0-5	1-0
Southwest:	1-9	1-4	0-5	1-0

Head Athletic Trainer: Joe Sharpe Strength & Conditioning Coach: Mark Coffelt Assistant Athletic Trainer/Equipment Manager: Keith Garnett

RECORDS BY MONTH

	Overall	Home	Road	Overtime
November:	5-11	4-3	1-8	1-2
December:	5-9	2-6	3-3	1-0
January:	1-15	1-5	0-10	1-0
February:	4-8	3-4	1-4	0-0
March:	5-10	4-4	1-6	0-2
April:	6-3	3-2	3-1	1-0

Playoff Results: None

NBA Honors: Raymond Felton, Second Team All-Rookie; Raymond Felton, Eastern Conference Rookie of the Month (February 2006, March 2006, April 2006); Gerald Wallace, Eastern Conference Player of the Week (November 28, 2005)

NBA

2005-06 GAME-BY-GAME

2	G	Date	Score	Орр	W/L	Record	Atten.	Streak	Charlotte High Scorer	Charlotte High Rebounder	Charlotte High Assist	Opponent High Scorer	Opponent High Rebounder
1							19,251						Duhon (10)
													Webber (7) RD/KP (10)
5		11/0						***					Ostertag (13)
7 11/12 99-103 0MM L 2-5 19500 L4 May (18) May (19) May (19) Millam (22) Hasis May (19) May (19) Millam (22) Millam (22) Millam (22) Millam (23) Millam (2						2-3			Wallace (15)				Duncan (10)
11/15 77-58 GORG													Nowitzki (16)
9 11/16 122-29 180 W 3-6 15,787 15,738 11 Rush (20) Olador (10) Olador (10) Keight (14) O'Neal (20) O'Neal (11) O'Neal (20)													Haslem (11)
10 11/18 85-93 6000 L 3-7 15-73 1-1 15-16 10 10 10 10 10 10 10													Howard (20) O'Neal (8)
11 11 17 89-102 69MM 3-8 1.5825 2-2 Febru (15) Oxabre (10) Keight (11) Keight (11) Marbury (11) Cl Cl Cl Cl Cl Cl Cl C													O'Neal (18)
12 11/23 108-95 Now W 48 16.825 VI Wallace (24) Outdoor (11) Knight (61) Outdoor (11) Knight (61) Outdoor (11) Color (12) Color (Garnett (11)
14 11/26 190-82 WaS W 5-9 17/31 VI Wallace (26) Okader (17) Knight (9) Samison (20) Jamison (20) Andur-Res Samison (20) Andu					W			W1				Marbury (21)	CF/QR(6)
15 11/29 92-110 695/K 2 5-10 17.317 L1 Rush (15) Brezer (12) Column (13) Knight (13) Kni									Knight/Wallace (17)	Okafor (11)	Knight (8)	Pierce (27)	LaFrentz (10)
16 11.00 94-104 695.6													Jamison (12)
17 122 109-107 66598 C. 1. 5-12 18.240 1.3 1.5 1.4 1.5 1.5 1.4 1.5 1.5 1.4 1.5 1.4 1.5 1.5 1.4 1.5 1.5 1.4 1.5 1.4 1.5 1.5 1.4 1.5 1.4 1.4 1.5 1.5 1.4 1.4 1.5 1.4 1.4 1.4 1.5 1.4													Abdur-Rahim (9) Evans (13)
18 124 88-99 GHAL 5-13 18,506 LA 59/20 Disabrt (12) Minght (8) Beyant (25) Disabrt (12) Disabrt (1													AF/TM (12)
20	18	12/4		@LAL	Ĺ	5-13		L4					Odom (10)
21 12/10 193-111 TOR													JK/NK (8)
22 12/13 85-101 DEN 5-77 13/288 18 Okafor (17) Okafor (12) Knight (16) Anthony (42) Antho										Ely (7)			Webber (10)
23 12/14 91-83 6MN W 6-17 13,363 WI Knight (25) Okafor (13) Knight (7) Jefferson (25) Carl 12/07 10/6-103 EM 6-18 19,026 L 1 Breeze (17) Cloref (13) Knight (8) Adul-Rabim (32) Mill (25) 12/01 10/6-103 SAC W 7-18 14,155 WI Breeze (26) Cloref (12) Knight (10) COUNT (16) Clored (12) Mill (27) 12/23 88-97 LLC L 8-19 16,799 LT Knight (21) Breeze (16) Knight (10) COUNT (16) Clored (12) 12/24 13/25 Mill (12) Breeze (16) Knight (10) COUNT (16) Clored (12) 12/24 13/25 Mill (12) Breeze (16) Knight (10) COUNT (16) Clored (13) Mill (12) Breeze (16) Knight (10) Clored (19) Perlow (17) Mill (12) Breeze (17) Knight (10) Clored (19) Perlow (17) Perlow (18) Mill (12) Breeze (17) Knight (10) Clored (19) Perlow (18) Clored (19) Perlow (19) Mill (19) Perlow (18) Clored (19) Perlow (1													Bosh (11)
24 1277 78-103 DET L 6-18 19.026 L1 Bereax (17) Olsafor (13) Felton (9) Abdul-Ahalim (32) Ellion (13)					W								Anthony (8) Carter (11)
25 12/19 *105-52 @CH W													B. Wallace (13)
27 12/23 88-97 LAC L 8-19 15/79 L1 Knight (22) Breze/Rohinson (6) BKMF (7) Brand (38) Kamma (7) Right (7) Park (8) Right (8) Park (8) Right (8) Park (8) Right (8) Park (8) Right (8) Right (8) Right (8) Right (8) Right (8) Right (8) Park (8) Right (8) Right (8) Right (8) Right (8) Park (8) Right	25		*106-103	SAC			14,155	W1					Miller (12)
28 12/27 93-90 eM. W 93-91 97/219 VI Knight (12) Three field (7) Knight (16) Hamingfon (19) Pechno (10) Pechno (10													Chandler (8)
29 12/28 93-90 CHI W 10-19 17.456 W 2 Ey / 20 Brezec (14 Robinson (4) Burg (18) Chan State Cha					L								Kaman (22)
10 12/03 100-110 PHO 1 10-20 18/201 11 Bogans (18) Mallace (9) Knight (10) House (26) Mallace (19) Paul (24) DM													Pachulia (13) Chandler (9)
14													Marion (13)
32 1/4 106-109 680CS L 10-22 14,020 L3 Jones (21) Jones (Mallace (1) Knight (12) Pierce (31) MB 31 1/10 **111-106 HOU W 11-23 14,738 W1 Wallace (26) Wallace (10) Knight (18) Howard (28) Felton (48) Bosh (29) Pelests (28) Felton (48) Bosh (28) Pelests (28) Felton (48) Bosh (28) Pelests (2													DM/DW (9)
10 **111-106 HOU W 11-23 14/38 W1 Wallace (26) Wallace (16) Felton (16) Rosed (72) Peters (7) Peters (8) Peters (9) Peters (11) Peters (9) Peters (9) Peters (11) Peters (9) Pete	32		106-109	@B0S	L	10-22	14,202	L3					MB/PP (8)
15													TB/DH (12)
173 102-103 MIL L 11-25 15-212 L2 Wallace (21) Wallace (15) Felton (6) Redd (26)													Howard (12)
37 1/14 91-114 @DET L 11-26 22.076 1.3 Brezec (18) Wallace (8) Knight (5) Hamilton (19) B. Wallace (9) 1/18 92-98 @IND L 11-28 14,520 L5 Three tied (15) Robinson (9) Felton (7) Paul (24) Wallace (9) Wallace (9) Knight (15) Johnson (27) Johnson (28)													Peterson (11) Bogut (17)
18 116 92-107 NOK L 11-27 15,303 L4 Wallace (19) Rebinson (9) Felfon (7) Paul (24) Wallace (19) 178 92-98 (20) No. 11-28 14,520 L5 Three tied (15) Wallace (9) Knight (15) Dohnson (27) Johnson (28)													B. Wallace (13)
198 92-98 60 NO L 11-28 14,520 15 Three tied (15) Wallace (9) Knight (15) Johnson (27)													West (11)
14 1/21 91-101 9MIL 1.1-30 16,739 17 Brezec (21) Brezec (11) Knight (15) Redd (35) Magle (14) 127 83-91 MIA 1.1-32 10,938 19 Carroll (19) Brezec (8) Burbson (7) Udrin (17) Dun (14) 127 83-91 MIA 1.1-33 19,026 10 Carroll (19) Brezec (12) Felton (11) O'Real (23) Felton (13) 7-707 9WS 1.1-34 20,173 111 Brezec (27) Brezec (12) Felton (11) O'Real (23) Felton (12) Service (12) Felton (11) O'Real (23) Felton (12) Service (12) Felton (11) O'Real (23) Felton (12) Service (12) Felton (13) Areas (34) Jamis (14) James (30) Good (17) Corroll (12) Corroll (12) Corroll (12) Min (14) James (30) Good (17) Corroll (12) Corroll (14) James (30) Good (14) Corroll (14) James (30) Corroll (14) James (30) Good (14) Corroll (15) Co	39			@IND				L5	Three tied (15)		Knight (15)	Johnson (27)	Johnson (10)
124 75-104			93-104		L							Turkoglu (24)	Howard (21)
1.1													Magloire (22) Duncan (9)
45 12/8 85-91 MMA													Baxter (11)
46 1/30 91-103 CLE L 11-35 17,142 112 Anderson (14) Voskuhl (12) Knight (14) James (30) Good 47 271 92-102 ATL L 11-36 14,411 L13 Felton (20) Three tied (7) Knight (10) Harrington (19) Johns (48 273 112-102 L4L W 12-36 19,026 W1 Jones (31) Jones (91) Jones (10) Mones (91) Mones (91) Jones (11) Jones (Ĺ	11-32						0'Neal (23)	Fitch (8)
48	45	1/28	97-107	@WAS	L	11-34	20,173	L11	Brezec (27)	Brezec (12)	Felton (13)	Arenas (34)	Jamison (13)
12-102													Gooden (12)
19-106 SEA W 13-36 13,202 W2 Felton (24) Jones/Mnjeth (7) Knijeth/Felton (9) Allen (31) Ev													Johnson (11)
Section Sect													KB/CM (9) Evans (9)
Standard													Webber (12)
Section Sect													CB/MP (10)
Section Sect					L		17,664		Ely (21)	Carroll/Ely (7)			Magloire (9)
Section Sect													DM/ZR (9)
Section Sect													Jefferson (10) Camby (12)
57 22/5 121-136 @PHO L 15-42 18,422 LI Felton (31) Brezec/Wallace (9) Knight (14) Marion (31) Braze (32) Marion (31) Marion (31) Marion (31) Braze (32) Marion (31)													Miles (8)
58 87-95 @LLC L 15-43 15,273 L2 Jones (17) Wallace (16) Knight (17) Brand (35) Bra (18) Wallace (19) Braze, Jones (18) Prace, Jones (18) Wallace (19) Braze, Jones (18) May L 16-45 17,165 L2 Wallace (19) Braze, Jones (18) Febru (19) May L 16-45 L3 (16-45 17,165 L2 Wallace (19) Braze, Jones (18) Febru (19) May L 16-45 L3 (16-45 17,165 L2 Wallace (18) Wallace (18) Knight (11) Wallace (19) May L 16-45 L3 (16-45 L3 (16-45 17,165 L2 Wallace (18) Wallace (19) Knight (19) Rickhardson (27) May L 16-45 L3 (16-45 18) Wallace (18) Wallace (18) Wallace (19) Knight (11) Richardson (27) May L 16-45 L3 (18) Wallace (18) Wallace (19) Wallace (19) Wallace (19) Knight (19) Richardson (27) May L 16-45 L3 (18) Wallace (18) Wallace (19) May L 16-45 L3 (18) Wallace (19) Wallace (19) Richardson (27) May L 16-45 L3 (18) Wallace (19) Wal		2/25		@PH0	Ï.	15-42		L1					Marion (24)
Felton (6) Felton (7) Felton (8) Felton (6) Felton (7) Felton (10)					L		15,273		Jones (17)	Wallace (16)	Knight (17)	Brand (35)	Brand (10)
61 3/6 *105-105 MIA L 15-45 17,165 L2 Wallace (26) Wallace (15) Knight (11) O'Neal (35) Hasle (25) 3/8 104-101 GSW W 17-45 14,039 W1 Jones (29) Brezec/Wallace (7) Knight (10) Richardson (27) Murp (3) 3/11 116-109 NYK W 18-45 19,026 W2 Jones (28) Wallace (12) Knight (10) Richardson (27) Murp (3) 116-109 NYK W 18-45 19,026 W2 Jones (28) Wallace (12) Knight (10) Lines (15) J. Rose (23) L Colore (14) 116-109 NYK W 18-45 19,026 W2 Jones (28) Wallace (12) Knight (10) Hamilton (24) B. Wallace (13) Jones (11) Knight (10) Hamilton (24) B. Wallace (13) Jones (11) Knight (10) Jamison (35) Jamis													Boozer (9)
62 3/8 104-101 GSW W 17-45 14,039 W1 Jones (29) Brezec/Wallace (7) Knight (10) Richardson (27) Mup 63 3/11 116-109 NYK W 18-45 19,026 W2 Jones (28) Wallace (12) Wallace (12) Wallace (14) Wallace (14) Hamilton (24) B. Walla 65 3/14 114-119 WAS L 18-47 13,721 L2 Jones (18) Brezec (9) Knight (10) Hamilton (24) B. Walla 65 3/15 19-107 GWKS L 18-48 13,841 L3 Jones (25) Voskuhl (10) Knight (8) Jamison (35) Jamis 66 3/15 19-107 GWKS L 18-48 13,841 L3 Jones (25) Voskuhl (10) Knight (8) Arenas (34) Jamis 67 3/18 103-108 DET L 18-49 19,026 L4 Brezec (20) Brezec/Voskuhl (7) Knight (8) Hamilton (23) R. Wall 68 3/21 108-102 ORL W 19-49 19,026 L4 Brezec (20) Brezec/Voskuhl (7) Knight (8) Hamilton (23) R. Wall 69 3/22 *120-118 GCLE L 19-50 18,550 L1 Felton (30) Robinson (14) Felton (10) James (37) Jam 70 3/24 39-31-14 GWML L 19-52 17,328 L3 Wallace (27) Robinson (14) Felton (10) James (37) Jam 71 3/26 95-102 GWEM L 19-52 17,328 L3 Wallace (25) Brezec (8) Knight (16) Gasol (33) Gar 72 3/28 125-117 ATL W 20-52 14,762 W1 Wallace (41) Jones (9) Knight (16) Gasol (33) Gar 73 3/31 113-107 CH1 L 20-53 16,607 L1 Jones (28) Wallace (19) Wallace (9) Knight (17) James (37) Jam 75 4/4 97-92 MIN W 21-54 18,491 L2 Felton (20) Wallace (9) Knight (7) James (35) Jam 76 4/4 97-92 MIN W 21-54 14,214 W1 Knight (19) Wallace (9) Knight (7) James (35) Jam 76 4/19 19-92 MIN W 21-55 16,756 L1 Felton (20) Uxlace (9) Knight (7) James (35) Jam 77 4/19 8-88 GTOR W 22-55 16,756 L1 Felton (20) Wallace (10) Felton (10) James (37) James (35) Jam 78 4/12 8-96 MEM L 22-55 16,756 L1 Felton (20) Wallace (6) Felton (8) Jahnson (5) Sm 79 4/14 116-110 GAIL W 23-56 18,729 W1 Knight (19) Wallace (6) Felton (8) Jahnson (5) Sm 70 4/14 116-110 GAIL W 23-56 18,729 W1 Feiton (27) Roderson Wallace (6) Felton (8) Jahnson (5) Sm													Dampier (14)
63 3/11 116-109 NYK W 18-45 19,026 W2 Jones (28) Wallace (12) Knight (15) J. Rose (23) Ú 64 3/12 78-94 @DET L 18-46 22,076 L1 Ely (15) Jones (11) Knight (10) Hamilton (24) B. Wallace (12) 65 3/14 114-119 WAS L 18-47 13,721 L2 Jones (18) Brezec (9) Knight (10) Knight (8) Jamiso (35) Jamiso (73) Jamiso (73) Jamiso (73) Minght (10) Menat (10) Ameras (34) Jamiso (73) Minght (10) Knight (10) Menat (14) Jamiso (73) Minght (10) Menat (14) Jamiso (73) Minght (10) Menat (14) Jamiso (73) Jamiso (73) Minght (10) Minght (10) Menat (13) Minght (10) Menat (13) Minght (10) Menat (13) Minght (12) Minght (12) Howa Minght (12) Minght (1			100-105										Haslem (13) Murphy (14)
64 3/12 78-94 @OET L 18-46 22,076 L1 Ely (15) Jones (11) Knight (10) Hamitton (24) B. Walla (55) 3/14 ii 14-119 WAS L 18-47 13,721 L2 Jones (18) Brezze (9) Woskuhi (10) Knight (8) Jamison (35) Jamison (35) Jamison (36) 3/18 103-108 DET L 18-49 19,026 L4 Brezze (20) Brezze-Voskuhi (7) Knight (8) Arenas (34) Jamis (63 3/21 108-102 ORL W 19-49 19,026 L4 Brezze (20) Brezze-Voskuhi (7) Knight (8) Hamitton (23) R. Walla (63 3/21 108-102 ORL W 19-49 19,026 L4 Brezze (20) Brezze-Voskuhi (7) Knight (8) Hamitton (23) R. Walla (7) Robinson (14) Felton (10) James (37) Jam (7) 3/24 39-114 GMIA L 19-51 20,146 L2 Felton (30) Robinson (14) Felton (10) James (37) Jam (7) 3/24 93-114 GMIA L 19-51 20,146 L2 Felton (23) Three Ide (5) Mright (16) Gasol (33) Gardin (17) ATL W 20-52 14,762 W1 Wallace (25) Breze (8) Knight (16) Gasol (33) Gardin (18) 13-113-107 CHI L 20-53 16,607 L1 Jones (28) Wallace (12) Moleca (19) Knight (12) Johnson (35) Smi (13) 13-107 CHI L 20-54 18,491 L2 Felton (20) Wallace (9) Knight (7) James (37) Jam (75 4/4 97-92 MIN W 21-55 16,756 L1 Felton (20) Ely (8) Felton (7) Jefferson (40) Jeffers (44) Garmett (24) Garmett													Lee (12)
66 3/15 99-107 @WMS L 18-48 13,841 13 Jones (25) Voskuhl (10) Knight (8) Arenas (34) Jamis 67 3/18 103-108 DET L 18-49 19,026 L4 Brezec (20) Brezec (20) Brezec (34) Mallace (17) Knight (8) Hamilton (23) R. Wall 69 3/22 *120-118 @CLE L 19-50 18,550 L1 Felton (30) Robinson (14) Felton (10) James (37) Jam 70 3/24 *120-118 @CLE L 19-50 18,550 L1 Felton (30) Robinson (14) Felton (10) James (37) Jam 70 3/24 *19-114 GMM L 19-51 20,146 L2 Felton (23) Three ted (5) Mnight (16) Gasol (33) Gas	64	3/12	78-94			18-46	22,076						B. Wallace (15)
67 3/18 103-108 DET L 18-49 19,026 L4 Brezec (20) Brezec (Nosbull (7) Knight (8) Hamilton (23) R. Wall 68 68 3/21 190-100 0R W 19-49 15,613 WI Wallace (27) Robinson (14) Felton (10) James (37) James (33) Gas Gas (43)													Jamison (16)
68 3/21 108-102 ORL W 19-49 15,613 WI Wallace (27) Robinson (13) Felton (13) Turkoglu (24) Howa 69 3/22 *120-118 @CLE L 19-50 18,550 L1 Felton (20) Robinson (14) Felton (10) James (37) Jam 70 3/24 93-114 @MIM L 19-51 20,146 L2 Felton (23) Three ted (5) Minght (16) Gasol (33) Gasol (34) Felton (27) Felton (28) Freec (8) Knight (16) Gasol (33) Gasol (35) Gasol (35) Gasol (35) Gasol (35) Gasol (36) Gasol (36) Gasol (37) Gasol (37) Gasol (38) Gasol (38) Gasol (39) Gasol (3													Jamison (12)
69 3/22 *120-118 @CLE L 19-50 18,550 L1 Felton (30) Robinson (14) Felton (10) James (37) Jam 70 3/24 93-114 @MIA L 19-51 20,146 L2 Felton (23) Three tied (5) Knight (6) Wade (24) O'Y 71 3/26 815-117 AIL W 20-52 14,762 W1 Wallace (41) Jones (9) Knight (16) Gasol (33) Gas 73 3/31 113-107 CHI L 20-53 16,607 L1 Jones (28) Wallace (19) Knight (12) Johnson (35) Smi 74 4/2 97-101 CLE L 20-54 18,491 L2 Felton (20) Wallace (9) Knight (7) James (35) Jam 76 4/4 97-92 MIN W 21-54 14,214 W1 Knight (24) Wallace (9) Knight (71) James (32) Garrett (24) Garmett (24) Garmett (24) <td< td=""><td></td><td></td><td></td><td></td><td></td><td></td><td></td><td></td><td></td><td></td><td></td><td></td><td>R. Wallace (7) Howard (15)</td></td<>													R. Wallace (7) Howard (15)
70 3/24 93-114 @MIA L 19-51 20,146 L2 Felton (23) Three tied (5) Knight (6) Wade (24) O'Y 71 3/26 95-102 @MEM L 19-52 17,328 L3 Wallace (25) Brezec (8) Knight (12) Johnson (33) Gas 72 3/28 125-117 AIL W 20-52 14,62 W1 Wallace (41) Jones (9) Knight (12) Johnson (35) Sim 73 3/31 113-107 CHI L 20-53 16,607 L1 Jones (28) Wallace (12) Felton (10) Nocioin (24) Noci 74 4/2 97-101 CLE L 20-54 18,491 L2 Felton (20) Wallace (19) Knight (7) James (35) Jam 75 4/4 97-92 MIN W 21-55 16,756 L1 Felton (20) Ely (8) Felton (8) Garrett (24) Garm 76 4/6 102-113 </td <td></td> <td>James (11)</td>													James (11)
71 3/26 95-102 @MEM L 19-52 17.328 L3 Wallace (25) Brezec (8) Knight (16) Gasol (33) Gar 72 3/28 125-117 AII W 20-52 14/52 WI Wallace (12) Noisint (12) Johnson (35) Sm 73 3/31 113-107 CHI L 20-53 16,607 L1 Jones (28) Wallace (12) Fetton (10) Mocioni (24) Mocioni (24) 74 4/2 97-101 CLE L 20-54 18,491 L2 Fetton (20) Wallace (9) Knight/Fetton (8) James (35) Jam 75 4/4 97-92 MIN W 21-55 16,756 L1 Fetton (20) Willace (10) Knight/Fetton (8) Garett (24) Garm 76 4/6 102-113 GNUN L 21-55 16,756 L1 Fetton (20) Willace (10) Fetton (17) James (32) Grath 74 4/9 4-88						19-51							O'Neal (9)
73 3/3 I 113-107 CHI L 20-53 16.607 L1 Jones (28) Wallace (12) Felton (10) Nocioni (24) Noci 74 4/2 97-101 CLE L 20-54 18.491 L2 Felton (20) Wallace (9) Knight (7) James (35) Jam 75 4/4 97-92 MiN W 21-54 14,214 W1 Knight (74) Wallace (10) Knight/Felton (8) Gamett (24) <		3/26	95-102		L	19-52	17,328		Wallace (25)	Brezec (8)	Knight (16)	Gasol (33)	Gasol (15)
74 4/2 97-101 CLE L 20-54 18.491 L2 Felton (20) Wallace (9) Knightf (7) James (35) Jam (75 4/4 97-92 Min W 21-54 14,214 W1 Knight (24) Wallace (9) Knightf (76 Indicated) Garnett (24) Garnett (25) Garnett (25) Garnett (26) Gar													Smith (14)
75 4/4 97-92 MIN W 21-54 14,214 W1 Knight (24) Wallace (9) Knight/Feton (8) Garnett (24) Garn 76 4/6 102-113 @NLN L 21-55 16,756 L1 Felton (20) Ely (8) Felton (17) Jefferson (40) Jeffers 77 4/9 94-88 @T0R W 22-55 17,679 W1 Knight (19) Wallace (14) Felton (12) James (32) Graft 78 4/12 88-96 MEM L 22-56 16,439 L1 Wallace (17) Three tied (9) Felton (13) E. Jones (16) Ball 79 4/14 116-110 @ATL W 23-56 18,729 W1 Felton (27) Anderson/Wallace (6) Felton (8) Johnson (35) Smi 80 4/15 '92-91 IND W 24-56 17,384 W2 Brezze (18) Carollety (9) Felton (13) O'Neal (30) D.	73						16,607						Nocioni (11)
76 4/6 102-113 GANUN L 21-55 16,756 L1 Felton (20) By (8) Felton (7) Jeffers son (40) Jeffers 74 49 94-88 ©10R W 22-55 17,679 W1 Knight (19) Wallace (14) Felton (12) James (32) Gral 78 4/12 88-96 MEM L 22-56 16,439 L1 Wallace (17) Three tied (9) Felton (13) E. Jones (16) Bal 79 4/14 116-110 GARL W 23-56 18,729 W1 Felton (27) Anderson/Wallace (6) Felton (13) E. Jones (16) Bal 80 4/15 *92-91 IND W 24-56 17,384 W2 Breze (18) Carroll/Ely (9) Felton (13) O'Neal (30) DO							14 214						James (12) Garnett (22)
77 4/9 94-88 @TOR W 22-55 17,679 W1 Knight (19) Wallace (14) Felton (12) James (32) Graft 78 4/12 88-96 MEM L 22-56 16,439 L1 Wallace (17) Three tied (9) Felton (13) E. Jones (16) Bat 79 4/14 116-110 @ATL W 23-56 18,729 W1 Felton (27) Anderson/Wallace (6) Felton (8) Johnson (35) Smi 80 4/15 92-91 IND W 24-56 17,384 W2 Brezze (18) Caroll/Ely (9) Felton (13) O'Neal (30) D													Jefferson (11)
78 4/12 88-96 MEM L 22-56 16,439 L1 Wallace (17) Three tied (9) Felton (13) E. Jones (16) Bat 79 4/14 116-110 @ATL W 23-56 18,729 W1 Felton (27) Anderson/Wallace (6) Felton (8) Johnson (35) Smi 80 4/15 -92-91 IND W 24-56 17,384 W2 Brezze (18) Carolfzly (9) Felton (13) O'Neal (30) DC	77	4/9	94-88	@TOR	W	22-55	17,679	W1	Knight (19)	Wallace (14)	Felton (12)	James (32)	Graham (9)
80 4/15 *92-91 IND W 24-56 17,384 W2 Brezec (18) Carroll/Ely (9) Felton (13) O'Neal (30) DC	78				L		16,439		Wallace (17)	Three tied (9)	Felton (13)	E. Jones (16)	Battier (8)
							18,729						Smith (10)
01 4/17 30-31 WINT W 23-30 13,703 W3 AHUEISUH (10) VOSKUHH (3) FEILUH (14) 1.78WTORH (74) WA					W								DG/J0 (8)
				Oillin				110					Woods (7) Iguodala (8)
02 413 3040 1111 W 20-30 13,020 W4 Carroll (24) Wallace (3) Tellott (3) Samiolis (13) Igou					"	20 00	20,020		Janon (24)	Hallace (3)	Totton (3)	Sumons (13)	·guodala (0)

2005-06 FINAL STATISTICS

RECORD (26-56)

Player	G	GS	MIN	FG	FGA	PCT	3FG	FGA	PCT	FT	FTA	PCT	OFF	DEF	TOT	AST	PF	DQ	STL	T0	BLK	PTS	AVG
Wallace	55	52	1895	317	589	.538	14	50	.280	188	306	.614	123	289	412	96	150	1	138	99	115	836	15.2
Okafor	26	25	874	131	316	.415	0	0		82	125	.656	94	167	261	31	88	1	22	53	50	344	13.2
Knight	69	67	2351	308	772	.399	3	13	.231	252	314	.803	35	188	223	610	202	3	157	164	4	871	12.6
Brezec	79	79	2165	409	791	.517	0	2	.000	164	224	.732	181	259	440	45	227	2	19	85	32	982	12.4
Felton	80	54	2406	345	883	.391	97	271	.358	161	222	.725	77	188	265	446	181	0	102	182	8	948	11.9
Jones	76	42	2089	298	736	.405	115	335	.343	88	121	.727	105	271	376	63	200	4	68	74	22	799	10.5
Rush	47	25	1111	181	469	.386	57	164	.348	55	77	.714	18	85	103	50	79	0	38	65	13	474	10.1
Ely	57	22	1348	216	425	.508	0	2	.000	128	192	.667	94	183	277	76	160	1	29	100	44	560	9.8
Bogans	39	9	848	114	288	.396	33	98	.337	80	105	.762	29	77	106	45	78	0	39	41	3	341	8.7
May	23	1	398	70	171	.409	0	5	.000	49	64	.766	42	67	109	22	58	0	17	33	12	189	8.2
Carroll	78	6	1275	192	476	.403	72	185	.389	138	168	.821	34	123	157	35	120	0	47	48	11	594	7.6
Robinson	66	18	1303	157	365	.430	2	21	.095	106	134	.791	62	157	219	77	141	1	81	74	10	422	6.4
Anderson	36	7	564	75	181	.414	24	58	.414	33	41	.805	23	47	70	32	48	0	11	32	4	207	5.8
Voskuhl	51	2	818	114	261	.437	1	3	.333	41	60	.683	62	121	183	39	157	2	26	33	23	270	5.3
Baxter (TOT)	41	0	401	45	104	.433	0	0		28	35	.800	45	72	117	4	56	1	11	20	8	118	2.9
Baxter (CHA)	18	0	119	12	32	.375	0	0		12	16	.750	7	26	33	2	8	0	2	7	1	36	2.0
Burleson	39	1	340	22	88	.250	10	54	.185	16	17	.941	4	22	26	48	63	2	26	25	2	70	1.8
BOBCATS	82	-	19905	2961	6843	.433	428	1261	.339	1593	2186	.729	990	2270	3260	1717	1960	17	822	1167	354	7943	96.9
OPPONENTS	82	-	19905	3065	6410	.478	458	1285	.356	1683	2283	.737	940	2667	3607	1881	1929	18	577	1464	441	8271	100.9

	SINGLE-GAME HIGHS								AVER	AGE PER	R GAME			CARE	ER HIGI	HS (C=S	SET, T=	TIED TH	IS SEA	SON)	
PLAYER	MIN	REB	AST	STL	T0	BLK	PTS	MIN	REB	AST	STL	T0	BLK	PTS	FG	FGA	FT	FTA	REB	AST	PTS
Wallace	51	16	7	8	5	6	41	34.5	7.5	1.7	2.51	1.8	2.09	15.2	17C	22C	14	17	16C	7C	41C
Okafor	42	17	4	2	6	6	24	33.6	10.0	1.2	0.85	2.0	1.92	13.2	13	26	13	16	19	4C	30
Knight	48	7	18	6	8	2	28	34.1	3.2	8.8	2.28	2.4	0.06	12.6	11	24	12	15	9	20	31
Brezec	47	14	3	2	5	2	27	27.4	5.6	0.6	0.24	1.1	0.41	12.4	13	24	8T	9T	18	4	27T
Felton	46	8	14	5	8	2	31	30.1	3.3	5.6	1.28	2.3	0.10	11.9	13C	22C	10C	13C	8C	14C	31C
Jones	50	14	4	3	4	4	31	27.5	4.9	0.8	0.89	1.0	0.29	10.5	13C	21C	8T	11C	15	5	31C
Rush	40	8	4	2	6	2	35	23.6	2.2	1.1	0.81	1.4	0.28	10.1	13	22	5C	6C	9	7	35C
Ely	39	15	5	3	4	3	23	23.6	4.9	1.3	0.51	1.8	0.77	9.8	11C	19	8T	12C	17	5C	23C
Bogans	36	8	4	4	5	1	22	21.7	2.7	1.2	1.00	1.1	0.08	8.7	10	19	8	13	12	7	28
May	29	10	5	5	4	2	18	17.3	4.7	1.0	0.74	1.4	0.52	8.2	7C	14C	8C	9C	10C	5C	18C
Carroll	42	9	3	3	5	1	26	16.3	2.0	0.4	0.60	0.6	0.14	7.6	8C	16C	11C	12C	9C	3T	26C
Robinson	42	14	6	5	4	1	21	19.7	3.3	1.2	1.23	1.1	0.15	6.4	8C	14C	6C	8C	14C	6C	21C
Anderson	47	8	4	3	3	1	18	15.7	1.9	0.9	0.31	0.9	0.11	5.8	7C	16C	4C	5C	8C	4C	18C
Voskuhl	30	12	4	3	3	4	18	16.0	3.6	0.8	0.51	0.6	0.45	5.3	9C	13	8	11	16	4T	20
Baxter (TOT)	27	11	2	2	4	2	18	9.8	2.9	0.1	0.27	0.5	0.20	2.9	9	13C	5T	7	11C	3	19
Baxter (CHA)	12	5	1	1	2	1	8	6.6	1.8	0.1	0.11	0.4	0.06	2.0							
Burleson	36	4	7	4	3	1	11	8.7	0.7	1.2	0.67	0.6	0.05	1.8	4C	6C	4C	4C	4C	7C	11C
BOBCATS	290	56	34	20	26	10	125	242.7	39.8	20.9	10.02	14.2	4.32	96.9	50C	109	43C	52C	56C	34C	125C
OPPONENTS	290	57	35	11	27	11	136	242.7	44.0	22.9	7.04	17.9	5.38	100.9	48C	96C	36	46	57C	40	136C

2004-05 CHARLOTTE BOBCATS



2004	-05 FINAL ROSTER	Record	: 18-64	Home: 14-2	7 Road: 4-37	Overtime: 3-3	
No.	Player	Pos.	Ht.	Wt.	Birthdate	College	Yrs Pro
12	Cory Alexander	G	6-1	190	6/22/73	Virginia	7
35	Malik Allen	F	6-10	255	6/27/78	Villanova	4
10	Keith Bogans	G	6-5	215	5/12/80	Kentucky	2
7	Primoz Brezec	C	7-1	252	10/2/79	Slovenia	4
13	Matt Carroll	G	6-6	212	8/28/80	Notre Dame	2
2	Melvin Ely	F/C	6-10	261	5/2/78	Fresno State	3
1	Jason Hart	G	6-3	185	4/29/78	Syracuse	4
24	Jason Kapono	F	6-8	213	2/2/81	UCLA	2
22	Brevin Knight	G	5-10	170	11/8/75	Stanford	8
50	Emeka Okafor	F	6-10	255	9/28/82	Connecticut	1
21	Bernard Robinson	G/F	6-6	210	12/26/80	Michigan	1
4	Kareem Rush	G	6-6	215	10/30/80	Missouri	3
32	Tamar Slay	F	6-8	220	4/2/80	Marshall	3
0	Theron Smith	F	6-8	230	10/3/80	Ball State	2
3	Gerald Wallace	G/F	6-7	220	7/23/82	Alabama	4

General Manager & Head Coach: Bernie Bickerstaff

Assistant Coaches: John-Blair Bickerstaff, Gary Brokaw, Jeff Capel, Gary Kloppenburg, John Outlaw

CONFERENCE RECORDS

	Overall	Home	Road	Overtime
Eastern:	11-41	9-17	2-24	1-2
Western:	7-23	5-10	2-13	2-1

DIVISION RECORDS

	Overall	Home	Road	Overtime
Atlantic:	2-16	2-7	0-9	0-0
Central:	2-16	2-7	0-9	0-2
Southeast:	7-9	5-3	2-6	1-0
Northwest:	3-7	2-3	1-4	0-0
Pacific:	1-9	1-4	0-5	0-1
Southwest-	3-7	2-3	1-4	2-0

Head Athletic Trainer: Joe Sharpe

Assistant Athletic Trainer / Equipment Manager: Mark Coffelt Strength & Conditioning Coach: Chris Munford

RECORDS BY MONTH

	Overall	Home	Road	Overtime
November:	3-10	3-4	0-6	0-1
December:	4-9	3-3	1-6	2-1
January:	2-13	2-6	0-7	0-1
February:	2-10	1-5	1-5	0-0
March:	4-13	3-6	1-7	0-0
April:	3-9	2-4	1-5	1-0

Playoff Results: None

NBA Honors: Emeka Okafor, Rookie of the Year; Emeka Okafor, First Team All-Rookie; Emeka Okafor, Eastern Conference Rookie of the Month (November 2004, December 2004, April 2005)

NBA

2004-05 GAME-BY-GAME

Date	Score	Орр	W/L	Record	Atten.	Streak	Charlotte High Scorer	Charlotte High Rebounder	Charlotte High Assist	Opponent High Scorer	Oppor High Rebour
11/4 11/6	96-103 111-100	WAS ORL	L W	0-1 1-1	23,319 20,873	L1 W1	Okafor (19) Brezec (20)	Okafor (10) Okafor (14)	Knight (6) Hart (11)	Jamison (24) Mobley (23)	Arena: Howard
11/10	100-102	@ Mil	L	1-2	17,029	11	Brezec (20)	Okafor (13)	Hart (12)	Mason (31)	J. Smith
11/12	74-91	@ Bos	Ĺ	1-3	14,012	L2	House (15)	Okafor (11)	Kapono (5)	Davis (19)	LaFrentz
11/13	87-103	GS	Ĺ	1-4	12.376	L3	Wallace (22)	Wallace (10)	S. Smith (8)	Richardson (27)	Murphy
11/16	105-107	UTA	Ĺ	1-5	10,412	L4	Bogans (28)	Okafor (8)	S. Smith (8)	Boozer (34)	Boozer
11/18	89-106	CLE	L	1-6	14,706	L5	Kapono (16)	Ely (7)	Knight (5)	James (19)	Gooder
11/20	84-100	@ Cle	L	1-7	18,045	L6	Wallace (15)	Brezec (12)	Knight (8)	James (25)	Illgauskas
11/21	**116-117	@ Det	L	1-8	22,076	L7	Kapono (22)	Okafor (10)	Knight (15)	Hamilton (30)	McDyess
11/23	91-89	DET	W	2-8	13,394	W1	Okafor (22)	Okafor (15)	Knight (19)	Billups (24)	McDyess
11/26	77-82	@ Ind	L	2-9	17,441	L1	Okafor (19)	Okafor (11)	Hart (6)	AC/FJ (23)	Croshere
11/27	107-92	ATL	W	3-9	13,695	W1	House (17)	Okafor (10)	Knight (11)	Harrington (27)	Walke
11/30	86-99	@ NJ	L	3-10	11,921	L1	Okafor (26)	Okafor (12)	Knight (6)	Jefferson (23)	Mourning
12/4	107-101	NY	W	4-10	18,858	W1	Okafor/S. Smith (20)	Okafor (18)	Knight (18)	Crawford (41)	Mohammed
12/6	**93-99	@LAC	L	4-11	14,065	L1	Brezec/Kapono (14)	Okafor (15)	Knight (13)	Maggette (33)	Maggette
12/7	92-109	@Sac	L	4-12	17,317	L2	S. Smith (16)	Okafor (15)	Hart (6)	Stojakovic (30)	Stojakovio
12/10	106-115	@Pho	L	4-13	17,105	L3	Knight (17)	Okafor (10)	Knight (7)	Stoudemire (36)	Stoudemire
12/12	87-99	@GS	L	4-14	14,023	L4	Okafor (21)	Two Tied (13)	Knight (11)	Richardson (24)	Dunleavy
12/14	*94-93	NO	W	5-14	13,589	W1	Okafor (20)	Okafor (12)	Knight (11)	Wesley (23)	Andersen
12/18	*101-100	HOU	W	6-14	17,320	W2	Okafor (23)	Okafor (17)	Knight (11)	McGrady (29)	Jackso
12/21	91-94	NJ	L	6-15	11,358	L1	Rush (23)	Okafor (11)	Hart (15)	Jefferson (28)	Krstic
12/22	90-87	@Hou	W	7-15	13,655	W1	Okafor (21)	Okafor (11)	Knight (13)	McGrady (25)	Ming
12/26	82-91	@NY	L	7-16	19,763	L1	Okafor (23)	Okafor (15)	Hart (6)	T.Thomas (20)	Mohamme
12/27	87-106	@Was	L	7-17	16,322	L2	Okafor (18)	Okafor (11)	Hart (10)	Hughes (20)	Ruff
12/29	71-74	IND	L	7-18	13,483	L3	Okafor (16)	Okafor (15)	Hart (11)	O'Neal (24)	O'Neal
12/31	97-103	SEA	L	7-19	13,696	L4	Okafor (27)	Okafor (10)	Knight (15)	Lewis (27)	Evans
1/1	90-113	@Mia	L	7-20	20,281	L5	Okafor (17)	Okafor (10)	Knight (7)	Wade (26)	Hasle
1/3	83-94	CLE	L	7-21	12,690	L6	Rush (19)	Kapono (7)	Knight (9)	James (26)	Gooder
1/5	102-84	MIN	W	8-21	12,037	W1	Wallace (21)	Wallace (12)	Knight (8)	Garnett (23)	Garnet
1/7	91-111	@0rl	L	8-22	12,564	L1	Brezec (18)	Okafor (6)	Knight (10)	Turkoglu (22)	Howard
1/11	*98-100	@Cle	L	8-23	18,494	L2	Brezec/Wallace (18)	Okafor (9)	Knight (20)	James (29)	llgauskas
1/14	89-109	MEM	L	8-24	17,447	L3	Okafor (17)	Okafor (12)	Knight (11)	Gasol (19)	Pose
1/15	95-103	@Atl	L	8-25	11,719	L4	Hart (19)	Sampson (9)	Hart (8)	Harrington (22)	Walker
1/17	92-99	MIL	L	8-26	10,523	L5	Okafor (15)	Okafor (11)	Knight (10)	Redd (27)	Gadzurio
1/19	105-107	PHI	L	8-27	12,336	L6	Hart (19)	Okafor (19)	Hart (7)	Iverson (24)	Iguoda
1/21	99-105	DAL	L	8-28	17,186	L7	Okafor (24)	Okafor (15)	Hart (10)	MF/DN (20)	Nowitz
1/23	92-103	@Tor	L	8-29	14,196	L8	Brezec (19)	Brezec (12)	Hart (11)	Peterson (26)	RA/C
1/25	92-97	BOS	L	8-30	11,129	L9	Okafor (20)	Okafor (12)	Hart (10)	Pierce (33)	Pien
1/27	93-101	@Chi	L	8-31	19,439	L10	Rush (24)	Sampson (7)	Hart (10)	Nocioni (17)	Chandl
1/28	101-94	TOR	W	9-31	15,986	W1	Rush (21)	Brezec (12)	Bogans/Hart/Smith (4)	Alston (20)	Ros
1/30	90-101	@LAL	L	9-32	18,532	L1	Brezec (15)	Sampson (12)	Hart (7)	CA/CB (20)	Mihm
2/1	109-105	@Uta	W	10-32	17,854	W1	Wallace (28)	Wallace (8)	Knight (8)	Kirilenko (27)	Eisl
2/4	89-101	@Por	L	10-33	14,362	L1	Brezec (17)	Brezec (17)	Knight (11)	DS/ST (23)	Randolph
2/5	99-113	@Sea	L	10-34	16,901	L2	Ely (22)	Ely (9)	Hart (5)	Allen (25)	Evans
2/8	85-104	SAS	L	10-35	12,985	L3	Kapono (17)	T. Smith (10)	JH/BK (7)	Parker (20)	Rose
2/9	87-94	@Ind	L	10-36	14,719	L4	Ely (20)	Ely (17)	Knight (6)	O'Neal (29)	O'Nea
2/11	87-97	MIA	L	10-37	22,166	L5	Knight (17)	Ely (11)	JH/BK (5)	O'Neal (32)	Haslem
2/13	99-102	@NY	L	10-38	19,763	L6	Robinson (18)	T. Smith (8)	Knight (6)	Crawford (23)	Aria
2/14	77-80	POR	L	10-39	9,213	L7	Ely (16)	Brezec (18)	Hart (5)	Przybilla (19)	Przybilla
2/16	94-88	DEN	W	11-39	11,754	W1	Rush (20)	Brezec (14)	BK/GW (4)	Anthony (21)	Camb
2/22	102-112	MIL	L	11-40	10,817	L1	Knight (19)	Brezec (11)	Knight (4)	Redd (39)	Smith
2/25	86-93	@NJ	L	11-41	14,571	L2	Wallace (23)	Okafor (10)	Knight (12)	Carter (28)	Collins
2/26	90-94	CHI	L	11-42	17,495	L3	Okafor (26)	Okafor (12)	Hart (5)	Davis (20)	Harringto
3/1	94-87	SAC	W	12-42	11,790	W1	Brezec (19)	Okafor (13)	Knight (10)	Williamson (18)	Skinne
3/2	85-94	@N0	L	12-43	14,517	L1	Okafor (18)	Brezec (12)	Knight (5)	Dickau (18)	Brown
3/4	84-104	@Bos	L	12-44	17,011	L2	Hart (13)	Okafor (10)	Bogans/Hart (6)	RD/AW (18)	AJ/AW/D
3/5	84-86	WAS	L	12-45	15,301	L3	Hart (20)	Kapono/Okafor (8)	Hart (4)	Haywood (22)	Brown
3/8	97-102	@Min	L	12-46	16,333	L4	Brezec (20)	Brezec (12)	Hart (10)	Garnett (30)	Garnet
3/11	80-112	@Phi	L	12-47	19,765	L5	Okafor (17)	Okafor (8)	Alexander (7)	Iverson (25)	Jackso
3/12	116-117	LAL	L	12-48	23,319	L6	Okafor (30)	Okafor (11)	Knight (17)	Bryant (32)	Odon
3/14	110-119	BOS	L	12-49	11,103	L7	Carroll (18)	Okafor (12)	Knight (6)	Davis (27)	Walk
3/16	101-120	@Den	L	12-50	16,527	L8	Bogans (19)	Okafor (8)	Knight (8)	Anthony (25)	Camb
3/18	76-93	@SAS	L	12-51	17,798	L9	Brezec (18)	Okafor (12)	Knight (7)	Parker (24)	Hor
3/19	93-104	@Dal	L	12-52	20,331	L10	Bogans (27)	Okafor (10)	Knight (13)	Nowitzki (33)	SB/MI
3/21	102-97	ORL	W	13-52	10,727	W1	Knight (19)	Okafor (13)	JH/BK (8)	Hill (25)	Howard
3/23	105-120	PH0	L	13-53	11,664	L1	Hart (21)	Brezec (11)	Knight (15)	JJ/SM (26)	Stoudemire
3/24	108-94	@0rl	W	14-53	14,431	W1	Okafor (23)	Okafor (10)	Knight (15)	Hill (28)	Howard
3/26	94-92	MIA	W	15-53	23,319	W2	Brezec (27)	Brezec (11)	Knight (16)	O'Neal (26)	O'Nea
3/28	91-95	NJ	L	15-54	11,376	L1	Brezec (20)	Brezec (12)	Knight (10)	Carter (39)	Krstio
3/30	99-102	CHI	L	15-55	12,606	L2	Wallace (23)	PB/E0 (10)	Knight (15)	Gordon (35)	Chandle
4/1	107-119	TOR	L	15-56	13,550	L3	Okafor (29)	Okafor (14)	Knight (10)	Bosh (27)	Marshal
4/2	97-112	@Chi	L	15-57	22,074	L4	Okafor (28)	Okafor (16)	Knight (7)	Harrington (22)	Chandle
4/5	102-104	LAC	L	15-58	9,580	L5	Knight (21)	Okafor (10)	Knight (13)	Maggette (34)	Brand
4/6	103-106	@Phi	L	15-59	16,209	L6	Brezec (23)	Brezec/Okafor (10)	Knight (6)	Iverson (48)	Iguodala
4/8	75-93	@Mil	L	15-60	15,274	L7	Brezec (20)	Okafor (14)	Alexander/Knight (4)	Mason (21)	Gadzurio
4/10	95-102	@Mem	L	15-61	16,953	L8	Knight (22)	Okafor (18)	Knight (10)	Battier (25)	Battie
4/11	*110-105	@Atl	W	16-61	15,042	W1	Bogans (21)	Okafor (12)	Knight (10)	Childress (20)	Childress
4/13	105-84	ATL	W	17-61	10,894	W2	Okafor (17)	Okafor (11)	Wallace (6)	Smith (20)	Smith
4/16	98-100	NY	L	17-62	17,615	L1	Bogans (15)	Wallace (14)	Knight (7)	Marbury (19)	Thomas
4/17	104-106	@Was	L	17-63	17,117	L2	Carroll (22)	Wallace (7)	Knight (13)	Hughes (28)	Jamison
	80-99	@Mia	L	17-64	19,858	L3	KB/ME/JK (14)	Okafor (9)	Hart (9)	Butler (25)	Haslem
4/19				18-64	18,014	W1	Bogans (17)	Okafor (19)	Knight (13)	RD/TP (13)	B. Wallace

2004-05 FINAL STATISTICS

RECORD (18-64)

G	GS																					
	us	MIN	FG	FGA	PCT	3FG	FGA	PCT	FT	FTA	PCT	OFF	DEF	TOT	AST	PF	DQ	STL	TO	BLK	PTS	AVG
73	73	2600	448	1003	.447	0	1	.000	209	343	.609	275	520	795	64	214	0	62	125	125	1105	15.1
72	72	2276	387	756	.512	0	0		164	220	.745	226	305	531	86	183	2	33	106	55	938	13.0
70	68	2147	286	637	.449	17	62	.274	191	289	.661	118	268	386	137	182	2	117	159	91	780	11.1
13	5	300	61	135	.452	12	29	.414	10	13	.769	2	17	19	24	23	0	24	13	3	144	11.1
66	61	1944	248	587	.422	3	20	.150	167	196	.852	21	149	170	591	192	1	131	147	5	666	10.1
74	42	1791	262	688	.381	57	173	.329	133	183	.727	76	150	226	135	167	1	68	122	8	714	9.6
74	27	1887	257	573	.449	35	95	.368	157	200	.785	18	185	203	367	167	1	99	102	14	706	9.5
25	0	430	70	180	.389	13	39	.333	71	83	.855	13	47	60	17	37	0	17	25	2	224	9.0
81	14	1491	269	671	.401	80	194	.412	70	85	.824	32	132	164	61	132	1	40	46	6	688	8.5
48	22	968	157	406	.387	51	137	.372	37	48	.771	20	69	89	68	74	0	20	47	7	402	8.4
34	22	877	153	386	.396	49	127	.386	35	46	.761	17	62	79	65	67	0	18	44	6	390	11.5
37	1	636	93	218	.427	38	90	.422	67	77	.870	13	36	49	57	74	2	12	24	7	291	7.9
79	17	1649	227	526	.432	0	0		122	212	.575	142	184	326	76	199	1	32	115	69	576	7.3
36	1	519	84	177	.475	0	0		26	28	.929	40	59	99	18	53	0	9	18	22	194	5.4
22	1	271	49	101	.485	0	0		13	14	.929	16	31	47	7	24	0	5	7	11	111	5.0
8	0	78	13	39	.333	2	12	.167	0	2	.000	6	8	14	3	20	0	5	8	0	28	3.5
23	0	329	28	62	.452	0	0		23	39	.590	36	86	122	8	53	0	4	17	17	79	3.4
33	5	510	44	136	.324	3	12	.250	14	16	.875	39	77	116	28	58	0	6	27	4	105	3.2
16	1	201	16	49	.327	8	19	.421	9	12	.750	8	21	29	37	29	0	9	19	1	49	3.1
31	1	328	36	81	.444	3	8	.375	18	26	.692	14	34	48	30	42	1	11	20	4	93	3.0
17	0	135	14	31	.452	0	0		14	40	.350	11	23	34	1	31	1	2	11	12	42	2.5
82	-	19880	2961	6859	.432	320	881	.363	1487	2096	.709	1083	2335	3418	1794	1894	13	695	1192	440	7729	94.3
82	_	19880	3015	6507	.463	442	1224	.361	1748	2279	.767	959	2586	3545	1768	1858	15	624	1297	446	8220	100.26
	72 70 13 66 74 74 25 81 48 34 37 79 36 22 8 23 33 16 31 17	72 72 72 72 72 72 72 73 74 74 75 75 75 75 75 75 75 75 75 75 75 75 75	72 72 2276 70 68 2147 71 68 2147 71 97 74 21 1987 72 10 430 73 1 4491 74 1491 75 16 636 76 17 1649 77 1649 77 1649 77 17 1649 77 17 1649 77 17 1649 77 17 1649 77 17 1649 77 17 1649 77 17 1649 77 17 1649 77 17 1649 77 17 1649 77 17 1649 77 17 1649 77 17 17 17 17 17 17 17 17 17 17 17 17 1	72 72 2276 387 70 68 2147 286 13 5 300 61 13 5 300 62 14 1944 24 1791 262 74 27 1887 257 25 0 430 70 81 14 1491 269 18 22 968 157 34 22 877 153 37 1 636 93 79 17 1649 227 36 1 519 84 22 1 271 49 8 0 78 13 23 0 329 28 33 5 510 44 16 1 201 16 16 1 201 16 17 0 135 14 82 - 19880 2961	72 72 2276 387 756 70 68 2147 286 637 13 5 300 61 135 66 61 1944 248 587 74 42 1791 262 688 74 27 1887 257 573 25 0 430 70 180 81 14 1491 269 671 84 22 968 157 406 34 22 877 153 386 37 1 636 93 218 79 17 1649 227 526 36 1 519 84 177 22 1 271 49 101 8 0 78 13 39 23 0 329 28 62 33 5 510 44 136 61 1 201 16 49 32 158 81 17 0 135 81 17 0 135 881	72 72 2276 387 756 .512 70 68 2147 286 637 .449 13 5 300 61 135 .452 14 1944 248 587 .422 14 2 1949 248 587 .422 14 2 1887 257 573 .449 25 0 430 70 180 .389 81 14 1491 269 671 .401 384 22 968 157 406 .387 34 22 968 17 406 .387 37 1 636 93 218 .427 79 17 1649 227 526 .432 36 1 519 84 177 .475 22 1 271 49 101 .48 8 0	72 72 2276 387 756 512 0 70 68 2147 286 637 449 17 13 5 300 61 135 452 12 65 66 1 1944 248 587 422 3 74 42 1791 262 688 381 57 74 27 1887 257 573 449 35 25 0 430 70 180 389 13 81 14 1491 269 671 401 80 82 29 688 157 406 387 51 34 22 877 153 386 396 49 37 1 636 93 218 427 38 37 1 636 93 218 427 38 37 1 636 93 218 427 38 37 1 649 227 526 432 0 36 1 519 84 177 475 0 22 1 271 49 101 485 0 8 8 0 78 13 39 333 2 23 0 329 28 62 452 0 33 5 510 44 136 324 3 16 1 201 16 49 327 8 31 1 328 36 81 444 3 17 0 135 14 31 452 0 82 - 19880 2961 6859 432 320	72 72 2276 387 756 .512 0 0 0 70 68 2147 286 637 .449 17 62 13 5 300 61 135 .452 12 29 66 61 1944 248 .887 .422 3 20 74 42 1791 .262 .688 .381 .57 .173 74 27 1887 .257 .573 .449 .35 .95 25 0 430 .70 180 .389 13 .39 81 14 1491 .269 .671 .401 .80 .194 48 22 .968 .157 .406 .387 .51 .13 34 22 .877 .153 .386 .396 .49 .127 37 1 .636 .93 .218 .427 .38	72 72 2276 387 756 .512 0 0 70 68 2147 286 637 .449 17 62 .274 13 5 300 61 135 .452 12 .29 .414 14 1944 248 587 .422 3 20 .150 74 42 179 262 688 381 57 173 .329 74 27 1887 257 573 .449 35 95 .368 81 14 1491 269 671 .401 80 194 .412 81 12 968 157 .406 .387 51 137 .372 34 22 877 153 386 .396 49 127 .386 37 1 636 93 218 .427 38 90 .422	72 72 2276 387 756 .512 0 0 164 70 68 2147 286 637 .449 17 62 .274 191 13 5 300 61 135 .452 12 29 .414 10 66 61 1944 248 587 .422 13 20 .150 .167 74 42 1791 262 688 .381 57 173 .329 .133 133 .333 .71 81 14 1491 269 671 .401 80 .194 .412 70 81 14 1491 269 671 .401 80 .194 .412 70 81 14 1491 .699 671 .401 80 .194 .412 .70 81 14 .1491 .269 .671 .401 80 </td <td>72 72 2276 387 756 .512 0 0 164 220 70 68 2147 286 637 .449 17 62 .274 191 289 13 5 300 61 135 .452 12 29 .414 10 13 74 42 1791 .262 .688 .381 .57 .173 .329 133 183 74 27 1887 .257 .573 .449 .35 .95 .368 .157 .200 25 0 430 .70 180 .389 13 .39 .333 .71 .83 81 14 1491 .269 .671 .401 .80 .194 .412 .70 .85 83 .22 .968 .157 .406 .387 .51 .137 .372 .37 .85 43 <t< td=""><td>72 72 2276 387 756 512 0 0 164 220 .745 70 68 2147 286 637 .449 17 62 .274 191 289 .661 13 5 300 61 135 .452 12 29 .414 10 13 .769 66 61 1944 248 857 .422 3 20 .150 167 196 .852 74 42 1791 262 688 381 57 173 .329 133 183 .777 .74 27 1887 .257 573 .449 .35 .95 .368 157 .00 .785 81 14 1491 .269 .671 .401 80 194 .412 .70 .85 .824 81 14 .1491 .269 <t>.671 .401 80</t></td><td>72 72 2276 387 756 .512 0 0 164 220 .745 226 70 68 2147 286 637 .449 17 62 .274 191 289 .661 118 13 5 300 61 135 .452 12 29 .414 10 13 .769 2 66 61 1944 .248 587 .422 3 20 .150 167 196 .852 21 74 42 1791 .262 688 381 57 173 .329 133 183 .727 .76 74 27 1887 .257 573 .449 .35 .95 .368 .157 .00 .785 .18 81 14 .1491 .269 671 .401 .80 194 .412 .70 <t tr=""> 34 .22</t></td><td>72 72 2276 387 756 5.12 0 0 0 164 220 .745 226 305 70 68 2147 286 637 449 17 62 .274 191 289 .661 118 268 13 5 300 61 135 .452 12 29 .414 10 13 .769 2 17 66 6 61 1944 248 587 .422 3 20 .150 167 196 .852 21 149 142 17 3 .769 12 149 142 17 3 .769 12 17 149 142 17 149 142 17 149 142 17 149 142 17 149 142 17 149 142 17 187 142 17 187 187 187 187 187 187 187 187 187</td><td>72 72 2276 387 756 512 0 0 0 164 220 .745 226 305 531 70 68 2147 286 637 .449 17 62 .274 191 289 .661 118 268 386 386 38 530 61 135 .452 12 .29 .414 10 .13 .769 2 .17 19 19 .866 61 1944 248 .877 .422 3 .20 .150 167 196 .852 .21 149 170 174 175 175 175 187 187 187 187 187 187 187 187 187 187</td><td>72 72 2276 387 756 512 0 0 164 220 .745 226 305 531 86 70 68 2147 286 637 .449 17 62 .274 191 289 .661 118 268 386 137 13 5 300 61 135 .452 12 29 .144 10 13 .769 2 17 19 .24 74 42 1791 262 688 .381 57 .173 .329 133 183 .727 76 150 .226 .135 74 27 1887 257 573 .449 35 95 .368 .157 200 .785 18 185 <t>.203 .367 74 1 4 1491 .269 671 .401 80 194 .412 70 85 .824 32 1</t></td><td>72 72 2276 387 756 512 0 0 0 164 220 745 226 305 531 86 183 70 68 2147 286 637 .449 17 62 274 191 289 .661 118 268 386 137 182 13 5 300 61 135 .452 12 29 .414 10 13 .769 2 17 19 24 23 6 6 61 1944 248 587 .422 3 20 .150 167 196 .852 21 149 170 591 192 74 42 179 1262 688 .381 57 173 .329 133 183 .727 76 150 226 135 167 142 174 175 174 175 175 175 175 175 175 175 175 175 175</td><td>72 72 2276 387 756 512 0 0 0 164 220 7.45 226 305 531 86 183 2 70 68 2147 286 637 .449 17 62 .274 191 289 .661 118 268 386 137 182 2 13 5 300 61 135 .452 12 29 .414 10 13 .769 2 17 19 24 23 0 14 19 19 19 19 19 19 19 19 19 19 19 19 19</td><td>72 72 2276 387 756 512 0 0 0 164 220 .745 226 305 531 86 183 2 33 70 68 2147 286 637 .449 17 62 .274 191 289 .661 118 268 386 137 182 2 117 13 5 300 61 135 .452 12 29 .414 10 13 .769 2 17 19 24 23 0 24 24 24 25 25 26 6 6 1 1944 248 587 .422 3 20 .150 167 196 .852 21 149 170 591 192 1 131 74 12 17 19 .24 27 187 187 187 187 187 187 187 187 187 18</td><td>72 72 2276 387 756 512 0 0 0 164 220 .745 226 305 531 86 183 2 33 106 70 68 2147 286 637 .449 17 62 .274 191 289 .661 118 268 386 137 182 2 117 159 13 5 300 61 135 .452 12 29 .414 10 13 .769 2 17 19 24 23 0 24 13 66 61 1944 248 587 .422 3 20 .150 167 196 .852 21 149 170 591 192 1 131 147 74 42 1791 262 688 .381 57 173 .329 133 183 .727 76 150 226 135 167 167 1 68 127 74 12 71 187 187 187 187 187 187 187 187 187</td><td>72 72 2276 387 756 512 0 0 0 164 220 .745 226 305 531 86 183 2 33 106 55 70 68 2147 286 637 .449 17 62 .274 191 289 .661 118 268 386 137 182 2 117 159 91 13 5 300 61 135 .452 12 29 .414 10 13 .769 2 17 19 24 23 0 24 13 3 3 74 14 10 13 .769 2 17 19 24 23 0 24 13 3 3 74 12 14 10 13 .769 2 17 19 24 23 0 24 13 3 3 106 55 74 42 1791 282 88 .815 3 7 173 329 133 183 .777 76 150 226 135 167 1 68 122 8 14 14 149 170 262 688 .381 57 173 .329 133 183 .777 76 150 226 135 167 1 68 122 8 14 149 170 262 688 .381 57 173 .329 133 183 .777 76 150 226 135 167 1 68 122 8 14 1491 269 671 .401 80 184 .412 70 85 .824 32 132 164 61 132 1 40 46 6 183 2 2 88 14 1491 269 671 .401 80 184 .412 70 85 .824 32 132 164 61 132 1 40 46 6 183 2 2 88 14 1491 269 671 .401 80 184 .412 70 85 .824 32 132 164 61 132 1 40 46 6 6 183 2 2 88 14 1491 269 671 .401 80 184 .412 70 85 .824 32 132 164 61 132 1 40 46 6 6 183 2 2 88 14 1491 269 671 .401 80 184 .412 70 85 .824 32 132 164 61 132 1 40 .46 6 6 183 2 2 88 14 1491 269 671 .401 80 184 .412 70 85 .824 32 132 164 61 132 1 40 .46 6 6 183 2 2 88 14 1491 269 671 .401 80 184 .412 70 .85 .824 32 132 164 61 132 1 40 .46 6 6 83 22 868 157 .466 .387 51 137 .372 37 48 .771 20 69 89 66 68 .74 0 20 .47 7 7 7 1 1649 227 526 .432 0 0 0 122 212 .575 142 184 326 .76 199 1 3 32 115 69 36 1 519 84 177 .475 0 0 0 26 28 .929 40 59 99 18 53 0 9 18 22 2 1 24 7 7 1 149 170 170 170 170 170 170 170 170 170 170</td><td>72 72 2276 387 756 512 0 0 0 164 220 7.45 226 305 531 86 183 2 33 106 55 938 70 68 2147 286 637 .449 17 62 .274 191 289 .661 118 268 386 137 182 2 117 159 91 780 13 5 300 61 135 .452 12 29 .414 10 13 .769 2 17 19 24 23 0 24 13 3 144 17 66 66 61 194 242 17 19 24 23 0 24 13 3 144 17 66 61 194 27 1887 257 573 .449 35 95 368 157 200 .785 18 185 203 367 167 1 68 122 8 714 10 18 .769 2 1 14 19 170 2 1 131 147 5 666 17 4 2 1791 262 688 .381 57 173 329 133 183 .727 76 150 226 135 167 1 68 122 8 714 10 18 .769 2 1 14 .766 18 122 8 714 187 187 187 187 187 187 187 187 187 187</td></t<></td>	72 72 2276 387 756 .512 0 0 164 220 70 68 2147 286 637 .449 17 62 .274 191 289 13 5 300 61 135 .452 12 29 .414 10 13 74 42 1791 .262 .688 .381 .57 .173 .329 133 183 74 27 1887 .257 .573 .449 .35 .95 .368 .157 .200 25 0 430 .70 180 .389 13 .39 .333 .71 .83 81 14 1491 .269 .671 .401 .80 .194 .412 .70 .85 83 .22 .968 .157 .406 .387 .51 .137 .372 .37 .85 43 <t< td=""><td>72 72 2276 387 756 512 0 0 164 220 .745 70 68 2147 286 637 .449 17 62 .274 191 289 .661 13 5 300 61 135 .452 12 29 .414 10 13 .769 66 61 1944 248 857 .422 3 20 .150 167 196 .852 74 42 1791 262 688 381 57 173 .329 133 183 .777 .74 27 1887 .257 573 .449 .35 .95 .368 157 .00 .785 81 14 1491 .269 .671 .401 80 194 .412 .70 .85 .824 81 14 .1491 .269 <t>.671 .401 80</t></td><td>72 72 2276 387 756 .512 0 0 164 220 .745 226 70 68 2147 286 637 .449 17 62 .274 191 289 .661 118 13 5 300 61 135 .452 12 29 .414 10 13 .769 2 66 61 1944 .248 587 .422 3 20 .150 167 196 .852 21 74 42 1791 .262 688 381 57 173 .329 133 183 .727 .76 74 27 1887 .257 573 .449 .35 .95 .368 .157 .00 .785 .18 81 14 .1491 .269 671 .401 .80 194 .412 .70 <t tr=""> 34 .22</t></td><td>72 72 2276 387 756 5.12 0 0 0 164 220 .745 226 305 70 68 2147 286 637 449 17 62 .274 191 289 .661 118 268 13 5 300 61 135 .452 12 29 .414 10 13 .769 2 17 66 6 61 1944 248 587 .422 3 20 .150 167 196 .852 21 149 142 17 3 .769 12 149 142 17 3 .769 12 17 149 142 17 149 142 17 149 142 17 149 142 17 149 142 17 149 142 17 187 142 17 187 187 187 187 187 187 187 187 187</td><td>72 72 2276 387 756 512 0 0 0 164 220 .745 226 305 531 70 68 2147 286 637 .449 17 62 .274 191 289 .661 118 268 386 386 38 530 61 135 .452 12 .29 .414 10 .13 .769 2 .17 19 19 .866 61 1944 248 .877 .422 3 .20 .150 167 196 .852 .21 149 170 174 175 175 175 187 187 187 187 187 187 187 187 187 187</td><td>72 72 2276 387 756 512 0 0 164 220 .745 226 305 531 86 70 68 2147 286 637 .449 17 62 .274 191 289 .661 118 268 386 137 13 5 300 61 135 .452 12 29 .144 10 13 .769 2 17 19 .24 74 42 1791 262 688 .381 57 .173 .329 133 183 .727 76 150 .226 .135 74 27 1887 257 573 .449 35 95 .368 .157 200 .785 18 185 <t>.203 .367 74 1 4 1491 .269 671 .401 80 194 .412 70 85 .824 32 1</t></td><td>72 72 2276 387 756 512 0 0 0 164 220 745 226 305 531 86 183 70 68 2147 286 637 .449 17 62 274 191 289 .661 118 268 386 137 182 13 5 300 61 135 .452 12 29 .414 10 13 .769 2 17 19 24 23 6 6 61 1944 248 587 .422 3 20 .150 167 196 .852 21 149 170 591 192 74 42 179 1262 688 .381 57 173 .329 133 183 .727 76 150 226 135 167 142 174 175 174 175 175 175 175 175 175 175 175 175 175</td><td>72 72 2276 387 756 512 0 0 0 164 220 7.45 226 305 531 86 183 2 70 68 2147 286 637 .449 17 62 .274 191 289 .661 118 268 386 137 182 2 13 5 300 61 135 .452 12 29 .414 10 13 .769 2 17 19 24 23 0 14 19 19 19 19 19 19 19 19 19 19 19 19 19</td><td>72 72 2276 387 756 512 0 0 0 164 220 .745 226 305 531 86 183 2 33 70 68 2147 286 637 .449 17 62 .274 191 289 .661 118 268 386 137 182 2 117 13 5 300 61 135 .452 12 29 .414 10 13 .769 2 17 19 24 23 0 24 24 24 25 25 26 6 6 1 1944 248 587 .422 3 20 .150 167 196 .852 21 149 170 591 192 1 131 74 12 17 19 .24 27 187 187 187 187 187 187 187 187 187 18</td><td>72 72 2276 387 756 512 0 0 0 164 220 .745 226 305 531 86 183 2 33 106 70 68 2147 286 637 .449 17 62 .274 191 289 .661 118 268 386 137 182 2 117 159 13 5 300 61 135 .452 12 29 .414 10 13 .769 2 17 19 24 23 0 24 13 66 61 1944 248 587 .422 3 20 .150 167 196 .852 21 149 170 591 192 1 131 147 74 42 1791 262 688 .381 57 173 .329 133 183 .727 76 150 226 135 167 167 1 68 127 74 12 71 187 187 187 187 187 187 187 187 187</td><td>72 72 2276 387 756 512 0 0 0 164 220 .745 226 305 531 86 183 2 33 106 55 70 68 2147 286 637 .449 17 62 .274 191 289 .661 118 268 386 137 182 2 117 159 91 13 5 300 61 135 .452 12 29 .414 10 13 .769 2 17 19 24 23 0 24 13 3 3 74 14 10 13 .769 2 17 19 24 23 0 24 13 3 3 74 12 14 10 13 .769 2 17 19 24 23 0 24 13 3 3 106 55 74 42 1791 282 88 .815 3 7 173 329 133 183 .777 76 150 226 135 167 1 68 122 8 14 14 149 170 262 688 .381 57 173 .329 133 183 .777 76 150 226 135 167 1 68 122 8 14 149 170 262 688 .381 57 173 .329 133 183 .777 76 150 226 135 167 1 68 122 8 14 1491 269 671 .401 80 184 .412 70 85 .824 32 132 164 61 132 1 40 46 6 183 2 2 88 14 1491 269 671 .401 80 184 .412 70 85 .824 32 132 164 61 132 1 40 46 6 183 2 2 88 14 1491 269 671 .401 80 184 .412 70 85 .824 32 132 164 61 132 1 40 46 6 6 183 2 2 88 14 1491 269 671 .401 80 184 .412 70 85 .824 32 132 164 61 132 1 40 46 6 6 183 2 2 88 14 1491 269 671 .401 80 184 .412 70 85 .824 32 132 164 61 132 1 40 .46 6 6 183 2 2 88 14 1491 269 671 .401 80 184 .412 70 85 .824 32 132 164 61 132 1 40 .46 6 6 183 2 2 88 14 1491 269 671 .401 80 184 .412 70 .85 .824 32 132 164 61 132 1 40 .46 6 6 83 22 868 157 .466 .387 51 137 .372 37 48 .771 20 69 89 66 68 .74 0 20 .47 7 7 7 1 1649 227 526 .432 0 0 0 122 212 .575 142 184 326 .76 199 1 3 32 115 69 36 1 519 84 177 .475 0 0 0 26 28 .929 40 59 99 18 53 0 9 18 22 2 1 24 7 7 1 149 170 170 170 170 170 170 170 170 170 170</td><td>72 72 2276 387 756 512 0 0 0 164 220 7.45 226 305 531 86 183 2 33 106 55 938 70 68 2147 286 637 .449 17 62 .274 191 289 .661 118 268 386 137 182 2 117 159 91 780 13 5 300 61 135 .452 12 29 .414 10 13 .769 2 17 19 24 23 0 24 13 3 144 17 66 66 61 194 242 17 19 24 23 0 24 13 3 144 17 66 61 194 27 1887 257 573 .449 35 95 368 157 200 .785 18 185 203 367 167 1 68 122 8 714 10 18 .769 2 1 14 19 170 2 1 131 147 5 666 17 4 2 1791 262 688 .381 57 173 329 133 183 .727 76 150 226 135 167 1 68 122 8 714 10 18 .769 2 1 14 .766 18 122 8 714 187 187 187 187 187 187 187 187 187 187</td></t<>	72 72 2276 387 756 512 0 0 164 220 .745 70 68 2147 286 637 .449 17 62 .274 191 289 .661 13 5 300 61 135 .452 12 29 .414 10 13 .769 66 61 1944 248 857 .422 3 20 .150 167 196 .852 74 42 1791 262 688 381 57 173 .329 133 183 .777 .74 27 1887 .257 573 .449 .35 .95 .368 157 .00 .785 81 14 1491 .269 .671 .401 80 194 .412 .70 .85 .824 81 14 .1491 .269 <t>.671 .401 80</t>	72 72 2276 387 756 .512 0 0 164 220 .745 226 70 68 2147 286 637 .449 17 62 .274 191 289 .661 118 13 5 300 61 135 .452 12 29 .414 10 13 .769 2 66 61 1944 .248 587 .422 3 20 .150 167 196 .852 21 74 42 1791 .262 688 381 57 173 .329 133 183 .727 .76 74 27 1887 .257 573 .449 .35 .95 .368 .157 .00 .785 .18 81 14 .1491 .269 671 .401 .80 194 .412 .70 <t tr=""> 34 .22</t>	72 72 2276 387 756 5.12 0 0 0 164 220 .745 226 305 70 68 2147 286 637 449 17 62 .274 191 289 .661 118 268 13 5 300 61 135 .452 12 29 .414 10 13 .769 2 17 66 6 61 1944 248 587 .422 3 20 .150 167 196 .852 21 149 142 17 3 .769 12 149 142 17 3 .769 12 17 149 142 17 149 142 17 149 142 17 149 142 17 149 142 17 149 142 17 187 142 17 187 187 187 187 187 187 187 187 187	72 72 2276 387 756 512 0 0 0 164 220 .745 226 305 531 70 68 2147 286 637 .449 17 62 .274 191 289 .661 118 268 386 386 38 530 61 135 .452 12 .29 .414 10 .13 .769 2 .17 19 19 .866 61 1944 248 .877 .422 3 .20 .150 167 196 .852 .21 149 170 174 175 175 175 187 187 187 187 187 187 187 187 187 187	72 72 2276 387 756 512 0 0 164 220 .745 226 305 531 86 70 68 2147 286 637 .449 17 62 .274 191 289 .661 118 268 386 137 13 5 300 61 135 .452 12 29 .144 10 13 .769 2 17 19 .24 74 42 1791 262 688 .381 57 .173 .329 133 183 .727 76 150 .226 .135 74 27 1887 257 573 .449 35 95 .368 .157 200 .785 18 185 <t>.203 .367 74 1 4 1491 .269 671 .401 80 194 .412 70 85 .824 32 1</t>	72 72 2276 387 756 512 0 0 0 164 220 745 226 305 531 86 183 70 68 2147 286 637 .449 17 62 274 191 289 .661 118 268 386 137 182 13 5 300 61 135 .452 12 29 .414 10 13 .769 2 17 19 24 23 6 6 61 1944 248 587 .422 3 20 .150 167 196 .852 21 149 170 591 192 74 42 179 1262 688 .381 57 173 .329 133 183 .727 76 150 226 135 167 142 174 175 174 175 175 175 175 175 175 175 175 175 175	72 72 2276 387 756 512 0 0 0 164 220 7.45 226 305 531 86 183 2 70 68 2147 286 637 .449 17 62 .274 191 289 .661 118 268 386 137 182 2 13 5 300 61 135 .452 12 29 .414 10 13 .769 2 17 19 24 23 0 14 19 19 19 19 19 19 19 19 19 19 19 19 19	72 72 2276 387 756 512 0 0 0 164 220 .745 226 305 531 86 183 2 33 70 68 2147 286 637 .449 17 62 .274 191 289 .661 118 268 386 137 182 2 117 13 5 300 61 135 .452 12 29 .414 10 13 .769 2 17 19 24 23 0 24 24 24 25 25 26 6 6 1 1944 248 587 .422 3 20 .150 167 196 .852 21 149 170 591 192 1 131 74 12 17 19 .24 27 187 187 187 187 187 187 187 187 187 18	72 72 2276 387 756 512 0 0 0 164 220 .745 226 305 531 86 183 2 33 106 70 68 2147 286 637 .449 17 62 .274 191 289 .661 118 268 386 137 182 2 117 159 13 5 300 61 135 .452 12 29 .414 10 13 .769 2 17 19 24 23 0 24 13 66 61 1944 248 587 .422 3 20 .150 167 196 .852 21 149 170 591 192 1 131 147 74 42 1791 262 688 .381 57 173 .329 133 183 .727 76 150 226 135 167 167 1 68 127 74 12 71 187 187 187 187 187 187 187 187 187	72 72 2276 387 756 512 0 0 0 164 220 .745 226 305 531 86 183 2 33 106 55 70 68 2147 286 637 .449 17 62 .274 191 289 .661 118 268 386 137 182 2 117 159 91 13 5 300 61 135 .452 12 29 .414 10 13 .769 2 17 19 24 23 0 24 13 3 3 74 14 10 13 .769 2 17 19 24 23 0 24 13 3 3 74 12 14 10 13 .769 2 17 19 24 23 0 24 13 3 3 106 55 74 42 1791 282 88 .815 3 7 173 329 133 183 .777 76 150 226 135 167 1 68 122 8 14 14 149 170 262 688 .381 57 173 .329 133 183 .777 76 150 226 135 167 1 68 122 8 14 149 170 262 688 .381 57 173 .329 133 183 .777 76 150 226 135 167 1 68 122 8 14 1491 269 671 .401 80 184 .412 70 85 .824 32 132 164 61 132 1 40 46 6 183 2 2 88 14 1491 269 671 .401 80 184 .412 70 85 .824 32 132 164 61 132 1 40 46 6 183 2 2 88 14 1491 269 671 .401 80 184 .412 70 85 .824 32 132 164 61 132 1 40 46 6 6 183 2 2 88 14 1491 269 671 .401 80 184 .412 70 85 .824 32 132 164 61 132 1 40 46 6 6 183 2 2 88 14 1491 269 671 .401 80 184 .412 70 85 .824 32 132 164 61 132 1 40 .46 6 6 183 2 2 88 14 1491 269 671 .401 80 184 .412 70 85 .824 32 132 164 61 132 1 40 .46 6 6 183 2 2 88 14 1491 269 671 .401 80 184 .412 70 .85 .824 32 132 164 61 132 1 40 .46 6 6 83 22 868 157 .466 .387 51 137 .372 37 48 .771 20 69 89 66 68 .74 0 20 .47 7 7 7 1 1649 227 526 .432 0 0 0 122 212 .575 142 184 326 .76 199 1 3 32 115 69 36 1 519 84 177 .475 0 0 0 26 28 .929 40 59 99 18 53 0 9 18 22 2 1 24 7 7 1 149 170 170 170 170 170 170 170 170 170 170	72 72 2276 387 756 512 0 0 0 164 220 7.45 226 305 531 86 183 2 33 106 55 938 70 68 2147 286 637 .449 17 62 .274 191 289 .661 118 268 386 137 182 2 117 159 91 780 13 5 300 61 135 .452 12 29 .414 10 13 .769 2 17 19 24 23 0 24 13 3 144 17 66 66 61 194 242 17 19 24 23 0 24 13 3 144 17 66 61 194 27 1887 257 573 .449 35 95 368 157 200 .785 18 185 203 367 167 1 68 122 8 714 10 18 .769 2 1 14 19 170 2 1 131 147 5 666 17 4 2 1791 262 688 .381 57 173 329 133 183 .727 76 150 226 135 167 1 68 122 8 714 10 18 .769 2 1 14 .766 18 122 8 714 187 187 187 187 187 187 187 187 187 187

			CINCI	E-GAM	E NICH	ıc				AVED!	GE PEI	CVME			CVDE	ER HIGI	በሪ (ቦ	ET T_	TIEN TL	IIC CEV	CUN)
PLAYER	MIN	REB	AST	STL	TO	BLK	PTS	MIN	REB	AST	STL	TO	BLK	PTS	FG	FGA	FT	FTA	REB	AST	PTS
Okafor	52	19	3	3	7	5	30	35.6	10.9	0.9	0.85	1.7	1.71	15.1	130	26C	13C	16C	19C	3C	30C
Brezec	42	18	4	2	5	3	27	31.6	7.4	1.2	0.46	1.5	0.76	13.0	13C	24C	8C	9C	18C	4C	27C
Wallace	41	14	6	5	7	6	28	30.7	5.5	2.0	1.67	2.3	1.30	11.1	10	19C	14C	17C	14C	6C	28C
House	45	4	5	6	4	2	20	23.1	1.5	1.8	1.85	1.0	0.23	11.1	10	19	6	6	10	8	28
Knight	41	6	20	8	5	1	22	29.5	2.6	9.0	1.98	2.2	0.08	10.1	11	24	12	15	9	20T	31
Bogans	43	8	6	5	5	2	28	24.2	3.1	1.8	0.92	1.6	0.11	9.6	10C	19C	8C	13C	12	7	28C
Hart	43	7	15	4	4	1	21	25.5	2.7	5.0	1.34	1.4	0.19	9.5	9C	15C	7C	8T	8	15C	21C
Carroll	27	7	3	4	3	1	22	17.2	2.4	0.7	0.68	1.0	0.08	9.0	6C	14C	8C	8C	7C	3C	22C
Kapono	38	8	5	3	3	1	25	18.4	2.0	8.0	0.49	0.6	0.07	8.5	8C	18C	7C	8C	8C	5C	25C
Rush (TOT)	36	6	6	2	4	1	24	20.2	1.9	1.4	0.42	1.0	0.15	8.4	13	22	4C	4T	9	7	30
Rush (CHA)	36	6	6	2	4	1	24	25.8	2.3	1.9	0.53	1.3	0.18	11.5							
S. Smith	42	4	8	2	3	2	22	17.2	1.3	1.5	0.32	0.6	0.19	7.9	14	28	18	21	14	15	41
Ely	42	17	3	3	5	6	22	20.9	4.1	1.0	0.41	1.5	0.87	7.3	9C	19C	8C	10C	17C	3T	22C
Allen (TOT)	30	7	2	2	3	2	12	14.4	2.8	0.5	0.25	0.5	0.61	5.4	10	24	7	8	13	4	23
Allen (CHA)	25	6	2	1	2	2	12	12.3	2.1	0.3	0.23	0.3	0.50	5.0							
Slay	19	5	2	3	3	0	9	9.8	1.8	0.4	0.63	1.0	0.00	3.5	6	13	2	4	5C	3	14
Sampson	29	12	2	1	3	3	10	14.3	5.3	0.3	0.17	0.7	0.74	3.4	4T	9	4C	6C	12C	3	10C
T. Smith	30	10	3	2	3	1	10	15.5	3.5	0.8	0.18	0.8	0.12	3.2	5C	13C	4C	5C	10C	3C	10C
Alexander	28	5	7	3	3	1	17	12.6	1.8	2.3	0.56	1.2	0.06	3.1	10	19	7	8	11	12	28
Robinson	25	5	3	2	3	1	18	10.6	1.5	1.0	0.35	0.6	0.13	3.0	7C	9C	4C	5C	5C	3C	18C
White	18	6	1	1	3	3	8	7.9	2.0	0.1	0.12	0.6	0.71	2.5	9	16	10	15	19	2	23
BOBCATS	290	53	31	18	26	11	116	242.4	41.7	21.9	8.48	14.5	5.37	94.3	45C	109C	37C	50C	53C	31C	116C
OPPONENTS	290	56	40	15	24	11	120	242.4	43.2	21.6	7.61	15.8	5.44	100.2	47C	92C	36C	46C	56C	40C	120C

AWARDS

HISTORY

EASTERN CONFERENCE ALL-STAR TEAM

Gerald Wallace 2009-10



ALL-DEFENSIVE TEAM

THE DETERMINE TERMIN		
Gerald Wallace	First Team	2009-10

ROOKIE OF THE YEAR

Emeka Okafor 2004-05



ROOKIE OF THE MONTH

Emeka Okafor	November 2004, December 2004, April 2005
Raymond Felton	February 2006, March 2006, April 2006
Adam Morrison	November 2006
Walter Herrmann	April 2007

ALL-ROOKIE TEAM

Emeka Okafor	First Team	2004-05
Raymond Felton	Second Team	2005-06
Walter Herrmann	Second Team	2006-07
Adam Morrison	Second Team	2006-07
D.J. Augustin	Second Team	2008-09

ROOKIE CHALLENGE APPEARANCES

Emeka Okafor (DNP)	Rookie	2005
Emeka Okafor (DNP)	Sophomore	2006
Raymond Felton	Sophomore	2007
Adam Morrison	Rookie	2007

COACH OF THE MONTH

Larry Brown January 2010

PLAYER OF THE WEEK

Stephen Jackson Jason Richardson Gerald Wallace Week ending January 17, 2010 Weeks ending March 9, 2008; March 30, 2008 Weeks ending November 28, 2005; March 25, 2007 April 8 2007; January 20, 2008; November 29, 2009

NATIONAL TEAM APPEARANCES



USA
Matt Carroll

	1998 FIBA Americas U18
DJ White	2007 Pan American Games
FRANCE	
Boris Diaw	2011 FIBA European Championship 2010 FIBA World Championship 2009 FIBA European Championship 2007 FIBA European Championship 2005 FIBA European Championship 2005 FIBA European Championship 2002 FIBA European Championship U20 2000 FIBA European Championship U20 2000 FIBA European Championship U20

1999 FIBA Junior World Championship

MEXICO

MEXICO	
Eduardo Najera	2003 FIBA Americas Championship

SENEGAL

DeSagana Diop 2009 FIBA Africa Championship

BOBCATS NBA DRAFT HISTORY



2011 NBA DRAFT

WT

245
184
223
263

* Rights acquired from SAC as part of three-learn trade in which CHA also received Corey Maggette from MIL in exchange for Stephen Jackson, Shaun Livingston and the rights to Tobias Harris (19th overall), ** Pick acquired from NOH via POR along with Dante Counningham, Sean Marks, Del Przybilla and a future first-round farth pick in exchange for Gerald Wallace on Feb. 24, 2011, *** Rights traded to MIL along with Stephen Jackson and Shaun Livingston as part of three-learn trade in which CHA received Corey Maggette from MIL and the rights to Bismack Biyombo (7th overall) from SAC, **** Rights traded to Golden State in exchange for cash considerations

2009 NBA DRAFT



- PICK RD PLAYER FROM POS WT HT 6-4 215 12 Gerald Henderson Duke G 2 Derrick Brown * 6-8 40 Xavier F 227 2 54 Robert Vaden ** UAB G 6-5 205
 - * Pick acquired from New Jersey via Oklahoma City on August 11, 2008
 - ** Rights traded to Oklahoma City in exchange for cash considerations



2008 NBA DRAFT

RD	PICK	PLAYER	FROM	POS	HT	WT
1	9	D.J. Augustin	Texas	G	6-0	180
1	20	Alexis Ajinca *	France	C	7-0	220
2	38	Kyle Weaver**	Washington State	G	6-6	201

- * Pick acquired from Denver in exchange for a future protected first-round pick on June 25, 2008
- ** Rights traded to Oklahoma City in exchange for a 2009 second-round draft pick (via New Jersey)



2007 NBA DRAFT

RD	PICK	PLAYER	FROM	POS	HT	WT
1	8	Brandan Wright *	North Carolina	F	6-9	205
1	22	Jared Dudley **	Boston College	F	6-7	225
2	36	Jermareo Davidson ³	***Alabama	F	6-10	230

- Traded to Golden State in exchange for Jason Richardson and the rights
- to Jermareo Davidson (36th overall)
- $^{**}\ \ \text{Pick acquired from Cleveland (via Toronto) in exchange for Aleksandar Pavlovic on June 23, 2004}$
- *** Acquired rights from Golden State along with Jason Richardson in exchange for the rights to Brandan Wright (8th overall)



2006 NBA DRAFT

RD	PICK	PLAYER	FROM	POS	HT	WT
1	3	Adam Morrison	Gonzaga	F	6-8	205
2	50	Ryan Hollins*	UCLA	C	7-0	230

* Pick acquired from Sacramento in exchange for Jason Hart on August 2, 2005



2005 NBA DRAFT

RD	PICK	PLAYER	FROM	POS	HT	WT
1	5	Raymond Felton	North Carolina	G	6-1	198
1	13	Sean May*	North Carolina	F	6-9	266

Pick acquired from Phoenix (via Cleveland) in exchange for drafting Jahidi White in the 2004 Charlotte Expansion Selection

BOBCATS NBA DRAFT HISTORY



2004 NBA DRAFT

RD	PICK	PLAYER	FROM	POS	HT	WT
1	2	Emeka Okafor*	Connecticut	F/C	6-10	252
2	45	Bernard Robinson**	Michigan	F	6-6	210

- Pick acquired from L.A. Clippers in exchange for the 4th and 33rd overall picks and agreeing to draft Predrag Drobnjak in the 2004 Charlotte Expansion Selection
- ** Pick acquired from Milwaukee in exchange for Zaza Pachulia

BOBCATS ALL-TIME NUMERICAL ROSTER

- Theron Smith (2004-05) Jeff McInnis (2006-08) Larry Hughes (2009-10)
- 1 Jason Hart (2004-05) Ryan Hollins (2006-07) Derek Anderson (2007-08) Andre Brown (2008-09) Cartier Martin (2008-09) Stephen Jackson (2009-11)
- Melvin Ely (2004-07)
 Dontell Jefferson (2008-09)
 Acie Law (2009-10)
- 3 Gerald Wallace (2004-11)
- Kareem Rush (2004-06) Jared Dudley (2007-09) Derrick Brown (2009-11)
- 5 Eddie House (2004-05) Walter Herrmann (2006-07) Juwan Howard (2008-09) Dominic Mcguire (2010-11)
- Nazr Mohammed (2007-09) Tyson Chandler (2009-10)

- 7 Primoz Brezec (2004-08) DESAGANA DIOP
- Steve Smith (2004-05)
 DJ WHITE
- 10 Keith Bogans (2004-06) Vladimir Radmanovic (2008-10) Joel Przybilla (2010-11)
- Earl Boykins (2007-08) Sherron Collins (2010-11)
- Cory Alexander (2005)
 Kevin Burleson (2005-06)
 Shannon Brown (2008-09)
 TYRUS THOMAS
- 13 Matt Carroll (2004-09) Nazr Mohammed (2009-11)
- 14 D.J. AUGUSTIN
- Alan Anderson (2005-07) Ryan Hollins (2007-09) GERALD HENDERSON
- 19 Raja Bell (2008-10)

- Raymond Felton (2005-10)
- Bernard Robinson (2004-07) Alexis Ajinca (2008-10) EDUARDO NAJERA
- Brevin Knight (2004-07) Ronald "Flip" Murray (2009-10)
- Derek Anderson (2006-07) Jason Richardson (2007-09) Stephen Graham (2009-10)
- Jason Kapono (2004-05) Othella Harrington (2006-08)
- **21** Dwayne Jones (2008-09)
- **31** Jamal Sampson (2004-05)
- Tamar Slay (2004-05) BORIS DIAW
- Jumaine Jones (2005-06)
 Jermareo Davidson (2007-08)
 MATT CARROLL

- Malik Allen (2004-05) Lonny Baxter (2005-06) Adam Morrison (2006-09)
- **41** Garrett Temple (2010-11)
- **42** Sean May (2005-09) Theo Ratliff (2009-10)
- Jake Voskuhl (2005-07) Linton Johnson III (2008-09)
- Sean Singletary (2008-09)
 Dante Cunningham (2010-11)
- 50 Emeka Okafor (2004-09)
- **54** Kwame Brown (2010-11)
- **55** Jahidi White (2004-05)
- 88 Eric Williams (2006-07)
- **BOLD CAPS** indicate current Bobcats players

ALL-TIME ROSTER BY COLLEGE Note: Players are listed based on appearing in at least one regular or postseason game

ALABAMA	CONNECTICUT	FRESNO STATE	Tyson Chandler	Walter Herrmann	MARSHALL
Jermareo Davidson Gerald Wallace	Emeka Okafor Jake Voskuhl	Melvin Ely Dominic McGuire	(Dominguez HS) DeSagana Diop (Oak Hill Academy)	(Argentina) Vladimir Radmanovic (Serbia)	Tamar Slay
ARIZONA STATE	DEPAUL	GEORGETOWN	Stephen Jackson (Oak Hill Academy)	KANSAS	Lonny Baxter
Eddie House ARKANSAS	Andre Brown DUKE	Othella Harrington Jahidi White	Shaun Livingston (Peoria Central HS)	Sherron Collins	MICHIGAN
Dontell Jefferson	Gerald Henderson	GEORGIA	INDIANA	Cartier Martin	Juwan Howard Bernard Robinson
BALL STATE	EASTERN MICHIGAN	Jumaine Jones	DJ White	KENTUCKY	MICHIGAN STATE
Theron Smith	Earl Boykins	Adam Morrison	Alexis Ajinca	Derek Anderson Keith Bogans	Alan Anderson Shannon Brown
Jared Dudley	FLORIDA International	HIGH SCHOOL	- (France) - Primoz Brezec	Nazr Mohammed	Jason Richardson Steve Smith
CALIFORNIA	Raja Bell	Kwame Brown (Glynn Academy)	(Slovenia) Boris Diaw	LOUISIANA STATE Garrett Temple	otoro omitii
Jamal Sampson			(France)	Tyrus Thomas	

MINNESOTA	NOTRE DAME	ST. JOSEPH'S	SYRACUSE	UCLA	WYOMING
Kevin Burleson	Matt Carroll	Dwayne Jones	Jason Hart	Ryan Hollins	Theo Ratliff
Joel Przybilla	OKLAHOMA	ST. LOUIS	TEXAS	Jason Kapono	XAVIER
MISSOURI	Eduardo Najera	Larry Hughes	D.J. Augustin	VILLANOVA	Derrick Brown
Kareem Rush	OKLAHOMA STATE	SHAW	TEXAS A&M	Malik Allen Dante Cunningham	
NORTH CAROLINA	Stephen Graham	Ronald "Flip" Murray	Acie Law		
Raymond Felton	PROVIDENCE	STANFORD	TULANE	VIRGINIA	
Sean May Jeff McInnis	Eric Williams	Brevin Knight	Linton Johnson III	Cory Alexander Sean Singletary	

ALL-TIME ROSTER

ALEXIS AJI	NCA				NO. 21		POS CENTI			HGT 7'1"		WGT 262	D0 5-6-				FROM FRANC		
Acquired:	Drafted b	v Char	Intte wit	th the 20)th over	all nick			A Draft										
Departed:											pier an	d Eduar	do Najer	a on Jul	y 13, 20	10			
YEAR	GP	GS	Min.	FGM	FGA	PCT.	3FGM	3FGA	PCT.	FTM	FTA	PCT.	REB	AST	ST	TO	BS	PTS	AVG
2008-09	31	4	182	25	69	.362	0	2	.000	20	28	.714	30	3	7	12	6	70	2.3
2009-10	6	0	30	5	10	.500	0	0		0	1	.000	4	0	1	2	1	10	1.7
Totals	37	4	212	30	79	.380	0	2	.000	20	29	.690	34	3	8	14	7	80	2.2
CORY ALE	XANDER				NO.		POS			HGT		WGT	DO		FROM				
					12		GUAR	lD .		6'1"		185	6-22	-73			VIRGINI	A	
Acquired: 1 Departed:							004-05	season											
YEAR	GP	GS	Min.	FGM	FGA	PCT.	3FGM	3FGA	PCT.	FTM	FTA	PCT.	REB	AST	ST	TO	BS	PTS	AVG.
2004-05	16	1	201	16	49	.327	8	19	.421	9	12	.750	29	37	9	19	1	49	3.1
MALIK ALL	EN				NO.		POS			HGT		WGT	D0	_		FROM VILLANOVA			
					35		FORW			6'10"		250	6-27	-/8		V	ILLANO	VA	
Acquired: Departed:									h										
YEAR	GP	GS	Min.	FGM	FGA		3FGM	3FGA	PCT.	FTM	FTA	PCT.	REB	AST	ST	TO	BS	PTS	AV G.
2004-05	22	1	271	49	101	.485	0	0		13	14	.929	42	7	5	7	11	111	5.0
2001 00		•								10		.020		•		•	**		0.0
ALAN AND	ERSON				NO.		POS	;		HGT	WGT DOB			В			FROM		
					15	GU	ARD / FO	RWARD		6'6"		220	10-16	5-82		MIC	HIGAN S	STATE	
Acqired: S	igned as	a free a	agent o	n August	9, 200	5	000 07												
Departed: YEAR	GP Became	an unre GS	estricted Min.	free ag	ent aft FGA		3FGM	season 3FGA	PCT.	FTM	FTA	PCT.	REB	AST	ST	TO	BS	PTS	AVG.
2005-06	36	7	564	75	181	.414	24	58	.414	33	41	.805	70	32	11	32	4	207	5.8
2005-00	17	0	256	37	81	.414	5	20	.250	19	23	.826	32	21	7	22	0	98	5.8
Totals	53	7	820	112	262	.427	29	78	.371	52	64	.821	102	53	18	54	4	305	5.7
DEREK AN	DERSON				NO.		POS			HGT		WGT	D0	_			FROM		
					3/1		GUAR	!D		6'5"		195	7-18	-74		K	ENTUC	KY	
	Cianad a	a free	agent	on Nover	mber 28 ent aft	3, 2006 er the 2	007-08	season											
Acquired: Departed:	Became :	an unre	SUILLE																
Acquired: Departed: YEAR	Became :	an unre GS	Min.	FGM	FGA	PCT.	3FGM	3FGA	PCT.	FTM	FTA	PCT.	REB	AST	ST	TO	BS	PTS	AVG
Departed:	Became				FGA 81	PCT. .457	3FGM 5	3FGA 20	.250	FTM 19	FTA 23	.826	REB 32	AST 21	ST 7	TO 22	BS 0	PTS 98	
Departed: YEAR	Became :	GS	Min.	FGM															5.8
Departed: YEAR 2006-07	GP 17	GS 0	Min. 256	FGM 37	81	.457	5	20	.250	19	23	.826	32	21	7	22	0	98	5.8 5.0 5.3

	TIN				NO.		POS			HGT		WGT	D0	В			FROM					
					14		GUAR			6'0"		180	11-10)-87			TEXAS	S				
Acquired: [,								ETM	ГТА	DOT	DED	ACT	ст	TO	nc	DTC	AVC			
YEAR 2008-09	GP 71	GS 12	Min. 1908	FGM 267	FGA 621	.430	3FGM 108	3FGA 246	PCT. .439	FTM 208	FTA 233	PCT. .893	REB	AST 250	ST 42	T0	BS 2	PTS 850	AVG 11.			
2008-09	80	2	1472	168	435	.386	70	178	.393	102	131	.779	133 97	193	45	74	5	508	6.			
2009-10	82	82	2757	399	958	.416	111	333	.333	269	297	.906	225	498	45 54	155	3	1178	14.			
Totals	233	96	6137	834	2014	.414	289	757	.382	579	661	.876	455	941	141	348	10	2536	10.			
LONNY BAX	TER				NO.		POS			HGT		WGT	DO	В			FROM	1				
Acquired: F	rom Hou	etan ar	Fohrus	an/ 9 20	35 106 for	Koith R	FORWA	IRD		6'8"		261	7-27	-79		1	MARYLA	IND				
Departed: 1								season														
YEAR	GP	GS	Min.	FGM	FGA	PCT.	3FGM	3FGA	PCT.	FTM	FTA	PCT.	REB	AST	ST	TO	BS	PTS	AVG			
2005-06	18	0	113	12	32	.375	0	0		12	16	.750	33	2	2	7	1	36	2.			
RAJA BELL	BELL NO. POS 19 GUARD						HGT 6'5"		WGT 215	D0 9-19			FLORIDA	FRON A INTER		AL						
Acquired: F																						
Departed: 1																			***			
YEAR	GP	GS	Min.	FGM	FGA	PCT.	3FGM	3FGA	PCT.	FTM	FTA	PCT.	REB	AST	ST	TO	BS	PTS	AVI			
2008-09	45	44	1603	223	507	.440	70	177	.395	71	81	.877	179	113	37	68	6	587	13.			
2009-10	5	5	157	24	55	.436	9	24	.375	3	3	1.000	21	10	4	5	2	60	12.			
Totals .	50	49	1760	247	562	.440	79	201	.393	74	84	.881	200	123	41	73	8	647	12.			
KEITH BOGANS NO.				NO. 10	GU/	POS ARD / FO			HGT 6'5"		WGT 215	D0 5-12			-	FRON KENTUC		<u>'</u>				
Acquired: F Departed: 1																						
YEAR	GP	GS	Min.	FGM	FGA	PCT.	3FGM	3FGA	PCT.	FTM	FTA	PCT.	REB	AST	ST	TO	BS	PTS	AVG			
2004-05	74	42	1791	262	688	.381	57	173	.329	133	183	.727	226	135	68	122	8	714	9.			
2005-06	39	9	848	114	288	.396	33	98	.337	80	105	.762	106	45	39	41	3	341	8.			
Totals	113	51	2639	376	976	.385	90	271	.332	213	288	.739	332	180	107	163	11	1055	9.			
EARL BOYK	INS				NO. 11		POS			HGT 5'5"		WGT 133	D0 6-2-	_		FACT	FRON	1 CHIGAN				
EARL DUTP							GUAN	U		0.0		100	0-2-	/0		EASI						
	igned as	s a free	agent o	on Janu		2007											LINI III	UNIGAN				
Acquired: S Departed: I	Became :			d free ag	ary 31, 2	er the 2		season														
Acquired: S Departed: I YEAR	Became GP	an unre	estricted Min.		ary 31, 2	er the 2 PCT.	3FGM	season 3FGA	PCT.	FTM	FTA	PCT.	REB	AST	ST	TO	BS	PTS	AVG			
Acquired: S Departed: I YEAR	Became :	an unre	estricted	d free ag	ary 31, 2 gent afte	er the 2			PCT. .318	FTM 49	FTA 59	PCT. .831	REB 34	AST 96	ST 13				AVG			
Acquired: S Departed: I YEAR 2007-08 PRIMOZ BR	GP 36	an unre	estricted Min.	free ag FGM 61	ary 31, 2 gent afte FGA 172 NO.	er the 2 PCT.	3FGM 14 POS	3FGA 44		49 HGT	59	.831 WGT	34 D0	96 B		T0 41	BS 0 FROM	PTS 185	AVG 5			
Acquired: S Departed: I YEAR 2007-08	GP 36 SEZEC	an unre GS 0	Min. 577	free ag FGM 61	ary 31, 2 gent afte FGA 172 NO. 7	PCT. .355	3FGM 14 POS CENTI	3FGA 44		49	59	.831	34	96 B		T0 41	BS 0	PTS 185	AVG			
Acquired: S Departed: I YEAR 2007-08 PRIMOZ BR	GP 36 SEZEC	GS 0	Min. 577	free ag FGM 61	ary 31, 2 gent afte FGA 172 NO. 7	PCT. .355	3FGM 14 POS CENTI	3FGA 44 ER	.318	49 HGT 7'1"	59	.831 WGT	34 D0	96 B		T0 41	BS 0 FROM	PTS 185	AVE			
Acquired: S Departed: I YEAR 2007-08 PRIMOZ BF Acquired: C Departed: 1	GP 36 SEZEC	GS 0	Min. 577	free ag FGM 61	ary 31, 2 gent afte FGA 172 NO. 7	PCT. .355	POS CENTI ne 22, 2 zr Moha	3FGA 44 ER	.318	49 HGT 7'1"	59	.831 WGT	34 D0	96 B		T0 41	BS 0 FROM	PTS 185	AVI			
Acquired: S Departed: I YEAR 2007-08 PRIMOZ BR Acquired: O Departed: I YEAR	GP 36 EZZEC	GS 0 0 1 Charl	Min. 577 otte Exp	free ag FGM 61 annsion Valter H	gent after FGA 172 NO. 7 Selection	PCT. .355	POS CENTI ne 22, 2 zr Moha	3FGA 44 ER 004 mmed o	.318	49 HGT 7'1"	2007	.831 WGT 255	34 D0 10-2	96 B -79	13	TO 41	BS 0 FROM SLOVEM	PTS 185	AVI			
Acquired: S Departed: I YEAR 2007-08 PRIMOZ BR Acquired: C Departed: I YEAR 2004-05	GP 36 EEZEC Chosen irraded to GP	on Charl	estricted Min. 577 otte Exp t with W Min.	free ag FGM 61 ansion Valter H	ary 31, 2 gent afte FGA 172 NO. 7 Selectio	PCT. .355 n on Ju for Na PCT.	POS CENTI ne 22, 2 zr Moha 3FGM	3FGA 44 ER 2004 mmed o 3FGA	.318 n Decem	49 HGT 7'1" nber 14,	59 2007 FTA	.831 WGT 255	D0 10-2	96 B -79	13 ST	T0 41	BS 0 FROM SLOVEM BS	PTS 185	AVI 5.			
Acquired: S Departed: I FEAR 2007-08 PRIMOZ BF Acquired: C Departed: 1 FEAR 2004-05 2005-06	Became : GP 36 EEZEC Chosen infraded to GP 72	on Charle Detroi	estricted Min. 577 otte Exp t with W Min. 2276	free ag FGM 61 cansion valter H FGM 387	ary 31, 2 gent afte FGA 172 NO. 7 Selectio errmann FGA 756	n on Ju for Na PCT. .355	POS CENTI ne 22, 2 zr Moha 3FGM	3FGA 44 44 ER 0004 mmed o 3FGA	.318 n Decem PCT.	49 HGT 7'1" nber 14, FTM 164	2007 FTA 220	.831 WGT 255 PCT.	D0 10-2 REB 531	96 B -79 AST 86	13 ST 33	TO 41 TO 55	BS 0 FROM SLOVEM	PTS 185	AV0 5.			
Acquired: S Departed: I YEAR 2007-08 PRIMOZ BR Acquired: C Departed: 1 YEAR 2004-05 2005-06 2006-07	GP 36 CHOSEN IN Traded to GP 72 79	on Charles Detroited Section 1. Charles Detroited Section 1. Charles 1. Charl	estricted Min. 577 otte Exp t with W Min. 2276 2165	free ag FGM 61 ansion Valter H FGM 387 409	nary 31, 2 gent after FGA 172 NO. 7 Selection errmann FGA 756 791	n on Ju for Na PCT. .512 .517 .445 .395	POS CENTI ne 22, 2 zr Moha 3FGM 0	3FGA 44 ER 0004 mmed o 3FGA 0 2 3 0	.318 n Decem PCT000	HGT 7'1" nber 14, FTM 164 164	2007 FTA 220 224	.831 WGT 255 PCT. .745 .732	34 D0 10-2 REB 531 440	96 B -79 AST 86 45	13 ST 33 19	T0 41 T0 55 85	FROM SLOVEN BS 106 32	PTS 185 I NIA PTS 938 982	AV0 5.			
Acquired: S Departed: I YEAR 2007-08 PRIMOZ BR Acquired: C Departed: C YEAR 2004-05 2005-06 2006-07 2007-08	GP 36 SEZEC Chosen in Traded to GP 72 79 58	on Charle Detroi	estricted Min. 577 otte Exp t with W Min. 2276 2165 838	free ag FGM 61 ansion Valter H FGM 387 409 122	NO. 7 Selectio errmann FGA 756 791 274	n on Ju for Na PCT. .512 .517 .445	POS CENTI ne 22, 2 zr Moha 3FGM 0 0	3FGA 44 44 2004 mmed o 3FGA 0 2 3	.318 n Decem PCT000	HGT 7'1" aber 14, FTM 164 164 43	2007 FTA 220 224 68	.831 WGT 255 PCT. .745 .732 .632	34 D0 10-2 REB 531 440 184	96 B -79 AST 86 45 23	13 ST 33 19 11	T0 41 55 85 38	BS 0 FROM SLOVEN BS 106 32 23	PTS 185 1 NIA PTS 938 982 288	AV0 5. 13. 12. 5.			
Acquired: S Departed: I YEAR 2007-08 PRIMOZ BR	Became : GP 36 BEZEC Chosen ir Fraded to GP 72 79 58 20 229	on Charle Detroites 72 79 40 18	estricted Min. 577 otte Exp t with W Min. 2276 2165 838 267	free as FGM 61 61 61 61 61 61 61 61 61 61 61 61 61	NO. 7 Selectio errmann FGA 756 791 274 43	n on Ju for Na PCT. .512 .517 .445 .395	POS CENTION 0 0 0 1 0 0 0 0 0 0 0 0 0 0 0 0 0 0 0	3FGA 44 44 2004 mmed o 3FGA 0 2 3 0 5	.318 n Decem PCT000 .333	HGT 7'1" aber 14, FTM 164 164 43 3	2007 FTA 220 224 68 5 517	.831 WGT 255 PCT. .745 .732 .632 .600	34 D0 10-2 REB 531 440 184 44	96 B-79 AST 86 45 23 6 160	ST 33 19 11 0	TO 41 55 85 38 15	BS 0 FROM SLOVEN 106 32 23 3	PTS 185 1 NIA PTS 938 982 288 37 2245	AVG			
Acquired: S Departed: I YEAR 2007-08 PRIMOZ BF Acquired: C Departed: C YEAR 2004-05 2005-06 2006-07 2007-08 Totals	Became GP 36 EEZEC Chosen in Fraded to GP 72 79 58 20 229	0 n Charl 0 Detroi 6S 72 79 40 18 209	otte Exp ott with W Min. 2276 2165 838 267 5546	61 mansion /alter H FGM 387 409 122 17 935	ary 31, 2 FGA 172 172 NNO. 7 Selection FGA 756 791 274 43 1864	n on Ju for Na PCT. .355 n on Ju for Na PCT. .512 .517 .445 .395	3FGM 14 POS CENTI ne 22, 2 zr Moha 3FGM 0 0 1 1 POS FORWA	3FGA 44 ER 2004 mmed o 3FGA 0 2 3 0	.318 n Decem PCT000 .333	HGT 7'1" nber 14, FTM 164 164 43 3	2007 FTA 220 224 68 5	.831 WGT 255 PCT. .745 .732 .632 .600	34 D0 10-2 REB 531 440 184 44 1199	96 B-79 AST 86 45 23 6 160	ST 33 19 11 0	TO 41 55 85 38 15	BS 106 32 23 3 164	PTS 185 1 NIA PTS 938 982 288 37 2245	AVE 13. 12. 5. 1.			
Acquired: Separated: If //EAR 2007-08 PRIMOZ BE Acquired: Copparated: If //EAR 2005-06 2006-07 2007-08 Totals Acquired: Sequired: Sequir	Became GP 36 EEZEC Chosen in Fraded to GP 72 79 58 20 229 DWN Signed as	9 Charl 9 Detroi 9 72 79 40 18 209	stricted Min. 577 oute Exp Min. 2276 2276 838 267 5546	61 stansion	ary 31, 2 FGA 172 172 NNO. 7 Selection FGA 756 791 274 43 1864	n on Ju for Na PCT. .355 n on Ju for Na PCT. .512 .517 .445 .395	3FGM 14 POS CENTI ne 22, 2 zr Moha 3FGM 0 0 1 1 POS FORWA	3FGA 44 ER 2004 mmed o 3FGA 0 2 3 0	.318 n Decem PCT000 .333	HGT 7'1" nber 14, FTM 164 164 43 3 374	2007 FTA 220 224 68 5	.831 WGT 255 PCT745 .732 .632 .600 .723	34 D0 10-2 REB 531 440 184 44 1199	96 B-79 AST 86 45 23 6 160	ST 33 19 11 0	TO 41 55 85 38 15	BS 0 FROM SSLOVEN BS 1066 32 23 3 164 FROM	PTS 185 1 NIA PTS 938 982 288 37 2245	AVI 5 1 3 1 2 5 1			
Acquired: Speparted: If YEAR 2007-08 PRIMOZ BRACQUIRED: Operated: Tyear 2004-05 2005-06 2006-07 2007-08 Fotals	Became GP 36 EEZEC Chosen in Fraded to GP 72 79 58 20 229 DWN Signed as	9 Charl 9 Detroi 9 72 79 40 18 209	stricted Min. 577 oute Exp Min. 2276 2276 838 267 5546	61 stansion	ary 31, 2 FGA 172 172 NNO. 7 Selection FGA 756 791 274 43 1864	n on Ju for Na PCT. .355 n on Ju for Na PCT. .512 .517 .445 .395	3FGM 14 POS CENTI ne 22, 2 zr Moha 3FGM 0 0 1 1 POS FORWA	3FGA 44 ER 2004 mmed o 3FGA 0 2 3 0	.318 n Decem PCT000 .333	HGT 7'1" nber 14, FTM 164 164 43 3 374	2007 FTA 220 224 68 5	.831 WGT 255 PCT745 .732 .632 .600 .723	34 D0 10-2 REB 531 440 184 44 1199	96 B-79 AST 86 45 23 6 160	ST 33 19 11 0	TO 41 55 85 38 15	BS 0 FROM SSLOVEN BS 1066 32 23 3 164 FROM	PTS 185 1 NIA PTS 938 982 288 37 2245	AV 13 12 5 1			

ALL-11	IVIL	103	ILIX																
DERRICK B	ROWN				NO. 4		POS			HGT 6'7"		WGT 225	DC				FROM		
Acquired: D	Sunfiled by	Char	انس مطعما	bh bha Ai		امند المد	FORW/		OA Dunff	6.7		225	9-8	-8/			XAVIE	К	
YEAR	GP	GS	Min.	FGM	FGA		3FGM	3FGA	PCT.	FTM	FTA	PCT.	REB	AST	ST	TO	BS	PTS	AV
2009-10	57	0	535	68	147	.463	2	7	.286	48	72	.667	78	19	21	19	10	186	3
2009-10	41	1	488	62	113	.549	2	6	.333	46 25	47	.532	84	29	16	28	8	151	3.
Totals	98	1	1023	130	260	.500	4	13	.308	73	119	.613	162	48	37	47	18	337	3.
KWAME BR	OWN				NO. 54		POS CENT	-		HGT 6'11"		WGT 270	DC 3-10	_		GLYNN A	FROM ACADEN		ŝA)
Acquired: S Departed: [after th	e 2010-	11 seas	on									
YEAR	GP	GS	Min.	FGM	FGA	PCT.	3FGM	3FGA	PCT.	FTM	FTA	PCT.	REB	AST	ST	T0	BS	PTS	AVG
2010-11	66	50	1714	194	375	.517	0	0		136	231	.589	450	43	26	69	39	524	7.
SHANNON E	BROWN				NO.		POS	3		HGT		WGT	DC)B			FROM	1	
					12		GUAF	RD		6'4"		211	11-2	9-85		MIC	HIGAN	STATE	
Acquired: S Departed: 1							Vladimii	r Radma	anovic o	n Februa	ary 7, 2	009							
YEAR	GP	GS	Min.	FGM	FGA	PCT.	3FGM	3FGA	PCT.	FTM	FTA	PCT.	REB	AST	ST	TO	BS	PTS	AVG
2008-09	30	0	341	56	123	.455	8	28	.286	24	30	.800	24	28	18	29	5	144	4.
KEVIN BUR	LESON				NO.		P09	:		HGT		WGT	DC	IR.			FROM	1	
TEVIIV DON	LLOUIT				12		GUAF			6'3"		205	9-4-			N	/INNES		
Acquired: S Departed: E							ason												
YEAR	GP	GS	Min.	FGM	FGA	PCT.	3FGM	3FGA	PCT.	FTM	FTA	PCT.	REB	AST	ST	TO	BS	PTS	AVE
2005-06	16	1	201	16	49	.327	8	19	.421	9	12	.750	29	37	9	19	1	49	3.
MATT CARR	2011				NO.		POS	,		HGT		WGT	DC	ID.			FROM	1	
IVIAI I GARN	IULL				13		GUAF			6'6"		212	8-28			NO	OTRE D		
Acquired: S																			
Departed: 1																			
Acquired: F											-		,						
YEAR	GP	GS	Min.	FGM	FGA		3FGM	3FGA	PCT.	FTM	FTA	PCT.	REB	AST	ST	TO	BS	PTS	AVG
2004-05	25	0	430	70	180	.389	13	39	.333	71	83	.855	60	17	17	25	2	224	9.
2005-06	78	6	1275	192	476	.403	72	185	.389	138	168	.821	157	35	47	48	11	594	7.
2006-07	72	47	1878	285	658	.433	111	267	.416	188	208	.904	207	91	53	73	9	869	12.
2007-08	80	18	2016	252	589	.428	105	241	.436	111	138	.804	226	73	46	58	19	720	9.
2008-09	34	10	475	56	138	.406	12	45	.267	15	19	.789	55	24	18	26	5	139	4.
2010-11	54	1	582	89	199	.447	17	46	.370	40	52	.769	68	23	17	23	6	235	4.4
Totals	343	82	6656	944	2240	.421	330	823	.401	563	668	.843	773	263	198	253	52	2781	8.
TYSON CHA	INDLER				NO.		POS			HGT		WGT	DC	_			FROM		
					6		CENT			7'1"		235	10-2	!-82		DOMII	NGUEZ	HS (CA)	1
Acquired: F Departed: 1										. Damai		- 4	Naioro	ا بایا مم	12 201	n			
																	nc	DTC	81/0
YEAR	GP	GS	Min.	FGM	FGA		3FGM	3FGA	PCT.	FTM	FTA	PCT.	REB	AST	ST	TO	BS	PTS	AVG
2009-10	51	27	1163	109	190	.574	0	0		115	157	.732	320	16	17	91	55	333	6.5
SHERRON (COLLINS				NO.		POS			HGT		WGT	DC				FROM		
					11	110	GUAF	RD		5'11"		220	3-18	1-87			KANSA	S	
Acquired: S Departed: V					st 6, 20	010													
YEAR	waived of GP	n Febri GS	Min.	FGM	FGA	PCT.	3FGM	3FGA	PCT.	FTM	FTA	PCT.	REB	AST	ST	то	BS	PTS	AVG
2010-11	20	0	66	7	25	.280	2	10	.200	1	1	1.000	5	8	2	4	0	17	0.5
2010-11	20	U	00	,	23	.200		10	.200	1	1	1.000	J	0	Z	4	U	17	0.3

10-11 REVIEW

NBA

2004-05

2005-06

2006-07

Totals

79 17

57 22 1348 216 425 .508 0 2 .000 128 192 .667 277 76 29 100 44 560 9.8

24 0 244 23 60 .383 0 0

160

1649 227

3241

526 .432

1011 .460

0

.000 274

0

212 .575 326 76 32

439

.624

122

24 35 .686 39 14 2 23 6 70 2.9

69 576 7.3

1206

7.5

115

238 119

DANTE CUN	ININGHA	M			NO.		POS			HGT		WGT	DO				FROM		
					44		FORWA			6'8"		230	4-22				/ILLANC	OVA	
Acquired: F in exchang				n Marks	, Joel Pr	zybilla,	two firs	t-round	draft pi	icks and	cash c	onsider	ations o	n Februa	iry 24, 2	2011			
YEAR	GP	GS	Min.	FGM	FGA	PCT.	3FGM	3FGA	PCT.	FTM	FTA	PCT.	REB	AST	ST	TO	BS	PTS	AVG
2010-11	22	9	529	92	181	.508	1	9	.111	13	17	.765	88	13	15	18	11	198	9.0
JERMAREO	DAVIDS	ON			NO.		POS			HGT		WGT	DO				FROM		
					33		RWARD/			6'10"		230	11-17				ALABAI		
Acquired: 2 (eighth ove	rall pick	()			State (3	8th ove	rall pick) with Ja	ason Ric	chardso	n on Jur	ne 28, 2	007, in 6	exchange	e for dr	aft right	s to Br	andan V	/right
Departed: \ YEAR	vaived o GP	IN UCTO	Min.	FGM	FGA	PCT	3FGM	3FGA	PCT.	FTM	FTA	PCT.	REB	AST	ST	TO	BS	PTS	AVG
2007-08	38	2	322	51	125	.408	0	0		18	28	.643	62	13	7	17	15	120	3.2
BORIS DIAV	I				NO.		POS			HGT		WGT	DO	В			FROM	1	
					32		FORWA	RD		6'8"		235	4-16	-82			FRANC	Ε	
Acquired: F			,				,					,		Richard					
YEAR	GP	GS	Min.	FGM	FGA		3FGM	3FGA	PCT.	FTM	FTA	PCT.	REB	AST	ST	TO	BS	PTS	AVG
2008-09	59	59	2216	368	743	.495	70	167	.419	83	121	.686	348	287	50	178	44	889	15.
2009-10	82	82	2906	373	773	.483	66	206	.320	113	147	.769	424	325	60	178	57	925	11.3
2010-11 Totals	82 223	223	2778 7900	381 1122	774 2290	.492 .490	78 214	226 599	.345 .357	280	123 391	.683 .716	1186	337 949	74 184	166 522	46 147	924 2738	11.3 12.3
DESAGANA	DIOP				NO.		POS			HGT		WGT	DO	В			FROM	1	
	D 1			10.000	7		CENTI			7'0"		280	1-30	-82		OAK HIL	L ACAE	EMY (V	A)
Acquired: F YEAR	rom vai GP	ias on . GS	nanuary Min.	16, 200 FGM	J9, TOT IV FGA	PCT.		3FGA	PCT.	FTM	FTA	PCT.	REB	AST	ST	TO	BS	PTS	AVG
2008-09	41	1	584	52	113	.460	0	0		10	37	.270	155	19	17	28	31	114	2.8
2009-10	27	0	262	15	29	.517	0	0		2	9	.272	65	5	5	12	14	32	1.2
2010-11	16	0	181	8	24	.333	0	0		4	11	.364	40	7	4	11	15	20	1.3
Totals	84	1	1027	75	166	.452	0	0		16	57	.281	260	31	26	51	60	166	2.0
JARED DUD	LEY				NO.		POS			HGT		WGT	D0			D00	FRON		
A I I - D	64 4 . 1	01	Lake	u	4		FORWA		0 A D 44	6'7"		225	7-10	-85		B02	TON CO	LLEGE	
Acquired: Departed: 1											Singlets	arv on D	ocombo	- 10 200	19				
YEAR	GP	GS	Min.	FGM	FGA		3FGM	3FGA	PCT.	FTM	FTA	PCT.	REB	AST	ST	TO	BS	PTS	AVG
2007-08	73	14	1384	163	348	.468	9	41	.220	87	118	.737	286	81	55	50	10	422	5.8
2008-09	20	7	427	45	96	.469	3	8	.375	15	24	.625	59	19	18	10	2	108	5.4
Totals	93	21	1811	208	444	.469	12	49	.245	102	142	.718	345	100	73	60	12	530	5.7
MELVIN ELY	,				NO.		POS			HGT		WGT	DO				FROM		
Acquired: F	rom L,A.	. Clipne	ers with	Eddie F	2 louse or		WARD /			6'10" 6 secon		255 draft p	5-2- icks	-/8		FR	ESNO S	IATE	
Departed: 1	raded to	San A	ntonio f	or Eric	Williams	on Feb	ruary 13	3, 2007									D.C.	PEC	****
YEAR	GP	GS	Min.	FGM	FGA	PUI.	3FGM	3FGA	PCT.	FTM	FTA	PCT.	REB	AST	ST	TO	BS	PTS	AVG

	FELTON				NO. 20		POS GUAR			HGT 6'1"		WGT 198	D0 6-26			NOR	FRON TH CAR		
Acquired:		,							A Draft										
Departed:	Became	an unr	estricted	l free a	gent aft	er the 2	009-10	season											
YEAR	GP	GS	Min.	FGM	FGA	PCT.	3FGM	3FGA	PCT.	FTM	FTA	PCT.	REB	AST	ST	TO	BS	PTS	AVG
2005-06	80	54	2406	345	883	.391	97	271	.358	161	222	.725	265	446	102	182	8	948	11.9
2006-07	78	75	2832	393	1024	.384	103	312	.330	204	256	.797	267	545	118	230	10	1093	14.
2007-08	79	79	2972	412	997	.413	56	200	.280	260	325	.800	236	583	96	213	12	1140	14.
2008-09	82	81	3086	442	1083	.408	59	207	.285	219	272	.805	310	553	136	228	30	1162	14.
2009-10	80	80	2643	388	846	.459	60	156	.385	132	173	.763	288	446	123	168	22	968	12.
Totals	399	369	13939	1980	4833	.410	375	1146	.327	976	1248	.782	1366	2573	575	1021	82	5311	13.
STEPHEN	GRAHAM				NO. 23		POS FORWA			HGT 6'6"		WGT 215	D0 6-11			0KL/	FRON AHOMA		
Acquired:																			
Departed: YEAR	GP GP	GS	Min.	FGM	FGA	PCT.		3FGA	PCT.	FTM	FTA	PCT.	REB	AST	ST	TO	BS	PTS	AVG
2009-10	70	8	804	119	240	.496	16	50 50	.320	42	65	.646	135	23	20	36	10	296	4.2
OTHELLA	HARRING1	ON			NO. 24	FOF	POS RWARD/			HGT 6'9"		WGT 235	DC 1-31			GF	FROM		
Acquired:	c hanni?	a from	a dent	nn luly				OLITICAL					10.				Onder		
Departed:							007_08	cascon											
YEAR	GP	GS	Min.	FGM	FGA		3FGM	3FGA	PCT.	FTM	FTA	PCT.	REB	AST	ST	TO	BS	PTS	AVE
2006-07	26	0	220	25	56	.446	0) ()	FUI.	17	22	.773	38	6	1	15	1	67	2.
2006-07	20	0	166	18	42	.440	0	0		10	16	.625	42	4	1	11	4	46	2.
Totals	48	0	386	43	98	.439	0	0		27	38	.711	80	10	2	26	5	113	2.
iotais	40	Ü	300	73	30	.400				21	30	./11	00	10		20	3	110	2
JASON HA	RT				NO.		POS	5		HGT		WGT 185	DC				FROM		
					1		CHAR	D.		612"						c	VDACI	ICE	
A	0:			en leder	1		GUAR	RD		6'3"		100	4-29	9-78		S	SYRACL	JSE	
Acquired:					14, 2004				August			100	4-29	3-78		S	SYRACL	JSE	
Departed:	Traded to	Sacra	mento f	or a fut	14, 2004 ure seco	nd rou	nd draft	pick on	_	2, 2005	i				CT.				AVO
Departed: YEAR	Traded to GP	Sacra GS	mento f Min.	or a fut FGM	14, 2004 ure seco FGA	nd rou	nd draft 3FGM	pick on 3FGA	PCT.	2, 2005 FTM	FTA	PCT.	REB	AST	ST	TO	BS	PTS	_
Departed: YEAR	Traded to	Sacra	mento f	or a fut	14, 2004 ure seco	nd rou	nd draft	pick on	_	2, 2005	i				ST 99				_
Acquired: Departed: YEAR 2004-05	Traded to GP 74	Sacra GS 27	mento f Min.	or a fut FGM 257	14, 2004 ure seco FGA 573	nd rou	nd draft 3FGM 57	pick on 3FGA 173	PCT.	2, 2005 FTM 157	FTA 200	PCT. .785	203	AST 367		TO	BS 14 FROM	PTS 706	
Departed: YEAR 2004-05 GERALD H	Traded to GP 74 ENDERSO	Sacra GS 27	mento f Min. 1887	or a fut FGM 257	14, 2004 ure seco FGA 573 NO.	PCT. .449	nd draft 3FGM 57 POS GUAR	pick on 3FGA 173	PCT. .368	2, 2005 FTM 157	FTA 200	PCT. .785	REB 203	AST 367		TO	BS 14	PTS 706	
Departed: YEAR 2004-05 GERALD H	Traded to GP 74 ENDERSO	Sacra GS 27	mento f Min. 1887	or a fut FGM 257	14, 2004 ure seco FGA 573 NO.	PCT. .449	nd draft 3FGM 57 POS GUAR	pick on 3FGA 173	PCT. .368	2, 2005 FTM 157	FTA 200	PCT. .785	203	AST 367		TO	BS 14 FROM	PTS 706	_
Departed: YEAR 2004-05 GERALD H	Traded to GP 74 ENDERSO Drafted b GP	Sacra GS 27 N y Char GS	mento f Min. 1887 lotte wit Min.	or a fut FGM 257	14, 2004 ure seco FGA 573 NO.	PCT449 rall pick	nd draft 3FGM 57 POS GUAR	pick on 3FGA 173	PCT368 A Draft PCT.	2, 2005 FTM 157 HGT 6'5"	FTA 200	PCT785 WGT 215 PCT.	203 D00 12-5	AST 367 DB 3-87 AST	99 ST	TO	BS 14 FROM DUKE	PTS 706	9.5 AVG
Departed: YEAR 2004-05	Traded to GP 74 ENDERSO Drafted b	Sacra GS 27 N	mento f Min. 1887	or a fut FGM 257	14, 2004 ure seco FGA 573 NO. 15	PCT. .449	POS GUAR 3FGM 4	pick on 3FGA 173 RD 2009 NB	PCT. .368	2, 2005 FTM 157 HGT 6'5"	FTA 200	PCT. .785 WGT 215	203 D0 12-5	AST 367	99	T0 102	BS 14 FROM DUKE	PTS 706	9.5 AVG
Departed: YEAR 2004-05 GERALD H Acquired: YEAR	Traded to GP 74 ENDERSO Drafted b GP	Sacra GS 27 N y Char GS	mento f Min. 1887 lotte wit Min.	or a fut FGM 257 th the 1. FGM	14, 2004 ure second FGA 573 NO. 15 2th over	PCT449 rall pick	nd draft 3FGM 57 POS GUAR t in the 2 3FGM	pick on 3FGA 173 RD 2009 NB 3FGA	PCT368 A Draft PCT211 .194	2, 2005 FTM 157 HGT 6'5"	FTA 200	PCT785 WGT 215 PCT.	203 D00 12-5	AST 367 DB 3-87 AST	99 ST	T0 102	BS 14 FROM DUKE	PTS 706	9.5 AVG
Departed: YEAR 2004-05 GERALD H Acquired: YEAR 2009-10	Traded to GP 74 ENDERSO Drafted b GP 43	Sacra GS 27 N y Char GS 0	mento f Min. 1887 lotte wit Min. 355	or a fut FGM 257 th the 1: FGM 37	14, 2004 ure secce FGA 573 NO. 15 2th over FGA 104	PCT449 rall pick PCT356	POS GUAR 3 TGM 4	pick on 3FGA 173 RD 2009 NB 3FGA 19	PCT368 A Draft PCT211	2, 2005 FTM 157 HGT 6'5" FTM 35	FTA 200	PCT785 WGT 215 PCT745	203 D0 12-5 REB 55	AST 367 DB 3-87 AST 13	99 ST 10	T0 102 T0 14	BS 14 FROM DUKE BS 9	PTS 706 PTS 113	9.5 AVG 2.6 9.6
Departed: YEAR 2004-05 GERALD H Acquired: YEAR 2009-10 2010-11	Traded to GP 74 ENDERSO Drafted b GP 43 68 111	Sacra GS 27 N y Char GS 0 30 30	mento f	or a fut FGM 257 th the 1 FGM 37 259 296	14, 2004 ure seco FGA 573 NO. 15 2th over FGA 104 570	PCT. .449 all pick PCT. .356 .454	57 POS GUAR a in the 2 3FGM 4 7	pick on 3FGA 173 RD 2009 NB 3FGA 19 36 55	PCT368 A Draft PCT211 .194	2, 2005 FTM 157 HGT 6'5" FTM 35 128	FTA 200 FTA 47 163 210	PCT785 WGT 215 PCT745 .785	203 D0 12-5 REB 55 207	AST 367 OB 9-87 AST 13 101 114	99 ST 10 50	T0 102 T0 14 64	BS 14 FROM DUKE BS 9 32	PTS 706 PTS 113 653 766	9.8 AVG 2.6 9.6
Departed: YEAR 2004-05 GERALD H Acquired: YEAR 2009-10 2010-11 Totals	Traded to GP 74 ENDERSO Drafted b GP 43 68 111 ERRMANN	Sacra 6S 27 N V Char 6S 0 30 30 30	mento f Min. 1887 lotte wit Min. 355 1661 2016	or a fut FGM 257 th the 1 FGM 37 259 296	14, 2004 ure secc FGA 573 NO. 15 2th over FGA 104 570 674 NO. 5	PCT. .449 all pick PCT. .356 .454	57 POS GUAR s in the 2 3FGM 4 7	pick on 3FGA 173 80 2009 NB 3FGA 19 36 55	PCT368 A Draft PCT211 .194	2, 2005 FTM 157 HGT 6'5" FTM 35 128 163	FTA 200 FTA 47 163 210	PCT785 WGT 215 PCT745 .785	REB 203 D0 12-5 REB 55 207 262	AST 367 DB 3-87 AST 13 101 114	99 ST 10 50	T0 102 T0 14 64 78	BS 14 FROM DUKE BS 9 32 41	PTS 706 PTS 113 653 766	9.8 AVG 2.6 9.6
Departed: YEAR 2004-05 GERALD H Acquired: YEAR 2009-10 2010-11 Totals WALTER H Acquired:	Traded to GP 74 ENDERSO Drafted b GP 43 68 111 ERRMANN	Sacra GS 27 N y Char GS 30 30 I	mento f Min. 1887	or a fut FGM 257 th the 1 FGM 37 259 296	14, 2004 ure seconds 573 NO. 15 2th over FGA 104 570 674 NO. 5	nd roun PCT. .449	POS GUAR 3 in the 2 3 FGM 4 7 11	pick on 3FGA 173 2009 NB 3FGA 19 36 55	A Draft PCT211 .194 .200	2, 2005 FTM 157 HGT 6'5" FTM 35 128 163 HGT 6'9"	FTA 200 FTA 47 163 210	PCT785 WGT 215 PCT745 .785 .776	REB 203 D0 12-5 REB 55 207 262	AST 367 DB 3-87 AST 13 101 114	99 ST 10 50	T0 102 T0 14 64 78	## BS 14 FROM DUKE ## BS 9 32 41 FROM	PTS 706 PTS 113 653 766	9.8 AVG 2.6 9.6
Departed: YEAR 2004-05 GERALD H Acquired: YEAR 2009-10 2010-11 Totals WALTER H Acquired: Departed:	Traded to GP 74 ENDERSO Drafted b GP 43 68 111 ERRMANN	Sacra GS 27 N y Char GS 30 30 I	mento f Min. 1887	or a fut FGM 257 th the 1 FGM 37 259 296	14, 2004 ure seconds 573 NO. 15 2th over FGA 104 570 674 NO. 5	nd roun PCT. .449	57 POS GUAR 4 7 11 POSS FORWA	pick on 3FGA 173 2009 NB 3FGA 19 36 55	A Draft PCT211 .194 .200	2, 2005 FTM 157 HGT 6'5" FTM 35 128 163 HGT 6'9"	FTA 200 FTA 47 163 210	PCT785 WGT 215 PCT745 .785 .776	REB 203 D0 12-5 REB 55 207 262	AST 367 DB 3-87 AST 13 101 114	99 ST 10 50	T0 102 T0 14 64 78	## BS 14 FROM DUKE ## BS 9 32 41 FROM	PTS 706 PTS 113 653 766	9.5 AVG 2.6 9.6
Departed: YEAR 2004-05 GERALD H Acquired: YEAR 2009-10 2010-11 Totals	Traded to GP 74 ENDERSO Drafted b GP 43 68 111 ERRMANN Signed as Traded to	Sacra GS 27 N	mento f Min. 1887 lotte wit Min. 355 1661 2016	or a fut FGM 257 th the 1 FGM 37 259 296 on July 1	144, 2004 ure secce FGA 573 NO. 15 2th over FGA 104 570 674 NO. 5	PCT449 **all pick PCT356 .454 .439	57 POS GUAR 4 7 11 POSS FORWA	pick on 3FGA 173 2009 NB 3FGA 19 36 55	PCT368 A Draft PCT211 .194 .200	22, 2005 FTM 157 HGT 6'5" FTM 35 128 163 HGT 6'9"	FTA 200 FTA 47 163 210	PCT785 WGT 215 PCT745 .776 .776	REB 203 DC 12-5 REB 55 207 262 DC 6-26	AST 367 DB 3-87 AST 13 101 114 DB 6-79	99 ST 10 50 60	T0 102 T0 14 64 78	BS 14 FROM DUKE BS 9 32 41 FROM RGENT	PTS 706 PTS 113 653 766	9.5. AVG
Departed: YEAR 2004-05 GERALD H Acquired: YEAR 2009-10 2010-11 Totals WALTER H Acquired: Departed: YEAR	Traded to GP 74 ENDERSO Drafted b GP 43 68 111 ERRMANN Signed as Traded to GP	Sacra GS 27 N y Char GS 0 30 30 I s a free CS	dotte wit Min. 1887 dotte wit Min. 355 1661 2016	257 th the 1 FGM 37 259 296 on July 3 FGM	144, 2004 FGA 573 NO. 15 22th overe FGA 570 674 NO. 5 19, 2006 FGA	PCT	POSS GUARR 4 7 111 POSS FORWAM Mohamm	pick on 173 173 173 173 173 173 173 173 173 173	PCT368 A Draft PCT211 .194 .200	22, 2008 FTM 157 HGT 6'5" FTM 35 128 163 HGT 6'9"	FTA 47 163 210	PCT785 WGT 215 PCT745 .785 .776 PCT745 .776	REB 203 DC 12-5 REB 55 207 262 DC 6-26	AST 367 OB 3-87 AST 13 101 114 OB 5-79	99 ST 10 50 60	T0 102 T0 14 64 78	BS 14 FROM DUKE BS 9 32 41 FROM RGENT	PTS 706 PTS 113 653 766	AVG. 9.5. AVG. 2.6. 9.6. 6.9. AVG. 9.2. 4.0.

RYAN HOL	LINS				NO. 1/15		POS CENT			HGT 7'0"		WGT 230	D0 10-10				FRON		
Acquired:	Drafted h	v Char	Intte wi			rall nic			RA Draft	7 0		200	10-10	, 04			UULF		
Departed:		*								2009									
YEAR	GP GP	GS	Min.	FGM	FGA	_	3FGM	3FGA	PCT.	FTM	FTA	PCT.	REB	AST	ST	TO	BS	PTS	AV
2006-07	27	0	185	20	36	.556	0	0		24	40	.600	31	1	4	16	7	64	2
2006-07	60	1	532	46	94	.489	0	0		55	82	.671	107		10	25	30	147	2
				19										14					
2008-09	18	1	184		35	.543	0	0		26	39	.667	36	4	3	10	17	64	3
Totals	105	2	901	85	165	.515	0	0		105	161	.652	174	19	17	51	54	275	2
EDDIE HOL	USE				NO. 5		POS GUAF			HGT 6'1"		WGT 175	D0 5-14			ARI	FRON ZONA S		
Acquired: Departed:					Ely on J	uly 14,	2004, fo	r 2005 8	& 2006	second r	ound d	raft picl	(S						
YEAR	GP GP	GS	Min.	FGM	FGA	DCT	3FGM	3FGA	PCT.	FTM	FTA	PCT.	REB	AST	ST	TO	BS	PTS	AV
2004-05	13	5	300	61	135	.452	12	29	.414	10	13	.769	19	24	24	13	3	144	11
JUWAN HO	WARD				NO.		POS			HGT		WGT	DO				FROM		
					5		FORW	IRD		6'9"		250	2-7-	-73		- 1	AICHIG	AN	
Acquired:	-		-				000 00												
Departed:				,	-				DOT			DOT						DTO	
YEAR	GP	GS	Min.	FGM	FGA	PCT.		3FGA	PCT.	FTM	FTA	PCT.	REB	AST	ST	TO	BS	PTS	AV
2008-09	39	2	450	74	145	.510	0	0		23	34	.676	72	24	6	26	5	171	4
LARRY HU	GHES				NO.		POS	:		HGT		WGT	DO	R			FROM	1	
D III 11 110	41120				0		GUAF			6'5"		185	1-23				ST. LOU		
Acquired: Departed:	-		-				000_10	nnacaa											
YEAR	GP	GS	Min.	FGM	FGA	PCT.		3FGA	PCT.	FTM	FTA	PCT.	REB	AST	ST	TO	BS	PTS	AV
																	4		
2009-10	14	2	295	35	107	.327	15	42	.357	29	34	.853	32	28	12	19	4	114	8
STEPHEN .	IACKSON				NO.		POS	3		HGT		WGT	DO	В			FROM	ı	
					1	GL	IARD/F0			6'8"		215	4-5-			OAK HIL			(A)
Acquired:	From Gold	den Sta	te with	Acie La	w on No	vembe	r 16, 200	09, for R	aja Bell	and Vla	ndimir F	Radman	ovic.						
Departed: acquired (Traded to Corev Mas	Milwa gette f	ukee wi rom Mi	ith Shau Iwaukee	n Living	gston a e draft	nd the d	raft righ Bisma	nts to To ck Bivon	bias Ha	rris as ¡ 1 Sacra	part of a	three-t	eam tra 23. 2011	de in w	hich the	Bobca	ts	
YEAR	GP	GS	Min.	FGM	FGA	PCT.		3FGA	PCT.	FTM	FTA	PCT.	REB	AST	ST	TO	BS	PTS	AV
2009-10	72	72	2829	544	1285	.423	118	353	.334	312	397	.786	366	258	118	233	37	1518	21
2010-11	67	67	2405	435	1059	.411	121	359	.337	249	305	.816	304	241	80	209	28	1240	18
Totals	139	139	5234	979	2344	.417	239	712	.336	462	702	.658	670	499	198	442	65	2758	19
DONTELL	IEEEE DOO				NO		DOC			HOT		WOT		D.			FDON		
DONTELL J	IEFFERSU	IN			NO. 2		POS GUAF			HGT 6'5"		WGT 195	D0 12-1			A	FRON RKANS		
Acquired:																			
Departed:									B.C.			B						p=-	
YEAR	GP	GS	Min.	FGM	FGA		3FGM	3FGA	PCT.	FTM	FTA	PCT.	REB	AST	ST	TO	BS	PTS	AV
2008-09	6	0	84	11	22	.500	1	2	.500	6	9	.667	12	9	4	6	1	29	4
LINTON JO	HNSON III	ı			NO.		POS	3		HGT		WGT	DO	В			FROM	l	
					43		FORW			6'8"		205	6-13	-			TULAN		
Acquired: Departed:					ber 28,	2008													
YEAR	GP GP	GS	Min.	FGM	FGA	PCT.	3FGM	3FGA	PCT.	FTM	FTA	PCT.	REB	AST	ST	TO	BS	PTS	AV
2008-09	2	0	13	0	0	1 01.	0	0	1 01.	0	0	1 01.	0	0	0	0	0	0	0
UU0-UJ		U	13	U	U		U	U		U	U		U	U	U	U	U	U	

NBA

	NES				NO.		POS			HGT		WGT	D0	В			FROM		
					27		FORWA	RD		6'10		251	6-9-	83		ST	. JOSEF	'H'S	
Acquired: S	-		-		nber 24	, 2008													
Departed: \ YEAR	waived o	n Decei	Min.	FGM	FGA	PCT.	3FGM	3FGA	PCT.	FTM	FTA	PCT.	REB	AST	ST	TO	BS	DTC	AVE
2008-09	6	0	52	7 d W	7 7	.571	0	0	rui.	4	6	.667	12	A31	0	4	1	PTS 12	2.
2000-03	U	U	JZ	4	,	.371	U	U		4	U	.007	12	U	U	4	1	12	۷.
JUMAINE JO	ONES				NO. 33		POS FORWA			HGT 6'8"		WGT 242	D0 2-10				FROM GEORG		
Acquired: F									ft pick										
Departed: I YEAR	GP		Min.	FGM	FGA	PCT.	3FGM	3FGA	PCT.	FTM	FTA	PCT.	REB	AST	ST	TO	BS	PTS	AVG
2005-06	76	42	2089	298	736	.405	115	335	.343	88	121	.727	376	63	68	74	22	799	10.
2003-06	/0	42	2069	296	/30	.405	110	333	.343	00	121	.121	3/0	03	00	74	22	799	10.
JASON KAP	ONO				NO. 24		POS FORWA			HGT 6'8"		WGT 213	D0 2-4-				FROM		
Acquired: (hosen ir	Charl	ntte Fyn			n on lu											002		
Departed: I																			
YEAR	GP	GS	Min.	FGM	FGA	PCT.		3FGA	PCT.	FTM	FTA	PCT.	REB	AST	ST	TO	BS	PTS	AVG
2004-05	81	14	1491	269	671	.401	80	194	.412	70	85	.824	164	61	40	46	6	688	8.
BREVIN KN	IGHT				NO.		POS	:		HGT		WGT	DO	R			FROM		
DICEVILLIA	idili				22		GUAR			5'10"		170	11-8			S	TANFO		
Acquired: S	Signed as	a free	agent o	on Augu	st 31, 2	004													
Departed: \			.,																
YEAR	GP	GS	Min.	FGM	FGA		3FGM	3FGA	PCT.	FTM	FTA	PCT.	REB	AST	ST	TO	BS	PTS	AVG
2004-05	66	61	1944	248	587	.422	3	20	.150	167	196	.852	170	591	131	147	5	666	10.
2005-06	69	67	2351	308	772	.399	3	13	.231	252	314	.803	223	610	157	164	4	871	12.6
2006-07 Totals	45 180	25 153	1273 5568	152 708	363 1722	.419 . 411	1	18 51	.056	103 522	128 638	.805	115 508	296 1497	67 355	95 406	3 12	408 1945	9.1
iutais	100	133	3300	700	1122	.411	,	JI	.131	322	030	.010	300	1437	333	400	12	1343	10.0
ACIE LAW					NO.		POS			HGT		WGT	DO	В			FROM		
					2		GUAR	:D		6'3"		202	1-25	-85		TI	EXAS A	&M	
Acquired: F																			
Departed: 1																			
YEAR	GP	GS	Min.	FGM	FGA		3FGM	3FGA	PCT.	FTM	FTA	PCT.	REB	AST	ST	TO	BS	PTS	AVG
	9	0	33	5	16	.313	0	1	.000	6	7	.857	1	3	1	3	1	16	1.8
2009-10 SHAUN LIV	INGSTON			ı	NO.		POS			HGT		WGT	DO				FROM		
2009-10 Shaun Livi					2		POS GUAR			HGT 6'7"		WGT 190	D0 9-11			PEORIA			L)
2009-10 SHAUN LIVI Acquired: S Departed: 1	Signed as Traded to	Milwa	ukee wi	on July 2 th Steph	2 0, 2010 ien Jack	son an	GUAR d the dr	D aft right		6'7" pias Harr	is as p	190 art of a	9-11 three-te	-85 am trad			CENTR	AL HS (L)
2009-10 SHAUN LIVI Acquired: S Departed: T acquired C	Signed as Traded to orey Mag	Milwa gette f	ukee wi rom Mil	on July 2 th Steph waukee	2 0, 2010 en Jack and the	son an draft	d the dr	aft right Bismad	ck Biyon	6'7" pias Harr nbo from	is as p Sacra	190 art of a mento o	9-11 three-te n June 2	-85 am trad 3, 2011	le in wh	ich the I	CENTR Bobcat	AL HS (-
2009-10 SHAUN LIVI Acquired: S Departed: T acquired C YEAR	Signed as Traded to orey Mag GP	Milwa gette f GS	ukee wi rom Mil Min.	on July 2 th Steph waukee FGM	2 0, 2010 en Jack and the FGA	son an draft PCT .	d the dr rights to	aft right Bismad	k Biyon PCT.	6'7" pias Harr nbo from FTM	is as p Sacrai FTA	art of a mento o	9-11 three-te n June 2 REB	-85 eam trad 3, 2011 AST	le in wh	ich the I	CENTR Bobcat	AL HS (AVG
2009-10 SHAUN LIVI Acquired: S Departed: T acquired C YEAR	Signed as Traded to orey Mag	Milwa gette f	ukee wi rom Mil	on July 2 th Steph waukee	2 0, 2010 en Jack and the	son an draft	d the dr	aft right Bismad	ck Biyon	6'7" pias Harr nbo from	is as p Sacra	190 art of a mento o	9-11 three-te n June 2	-85 am trad 3, 2011	le in wh	ich the I	CENTR Bobcat	AL HS (AVG
2009-10 SHAUN LIVI Acquired: S Departed: ' acquired C YEAR 2010-11	Signed as Traded to Forey Mag GP 73	Milwa gette f GS	ukee wi rom Mil Min.	on July 2 th Steph waukee FGM 185	2 0, 2010 een Jack and the FGA 397	son an draft PCT .	d the dr rights to 3FGM 1	aft right Bismad 3FGA	k Biyon PCT.	6'7" pias Harribo from FTM 108	is as p Sacrai FTA 125	art of a mento o PCT864	9-11 three-ten June 2 REB 149	-85 eam trad 3, 2011 AST 164	le in wh	ich the I TO 88	Bobcat BS 29	AL HS (1 s PTS 479	AVG
2009-10 SHAUN LIVI Acquired: S Departed: acquired C YEAR 2010-11 CARTIER M	Signed as Traded to Forey Mag GP 73	Milwa gette f GS 0	ukee wi rom Mil Min. 1261	on July 2 th Steph waukee FGM 185	2 0, 2010 en Jack and the FGA 397	e draft PCT. .466	d the dr rights to 3FGM	aft right Bismad 3FGA	k Biyon PCT.	6'7" pias Harr nbo from FTM 108	is as p Sacrai FTA 125	art of a mento o PCT.	9-11 three-te n June 2 REB 149	-85 eam trad 3, 2011 AST 164	le in wh	ich the I TO 88	Bobcat BS 29	AL HS (1 s PTS 479	AVG
2009-10 SHAUN LIVI Acquired: S Departed: acquired C YEAR 2010-11 CARTIER M Acquired: S	Signed as Traded to orey Mag GP 73 ARTIN	Milwa gette f GS 0	ukee wirom Mil Min. 1261	on July 2 th Steph waukee FGM 185	2 0, 2010 en Jack and the FGA 397	e draft PCT	d the drights to 3FGM 1	aft right Bismac 3FGA 4	k Biyon PCT.	6'7" pias Harribo from FTM 108	is as p Sacrai FTA 125	art of a mento o PCT864	9-11 three-ten June 2 REB 149	-85 eam trad 3, 2011 AST 164	le in wh	ich the I TO 88	Bobcat BS 29	AL HS (1 s PTS 479	AVG
2009-10 SHAUN LIVI Acquired: S Departed: 1	Signed as Traded to orey Mag GP 73 ARTIN	Milwa gette f GS 0	ukee wirom Mil Min. 1261	on July 2 th Steph waukee FGM 185	2 0, 2010 en Jack and the FGA 397	e draft PCT	d the drights to 3FGM 1	aft right Bismac 3FGA 4	k Biyon PCT.	6'7" pias Harribo from FTM 108	is as p Sacrai FTA 125	art of a mento o PCT864	9-11 three-ten June 2 REB 149	-85 eam trad 3, 2011 AST 164	le in wh	ich the I TO 88	Bobcat BS 29	AL HS (1 s PTS 479	-

SEAN MAY					NO. 42		POS FORWA			HGT 6'9"		WGT 266	D0 4-4-	_		NOD	FROM TH CAR		
Acquired: D	Drafted h	v Char	Intte wit	h the 1		rall nick			RA Draft	0.9		200	4-4-	04		NUK	ITI CAN	ULINA	
Departed: E		,																	
YEAR	GP	GS	Min.	FGM	FGA	PCT.	3FGM	3FGA	PCT.	FTM	FTA	PCT.	REB	AST	ST	TO	BS	PTS	AVE
2005-06	23	1	398	70	171	.409	0	5	.000	49	64	.766	109	22	17	33	12	189	8
2006-07	35	8	838	164	328	.500	2	3	.667	86	112	.768	233	66	19	56	24	416	11
2007-08									g microf										
2008-09	24	12	301	39	98	.398	1	1		14	20	.700	69	10	5	26	4	93	3
Totals	82	21	1537	273	597	.457	3	9	.333	149	196	.760	411	98	41	115	40	698	8
DOMINIC M	ICGUIRE				NO. 5		POS FORWA			HGT 6'9"		WGT 235	D0 10-20			FR	FROM ESNO S		
Acquired: S																			
Departed: E				,								DOT						D.T.O.	
YEAR	GP	GS	Min.	FGM	FGA		3FGM	3FGA	PCT.	FTM	FTA	PCT.	REB	AST	ST	TO	BS	PTS	AV
2010-11	52	8	760	72	182	.396	0	2	.000	30	39	.769	199	43	10	25	33	174	3
JEFF MCINN	VIS				NO.		POS			HGT		WGT	DO	В			FROM		
					0		GUAR	D		6'4"		190	10-22	2-74		NOR	TH CAR	OLINA	
Acquired: F Departed: \					2007, fo	r Berna	ırd Robii	nson											
YEAR	GP	GS	Min.	FGM	FGA	PCT.	3FGM	3FGA	PCT.	FTM	FTA	PCT.	REB	AST	ST	TO	BS	PTS	AV
2006-07	38	3	702	71	181	.392	1	8	.125	22	32	.688	62	124	14	42	0	165	4
2007-08	54	26	1410	108	249	.434	3	19	.158	23	30	.767	96	220	23	76	3	242	4
	92	27																	
iutais	32	21	2112	179	430	.416	4	27	.148	45	62	.726	158	344	37	118	3	407	4
Totals NAZR MOH		21	2112		430 NO.	.416	POS		.148	HGT		WGT	DO	В	37	118	FROM		4.
		21	2112			.416			.148					В	37			<u> </u>	4.
NAZR MOHA	AMMED From Detr	oit on	Decemb	er 14, 2	NO. 6	r Primo	POS CENTE z Brezec	ER and Wa	alter Her	HGT 6'10" rmann		WGT 250	D0 9-5-	В	37		FROM	<u> </u>	4
NAZR MOHA Acquired: F Departed: 1	AMMED From Detr Traded to	oit on Oklah	Decemb oma Cit	er 14, 2 y in exc	NO. 6 007, for	r Primo	POS CENTE z Brezec is Peters	ER and Wa	alter Her DJ Whit	HGT 6'10" rmann e on Feb	ruary 2	WGT 250 4, 2011	D0 9-5-	B 77		ŀ	FROM	I KY	
NAZR MOHA Acquired: F Departed: 1 YEAR	AMMED From Detr Traded to GP	oit on Oklah GS	Decemb oma Cit Min .	er 14, 2 y in exc FGM	NO. 6 007, for hange f	r Primo or Morri PCT.	POS CENTE z Brezec is Peters 3FGM	ER and Wa on and 3FGA	alter Her DJ Whit PCT .	HGT 6'10" rmann e on Feb FTM	ruary 2	WGT 250 4, 2011 PCT .	D0 9-5-	B 777	ST	TO	FROM (ENTUC	KY PTS	AV
NAZR MOHA Acquired: F Departed: 1 YEAR 2007-08	AMMED From Detr Traded to GP 61	oit on Oklah GS 29	Decemb oma Cit Min. 1422	er 14, 2 y in exc FGM 244	NO. 6 2007, for hange f FGA 469	r Primo	POS CENTE Z Brezec is Peters 3FGM 0	ER and Wa son and 3FGA 0	alter Her DJ Whit PCT.	HGT 6'10" rmann e on Feb FTM 82	ruary 2 FTA 133	WGT 250 4, 2011 PCT617	D0 9-5- REB 421	B 777 AST 66	ST 38	TO 90	FROM KENTUC BS 52	PTS 570	AV 9
NAZR MOHA Acquired: F Departed: 1 YEAR 2007-08 2008-09	AMMED From Detr Traded to GP 61 39	oit on Oklah GS 29	Decemb oma Cit Min. 1422 341	er 14, 2 y in exc FGM 244 41	NO. 6 1007, for hange f FGA 469 101	r Primo or Morri PCT. .520 .406	POS CENTE z Brezec is Peters 3FGM 0	ER and Wa on and 3FGA 0	alter Her DJ Whit PCT .	HGT 6'10" rmann e on Feb FTM 82 22	ruary 2 FTA 133 40	WGT 250 4, 2011 PCT. .617 .550	D00 9-5- REB 421 79	AST 66 8	ST 38 5	TO 90 23	FROM KENTUC BS 52 16	PTS 570 104	AV 9 2
NAZR MOHA Acquired: F Departed: T YEAR 2007-08 2008-09 2009-10	AMMED From Detr Traded to GP 61 39 58	oit on Oklah GS 29 1 29	Decemboma Cit Min. 1422 341 984	er 14, 2 y in exc FGM 244 41 189	NO. 6 2007, for hange f FGA 469 101 342	r Primo: for Morri PCT. .520 .406 .553	POS CENTE z Brezec is Peters 3FGM 0 0	and Water and Wa	alter Her DJ Whit PCT. 	HGT 6'10" rmann e on Feb FTM 82 22 81	133 40 125	WGT 250 4, 2011 PCT. .617 .550 .648	D00 9-5- REB 421 79 304	AST 66 8 28	ST 38 5 15	T0 90 23 53	FROM (ENTUC BS 52 16 43	PTS 570 104 459	AV 9 2 7
NAZR MOHA Acquired: T Departed: T YEAR 2007-08 2008-09 2009-10 2010-11	AMMED From Detr Traded to GP 61 39	oit on Oklah GS 29	Decemb oma Cit Min. 1422 341	er 14, 2 y in exc FGM 244 41	NO. 6 1007, for hange f FGA 469 101	r Primo or Morri PCT. .520 .406	POS CENTE z Brezec is Peters 3FGM 0	ER and Wa on and 3FGA 0	alter Her DJ Whit PCT.	HGT 6'10" rmann e on Feb FTM 82 22	ruary 2 FTA 133 40	WGT 250 4, 2011 PCT. .617 .550	D00 9-5- REB 421 79	AST 66 8	ST 38 5	TO 90 23	FROM KENTUC BS 52 16	PTS 570 104	9 2 7
NAZR MOH. Acquired: F Departed: T YEAR 2007-08 2008-09 2009-10 2010-11 Totals	AMMED From Detr Traded to GP 61 39 58 51 209	roit on Oklah GS 29 1 29 30	Decemb oma Cit Min. 1422 341 984 851	er 14, 2 y in exc FGM 244 41 189 159 633	NO. 6 2007, for hange f FGA 469 101 342 317 1229	r Primor or Morr PCT. .520 .406 .553 .502	POS CENTE z Brezec is Peters 3FGM 0 0 0	and Wason and 3 FGA 0 0 1 1	alter Her DJ Whit PCT. 	HGT 6'10" rmann e on Feb FTM 82 22 81 52 237	133 40 125 88 386	WGT 250 4, 2011 PCT. .617 .550 .648 .591 .614	D0 9-5- REB 421 79 304 252 1056	AST 66 8 28 17 119	ST 38 5 15 14	TO 90 23 53 51	FROM KENTUC BS 52 16 43 46 157	PTS 570 104 459 370 1503	AV 9
NAZR MOH. Acquired: F Departed: 1 YEAR 2007-08 2008-09 2009-10 2010-11 Totals ADAM MOR	From Detr Traded to GP 61 39 58 51 209	oit on Oklah GS 29 1 29 30 89	Decemboma Cit Min. 1422 341 984 851 3598	er 14, 2 y in exc FGM 244 41 189 159 633	NO. 6 0007, for hange f FGA 469 101 342 317 1229	r Primor for Morri PCT. .520 .406 .553 .502 .515	POS CENTE z Brezec is Peters 3FGM 0 0 0 0	and Wa con and 3FGA 0 0 0 1 1	PCT000	HGT 6'10" rmann e on Feb FTM 82 22 81 52	133 40 125 88 386	WGT 250 4, 2011 PCT. .617 .550 .648 .591	D00 9-5- REB 421 79 304 252	AST 66 8 28 17 119	ST 38 5 15 14	70 90 23 53 51 217	FROM (ENTUC BS 52 16 43 46	PTS 570 104 459 370 1503	9 2 7
NAZR MOH. Acquired: F Departed: T YEAR 2007-08 2008-09 2009-10 2010-11 Totals ADAM MOR	AMMED From Detr Traded to GP 61 39 58 51 209 RRISON	oit on Oklah GS 29 1 29 30 89	Decemboma Cit Min. 1422 341 984 851 3598	er 14, 2 y in exc FGM 244 41 189 159 633	NO. 6 2007, for hange f FGA 469 101 342 317 1229	r Primo: for Morri PCT. .520 .406 .553 .502 .515	POS CENTE Z Brezec is Peters 3FGM 0 0 0 0 0 0 0 0 0 0 0 0 0 0 0 0 0 0 0	and Water and Wa	PCT000 .000	HGT 6'10" rmann e on Feb FTM 82 22 81 52 237 HGT 6'8"	133 40 125 88 386	WGT 250 4, 2011 PCT617 .550 .648 .591 .614 WGT 205	D0 9-5- REB 421 79 304 252 1056	AST 66 8 28 17 119	ST 38 5 15 14	70 90 23 53 51 217	FROM SENTUCE BS 52 16 43 46 157 FROM	PTS 570 104 459 370 1503	9 2 7
NAZR MOH. Acquired: F Departed: T YEAR 2007-08 2009-10 2010-11 Totals ADAM MOR Acquired: E Departed: T	From Detr Traded to GP 61 39 58 51 209 RRISON	oit on Oklah GS 29 1 29 30 89	Decemboma Cit Min. 1422 341 984 851 3598	er 14, 2 y in exc FGM 244 41 189 159 633	NO. 6 2007, for hange f FGA 469 101 342 317 1229 NO. 35 irrd over inon Bro	r Primor for Morri PCT. .520 .406 .553 .502 .515 GU/ rall pick	POS CENTE Z Brezec is Peters 3FGM 0 0 0 0 0 0 0 0 0 0 0 0 0 0 0 0 0 0 0	and Woon and 3FGA 0 0 0 1 1 1 1 SIRWARD NOT READ TO THE READ THE READ TO THE R	PCT000 .000 BA Draft	HGT 6'10" rmann e on Feb FTM 82 22 81 52 237 HGT 6'8" on February on February on February on February of the February of Febru	rruary 2 FTA 133 40 125 88 386	WGT 250 4, 2011 PCT617 .550 .648 .591 .614 WGT 205	D0 9-5- REB 421 79 304 252 1056 D0 7-19	AST 66 8 28 17 119 B	ST 38 5 15 14 72	70 90 23 53 51 217	## FROM (ENTUC) ## BS 52 16 43 46 157 FROM GONZAGO FROM GONZAGO	PTS 570 104 459 370 1503	9 2 7 7 7 7
NAZR MOH. Acquired: F Departed: T YEAR 2007-08 2008-09 2010-11 Totals ADAM MOR Acquired: E Departed: T	From Detr Traded to GP 61 39 58 51 209 PRISON Orafted by Traded to GP	ooit on Oklah GS 29 1 29 30 89	Decemborna Cit Min. 1422 341 984 851 3598	eer 14, 2 y in exc FGM 244 41 189 159 633	NO. 6 6007, for hange f FGA 469 101 342 317 1229 NO. 35	r Primos PCT520 .406 .553 .502 .515 GU/	POS CENTE Z Brezec is Peters 3FGM 0 0 0 0 0 POS ARD / FO c in the 2 Vladimi 3FGM	and Warn and	alter Her DJ Whit PCT. .000 .000 .000	HGT 6'10" rmann e on Feb FTM 82 22 81 52 237 HGT 6'8"	rruary 2 FTA 133 40 125 88 386	WGT 250 4, 2011 PCT617 .550 .648 .591 .614 WGT 205	D00 9-5- REB 421 79 304 252 1056 D00 7-19	AST 66 8 28 17 119 B -84	ST 38 5 15 14 72	T0 90 23 53 51 217	FROM S	PTS 570 104 459 370 1503 GA	AV 9 2 7 7 7 7
NAZR MOH. Acquired: F Departed: 1 YEAR 2007-08 2008-09 2009-10 2010-11 Totals ADAM MOR Acquired: E Departed: 1 YEAR 2006-07	From Detr Traded to GP 61 39 58 51 209 RRISON	oit on Oklah GS 29 1 29 30 89	Decemboma Cit Min. 1422 341 984 851 3598	y in exc FGM 244 41 189 159 633	NO. 6 0007, foo hange f FGA 469 101 342 317 1229 NO. 35 iird over	r Primos PCT520 .406 .553 .502 .515 GU// GU// PCT376	POSS CENTER Z Brezecc S February	and Ward on and One of the Ward on the War	PCT	HGT 6'10" rmann e on Feb FTM 82 22 81 52 237 HGT 6'8" nn Febru FTM 120	rruary 2 FTA 133 40 125 88 386 386	WGT 250 4, 2011 PCT617 .550 .648 .591 .614 WGT 205	D00 9-5- REB 421 79 304 252 1056 D00 7-19	AST 66 8 28 17 119 B	ST 38 5 15 14 72	70 90 23 53 51 217	## FROM (ENTUC) ## BS 52 16 43 46 157 FROM GONZAGO FROM GONZAGO	PTS 570 104 459 370 1503	9 2 7 7 7 7
NAZR MOH, Acquired: F Departed: 1 YEAR 2007-08 2008-09 2009-10 2010-11 Totals ACquired: E Departed: 1 YEAR 2006-07 2007-08	From Detr Traded to GP 61 39 58 51 209 PRISON Orafted by Traded to GP 78	oit on Oklah	Decemb oma Cit Min. 1422 341 984 851 3598	244 41 189 159 633	NO. 6 0007, foo hange f FGA 469 101 342 317 1229 NO. 35 iird over unon Bro FGA 944	r Primo. or Morri PCT520 .406 .553 .502 .515 GU/ GU/ PCT376 eason a	POSS CENTRE IT BE REPORTED TO THE POSS C	and Woon and on a street of the street of th	PCT	HGT 6'10" rmann e on Feb FTM 82 22 81 52 237 HGT 6'8" 120 torm AC	133 40 125 88 386 386	WGT 250 44, 2011 PCT	D00 9-5- REB 421 79 304 252 1056 D00 7-19 REB 230 ee	AST 666 8 28 17 119 B -84 AST 163	ST 38 5 15 14 72 ST 28	70 90 23 53 51 217	BS 52 16 43 46 157 FROM GONZAGE BS 6	PTS 570 104 459 370 1503 FGA	AV 111
Acquired: F Departed: 1 YEAR 2007-08 2009-10 2010-11 Totals ACQUIRED: ACQUI	From DetriTraded to GP 61 39 58 51 209 Orafted by Traded to GP 78 44	oit on Oklah GS 29 1 29 30 89 V Charl L.A. Li GS 23 5	December 1422 341 984 851 3598 Min. 2326 667	r 14, 2 y in exc FGM 244 41 189 159 633	NO. 6 0007, for hange frequency freq	r Primotor Morror PCT520 .406 .553 .502 .515 GU/ rall picker gwn for PCT376 eason a .360	POSS CENTRE IT BY STREET TO THE POSS CENTRE IT BY STREET TO TH	and Warn and 3FGA 0 0 0 1 1 1 1 1 1 1 1 1 1 1 1 1 1 1 1	PCT	HGT 6'10" rmann 82 22 81 52 237 HGT 6'8" n Febru 120 torn AC 16	rruary 2 FTA 133 40 125 88 386 386 FTA 169 L in his	WGT 250 4, 2011 PCT617 .550 .648 .591 .614 WGT 205 009 PCT710 left kne762	D00 9-5- REB 421 79 304 252 1056 D00 7-19 REB 230 eee 72	AST 66 8 28 17 119 B 8-84 AST 163 38	\$\frac{\sqrt{1}}{38} & 5 & 15 & 14 & 72 & \qquad \frac{\sqrt{1}}{28} & \qquad \frac{\sqrt{2}}{28} & \qquad \qqquad \qqqqqqqqqqqqqqqqqqqqqqqqqqqqqqqqqqqq	70 90 23 53 51 217 70 130	BS 52 16 43 46 157 FROM GONZAGE BS 6 4	PTS 570 104 459 370 1503 GA PTS 917	AV 9 2 7 7 7 7 7 11 4
Acquired: F Departed: 1 YEAR 2007-08 2009-10 2010-11 Totals ACQUIRED: ACQUI	From Detr Traded to GP 61 39 58 51 209 PRISON Orafted by Traded to GP 78	oit on Oklah	Decemb oma Cit Min. 1422 341 984 851 3598	244 41 189 159 633	NO. 6 0007, foo hange f FGA 469 101 342 317 1229 NO. 35 iird over unon Bro FGA 944	r Primo. or Morri PCT520 .406 .553 .502 .515 GU/ GU/ PCT376 eason a	POSS CENTRE IT BE REPORTED TO THE POSS C	and Woon and on a street of the street of th	PCT	HGT 6'10" rmann e on Feb FTM 82 22 81 52 237 HGT 6'8" 120 torm AC	133 40 125 88 386 386	WGT 250 44, 2011 PCT	D00 9-5- REB 421 79 304 252 1056 D00 7-19 REB 230 ee	AST 666 8 28 17 119 B -84 AST 163	ST 38 5 15 14 72 ST 28	70 90 23 53 51 217	BS 52 16 43 46 157 FROM GONZAGE BS 6	PTS 570 104 459 370 1503 FGA	AVV 9 2 2 7 7 7 7 7 11 4
NAZR MOHA Acquired: F Departed: T YEAR 2007-08 2008-09 2009-10 2010-11	AMMED From Detr Traded to	oit on Oklah GS 29 1 29 30 89 Vy Charit.A. Li GS 23 5 28	December 1422 341 984 851 3598 Min. 2326 667	rer 14, 2 y in exc FGM 244 41 189 159 633	NO. 6 (007, for hange f FGA 469 101 342 317 1229 NO. 35 iird over monon Bro FGA 944 1155 NO.	r Primotor Morror PCT520 .406 .553 .502 .515 GU/ rall picker gwn for PCT376 eason a .360	POSS CENTER POSS CENTER POSS CENTER POSS POSS POSS POSS POSS POSS POSS POS	and Warn and	PCT	HGT 6'10" rmann e on Feb 52 237 HGT 6'8" 120 116 1136 HGT	133 40 125 88 386 386 41 169 L in his 21 190	WGT 250 PCT617 .550 .648 .591 .614 WGT 205 009 PCT710 left knn762 .716	DO 9-5- REB 421 79 304 252 1056 DO 7-19 REB 230 20 DO D	AST 666 8 28 17 119 B 8-84 AST 163 38 201 B	\$\frac{\sqrt{1}}{38} & 5 & 15 & 14 & 72 & \qquad \frac{\sqrt{1}}{28} & \qquad \frac{\sqrt{2}}{28} & \qquad \qqquad \qqqqqqqqqqqqqqqqqqqqqqqqqqqqqqqqqqqq	70 90 23 53 51 217 70 130	FROM S	PTS 570 104 459 370 1503 FGA PTS 917 199 1116	AV 9 2 7 7 7 7 11
Acquired: F Departed: 1 YEAR 2007-08 2008-09 2010-11 Totals Acquired: C Departed: D Departed: T YEAR 2006-07 2007-08 2008-09 Totals RONALD "F	AMMED From Detr Traded to From Detr Traded to	oit on Oklah	Decemborna Cit Min. 1422 341 984 851 3598 Min. 2326 667 2993	ref 14, 2 y in exc FGM 244 41 189 633 633 633 633 633 633 633 633 633 63	NO. 6 1007, for hange f FGA 469 101 342 317 1229 NO. 35 irird over inon Brr FGA 9s4d s 11155 NO. 22	r Primo. or Morri PCT520 .406 .553 .502 .515 GU/ rall picl swn for PCT376 eason a .360 .373	POSS CENTER Z Brezecc S Peters S FGM 0 0 0 0 POSS CENTER 0 0 0 TOTAL S FGM 87 118 POSS GUARR	and Warn and	PCT	HGT 6'10" rmann e on Feb FTM 82 22 81 52 237 HGT 6'8" 120 torn AC 16 136	133 40 125 88 386 386 41 169 L in his 21 190	WGT 250 4, 2011 PCT617 .550 .648 .591 .614 WGT 205 PCT710 left kne .762 .716	DOO 9-5- REB 421 79 304 252 1056 DOO 7-19 REB 230 ee 72 302	AST 666 8 28 17 119 B 8-84 AST 163 38 201 B	\$\frac{\sqrt{1}}{38} & 5 & 15 & 14 & 72 & \qquad \frac{\sqrt{1}}{28} & \qquad \frac{\sqrt{2}}{28} & \qquad \qqquad \qqqqqqqqqqqqqqqqqqqqqqqqqqqqqqqqqqqq	70 90 23 53 51 217 70 130	FROM	PTS 570 104 459 370 1503 FGA PTS 917 199 1116	AVV 9 2 2 7 7 7 7 7 11 4
NAZR MOH. Acquired: F Departed: 1 YEAR 2007-08 2008-09 2010-11 Totals ADAM MOR Acquired: E Departed: 1 YEAR 2006-07 2007-08 2008-09 Totals RONALD "F Acquired: S	AMMED detrom Det	roit on Oklah GS 29 1 29 30 89 L.A. La GS 23 5 28 a freez	Decemborna Cit Min. 1422 341 984 851 3598 000 000 000 000 000 000 000 000 000 0	rer 14, 2 y in exc FGM 244 41 189 159 633 633 635 N 76 431	NO. 6 0007, for hange f FGA 469 101 342 317 1229 NO. 35 iird over innon Bro FGA 944 11155	r Primo or Morri PCI. .520 .406 .553 .502 .515 GU/ rall pick wwn for PCI. .376 eason a .360 .373	POSS CENTER Z Brezecc S Peters ris Ris Peters ris Ris Peters ris Ris Peters ris R	and Woon and 3FGA 0 0 0 1 1 1 1 1 1 1 1 1 1 1 1 1 1 1 1	PCI. 337 repair a337	HGT 6'10" rmann e on Febru 52 237 HGT 120 torn AC 16 136 HGT 6'3"	133 40 125 88 386 386 40 125 125 125 188 199 199 199 199 199	WGT 250 4, 2011 PCT617 .550 .648 .591 .614 WGT 205 009 PCT710 left kmg .762 .716 WGT 200	D00 9-5- REB 421 79 304 252 1056 D00 7-19 REB 230 290 72 302	AST 66 8 28 17 119 B 8-84 AST 163 38 201 B 8-79	\$\frac{\sqrt{1}}{38} & 5 & 15 & 14 & 72 & \qquad \frac{\sqrt{1}}{28} & \qquad \frac{\sqrt{2}}{28} & \qquad \qqquad \qqqqqqqqqqqqqqqqqqqqqqqqqqqqqqqqqqqq	70 90 23 53 51 217 70 130	FROM S	PTS 570 104 459 370 1503 FGA PTS 917 199 1116	AVV 9 2 2 7 7 7 7 7 11 4
NAZR MOH. Acquired: F Departed: 1 YEAR 2007-08 2009-10 2010-11 Totals ADAM MOR Acquired: E Departed: 1 YEAR 2006-07 2007-08 2008-09 Totals	AMMED detrom Det	roit on Oklah GS 29 1 29 30 89 L.A. La GS 23 5 28 a freez	Decemborna Cit Min. 1422 341 984 851 3598 000 000 000 000 000 000 000 000 000 0	rer 14, 2 y in exc FGM 244 41 189 159 633 633 635 N 76 431	NO. 6 0007, for hange f FGA 469 101 342 317 1229 NO. 35 iird over innon Bro FGA 944 11155	r Primo or Morri PCI. .520 .406 .553 .502 .515 GU/ rall pick wwn for PCI. .376 eason a .360 .373	POSS CENTER Z Brezecc S Peters ris Ris Peters ris Ris Peters ris Ris Peters ris R	and Woon and 3FGA 0 0 0 1 1 1 1 1 1 1 1 1 1 1 1 1 1 1 1	PCI. 337 repair a337	HGT 6'10" rmann e on Febru 52 237 HGT 120 torn AC 16 136 HGT 6'3"	133 40 125 88 386 386 40 125 125 125 188 199 199 199 199 199	WGT 250 4, 2011 PCT617 .550 .648 .591 .614 WGT 205 009 PCT710 left kmg .762 .716 WGT 200	D00 9-5- REB 421 79 304 252 1056 D00 7-19 REB 230 290 72 302	AST 66 8 28 17 119 B 8-84 AST 163 38 201 B 8-79	\$\frac{\sqrt{1}}{38} & 5 & 15 & 14 & 72 & \qquad \frac{\sqrt{1}}{28} & \qquad \frac{\sqrt{2}}{28} & \qquad \qqquad \qqqqqqqqqqqqqqqqqqqqqqqqqqqqqqqqqqqq	70 90 23 53 51 217 70 130	FROM S	PTS 570 104 459 370 1503 FGA PTS 917 199 1116	AVV 9 2 2 7 7 7 7 7 11 4

Totals

96 3640

745 1688

.441 270 658 .410 290 386 .751 499 294 130 190

EDUARDO I	NAJERA				NO. 21		POS FORWA			HGT 6'8"		WGT 235	D0 7-11			(FRON OKLAHO		
Acquired: F	From Dal	lac wit	h Frick	Namnia		att Carr			010 in a		a for Ali				handlar		JILAIIC	IVICA	
YEAR	GP	GS WIL	Min.	FGM	FGA		3FGM	3FGA	PCT.	FTM	FTA	PCT.	REB	AST	ST	TO	BS	PTS	AVE
2010-11	31	0	372	26	72	.361	11	34	.324	6	11	.545	44	20	11	13	6	69	2.
																	-		-
EMEKA OK	AFOR				NO. 50	FOR	POS WARD /		}	HGT 6'10"		WGT 255	D0 9-28			CC	FRON ONNECT		
Acquired: [NBA Dra	aft									
Departed: '	Traded to	New (Orleans	for Tysoı	n Chano	ller on J	luly 28,	2009											
YEAR	GP	GS	Min.	FGM	FGA	PCT.	3FGM	3FGA	PCT.	FTM	FTA	PCT.	REB	AST	ST	TO	BS	PTS	AVI
2004-05	73	73	2600	448	1003	.447	0	1	.000	209	343	.609	795	64	62	125	125	1105	15.
2005-06	26	25	874	131	316	.415	0	0		82	125	.656	261	31	22	53	50	344	13.
2006-07	67	65	2329	394	740	.532	0	0		175	295	.593	757	80	57	111	172	963	14.
2007-08	82	82	2718	460	860	.535	0	0		213	374	.570	876	70	62	164	138	1133	13.
2008-09	82	81	2691	433	772	.561	0	0		219	369	.593	827	53	48	144	136	1085	13.
Totals	330	326	11212	1866	3691	.506	0	1	.000	898	1506	.596	3516	298	251	597	621	4630	14.
JOEL PRZY	RILLA				NO.		POS			HGT		WGT	DO	IR			FROM	1	
JOELTINET	DILLA				10		CENT			7'1"		245	10-10			N	AINNES		
Acquired: f in exchang Departed: l	e for Ger Became	ald Wa an unr	illace estricte	d free ag	gent aft						ks and				Februa		011		
YEAR	GP	GS	Min.	FGM	FGA	PCT.	3FGM	3FGA	PCT.	FTM	FTA	PCT.	REB	AST	ST	TO	BS	PTS	AV
2010-11	5	0	74	4	10	.400	0	0		1	4	.250	24	0	0	7	1	9	1.
VLADIMIR I	RADMAN	OVIC			NO.		POS	3		HGT		WGT	DO)B			FROM	1	
A	I A	Labor	F.b		10	01	FORWA		A .l !	6'10"		235	10-10	0-80			SERB	A	
Acquired: F Departed: '												on Nov	ember 1	6, 2009					
YEAR	GP	GS	Min.	FGM	FGA	PCT.	3FGM	3FGA	PCT.	FTM	FTA	PCT.	REB	AST	ST	TO	BS	PTS	AVE
2008-09	32	3	674	101	252	.401	45	126	.357	20	31	.645	105	43	18	51	8	267	8.
2009-10	8	0	133	14	42	.333	7	22	.318	4	6	.667	29	7	3	5	1	39	4.
Totals	40	3	807	115	294	.391	52	148	.351	24	37	.649	134	50	21	56	9	306	7.
THEO RATL	IFF				NO.		POS			HGT		WGT	DO	IR			FROM	1	
					42		CENT			6'10"		235	4-17				WYOMI		
Acquired: F	From San	Anton	io on Fe	bruary 1	18, 2010), for a	protecte	d secon	d-round	l draft p	ick in 2	016							
Departed: I	Became :	an unr	estricte	d free ag	gent aft	er the 2	009-10	season											
YEAR	GP	GS	Min.	FGM	FGA	PCT.	3FGM	3FGA	PCT.	FTM	FTA	PCT.	REB	AST	ST	T0	BS	PTS	AVI
2009-10	28	26	624	54	116	.466	0	0		36	46	.783	117	16	9	25	43	144	5
IACON DIO	IIADDCO	M			NO.		POS			HGT		WGT	DO	ID.			FROM	1	
IASON RIC	HAKDSUI	V			NO. 23		GUAF			6'6"		225	1-20			MIC	HIGAN		
Acquired: F Wright (eig	ghth over	all picl	k)		-										nge for	draft rig	ghts to	Brandar	1
Departed:										_					CT	70	D.C.	DTC	A1**
YEAR	GP	GS	Min.	FGM	FGA	PCT.		3FGA	PCT.	FTM	FTA	PCT.	REB	AST	ST	TO	BS	PTS	AVI
2007-08	82	82	3149	648	1468	.441	243	599	.406	249	331	.752	441	258	116	166	57	1788	21.
2008-09	14	14	491	97	220	.441	27	59	.458	41	55 200	.745	58	36	14	24	3	262	18

60 2050 21.4

BERNARD ROBINSON Acquired: Drafted by Charlotte with the			NO. 21	GUA	POS ARD / FO	RWARD		HGT 6'6"		WGT 210	D0 12-26	6-80		1	FROM AICHIGA				
Acquired: Di Departed: Tr									A Draft										
YEAR	GP	GS	Min.	FGM	FGA		3FGM	3FGA	PCT.	FTM	FTA	PCT.	REB	AST	ST	TO	BS	PTS	AVG
2004-05	31	1	328	36	81	.444	3	8	.375	18	26	.692	48	30	11	4	20	93	3.
2005-06	66	18	1303	157	365	.430	2	21	.095	106	134	.791	219	77	81	74	10	422	6.4
2006-07	21	0	241	16	54	.296	0	2	.000	19	22	.864	42	17	13	16	1	51	2.
Totals	118	19	1872	209	500	.418	5	31	.161	143	182	.785	309	124	105	94	31	566	4.
KAREEM RU	ISH			1	NO. 4		POS GUAF			HGT 6'6"		WGT 215	D0 10-30				FROM MISSOU		
Acquired: Fr Departed: W					, 2004,	for two	second	l round o	draft pic	ks									
YEAR	GP	GS	Min.	FGM	FGA	PCT	3FGM	3FGA	PCT.	FTM	FTA	PCT.	REB	AST	ST	TO	BS	PTS	AVG
2004-05	34	22	877	153	386	.396	49	127	.386	35	46	.761	79	65	18	44	6	390	11.5
2005-06	47	25	1111	181	469	.386	57	164	.348	55	77	.714	103	50	38	65	13	474	10.
Totals	81	47	1988	334	855	.390	106	291	.364	90	123	.731	182	115	56	109	19	864	10.0
JAMAL SAMF	PSON				NO. 31	FOR	POS WARD /	S CENTER	2	HGT 6'11"		WGT 258	D0 5-15			C	FROM ALIFOR		
Acquired: Cl	hosen in	Charl	otte Exp	ansion S	Selectio														
Donartod M	Vaived or																		
		GS	Min.	FGM	FGA	PCT.	3FGM	3FGA	PCT.	FTM	FTA	PCT.	REB	AST	ST	TO	BS	PTS	AVG
	GP										39	.590	122	8					
YEAR	GP 23	0	329	28	62	.452	0	0		23	33	.000	122	8	4	17	17	79	3.
YEAR 2004-05 SEAN SINGL	23		329		62 NO. 44	.452	POS GUAF	3		HGT 6'0"		WGT 185	D0 9-6-	В	4		FROM VIRGIN		3.4
YEAR 2004-05 SEAN SINGL Acquired: Fr	23 ETARY rom Pho	0 enix wi	th Raja	Bell and	NO. 44 d Boris	Diaw or	POS GUAF 1 Decem	S RD ober 10,	2008, fo	HGT 6'0"		WGT 185	D0 9-6-	B -85	4		FROM		3.4
YEAR 2004-05 SEAN SINGL Acquired: Fr Departed: B	ETARY rom Pho	0 enix wi	th Raja	Bell and	NO. 44 d Boris ent afte	Diaw or er the 2	POS GUAF n Decem	RD nber 10,		HGT 6'0" or Jared	Dudley	WGT 185 and Jas	DO 9-6- on Richa	B -85 ardson		,	FROM	IA	
YEAR 2004-05 SEAN SINGL Acquired: Fr Departed: B YEAR	23 ETARY rom Pho	0 enix wi	th Raja	Bell and	NO. 44 d Boris	Diaw or er the 2	POS GUAF 1 Decem	S RD ober 10,	2008, fo	HGT 6'0"		WGT 185	D0 9-6-	B -85	\$ T 5		FROM		AVG
YEAR 2004-05 SEAN SINGL	ETARY rom Phot Became a GP 24	0 enix wi an unre GS	th Raja estricted Min.	Bell and I free ag FGM 19	NO. 44 d Boris ent afte FGA	Diaw or er the 2 PCT .	POS GUAR 1008-09 3FGM 6	RD aber 10, season 3FGA 15	PCT.	HGT 6'0" or Jared FTM 12	Dudley FTA 15	WGT 185 and Jas PCT. .800	D0 9-6- on Rich: REB 19	B ardson AST 17	ST	TO 18	FROM VIRGIN	PTS 56	AVG
YEAR 2004-05 SEAN SINGL Acquired: Fr Departed: B YEAR 2008-09 STEVE SMITI Acquired: Si	23 ETARY rom Phot Became a GP 24 H	0 enix wi an unre GS 1	th Raja estricted Min. 181	Bell and I free ag FGM 19	NO. 44 d Boris lent after FGA 48 NO. 8	Diaw or the 2 PCT. .396	POS GUAF 1 Decem 1008-09 3FGM 6	SRD aber 10, season 3FGA 15	PCT. .400	HGT 6'0" or Jared FTM 12 HGT 6'8"	Dudley FTA 15	WGT 185 and Jas PCT. .800	DO 9-6- on Richa REB	B ardson AST 17	ST	TO 18	FROM VIRGIN BS 0	PTS 56	AVG
YEAR 2004-05 SEAN SINGL Acquired: Fr Departed: B YEAR 2008-09 STEVE SMITI Acquired: Si Departed: Ti	ETARY rom Phosecame a GP 24 TH igned as raded to	0 enix wi an unre GS 1	th Raja estricted Min. 181	Bell and I free ag FGM 19 In the second seco	NO. 44 d Boris lent after FGA 48 NO. 8 ember 1 and ca	Diaw or er the 2 PCT. .396	POS GUAF n Decem 008-09 3FGM 6 POS GUAF	SRD aber 10, season 3FGA 15	PCT. .400	HGT 6'0" or Jared FTM 12 HGT 6'8"	Dudley FTA 15	wgt 185 and Jas PCT. .800	DO 9-6- on Rich: REB 19 DO 3-31	B -85 ardson AST 17	ST 5	T0 18	FROM VIRGIN BS 0 FROM HIGAN	PTS 56	AVG 2.3
YEAR 2004-05 SEAN SINGL Acquired: Fr Departed: B YEAR 2008-09 STEVE SMITI Acquired: Si Departed: Tr YEAR	ETARY rom Photosecame a GP 24 TH igned as raded to GP	0 enix wi an unre GS 1 a a free Miamm	th Raja estricted Min. 181 e agent d i for Mal	Bell and if free ag FGM 19 In Septe	NO. 44 d Boris lent after FGA 48 NO. 8 ember 1 and ca FGA	Diaw or er the 2 PCT. .396 6, 2004 sh cons	POS GUAF n Decem 0008-09 3FGM 6 POS GUAF L sideratio	season 3FGA 15 BRD abons on Fr	PCT400	HGT 6'0" or Jared FTM 12 HGT 6'8" 24, 200 FTM	Dudley FTA 15 FTA	WGT 185 and Jas PCT800 WGT 220 PCT.	DO 9-6- on Rich: REB 19 DO 3-31	B -85 ardson AST 17 B -69	\$T 5	T0 18 MIC	FROM VIRGINI BS 0 FROM HIGAN :	PTS 56 STATE	AVG
YEAR 2004-05 SEAN SINGL Acquired: Fr Departed: B YEAR 2008-09 STEVE SMITI Acquired: Si Departed: Ti YEAR	ETARY rom Phosecame a GP 24 TH igned as raded to	0 enix wi an unre GS 1	th Raja estricted Min. 181	Bell and I free ag FGM 19 In the second seco	NO. 44 d Boris lent after FGA 48 NO. 8 ember 1 and ca	Diaw or er the 2 PCT. .396	POS GUAF n Decem 008-09 3FGM 6 POS GUAF	SRD aber 10, season 3FGA 15	PCT. .400	HGT 6'0" or Jared FTM 12 HGT 6'8"	Dudley FTA 15	wgt 185 and Jas PCT. .800	DO 9-6- on Rich: REB 19 DO 3-31	B -85 ardson AST 17	ST 5	T0 18	FROM VIRGIN BS 0 FROM HIGAN	PTS 56	AVG
YEAR 2004-05 SEAN SINGL Acquired: Fr Departed: B YEAR 2008-09 STEVE SMITI Acquired: Si Departed: Ti YEAR 2004-05 THERON SM	ETARY rom Phoo decame a GP 24 H igned as raded to GP 37	0 enix wi an unre GS 1 a free Miami GS 1	tth Raja stricted Min. 181 agent of for Mal Min. 636	Bell and free ag FGM 19 19 19 19 19 19 19 19 19 19 19 19 19	NO. 44 If Boris I Bor	Diaw or er the 2 PCT. .396 .396 66, 2004 sh cons PCT. .427	POSS GUARA 6 6 POSS GUARA 3 FGM 38 POSS FORWAR	season 3FGA 15 GRD ons on F- 3FGA 90 GRRD	PCT400	HGT 6'0" or Jared FTM 12 HGT 6'8" 24, 200 FTM	Dudley FTA 15 5 FTA 77	WGT 185 and Jas PCT800 WGT 220 PCT.	DO 9-6- on Rich: REB 19 DO 3-31	BB -85 ardson AST 17 17 BB -69 AST 57	\$T 5	T0 18 MIC T0 24	FROM VIRGINI BS 0 FROM HIGAN :	PTS 56 STATE PTS 291	AVG
YEAR 2004-05 SEAN SINGL Acquired: First Departed: B YEAR 2008-09 STEVE SMITI Acquired: Si Departed: Ti YEAR 2004-05 THERON SM Acquired: CI	ETARY rom Phon decame a GP 24 H igned as raded to GP 37	0 enix wi an unre GS 1 a free Miami GS 1	th Raja estrictec Min. 181 a agent t i for Mal Min. 636	Bell and free agg FGM 19 1 19 1 19 1 19 1 19 1 19 1 19 1 19	NO. 44 If Boris I Bor	PCT	POSS GUAFA GUAFA 6 POSS GUAFA 4 sideratic 3FGM 38 POSS FORWA	season 3FGA 15 GRD ons on Fi 3FGA 90 GRRD	PCT400	HGT 6'0" or Jared FTM 12 HGT 6'8" 24, 200 FTM 67	Dudley FTA 15 5 FTA 77	WGT 185 and Jas PCT800 WGT 220 PCT870 WGT	DO 9-6- on Rich: REB 19 DO 3-31 REB 49	BB -85 ardson AST 17 17 BB -69 AST 57	\$T 5	T0 18 MIC T0 24	BS 0 FROM HIGAN S	PTS 56 STATE PTS 291	AVG
YEAR 2004-05 SEAN SINGL Acquired: Fr Departed: B YEAR 2008-09 STEVE SMITI Acquired: Si Departed: Tr YEAR 2004-05 THERON SM Acquired: Cl Departed: B	ETARY rom Phon eccame a GP 24 H igned as raded to GP 37	0 enix wi an unre GS 1 a free Miami GS 1 Charl	tth Raja estrictec Min. 181 a agent t i for Ma Min. 636	Bell and free agg FGM 19 1 1 1 1 1 1 1 1 1 1 1 1 1 1 1 1 1 1	Hono. 444 444 48 Boris I FGA 48 Who. 10 10 10 10 10 10 10 10 10 1	PCT	POS GUAFM 6 POS GUAFM 6 POS GUAFM 38 POS FORWARD 22, 2	SRD Season 3FGA 15 SRD Ons on F-3FGA 90 SARD 2004 season	PCT400 ebruary PCT422	HGT 6'0" or Jared FTM 12 HGT 6'8" 424, 200 FTM 67 HGT 6'8"	Dudley FTA 15 5 FTA 77	WGT 185 and Jas PCT	DOO 9-6-0 ON Rich: REB 19 DOO 3-311 REB 49 DOO 10-3	## AST 57 B -80	\$\frac{\sqrt{1}}{5}\$	T0 18 MIC T0 24	FROM BS 0 FROM HIGAN :	PTS 56 PTS 291	AVG 7
YEAR 2004-05 SEAN SINGL Acquired: Fr Departed: B YEAR 2008-09 STEVE SMITI Acquired: Si Departed: Tr YEAR 2004-05 THERON SM Acquired: Cl Departed: B YEAR	23 EETARY rom Phoo decame a GP 24 H igned as raded to GP 37 This is a second of the control of the c	0 enix wii nunre GS 1 a free Miam GS 1 Charl	th Raja strictec Min. 181 a agent of for Mal Min. 636 otte Exp	Bell and free agg FGM 19 19 19 19 19 19 19 19 19 19 19 19 19	Hono. 444 444 48 Boris I FGA 48 WO. 8 When be a second of the sec	Diaw or er the 2 PCT. .396 .396 .396 .396 .427 .427	POS GUAFF OF THE POST OF THE P	SRD Season 3FGA 15 SRD Ons on F-3FGA 90 SARD 2004 season 3FGA 3FGA	PCT400 ebruary PCT422	HGT 6'0" or Jared FTM 12 HGT 6'8" 24, 200 FTM 67 HGT 6'8"	Dudley FTA 15 FTA 77	WGT 185 and Jas PCT	DO 9-6-00 Rich: REB 19 DO 3-31 REB 49 DO 10-3	B 85 85 85 85 85 85 85 85 85 85 85 85 85	\$\frac{\sqrt{1}}{5}\$	TO 18 MIC TO 24 B	FROM HIGAN: BS 7 FROM HIGAN: BS 7 FROM ALL STA	PTS 56 PTS 291 ATE PTS	AVG
YEAR 2004-05 SEAN SINGL Acquired: Fr Departed: B YEAR 2008-09 STEVE SMITI Acquired: Si Departed: Ti YEAR 2004-05 THERON SM Acquired: Cl Departed: B YEAR	ETARY rom Phon eecame a GP 24 H igned as raded to GP 37	0 enix wi an unre GS 1 a free Miami GS 1 Charl	tth Raja estrictec Min. 181 a agent t i for Ma Min. 636	Bell and free agg FGM 19 1 1 1 1 1 1 1 1 1 1 1 1 1 1 1 1 1 1	Hono. 444 444 48 Boris I FGA 48 Who. 10 10 10 10 10 10 10 10 10 1	PCT	POS GUAFM 6 POS GUAFM 6 POS GUAFM 38 POS FORWARD 22, 2	SRD Season 3FGA 15 SRD 000 on Financial Season 3FGA 90 86 800 800 800 800 800 800	PCT400 ebruary PCT422	HGT 6'0" or Jared FTM 12 HGT 6'8" 424, 200 FTM 67 HGT 6'8"	Dudley FTA 15 5 FTA 77	WGT 185 and Jas PCT	DOO 9-6-0 ON Rich: REB 19 DOO 3-311 REB 49 DOO 10-3	## AST 57 B -80	\$\frac{\sqrt{1}}{5}\$	T0 18 MIC T0 24	FROM BS 0 FROM HIGAN :	PTS 56 PTS 291	AVG
YEAR 2004-05 SEAN SINGL Acquired: Fr Departed: B YEAR 2008-09 STEVE SMIT Acquired: Si Departed: Tr YEAR 2004-05 THERON SM Acquired: Cl Departed: B YEAR 2004-05	etanay rom Photecame a GP 24 H igned as raded to GP 37 HITTH hosen in GP 33 A 33	0 enix wii nunre GS 1 a free Miam GS 1 Charl	th Raja strictec Min. 181 a agent of for Mal Min. 636 otte Exp	Bell and I free age FEM 19 19 19 19 19 19 19 19 19 19 19 19 19	Hono. 444 444 48 Boris I FGA 48 WO. 8 When be a second of the sec	Diaw or er the 2 PCT. .396 .396 .396 .396 .427 .427	POS GUAFF OF THE POST OF THE P	15 SRD DDIS ON F-1 SRD DDIS ON	PCT400 ebruary PCT422	HGT 6'0" or Jared FTM 12 HGT 6'8" 24, 200 FTM 67 HGT 6'8"	### Dudley FTA	WGT 185 and Jas PCT	DO 9-6-00 Rich: REB 19 DO 3-31 REB 49 DO 10-3	B 8 85 85 85 87 87 87 88 87 88 87 88 87 88 87 88 87 88 87 88 87 88 87 88 87 88 87 88 87 88 87 88 87 87	\$\frac{\sqrt{1}}{5}\$	T0 18 MIC T0 24 B	FROM HIGAN: BS 7 FROM HIGAN: BS 7 FROM ALL STA	PTS	AVG
YEAR 2004-05 SEAN SINGL Acquired: Fr Departed: B YEAR 2008-09 STEVE SMITI Acquired: Si Departed: TYEAR 2004-05 THERON SM Acquired: Cl Departed: B YEAR 2004-05 TAMAR SLAY Acquired: Cl	ETARY rom Phoo lecame a GP 24 H ligned as raded to GP 37 Hhosen in	o o o o o o o o o o o o o o o o o o o	th Raja stricted Min. 181 agent of for Mal Min. 636 oute Expectations 510	Bell and free age FGM 19 1 1 1 1 1 1 1 1 1 1 1 1 1 1 1 1 1 1	NO. 444 d Boris I dent after FGA 48 NO. 8 mmber 1 and ca FGA 218 NO. 0 Selection NO. 32 Selection NO. 32	Diaw or er the 2 PCT396 66, 2004 sh cons PCT427 n on Ju	POS GUARA	3FGA 15 3FGA 90 3ARD 2004 season 12 3ARD 2004 season 12 3ARD 2004 season 2004	PCT400 ebruary PCT422	HGT 6'0" or Jared FTM 12 HGT 6'8" 67 HGT 6'8" FTM 14 HGT	### Dudley FTA	WGT 185 and Jas PCT	DO 9-6-0 Nich: REB 19 DO 3-31 REB 49 DO 10-3 REB 116	B 8 85 85 85 87 87 87 88 87 88 87 88 87 88 87 88 87 88 87 88 87 88 87 88 87 88 87 88 87 88 87 88 87 87	\$\frac{\sqrt{1}}{5}\$	T0 18 MIC T0 24 B	FROM STATE OF THE	PTS	AVG
YEAR 2004-05 SEAN SINGL Acquired: Fr Departed: B YEAR 2008-09 STEVE SMITI Acquired: Si Departed: Ti YEAR 2004-05	ETARY rom Phoo lecame a GP 24 H ligned as raded to GP 37 Hhosen in	o o o o o o o o o o o o o o o o o o o	th Raja stricted Min. 181 agent of for Mal Min. 636 oute Expectations 510	Bell and free age FGM 19 1 1 1 1 1 1 1 1 1 1 1 1 1 1 1 1 1 1	NO. 444 d Boris I dent after FGA 48 NO. 8 mmber 1 and ca FGA 218 NO. 0 Selection 136 NO. 32 Selection Sele	Diaw or er the 2 PCT396 66, 2004 sh cons PCT427 n on Ju	POS GUAFA Re 22, 2 GUAFA POS GUAFA Re 22, 2 GUAFA POS GUAFA Re 20, 2 GUAFA POS GUAFA POS GUAFA Re 20, 2 GUAFA POS GUA	3FGA 15 3FGA 90 3ARD 2004 season 12 3ARD 2004 season 12 3ARD 2004 season 2004	PCT400 ebruary PCT422	HGT 6'0" or Jared FTM 12 HGT 6'8" 67 HGT 6'8" FTM 14 HGT	### Dudley FTA	WGT 185 and Jas PCT	DO 9-6-0 Nich: REB 19 DO 3-31 REB 49 DO 10-3 REB 116	B 8 85 85 85 87 87 87 88 87 88 87 88 87 88 87 88 87 88 87 88 87 88 87 88 87 88 87 88 87 88 87 88 87 87	\$\frac{\sqrt{1}}{5}\$	T0 18 MIC T0 24 B	FROM STATE OF THE	PTS	AVG

ALL TIME DOOTED

	TEMPLE				NO.		POS			HGT		WGT	DO				FROM		
Acquired: S	c bonni2	s a fro	n agont	on Marc	41 h 7 201	1	GUAR	:D		6'5"		180	5-8-	-86		LOU	ISIANA	STATE	
Departed: 1							010-11	season											
YEAR	GP	GS	Min.	FGM	FGA	PCT.	3FGM	3FGA	PCT.	FTM	FTA	PCT.	REB	AST	ST	TO	BS	PTS	AVI
2010-11	12	0	126	12	42	.286	7	26	.269	7	11	.636	15	24	9	20	4	38	3
YRUS THO	OMAS				NO.		POS	;		HGT		WGT	DO)B			FROM	1	
					12		FOWAI			6'10"		225	8-17			LOU	ISIANA	STATE	
\cquired: f ′EAR	From Chi GP	cago o GS	n Februa Min.	ary 18, 2 FGM	2010, fo FGA	r Acie L PCT.	aw, Ron 3FGM	ald "Flip 3FGA	" Murra PCT.	ay and a	tuture FTA	first-roi	und drat REB	AST	ST	TO	BS	PTS	AV
2009-10	25	0	542	95	215	.442	0	2	.000	62	85	.729	152	23	23	40	37	252	10
2010-11	41	2	861	156	331	.471	0	3	.000	107	136	.723	224	29	30	65	66	419	10
Totals	66	2	1403	251	546	.460	0	5	.000	169	221	.765	376	52	53	105	103	671	10
AKE VOSK	UHL				NO.		POS	;		HGT		WGT	DO)B			FROM	1	
ا امماناتهما	From Dho			. 2 200	43		CENTI		al manuscal	6'11"		255	11-1	-77		CC	NNECT	TCUT	
Acquired: F Departed: 1								i/ secon	u round	i urait p	ICK								
YEAR	GP	GS	Min.	FGM	FGA	PCT.		3FGA	PCT.	FTM	FTA	PCT.	REB	AST	ST	TO	BS	PTS	AV
2005-06	51	2	818	114	261	.437	1	3	.333	41	60	.683	183	39	26	33	23	270	5
2006-07	73	9	1043	121	255	.475	0	0		77	113	.681	256	44	30	56	24	319	4
otals	124	11	1861	235	516	.455	1	3	.333	118	174	.678	439	83	56	89	47	589	4
GERALD W	ALLACE				NO.		POS			HGT		WGT	DO)B			FROM	1	
					3		FORWA	RD		6'7"		220	7-23	I-82			ALABAN	MA	
Acquired: (Departed: ' on Februar	Traded to	Portla							Marks, J	loel Przy	billa, tv	vo first-	round di	raft pick	s and c	ash con	siderat	ions	
YEAR	GP	GS	Min.	FGM	FGA	PCT.	3FGM	3FGA	PCT.	FTM	FTA	PCT.	REB	AST	ST	TO	BS	PTS	AVI
2004-05	70	68	2147	286	637	.449	17	62	.274	191	289	.661	386	137	117	159	91	780	11
2005-06	55	52	1895	317	589	.538	14	50	.280	188	306	.614	412	96	138	99	115	836	15
2006-07	72	71	2640	478	952	.502	39	120	.325	309	447	.691	518	185	144	160	69	1304	18
2007-08	62	59	2376	408	908	.449	71	221	.321	313	428	.731	373	216	131	180	58	1200	19
2008-09	71	71	2669	389	811	.480	39	131	.298	365	454	.804	553	189	121	148	67	1182	16
2009-10	76	76	3119	456	943	.484	52	140	.371	422	544	.776	762	161	117	178	83	1386	18
2010 11	48	48	1872	252	582	.433	35	106	.330	210		720	204	116					
7010-11									.000		284	.739	394	110	59	100	48	749	
	454	445	16718	2586	5422	.477	267	830	.322	1998	284 2752	.726	3398	1100	59 827	100 1024	48 531		15
Totals	454	445	16718		NO.		267			1998 HGT	2752	. 726 WGT	3398	1100			531 FROM	749 7437	15
Totals DJ WHITE					NO. 8	.477	POS FORWA	RD	.322	1998 HGT 6'9"	2752	. 726 WGT 235	3398 D0 8-31	1100			531	749 7437	15
Fotals DJ WHITE Acquired: F					NO. 8	.477	POS FORWA	RD	.322	1998 HGT 6'9"	2752	. 726 WGT 235	3398 D0 8-31	1100			531 FROM	749 7437	15 16
2010-11 Totals DJ WHITE Acquired: F YEAR 2010-11	From Okl	ahoma	City wit	th Morris	NO. 8 s Peters	.477 on on F	POS FORWA ebruary	RD 24, 201	.322	1998 HGT 6'9" hange f	2752 or Nazr	. 726 WGT 235 Moham	3398 D0 8-31 med	1100 B -86	827	1024	FROM INDIAN	749 7437 I	15 16 AV
Totals DJ WHITE Acquired: F	From Okla GP 24	ahoma GS	City wit	th Morris FGM 81	NO. 8 s Petersi FGA 154	.477 on on F PCT.	POS FORWA ebruary 3FGM	24, 201 3FGA 2	.322 1 in exc PCT.	HGT 6'9" hange f FTM 41	2752 or Nazr FTA 54	.726 WGT 235 Moham PCT759	3398 D0 8-31 med REB	1100 BB86 -85 AST	827 ST	1024 T0	FROM INDIAN BS	749 7437 1 1A PTS 203	15 16
Totals DJ WHITE Acquired: F YEAR 2010-11 AHIDI WHI	From Okla GP 24	ahoma GS 0	City wit Min. 466	th Morris FGM 81	NO. 8 s Peterss FGA 154 NO. 55	.477 on on F PCT526	POS FORWA ebruary 3FGM 0 POS CENTI	24, 201 3FGA 2	.322 1 in exc PCT.	1998 HGT 6'9" hange f FTM 41	2752 or Nazr FTA 54	.726 WGT 235 Moham PCT. .759	D0 8-31 med REB 106	1100 BB86 AST 15	827 ST	TO 7	FROM INDIAN BS 12	749 7437 1 1 1 1 1 1 203	15 16
OJ WHITE Acquired: F FEAR 2010-11 AHIDI WHI	From Okla GP 24 ITE Chosen in	ahoma GS 0	City wit Min. 466	th Morris FGM 81	NO. 8 s Peterss FGA 154 NO. 55	.477 on on F PCT526	POS FORWA ebruary 3FGM 0 POS CENTI	24, 201 3FGA 2	.322 1 in exc PCT.	HGT 6'9" hange f FTM 41	2752 or Nazr FTA 54	.726 WGT 235 Moham PCT759	D0 8-31 med REB 106	1100 BB86 AST 15	827 ST	TO 7	FROM INDIAN 12 FROM	749 7437 1 1 1 1 1 1 203	15 16
OJ WHITE Acquired: F ZEAR 2010-11 AHIDI WHI Acquired: C	From Okla GP 24 ITE Chosen ii	ahoma GS 0 n Char	City wit Min. 466	th Morris FGM 81 pansion 2005	NO. 8 s Petersi FGA 154 NO. 55 Selectio	.477 on on F PCT526	POS FORWA ebruary 3FGM 0 POS CENTI	24, 201 3FGA 2 ER	.322 1 in exc PCT000	HGT 6'9" hange f FTM 41 HGT 6'9"	or Nazr FTA 54	.726 WGT 235 Moham PCT759 WGT 290	D0 8-31 med REB 106	1100 BB86 AST 15 BB76	ST 6	TO 7	FROM INDIAN BS 12 FROM FROM FORGET	749 7437 1 IA PTS 203	15 16 AV 8
OJ WHITE Acquired: F YEAR 2010-11 AHIDI WHI Acquired: C Departed: V YEAR	From Okla GP 24 ITE Chosen in	ahoma GS 0	City wit Min. 466	th Morris FGM 81	NO. 8 s Peterss FGA 154 NO. 55	.477 on on F PCT526	POS FORWA ebruary 3FGM 0 POS CENTI	24, 201 3FGA 2	.322 1 in exc PCT.	HGT 6'9" hange f FTM 41	2752 or Nazr FTA 54	.726 WGT 235 Moham PCT759	D0 8-31 med REB 106	1100 BB86 AST 15	827 ST	TO 7	FROM INDIAN 12 FROM	749 7437 1 1 1 1 1 1 203	15 16
OJ WHITE Acquired: F FEAR 2010-11 AHIDI WHI Acquired: Copparted: V FEAR 2004-05	From Okla GP 24 ITE Chosen in Waived of GP 17	ahoma GS 0 n Char in Febr GS	City wit Min. 466 lotte Exp wary 28, Min.	sh Morris FGM 81 Dansion 2005 FGM 14	NO. 8 s Peterso FGA 154 NO. 55 Selectio FGA 31	.477 on on F PCT526 n on Ju	POS FORWA ebruary 3FGM 0 POS CENTI ne 22, 2 3FGM 0	24, 201 3FGA 2 ER 2004 3FGA 0	.322 1 in exc PCT000	HGT 6'9" hange f FTM 41 HGT 6'9" FTM 14	2752 or Nazr FTA 54 FTA 40	.726 WGT 235 Moham PCT759 WGT 290 PCT350	3398 D0 8-31 med REB 106 D0 2-19 REB 34	1100 DB -86 AST 15 DB 1-76 AST 1	\$27 \$T 6	TO 7	FROM INDIAN BS 12 FROM ORGET BS 12	749 7437 1	15 16 AV 8
OJ WHITE Acquired: F YEAR 2010-11 AHIDI WHI Acquired: C Departed: V YEAR	From Okla GP 24 ITE Chosen in Waived of GP 17	ahoma GS 0 n Char in Febr GS	City wit Min. 466 lotte Exp wary 28, Min.	sh Morris FGM 81 Dansion 2005 FGM 14	NO. 8 s Petersi FGA 154 NO. 55 Selectio	.477 on on F PCT526 n on Ju	POS FORWA ebruary 3FGM 0 POS CENTI	24, 201 3FGA 2 ER 2004 3FGA 0	.322 1 in exc PCT000	1998 HGT 6'9" hange f FTM 41 HGT 6'9"	2752 or Nazr FTA 40	.726 WGT 235 Moham PCT759 WGT 290	D0 8-31 med REB 106	1100 0B 86 AST 15 0B 1-76 AST 1	\$27 \$T 6	TO 7 GG	FROM INDIAN BS 12 FROM ORGET	749 7437 11 11 11 203 203 PTS 203 PTS 42	15 16 AV 8
OJ WHITE Acquired: F FEAR 2010-11 Acquired: C Departed: V FEAR 2004-05 ERIC WILLI	From Okla GP 24 ITE Chosen in Waived of GP 17	n Charrin Februs GS 0	City with Min. 466	81 Nansion 2005 FGM 14	NO. 8 s Peters: FGA 154 NO. 55 Selectio FGA 31 NO. 88	.477 DDN ON F PCT526 n on Ju PCT452	POSS FORWARD O POSS F	24, 201 3FGA 2 ER 2004 3FGA 0	.322 1 in exc PCT000	HGT 6'9" hange f FTM 41 HGT 6'9" HGT	2752 or Nazr FTA 40	.726 WGT 235 Moham PCT759 WGT 290 PCT350	D0 8-31 med REB 106 D0 2-19	1100 0B 86 AST 15 0B 1-76 AST 1	\$27 \$T 6	TO 7 GG	FROM INDIAN BS 12 FROM GORGET BS 12 FROM FROM FROM INDIAN	749 7437 11 11 11 11 203 203 PTS 203 42	15 16 AV 8
OUT OF THE CONTROL OF	From Okla GP 24 ITE Chosen in Waived of GP 17	n Charrin Februs GS 0	City with Min. 466	81 Nansion 2005 FGM 14	NO. 8 s Peters: FGA 154 NO. 55 Selectio FGA 31 NO. 88	.477 DDN ON F PCT526 n on Ju PCT452	POSS FORWARD O POSS F	24, 201 3FGA 2 ER 2004 3FGA 0	.322 1 in exc PCT000	HGT 6'9" hange f FTM 41 HGT 6'9" HGT	2752 or Nazr FTA 40	.726 WGT 235 Moham PCT759 WGT 290 PCT350	D0 8-31 med REB 106 D0 2-19	1100 0B 86 AST 15 0B 1-76 AST 1	\$27 \$T 6	TO 7 GG	FROM INDIAN BS 12 FROM GORGET BS 12 FROM FROM FROM INDIAN	749 7437 11 11 11 11 203 203 PTS 203 42	15 16 AV

KEY DATES IN BOBCATS HISTORY

	2002
December 18, 2002	The NBA Expansion Committee unanimously recommends that the NBA Board of Governors approve an expansion franchise for the city of Charlotte, to be owned and operated by Robert L. Johnson.
	2003
January 7, 2003	Ed Tapscott is hired as the organization's Executive Vice President and Chief Operating Officer. Tapscott oversees the business and basketball operations for both the Charlotte NBA franchise and the WNBA's Charlotte Sting.
January 10, 2003	The NBA Board of Governors unanimously approves the granting of an expansion team to Charlotte to be owned by Robert L. Johnson. Johnson also immediately takes over ownership of the WNBA's Charlotte Sting.
January 13, 2003	Robert L. Johnson endorses agreements negotiated between the NBA and the city of Charlotte for the development and operation of the city's new basketball arena.
May 5, 2003	Sports Illustrated names Robert L. Johnson #1 on its list of 101 Most Influential Minorities in Sports. On the same list, Executive Vice President and Chief Operating Officer Ed Tapscott ranked #56.
May 6, 2003	The Charlotte NBA expansion franchise narrows the choice for the team's nickname to three finalists. The Bobcats, Dragons and Flight are chosen out of approximately 1,250 suggestions submitted to the team and the Charlotte Regional Sports Commission.
May 15, 2003	Robert L. Johnson donates $\$1$ million to benefit the West Boulevard YMCA. The donation will be used for a new YMCA on the corner of Donald Ross Road and West Boulevard to aid citizens of West Corridor.
June 11, 2003	At a street festival at Trade and Tryon Streets that attracts an overflow crowd of 7,000 fans, the Charlotte NBA expansion franchise unveils Bobcats as the team nickname, while also revealing the new logo and color scheme that includes orange as the primary color. Robert L. Johnson is joined by Charlotte Mayor Pat McCro and NBA Commissioner David Stern.
June 19, 2003	Charlotte resident Cary Mitchell, a nationally-recognized custom clothing designer, will serve as a consultant on the design of the Bobcats' uniform. Mitchell, who is active in the Charlotte community, will donate his fee to area charities.
July 29, 2003	Official groundblasting for the new Charlotte Bobcats Arena takes place on the arena site with 5,000 spectator in attendance. Robert L. Johnson, Mayor Pat McCrory, members of the Charlotte City Council, the Charlott Coliseum Authority and the entire Charlotte Sting team join with an array of family, show characters and other live event industry performers for the ceremony and festival. The Bobcats will operate the new facility.
August 1, 2003	The Bobcats initiate a program that provides former Hornets season ticket holders with first priority to purchase Bobcats season tickets before the general public. Those who had season tickets in 2001-02 can reclaim the exact seat locations for the Bobcats' inaugural 2004-05 season in the Charlotte Coliseum.
August 27, 2003	The Bobcats announce that all season ticket holders who purchase Bobcats season tickets for the first five seasons will obtain a FREE Seat License for each seat subscribed.
September 15, 2003	An influential group of local Charlotte investors joins majority owner Robert L. Johnson as minority partner in Bobcats Basketball Holdings, LLC, the ownership group of the Charlotte Bobcats and the Charlotte Sting. Investor principles include: Bank of America Corporation; Wachovia Corporation; Skipper Beck; M. L. Carr Howard Levine; Hugh McColl, Jr.; Felix Sabates; Nelson Schwab III; Anderson Warlick; Ed Weisiger, Jr.; and Professional Sports Investment Group led by managing partners Rev. Claude Alexander and Dr. Spurgeon Webber III.
October 16, 2003	Bernie Bickerstaff is hired in a dual role as the Bobcats' General Manager and Head Coach. In conjunction wit that announcement, the team introduces the basketball operations staff: Karl Hicks, Assistant General Manage Gary Brokaw, Director of Player Personnel; Tim Shea, Director of International Scouting; Kenny Williamson Director of Scouting; and Frank Ross, scout.
November 1, 2003	Season tickets for the 2004-05 season go on sale to the general public at the Charlotte Coliseum. At the event the Bobcats also unveil their new team mascot – an orange bobcat with sunglasses, a black button-dow jersey, denim shorts and blue high-top basketball sneakers.
November 17, 2003	The NBA announces the divisional alignment for competition when the Bobcats join for the 2004-05 seasor Charlotte will be in the Southeast Division with Atlanta, Miami, Orlando and Washington. With 30 teams, the NBA will consist of six, five-team divisions that will be divided into two, 15-team conferences.
December 13, 2003	Rufus is selected as the name for the team's new mascot in an announcement at Belk in SouthPark Mall. Rufus was overwhelmingly the fan favorite in online voting on BobcatsBasketball.com.
	2004
January 29, 2004	The Expansion Selection date is announced by the NBA. The Bobcats will select players on June 22, 200 and will receive unprotected lists from the 29 existing NBA teams on June 11, 2004.

and will receive unprotected lists from the 29 existing NBA teams on June 11, 2004.

February 19, 2004 The Bobcats form a new philanthropic initiative by creating the Bobcats Charitable Foundation. The mission will be to enrich the quality of life for those in need – with a focus on children and youth – and build bridges between communities. The Foundation will support organizations serving children and youth with an emphasis on fitness and wellness, literacy and exposure to the arts.

KEY DATES IN BOBCATS HISTORY

July 22, 2004

KEY DATES IN	N BOBCATS HISTORY
March 16, 2004	The Bobcats select Presbyterian Hospital as the team's official healthcare provider and name Dr. Glenn Perry as team physician.
April 2, 2004	Gary Kloppenburg and John Outlaw are named assistant coaches, Drew Perry as video coordinator and Mark Coffelt is added as assistant athletic trainer/equipment manager.
April 20, 2004	The Bobcats select WJZY-UPN46 as their over-the-air television broadcast outlet, with the station carrying up to 15 games per season.
April 29, 2004	The Astri Group joins the ownership group of Bobcats Basketball Holdings, LLC. The Astri Group, a private equity investment firm that specializes in the health care industry, is owned by prominent Miami businessmen Carlos and Jorge de Cespedes.
May 3, 2004	The Charlotte Bobcats officially become the 30th member of the National Basketball Association (NBA).
May 17, 2004	Ed Tapscott is promoted to President of Bobcats Basketball Holdings, LLC, after serving as Executive Vice President since the team's inception.
May 26, 2004	Sam Mitchell joins the Bobcats coaching staff as the team's lead assistant coach. The former 13-year NBA player was an assistant coach with the Milwaukee Bucks.
May 26, 2004	Bernie Bickerstaff attends the NBA Draft Lottery in Secaucus, New Jersey. The Bobcats receive the fourth overall pick in the first round of the June 24 NBA Draft.
June 8, 2004	The Bobcats select WNMX-MIX 106.1 FM as the official flagship radio station for the team's game broadcasts.
June 9, 2004	John-Blair Bickerstaff is named assistant coach and Joe Sharpe is named head athletic trainer.
June 21, 2004	The Bobcats acquire the second overall pick in the 2004 NBA Draft from the Los Angeles Clippers and agree to select forward Predrag Drobnjak in the Expansion Selection on June 22, in exchange for the fourth overall pick and 33rd overall selection in the 2004 NBA Draft.
June 22, 2004	The Bobcats pick 19 players in the Charlotte Expansion Selection, including 10 players under contract and nine restricted free agents. By the rules of the Expansion Agreement, the restricted free agents become unrestricted free agents on July 1. Those players under contract selected by the Bobcats include Primoz Brezec (Indiana), Brandon Hunter (Boston), Jason Kapono (Cleveland), Zaza Pachulia (Orlando), Aleksandar Pavlovic (Utah), Jamal Sampson (L.A. Lakers), Theron Smith (Memphis), Gerald Wallace (Sacramento) and Jahidi White (Phoenix) The team also adds restricted free agents Lonny Baxter (Washington), J.R. Bremer (Golden State), Maurice Carter (New Orleans), Desmond Ferguson (Portland), Marcus Fizer (Chicago), Richie Frahm (Seattle), Tamar Slay (New Jersey), Jeff Trepagnier (Denver) and Loren Woods (Miami).
June 23, 2004	The Bobcats acquire the 45th overall pick in the 2004 NBA Draft from Milwaukee in exchange for Zaza Pachulia, and acquire a future first-round pick from Cleveland in exchange for Aleksandar Pavlovic.
June 24, 2004	Emeka Okafor becomes the Bobcats' historical first rookie draft pick. The 2004 Co-College Basketball Player of the Year from the University of Connecticut is the second overall selection in the 2004 NBA Draft. In the second round, the team selects University of Michigan forward Bernard Robinson with the 45th overall selection.
June 26-27, 2004	The Bobcats invite 44 players to participate in a two-day tryout session for a chance to advance to the team's free agent minicamp. Guards Pierre Wooten (Winthrop University) and Patrick Jackson (Ball State), forward Anthony Greenup (Shaw Univiversity) and center Moustapha Diouf (Queens College) are selected.
June 29, 2004	The Bobcats open their first-ever rookie/free agent minicamp in preparation for the Minnesota Summer League.
June 29, 2004	Gary Brokaw is named assistant coach after the position is vacated by Sam Mitchell, who is named head coach of the Toronto Raptors. Brokaw joined the Bobcats on October 16, 2003, as Director of Player Personnel.
July 6-10, 2004	The Bobcats' rookie/free agent team participates in the Minnesota Summer League against entries from Toronto, Minnesota, Milwaukee, Philadelphia and Detroit. The Bobcats go undefeated, posting a 5-0 record.
July 8, 2004	Bobcats forward Emeka Okafor is officially added to the USA Men's National Team that will compete during the Olympics in Athens, Greece.
July 9, 2004	The Bobcats name Jeff Capel as an assistant coach, joining Gary Brokaw, John-Blair Bickerstaff, Gary Kloppenburg and John Outlaw on the coaching staff.
July 14, 2004	The Bobcats sign free-agent guard Jason Hart and forward Tamar Slay. Charlotte also acquires forward Melvin Ely and guard Eddie House in a trade with the Los Angeles Clippers. In return, the Clippers receive the Bobcats second round draft picks in the 2005 and 2006 NBA Drafts.
July 16-23, 2004	The Bobcats' rookie/free agent team participates in the Rocky Mountain Revue against entries from Atlanta San Antonio, Seattle, Indiana, Dallas, Chicago and Utah. The team posts a 5-2 mark, with Bobcats forward Jason Kapono being selected as the Revue's Most Valuable Player. The Bobcats close out their summer league player with an execution of the Player.
July 10, 2004	league play with an overall 10-2 record.
July 19, 2004	Nelly, a three-time Grammy Award winner and internationally-acclaimed entertainer, joins the ownership group of Bobcats Basketball Holdings, LLC.

The Charlotte Bobcats and Charlotte Sting announce a partnership with the YMCA of Greater Charlotte in an effort to provide each organization with an opportunity to actively market, promote and intermingle with each other's respected publics through community-oriented activities and programs.

ISC.

July 26, 2004	The Bobcats sign Emeka Okafor, the team's historical first-ever draft pick (second overall) in the 2004 NBA Dra
July 28, 2004	The Bobcats sign Bernard Robinson, the team's second round selection (45th overall) in the 2004 NBA Draft.
August 2, 2004	The Bobcats' inaugural 2004-05 season schedule is announced, with the first-ever game at home on Thursday, November 4, against Southeast Division rival Washington at Charlotte Coliseum.
August 4, 2004	The Bobcats' inaugural 2004-05 preseason schedule is announced. The team will play eight exhibition games, beginning on October 14 against Washington.
August 16, 2004	The Bobcats acquire a second-round pick in the 2005 NBA Draft from Atlanta in exchange for forward/center Predrag Drobnjak.
August 21, 2004	The team's first-ever uniforms are unveiled, revealing white home uniforms and orange away uniforms, making the Bobcat the only NBA team to have orange as its primary road uniform color. The team colors are also displayed in a mesh panel down the side of the uniform jersey and shorts.
August 31, 2004	The Bobcats sign free-agent guard Brevin Knight.
September 16, 2004	The Bobcats sign free-agent guard Steve Smith.
September 21, 2004	The Bobcats exercise the contract option on Melvin Ely.
September 22, 2004	The Bobcats join with Charlotte-Mecklenburg Schools (CMS) in an extensive partnership that includes customized programs for four selected CMS schools involving rewards programs, book donations, appearances and motivational speakers.
September 26, 2004	The Bobcats Youth Basketball Network tips off.
September 30, 2004	The Bobcats sign center Primoz Brezec to a multi-year contract extension.
October 4, 2004	The Bobcats officially open 2004-05 training camp.
October 26, 2004	The Bobcats host the Cool School Field Trip event at the Charlotte Coliseum, in conjunction with its preseason game with Miami. More than 15,000 students and teachers representing 31 regional cities and 14 counties participated in the event.
November 1, 2004	The Bobcats acquire guard Keith Bogans from Orlando in exchange for forward Brandon Hunter.
November 4, 2004	The Bobcats open their inaugural season against Washington at Charlotte Coliseum. The Bobcats fall 103-96 before a sellout crowd of 23,319. Bobcats center Primoz Brezec scores the first basket in franchise history.
November 6, 2004	Charlotte defeats Orlando 111-100 at the Charlotte Coliseum to record the first-ever win in franchise history. Primoz Brezec leads the way with 20 points and 10 rebounds.
November 23, 2004	The Bobcats' 91-89 win over Detroit marks the first time an expansion team defeated the defending NBA Champions since the 1970-71 season when the Buffalo Braves and Portland Trail Blazers defeated the New York Knicks.
December 2, 2004	For the first time in franchise history, a Bobcats player was honored for his accomplishments on the court, as Emeka Okafor is named the NBA's got milk? Rookie of the Month for his outstanding play in November 2004.
December 4, 2004	The Bobcats waive guard Eddie House.
December 6, 2004	The Bobcats acquire guard Kareem Rush in a trade with the Los Angeles Lakers. The Bobcats send two second round draft picks to the Lakers — one of those is the pick Charlotte received from Atlanta on August 16, 2004.
December 22, 2004	The Bobcats record their first-ever road win and complete their first-ever season sweep of an opponent at Houston, defeating the Rockets 101-100 at Toyota Center. Houston native Emeka Okafor has 21 points and 11 rebounds to pace the Bobcats.
	2005
January 1, 2005	Emeka Okafor posts the NBA's longest double-double streak by a rookie in 35 years with his 19-game consecutive streak. The streak began on November 21. It is the longest streak for a rookie since 12-time NBA All-Star Elvin Hayes registered 60 straight during the 1968-69 season. The streak ends on January 3 against Cleveland.

HISTO	0	
HIST	ß	
Ĭ	7	3
	Ľ	
	Е	

10-11 REVIEW

January 3, 2005

January 27, 2005

February 23, 2005 February 24, 2005

February 24, 2005 February 28, 2005 Emeka Okafor is selected to play in the got Milk? Rookie Challenge during All-Star Weekend in Denver. The Bobcats sign shooting guard Matt Carroll from the Roanoke Dazzle of the National Basketball Development League (NBDL). The Bobcats gain Cleveland's first-round pick in the 2005 NBA Draft. When Charlotte acquired a first-round pick from Phoenix via Cleveland through the Expansion Selection, the Cavaliers were permitted to keep the pick if it fell within certain

draft positions. Cleveland now removes all restrictions on the pick, giving the selection to the Bobcats. The Bobcats acquire forward Malik Allen and cash considerations from Miami in exchange for guard Steve Smith.

For the second time in as many months, Emeka Okafor earns the NBA's got milk? Rookie of the Month award for the

The Bobcats sign point guard Cory Alexander from the Roanoke Dazzle of the National Basketball Development League (NBDL) and waive center Jahidi White.

MISC.

month of December 2004.

KEY DATES IN BOBCATS HISTORY

KEY DATES IN	N BOBCAIS HISTORY
March 24, 2005	Charlotte captures the season series against Southeast Division rival Orlando with a 108-94 road win, backed by Emeka Okafor's 23 points, 10 rebounds and four blocks. The Bobcats win three of the four meetings with the Magic.
April 13, 2005	The Bobcats post their largest margin of victory of the season in a 105-84 win over Atlanta at the Charlotte Coliseum. The win also gives Charlotte a 3-1 series win over the Hawks for the season.
April 20, 2005	Charlotte closes out its inaugural season with a 97-86 win over defending champion Detroit at the Charlotte Coliseum, giving the Bobcats a 2-1 series win over the Pistons. Emeka Okafor grabs a season-best 19 rebounds and Brevin Knight dishes out 13 assists. The team finishes with an 18-64 record.
May 4, 2005	Emeka Okafor is named the 2004-05 got milk? Rookie of the Year by the NBA, garnering 77 of the 126 first-place votes. He is the third player from an expansion franchise to win the top rookie honor.
May 24, 2005	At the NBA Draft Lottery, the ping-pong balls place the Bobcats fifth in the order for the June 28 NBA Draft. Charlotte als owns the 13th overall pick, which belonged to Cleveland, by virtue of a trade with Phoenix in the Expansion Selection.
June 23, 2005	The Bobcats partner with Charlotte food consultant John Sergi and industry leading-Levy Restaurants, Compass Group, the Americas Division's sports and entertainment strategic partner, to develop a diverse and customer-focused food and beverage program for the Charlotte Bobcats Arena.
June 27, 2005	The Bobcats extend qualifying offers to Gerald Wallace, Jason Kapono, Keith Bogans and Matt Carroll and exercise the fourth-year option on Emeka Okafor's contract, keeping the 2005 NBA got milk? Rookie of the Year in Charlotte through at least the 2007-08 season.
June 28, 2005	Charlotte selects two key members of the NCAA champion North Carolina Tar Heels in the 2005 NBA Draft - guard Raymond Felton with the fifth overall pick and forward Sean May with the 13th selection.
July 7, 2005	After teaming up to lead North Carolina to the 2005 NCAA Championship, Raymond Felton and Sean May sign with the Bobcats.
July 15-22, 2005	The Bobcats take part in the 2005 Reebok Rocky Mountain Revue in Salt Lake City, Utah. Matt Carroll, Raymond Felto and Sean May are all named to the All-Tournament Team. May is named the Most Valuable Player after averaging 16.5 points and 9.2 rebounds. The Bobcats post a 4-2 record at the Revue.
August 2, 2005	The Bobcats acquire forward/center Jake Voskuhl from Phoenix in exchange for a conditional 2007 second round draft pick.
August 2, 2005	The Bobcats acquire a future second round pick from Sacramento in exchange for Jason Hart.
August 8, 2005	The Bobcats' 2005-06 season schedule is announced, with the team beginning its second NBA season on Wednesday, November 2, at Chicago and playing its first game in Charlotte Bobcats Arena on Saturday, November 5, against Boston.
August 9, 2005	The Bobcats sign free agent guard/forward Alan Anderson.
August 12, 2005	The Bobcats re-sign guard Kareem Rush.
August 19, 2005	The Bobcats re-sign point guard Brevin Knight.
August 31, 2005	The Bobcats re-sign guard Matt Carroll and sign free-agent guard Kevin Burleson.
September 20, 2005	The Bobcats announce plans to hold training camp for the 2005-06 season at the University of North Carolina-Wilmington in eastern North Carolina.
September 27, 2005	The Bobcats re-sign forward Gerald Wallace.
September 30, 2005	The Bobcats re-sign guard Keith Bogans.
October 3, 2005	The Bobcats choose not to match the Miami Heat's offer sheet for forward Jason Kapono, allowing Kapono to join the Heat.
October 26, 2005	The Bobcats acquire forward Jumaine Jones from the Los Angeles Lakers in exchange for a future second round pick.
November 2, 2005	Charlotte opens its second season with a 109-105 overtime loss at Chicago. November 5, 2005 The Bobcats open Charlotte Bobcats Arena with a 107-105 overtime victory against the Boston Celtics. Gerald Wallace scores the firs Bobcats basket in the new arena with a steal and fastbreak dunk for the first of his 25 points in the game
November 28, 2005	Gerald Wallace is the first player in franchise history to be named Eastern Conference Player of the Week.Wallace earns the honor for games played November 21-November 27. Wallace averages 22.3 points, 9.3 rebounds and 2.0 assists while shooting .587 from the field in the Bobcats' three games that week.
	2006
February 9, 2006	The Bobcats acquire forward Lonny Baxter from Houston for guard Keith Bogans.
March 1, 2006	Raymond Felton is named NBA Eastern Conference T-Mobile Rookie of the Month for games played in February.
March 14, 2006	The Bobcats announce that Emeka Okafor will be held out for the remainder of the 2005-06 season due to a right ankle injury originally suffered on December 19 against Sacramento and then re-injured on January 10 against Houston.
March 28, 2006	Gerald Wallace posts a new career-high and franchise-record 41 points — on 17-22 shooting — in a 125-117 win over Atlanta. Wallace's 18 points scored in the fourth quarter ties a Bobcats franchise record for points in a quarter, and his 27 points in the second half are the most in club history.
March 28, 2006	The Bobcats score a franchise-record 125 points in a 125-117 win over Atlanta. The 125 points eclipses the mark of 122 set on November 16 against Indiana.
	oct on novombor 20 against malana.

BBALL OPS

10-11 REVIEW

April 1, 2006	The Bobcats release guard Kareem Rush.
April 3, 2006	Raymond Felton is named the NBA Eastern Conference T-Mobile Rookie of the Month for the second consecutive time for gaplayed in March.
April 17, 2006	Charlotte secures its first winning month in franchise history with a 98-91 victory over New York at Madison Square Garden.
April 19, 2006	With their 96-86 win over Philadelphia, the Bobcats net a franchise-best six victories in April and finish the month 6-3. Charlotte also closes the season with a franchise-best four-game winning streak.
April 19, 2006	Gerald Wallace finishes the 2005-06 campaign averaging an NBA best 2.50 steals and 2.09 blocks (ninth in the NBA joining Hall of Fame centers Hakeem Olajuwon (three times) and David Robinson as the only players to finish a season v over 2.0 steals and 2.0 blocks.
April 20, 2006	Raymond Felton is named NBA Eastern Conference T-Mobile Rookie of the Month for the third consecutive time for ga played in April.
April 21, 2006	The Bobcats win a tiebreaker over Atlanta for the third-most chances in the 2006 NBA Draft Lottery.
May 1, 2006	Gerald Wallace finishes fourth in the 2005-06 Most Improved Player Award balloting, including three first-place votes.
May 2, 2006	The Bobcats pick up team options on Matt Carroll and Alan Anderson for 2006-07.
May 4, 2006	Raymond Felton is named to the T-Mobile NBA All-Rookie Second Team. The fifth overall pick in the 2005 NBA Draft, Felton got stronger every month as the season progressed, increasing his averages in points, assists and field goal percentage every month.
May 10, 2006	Raymond Felton finishes fourth in the 2005-06 T-Mobile Rookie of the Year voting.
May 23, 2006	The Bobcats are awarded the third overall pick in the 2006 NBA Draft at the 2006 NBA Draft Lottery.
May 24, 2006	Ed Tapscott announces that he has resigned, effective immediately, as President and Chief Executive Officer of Bobc Sports & Entertainment in order to pursue other interests.
lune 15, 2006	Majority Owner Robert L. Johnson enters into a venture with Michael Jordan to invest in numerous business opportuni As part of Jordan's investment in Johnson's existing portfolio, Jordan becomes the largest individual owner of the Bob after Johnson.
lune 24, 2006	The Bobcats exercise their third-year options on the contracts of Raymond Felton and Sean May, keeping the fifth and 13th overall selections from the 2005 NBA Draft in Charlotte through at least the 2007-08 season.
June 28, 2006	With the third pick in the NBA Draft, the Bobcats select Adam Morrison, a forward who led the nation in scoring in his final season at Gonzaga. Charlotte drafts UCLA center Ryan Hollins with the 50th pick.
luly 6, 2006	The Bobcats sign Adam Morrison, the team's first round draft pick (third overall) in the 2006 NBA Draft.
July 11, 2006	Local business leader Mac Everett agrees to serve as a member of the executive board for the Bobcats. In addi Everett plans to invest and become part of the team's ownership group.
July 14, 2006	The Bobcats wrap up yet another successful summer league in Orlando, posting a 3-2 record. It marks the fourth tim the last three years Charlotte has posted or tied for the best record in a summer league. Adam Morrison finishes wa league-best 24.6 points.
July 17, 2006	Bobcats Sports & Entertainment names Fred Whitfield President and Chief Operating Officer of the organization. In his role, Whitfield will oversee all business operations for the Charlotte Bobcats, Charlotte Sting and Charlo Bobcats Arena.
uly 19, 2006	The Bobcats sign free agent forward Othella Harrington.
uly 28, 2006	The Bobcats re-sign forward Bernard Robinson.
uly 31, 2006	The Bobcats sign Ryan Hollins, the team's second-round selection (50th overall) in the 2006 NBA Draft.
August 14, 2006	The Bobcats re-sign center Jake Voskuhl.
September 11, 2006	The Bobcats sign free agent forward Walter Herrmann, a member of the Argentina National Team and a former Spanish League MVP.
November 17, 2006	The Bobcats waive guard/forward Alan Anderson.
November 22, 2006	The Bobcats allocate center Ryan Hollins to their D-League affiliate, the Fort Worth Flyers.
November 28, 2006	The Bobcats sign free agent guard Derek Anderson.
December 1, 2006	Adam Morrison is named NBA Eastern Conference T-Mobile Rookie of the Month for games played in the month of Novembafter averaging 15.3 points over 15 games.
December 14, 2006	Sean May scores a career-high 32 points in the Bobcats' 98-89 home win over Orlando in front of a national televisic audience on TNT. The game marks the Bobcats' first ever national broadcast.

NBA

MISC.

December 18, 2006

December 30, 2006

Charlotte calls up Ryan Hollins from the Fort Worth Flyers.

Charlotte wins a 133-124 triple-overtime thriller over the Los Angeles Lakers at Charlotte Bobcats Arena. The game takes place in front of a Charlotte Bobcats Arena record 19,561 fans.

KEY DATES IN BOBCATS HISTORY

August 29, 2007

The Bobcats re-sign guard Jeff McInnis.

	2007
January 3, 2007	The Bobcats acquire guard Jeff McInnis from New Jersey in exchange for forward Bernard Robinson.
anuary 12, 2007	Emeka Okafor blocks 10 shots in the Bobcats' 126-110 win at New York. The 10 blocks are a Bobcats franchise and Madison Square Garden record. Okafor falls one rebound shy of posting Charlotte's first ever triple-double with 20 points and nine rebounds
anuary 31, 2007	Gerald Wallace scores a career- and franchise-high 42 points in Charlotte's 104-87 win over New York at Charlotte Bobcats Arena.
February 3, 2007	Matt Carroll converts his fifth four-point play of the season in Charlotte's 98-90 win over Golden State. With five four-point plays in 2006-07, Carroll places second in NBA history behind Mitch Richmond for most four-point plays in a season. Richmond converted six such plays in 1996-97 as a member of the Sacramento Kings
ebruary 3, 2007	With the Bobcats 98-90 win over Golden State, Bernie Bickerstaff becomes the 10th active NBA coach to reach the 400-win milestone.
ebruary 13, 2007	The Bobcats acquire forward Eric Williams, a 2009 second round draft pick and cash considerations from San Antoni for Melvin Ely.
ebruary 16, 2007	Raymond Felton scores 17 points as his Sophomore team upends Adam Morrison (16 points) and the Rookies 155-114 in th T-Mobile Rookie Challenge and Youth Jam at All-Star Weekend in Las Vegas.
March 16, 2007	Charlotte waives forward Eric Williams.
March 26, 2007	Gerald Wallace is named Eastern Conference Player of the Week for games played from March 19-25, where he averaged 20.3 points, 7.0 rebounds, 4.0 assists, 2.33 blocks and 1.33 steals in leading Charlotte to a 2-2 week.
April 2, 2007	Walter Herrmann is named Eastern Conference T-Mobile Rookie of the Month for games played in March after averaging 12.1 points and 4.2 rebounds, while shooting .585 from the field and .472 from beyond the arc over 13 games.
April 9, 2007	Gerald Wallace earns Eastern Conference Player of the Week honors for the second time in three weeks. Wallace average: 30.0 points on .610 shooting to go along with 10.8 rebounds, 4.0 steals and 3.0 assists in leading Charlotte to a 3-1 week.
April 14, 2007	Walter Herrmann scores a career-high 30 points on 12-15 shooting (6-8 from three-point range) in the Bobcats' 113-92 wir over the Bucks at Milwaukee.
pril 18, 2007	Bernie Bickerstaff closes out his career as head coach of the Bobcats with a 94-93 loss to the Knicks. Charlotte finishes the season with a 33-49 record, an improvement of seven games over their win total of 26 in 2005-06.
pril 20, 2007	The Bobcats win a lottery tiebreaker over New York and Sacramento, as all three teams finished with 33 wins After winning the blind draw, the Bobcats are slotted eighth heading into the lottery.
May 8, 2007	Adam Morrison and Walter Herrmann are named to the T-Mobile NBA All-Rookie Second Team, marking the third-straight year Charlotte has been represented on the team.
May 22, 2007	Charlotte comes away with the eighth overall selection in the NBA Draft at the NBA Draft Lottery.
May 25, 2007	Sam Vincent is named the second coach in Bobcats history. In conjunction with Vincent's appointment, it is announced Bickerstaff will assume the role of Executive Vice President of Basketball Operations.
May 31, 2007	Rod Higgins is named General Manager, after serving in the same capacity with the Golden State Warriors.
une 1, 2007	The Bobcats unveil their broadcast teams for the 2007-08 season, with Steve Martin, Henry Williams and Stephanie Ready handling television duties and Scott Lauer calling the action on radio.
une 7, 2007	Phil Ford, Lee Rose and Jeff Capel are named assistant coaches.
une 18, 2007	Buzz Peterson is named Director of Player Personnel and Dell Curry and Paul Mokeski are named assistant coaches.
une 20, 2007	The Bobcats announce that WNMX — MIX 106.1 FM will again serve as the official flagship radio station for the team's game broadcasts for 2007-08.
une 28, 2007	At the 2007 NBA Draft, the Bobcats acquire guard Jason Richardson and the draft rights to Jermareo Davidson 36th overall selection) from the Golden State Warriors in exchange for Brandan Wright, whom the Bobcats selected with the eighth overa pick. In addition, Charlotte selects Jared Dudley with the 22nd overall pick.
une 29, 2007	The Bobcats waive guard Brevin Knight.
uly 2, 2007	The Bobcats sign first round draft pick Jared Dudley.
uly 9-13, 2007	The Bobcats take part in the 2007 Pepsi Pro Summer League hosted by the Magic in Orlando, where they post a 2-3 record. Adam Morrison averages 15.5 points over two games to lead the team in scoring, while Jared Dudley and Jermareo Davidson are named Second Team All-Summer League.
uly 17, 2007	The Bobcats re-sign guard Matt Carroll.
uly 19, 2007	The Bobcats re-sign forward Gerald Wallace.
uly 26, 2007	The Bobcats sign second round draft pick Jermareo Davidson.
August 1, 2007	The Bobcats and Presbyterian Hospital announce their joint commitment to the newly established Presbyterian Hospital
	Community Care Cruiser.

KEY DATES IN	N BOBCATS HISTORY		
September 21, 2007	Scott Howard is named Director of Scouting, Rich Sheubrooks as Director of Global Scouting and Darrel Johnson, Dennis Nutt and Jim Thrash as scouts		
September 26, 2007	Dell Curry and Muggsy Bogues are named Team Ambassadors and Mike Sanders is named assistant coach.		
October 1, 2007	The Bobcats re-sign guard Derek Anderson.		
October 5, 2007	The Bobcats announce that forward Sean May will undergo season-ending microfracture surgery.		
October 21, 2007	Forward Adam Morrison tears his left ACL in the third quarter of a preseason game at the Los Angeles Lakers. Morrison will miss the entire 2007-08 season.		
November 19, 2007	Charlotte's 6-4 start marks the best in franchise history after 10 games and is the latest in a season the team has ever been at .500 or better. Charlotte's six wins also mark the franchise's most ever in November.		
December 4, 2007	The Bobcats extend an offer sheet to restricted free agent forward Anderson Varejao. The Cleveland Cavaliers match the offer sheet one day later.		
December 14, 2007	The Bobcats host ESPN's first-ever NBA All-Access Game versus the Orlando Magic, only the second nationally-televisgame in Bobcats history. Minutes before tipoff, the Bobcats acquire center Nazr Mohammed from Detroit in exchange for forward Walter Herrmann and center Primoz Brezec.		
	2008		
January 22, 2008	Gerald Wallace is named Eastern Conference Player of the Week for games played from January 14-20, where he averaged 29.0 points, 8.0 rebounds, 4.8 assists, 3.0 steals and 1.0 blocked shot in leading the Bobcats to a 3-1 record during the week.		
January 24, 2008	The Bobcats allocate rookie forward Jermareo Davidson to their D-League affiliate, the Sioux Falls Skyforce.		
January 26, 2008	Jason Richardson sets a new franchise record with seven three-pointers versus the Philadelphia 76ers.		
January 31, 2008	The Bobcats sign free agent guard Earl Boykins.		
February 4, 2008	The Bobcats re-launch their newly enhanced website, bobcats.com. The site provides in-depth information about the team through a variety of different mediums, including print, audio and video feeds. The newly-designed site is easier to navigate and offers a cleaner design with more content.		
February 8, 2008	Charlotte calls up Jermareo Davidson from the Sioux Falls Skyforce.		
February 29, 2008	The Bobcats waive guard Jeff McInnis.		
March 5, 2008	Jason Richardson scores a franchise-high-tying 42 points versus Golden State, two shy of his career high of 44 points. He becomes the second Bobcats player ever to score 40 or more points, joining Gerald Wallace.		
March 8, 2008	Charlotte wins a franchise-record five consecutive games from March 2 to March 8.		
March 10, 2008	Jason Richardson is named Eastern Conference Player of the Week for the week ending March 9. Richardson averaged 28.5 points, 6.5 rebounds, 3.0 assists and 1.8 steals during the week's four games.		
March 31, 2008	Jason Richardson is named Eastern Conference Player of the Week for the week ending March 30. The honor is Richardson's second in four weeks. Richardson averaged 26.8 points, 6.8 rebounds, 3.0 assists, 2.3 steals and 1.0 blocked shot during the week's four games. The Bobcats finish the month of March with a 9-7 record, setting a franchise record for wins in a single month.		
April 8, 2008	Bobcats Sports & Entertainment announce that the company has reached a naming rights agreement with Time Warner Cable and a television broadcast rights deal with Fox Sports Net South. Charlotte Bobcats Arena will become Time Warne Cable Arena, and television carriage of Bobcats basketball games will move from News 14 Carolina to FSN South.		
April 17, 2008	Jason Richardson finishes the 2007-08 with 243 three-point field goals, leading the NBA and ranking fourth all-time in NBA history.		
April 26, 2008	Sam Vincent is relieved of head coaching duties.		
April 29, 2008	The Bobcats name Hall of Fame coach Larry Brown as the third head coach in franchise history.		
May 20, 2008	Charlotte lands the ninth overall selection in the 2008 NBA Draft Lottery held in Secaucus, New Jersey.		
June 4, 2008	Dave Hanners, Phil Ford and Jeff Capel are named assistant coaches. Steve Stricker is named head athletic trainer and LaSalle Thompson is named strength and conditioning coach.		
June 25, 2008	The Bobcats acquire an additional first-round pick in the 2008 NBA Draft, receiving the 20th overall selection from the Denver Nuggets in exchange for a future protected first-round pick.		
June 26, 2008	With the ninth overall pick in the NBA Draft, the Bobcats select D.J. Augustin, an early-entry guard from Texas. The Bobcats pick French native Alexis Ajinca with the 20th overall selection. In addition, Charlotte drafts Washington State guard Kyle Weaver with the 38th overall pick.		
July 6, 2008	Herb Brown is named assistant coach.		
July 7, 2008	The Bobcats sign first-round draft picks D.J. Augustin and Alexis Ajinca.		
July 8-11, 2008	The Bobcats take part in the 2008 Summer League presented by EA Sports in Las Vegas, Nevada, posting a 2-3 record. D.J. Augustin averages 19.7 points over three games to lead the team in scoring.		
July 25, 2008	The Bobcats re-sign center Ryan Hollins.		
July 31, 2008	The Bobcats re-sign forward/center Emeka Okafor.		

BBALL OPS

KEY DATES IN BORCATS HISTORY

KEY DATES IN	BOBCATS HISTORY
August 6, 2008	The Bobcats sign free agent guard Shannon Brown.
August 11, 2008	The Bobcats acquire a second-round draft pick in 2009 from Oklahoma City in exchange for the draft rights to guard Kyle Weaver September 24, 2008 – The Bobcats extend offer sheet to restricted free agent forward Carl Landry.
September 27, 2008	The Bobcats sign forward Andre Brown, guard Donell Taylor and forward Marcus Williams.
October 14, 2008	The Bobcats waive guard Donell Taylor and forward Marcus Williams.
October 16, 2008	The Bobcats sign forward Justin Williams.
October 23, 2008	The Bobcats waive forward Justin Williams.
October 27, 2008	The Bobcats waive forward Jermareo Davidson.
October 28, 2008	The Bobcats sign forward Linton Johnson III.
November 19, 2008	The Bobcats waive forwards Andre Brown and Linton Johnson III.
November 24, 2008	The Bobcats sign forward Dwayne Jones.
December 10, 2008	The Bobcats acquire guard Raja Bell, forward Boris Diaw and guard Sean Singletary from Phoenix in exchange for forward Jared Dudley and guard Jason Richardson.
December 12, 2008	The Bobcats sign forward Juwan Howard and waive forward Dwayne Jones.
	2009
January 16, 2009	The Bobcats acquire center DeSagana Diop from Dallas in exchange for guard Matt Carroll and center Ryan Hollins.
January 29, 2009	The Bobcats sign forward Cartier Martin to a 10-day contract.
February 7, 2009	The Bobcats acquire forward Vladimir Radmanovic from L.A. Lakers in exchange for forward Adam Morrison and guard Shannon Brown.
February 8, 2009	The Bobcats sign forward Cartier Martin to a second 10-day contract.
February 18, 2009	The Bobcats sign forward Cartier Martin for the remainder of the season.
March 9, 2009	The Bobcats assign Alexis Ajinca and Sean Singletary to the D-League Sioux Falls Skyforce.
March 11, 2009	The Bobcats sign guard Dontell Jefferson to a 10-day contract.
March 21, 2009	The Bobcats sign guard Dontell Jefferson to a second 10-day contract.
March 31, 2009	The Bobcats sign guard Dontell Jefferson for the remainder of the season.
April 30, 2009	D.J. Augustin is named to the 2008-09 Mobile NBA All-Rookie Second Team, in a vote of NBA head coaches.
May 18, 2009	D.J. Augustin is invited to participate in the USA Basketball Mini-Camp July 22-25 in Las Vegas, Nevada. The purpose of the mini-camp is to develop future National Team players for the 2010 World Championship in Istanbul, Turkey, and the 2012 Olympic Games in London, England.
June 23, 2009	The Bobcats extend a qualifying offer to guard Raymond Felton, making him a restricted free agent.
June 25, 2009	The Bobcats select Gerald Henderson with the 12th overall pick in the first round of the 2009 NBA Draft. The team also selects Derrick Brown and Robert Vaden with the 40th and 54th overall picks in the second round. The team later trades the draft rights to Robert Vaden to Oklahoma City in exchange for cash considerations.
July 8, 2009	The Bobcats sign first-round draft pick Gerald Henderson.
July 13, 2009	The Bobcats sign second-round draft pick Derrick Brown.
July 28, 2009	The Bobcats acquire center Tyson Chandler from the New Orleans Hornets in exchange for forward/center Emeka Okafor.
September 25, 2009	The Bobcats sign guards Ronald "Flip" Murray and Antonio Anderson.
September 28, 2009	The Bobcats sign forward Stephen Graham.
September 28, 2009	The Bobcats unveil new uniforms to be worn beginning with the 2009-10 season.
October 2, 2009	The Bobcats introduce WFNZ as the team's new flagship radio partner.
October 6, 2009	The Bobcats exercise their 2010-11 option on D.J. Augustin.
October 22, 2009	The Bobcats waive guards Antonio Anderson and Dontell Jefferson.
October 29, 2009	The Bobcats exercise their 2010-11 option on Alexis Ajinca.
November 16, 2009	The Bobcats acquire guards Stephen Jackson and Acie Law from Golden State for guard Raja Bell and forward Vladimir Radmanovic.
November 30, 2009	Gerald Wallace is named Eastern Conference Player of the Week for the week ending November 29. Wallace averaged 25.3 points, 1.3 rebounds, 1.7 steals, 1.3 assists and 1.0 block and shot .543 from the field (25-46), .385 from beyond the three-point line (5-13) and .808 from the free-throw line (21-26) as the Bobcats defeated Toronto, Cleveland and Washington for a perfect 3-0 week.
November 30, 2009	The Bobcats assign Alexis Ajinca to the Maine Red Claws of the NBA D-League.
	- The rest of the finance for the finance for the first of the first o

PLAYERS

KEY DATES IN BORCATS HISTORY

	2010
January 2, 2010	The Bobcats overcome a 19-point deficit to defeat Miami, 107-97, tying the largest comeback in franchise history.
January 12, 2010	Stephen Jackson scores a career-high and franchise-record 43 points in a 102-94 win over Houston.
January 18, 2010	Gerald Wallace is named as a participant in the 2010 Sprite Slam Dunk Competition at All-Star Weekend.
January 19, 2010	Stephen Jackson is named Eastern Conference Player of the Week for the week ending January 17. Jackson averaged 29. points, 6.7 rebounds, 4.7 assists and 3.3 steals and shot. 604 from the field (32-53), 529 from beyond the three-point line (9-17) and .750 from the free-throw line (15-20) as the Bobcats defeated Houston, San Antonio and Phoenix for a perfect 3-0 week.
January 20, 2010	The Bobcats beat Miami 104-65, setting franchise records for fewest points allowed (65), fewest field goals allowed (22 lowest field goal percentage allowed (.289), largest margin of victory (39) and largest lead in a game (41).
January 28, 2010	Gerald Wallace is named to the Eastern Conference All-Star Team, becoming first Bobcats player ever selected.
February 1, 2010	Larry Brown is named Eastern Conference Coach of the Month for the month of January, after leading the Bobcats to a 12-4 record, including 5-3 on the road. The 12 wins in a month was a franchise record, topping the previous high of nin The honor is the first for a Bobcats coach.
February 2, 2010	The Bobcats recall Alexis Ajinca from the Maine Red Claws of the NBA D-League.
February 10, 2010	Gerald Wallace is named to the 2010-12 USA Basketball Men's National Team Program.
February 13, 2010	Gerald Wallace participates in the 2010 Sprite Slam Dunk Competition at All-Star Weekend.
February 14, 2010	Gerald Wallace becomes the first Bobcats player to play in the NBA All-Star Game. Wallace tallied two points, three rebounds and one assist in 15:32.
February 18, 2010	The Bobcats acquire center Theo Ratliff from San Antonio for a protected second-round draft pick in 2016.
February 18, 2010	The Bobcats acquire forward Tyrus Thomas from Chicago for Acie Law, Ronald "Flip" Murray and a future first-round draft pick.
February 27, 2010	Robert L. Johnson reaches an agreement to sell his majority interest in the Bobcats to Michael Jordan.
March 9, 2010	The Bobcats beat Miami 83-78 for their 23rd home win of the season, breaking the franchise record for home wins in a season
March 13, 2010	The Bobcats sign guard/forward Larry Hughes.
March 17, 2010	The NBA Board of Governors unanimously approves the sale of the majority interest in Bobcats to Michael Jordan.
March 17, 2010	The Bobcats overcome a 19-point deficit to beat Oklahoma City, 100-92, tying the largest comeback in franchise history for the second time this season.
March 23, 2010	The Bobcats defeat Washington 95-86 for their 36th win of the season, breaking the franchise record for wins.
April 7, 2010	The Bobcats clinch the first playoff berth in franchise history with a 104-103 win over the New Orleans Hornets. The win is also the 42nd of the season, guaranteeing the first winning season in franchise history.
April 14, 2010	The Bobcats conclude the regular season with a 44-38 record, setting a franchise record for wins in a season.
April 18, 2010	The Bobcats play the first playoff game in franchise history, falling 98-89 to the Orlando Magic.
April 24, 2010	The Bobcats play the first home playoff game in franchise history.
May 5, 2010	Gerald Wallace is named to the NBA All-Defensive First Team.
June 25, 2010	The Bobcats extend a qualifying offer to Tyrus Thomas, making him a restricted free agent.
July 5-9, 2010	The Bobcats participate in the 2010 AirTran Airways Pro Summer League in Orlando, finishing with a record of 3-2.
July 12, 2010	The Bobcats re-sign forward Tyrus Thomas.
July 13, 2010	The Bobcats acquire guard Matt Carroll, center Erick Dampier and forward Eduardo Najera from Dallas in exchange for centers Tyson Chandler and Alexis Ajinca.
July 20, 2010	The Bobcats sign guard Shaun Livingston.
July 22, 2010	The Bobcats sign forward Dominic McGuire.
August 6, 2010	The Bobcats sign guard Sherron Collins.
August 24, 2010	The Bobcats sign center Kwame Brown.
August 30, 2010	The Bobcats make a \$250,000 donation to a Charlotte-Mecklenburg Schools (CMS) scholarship fund to help defray the costs of middle school athletics in the coming academic year. The donation is the largest ever made by a professional sports franchise to CMS.
September 14, 2010	The Bobcats waive center Erick Dampier.
September 27, 2010	The Bobcats sign guard Javaris Crittenton and forward Darius Miles.
September 28, 2010	The Bobcats sign center Matt Rogers.
October 15, 2010	The Bobcats waive guard Javaris Crittenton.
October 21, 2010	The Bobcats waive forward Darius Miles and center Matt Rogers.

NBA



KEY DATES IN BOBCATS HISTORY

TILL DATE OF	T Debonio The Ferti
November 20, 2010	Stephen Jackson records the first triple-double in franchise history, tallying 24 points, 10 rebounds and 10 assists in a 123-105 win over Phoenix.
December 9, 2010	The Bobcats assign guard Sherron Collins to the Maine Red Claws of the NBA D-League.
December 21, 2010	The Bobcats recall guard Sherron Collins from the Maine Red Claws of the NBA D-League.
December 22, 2010	The Bobcats announce Head Coach Larry Brown is stepping down and name Paul Silas Interim Head Coach.
December 26, 2010	The Bobcats name Ralph Lewis, Charles Oakley and Stephen Silas assistant coaches.
	2011
January 20, 2011	Boris Diaw plays in his 176th consecutive game since joining the Bobcats, breaking the franchise record for consecuti games played previously held by Emeka Okafor.
January 17, 2011	Boris Diaw records the second triple-double in franchise history with 25 points, 11 rebounds and 11 assists against Philadelphia.
February 12, 2011	The Bobcats erase a 22-point deficit to defeat the Hawks, 88-86, recording the largest comeback in franchise history.
February 16, 2011	The Bobcats extend the contract of Paul Silas and remove the interim tag from his title.
February 24, 2011	The Bobcats acquire forward Dante Cunningham, forward Sean Marks, center Joel Przybilla, two first-round draft picks and cash considerations in exchange for forward Gerald Wallace.
February 24, 2011	The Bobcats acquire guard Morris Peterson and forward DJ White from Oklahoma City in exchange for center Nazr Mohammed.
February 24, 2011	The Bobcats waive forward Derrick Brown, guard Sherron Collins and forward Dominic McGuire.
February 28, 2011	The Bobcats waive guard Morris Peterson.
March 3, 2011	The Bobcats re-sign forward Dominic McGuire and waive forward Sean Marks.
March 7, 2011	The Bobcats sign guard Garrett Temple to a 10-day contract.
March 17, 2011	The Bobcats sign guard Garrett Temple to a second 10-day contract.
March 26, 2011	The Bobcats have eight players score in double figures in a 114-106 win over New York, marking the first time in franchise history they have done so.
March 27, 2011	The Bobcats sign guard Garrett Temple for the remainder of the season.
March 30, 2011	D.J. Augustin hands out 12 assists with no turnovers and Boris Diaw adds 11 assists with no turnovers, becoming the first set of teammates to each record 10 or more assists and no turnovers in the same game since individual turnovers were first compiled in 1977-78, according to the Elias Sports Bureau.
June 14, 2011	The Bobcats promote Rod Higgins to President of Basketball Operations and name Rich Cho General Manager.
June 23, 2011	The Bobcats select Kemba Walker with the ninth overall pick in the 2011 NBA Draft. As part of a three-team trade, the Bobcats acquire the rights to seventh overall pick Bismack Biyombo from Sacramento and forward Corey Maggette from Milwaukee in exchange for sending guards Stephen Jackson and Shaun Livingston and the draft rights to 19th overall pick Tobias Harris to Milwaukee. The Bobcats also select Jeremy Tyler with the 39th overall pick and trade his rights to Golden State in exchange for cash considerations.
June 27, 2011	The Bobcats extend a qualifying offer to Dante Cunningham, making him a restricted free agent.
June 28, 2011	The Bobcats name Rob Werdann assistant coach.
December 1, 2011	The Bobcats announce Charles Oakley will not return as an assistant coach.
December 10, 2011	The Bobcats sign forward Derrick Brown.
December 11, 2011	The Bobcats sign first-round draft pick Kemba Walker.
December 14, 2011	The Bobcats sign forward/center Melvin Ely
December 15, 2011	The Bobcats sign guard Reggie Williams
December 19, 2011	The Bobcats acquire center Byron Mullens from Oklahoma City in exchange for a 2013 second-round draft pick
December 19, 2011	The Bobcats sign first-round draft pick Bismack Biyombo
December 22, 2011	The Bobcats waive forward/center Melvin Elv.

Catch all the basketball action you crave

with Time Warner Cable.

Watch the big game with Digital TV, get highlights online at speeds up to 50 Mbps and taunt your friends with Digital Home Phone.



1.800.TW.CABLE

YourTWC.com

Equipment is needed to receive Digital TV service, Digital Home Phone does not include back-up power and, as in the case with an electric powered home cordiess phone, should there be a power outage, Digital Phone, including the ability to access 911 services, may not be available. Service may not be available in all areas. Many factors affect speed, Speeds for Broadband Internet and higher speed tiers vary by market. Time Warner Cable and its affiliates and suppliers reserve the right to discontinue any product, feature or offer at any time. Other restrictions may apply, €2011 Time Warner Cable, Inc. registered trademark of Time Warner Cable. Inc. All Rights Reserved, All other corporate brands and logos are trademarks or registered trademarks of their respective companies.



bobcats.com

10-11 REVIEW



NORTH AMERICAN OFFICES

New York

Olympic Tower 645 Fifth Avenue New York, NY 10022 Telephone: 212-407-8000 Fax: 212-832-3861

477 Madison Avenue New York, NY 10022 Telephone: (212) 407-8700 Fax: (212) 759-1412

New Jersey

450 Harmon Meadow Boulevard Secaucus, NJ 07094 Telephone: 201-865-1500 Fax: 201-865-2626

100 Plaza Drive Secaucus, NJ 07094 Telephone: 201-865-1500 Fax: 201-974-5973

NBA Store

666 Fifth Avenue New York, NY 10103 Telephone: (212) 515-6221 Fax: (212) 515-6249

NBA City

6068 Universal Boulevard Orlando, FL 32819 Telephone: (407) 363-5919 Fax: (407) 370-3178

600 First Avenue North Minneapolis, MN 55403-1416 Telephone: (612) 767-2960

INTERNATIONAL OFFICES

EUROPE

Headquarters - NBA EMEA 125 Kesington High Street London W8 5SF UK Telephone: 011-44-20-7795-8921 Fax: 011-44-20-7795-8901

France

18 Rue Pasquier 75008, Paris, France Telephone: 011-33-1-7841-4400 Fax: 011-33-1-7841-4327

Italy

Via Dogana 3 20123, Milano, Italy Telephone: 011-39-02-8648-9361 Fax: 011-39-02-809-250

Snain

pq. Empresarial 'La Finca' Edif. 15A, 28223 Pozuelo de Alarcon Madrid, Spain Telephone: 001-34-91297-9700 Fax: 011-34-91799-5999

Turkey

Astoria Is Merkezi Buyukdere Cad. No: 127 A Kule K.9 Esentepe 34394, Istanbul, Turkey Telephone: 011-90-212-340-7600 Fax: 011-90-212-340-7601

VEDICV

Nelson Mandela Square 2nd Floor, West Tower Maude Street, Sandown Johannesburg, South Africa TEL: 011-27-11-881-5980 FAX: 011-27-11-881-5611

LATIN AMERICA

American Airlines Arena 601 Biscayne Boulevard Miami, FL 33132 Telephone: 305-269-4100 Fax: 305-269-4139

Mexico

Jose Maria Castorena 324 Suite #206-207 Col. Cuajimalpa, Mexico, D.F. C.P. 05000 Telephone: 011-5255-813-6699/7000 Fax: 011-5255-812-7464

CANADA

40 Bay Street Suite 400 Toronto, Ontario Canada M5J 2X2 Telephone: 416-364-2030 Fax: 416-364-0205

ASIA/PACIFIC

China—Beijing
19th Floor, Office Tower 2
China Central Place
No 79 Jianguo Road
Chaoyang District
Beijing 100025, China
Telephone: 011-86-10-5200-8200
Fax: 011-86-10-5200-8202

China—Shanghai

Uniti 2703-08, 27/F, Tower, 2, Plaza 66 1366 Nanjing West Road Shanghai 200040, China Telephone: 011-86-21-6137-2200 Fax: 011-86-21-6288-9920

Hong Kong

1207 Man Yee Building 68 Des Voeux Road Central Central Hong Kong Telephone: 011-852-2843-9600 Fax: 011-852-2536-4808

lanan

Aioi Insurance Shinjuku Bldg., 14th Floor 3-25-03 Yoyogi, Shibuya-ku Tokyo, Japan 151-0053 Telephone: 011-813-5351-2411 Fax: 011-813-5351-2470

Taiwan

Suite 1303, No. 88, Section 2, Chung Hsiao East Road Taipei, Taiwan ROC Telephone: 011-886-2-2358-1900 Fax: 011-886-2-2358-1098

Korea

41F Gangnam Finance Center 737 Yeoksam-dong, Gangnam-gu Seoul Korea 135-984 Telephone: 011-822-2008-4617 Fax: 011-822-2008-4618



NBA D-League Office

477 Madison Avenue, 3rd Floor New York, NY 10022 www.nba.com/dleague/ (212) 407-8700

President

Dan Reed

Senior Coordinator, Communications

Joanna Shapiro (212) 407-8737, jshapiro@nba.com

Austin Toros

12885 N. Hwy 183
Ste. 207, Austin, TX 78750
Arena: Cedar Park Center
Tel: (512) 236-8333
Fax: (512) 236-8444
Media Relations Contact: Perri Travillion
(ptravillion@austintoros.com)
NBA Affiliation: San Antonio

Bakersfield Jam

1400 Norris Road
Bakersfield, CA 93308
Tel: (661) 615-6550
Fax: (661) 615-6555
Arena: Bakersfield Jam Events Center
Media Relations Contact: Christina Blanton
Christina@bakersfieldjam.com)
NBA Affiliations: LA. Clippers, L.A. Lakers

Dakota Wizards

315 South 5th St.
Bismarck, ND 58504
Tel: (701) 258-2255, Fax: (701) 255-7967
Arena: Bismarck Civic Center
Media Relations Contact: Scott Woodmansee
(swoody@dakotawizards.com)
NBA Affiliations: Memphis, Washington

Erie BayHawks

110 East 8th Street
Erie, PA 16501
Erie, (814) 790-5600, Fax: (814) 790-5608
Arena: Tullio Arena
Media Relations Contact: Matt Bresee
(matt.bresee@nbaerie.com)
NBA Affiliations: Cleveland, Toronto

Fort Wayne Mad Ants

1910 St. Joe Center Rd Ste. 61, Fort Wayne, IN 46825 Tel: (260) 469-4667, Fax: (260) 469-4674 Arena: Allen County War Memorial Coliseum Media Relations Contact: Heidi Busch (heidi@fortwaynehoops.com) NBA Affiliations: Detroit, Indiana, Milwaukee

Idaho Stampede

233 South Capitol Blvd.
Suite 100, Boise, ID 83702
Tel: (208) 388-4667, Fax: (208) 388-3845
Arena: Qwest Arena
Media Relations Contact: Jinny Giery
(jinny@idahostampede.com)
NBA Affiliations: Portland, Denver

Iowa Energy

833 5th Ave
Des Moines, Iowa 50309
Tele: (515) 462-2849, Fax: (515) 564-8551
Arena: Wells Fargo Arena
Media Relations Contact: Chris Makris
(cmakris@iowanba.com)
NBA Affiliations: Chicago, Phoenix

Maine Red Claws

413 Congress Street
Portland, ME 04101
Tel: (207) 210-6655, Fax: (207) 210-6659
Arena: Portland Exposition Building
Media Relations Contact: Jana Spaulding
(jspaulding@maineredclaws.com)
NBA Affiliations: Boston, Charlotte

New Mexico Thunderbirds

3001 Civic Center Circle Rio Rancho, NM 87144 (505) 891-7350 Arena: Santa Ana Star Center Media Relations Contact: Benjamin Gordon Goldstein (bgoldstein@nmtbirds.com) NBA Affiliations: New Orleans, Orlando

Reno

250 Evans Avenue Reno, NV 89501 Tel: (775) 334-2622, Fax: (775) 284-4701. Arena: Reno Events Center Media Relations Contact: TJ Lasita (tjlasita@nbareno.com) NBA Affiliations: Golden State, Sacramento

Rio Grande Valley Vipers

4500 North 10th Street
Suite 315, McAllen, IX 78504
Tel: (888) 748-6223, Fax: (956) 972-1150
Arena: Dodge Arena
Media Relations Contact: Jonah Goldberg
(jgoldberg@rgvipers.com)
NBA Affiliations: Houston

Sioux Falls Skyforce

2131 South Minnesota Ave
Sioux Falls, SD 57105
Tel: (605) 332-0605, Fax: (605) 332-2305
Arena: Sioux Falls Arena
Media Relations Contact: Brett Hansen
(brett@skyforceonline.com)
NBA Affiliations: Miami, Minnesota

Springfield Armor

1 Monarch Place
Suite 220, Springfield, MA 01144
Tel: (413) 746-3263, Fax: (413) 746-3262.
Arena: MassMutual Center
Media Relations Contact: Nicole Hoffman
(nhoffman@armorhoops.com)
NBA Affiliations: New Jersey, New York,
Philadelphia

Texas Legends

2601 Avenue of the Stars
Suite 300, Frisco, Tx 75215
Tel: (214) 469-0822, Fax: (214) 469-0823
Arena: Dr. Pepper Arena
Media Relations Contact: Malcolm Farmer (mfarmer@texlegends.com)
NRA Affiliations: Dallas

Tulsa 66ers

2727 E. 21st St.
Ste 500, Tulsa, 0K 74114
Tel: (918) 585-8444, Fax: (918) 398-6930
Arena: Tulsa Convention Center
Media Relations Contact: Mitch Heckart
(mbeckart@tulsa66ers.com)
NBA Affiliations: Oklahoma City

Utah Flash

5017 N Edgewood Dr.
Provo, UT 84604
Tel: (801) 434-4667, Fax. (801) 705-1823
Arena: McKay Events Center
Media Relations Contact: Drew Sellers
(drew@utahflash.com)
NBA Affiliations: Atlanta, Utah



Atlanta Hawks Centennial Tower 101 Marietta Street Suite 1900 Atlanta, GA 30303 (404) 878-3800

201	1 12	CUMEL	IIII E ve	HAWKS

Jan. 6	at Charlotte
Jall. U	
Jan. 12	at Atlanta
April 4	at Atlanta
April 7	at Charlotte

BOBCATS vs HAWKS (16-12, HOME: 11-3, AWAY: 5-9)

2004-05 vs HAWKS (3-1)				
Nov. 27	at Charlotte	W	107-92	
Jan. 15	at Atlanta	L	95-103	
April 11	at Atlanta	W	110-105*	
April 13	at Charlotte	W	105-84	

2005-06 vs HAWKS (3-1)				
Dec. 27	at Atlanta	W	93-90	
Feb. 1	at Charlotte	L	92-102	
March 28	at Charlotte	W	125-117	
April 14	at Atlanta	W	116-110	

2006-07 vs HAWKS (3-1)			
Nov. 29	at Atlanta	L	90-98
Jan. 19	at Atlanta	W	96-75
Jan. 20	at Charlotte	W	104-85
March 28	at Charlotte	W	101-87

2007-08 vs HAWKS (2-2)			
Nov. 14	at Atlanta	L	109-117
Dec. 15	at Atlanta	L	84-93
Feb. 13	at Charlotte	W	100-98*
Mar. 7	at Charlotte	W	108-93

2008-09 vs HAWKS (1-3)			
Nov. 21	at Atlanta	L	83-88
Dec. 15	at Atlanta	L	79-83
Feb. 6	at Charlotte	L	97-102
March 6	at Charlotte	W	98-91

2009-10 vs HAWKS (2-2)			
Nov. 6	at Charlotte	W	103-83
Jan. 22	at Atlanta	L	89-103
March 19	at Atlanta	L	92-93*
April 6	at Charlotte	W	109-100

	2010-11 vs HAW	KS (2-2)	
Dec. 17	at Atlanta	L	85-90
Jan. 22	at Charlotte	L	87-103
Feb. 12	at Atlanta	W	88-86
April 13	at Charlotte	W	96-85

*Overtime



Boston Celtics 226 Causeway Street Fourth Floor Boston, MA 02114 (617) 854-8000

2011-12 SCHEDULE vs CELT

Feb. 7	at Boston
Mar. 26	at Charlotte
April 15	at Charlotte

BOBCATS vs CELTICS (7-18, HOME: 4-8, AWAY: 3-10)

2004-05 vs CELTICS (0-4)			
Nov. 12	at Boston	L	71-94
Jan. 25	at Charlotte	L	92-97
March 4	at Boston	L	84-104
March 14	at Charlotte	L	110-119

	2005-06 vs CELT	CS (1-2	2)
Nov. 5	at Charlotte	W	107-105*
Nov. 25	at Boston	L	89-90
Jan. 4	at Boston	L	106-109

	2006-07 vs CELT	CS (2-2	2)
Nov. 8	at Boston	L	108-110*
Nov. 22	at Charlotte	W	92-83
Dec. 16	at Charlotte	L	100-106
March 21	at Boston	W	92-84

2007-08 vs CELTICS (1-3)			
Nov. 24	at Charlotte	L	95-96
Jan. 9	at Boston	W	95-83
Feb. 29	at Boston	L	100-108
April 5	at Charlotte	L	78-101

2008-09 vs CELTICS (1-2)			
Nov. 29	at Charlotte	L	84-89
Jan. 6	at Charlotte	W	114-1063
April 1	at Boston	L	109-111**

2009-10 vs CELTICS (0-3)			
Oct. 28	at Boston	L	59-92
Dec. 1	at Charlotte	L	90-108
March 3	at Boston	L	90-104

2010-11 vs CELTICS (2-2)			
Dec. 11	at Charlotte	L	62-93
lan. 14	at Boston	L	94-99
Feb. 7	at Charlotte	W	94-89
March 25	at Boston	W	83-81

*Overtime



Chicago Bulls 1901 W. Madison Street Chicago, IL 60612 (312) 455-4000

2011-12 SCHEDULE vs BULLS		
Jan. 21	at Chicago	
Feb. 10	at Charlotte	
April 18	at Charlotte	

BOBCATS vs **BULLS** (9-17, HOME: 6-7, AWAY: 3-10)

2004-05 vs BULLS (0-4)			
Jan. 27	at Chicago	L	93-101
Feb. 26	at Charlotte	L	90-94
March 30	at Charlotte	L	99-102
April 2	at Chicago	L	97-112

2005-06 vs BULLS (2-2)				
Nov. 2	at Chicago	L	105-109*	
Dec. 20	at Chicago	W	105-92	
Dec. 28	at Charlotte	W	93-80	
March 31	at Charlotte	L	107-113	

2006-07 VS BULLS (1-2)			
Dec. 23	at Chicago	L	79-115
Feb. 14	at Charlotte	W	100-85
April 13	at Chicago	L	81-100
	2007 00 VC DIII	I C (1 2)	

2007-08 VS BULLS (1-3)			
Dec. 1	at Chicago	L	95-111
Dec. 5	at Charlotte	L	82-91
Jan. 2	at Charlotte	L	97-109
Jan. 25	at Chicago	W	90-77

2008-09 vs BULLS (2-1)			
Dec. 16	at Charlotte	W	110-101*
March 3	at Charlotte	W	96-80
April 11	at Chicago	L	106-113

		2009-10 vs BULLS (1-3)			
at Chicago	L	90-93			
at Charlotte	W	113-108			
at Chicago	L	88-96			
at Charlotte	L	89-98			
	at Charlotte at Chicago	at Charlotte W at Chicago L			

2010-11 vs BULLS (2-2)				
Jan. 12	at Charlotte	W	96-91	
Jan. 18	at Chicago	W	83-82	
Feb. 15	at Chicago	L	94-96	
March 9	at Charlotte	L	84-101	

*Overtime



Cleveland Cavaliers Quicken Loans Arena One Center Court Cleveland, OH 44115 (216) 420-2000

2011-12 SCHEDULE vs CAVALIERS

Jan. 3 at Cleveland Jan. 16 at Charlotte April 10 at Cleveland

BOBCATS vs CAVALIERS (8-17, HOME: 7-6, AWAY: 1-11)

2004-05 vs CAVALIERS (0-4) 89-106 Nov. 18 at Charlotte L Nov. 20 at Cleveland 84-100 83-94 Jan. 3 at Charlotte L Jan. 11 at Cleveland L 98-100*

2005-06 vs CAVALIERS (0-3)

Jan. 30	at Charlotte	L	91-103
March 22	at Cleveland	L	118-120*
April 2	at Charlotte	L	97-101

2006-07 vs CAVALIERS (2-2)

Nov. 4	at Charlotte	W	92-88
Dec. 13	at Cleveland	L	101-104
Feb. 2	at Cleveland	L	81-101
March 20	at Charlotte	W	108-100

2007-08 vs CAVALIERS (1-3)

Dec. 8	at Charlotte	W	96-93
Jan. 11	at Cleveland	L	106-113**
March 16	at Cleveland	L	91-98
April 2	at Charlotte	L	114-118

2008-09 vs CAVALIERS (0-3)

Oct. 30	at Cleveland	L	79-96
Dec. 6	at Charlotte	L	74-94
Jan. 7	at Cleveland	L	81-111

2009-10 vs CAVALIERS (3-1)

Oct. 31	at Cleveland	L	79-90
Nov. 27	at Charlotte	W	94-87
Jan. 3	at Cleveland	W	91-88
Feb. 19	at Charlotte	W	110-93

2010-11 vs CAVALIERS (2-1)

Dec. 29	at Charlotte	W	101-92
March 30	at Charlotte	W	98-97
April 5	at Cleveland	L	89-99

*Overtime



Dallas Mavericks 2500 Victory Avenue Dallas, TX 75219 (214) 655-4660

2011-12 SCHEDULE vs MAVERICKS

March 15 at Dallas

> **BOBCATS vs MAVERICKS** (0-14, HOME: 0-7, AWAY: 0-7)

2004-05 vs MAVERICKS (0-2)

Jan. 21	at Charlotte	L	99-105
March 19	at Dallas	L	93-104

2005-06 vs MAVERICKS (0-2)

2000 00 10 1111121110110 (0 2)					
Nov. 11	at Charlotte	L	88-98		
March 3	at Dallas	L	76-90		

2006-07 vs MAVERICKS (0-2)

Nov. 20	at Charlotte	L	85-93
Dec. 26	at Dallas	L	84-97

	2007-08 vs MAVER	ICKS (0-2))
lan 23	at Charlotte		95_102

March 12	at Dallas	L	93-118

2008-09 vs MAVERICKS (0-2)

Nov. 18	at Charlotte	L	83-100
Dec. 11	at Dallas	L	90-95

2009-10 vs MAVERICKS (0-2)

Dec. 12	at Dallas	L	97-98*
March 1	at Charlotte	L	84-89

2010-11 vs MAVERICKS (0-2)

ZUTU-TT VS MAVERTURS (U-Z)					
Oct. 27	at Dallas	L	86-101		
Feb. 5	at Charlotte	L	92-101		

*Overtime



Denver Nuggets 1000 Chopper Circle Denver, CO 80204 (303) 405-1100

2011-12 SCHEDULE vs NUGGETS

March 30 at Charlotte

> **BOBCATS vs NUGGETS** (5-9, HOME: 4-3, AWAY: 1-6)

2004-05 vs NUGGETS (1-1)

Feb. 16	at Charlotte	W	94-88
March 16	at Denver	L	101-120

2005-06	٧s	NUGGETS	(0-2)

		(0)	
Dec. 13	at Charlotte	L	85-101
Feb. 21	at Denver	L	84-100

2006-07 vs NUGGETS (1-1)

Nov. 12	at Charlotte	L	101-108
Feb. 29	at Denver	W	105-101

2007-08 vs NUGGETS (1-1)

	2007 00 15 11000	-10 (1	17
Jan. 14	at Charlotte	W	119-11
Feb 2	at Denver	- 1	101-11

2008-09 vs NUGGETS (0-2)

Nov. 11	at Charlotte	L	80-88
Jan. 30	at Denver	L	99-110

2009-10 vs NUGGETS (1-1)

Dec. 8	at Ghariotte	VV	107-95
Jan. 25	at Denver	L	93-104

2010-11 vs NUGGETS (1-1)

Dec. 7	at Charlotte	W	100-98
March 2	at Denver	L	80-120



Detroit Pistons 6 Championship Drive Auburn Hills, MI 48326 (248) 377-0100



Golden State Warriors 1011 Broadway Oakland, CA 94607 (510) 986-2200



Houston Rockets 1510 Polk Street Houston, TX 77002 (713) 758-7200

HOUSTON

2011-12 SCHEDULE vs PISTONS

Jan. 13 Feb. 29	at Charlotte at Detroit
March 30	at Charlotte
March 31	at Detroit

BOBCATS vs PISTONS (9-16, HOME: 6-7, AWAY: 3-9)

2004-05 vs PISTONS (2-1)				
Nov. 21	at Detroit	L	116-117**	
Nov. 23	at Charlotte	W	91-89	
April 20	at Charlotte	W	97-86	

2005-06 vs PISTONS (0-4)			
Dec. 17	at Charlotte	L	78-103
Jan. 14	at Detroit	L	91-114
March 12	at Detroit	L	78-94
March 18	at Charlotte	L	103-108

2006-07 vs PISTONS (2-2)				
Nov. 24	at Detroit	L	95-104	
Dec. 3	at Charlotte	W	97-89	
Jan. 10	at Detroit	W	103-96	
Jan. 24	at Charlotte	L	92-103	

	2007-08 vs PISTO	NS (0-3	3)
Dec. 9	at Detroit	L	104-85
Jan. 12	at Charlotte	L	103-100*
Feb. 10	at Detroit	L	113-87

2008-09 vs PISTONS (1-3)			
Nov. 3	at Charlotte	L	83-101
Dec. 13	at Charlotte	L	86-90
Jan. 13	at Detroit	W	80-78
April 5	at Detroit	L	97-104

at Detroit	L	75-98
at Charlotte	W	88-76
at Charlotte	W	99-95
2010-11 vs PIST0	NS (2-2)	
at Detroit	L	90-97
	at Charlotte at Charlotte 2010-11 vs PISTO	at Charlotte W at Charlotte W 2010-11 vs PISTONS (2-2)

105-100

101-112

97-87

2009-10 vs PISTONS (2-1)

at Charlotte Feb. 2 at Detroit W April 10 at Charlotte

*Overtime

Dec. 27

2011-12 SCHEDULE vs WARRIORS

an. 14	at Charlotte

BOBCATS vs Warriors (7-7, HOME: 4-3, AWAY: 3-4)

2004-05 vs WARRIORS (0-2)

Nov. 13	at Charlotte	L	87-103
Dec. 12	at Golden State	L	87-99

2005-06 vs WARRIORS (1-1)			
Dec. 2	at Golden State	L	100-107
March 8	at Charlotte	W	104-101

2006-07 vs WARRIORS (1-1)			
Jan. 27	at Golden State	L	105-131
Feb. 3	at Charlotte	W	98-90

	2007-08 vs WARRIO	RS (1	-1)
Feb. 1	at Golden State	L	96-127

IVIAI GII J	at olialiotto	**	110-103
March 5	at Charlotte	W	118-109

	2000 00 13 11/11/11/10	110 (1	17
Dec. 20	at Charlotte	L	103-110
Feb. 27	at Golden State	W	112-109

2009-10 vs WARRIORS (2-0)			
Jan. 29	at Golden State	W	121-110
March 6	at Charlotte	W	101-90

2010-11 vs WARRIORS (1-1)			
Dec. 31	at Charlotte	L	95-96
Jan. 28	at Golden State	W	121-113*

*Overtime

2011-12 SCHEDULE vs ROCKETS

Jan. 10	at Charlotte
March 14	at Houstor

BOBCATS vs ROCKETS

(5-9,	HOME:	4-3,	AWAY:	1-6)

2004-05 vs ROCKETS (2-0)				
Dec. 18 Dec. 22	at Charlotte at Houston	W	101-100* 90-87	
2005-06 vs ROCKETS (1-1)				

Jan. 10	at Charlotte	W	111-106**		
Jan. 25	at Houston	L	78-102		
2006-07 vs ROCKETS (0-2)					

2000-07 VS RUGRETS (U-2)					
Dec. 8	at Charlotte	L	92-62		
Feb. 10	at Houston	L	83-104		
2007-08 vs ROCKETS (0-2)					

		(,	
Nov. 11	at Charlotte	L	85-82
March 14	at Houston	L	80-89

2008-09 vs ROCKETS (0-2)				
Feb. 22	at Houston	L	78-99	
March 13	at Charlotte	L	86-91	

Jan. 12	at Charlotte	W	102-94
April 9	at Houston	L	90-97

2010-11 vs ROCKETS (1-1)				
Nov. 26	at Charlotte	W	99-8	
March 16	at Houston	L	78-9	

*Overtime



Indiana Pacers 125 S. Pennsylvania Street Indianapolis, IN 46204 (317) 917-2500

2011-12 SCHEDULE vs PACERS

at Indiana

Jan. 7



Los Angeles Clippers 6951 S. Centinela Blvd. Playa Vista, CA 90094 (310) 862-6000



Los Angeles Lakers 555 N. Nash Street El Segundo, CA 90245 (310) 426-6000

Feb. 19 Feb. 22	at Indiana at Charlotte			
100. 22	at Glialiotte			
	BOBCATS vs P	ACERS		
	9-16, HOME: 6-6, A	WAY: 3-	10)	
	2004-05 vs PACE	RS (0-3)	
Nov. 26	at Indiana	L	77-82	
Dec. 29	at Charlotte	L	71-74	
Feb. 9	at Indiana	L	87-94	
	2005-06 vs PACE	RS (2-2)	
Nov. 16	at Charlotte	W	122-90	
Nov. 18	at Indiana	L	85-93	
Jan. 18	at Indiana	L	92-98	
April 15	at Charlotte	W	92-91*	
	2006-07 vs PACE	RS (1-2)	
Nov. 1	at Charlotte	L	99-106	
Dec. 30	at Indiana	W	113-102	
April 6	at Charlotte	L	102-112	

Aprii 6	at Unariotte	L	102-112		
	2007-08 vs PAC	ERS (3-1))		
Nov. 9	at Charlotte	W	96-87		
Dec. 31	at Charlotte	W	107-103*		
March 19	at Indiana	L	95-102		
April 12	at Indiana	W	107-103		
	2008-09 vs PAC	ERS (2-2))		
Nov. 28	at Indiana	W	115-108*		
Jan. 25	at Indiana	L	93-98		
Feb. 18	at Charlotte	W	103-94		
March 21	at Charlotte	L	83-108		
2009-10 vs PACERS (1-2)					
Nov. 22	at Charlotte	W	104-88		
Dec. 16	at Indiana	L	98-101		
March 16	at Indiana	L	94-99		

Oct. 29	at Charlotte	L	101-104
Dec. 10	at Indiana	L	92-100
Feb. 9	at Indiana	L	103-104
March 23	at Charlotte	L	88-111

*Overtime

2011 12	SCHEDULE vs	CLIDDEDC

Feb. 11 at Charlotte

BOBCATS vs CLIPPERS (5-9, HOME: 3-4, AWAY: 2-5)

2004-05 vs CLIPPERS (0-2)				
Dec. 6	at Los Angeles	L	93-99**	
April 5	at Charlotte	L	102-104	

	2005-06 vs CLIPPE	RS (0-2)
Dec. 23	at Charlotte	L	88-97
Feb. 27	at Los Angeles	L	87-95

2006-07 VS CLIPPERS (0-2)			
Feb. 26	at Los Angeles	L	93-100
March 16	at Charlotte	L	93-102

2007-08 VS GLIPPERS (2-0)			
at Charlotte	W	108-103	
at Los Angeles	W	107-100	
	at Charlotte	at Charlotte W	

2008-09 vs CLIPPERS (2-0)

94-73

Feb. 28	at Los Angeles	W	100-95
- 2	009-10 vs CLIPPE	RS (1-1)
Feb. 22	at Los Angeles	L	94-98
March 12	at Charlotte	W	106-98

at Charlotte

2010-11 vs CLIPPERS (0-2)			
Jan. 29	at Los Angeles	L	88-103
Mar. 7	at Charlotte	L	87-92

*Overtime

Feb. 9

2011-12 SC	HEDULE vs LAKERS
------------	------------------

Jan. 31	at Los Angeles
---------	----------------

BOBCATS vs LAKERS (8-6, HOME: 5-2, AWAY: 3-4)

2004-05 vs LAKERS (0-2)				
Jan. 30	at Los Angeles	L	90-101	
March 12	at Charlotte	L	116-117	

2005-06 vs LAKERS (1-1)			
Dec. 4	at Los Angeles	L	98-99
Feb. 3	at Charlotte	W	112-102

2006-07 vs LAKERS (2-0)				
Dec. 29 Jan. 26	at Charlotte at Los Angeles	W 1 W	33-124*** 106-97*	
2007-08 vs LAKERS (1-1)				

Jan. 27	at Los Angeles	W	117-110**
March 31	at Charlotte	W	94-84
	2009-10 vs LAKE	RS (1-1	I)
Feb. 3	at Los Angeles	L	97-99
March 5	at Charlotte	W	98-93

	2010-11 vs LAKER	S (1-1)	
Feb. 14	at Charlotte	W	109-89
March A	at Lac Angolac	1	8/1 02

*Overtime

10-11 REVIEW

Feb. 26



Memphis Grizzlies 191 Beale Street Memphis, TN 38103 (901) 205-1234

2011-12 SCHEDULE vs GRIZZLIES

April 20

at Charlotte

BOBCATS vs GRIZZLIES (6-8, HOME: 4-3, AWAY: 2-5)

2004-05 vs GRIZZLIES (0-2)

	LOOT OU TO GITTLE	120 (0 2	-/
Jan. 14	at Charlotte	L	89-109
April 10	at Memphis	L	95-102

March 26	at Memphis	L	95-102
April 12	at Charlotte	L	88-96

2006-07 vs GRIZZLIES (0-2)

Nov. 3	at Memphis	L	83-96
March 10	at Charlotte	L	107-115

2007_08 vs CRI77LIFS (1_1)

2	UU7-U8 VS GRIZZI	TIF2 (1-1)	
Jan. 19	at Charlotte	W	105-8
84 1 17	1.84		00.0

March 17 at Memphis L 90-98

		2008-09 v	s GRI	ZZLIES (2-0)		
-	4.0				440	_

Dec. 19 at Memphis W 112-83 Jan. 21 at Charlotte W 101-86

	2009-10 vs GRIZZ	LIES (2-0)	
lan 9	at Charlotte	W	89_87

at Memphis

2010-11 vs GRIZZLIES (1-1)

Dec. 15	at Memphis	L	80-113
Jan. 10	at Charlotte	W	96-82



Miami Heat 601 Biscayne Blvd. Miami, FL 33132 (786) 777-HEAT

2011-12 SCHEDULE vs HEAT

Dec. 28	at Charlotte
Jan. 1	at Miami
April 13	at Miami

BOBCATS vs HEAT (10-18, HOME: 7-7, AWAY: 3-11)

2004-05 vs HEAT (1-3)			
Jan. 1	at Miami	L	90-113
Feb. 11	at Charlotte	L	87-97
March 26	at Charlotte	W	94-92

80-99

93-102

2005-06 vs HEAT (0-4)

at Miami

April 19

Nov. 25

93-89

Nov. 12	at Miami	L	99-108
Jan. 27	at Charlotte	L	85-91
March 6	at Charlotte	L	105-106*
March 24	at Miami	L	93-114
March 24	at Miami	L	93-114

2006-07 vs HEAT (2-2) at Charlotte L

Feb. 5	at Miami	L	93-113
April 8	at Miami	W	111-103*
April 10	at Charlotte	W	92-82

2007-08 vs HEAT (3-1)

Nov. 4	at Miami	W	90-88
Nov. 13	at Charlotte	W	91-76
Nov. 27	at Miami	L	90-110
March 22	at Charlotte	W	94-82

2008-09 vs HEAT (1-3)

Nov. 1	at Charlotte	W	100-87
Dec. 8	at Miami	L	96-100
Feb. 8	at Miami	L	92-96
April 3	at Charlotte	L	92-97

2009-10 vs HEAT (3-1)

2009-10 VS REAL (3-1)			
Jan. 2	at Miami	W	107-97
Jan. 20	at Charlotte	W	104-65
March 9	at Charlotte	W	83-78
March 20	at Miami	L	71-77

2010-11 vs HEAT (0-4) Nov. 19 at Miami L

Jan. 3	at Charlotte	L	82-96
Feb. 4	at Charlotte	L	97-109
April 8	at Miami	L	103-112

*Overtime



Milwaukee Bucks 1001 N. Fourth Street Milwaukee, WI 53203 (414) 227-0500

2011-12 SCHEDULE vs BUCKS

Dec. 26	at Charlotte
March 23	at Charlotte
April 6	at Milwaukee

BOBCATS VS BUCKS

(7-18, HOME: 6-6, AWAY: 1-12)

2004-05 vs BUCKS (0-4)			
Nov. 10	at Milwaukee	L	100-102
Jan. 17	at Charlotte	L	92-99
Feb. 22	at Charlotte	L	102-112
April 8	at Milwaukee	L	75-93

	2005-06 vs BUCK	S (0-3)	
Jan. 13	at Charlotte	L	102-103
Jan. 21	at Milwaukee	L	91-101
Feb. 11	at Milwaukee	L	93-99

2006-07 vs BUCKS (2-2)			
Jan. 15	at Charlotte	L	91-99
March 17	at Milwaukee	L	91-97
March 30	at Charlotte	W	97-91
April 14	at Milwaukee	W	113-92

2007-08 vs BUCKS (1-2)			
Nov. 2	at Charlotte	W	102-99
Dec. 22	at Milwaukee	L	99-103
Jan. 6	at Charlotte	L	89-93

2008-09 vs BUCKS (1-3)			
Nov. 22	at Charlotte	L	74-97
Dec. 5	at Milwaukee	L	96-101
Jan. 2	at Milwaukee	L	75-103
Jan. 3	at Charlotte	W	102-92
	2009-10 vs BUCK	(S (2-2)	

2003-10 VS DUGNS (2-2)			
Nov. 20	at Milwaukee	L	88-95
Dec. 28	at Charlotte	W	94-84
Feb. 20	at Milwaukee	L	88-93
April 2	at Charlotte	W	87-86*

2010-11 vs BUCKS (1-2)			
Oct. 30	at Milwaukee	L	88-98
Nov. 27	at Milwaukee	L	101-104
March 28	at Charlotte	W	87-86

*Overtime

87-95

85-94

92-89

89-105

104-100



Minnesota Timberwolves 600 First Avenue North Minneapolis, MN 55403 (612) 673-1600

2011-12 SCHEDULE vs	TIMBERWOLVES
Feb. 15	at Minnesota
March 28	at Charlotte

BOBCATS vs TIMBERWOLVES (10-4, HOME: 6-1, AWAY: 4-3)

2004-05 vs TIMBERWOLVES (1-1)

Jan. 5	at Charlotte	W	102-84
March 8	at Minnesota	L	97-102

2005-06 vs TIMBERWOLVES (1-1)

Nov. 19	at Minnesota	L	89-102
April 4	at Charlotte	W	97-92

		2006-07 vs TIMBERW	OLVES (1-1)
lan	1	at Charlotto	- 1	06 102

Jan. I at Minnaaata

reb. Z1	at millinesota	VV	100-9

2007-08 vs TIMBERWOLVES (2-0)

March 4	at Minnesota	W	109-89
April 8	at Charlotte	W	121-119

April 8	at Charlotte	W	121-119

2008-09 vs TIMBERWOLVES (1-1)

Dec. I	at Charlotte	W	100-90
March 14	at Minnesota	L	100-108

2009-10 vs TIMBERWOLVES (2-0)				
Feb. 10	at Minnesota	W	93-92	
March 24	at Charlotte	W	108-95	

2010-11 vs TIMBERWOLVES (2-0)

Nov. 15	at Charlotte	W	113-110
Jan. 5	at Minnesota	W	108-105*



New Jersey Nets 390 Murray Hill Parkway East Rutherford, NJ 07073 (201) 935-8888

2011-12 SCHEDULE vs NETS

at New Jersey
at Charlotte
at Charlotte
at New Jersey

BOBCATS vs NETS

(9-17, HOME: 3-10, AWAY: 6-7)

2004-05 vs NETS (0-4)			
Nov. 30	at New Jersey	L	86-99
Dec. 21	at Charlotte	L	91-94
Feb. 25	at New Jersey	L	86-93
March 28	at Charlotte	L	91-95

2005-06 vs NETS (1-3)

Dec. 7	at Charlotte	L	84-97
Dec. 14	at New Jersey	W	91-83
Feb. 15	at Charlotte	L	94-95
April 6	at New Jersey	- 1	102-113

2006-07 vs NETS (1-2)

Nov. 28	at New Jersey	W	96-92
Jan. 17	at Charlotte	L	85-92
March 24	at Charlotte	L	107-113*

2007-08 vs NETS (1-3) at New Jersey

Jan. 4	at New Jersey	L	96-102
Jan. 8	at Charlotte	W	115-99
Feb. 8	at Charlotte	L	90-104
April 15	at New Jersey	L	108-112*

2008-09 vs NETS (1-2)

Dec. 26	at New Jersey	W	95-8
Dec. 27	at Charlotte	L	103-114
April 13	at New Jersey	L	87-9

2009-10 vs NETS (2-2)

Nov. 2	at Charlotte	W	79-68
Dec. 4	at New Jersey	L	91-97
Feb. 16	at Charlotte	L	94-103
April 12	at New Jersey	W	105-95

2010-11 vs NETS (3-1)

Nov. 3	at New Jersey	W	85-83
Dec. 3	at Charlotte	W	91-84*
Feb. 11	at Charlotte	L	89-94
April 11	at New Jersey	W	105-103

*Overtime



New Orleans Hornets 1250 Poydras 19th Floor New Orleans, LA 70113 (504) 593-4700

2011-12 SCHEDULE VS HORNETS

March 12	at New Orleans
April 16	at Charlotte

BOBCATS vs HORNETS

(4-10, HOME: 3-4, AWAY: 1-6)

	2004-05 vs HORN	ETS (1-1
Λ	at Charlotto	W

Dec. 14	at Charlotte	W	94-93*
March 2	at New Orleans	L	85-94
	2005-06 vs HORNE	TS (0-2	2)
Jan. 2	at NO/OKL	L	86-103
Jan. 16	at Charlotte		92-107

2006-07 vs HORNETS (1-1) Nov. 14 at NO/OKL ı at Charlotte

	2007-08 vs HORNE	rs (0-2	2)
Dec. 28	at Charlotte	L	85-99
Jan. 18	at New Orleans	L	84-112

2008-09 vs HORNETS (1-1) Nov. 7 at Charlotte at New Orleans

	2009-10 vs HORNE	ΓS (1-1)
Feb. 6	at Charlotte	L	99-104
April 7	at New Orleans	W	104-103

L

2010-11 vs HORNETS (0-2)

Dec. 1	at New Orleans	L	73-89
Jan. 15	at Charlotte	L	81-88

*Overtime

Feb. 20

Dec. 10

10-11 REVIEW



2 Pennsylvania Plaza New York, NY 10121 (212) 465-6471

	1
New York Knicks	Oklaho

oma City Thunder Leadership Square 211 N. Robinson, Suite 300 Oklahoma City, OK 73102



405-208-4800

Orlando Magic 8701 Maitland Summit Blvd. Orlando, FL 32810 (407) 916-2400

ORLANDO

	2011-12 SCHEDULE vs KNICKS
Jan. 4	at New York
Jan. 9	at New York
Jan. 24	at Charlotte
April 26	at Charlotte

BOBCATS vs KNICKS (12-13, HOME: 9-4, AWAY: 3-9)

	2004-05 vs KNIC	KS (1-3)	
Dec. 4	at Charlotte	W	107-101
Dec. 26	at New York	L	82-91
Feb. 13	at New York	L	99-102
April 16	at Charlotte	L	98-100
	2005-06 vs KNIC	KS (3-0)	
Nov. 23	at Charlotte	W	108-95
March 11	at Charlotte	W	116-109
A	1.81 1/ 1	147	00.01

March 11	at Charlotte at Charlotte	W	116-109
April 17	at New York	W	98-91
	2006-07 vs KNIC	KS (2-2)
Dec. 20	at New York	L	109-111**
Jan. 12	at New York	W	126-110
Jan. 31	at Charlotte	W	104-87
April 18	at Charlotte	L	93-94

	2007-08 vs KNIC	KS (1-2)	
Dec. 21	at Charlotte	W	105-95
Feb. 27	at New York	L	89-113
April 9	at New York	L	107-109
	2008-09 vs KNIC	KS (2-2)	

	2008-09 vs KNIC	KS (2-2)	
Nov. 5	at New York	L	98-101
Dec. 30	at Charlotte	L	89-93
March 7	at New York	W	114-105
March 28	at Charlotte	W	96-85
	2009-10 vs KNIC	KS (2-2)	

W 102-100**

W

L

94-87

94-98

at Charlotte

at Charlotte

at New York

Jan. 7	at New	York	L	93-97
	2010-11	vs KNIC	CKS (1-2)	
Nov. 23	at New	York	L	107-110
Nov. 24	at Char	lotte	L	95-99
March 26	at Char	lotte	W	114-106

*Overtime

Oct. 30

Dec. 15

Dec. 20

2011-12 SCHEDULE vs THUNDER		2011-12 S0
March 10	at Oklahoma City	Dec. 30
		Jan. 17
BOBCATS vs THU	NDER	March 6
(5-9. HOME: 4-3. AV	/AY: 1-6)	April 25

2004-05 VS SUPERSUNIUS (0-2)				
Dec.	31	at Charlotte	L	97-103
Feb.	5	at Seattle	L	99-113

2005-06 vs SUPERSONICS (1-1)				
Nov. 30	at Seattle	L	94-104	
Feb. 6	at Charlotte	W	119-106	

2006-07 vs SUPERSONICS (0-2)					
Nov. 10	at Charlotte	L	85-99		
March 4	at Seattle	L	89-96		

2007-08 vs SUPERSONICS (2-0)				
Nov. 17	at Charlotte	W	100-84	
March. 28	at Seattle	W	96-93	

2008-09 vs THUNDER (1-1)				
Dec. 3	at Charlotte	W	103-97	
April 10	at Oklahoma City	L	81-84	

2009-10 vs THUNDER (1-1)					
Dec. 26	at Oklahoma City	L	91-98		
March 17	at Charlotte	W	100-92		

2010-11 vs THUNDER (0-2)				
Dec. 21	at Charlotte	L	81-99	
March 18	at Oklahoma City	L	82-99	

	2011	TE CONEDULE TO MAGIO
Dec. 30		at Charlotte
Jan. 17		at Orlando
March 6		at Charlotte
April 25		at Orlando

BOBCATS vs MAGIC (8-20, HOME: 6-8, AWAY: 2-12)

2004-05 vs MAGIC (3-1)				
at Charlotte	W	111-100		
at Orlando	L	91-111		
at Charlotte	W	102-97		
at Orlando	W	108-94		
	at Charlotte at Orlando at Charlotte	at Orlando L at Charlotte W		

2005-06 vs MAGIC (1-3)				
Nov. 15	at Orlando	L	77-85	
lan. 7	at Orlando	L	92-108	
lan. 20	at Charlotte	L	93-104	
March 21	at Charlotte	W	108-102	

2006-07 vs MAGIC (2-2)				
Nov. 18	at Orlando	L	87-93	
Dec. 14	at Charlotte	W	99-89	
Jan. 5	at Orlando	L	74-106	
March 12	at Charlotte	W	119-108	

2007-08 vs MAGIC (1-3)				
Nov. 23	at Orlando	L	92-105	
Dec. 14	at Charlotte	L	87-103	
Dec. 29	at Orlando	L	95-104	
Jan. 16	at Charlotte	W	99-93	

2008-09 vs MAG	IC (0-4)	
at Charlotte	L	85-90
at Orlando	L	102-107*
at Charlotte	L	80-92
at Orlando	L	73-98
	at Charlotte at Orlando at Charlotte	at Orlando L at Charlotte L

2009-10 vs MAGIC (1-3)			
Nov. 10	at Charlotte	L	81-93
Nov. 16	at Orlando	L	91-97
Jan. 23	at Charlotte	L	95-106
March 14	at Orlando	W	96-89

	2010-11 vs MAGII	C (1-3)	
Nov. 6	at Charlotte	L	88-91
Feb. 27	at Orlando	L	86-100
April 1	at Orlando	L	77-89
April 6	at Charlotte	L	102-111*

*Overtime



Philadelphia 76ers Wachovia Center 3601 S. Broad Street Philadelphia, PA 19148 (215) 339-7666

	111-12 SCHEDULE			
Jan. 27		at Philadelphia		
Feb. 13		at Charlotte		
Mar 19		at Charlotte		
	BOBCATS vs 76			
(13-	-12, HOME: 10-2, A	WAY: 3	-10)	
	2004-05 vs 76ERS	(0-3)		
Jan. 19	at Charlotte	L	105-107	
March 11	at Philadelphia	L	80-112	
April 6	at Philadelphia	L	103-106	
	2005-06 vs 76ERS	(3-1)		
Nov. 4	at Philadelphia	W	110-93	
Dec. 9	at Philadelphia	L	115-119	
Feb. 8	at Charlotte	W	100-92	
April 19	at Charlotte	W	96-86	
	2006-07 vs 76ERS	(2-2)		
Jan. 13	at Charlotte	W	89-83	
Feb. 7	at Philadelphia	L	83-92	
Feb. 23	at Charlotte	W	102-87	
March 23	at Philadelphia	L	97-106	
	2007-08 vs 76ERS	(1-2)		
Nov. 7	at Philadelphia	L	63-94	
Jan. 26	at Charlotte	L	96-103	
April 16	at Charlotte	W	115-109	
	2008-09 vs 76ERS	(3-1)		
Nov. 24	at Charlotte	W	93-84	
Jan. 9	at Philadelphia	L	87-93	
March 27	at Philadelphia	W	100-95	
April 7	at Charlotte	W	101-98	

2009-10 vs 76ERS (3-1)

2010-11 vs 76ERS (1-2)

L

W

W

W

L

W

84-86 106-105

102-87

103-84

91-109

92-96*

100-97

at Philadelphia

at Philadelphia

at Philadelphia

at Philadelphia

at Charlotte

at Charlotte

at Charlotte

Nov. 18

Dec. 5

Dec. 4

Jan. 17

Jan. 20

*Overtime

March 10

March 31



Phoenix Suns 201 E. Jefferson Street Phoenix, AZ 85004 (602) 379-7900

2	011-12 SCHEDUL	E vs SU	NS
Feb. 4			at Phoenix
	BOBCATS vs S		
(5-9, HOME: 3-4, <i>A</i>	WAY: 2-	5)
	2004-05 vs SUN	IS (0-2)	
Dec. 10	at Phoenix	L	106-115
March 23	at Charlotte	L	105-120
	2005-06 vs SUN	IS (0-2)	
Dec. 30	at Charlotte	L	100-110
March 7	at Phoenix	L	121-136
	2006-07 vs SUN	IS (0-2)	
Dec. 10	at Charlotte	L	84-114
March 7	at Phoenix	L	106-115*
	2007-08 vs SUN	IS (0-2)	
Nov. 6	at Charlotte	L	83-115
Feb. 4	at Phoenix	L	104-118
	2008-09 vs SUN	IS (1-1)	
Jan. 23	at Charlotte	W	98-76
Feb. 24	at Phoenix	L	102-112
	2009-10 vs SUN	IS (2-0)	
Jan. 16	at Charlotte	W	125-99
Jan. 26	at Phoenix	W	114-109*
	2010-11 vs SUN	IS (2-0)	
Nov. 20	at Charlotte	W	123-105
Jan. 26	at Phoenix	W	114-107

*Overtime



Portland Trail Blazers One Center Court Suite 200 Portland, OR 97227 (503) 234-9291

2011-12 SCHEDULE vs TRAIL BLAZERS

Feb. 1			at Portlan
В	OBCATS vs TRAIL	BLAZEF	RS
(!	5-9, HOME: 3-4, A	WAY: 2-	5)
200	4-05 vs TRAIL BL	AZEDO /	0.2\
	at Portland		u-z) 89-10
	at Charlotte		77-8
100.14	at olialiotto	-	77 0
200	5-06 vs TRAIL BL	AZERS (1-1)
	at Charlotte	L	83-9
Feb. 22	at Portland	W	110-10
200	6-07 vs TRAIL BL	AZERS (0-2)
Feb. 9	at Charlotte	L	100-10
March 1	at Portland	L	90-12
200	7-08 vs TRAIL BL	AZERS (2-0)
Nov. 19	at Charlotte	W	101-9
March 29	at Portland	W	93-8
200	8-09 vs TRAIL BL	AZERS (1-1)
Jan. 17	at Charlotte	W	102-97
Jan. 28	at Portland	L	74-8
200	9-10 vs TRAIL BL	AZERS (0-2)
	at Charlotte		
Feb. 1	at Portland	L	79-9
201	0-11 vs TRAIL BL	AZERS (1-1)
March 5	at Portland	L	69-9
March 11	at Charlotte	W	97-9



Sacramento Kings One Sports Parkway Sacramento, CA 95834 (916) 455-4647



San Antonio Spurs One AT&T Center San Antonio, TX 78219 (210) 444-5500



April 22

at Charlotte

BOBCATS vs KINGS

(9-5, HOME: 6-1, AWAY: 3-4)

2004-05 vs KINGS	(1-1)
at Sacramento	L

March 1	at Charlotte	W	94-87
	2005-06 vs KINI	GS (1-1)	

Nov. 29 at S	acramento L	92-110
Dec. 19 at C	harlotte W	106-103*

2006-07 vs KINGS (1-1)

120-135
111-108

2007-08 vs KINGS (0-2)			
Jan. 30	at Sacramento	L	91-105
Feb. 22	at Charlotte	L	115-116*

CD. 22	at Glialiotte	L	113-1
	2008-09 vs KING	S (2-N)	

Feb. 25	at Sacramento	W	98-91
March 18	at Charlotte		104-88

2009-10 vs KINGS (2-0)			
Jan. 18	at Charlotte	W	105-103
Jan. 30	at Sacramento	W	103-96

2010-11 vs KINGS (2-0)			
Jan. 25	at Sacramento	W	94-89
Feb. 25	at Charlotte	W	110-98

*Overtime



March 2 at San Antonio

> **BOBCATS vs SPURS** (2-12, HOME: 1-6, AWAY: 1-6)

2004-05 vs SPURS (0-2)

Feb. 8	at Charlotte	L	85-104
March 18	at San Antonio	L	76-93

2005-06 vs SPURS (0-2)			
Nov. 9	at Charlotte	L	86-94
			70 404

Jan. 24	at San Antonio	L	76-104
	2006-07 vs SPUR	S (1-1)	

Nov. 15	at San Antonio	W	95-92**
Dec. 6	at Charlotte	L	76-96

2007-08 vs SPURS (0-2)			
Jan. 21	at Charlotte	L	86-95
Feb. 19	at San Antonio	L	65-85

2008-09 VS SPURS (U-2)			
Jan. 19	at Charlotte	L	84-86
March 10	at San Antonio	L	86-100

2009-10 vs SPURS (1-1)			
Dec. 11	at San Antonio	L	85-104
Jan. 15	at Charlotte	W	92-76

	2010-11 vs SPUR	S (0-2)	
Nov. 8	at Charlotte	L	91-95
March 19	at San Antonio	1	98-109

*Overtime



Toronto Raptors 50 Bay Street Suite 500 Toronto, Ontario M5J 2L2 (416) 815-5600

2011-12 SCHEDULE vs RAPTORS

Feb. 17	at Toronto
March 17	at Charlotte
April 3	at Toronto

BOBCATS vs RAPTORS

(11-14, HOME: 6-7, AWAY: 5-7)

2004-05 vs RAPTORS (1-2)			
Jan. 23	at Toronto	L W	92-103 101-94
Jan. 28 April 1	at Charlotte at Charlotte	VV	101-94
April 1	at Glialiotte	L	107-113

	2005-06 vs RAPTORS (1-3)	
10	at Charlotte L	10

Dec.

Jan. 11	at Toronto	L	86-95
Feb. 10	at Charlotte	L	73-88
April 9	at Toronto	W	94-88

2006-07 vs RAPTORS (0-3)

Jan. 22	at Toronto	L	84-105
Feb. 24	at Charlotte	L	76-93
April 1	at Toronto	L	94-107

2007-08 vs RAPTORS (2-2) Dec. 3 at Toronto

Dec. 3	at Toronto	L	79-98
March 2	at Charlotte	W	110-98
March 31	at Charlotte	L	100-104
April 4	at Toronto	W	105-100

2008-09 vs RAPTORS (2-2)

Nov. 9	at Charlotte	L	79-89
Nov. 26	at Toronto	L	86-93
March 16	at Charlotte	W	112-86
March 20	at Toronto	W	102-89

2009-10 vs RAPTORS (1-2)

Nov. 25	at Charlotte	W	116-81
Dec. 30	at Toronto	L	103-107
March 29	at Charlotte	L	101-103

2010-11 vs RAPTORS (4-0)

Nov. 10	at Toronto	W	101-96
Dec. 14	at Charlotte	W	97-91
Feb. 22	at Charlotte	W	114-101
March 13	at Toronto	W	95-90



Utah Jazz 301 W. South Temple Salt Lake City, UT 84101 (801) 325-2500

2	011-12 SCHEDUL	E vs JAZ	Z.Z
March 7		а	t Charlotte
	BOBCATS vs.	JAZZ	
(!	5-9, HOME: 3-4, A	WAY: 2-	5)
	2004-05 vs JAZ	Z (1-1)	
Nov. 16	at Charlotte	L	105-107
Feb. 1	at Utah	W	109-105
	2005-06 vs JAZ	Z (1-1)	
Nov. 7	at Charlotte	L	91-95*
March 1	at Utah	W	104-89
	2006-07 vs JAZ	Z (1-1)	
Dec. 22	at Charlotte	W	101-89
March 5	at Utah	L	95-120
	2007-08 vs JAZ	Z (1-1)	
Dec. 19	at Charlotte	W	98-92
March 25	at Utah	L	106-128
	2008-09 vs JAZ	Z (1-1)	
Nov. 14	at Charlotte	W	104-96
Feb. 2	at Utah	L	86-105
	2009-10 vs JAZ	Z (0-2)	
Dec. 19	at Charlotte	L	102-110
Feb. 24	at Utah	L	93-102
	2010-11 vs JAZ	Z (0-2)	
Nov. 13	at Charlotte	L	95-96
Jan. 31	at Utah	L	78-83

*Overtime



Washington Wizards 601 F Street NW Washington, DC 20004 (202) 661-5000

2011-12 SC	CHEDULE VS WIZARDS
Jan. 25	at Washingto
Jan. 28	at Charlott
April 9	at Charlott
April 23	at Washingto

April 9			at Charlotte
April 23		at	Washington
	BOBCATS vs WI	ZARDS	
(13	3-15, HOME: 7-7, I	AWAY: 6	6-8)
	2004-05 vs WIZAR		-
Nov. 4	at Charlotte	L	96-103
Dec. 27	at Washington	L	87-106
March 5	at Charlotte	L	84-86
April 17	at Washington	L	104-106
- 2	2005-06 vs WIZAR	DS (1-	3)
Nov. 26	at Charlotte	W	100-82
Jan. 28	at Washington	L	97-107
March 14	at Charlotte	L	114-119
March 15	at Washington	L	99-107
	2006-07 vs WIZAR	DS (2-	2)
Dec. 1	at Washington	L	109-121
Dec. 27	at Charlotte	L	107-114
April 3	at Charlotte	W	122-102
April 4	at Washington	W	108-100
- 2	2007-08 vs WIZAR	DS (1-	3)
Nov. 21	at Charlotte	L	111-114*
Dec. 26	at Charlotte	L	104-108
Feb. 23	at Washington	W	95-110
March 8	at Washington	L	97-100
- 2	2008-09 vs WIZAR	DS (3-	1)
Dec. 23	at Charlotte	W	80-72
Jan. 10	at Washington	W	92-89
Feb. 11	at Charlotte	W	101-89
March 25	at Washington	L	93-95
	2009-10 vs WIZAR	DS (4-	0)
Nov. 28	at Washington	W	92-76
Feb. 9	at Charlotte	W	94-92
March 23	at Washington	W	95-86*
March 26		W	107-96

2009-10 vs WIZARDS (4-0)			
Nov. 28	at Washington	W	92-76
Feb. 9	at Charlotte	W	94-92
March 23	at Washington	W	95-863
March 26	at Charlotte	W	107-96

	2010-11 vs WIZARDS (2-2)							
Nov. 12	at Washington	W	93-85					
Dec. 20	at Washington	L	75-108					
Jan. 8	at Charlotte	W	104-89					
April 3	at Charlotte	L	91-97					

^{*} Overtime

2011-12 NBA KEY DATES

December 24	Rosters set for NBA Opening Day (6 p.m. ET)
December 25	Start of the 2011-12 NBA Season
December 25-January 6	Kia Motors NBA Tip-Off '11
February 6	10-day contracts may now be signed
February 10	All contracts are guaranteed for the remainder of the season
February 24-26	2012 NBA All-Star Game (Orlando)
April 11– 14	Portsmouth Invitational Tournament (Portsmouth, VA)
April 26	Regular Season ends
April 27	Rosters set for 2012 NBA Playoffs, 3 p.m. ET
April 28	2012 NBA Playoffs begin
April 29	NBA Early Entry Eligibility Deadline (11:59 p.m. ET)
May 30	2012 NBA Draft Lottery
June 12	2012 NBA Finals begin (possible move up to June 10)
June 18	NBA Draft Early Entry Entrant Withdrawal Deadline (5:00 p.m. ET)
June 28	2012 NBA Draft
July 11	NBA Teams May Begin Signing Free Agents

NBA CARES

NBA Cares is the league's global social responsibility program that builds on the NBA's long tradition of addressing important social issues. The NBA and its teams and players support a wide range of initiatives, programs and non-profit partners that strive to positively impact children and families around the world. As part of the league's mission to demonstrate leadership in social responsibility, NBA Cares reaches communities through philanthropy, hands-on service, and the creation of community legacy projects. Since the program's October 2005 launch, the league, its players, and its teams have donated more than \$165 million to charity, provided more than 1.7 million hours of hands-on service, and created more than 615 places where kids and families can live, learn, or play. NBA Cares reaches millions of children and adults through unique programs - including NBA/WNBA FIT and Basketball without Borders - that support education, youth and family development, and health and wellness. The league and its teams and players also promote environmental awareness and sustainability through NBA Green. During annual high-profile league events, including NBA All-Star and The Finals, NBA Cares initiates community outreach efforts to tap into the power of sport for positive social change. In addition, this year the league launched the NBA Cares Community Caravan, a year-round community and fan engagement program, through which the NBA family will reach more than 10,000 schools and community centers and touch the lives of more than 15 million fans. Thanks to strong partnerships with internationally recognized organizations - including KaBOOM!, Special Olympics, Boys & Girls Clubs of America, UNICEF, the Make-A-Wish Foundation, Global Business Coalition on HIV/AIDS, Tuberculosis and Malaria, and the UN Foundation – NBA Cares makes a positive and lasting impact in communities around the world. For more information about the NBA's latest community outreach efforts, please log on to: www.nbacares.com.





bobcats.com

BASKETBALL COMMUNICATIONS CONTACT INFORMATION

TIME WARNER CABLE ARENA, 333 E. TRADE STREET, CHARLOTTE, NC 28202

BASKETBALL COMMUNICATIONS GAME NIGHT OFFICE (704) 688-8864

BASKETBALL COMMUNICATIONS PRESS ROW PHONE (704) 688-8867

BASKETBALL COMMUNICATIONS FAX (704) 688-7864

Welcome to the 2011-12 season of the Charlotte Bobcats! Please familiarize yourself with the following guidelines and policies in order to ensure a quality work environment. Feel free to contact the Bobcats basketball communications department with any questions regarding these policies or for any other inquiries.

MEDIA PARKING

Media parking will be available in the lot at 501 East Trade Street (directly across Caldwell Street from the arena loading dock).

MEDIA ENTRANCE

The media entrance will open 2 1/2 hours prior to game time. Working media should enter Time Warner Cable Arena from Fifth Street, east of the Presbyterian Hospital Training Center. Upon entry, media should proceed downstairs to the media work areas.

PRESS ROOM

The press workrooms are located on the event level, near the locker rooms and interview room, and are open 2 1/2 hours before game time. Press room usage is limited to working media and game staff only. Telephones, wireless internet access, game notes, media guides, statistics, quotes and out-of-town scores are available in this area. Please use common courtesy in maintaining a quiet working environment in the press workrooms.

SINGLE-GAME CREDENTIALS

Media members wishing to cover a single game must submit their requests at least 48 hours prior to the intended game. Requests for games on Sunday, Monday or Tuesday must be submitted by Noon on the preceding Friday. Single-game credentials will be issued on a space-available basis. First-time requests must be in written form on company letterhead and submitted to Josh Rosen by e-mail (jrosen@bobcats.com) or fax (704-688-7864). Requests from foreign and international media should be submitted to Rachel Walsh of the NBA international public relations department at rwalsh@nba.com and must be received at least three business days prior to the intended game. Credentials can be picked up at the media entrance of the arena 2 1/2 hours prior to tip-off. Photo identification will be required when picking up credentials at the media entrance. Applying for credentials does not guarantee confirmation.

COACHES PREGAME & POSTGAME AVAILABILITY

Bobcats Head Coach Paul Silas will hold his pregame media session 90 minutes prior to tip-off outside the team's locker room for all home games, and he will conduct his postgame media session in the main interview room adjacent to the press workrooms. During postgame media sessions, priority must be given to those media on deadline (print and live broadcast), and interviews should be limited to game comments.

LOCKER ROOM ACCESS

Both the Bobcats and visiting team's locker rooms are located down the hallway from each other and the press work area. In accordance with NBA policy, both locker rooms will be open 90 minutes prior and close 45 minutes prior to tip-off. Following the game, locker rooms will open after a 10-minute cooling-off period. Only credentialed media will be allowed in the locker rooms. Still photography and autographs are not permitted in the locker rooms. Cell phones are also prohibited in the locker rooms, both before and after games.

PHOTOGRAPHERS

Season passes will be provided to accredited photographers from daily newspapers and television stations who cover the majority of Bobcats regular season home games. Photographers must be on assignment for a publication to be credentialed. No photography of any Bobcats game shall be released to any individual other than the entity for whom the pass was issued and subject to the rules governing such use as described on the reverse side of the credential. All photographers and TV cameramen must stay at least four feet behind the baseline at all times. Photographers must remain stationary and seated at all times, except at quarter breaks and halftime, and are not permitted on the court at any time during the game. Photographers are asked to keep courtside equipment to a minimum and leave all excess equipment and outside clothing in the small photo work room. Flashbulbs are not permitted at any time.

RUBBER LENS SHADES

In order to reduce the risk of injury to players, rubber lens shades are required for all still photographers, broadcasters, news and entertainment video and fillm crews who are authorized to shoot NBA game action. Any additional light sources or sun guns must either be removed or covered with bubble wrap.

SEATING

Home and visiting television positions will be on the main press table at courtside between the team benches. Radio positions are located in the upper center court section of 105. Writers will be located in section 105, below the radio broadcast position at center court. Additional seating is at the top of sections 107-112. A seating chart will be posted in the press room. The quarter play-by-play sheets and halftime and final box scores are distributed as quickly as possible to all locations.

SHOOT AROUNDS

Shoot arounds will take place at Time Warmer Cable Arena. All shoot arounds are closed to the media, with interviews following the shoot around period. Shoot around times are subject to change. Please call the basketball communications department for undated shoot around times.

PRACTICE POLICY

The Bobcats practice at the Presbyterian Hospital Training Center at Time Warner Cable Arena. Practices are closed to the public but open to the media for the final 30 minutes. Players and coaches are available immediately following practice for interviews. Media will have access to the press work areas on the event level while waiting for media availability. Please contact the Bobcats basketball communications department to confirm practice times and the availability of the players and coaches. Interviews intent on lasting longer than five minutes should be scheduled in advance with the Bobcats basketball communications department.



B.J. Evans
Director of Basketball Communications
(704) 688-8865 / bevans@bobcats.com

B.J. Evans begins his eighth season with the Charlotte Bobcats and his 18th year overall in professional and collegiate sports. Evans, who initially joined the Bobcats as Public Relations Manager in March 2004, oversees the organization's basketball and business publicity efforts and is the primary liaison between the team and the local, national and international media. He is also responsible for day-to-day media operations and coordinates press conferences and interviews for the team's players, coaches and front office staff.

Evans was named Director of Media Services in May 2006 and took over the department, which was later changed to Basketball Communications, in December of that year.

Prior to joining the Bobcats, Evans spent two seasons as Assistant Director of Sports Media Relations with the Miami Heat and was the Media Relations Manager for the former NBA D-League affiliate Asheville Altitude during the league's inaugural season, managing all of the team's media relations functions.

Evans served as Assistant Commissioner for Media Relations at the Mid-Eastern Athletic Conference (MEAC) for three seasons and served as an NCAA Committee Representative for the NCAA Women's Basketball Tournament from 1999-2001. Additionally, his experience includes stints as Sports Information Director and Game Operations Manager at North Carolina A&T State University and at the University of Maryland-Eastern Shore. During the 1996 Centennial Olympic Games in Atlanta, he served as Tribune Manager at the inaugural beach volleyball venue.

Evans and his wife, Kyle, have one daughter, Bailey, born in September 2011.



Josh Rosen
Basketball Communications Manager
(704) 688-8863 / jrosen@bobcats.com

Josh Rosen is in his fifth season with the Bobcats as Basketball Communications Manager after joining the organization in August 2007. Rosen assists with the team's day-to-day media relations efforts, including overseeing game-night media operations and credentialing, writing press releases and game notes, and fulfilling interview and statistical requests. Rosen also serves as editor of the Bobcats media guide and compiled the team's first-ever playoff media guide in 2009-10.

Prior to joining the Bobcats, Rosen spent more than four years at Street & Smith's SportsBusiness Daily, including two and a half years as Assistant Managing Editor. His previous experience also includes one season as Media Relations Coordinator for the Carolina Cobras of the Arena Football League and two seasons as Public Relations Assistant for the Charlotte Sting of the WNBA.

A native of Charlotte, Rosen is a 2002 graduate of the University of South Carolina, where he majored in sport and entertainment management and spent three seasons as a student manager for Coach Eddie Fogler's men's basketball team.

PLAYERS

BEAT MEDIA



Steve Martin Television Play-by-Play Announcer



Dell Curry Television Color Analyst



Stephanie Ready Television Sideline Reporter



Scott Lauer Radio Play-by-Play Announcer



Kalen Wright Television Director



Ken Neal Television Producer



J.P. Plant Assistant Television Producer



Ben Nelson Television Graphics Coordinator



Rick Bonnell Charlotte Observer



Steve Reed Associated Press



Richard Walker Gaston Gazette



Kent Smith Team Photographer

BOBCATS GAME NIGHT STATISTICAL CREW



Mark Arcilesi Shot Clock Operator



Laura Adkins Game Night Staff



Deandra Alex Game Night Staff



Emily Arceneaux Game Night Staff



Alexis Broome Game Night Staff



Paul Denny Statistician



Patrick Doughty
Public Address
Announcer



Jerry Duncan Game Night Staff



Kevin Earp Scoreboard Operator



Tony Folden Shot Clock/ Scoreboard Operator



Carlisle Hamrick Game Night Staff



Michael Harwood Official Scorer



David Hixon Statistician



Frank Kay Talent Stats



Monica Lewis Game Night Staff



Bill Magrath Talent Stats



Malinda Murray Statistician



Laura Sullivan Statistician



Richard Ward Game Clock Operator



It's all about balance.

Business strength. Accessibility. Quality of life. Find the right balance of all three in Charlotte USA. The location of choice for nine Fortune 500 headquarters and hundreds of successful businesses.

To learn more about opportunities available to your company through this winning economic development partnership, call 800,554,4373 or visit us at charlotteusa.com.







Cats Care, the Charlotte Bobcats Community Relations department, and the Cats Care Foundation are focused on serving three community initiatives: education, hunger, and wellness.

Mission Statement: The Charlotte Bobcats will bring positive and lasting change to our community through dynamic programming and a commitment to social responsibility in the areas of education, fitness, and youth and family development.

Players, coaches, members of the Bobcats ownership group, executive staff and employees are actively engaged in the community, volunteering the team's resources to serve a united commitment to the organization's three community initiatives.

EDUCATION

The Bobcats are motivated to assist with one of Charlotte's most important and significant issues; educating the community's children. Focused on literacy and driven to instill a love of learning, we hope to ensure that all kids are equally equipped to pursue their dreams by means of a quality education.

Education outreach activities include:

- Cool School Field Trip, presented by Jordan Brand
- · The Magic of Reading with Rufus, hosted by Rufus and presented by Vemma
- · All Stars in Achievement, presented by Wells Fargo
- Freedom Schools at Seigle Point
- · National Mentoring Month events
- . Black History Month events
- NBA Green Week events
- Charlotte Mecklenburg Schools Middle and High School Sports Scholarship Awards and Funding
- · Cats Care Day of Service



The Charlotte Bobcats recognize the significant prevalence of hunger impacting youth and families in the community. We believe it is essential for our team to join the fight against hunger in our community and partner with organizations providing meals for the youth and families in the far-reaching Charlotte area.

Hunger outreach activities include:

- · Second Harvest Food Bank partnership
- . Men's Shelter of Charlotte partnership
- Student Hunger Food Drive
- . Hoops and Hope Thanksgiving Dinner
- Dunk Hunger campaign and food drive
- The BackPack Program designed by Feeding America
- · Cats Care Day of Service





WELLNESS

The Bobcats organization actively works to broaden the belief that active lifestyles among youth promote overall health and well-being for the body, mind and soul. Providing clean facilities and refurbished landscapes where kids can play promotes wellness and helps motivate children to stay active. We place an emphasis on supporting programs that encourage kids to play, exercise, grow and give-back in a clean and healthy community.

Fitness and Recreation outreach activities include:

- NBA FIT programs
- · Fitness Rallies, presented by Presbyterian Hospital
- · Special Olympics Clinic
- Make a Wish support
- Boys and Girls Club programming
- Hospital Visits
- Day of Service event with Habitat for Humanity, presented by Husqvarna
- · Stay Active programs, presented by Blue Cross Blue Shield
- · Charlotte Mecklenburg Schools Middle and High School Sports Scholarship Awards and Funding
- · Cats Care Day of Service

SEASON OF GIVING

During November and December, the Bobcats embark on the Season of Giving.

Season of Giving outreach activities include:

- · Hoops and Hope Thanksgiving Dinner
- Dunk Hunger campaign and food drive, presented by Lance
- · Holiday Party for Kids
- · Salvation Army Toy Drop Off
- Feed the Children food and toiletry distribution
- · Players "adopting" underserved families

PLAYER NATION

The Player Nation ticket program is a community relations platform through which players and coaches purchase tickets that will be given to underserved area youth and non-profit groups. During the 2010-11 season, over 27,000 kids received tickets through the Player Nation program.

COMMUNITY PARTNERS

- · Charlotte Mecklenburg Schools
- · YMCA of Greater Charlotte
- · Big Brothers Big Sisters of Greater Charlotte
- Special Olympics North Carolina
- · Make-A-Wish of Central and Western North Carolina
- · Second Harvest Food Bank of Metrolina · Salvation Army of Greater Charlotte
- . United Way of Central Carolinas
- · Hands on Charlotte
- · Freedom Schools at Seigle Point
- · Public Library of Charlotte & Mecklenburg County
- · Mecklenburg County Parks and Recreation

CATS CARE FOUNDATION

The Cats Care Foundation is a 501(c)3 public charity. Special events and auctions are held throughout the year to raise money to help support programs that allow us to fulfill our commitment to education, fitness and recreation, and youth and family development.











On April 8, 2008, Bobcats Sports & Entertainment (BSE) announced a naming rights agreement had been reached with Time Warner Cable, in which the arena located in the heart of uptown Charlotte, North Carolina, was renamed Time Warner Cable Arena. Opened on October 21, 2005, with a sold-out performance by The Rolling Stones, Time Warner Cable Arena is home to the NBA's Charlotte Bobcats and AHL's Charlotte Checkers and will host almost 200 events in 2011-2012, including college and professional sports, major concerts and family shows.

Since opening its doors six years ago, Time Warner Cable Arena has played host to the biggest names in entertainment, including Bruce Springsteen, Bon Jovi, Paul McCartney, Aerosmith, Beyonce, U2, Lady Gaga, Taylor Swift, Prince, Billy Joel and Elton John. Over the years, Time Warner Cable Arena has also hosted multiple visits from family shows like the Ringling Bros. and Barnum & Bailey Circus, Disney on Ice, Monster Jam and the Harlem Globetrotters. College basketball has also quickly become a staple at the venue, with the CIAA, Southern Conference, ACC and NCAA all bringing their tournaments to the building, along with a bevy of regular season games. In 2011, the Jordan Brand Classic made the move from its former home in Madison Square Garden to Time Warner Cable Arena and will return in April 2012 to once again showcase the top high school players in the nation. In September 2012, Time Warner Cable Arena will proudly host the Democratic National Convention.

"Our goal is to make Time Warner Cable Arena the epicenter for sports and entertainment in the Carolinas," said BSE President and Chief Operating Officer Fred Whitfield. "We do that by attracting world class performances to this world class facility, and showcasing uptown Charlotte as one of the region's most vibrant and energetic destinations."

Designed to represent Charlotte's diverse urban culture as well as the city's strength and stability, Time Warner Cable Arena incorporates contemporary design elements that highlight a focus on creating an exciting future for the Queen City's residents. Fans and visitors alike find familiar reflections of their community in the form of public art and unique displays which pay tribute to the region's rich sports and commercial history.

BSE, which operates the city-owned building, set out to "wow" the community by providing a unique experience for guests while treating them to a superior level of amenities. The arena's most distinctive element is the 38-foot high, 36-foot wide, 80,000-pound scoreboard, created by Spurgeon Design Group and manufactured by Daktronics, which features a three-dimensional, backlit Charlotte city skyline that sits atop the center-hung display. The skyline "comes to life" through a 360-degree projection system that allows the sky to change at the touch of a button.

One of the arena's most unique attractions is Rock the Rooftop, a fan zone located on the Uptown Concourse. With an open view of the lower bowl, Rock the Rooftop provides the ultimate setting for indoor tailgating, complete with concessions, an interactive kids area and a 35-foot water tower that features a theatrically lit stage.

Ticket holder comfort is the hallmark of the Time Warner Cable Arena experience. The arena features 60 percent of its seating from baseline to baseline, providing guests with a unique feeling of closeness to the court, stage or ice. Generous seating and legroom is standard in every seat, and seating configurations for Time Warner Cable Arena were developed by incorporating the best elements from other NBA and NHL facilities.


Food is important to providing an emotionally engaging experience for guests, and highly regarded Charlotte food consultant John Sergi and Levy Restaurants prepare all the food offerings at Time Warner Cable Arena. Guests enjoy incredibly diverse menus with something for everyone, from fan favorites at general concessions and to the unexpected in Frontcourt, the arena's fine-dining restaurant. Pre-planned catering for business events or entertaining is also available, demonstrating again that Time Warner Cable Arena is committed to providing its guests with the best, regardless of where they are in the building.

Indoors or out, patrons of Time Warner Cable Arena are reminded of Charlotte's rise as a world class city. The outdoor Trade Street plaza features a large video screen to see coming attractions, a sizeable entertainment stage and access to the fully appointed Team Store where fans can purchase team apparel and gifts. As guests enter the four-story atrium located off the plaza, they are greeted by one part of the arena's major public art projects: a large colored-tile mural by artist Mike Mandel depicting the history of basketball in the Piedmont. Additional pieces of public art are located both inside and outside the building, and include the four lighted entry columns on Trade Street by artist Andrew Leicester, the main lobby's colorful terrazzo floor created by Thomas Sayre, photographic murals by local artist Tommie Robinson and three outdoor carved granite benches by Paul J. Sires.

Time Warner Cable Arena is a trademark of Time Warner Inc. used under license







Talented Individuals Create Brilliant Teams.



"When it comes to our patients and their families, teamwork sets our practice apart. We work together collectively to ensure you are getting exceptional service and results from all of our board certified physicians. Call today to schedule a consultation at one of our offices in Charlotte, Gastonia and Piedmont Plastic Surgery
Hickory, or visit us on the web at www.ppsd.com. Hickory, or visit us on the web at www.ppsd.com.





GASTONIA 704-866-7576 CHARLOTTE 704-542-2220 HICKORY 828-325-9849 HICKORY 828-261-2060



KOBALT. POWERED.

Put more "pow" in your power tools, All cordless 18V tools in our new professional-grade line work with 18V Kobalt Li-lon or NiCd batteries so you can power through the toughest project.



Available only at







CHARLOTTE BOBCATS

2011-12 SCHEDULE



		JAN	UARY:	2012		
St	M			TH.		SA Maria
MIA	L.,	CLE	NYK		ATL	IND
•	NYK	HOU	"	ATL	DET	EZW
18	CLE "	ORL	18		29	CHI
NJN	n	NYK	WAS	38	PHI	WAS
26	24	LAL				

FEBRUARY 2012							
31		Til	W	TH 7		SA	
			POR			PHX	
1		BOS			CHI	LAC	
12	PHI	14	MIN	18	TOR	11	
IND	21	. 11	IND	23	*	*"	
*	25	28	DET				

		MAI	RCH 2	012		7.71
S)	M	TU	W.		SAS	SA I
NIN	'	ORL	UTA		MIN	OKC "
*1	NOH	11	HOU	DAL	11	TOR
18	PHI	28	11	22	MIL	NIN III
25	805	31	MIN "	28	DEN	DET III

APRIL 2012						
SU	M	TU	W	TH	F	SA
'		TOR	ATL	,	MIL	ATL
-	WAS	CLE	"	DET	MIA	14
BOS	NOH	12	CHI	"	MEM "	,
SAL	WAS	24	ORL.	NYK **	27	31
19	36					
_						

TOMORROW

All times listed are Eastern and subject to chang

HOME AWAY









For ticket information please call 704.BOBCATS or visit bobcats.com

WATCH ON



LISTEN ON



