

2011 D.C. UNITED MEDIA GUIDE



dcunited.com



2011 SCHEDULE



Day	Date	Opponent	Time	Television
Sat.	March 19	Columbus	7:30pm	-
Sat.	March 26	@ New England	4:30pm	-
Sun.	April 3	@ Colorado	7:00pm	Galavision
Sat.	April 9	Los Angeles	7:30pm	-
Sat.	April 16	@ Toronto FC	4:00pm	-
Thu.	April 21	New York	8:00pm	ESPN2
Fri.	April 29	@ Houston	8:30pm	-
Wed.	May 4	Seattle FC	7:30pm	-
Sat.	May 7	FC Dallas	7:30pm	-
Sat.	May 14	Colorado	7:30pm	-
Sun.	May 29	@ Portland	5:00pm	-
Fri.	June 3	@ Los Angeles	11:00pm	-
Sat.	June 11	San Jose	7:30pm	-
Sat.	June 18	@ Real Salt Lake	9:00pm	-
Sat.	June 25	Houston	8:00pm	Galavision
Sat.	July 2	Philadelphia	7:00pm	-
Sat.	July 9	@ New York	7:30pm	-
Sat.	July 16	@ FC Dallas	9:00pm	-
Wed.	July 20	New England	7:30pm	-
Sat.	July 30	@ San Jose	10:30pm	-
Sat.	Aug. 6	Toronto FC	7:30pm	-
Sat.	Aug. 13	Vancouver FC	7:30pm	-
Thu.	Aug. 18	@ Chicago	9:00pm	ESPN2
Sun.	Aug. 21	@ Kansas City	7:00pm	Telefutura/Galavision
Sat.	Aug. 27	Portland	7:30pm	-
Sat.	Sept. 10	@ Chivas USA	10:30pm	-
Sat.	Sept. 17	@ Seattle FC	9:00pm	-
Wed.	Sept. 21	Chivas USA	7:30pm	-
Sat.	Sept. 24	Real Salt Lake	7:30pm	-
Thu.	Sept. 29	@ Philadelphia	8:00pm	ESPN2
Sun.	Oct. 2	@ Columbus	4:00pm	-
Wed.	Oct. 12	@ Vancouver	10:30pm	-
Sat.	Oct. 15	Chicago	7:30pm	-
Sat.	Oct. 22	Kansas City	7:30pm	-

Television note: At the date of print, the 2011 Comcast SportsNet television schedule had not been set. Visit dcunited.com/schedule for current scheduling information. **Radio:** All games to be broadcast on La Nueva 87.7 FM (Spanish).

Video and audio feeds and highlights available at dcunited.com

BROADCAST PARTNERS





CONTENTS

THE CLUB	3
D.C United Overview	4
Club History	6
Community Involvement	8
Front Office	9
THE TEAM	17
Technical Staff	18
2010 Roster	21
Player Bios	22
2010 SEASON	63
2010 MLS Season Review	64
2010 Lineups	66
2010 Statistics	68
2010 Game Summaries	70
HISTORY	89
2009 season	90
2008 Season	94
2007 Season	98
2006 Season	102
2005 Season	106
2004 Season	110
2003 Season	114
2002 Season	118
2001 Season	122
2000 Season	126

1996 Season	142
All-Time Cup Record	146
All-Time Friendlies	147
Individual Leaders	148
Year-by-Year Leaders	150
Single-Season Leaders	154
MLS Statistics	156
Postseason Statistics	159
Reserve Division Statistics	160
U.S. Open Cup Statistics	162
International Competitions Stats	165
Player Register	169
Transactions	176
Award Winners	180
All-Stars	181
International Appearances	182

185

MLS

Eastern Conference	186
Western Conference	188
Rules of Competition	191

MEDIA INFORMATION 195

RFK Stadium Maps	196
RFK Stadium Information	198
Media Directory	200
D.C. United Communications	204

CREDITS

1999 Season

1998 Season

1997 Season

Editors Contributors Photography Design & Layout Printer Doug Hicks, Boris Flores, Kyle Sheldon, Alex Caulfield Scott Herbert, Sean Ellenby, Jill Gurich Tony Quinn, Getty Images Alex Caulfield, Scott Herbert Multi-Ad

130

134

138

All statistics correct to October 23, 2010 © 2011 MLS. Major League Soccer properties used by permission. All rights reserved. 2011 – Tony Quinn/GettyImages/Elias Sports Bureau. For all things D.C. United, wisit the team's official website dcunited.com.

Nice Savings.



Some discounts, coverages, payment plans and features are not available in all states or all GEICO companies. Government Employees Insurance Co. • GEICO General Insurance Co. • GEICO Indemnity Co. • GEICO Casualty Co. These companies are subsidiaries of Berkshine Hathaway Inc. GEICO · Washington, DC 20076, GEICO Gecko image © 1999-2011, © 2011 GEICO

THE CLUB

2011 D.C. UNITED MEDIA GUIDE

D.C. UNITED OVERVIEW

D.C. UNITED

RFK Stadium 2400 East Capitol St. SE Washington, DC 20003 Phone: 202-587-5000 Fax: 202-587-5400



Executive Chairman President and CEO Executive Vice President General Manager

TEAM INFORMATION

Head Coach Assistant Coach Assistant Coach Team Administrator Head Athletic Trainer Assistant Athletic Trainer/ Head Strength Coach Equipment Manager Assistant Equipment Manager Team Operations Assistant Steve Olivarez

Will Chang Kevin Payne Stephen Zack Dave Kasper

Ben Olsen Chad Ashton Pat Onstad Francisco Tobar Brian Goodstein

Pete Calabrese David Brauzer

Tim Hall

TEAM MEDICAL INFORMATION

Team Doctor Team Dentist Team Optometrist Internal Medicine Team Chiropractor Team Physical Therapist Team Massage Therapist James Gilbert Emilio Canal Keith Smithson Tim Muir Hirad N. Bagy Gabriel Manoel Jennifer Roberts

STADIUM INFORMATION

RFK Stadium 2400 East Capitol Street, SE Washington, DC 20003

46,686 Capacity Field Size 72 yards x 110 yards 57,431 - MLS Cup 1997 Largest MLS attendance D.C. United v Colorado Rapids

TRAINING FACILITY

RFK Stadium Training Fields 2400 East Capitol Street, SE Washington DC 20003



VISITING TEAM HOTEL

Renaissance M Street Hotel 1143 New Hampshire Avenue, NW Washington, DC 20037 202-775-0800 www.renaissancemstreethotel.com

BROADCAST INFORMATION

Comcast SportsNet: Dave Johnson, Thomas Rongen La Nueva 87.7 FM (Spanish): Herbert Baires

PR DIRECTORY

Kyle Sheldon - Director, Marketing Communications Office: 202-587-5450 Cell: 571-334-8649 E-mail: ksheldon@dcunited.com

Alex Caulfield - Manager, Media Relations Office: 202-587-5429 Cell: 216-978-7212 E-mail: acaulfield@dcunited.com

4

CLUB HISTORY

1996 | 16-16-0 MLS Cup Champions, U.S. Open Cup Champions

The club's inaugural season in 1996 proved to be a fruitful one for the Black-And-Red. After a slow start in League play, United found the right balance and went into the postseason as the team to beat. They proved, however, to be the team that no one could beat, defeating the Los Angeles Galaxy 3-2 in overtime via a golden goal header by defender Eddie Pope to capture the first MLS Cup title on October 20. One title wasn't enough for the Blackand-Red that fall, as three days later United shut out the Rochester Raging Rhinos of the A-League (now the USL First Division) 3-0 to win the U.S. Open Cup, the country's oldest soccer tournament. The Black-and-Red became the first club to capture America's version of the "double."

1997 | 21-11-0

MLS Cup Champions, Supporters' Shield Winners

The team's second season was another banner year for United, as the team rolled through the regular season with a league-best record of 21-11. D.C. went a perfect 5-0 in the MLS Cup playoffs, which culminated in a 2-1 victory over the Colorado Rapids in MLS Cup '97 in front of a record – and rabid – home crowd of 57,431 at RFK Stadium.

1998 | 24-8-0 CONCACAF Champions' Cup champions, InterAmerican Cup champions

United failed to capture domestic honors for the first time in their short history, losing to the Chicago Fire 2-0 in MLS Cup '98. Though United would be disappointed on the home front, their previous success gave them the opportunity to seek honors on a larger stage. After reaching the semifinals of the CONCACAF Champions Cup in 1997, the Black-and-Red made it one step further to the finals in 1998, where they faced Mexican 'supercampeon' Toluca. A dramatic 1-0 victory at RFK Stadium not only gave the Black-and-Red their first international trophy, but also a chance for a second by earning a berth in the 1998 InterAmerican Cup. Legendary Brazilian side Vasco da Gama would be South America's representative, and they proved to be a formidable side after taking leg one of the championship at RFK Stadium by a 1-0 score. However, United shocked the Brazilian team, and much of the soccer world, by winning the away leg at Lockhart Stadium in Ft. Lauderdale by a 2-1 margin. Thanks to the pair of road goals, United broke the aggregate goals draw and came away with the InterAmerican Cup trophy and the title "Champion of the Americas." That contest proved to be a fitting farewell for head coach Bruce Arena, who left the District to conquer further international battles as the head coach of the United States Men's National Team.

1999 | 23-9-0 MLS Cup Champions, Supporters' Shield winners

The 1999 season would feature a new coach, as former Tampa Bay and New England head coach Thomas Rongen took over on the United sideline. The club still produced the same successful results its supporters now demanded, as the squad earned their second Supporters' Shield for the League's best regular season record (23-9) and once again represented the Eastern Conference in MLS Cup. Just as in 1996, MLS Cup '99 would feature the Black-and-Red and the Galaxy in Foxboro, but this time dramatics were not necessary as a pair of first half goals gave United a 2-0 victory and their third Alan I. Rothenberg Trophy in four seasons.

2000 | 8-18-6

For the first time in club history, United failed to qualify for post-season competition or capture any sort of hardware. The team managed a record of just 2-9-1 to start the season and never recovered from its early struggles, finishing last in the Eastern Division. The team's midseason 3-1 win over New-castle United at RFK Stadium was one of the rare positives in a difficult season. Another of the bright spots during the 2000 campaign was the debut of 16-year old midfielder Bobby Convey who at the time of his first game – 3/25 vs. LA Galaxy – was the youngest player to play in a MLS game.

2001 | 8-16-2

The 2001 campaign saw United supporters suffer another difficult year as the club finished last in the Eastern Division and missed out on the playoffs for a second consecutive season. For the second year in a row, United had a player debut as the youngest in League history when Santino Quaranta came on as a substitute against New England on 5/9. The 16-year old also became the youngest player to be named as a Player of the Week and a MLS All-Star.

2002 | 9-14-5

After two disappointing seasons, the United brass named former Miami Fusion head man Ray Hudson as the club's third head coach on January 8. Hudson saw his new club's push for the postseason last until the final match of the schedule, but the Black-and-Red missed out on the MLS Cup playoffs for the third straight season. 2002 did have some bright spots, however, with a trio of club and League firsts. Domestically, United hosted the 2002 MLS All-Star Game at RFK Stadium for the first time and also won the inaugural Atlantic Cup trophy in its yearly season series competition with New York. Internationally, the Black-and-Red became the first MLS side to travel to England when they defeated Tottenham Hotspur, 1-0, in a tribute match at the famed White Hart Lane in October.

2003 | 10-11-9

Following a third unsuccessful campaign, the club used the time before the start of the 2003 season to make drastic changes to the squad. U.S. National Team star Earnie Stewart was allocated to the club, bringing the veteran home from Holland, where he enjoyed unparalleled success for an American expatriate. Richie Williams, Eddie Pope and Jaime Moreno all headed north to join the MetroStars, while defender Mike Petke made the reverse journey to join the Black-and-Red. Former Indiana University standout and MLS All-Star Dema Kovalenko was also brought in to shake things up in the midfield, while his Fire teammate and

CLUB HISTORY CONTINUED

Bulgarian legend Hristo Stoitchkov was added as a player/coach. Though United struggled early in the season to pick up points, the off-season moves did pay off, as the club posted a regular season record of 10-11-9, sending the club back to the MLS Cup Playoffs for the first time since winning it all in 1999. However, a fourth MLS Cup was not in the cards and United fell to the Chicago Fire in the first round of the post-season.

2004 | 11-10-9 MLS Cup Champions

The beginning of 2004 saw an exciting time for the Black-and-Red, as Head Coach Peter Nowak and teen phenom Freddy Adu both joined the club in January. Nowak became the fourth United coach in team history, while Adu was the first overall selection in the MLS SuperDraft. Jaime Moreno returned to DC following a one-year stint with the MetroStars. After a 5-5-5 start during the first part of the MLS regular season, United began to buy into Coach Nowak's hardworking, aggressive and team-oriented strategy and finished the regular season with an 11-10-9 record. In the final game of the regular season, the team notched a thrilling 3-2 victory over the MetroStars that vaulted them past New York and into second place in the Eastern Conference standings. United carried their hot streak into the playoffs and dispatched of both the MetroStars in the first round and the New England Revolution in the Eastern Conference championship on the way to their fifth MLS Cup Championship game. Led by MLS Cup MVP Alecko Eskandarian, United went on to defeat the Kansas City Wizards 3-2 and capture their fourth MLS Championship. In all, United finished the season with nine victories in its last ten games while achieving the "Return to Glory.

2005 | 16-10-6

In 2005, after a middling beginning to the season, United rebounded and finished second in the Eastern Conference with a record of 16-10-6. The 16 wins were the most since 1999, when the team won 23 games. Jaime Moreno again led the Black-and-Red charge, notching 16 goals – tied for his career best. The year was also highlighted by appearances in the CONCACAF Champions' Cup, Copa Nissan Sudamericana and an international friendly versus the reigning English Premier League Champion, Chelsea FC. The club's MLS season ended with a disappointing loss in the first round of MLS Cup playoffs to the Chicago Fire.

2006 | 15-7-10

Supporters' Shield winners

D.C. United reasserted themselves as the best team in Major League Soccer in 2006, bringing home their third Supporters' Shield trophy with a 15-7-10 record. United started off the season in torrid form – going unbeaten from May 1 to July 29 – for a team-best 14 straight matches. Christian Gomez led the League's most potent offense, chalking up 12 goals and 11 assists on his way to the MLS MVP award. Other highlights for the year included a 4-0 victory over Scotland's Celtic FC, and an impressive 1-1 draw against the famous Real Madrid of Spain. The club's MLS season ended with a 1-0 loss in the Eastern Conference championship to the visiting New England Revolution.

2007 | 16-7-7 Supporters' Shield winners

Tom Soehn became the fifth head coach in United history after Peter Nowak left to become assistant coach with the U.S. Men's National Team. Soehn, who had served as an assistant under Nowak since 2004, got off to a slow start, beginning the season 0-3. The Black-and-Red, however, rebounded and for the second consecutive season had the most potent attack in MLS. United won its fourth Supporters' Shield, becoming the first team in League history to win the trophy in back-to-back years. The addition of Brazilians Luciano Emilio and Fred, along with veterans Jaime Moreno, Christian Gomez and Ben Olsen helped the team score 56 regular season goals. In August, Moreno scored his 109th career regular season goal, breaking the MLS record. He finished the season with 112 career goals. The season was also highlighted by the club's participa-tion in CONCACAF Champions' Cup, the inaugural SuperLiga and Copa Nisssan Sudamericana.

2008 | 11-15-4

U.S. Open Cup Champions

Though the 2008 season saw United add its 12th major piece of hardware to the trophy case, the campaign was largely a disappointment as D.C. missed out on the MLS Cup playoffs for the first time since 2002. After a 2-7 start in League play, the team found its groove through the middle part of the year, going 8-3-1 from May 4 until August 23. Unfortunately, injuries decimated Tom Soehn's side and the team's record down the stretch was a dismal 1-5-3. Matters were complicated by the most games in club history – an astonishing 47 fixtures. The team fell short in international competitions, failing to capture hardware in the CONCACAF Champions Cup, SuperLiga and CONCACAF Champions League. The lone bright spot was the team's second U.S. Open Cup championship, which was captured after a 2-1 win over the Charleston Battery of United Soccer League's First Division.

2009 | 9-8-13

Despite the fact that United made significant changes to the 2008 team, the Black-and-Red found itself at the end of the 2009 campaign without hardware and, for the second year in a row, out of the playoffs. The team collected a League-record 13 draws as it put together a League record of 9-8-13. The club began the season admirably and found itself in first place in the Eastern Conference at the midpoint of the season with a record of 5-2-8. As the summer wore on and the games piled up, D.C did not get the results it needed, managing a record of just 4-6-5 in the second half of the year. In other competitions, United also fell short. An impressive run in the U.S. Open Cup ended with a deflating 2-1 loss to the Seattle Sounders at RFK Stadium in the final. The team showed vast improvement in Champions League play, finishing the group stage with a 3-2-1 record, but failed to advance to the

2010 | 6-24-4

Steadying the ship in United's most tumultuous season, Ben Olsen took over as Interim Head Coach from Curt Onalfo on August 7 away to New England. The Black-and-Red showed marked improvement under Olsen, winning on August 22 2-0 over Philadelphia and beating eventual MLS Cup Champion Colorado 1-0 on the road on October 1. United also got to the semifinal round of the 2010 U.S. Open Cup, falling in extra time to Columbus. The lasting image of the 2010 capmaign was of club captain and 15-year MLS veteran Jaime Moreno taking his lap of honor around RFK Stadium on October 23 in his final match for D.C. United against Toronto FC. Moreno retired as MLS' all-time leading goal scorer with 133 tallies.

MAJOR DOMESTIC AND INTERNATIONAL TITLES

MLS Cup: 1996, 1997, 1999, 2004 Supporters' Shield: 1997, 1999, 2006, 2007 U.S. Open Cup: 1996, 2008 CONCACAF Champions' Cup: 1998 InterAmerican Cup: 1998

COMMUNITY RELATIONS

D.C. United continues to commit itself in 2011 to community-oriented initiatives throughout the metropolitan area that benefit the surrounding communities and expose the public, particularly the youth population, to the philanthropic ideals supported by the club.

UNITED'S 2010 COMMUNITY INITIATIVES INCLUDE, BUT ARE NOT LIMITED TO:

In-kind donations: D.C. United donates thousands of dollars worth of tickets, merchandise, autographed items and other paraphernalia each year to worthwhile non-profits and other organizations to assist with their fundraising efforts

Player appearances: D.C. United grants hundreds of player appearances each year to area organizations, from signing autographs to running clinics to championing causes

United Drives: D.C. United collects thousands of items from its players, staff and fans by holding community drives at each of its regular season home games; items collected range from new children's toys to used soccer equipment

UNITED FOR D.C.

Mission Statement: To champion educational, health and recreational programs and events that serve disadvantaged youth of greater Washington, D.C. by engaging the resources and skills of D.C. United and our community.

PROGRAMMING INCLUDES, BUT IS NOT LIMITED TO:

United Reads: United for D.C. supports childhood literacy and healthy lifestyles by adopting local elementary schools and creating reading corners at area health centers, thus providing books and other reading materials as well as celebrity readers to promote the fun of reading and the importance of exercising both your mind and body.

Kicks for Kids: United for D.C. provides the D.C. United "game-day experience" to thousands of underserved youth throughout the Greater Washington D.C. community through the provision of game tickets, meal vouchers and promotional items free-of-charge.

United Soccer Club: United for D.C. offers an after-school soccer program and equipment to elementary students in twelve locations throughout the Greater Washington D.C. area. United Soccer Club impacts more than 800 youth each year providing after-school training sessions and game opportunities with local leagues.

. The program emphasizes the importance of healthy lifestyle through proper nutrition and physical activity while also teaching life skills on and off the field. **Good Sport Program:** D.C. United operates a designated driver campaign at each home game to raise awareness about the need to have fun while being safe

D.C. United Soccer Geography: D.C. United sponsors a free geography lesson kit for 4th through 8th grade teachers, which uses the sport of soccer and the travel schedule of the team to educate students on important geography lessons

United Builds: D.C. United organizes volunteer outreach initiatives for its players, staff, fans and other partners as a way to further give back to the community

D.C. United Community Stars: D.C. United honors individuals who demonstrate a commitment to making their community a better place by accepting nominations from community members.



Pro-Active Contributions: United for D.C. sponsored an annual DC SCORES summer camp that served more than 50 middle school students. Its contributions support the expansion of the program into inner-city elementary schools in Washington, D.C.

For more information on any of D.C. United's community relations programs or on United for D.C., please visit www.dcunited.com, www.unitedfordc. org or contact D.C. United's Community Relations Department at 202-587-5000.

THE CLUB

David Cope

Skip Kruger

Ryan Forkenbrock

Danielle Osborne

Fred Matthes

Josh Cohen

FRONT OFFICE

ADMINISTRATION

Executive Chairman President and CEO Executive Vice President Executive Assistant to the President & CEO Manager HR and Finance Receptionist

William H.C. Chang Kevin J. Pavne Stephen Zack

Maria Paez Ellie Amaguaña Laura Muñiz

MARKETING COMMUNICATIONS

Sr. Vice President, Marketing Communications Director Marketing Communications Director, Multicultural Marketing Communications

Community Relations Director, Community Relations Executive Director, United for D.C

Program Manager, United for D.C. Program Manager, United for D.C

Digital Media Director, Digital Media Senior Web Developer Webmaster Video Producer

Marketing

Manager, Marketing Creative Director Coordinator, Marketing Coordinator, Grassroots Marketing

Media Relations Manager, Media Relations

Merchandising Director, Merchandising

OPERATIONS

Director, Operations Director, Operations Manager, Information Technology Carlos Saavedra Coordinator, Operations

SALES

Senior Director, Sales Director, Youth Programs Senior Corporate Programs Manager Sales Manager & Account Executive Account Executives

Sales Representatives

FINANCE

Chief Financial Officer Senior Accountant

Doug Hicks Kyle Sheldon Boris Flores Aprile Pritchet

Kate McPhail

Kat Cheshire

Michael Vaughan Cherubin

Mark McClure Oscar Merida Brandon Kalber Lee Burrows

Amanda Farina Ben Mahler Jamie Siegel

Andew Minucci

Alex Caulfield

Nathan Fry

Jason Amaguaña Jon Badke Kevin Donovan

Mike Harloff Scott Miller

Dan Giffin

Jim Hogan Sean Hooper Chris Jennings German Vivas Soctt Hawkins Brad Snook Chris Frady Bryan Jordan

Michael T. Williamson, CPA Andrew Skorupski

SPONSORSHIP

Senior Vice President. Business Development Senior Director. Corporate Partnerships Manager, Corporate Account Services Account Executive, Corporate Partnerships

CUSTOMER SERVICE & BOX OFFICE

Senior Director, Ticket Operations and Customer Service Manager, Box Office and Customer Service Customer Service Representative Caithlin Gorman Customer Service Representative Jessica Graham

TECHNICAL STAFF

General Manager Head Coach Assistant Coach Assistant Coach Team Administrator Head Athletic Trainer

Assistant Athletic Trainer/ Head Strength Coach Equipment Manager Assistant Equipment Manager Assistant, Team Operations Team Doctors

Team Dentist Team Optometrist

Team Massage Therapist

Team Chiropractor

Youth Development

Coordinator, Special Programs Coordinator, Youth Development Director, Camp Programs & Youth Coach Program Advisor & Camp Manager

Dave Kasper Ben Olsen Chad Ashton Pat Onstad Francisco Tobar Brian Goodstein. MS. ATC. CSCS

Pete Calabrese David Brauzer Tim Hall Steve Olivarez Andrew Parker, MD Chris Annunziata, MD, Commonwealth Orthopedic Associates Tim Muir, MD, Arlington Family Practice Emilio Canal, Jr., DDS, Keith Smithson, OD, Northern Virginia Doctors of Optometrv Jennifer Roberts, Pro Sports Massage Unlimited Hirad N. Bagy, United Chiropractic and Wellness Center

Judah Cooks Urbano Castro

Nolan Sheldon

Kendra Hansen



WILLIAM H.C. CHANG EXECUTIVE CHAIRMAN

William H.C. Chang purchased full ownership interest of D.C. United on October 21, 2009 and serves as Executive Chairman. He originally

purchased the team with Victor MacFarlane on January 1, 2007 from Anschutz Entertainment Group (AEG).

Chang also serves as Chairman of Westlake International Group and is the driving force behind the company's vision and direction. Westlake is a privately held diversified investment company with operations in the United States, China, Latin America, Japan, India, and Canada. Investments span private and public equities, including venture capital, professional sports, media and entertainment, emerging technologies, life sciences, supply chain management, and real estate. Chang is an active investor in early stage technology companies through his Edge Venture Capital Fund, with a particular focus on nurturing next generation mobile, social networking, new media and entertainment technologies.

Chang's associations and affiliations include: the Asian Business League (Founding Chairman); California Foundation on the Environment and the Economy (Director); California International Relations Foundation (Director); Chinese American Association of Commerce (Founder); City Club of San Francisco (Founding Governor); Harvard University (Asia Center and Committee on University Resources); The Asia Foundation (Trustee); and World President's Organization.

In addition to D. C. United, Chang is also on the Executive Committee of the ownership group of the San Francisco Giants Baseball Club and ATT Park.

Chang has a bachelor's degree in Economics from Harvard College in Cambridge, Massachusetts.



KEVIN PAYNE PRESIDENT AND CHIEF EXECUTIVE OFFICER

After careers as an awardwinning radio journalist in New York City and as a marketing and special events executive in Vail, CO. Kevin Pavne became

the National Administrator, and the Director of Marketing of the United States Soccer Federation in 1989. In 1991, he moved to New York and became the Executive Vice President and, ultimately, the President of Soccer USA Partners, which owned all marketing, broadcast and event promotion rights to the U.S. Men's National Team leading up to the 1994 and 1998 World Cups.

In 1994, Payne created the first ownership group for D.C. United and the team began Major League Soccer play in 1996. Since then, D.C. United has become the most successful team in United States professional soccer history, boasting 12 major domestic and international championships. For his tireless efforts to promote soccer in this country, Payne was awarded the prestigious Werner Fricker Builder Award by U.S. Soccer in February 2011.

He is a founding member of the MLS/SUM Board of Governors, Chairman of the Technical Committee for the U.S. Soccer Federation, is the Vice Chairman of the U.S. Soccer Foundation, and is a member of the FIFA Standing Committee for Club Football. Payne is also a founding board member of United for D.C., the Greater Washington Sports Alliance and is a member of the Federal City Council.



STEPHEN ZACK EXECUTIVE VICE PRESIDENT

Executive Vice President, Stephen Zack oversees all aspects of day-to-day business operations of D.C. United. A member of D.C. United since its incetion.

Zack was actively involved with the development of the D.C. United brand and marketing strategies. Formerly vice president of marketing, Zack was honored as the 1997 and 2000 MLS Marketing Executive of the Year and in 2006 was named the League's Executive of the Year. Zack serves as the President of United for D.C., the charitable foundation of D.C. United and is also a board member of the non-profit organization, DC Scores.

Prior to coming to D.C. United, Zack was a senior manager of events for Soccer USA Partners, the marketing agent for the United States Soccer Federation, where he was responsible for a range of activities related to the staging of 40 U.S. National Team exhibition matches from 1991-1995. For four years prior to his work with Soccer USA Partners, Zack worked on a variety of accounts for advertising agencies in Boston and New York.

Born March 5, 1965, Zack is a graduate of Syracuse University and lives in Potomac, MD with his wife Devora and sons, Elijah, Isaiah and Asher.



DAVID COPE SENIOR VICE PRESIDENT, BUSINESS DEVELOPMENT

David Cope joined D.C. United as the club's senior vice president of business development in December 2007. In this role he oversees the team's spon-

sorship properties, relying on more than 20 years of sales and marketing experience.

Cope came to United after serving as the director of business development and sales for DC Sports and Sponsorship Sales. Previously, he worked for the Washington Nationals from 2004-2005, where he was vice president of sales and marketing. Cope built and managed a 24-person sales and marketing team that started up the Nationals in a mere 148 days. With the Nationals, he oversaw marketing, promotions, ticket sales and operations, broadcasting and sponsorship elements. Cope's efforts were key to the team's successful year and resulted in 2,700,000 tickets sold during the Nationals' inaugural season. Cope is no stranger to the D.C. sports scene, having broken into the industry selling tickets for the Baltimore Orioles. There, he later served the team as director of marketing and advertising. After seven years with the Orioles, Cope helped launch the Sports Business Daily. He later became General Sales Manager of Washington Sports and Entertainment, before stints as vice president of marketing and sales with the Baltimore Ravens, executive vice president with the Washington Redskins, and co-founder and principal of GILCO Sports & Entertainment Marketing, LLC.

Cope graduated from Stetson University in Deland, FL with a degree in Sports Marketing and a minor in Business. He has three children, Talie, Harris and Charlie, and resides in Rockville, MD.



MICHAEL WILLIAMSON CHIEF FINANCIAL OFFICER

Michael Williamson joined D.C. United in 2007 in the role of Chief Financial Officer. As the club's CFO, Michael oversees all accounting, financial,

cash management, budgetary and reporting aspects of the organization, as well as reporting this information to team department heads and the team owners. In addition, he is responsible for the development and implementation of the team's financial planning and budget process. He also recommends and implements internal control policies and procedures. Williamson is regularly involved in key strategic decision making of the club.

Prior to his time at D.C. United, Williamson worked at the U.S. Soccer Federation Foundation first as the Director of Finance and subsequently as their Chief Financial Officer. His responsibilities included overseeing all aspects of the financial management of the Foundation, reporting of the financial condition to the Foundation's Soard of Directors, and monitoring of the Foundation's \$75 million of investments. He also gained extensive experience with Johnson Lambert & Co. as a senior in their Audit department. At the public accounting firm his clients represented a wide spectrum of society, including the Washington Tennis and Education Foundation, Friendes of the National Zoo, National Association of Manufacturers, Frontier Insurance Company, and B'nai B'rith International. Williamson also worked at MBNA America for five years.

Williamson graduated from the University of Delaware with a Bachelor of Science in Accounting and received his CPA certification from the Virginia Board of Accountancy. Various seminars and memberships keep him at the forefront of the accounting and financial community. Williamson is a member of the American Institute of CPA's, and previously held a seat on the Finance and Business Operation's Section Council of the American Society of Association Executives. In addition, he has served on various nonprofit Boards and currently is the Treasurer for United for DC. Williamson is also the financial expert on the American Association for Justice Audit Committee and is a faculty member of the Georgetown Sports Industry Management program.

Williamson currently resides in the District of Columbia.

DOUG HICKS

SENIOR VICE PRESIDENT, MARKETING COMMUNICATIONS

As Senior Vice President, Marketing Communications, Doug Hicks oversees all D.C. United marketing and public relations activities,

broadcasting initiatives, digital programming and community relation's endeavors.

Entering his tenth season with the club, Hicks' notable achievements include establishing the club's first multi-year television broadcasting deal, signing the first English radio broadcast partner, overseeing the expansion of the D.C. United Spanish Radio network and facilitating the dynamic growth of dcunited.com.

Acknowledging the quality relationships built with local and national media, Major League Soccer honored his department four consecutive years (2004-2007) with the Team Public Relations Award. United has also earned two League community relations honors under his supervision. Hicks serves on the board of United for D.C., the charitable foundation developed by D.C. United to advance the educational and social welfare opportunities for the area's youth.

Hicks joined United during the 2001 season, bringing with him eight years of public relations and marketing experience with the Washington Wizards (NBA) and Washington Capitals (NHL).

Hicks attended James Madison University before finishing his studies at George Mason University. He and his wife Carrie reside in Arlington, VA with their son Jozy.

D.C. UNITED FRONT OFFICE



Ellie Amaguaña Human Resources & Finance Manager



Jason Amaguaña Director, Operations



Lee Burrows Video Producer



Urbano Castro Coordinator, Youth Development



Alex Caulfield Manager, Media Relations



Kat Cheshire Coordinator, Programs



Josh Cohen Manager, Box Office



Judah Cooks Coordinator, Special Programs



Kevin Donovan Coordinator, Operations



Amanda Farina Manager, Marketing



Boris Flores Director, Multicultural Marketing Communications



Ryan Forkenbrock Manager, Corporate Account Services



Chris Frady Sales Representative



Nathan Fry Director, Merchandising



Dan Giffin Senior Manager, Corporate Programs



Caithlin Gorman Customer Service Representative



Jessica Graham Customer Service Representative



Kendra Hansen Program Advisor & Camp Manager



Mike Harloff Senior Director, Sales



Scott Hawkins Account Executive



Jim Hogan Sales Manager & Account Executive



Sean Hooper Account Executive



Chris Jennings Account Executive



Bryan Jordan Sales Representative



Bradon Kalber Webmaster

THE CLUB



Skip Kruger Senior Director, Corporate Partnerships



Ben Mahler Creative Director



Fred Matthes Director, Ticket Operations & Customer Service



Mark McClure Director, Digital Media



Kate McPhail Executive Director, United for D.C.



Oscar Merida Senior Web Developer



Scott Miller Director, Youth Marketing



Andrew Minucci Coordinator, Grassroots Marketing



Laura Muñiz Receptionist



Danielle Osborne Account Executive, Corporate Partnerships



Maria Paez Executive Assistant to the President & CEO



Aprile Pritchet Director, Community Relations



Jon Radke Director, Operations



Carlos Saavedra Manager, Information Technology



Kyle Sheldon Director, Marketing Communications



Nolan Sheldon Director, Camp Programs & Academy Coach



Jamie Siegel Coordinator, Marketing



Andy Skorupski Senior Accountant



Brad Snook Sales Representative



Michael Vaughn Cherubin Program Manager, United for D.C.



German Vivas Account Executive





Get off the couch and get in the game.



You are the controller.



Game and system sold separately.



THE TEAM



DAVE KASPER GENERAL MANAGER

Dave Kasper joined D.C. United in 2002 after a stint with the New England Revolution where he served as the Director of Business

Development.After five years as United's Technical Director, he was named the club's General Manager in September 2007.

Under his watch, United captured the 2004 MLS Cup, two Supporters' Shields (2006 & 2007) and the 2008 U.S. Open Cup title.

As the team's GM, Kasper works closely with the coaching staff in identifying and signing talent, developing a draft strategy, creating closer ties to foreign club teams, and managing all player transactions. He also oversees the direction of the club's youth development efforts including the D.C. United Academy and the Super Y-League program. Kasper has a wide variety of soccer experience as a player, coach and front office executive.

During his playing career, Kasper was a standout forward at the University of Maryland, earning All-ACC honors while also serving as a member of the U.S. Under-20 National Team. He played professionally for the Milwaukee Wave (1989-90) and the Pittsburgh Stingers (1990-94) and transitioned into the first men's head soccer coach for Duquesne University in 1994. In 1998, Kasper was hired as the first Vice-President and General Manager of the Pittsburgh Riverhounds (USL-1). The following year, Kasper led the organization to the playoffs and to Organization of the Year honors.

Kasper is actively involved in the Leukemia Society's successful Kicks for Cancer program.



BEN OLSEN HEAD COACH

Olsen's coaching career began prior to the 2010 MLS campaign as an assistant under Curt Onalfo. Midway through the 2010 campaign,

Olsen stepped into the breach to replace Önalfo, making his debut as Interim Head Coach on August 7 at New England. Olsen won his first match in charge on February 22 against Philadelphia in a 2-0 triumph. Following improved play under the former United captain, Olsen was hired permanently as Head Coach on November 29, 2010. At 33-years-old, he is currently the youngest coach in Major League Soccer, having retired from the Black-and-Red on November 24, 2009.

As a player, Olsen was amongst the club's all-time leaders in several key categories at the time of his retirement – second in games played (221), minutes played (17,098) and game-winning goals (13), third in assists (49) and shots on goal (155), and seventh all-time in goals (29). Arguably the most popular player in United history, the midfielder won eight total trophies while in DC, including two MLS Cups (1999 & 2004). He was a two-time All-Star (1998 & 1999), the 1988 MLS Rookie of the Year, the 1999 MLS Cup MVP, the 2003 USSF Humanitarian of the Year and was named to the MLS Best XI in 2007.

In addition to his storied career with United, Olsen also had an illustrious career with the U.S. Men's National Team. He made his full international debut against Australia on November 6, 1998. His first goal for the U.S. came in just his second international game when he tallied against Chile on February 21, 1999. In 2000, he was part of the team that reached the bronze medal game at the Sydney Olympics before falling to Chile. Olsen was selected to the 2006 World Cup team and played 51 minutes in the team's final match against Ghana. All told, the midfielder earned 37 caps and six goals with the U.S. Men's National Team.

Prior to his professional career, from 1995-97, Olsen spent three seasons at the University of Virginia. During his time with the Cavaliers, the team posted a 56-8-8 record. All told, the midfielder compiled 34 goals with 41 assists and started and played every game (69) of his collegiate career. After his junior season, he was named the 1997 Soccer America Player of the Year and was a finalist for the Hermann Trophy. He was also named as the ACC Tournament MVP and selected to the NSCAA All-American first-team after his senior year.



CHAD ASHTON ASSISTANT COACH

Chad Ashton rejoins United's bench following a season as the club's Technical Director in 2010. Ashton was first introduced as an Assis-

tant Coach on January 17, 2007 and helped guide the team to the Supporters' Shield in his first season. He helped the team capture the 2008 U.S. Open Cup during his second year.

Ashton joined United after ten seasons as the Head Coach of men's soccer at University of Denver, where he compiled a record of 85-85-14, ranking him as the second most winning coach in school history. In 2006, he was named Mountain Pacific Sports Federation Co-Coach of the Year after guiding the Pioneers to an 11-5-2 record. It was his second Coach of the Year honor, having also won the award in 2004. Throughout the 1990's, Ashton played professionally with Colorado Foxes of the American Professional Soccer League, the Wichita Wings of the National Professional Soccer League and MLS' Dallas Burn.

Ashton was a very accomplished player in the college ranks. As a midfielder at the University of North Carolina, he was selected to the All-ACC team three times. He finished his collegiate career in 1989 as the Tarheels' all-time leader in assists with 43, a record he still holds. Ashton also helped UNC to two NCAA tournament appearances, including a berth in the 1987 Final Four. In high school, he was selected as the Colorado High School Player of the Year in 1986.



PAT ONSTAD ASSISTANT COACH

Widely considered to be one of the top goalkeepers in Major League Soccer history, Pat Onstad joins the D.C. United coaching ranks for the 2011 season.

Onstad was a stalwart in goal, playing with Houston and San Jose for a combined eight seasons. The 43-year old is the League's all-time leader with a goals-against average mark of 1.12 (minimum 10,000 minutes played). With the Dynamo, Onstad started 136 regular season matches, helping the club win back-to-back MLS Cup titles in 2006 and 2007. Most recently, Onstad started 23 regular season games for Houston in 2010, registering four shutouts in 2,070 minutes on the field. During the 2006 campaign, Onstad played every minute of every match, barring a single U.S. Open Cup fixture. Following a 1-1 draw with New England in the 2006 MLS Cup Final, Onstad helped the Dynamo win its first title through a stunning display in the penalty shootout. In 2007, Onstad led the League with a 0.82 goals against average mark, finishing second in shutouts with 11. In the MLS Cup Final at RFK Stadium that season, the Vancouver native made seven saves.

Before his time in Houston, Onstad was a member of the San Jose Earthquakes, helping the club to raise its second MLS Cup in 2003 during his first season in the League. That same year, Onstad took home the MLS Goalkeeper of the Year Award and a spot on the MLS Best XI squad. He would replicate this feat in 2005, helping San Jose earn a Supporters' Shield as the club went undefeated at home. Onstad also led the League in shutouts (12), goals-against average (0.97), and wins (18).

The Canadian international earned 57 caps throughout his career, most all-time for Canadian goalkeepers. Onstad recorded a record 21 shutouts for his country, and he is the longest-serving member of the squad in Canadian National Team history. Onstad made his debut on February 18, 1988 against Bermuda in a 0-0 draw. In total, the former Houston goalkeeper represented Canada in 15 FIFA World Cup qualification matches across three separate qualifying campaigns. Onstad's final appearance for his country came in May of 2010 in a friendly against Argentina.

At the club level, Onstad began his career in 1987 with the Vancouver 86ers, and he played for a variety of clubs before his rise in MLS, including the Montreal Impact, Rochester Rhinos, and Scotland's Dundee United.

TECHNICAL STAFF



Francisco Tobar Team Administrator



Brian Goodstein MS, ATC, CSCS Head Athletic Trainer



Pete Calabrese Assistant Athletic Trainer / Head Strength & Conditioning Coach



David Brauzer Equipment Manager



Tim Hall Assistant Equipment Manager



Steve Olivarez Assistant, Team Operations

YOUTH DEVELOPMENT



Judah Cooks Coordinator, Special Programs



Urbano Castro Coordinator, Youth Development



Nolan Sheldon Director, Camp Programs & Academy Coach

2011 D.C. UNITED ROSTER

No. 1 3 4 5 6 7 8 9 10 11 12 3 14 15 16 7 8 9 10 11 12 23 24 23 25 28 30 5	Name Steve Cronin Rodrigo Brasesco Marc Burch Dejan Jakovic Kurt Morsink Stephen King Branko Boškovic Charlie Davies Dax McCarty Joseph Ngwenya Jed Zayner Chris Pontius Andy Najar Ethan White Josh Wolff Conor Shanosky Devon McTavish Clyde Simms Daniel Woolard Chris Korb Perry Kitchen Santino Quaranta Bill Hamid Junior Carreiro Ercot	Pos. G D D D M M F D M F D M F D M F D M F D M F G K M M M M M M M M M M M M M M M M M M	Ht. 6-3 6-0 6-2 5-8 6-0 5-7 6-1 5-7 6-1 5-7 6-1 5-7 6-1 5-8 0 5-8 6-9 9 6-4 5-9 6-1 5-9 6-1 5-9 6-2 5-9 6-2 5-9 6-2 5-9 6-2 5-8 5-9 6-2 5-8 5-7 6-0 5-7 6-2 5-8 5-7 6-0 5-7 6-2 5-8 5-7 6-0 5-7 6-2 5-8 5-7 6-0 5-7 6-1 5-8 6-0 5-7 6-2 5-8 6-0 5-7 6-2 5-8 6-0 5-7 6-2 5-8 6-0 5-7 6-2 5-8 6-0 5-7 6-2 5-7 7 5-7 6-2 5-7 6-2 5-7 6-2 5-7 6-2 5-7 7 5-7 6-2 5-7 7 5-7 6-2 5-7 7 5-7 7 5-7 7 5-7 7 5-7 7 5-7 5-7 5	Wt. 200 165 181 178 163 153 172 165 168 152 175 168 150 183 160 183 160 183 160 185 160 185 160 160 182 225 150	DOB 5-28-83 1-23-86 5-7-84 7-16-85 6-27-84 3-6-86 6-21-80 6-25-86 4-30-87 3-30-81 12-13-84 5-12-87 3-16-93 1-1-90 2-5-77 12-13-91 8-8-84 8-21-82 5-22-84 10-8-87 8-21-82 5-22-84 10-8-87 10-2-59 10-14-84 11-25-90 7-26-91 9-10-75 9-10 7-26-91
35	Fred	M	5-7	150	8-19-79

ALPHABETICAL ROSTER

No. 8 3 4 30 1 9 35 28 5 7 23 22 10 18 6 14 11 35 25 7 23 22 10 18 6 14 19 5 7 23 22 10 18 5 7 23 5 7 23 5 7 23 5 7 23 5 7 23 5 7 23 5 7 23 5 7 23 5 7 23 5 7 23 5 7 23 5 7 23 5 7 23 5 7 23 5 7 23 5 7 23 5 7 23 25 7 23 25 7 23 25 7 23 25 10 11 11 13 10 10 10 10 10 10 10 10 10 10	Name Branko Boškovic Rodrigo Brasesco Marc Burch Junior Carreiro Steve Cronin Charlie Davies Fred Bill Hamid Dejan Jakovic Stephen King Perry Kitchen Chris Korb Dax McCarty Devon McTavish Kurt Morsink Andy Najar Joseph Ngwenya Chris Pontius Santino Quaranta	Age 30 25 26 19 27 24 31 20 25 24 18 23 23 26 26 17 29 23 26	Pronuncia boss-COE brass-SES BIRCH cah-RARE CRONE-in DAVE-eas fred Ah-meed DAY-on YA king kitch-in CORB MAC-cart DEV-un m more-sink na-HARR in-GWEN- PON-tee-u san-TEE-0
14 11	Andy Najar Joseph Ngwenya	17 29	na-HARR in-GWEN-
25 17 19 15 16 21	Conor Shanosky Clyde Simms Ethan White Josh Wolff Daniel Woolard	19 28 21 33 26	san-TEE-n shan-OSC SIMMS white wulf wulf-ERD
12	Jed Zayner	26	zay-NUR

Pronunciation boss-COE-vitch brass-SESS-COE BIRCH cah-RARE-oh CRONE-in DAVE-ease fred Ah-meed DAY-on YA-ko-vich king kitch-in CORB MAC-car-tee DEV-un mc-TAV-ish more-sink na-HARR in-GWEN-YA PON-tee-us san-TEE-no qwa-RAHN-ta shan-OSCK-kee SIMMS white wulf wulf-ERD var-NUR

Fair Oaks, CA-Montevideo, Uruguay Cincinnati, ÓH Etobicoke, Ontario, Canada San Jose, Costa Rica Medford, NJ Ba ka Topola, Serbia Manchester, NH Orlando, FL Plumtree, Zimbabwe Valparaiso, IN Yorba Linda, CA Choluteca, Honduras Kensington, MD Atlanta, GA Sterling, VA Winchester, VA Jamestown, NC Bedford, TX Gates Mills, OH

Indianapolis, IN

Baltimore, MD Annandale, VA Belo Horizonte, Brazil Belo Horizonte, Brazil

Birthplace

Fair Oaks, CA

Manchester, NH

Annandale, VA Karlovac, Croatia Medford, NJ

Indianapolis, IN

Cleveland, OH

Orlando, FL

Ba ka Topola, Serbia

Montevideo, Uruguay Cincinnati, OH

Belo Horizonte, Brazil

Belo Horizonte, Brazil

Winchester, VA San Jose, Costa Rica

Choluteca, Honduras Plumtree, Zimbabwe

West Covina, CA

Baltimore, MD

Pittsburgh, PA

Bedford, TX

Valparaiso, IN

Greensboro, NC

Kensington, MD

Stone Mountain, GA

Hometown

College

Santa Clara University

University of Maryland University of Alabama-Birmingham James Madison University University of Maryland

Boston College University of North Carolina Coastal Carolina University Indiana University University of California-Santa Bárbara

University of Maryland University of South Carolina

West Virginia University East Carolina University Midwestern State University University of Akron University of Akron

--

Previous Club

SK Rapid Vienna (Austria) Racing Club (Uruguay) Columbus Crew Nautico (Brazil) Portland Timbers Sochaux (French Ligue 1) Philadelphia Union D.C. United Youth Academy Red Star Belgrade (Serbia) Seattle Sounders FC University of Akron University of Akron FC Dallas West Virginia University Kansas City Wizards D.C. United Youth Academy Houston Dynamo Univ. of California-Santa Barbara New York Red Bulls D.C. United Youth Academy Richmond Kickers (USL-1) University of Maryland Sporting Kansas City Carolina RailHawks (NASL) Columbus Crew



BRANKO BOŠKOVIC | #8

Position Midfielder Height: 6-0 Weight: 172 DOB: 6-21-80 Hometown: Birthplace: College: Previous Club: Backa Topola, Serbia Backa Topola, Serbia

SK Rapid Vienna (Austria)

MLS EXPERIENCE

2010: Signed as a Designated Player on 6/14, Boškovic appeared in 13 matches and started eight for D.C. in 2010. The midfielder joined United from Rapid Vienna, one of the most successful sides in the Austrian Bundesliga. Boškovic was in and out of the Black-and-Red side after his midseason arrival because of his duties as captain of the Montenegrin national team, which enjoyed a 3-10 record in UEFA Euro 2012 qualifying during the course of the MLS season. Though Boškovic did not register any League goals in 2010, his deft playmaking ability was obvious, and he scored United's opening goal in the U.S. Open Cup quarterfinal against Harrisburg on 7/21.

OTHER PROFESSIONAL EXPERIENCE

2006-2010: After three seasons in France, Boškovic made a move to Rapid Vienna of the Austrian Bundesliga. Joining the club in January of 2006, he faced a tough task to break into the first team at his new club, but managed to score two goals in 12 first team appearances in his inaugural season. The 2007-2008 campaign saw him return to top form, as he featured regularly in the Rapid midfield, scoring eight goals as the team went on to win the Austrian league championship. During his time with Rapid, Boškovic played in 122 matches, scoring 24 goals in all competitions.

2003-2005: Following his exploits with Red Star, the midfielder moved to French giants Paris Saint-Germain in the summer of 2003. Although minutes were harder to come by with the Ligue 1 club, Boškovic did manage to make 24 first team appearances in his first season, scoring three goals. He made 12 appearances the next season before joining Troyes on Ioan for the 2005-06 campaign.

1999-2003: In his first full season with Red Star, Boškovic appeared regularly in the first team, scoring nine goals as he helped the Belgrade side win the Serbo-Montenegrin Football League title – ending a rare five-year title drought for the club. The following season, Boškovic was once again an essential part of the team, as Red Star won its second consecutive league title. Appearing in 32 games during the season, he contributed another inne-goal campaign, and helped the team win its second Serbo-Montenegrin Cup in three years. In 2002 Boškovic helped Red Star to win its third Serbo-Montenegrin Cup in four years. During the 2002-2003 campaign, the talented playmaker etched his name into the modern history of Red Star, as he scored against Lazio in the UEFA Cup. In total, Boškovic made 123 league appearances for Red Star, scoring 30 times for the Serbian club.

1996-1998: Boškovic made his professional debut with FK Mogren of Budva, Montenegro. He played at the lower-division club for two-and-a-half seasons before moving to Red Star Belgrade in the winter of the 1998-1999 campaign.

INTERNATIONAL EXPERIENCE

2010: Boškovic was frequently called up to the Montenegrin national team, playing in all of Montenegro's UEFA Euro 2012 qualifiers and helping the team to a 3-1-0 tournament record. Boškovic captained his country on 10/12 against England at Wembley Stadium.

2002-2010: Boškovic was in the lineup for the first-ever international game for Montenegro against Hungary in 2007 after the nation gained independence from Serbia. He has since played 18 times for the country, earning the captaincy during the country's 2010 FIFA World Cup qualifying campaign... He also played on 12 occasions for the former Federal Republic of Yugoslavia, making his debut in 2002.

ACQUIRED

Signed on 6/14/10 as a Designated Player.

THE TEAM

YEAR TEAM 2010 D.C. United	GP 13	GS 8	MIN 771	G 0	A 0	SHT 20	SOG 7	FC 7	FS 8	OFF 2	CK 19	C 1	E 0
OPPONENT Chicago Chivas USA Colorado FC Dallas Houston Los Angeles New England Philadelphia Real Salt Lake Seattle Toronto FC	GP 1 1 1 1 1 2 1 1 1 2 1 2 2 2 2 2 2 2 2	GS 0 1 1 1 1 0 1 1 0 1	MIN 12 90 90 77 90 62 69 65 90 18 108	G 0 0 0 0 0 0 0 0 0 0 0	A 0 0 0 0 0 0 0 0 0 0 0	SHT 1 3 1 2 1 3 0 5 1 2	SOG 1 0 1 1 2 0 0 1 0 1 0	FC 0 1 0 2 0 2 0 1 1 0	FS 0 3 0 2 0 1 0 1 0 1	OFF 0 0 0 0 1 0 0 0 0 0 1	CK 4 5 4 0 0 1 1 0 0 4	C 0 0 0 0 0 0 0 0 0 0 0	E 0 0 0 0 0 0 0 0 0 0 0
MONTH July August September October	GP 3 4 3 3	GS 1 4 1 2	MIN 125 301 153 192	G 0 0 0 0	A 0 0 0 0	SHT 6 5 3 6	SOG 1 3 2 1	FC 2 2 2 1	FS 1 4 2 1	OFF 1 0 1 0	CK 1 6 1 11	C 1 0 0	E 0 0 0

 October

 Regular-Season Game Highs:

 Shots on Goal
 2, Aug. 7, 2010, DC at NE

 Shots
 5, July 31, 2010, DC at RSL

 Fouls Committed
 2, 2 times, last: Sept. 25, 2010, DC vs. HOU

 Fouls Suffered
 3, Aug. 29, 2010, DC at CHV



RODRIGO BRASESCO | #3

Postion: Defender Height: 5-10 Weight: 165 DOB: 1-23-86 Hometown: Birthplace: College: Previous Club: Montevideo, Uruguay Montevideo, Uruguay

Racing Club (Uruguay)

OTHER PROFESSIONAL EXPERIENCE

2010: Playing for Racing Club in his native Montevideo, Uruguayan defender Rodrigo Brasesco featured prominently for his hometown team in 2010. Helping Racing to the top of the Primera Division in the Apertura, Brasesco featured in all 15 League matches, while also playing an important role in Racing's Copa Libertadores campaign. In South America's premier club football tournament, Brasesco played in all eight Copa Libertadores fixtures, helping Racing to advance from the qualifying rounds and into the group stage against the likes of Corinthians (Brazil) and Independiente Medellin (Colombia). 2009-2010: Over the course of Racing's two-term season, the Primera Division Apertura and Clausura, Brasesco featured in 24 matches (23 starts) for his club, registering 2,106 minutes of play.

2004-2008: Brasesco launched his professional career with Uruguayan Segunda Division side Institución Atlética Sud América. From 2004 through 2008 Brasesco featured for the small Montevideo club.

ACQUIRED

Signed on 1/10/10.



MARC BURCH | #4

Position: Defender Height: 6-0 Weight: 181 DOB: 5-7-84 Hometown: Birthplace: College: Previous Club: Cincinnati, OH Cincinnati, OH University of Maryland Columbus Crew

MLS EXPERIENCE

2010: Though he played the full 90 minutes in each of his starts for United, Burch featured just four times in MLS play for the Black-and-Red due to injury. The American defender suffered damage to his right foot in late February and managed to come back later in the year, but he re-aggravated the injury on 9/1 in the U.S. Open Cup semifinal at RFK Stadium against the Columbus Crew. Burch needed surgery after each incident and did not play again in 2010 after the September knock.

2009: Marc Burch picked up right where he left off the 2008 season. As a consistent starter in the defensive line, he collected a goal and two assists throughout the course of the campaign. Burch played in 26 League matches (25 starts) and totaled over 2,100 minutes of play. Though he missed nearly a month late in the season with an ankle injury, Burch appeared in 32 games (30 starts) in all competitions.

2008: With a host of new players on the team at the beginning the year, Marc Burch found himself coming off the substitute's bench to start the season. As a number of players were unavailable due to injury, the converted defender was moved back into the starting lineup and was used both on the left and centrally. He finished the season with 28 League appearances (21 starts), contributing three assists. In U.S. Open Cup play, the defender scored two free kick goals in United's 2-0 third round win over the Rochester Rhinos on 7/1. In all competitions, he played in 44 games (35 starts), collecting two goals and four assists.

2007: Burch began the season with the Columbus Crew, before being obtained by United on 4/4 for a 2008 third round Supplemental Draft pick. The trade was arguably the steal of the year, as Burch stepped in to the team's left back spot in July and didn't give it up for the rest of the year. The converted forward made 18 appearances (15 starts) and was a constant threat to whip driven balls into the opponent's goal box. Burch collected three assists over the season and scored his first career goal in a 4-1 victory over Toronto on 9/29. 2006: Selected in the Second Round (24th Overall) in the 2006 MLS SuperDraft by the Los Angeles Galaxy, Burch made three appearances as a substitute for LA before being traded to the Columbus Crew in July. With the Crew, Burch made seven appearances (five starts) and tallied one assist in a 3-2 loss to D.C. United on 7/15.

COLLEGE EXPERIENCE

2005: Made 21 appearances after transferring to University of Maryland, contributing four goals and six assists. Burch scored the game-winning goal, a 25-yard free kick, in the College Cup final against New Mexico to bring the NCAA National Championship to the Terrapins.

2002-2004: Played for the University of Evansville, where he was teammates with United goalkeeper Troy Perkins during the 2003 season. In his time at Evansville, Burch scored seven goals and tallied 22 assists and was an All-Missouri Valley Conference pick all three of the seasons he spent with the Purple Aces.

HONORS

Supporters' Shield: 2006, 2007 U.S. Open Cup: 2008

ACQUIRED

Obtained from the Columbus Crew in exchange for a third round 2008 Supplemental Draft pick on 4/4/07.

2011 D.C. UNITED MEDIA GUIDE

YEAR 2006 2007 2008 2009 2010 Totals	TEAM Los Angeles Columbus totals D.C. United D.C. United D.C. United D.C. United	GP 3 7 10 18 28 26 4 86	GS 0 5 5 15 21 25 4 70	MIN 27 479 506 1362 1817 2174 360 6219	G 0 0 1 0 1 0 2	A 0 1 3 3 2 0 9	SHT 0 2 2 9 13 20 2 46	SOG 0 0 3 5 9 1 18	FC 0 12 21 25 27 7 92	FS 1 7 8 12 14 11 4 49	OFF 0 1 1 0 0 0 2	CK 0 7 19 26 3 0 55	C 0 0 3 7 5 1 16	E 0 0 0 1 0 0 1 0 1
YEAR 2007	POSTSEASON D.C. United	GP 2	GS 2	MIN 131	G 0	A 0	SHT 0	SOG 0	FC 1	FS 1	OFF 0	СК 0	C 0	E 0
OPPON Chicage Colume Colorad FC Dall D.C. Ur Housto Kansas Los An New Er New Ye Philade Real Sa Seattle San Jos Toronto	o USA Jus do as nited n City geles ngland ork Iphia Jit Lake se	GP 9563516569919147	GS 8 4 6 2 5 0 5 4 4 8 8 1 5 1 4 5	MIN 735 338 507 184 450 23 474 334 407 677 675 90 508 90 301 426	G 0 0 0 0 0 0 0 0 0 0 0 0 0 0 0 0 0 0 0	A 0 0 0 0 1 1 2 2 1 1 0 1 0 0 0 0	SHT 4 0 6 1 8 0 3 3 6 3 5 0 0 0 4 3	SOG 2 0 1 0 5 0 2 1 1 3 1 0 0 0 0 2 2	FC 16 58 29 15 07 12 7 18 36 2	FS 6402218034407134	OFF 0 0 0 0 1 0 0 0 0 0 0 0 0 0 0 0	CK 13 16 24 05 59 53 00 00 2	C 4 2 2 0 2 0 1 0 0 1 2 0 1 0 0 1 1 0 0 1	E 0 0 0 0 0 0 0 0 0 0 0 0 0 0 0 0 0 0 0
Mont March April May June July August Septem Octobe	nber	GP 3 9 11 9 12 18 12 12	GS 2 7 8 5 8 17 12 11	MIN 158 540 730 488 758 1525 1039 981	G 0000020	A 0 2 0 1 1 4 0 1	SHT 0 2 6 11 11 10	SOG 0 1 3 1 5 5 3	FC 1 5 8 9 18 20 19 12	FS 1 3 6 1 9 8 14 7	OFF 0 0 0 1 1 0 0	CK 1 2 6 5 4 10 21	C 1 2 2 1 0 6 2 2	E 0 0 0 0 0 0 1 0

Regular-Season Game Highs:

Goals	Ũ	1, 2 times, last: Sept. 5, 2009, DC at DAL
Assists		1, 9 times, last: Aug. 1, 2009, DC at HOU
Shots on Goal		4, Sept. 5, 2009, DC at DAL
Shots		5, Sept. 5, 2009, DC at DAL
Fouls Committed		5, 3 times, last: Aug. 29, 2009, DC at CHI
Fouls Suffered		3, 4 times, last: Sept. 6, 2008, DC at SJ



JUNIOR CARREIRO | #30

Position: Midfielder Height: 5-9 Weight: 155 DOB: 7-26-91 Hometown: Birthplace: College: Previous Club: Belo Horizonte, Brazil Belo Horizonte, Brazil

Nautico (Brazil)

MLS EXPERIENCE

2010: The younger brother of United winger Fred, Carreiro officially joined D.C.'s first team on 9/15 after an extended trial that spanned the majority of the season. The young Brazilian midfielder featured for United as a guest player in international friendlies with El Salvador and Portsmouth on 7/24, and he made three appearances as a substitute in MLS competition late in the year, accumulating 43 minutes of League action.

OTHER PROFESSIONAL EXPERIENCE

2009: Prior to joining the Black-and-Red, Carreiro spent one season with Náutico of the Brazilian Série A before the club was relegated to the second division in 2009.


ACQUIRED

Signed on 09/15/10.

YEAR TEAM	GP	GS	MIN	G	A	SHT	SOG	FC	FS	OFF	СК	C	E
2010 D.C. United	3	0	43	0	0	0	0	0	2	0	0	0	0
OPPONENT Colorado Houston San Jose	GP 1 1 1	GS 0 0 0	MIN 1 7 35	G 0 0 0	A 0 0 0	SHT 0 0 0	SOG 0 0	FC 0 0 0	FS 1 1 0	OFF 0 0 0	СК 0 0 0	C 0 0 0	E 0 0 0
MONTH	GP	GS	MIN	G	A	SHT	SOG	FC	FS	OFF	CK	C	E
September	1	0	7	0	0	0	0	0	1	0	0	0	0
October	2	0	36	0	0	0	0	0	1	0	0	0	0

Regular-Season Game Highs:

Fouls Suffered 1, 2 times, last: Oct. 2, 2010, DC at COL



STEVE CRONIN | #1

Position: Goalkeeper Height: 6-3 Weight: 200 DOB: 5-28-83 Hometown: Birthplace: College: Previous Club: Fair Oaks, CA Fair Oaks, CA Santa Clara University Portland Timbers

MLS EXPERIENCE

2009: Cronin was loaned to D.C. United from the Portland Timbers following the USL First Division season. He started two regular season matches for United, posting a 1-0-1 record and one shutout. He also appeared in D.C United's CONCACAF Champions League match against Mexico's Toluca on 10/20.

2008: In his fourth season with the Los Angeles Galaxy, Cronin started the first 22 games of the season before injuring his hand on 8/30 against the New England Revolution. He recorded 92 saves, 1,935 minutes played and the club's only two clean sheets on the season. Cronin Finished the season with a record of 6-9-6.

2007: Made one appearance for the Galaxy on 9/1 against Real Salt Lake. Cronin contributed to the team's 2007 Lamar Hunt U.S. Open Cup run, playing in three tournament games. With the Galaxy reserves, he played in seven games as a goalkeeper and forward.

2006: Cronin started four games in his second season with the Galaxy. The netminder picked up his first career victory on April 29 in a 3-2 win over Real Salt Lake. He recorded a 1.25 goals-against average in his four appearances, finishing the campaign with a 1-3-0 record. Cronin Started 11 of his 12 appearances with the Galaxy reserves and posted a 4-5-2 record and two shutouts in the Reserve Division.

2005: Cronin was acquired by the Galaxy from the San Jose Earthquakes as part of multi-player trade on 1/12. He made his MLS debut in a 2-2 draw against the Kansas City Wizards on 9/17. He earned the win in a 5-2 result over Chivas USA in the fourth round of the 2005 Lamar Hunt U.S. Open Cup tournament. With the Galaxy reserves, Cronin started 10 games and compiled a 4-4-2 record and a 2.20 goals-against average.

OTHER PROESSIONAL EXPERIENCE

2010: Started 28 games in his second season with the USSF Division-2 Pro League Portland Timbers and anchored a backline that ranked second in the league in fewest goals allowed (23 in 30 matches). Cronin ranked among league leaders in shutouts (12), minutes played (2,509) and third in goals-against average (0.79). He recorded a11-7-10 record and a career-high 109 saves. He became the first goalkeeper of the Timbers' USL/USSF D-2 era to post back-to-back 10-plus shutout seasons. 2009: Cronin was an all-league selection for the Portland Timbers of the USL First Division. He won the league's Goalkeeper of the Year Award after posting a 15-4-9 record during the regular season. Cronin ranked among league leaders in wins (15), shutouts (10) and goals-against average (0.68), helping the Timbers to a USL First Division-record 24-game unbeaten streak during the regular season and the USL First Division Commissioner's Cup as the regular-season champion. Following the conclusion of the USL season, Cronin was loaned to D.C. United.

COLLEGE EXPERIENCE

2001-2003: Cronin played three seasons at Santa Clara University, leading the Broncos to West Coast Conference titles in 2001 and 2003. He was an All-WCC First Team selection as a junior and received all-league honorable mention as a freshman in 2001. Despite missing parts of his sophomore and junior seasons due to commitments with the U.S. National Team, Cronin played in 37 matches during his time at Santa Clara, posting a career mark of 22-8-4 with 12 shutouts.

ACQUIRED

Signed on 12/17/10 following a trade with Portland, sending goalkeeper Troy Perkins to the Timbers.

THE TEAM

YEAR 2005 2006 2007 2008 2009 Totals	TEAM Los Angeles Los Angeles Los Angeles Los Angeles D.C. United	GP 1 4 1 22 2 30	GS 1 4 1 22 2 30	MIN 90 360 90 1935 180 2655	SOC 5 16 8 141 12 182	3 11 6 92 9 121	C/P 0 0 0 0 0 0	SHO 0 0 2 1 3	GA 2 5 2 44 2 55	GAA PK 2.00 0 1.25 0 2.00 0 2.05 3 1.00 1 1.86 4	PKA 0 0 3 1 4	W 0 1 0 6 1 8	L 0 3 1 9 0 13	T 1 0 6 1 8
OPPON Chicago Chivas Columb Colorac FCDalla D.C.Un Housto Sportin NewEn NewYo RealSal SanJos Toronto) USA Jos Jos Jis Jited n g KC gland rk tLake e	GP 1 3 2 4 3 1 1 3 2 2 3 3 2	GS 1 3 2 4 3 1 1 3 2 2 3 3 2	MIN 90 270 180 360 270 90 270 135 180 270 270 180	SOC 6 17 13 17 22 13 7 15 9 17 22 12 12	SV 5 12 10 8 16 9 4 9 5 11 16 9 7	C/P 0 0 0 0 0 0 0 0 0 0 0 0 0 0 0 0 0	SHO 0 1 0 0 0 0 0 0 0 0 0 0 0 0 0 0 0 0 0	GA 1538642534635	GAA PK 1.00 0 1.67 0 1.50 1 2.00 1 2.00 0 4.00 1 2.00 0 1.67 1 2.00 0 2.00 0 2.00 0 2.00 0 2.00 0 2.00 0 2.00 0 2.00 0	PKA 0 1 1 0 1 0 1 0 0 0 0 0	₩ 0 1 1 1 1 0 0 1 0 0 1 2 0	L 1 0 3 2 1 0 1 1 1 2	T 0 2 1 0 0 1 2 0 1 1 0 0
MONT March April May June July August Septem Octobe	iber	GP 1 5 8 4 4 4 2 2	GS 1 5 8 4 4 4 2 2	MIN 90 450 720 360 360 315 180 180	SOC 6 28 40 25 34 24 13 12	SV 1 18 29 16 22 17 9 9	C/P 0 0 0 0 0 0 0 0	SHO 0 1 0 1 0 0 0 1	GA 4 9 11 9 7 4 2	GAA PK 4.00 1 1.80 0 1.38 0 2.25 2 2.25 0 2.00 0 2.00 0 1.00 1	PKA 1 0 2 0 0 1 1	₩ 0 3 2 2 0 0 0	L 1 5 1 2 2 1 0	T 0 1 1 2 1 1 1

Regular-Season Game Highs:Goals Allowed4, 3 times, last: July 27, 2008, LA at DALSaves9, June 29, 2008, LA at DC



CHARLIE DAVIES | #9

Position: Forward Height: 5-10 Weight: 160 DOB: 6-25-86 Hometown: Birthplace: College: Previous Club: Manchester, NH Manchester, NH Boston College Sochaux (French Ligue 1)

OTHER PROFESSIONAL EXPERIENCE

2009: In July of 2009, Charlie Davies moved from Hammarby IF to FC Sochaux of the French Ligue 1, where he made his debut as a second half substitute against Bordeaux, scoring twice in a 3-2 loss on 8/15. Davies went on to play in eight matches for the club before sustaining serious injuries in a car accident on 10/13 while on National Team duty for the United States. Davies ultimately recovered from his injuries and resumed training with Sochaux in April of 2010. Prior to joining Sochaux midway through 2009, Davies scored six goals in 11 matches across all competitions for Swedish side Hammarby IF.

2008: Davies had his best season as a professional when he scored 14 goals for Hammarby, including three multipl-goal games in 2008. The forward started 25 of the 27 matches he played for the Swedish Allsvenskan club.

2007: Davies decided to turn professional instead of returning for his senior season at Boston College, signing with Hammarby IF of the Swedish First Division. The New England native scored his first goal for Hammarby on 6/24 against Klaksvik in the first round of the 2007 Intertoto Cup. Davies went on to play 20 league games, scoring a hat trick and his first three league goals in the last match of the season in a win over GAIS.

INTERNATIONAL EXPERIENCE

2009: Charlie Davies played in 13 games for the U.S. Men's National Team, scoring three goals in 2009. Davies started four of five final round 2010 FIFA World Cup qualifiers that he played in. During the 2009 Confederations Cup in South Africa, he played in four of the five matches, including the final against Brazil. On 8/12, Davies became only the fourth U.S. player to score at Azteca Stadium in Mexico City in the team's World Cup qualifying loss to Mexico. He also appeared in two games during the United States' run to the Gold Cup final, scoring against Grenada on 7/6 in Seattle.

2008: On 10/15, Davies scored his first senior international goal in the United States' 2-1 loss to Trinidad and Tobago during the third round of CON-CACAF qualifying for the 2010 FIFA World Cup. As part of the United States U-23 team that played in the Beijing Olympics, Davies made one appearance in the team's last match against Nigeria. 2007: During a friendly with China, Davies earned his first cap on 6/2 by coming on as a substitute in a 4-1 victory in San Jose, Calif. Davies was also a part of the 2007 Copa America roster in Venezuela, where he was a teammate of D.C. United Head Coach Ben Olsen.

2005: As a member of the United States Under 20 roster, Davies made 10 appearances for his country and was a member of the team that finished atop Group A during qualifying for the 2005 FIFA World Youth Championship. Though Davies did not make the final roster for the full competition, he was included on the Milk Cup squad. Davies helped lead the United States to its first Milk Cup title, where he scored a hat trick in the final against Northern Ireland. For his efforts, Davies received the tournament's Most Valuable Player Award.

COLLEGE EXPERIENCE

2006: As a junior, Davies started 16 games for Boston College. He scored 15 goals and had six assists, setting school records for points and goals. During the season, he had five multiple-goal games including one hat trick. Davies led all ACC scorers in points per game, goals per game, and game-winning goals, as well as being the nation's leader in points per game (2.25) and being second in goals per game (.94). He was named one of three finalists for the Hermann Trophy, earning NSCAA All-America First Team honors. Davies was named ACC Offensive Player of the Year and he was also selected as the nation's premier forward by Soccer America. Davies finished his college career with 24 goals and 10 assists in 37 appearances. During his college years, Davies also played in the USL Premier Development League with the Westchester Flames, scoring six goals in nine games.

2005: Davies started and played in the season opener on 9/1 against Fairleigh Dickinson, where he had one assist before receiving a season-ending knee injury in the first half.

2004: As a freshman, Davies started all 20 games for Boston College. He scored a team-high nine goals, five of them being game-winning strikes to accompany his four assists. He was selected to the Soccer America and College Soccer News Freshman All-America teams, and he was named Big East Rookie of the Year. Davies was also named to the NSCAA All-New-England First Team.



FRED | #27

Position: Midfielder Height: 5-7 Weight: 150 DOB: 8-19-79 Hometown: Birthplace: College: Previous Club: Belo Horizonte, Brazil Belo Horizonte, Brazil

Philadelphia Union

MLS EXPERIENCE

2010: Fred was traded from D.C. United to the Philadelphia Union on 1/13 for a 1st round Super-Draft pick and allocation money. While a member of the Union, Fred played in 25 games (24 starts), totaling 1,913 minutes on the field and contributing four goals and an assist. Following the 2010 season, the New England Revolution selected Fred in Stage Two of the 2010 MLS Re-Entry Draft.

2009: Fred played in 23 League matches (17 starts) during the 2009 campaign, notching two goals and four assists. He also picked up three goals and two assists in other competitions including a game-winner against FC Dallas in a U.S. Open Cup play-in game on 4/22. In all competitions, Fred played 30 matches (23 starts) and registered five goals and for the Black-and-Red.

2008: Fred, like many members of United in 2008, dealt with a few injury issues throughout the year and was limited to 23 games (20 starts). He totaled two goals and four assists in 1690 minutes played in League games and also provided another two goals and two assists in other competitions, including the game-winner in the team's 2-1 U.S. Open Cup final win over the Charleston Battery on 9/3. In all competitions, Fred played in 37 games (31 starts) notching a total of four goals and seven assists.

2007: Fred signed with the Black-and-Red on 3/1 and developed into one of the biggest midfield threats in the League. Playing primarily as a left midfielder, Fred tallied seven goals and eight assists in 26 games (23 starts). He was named as the Week 26 MLS Player of the Week after notching a goal and an assist in United's 4-1 win over Toronto on 9/29. His eight assists were second on the team to only Christian Gomez (9).

OTHER PROFESSIONAL EXPERIENCE

2006: Fred started each of the 20 games he saw time in as a member of Melbourne Victory FC. He scored four goals and dealt out nine assists as Melbourne put together a 14-3-4 record – tops in the Hyundai A-League. Fred had an outstanding game in the A-League Grand final, making four assists in delivering the Victory their first championship.

Other: Fred spent ten seasons at leading Brazilian side America-MG where he scored 20 goals in 80 appearances, playing alongside Arsenal superstar Giberto Silva. He also played in the first division of the State Championship with his hometown side, Guarani Minas Gerais, where he tied as second top scorer. Additionally, he was also voted fourth best player of the 2005/06 season.

HONORS

Supporters' Shield: 2007 | U.S. Open Cup champion: 2008

ACQUIRED

Re-acquired from the New England Revolution in exchange for a natural 2013 SuperDraft 2nd round pick on 2/18/11.

2011 D.C. UNITED MEDIA GUIDE

YEAR 2007 2008 2009 2010 Totals	TEAM D.C. United D.C. United D.C. United Philadelphia	GP 26 23 23 25 97	GS 23 20 17 24 84	MIN 2097 1690 1422 1913 7122	G 7 2 2 4 15	A 8 4 1 1 17	PTS 22 8 9 47	SHT 28 29 15 17 89	SOG 14 12 4 8 38	BLK 0 1 2 3	FC 45 50 24 37 156	FS 40 26 22 37 125	CK 7 1 3 5 16	C 5 4 6 19	E 1 0 1 0 2
YEAR 2007	TEAM D.C. United	GP 2	GS 2	MIN 180	G 0	A 0	PTS 0	SHT 1	SOG 0	BLK 0	FC 5	FS 8	CK 2	C 0	E 0
OPPON Chicagu Chivas Colorac FC Dall D.C. Ur Housto Sportin Los An New Er New Ya Real Sa Seattle San Jos Toronto	o USA Jous Jo as nited n g KC geles ngland ork alt Lake se	GP 8 7 5 7 2 6 7 7 8 9 8 3 4 10	GS 7 4 6 4 6 2 5 4 7 6 9 7 3 4 10	MIN 590 390 585 159 430 436 533 511 772 547 155 303 828	G 1 1 1 2 0 1 0 3 1 0 1 1 2	A 001210012043003	PTS 2 2 3 4 5 0 2 1 2 6 6 3 2 2 7	SHT 9 4 8 4 5 0 1 2 9 10 9 7 2 12 7	SOG 4 2 3 2 3 0 1 1 2 5 4 2 2 4 3	BLK 0 0 0 0 0 0 0 0 0 0 0 1 0 0 0 1 0 0 1	FC 11 5 14 6 22 2 12 13 4 17 17 8 5 4 16	FS 6 2 11 7 11 3 2 11 13 15 2 2 14	CK 1 0 2 2 0 0 1 0 3 1 0 0 4 2	C 1 1 2 2 1 0 0 0 0 3 3 3 0 1 2	E 0000001001000000000000000000000000000
MONT April May June July August Septem Octobe	nber	GP 1 14 15 12 17 15 9	GS 0 10 13 15 11 17 11 7	MIN 33 925 1065 1184 968 1413 974 560	G 0 2 2 2 4 4 1	A 0 2 2 6 3 1 2 1	PTS 0 2 6 10 7 9 10 3	SHT 0 7 13 22 14 19 9 5	SOG 0 1 5 12 7 7 4 2	BLK 0 1 0 0 0 0 2	FC 1 18 25 14 33 36 21 8	FS 0 23 26 20 14 23 11 8	CK 0 4 4 5 1 2 0	C 0 2 2 1 3 5 4 2	E 0 0 0 1 0 1

Regular-Season Game Highs:

Goals Assists Points Shots on Goal Shots Fouls Committed Fouls Suffered 1, 15 times, last: Oct. 16, 2010, PHI vs. NY 1, 17 times, last: May 1, 2010, PHI at LA 3, 3 times, last: Sept. 29, 2007, DC vs. TOR 3, June 7, 2008, DC at CHI 4, 3 times, last: July 10, 2010, PHI vs. SJ 9, July 14, 2007, DC vs. DAL 5, 2 times, last: June 10, 2010, PHI at KC



BILL HAMID | #28

Position: Goalkeeper Height: 6-3 Weight: 225 DOB: 11-25-90 Hometown: Birthplace: College: Previous Club: Annandale, VA Annandale, VA -----

D.C. United Youth Academy

MLS EXPERIENCE

2010: Hamid became the youngest goalkeeper in MLS history to win a League contest on 5/5 against Kansas City in a 2-1 victory at RFK Stadium, beating the previous record held by former New York netminder Tim Howard. The 19 year-old was 3-5 in eight games for United, posting one shutout and 20 saves en route to a 1.25 goals against average mark. Hamid made his final appearance of the season against Columbus on 9/4 at RFK Stadium in a 1-0 defeat before undergoing successful season-ending surgery to repair a torn labrum in his right shoulder.

2009: Hamid made United history on 9/2/09, when he became the first D.C. United Academy player to sign with the first team. As the first player to come up through the club's youth system, Hamid was only available for non-League games during the 2009 season and did not see any playing time.

OTHER EXPERIENCE

2009: During the summer, Hamid was first choice in goal for the U-17/18 Academy team that compiled a 20-4-5 record and was a finalist in the U.S. Soccer Development Academy. 2008: In May 2008, he traveled to Madrid, Spain with the Black-and-Red youth to take part in the U17 Club World Cup. That same year the U.S. Soccer Development Academy named him to the U-17/18 Mid-Atlantic Starting XI.

2007: After joining the D.C. United Academy in January, he later backstopped the team that won the U17 MLS/SUM Cup in 2007.

INTERNATIONAL EXPERIENCE

2008: The goalkeeper also has Youth National Team experience, spending time with the United States U18 and U20 national teams. In 2008, he traveled to Portugal with the U20s to play in the Campos Verdes International Tournament and Mexico for the Copa Chivas.

YEAR TEAM 2010 D.C. United	GP 8	GS 8	MIN 720	SOG 31	SV 20	SHO 1	GA 10	GAA PK 1.25 0	PKA 0	W 3	L 5	T 0
OPPONENT Columbus Colorado Philadelphia Chivas USA New England FC Dallas Kansas City	GP 1 1 1 1 2 1	GS 1 1 1 1 2 1	MIN 90 90 90 90 90 180 90	SOG 2 3 2 4 11 6	SV 1 2 3 0 3 6 5	SHO 0 1 0 0 0 0	GA 1 0 2 1 4 1	GAA PK 1.00 0 1.00 0 2.00 0 1.00 0 2.00 0 1.00 0 1.00 0	PKA 0 0 0 0 0 0 0	W 0 1 1 0 0	L 1 0 1 2 0	T 0 0 0 0 0 0
MONTH May August September	GP 4 3 1	GS 4 3 1	MIN 360 270 90	SOG 18 11 2	SV 12 7 1	SHO 0 1 0	GA 5 4 1	GAA PK 1.25 0 1.33 0 1.00 0	PKA 0 0 0	W 2 1 0	L 2 2 1	T 0 0

Regular-Season Game Highs:

Goals Allowed 3, Aug. 14, 2010, DC vs. DAL Saves 5, 2 times, last: May 8, 2010, DC at DAL



Position: Defender Height: 6-2 Weight: 178 DOB: 7-16-85

Hometown: Birthplace: College: Previous Club:

DEJAN JAKOVIC | #5

Etobicoke, Ontario, Canada Karlovac, Croatia U. of Alabama-Birmingham Red Star Belgrade (Serbia)

MLS EXPERIENCE

2010: A near-automatic starter for United, the Canadian defender again anchored the Blackand-Red backline from the centerback position. Despite missing a large chunk of the season due to a broken clavicle, the gifted 25-year-old ranked fifth on the team in minutes played with 1,624 for the season in 19 MLS matches (18 starts). Jakovic, who was continually called upon by the Canadian National Team in 2010, remains a centerpiece of D.C.'s plans for the future.

2009: Dejan Jakovic had an impressive first season for D.C. United after signing with the club during pre-season. The Croatian-born defender immediately stepped into the starting centerback role for the Black-and-Red and anchored the defense almost the entire year. Jakovic's season was interrupted briefly during the summer months when he was called-up to the Canada National Team for the Gold Cup. The 24-year old made three appearances as Canada went 2-1-1 in the tournament. After returning to D.C., Jakovic missed a couple of weeks due to sports hernia surgery. Despite the setback, Jakovic played every minute of all 23 games in which he appeared in MLS play. In all competitions, the center back played in 28 games (26 starts) for United.

OTHER PROFESSIONAL EXPERIENCE

2008: After a trial with Red Star Belgrade of the Serbian Superliga, Jakovic signed with the European power on 6/30/08. He made three starts during the 2008-09 league campaign and two additional starts in UEFA Cup play.

INTERNATIONAL EXPERIENCE

2010: The United defender made three appearances for the Canada National Team in friendlies against Peru on 4/9, Honduras on 7/9 and Ukraine on 8/10. Canada went 1-1-1 in those matches. Jakovic is steadily becoming a more integral part of the Canadian side ahead of next summer's Gold Cup.

2009: Jakovic made three appearances for the Canada National Team during the Gold Cup tournament, playing against Jamaica on 7/3, El Salvador

on 7/7 and Honduras on 7/18. He was also calledup to play two international friendlies, against Guatemala in June and Poland in November.

2008: Jakovic made his full Canada Men's National Team debut on 1/30/08 against Martinique. He was then named to the U-23 Team that participated in the CONCACAF Men's Olympic Qualifying Tournament in the summer. He played every minute of Canada's four contests and helped the team to a third place finish. He was also called into full National Team camp in the fall in preparation for World Cup qualifiers, and was on the 18-man gameday roster for five qualifying games, but did not see the field.

COLLEGE EXPERIENCE

2007: In his final season in Birmingham, Jakovic led UAB with six goals and also contributed an assist in 14 games (13 starts). For the second year in a row, he was honored as a member of the All-Conference USA First Team and the NSCAA All-Region First Team. Jakovic finished his career with 49 total appearances, collecting eight goals and five assists over three seasons.

2006: During his sophomore season at UAB, Jakovic played both in the defense and midfield. He saw time in 18 games (all starts), collecting a goal and four assists. Jakovic was named to the All-Conference USA First Team and the NSCAA All-Region First Team.

2005: After being redshirted in 2004, Jakovic played in 17 games during the 2005 season at the University of Alabama-Birmingham. He notched a single goal and was named to the All-Conference USA Second Team for his efforts.

ACQUIRED

Signed on 2/27/09 from Red Star Belgrade (Serbia).

THE TEAM

YEAR TEAM 2009 D.C. United 2010 D.C. United Totals	GP 23 19 42	GS 23 18 41	MIN 2070 1624 3694	G 0 0 0	A 0 0 0	SHT 4 3 7	SOG 0 1 1	FC 23 14 37	FS 17 10 27	OFF 0 0 0	СК 0 0 0	6 1 7	E 0 1 1
OPPONENT Chicago Chivas USA Columbus Colorado FC Dallas Houston Kansas City Los Angeles New England New York Philadelphia Real Salt Lake Seartile San Jose Toronto FC	GP 4 3 2 2 2 3 2 4 3 3 2 3 3 2 4	GS 4 3 2 2 1 3 2 4 3 3 2 4 3 3 2 4	MIN 360 270 180 127 270 180 339 270 270 168 270 168 270 180 360	G 000000000000000000000000000000000000	A 0 0 0 0 0 0 0 0 0 0 0 0 0 0 0 0 0 0 0	SHT 0 1 0 1 0 1 0 2 0 0 0 0 0 1 1	SOG 0 0 0 0 0 0 0 0 0 0 0 0 0 0 0 0 0 0 0	FC 833103221332123	FS 05 01 04 24 12 00 21 5	OFF 0 0 0 0 0 0 0 0 0 0 0 0 0 0 0 0 0 0	CK 0 0 0 0 0 0 0 0 0 0 0 0 0 0 0 0 0 0 0	C 2 1 0 0 1 0 1 0 0 0 0 0 1 0 1 0	E 000000000000000000000000000000000000
MONTH March April May June July August September October	GP 3657 5736	GS 3657 5636	MIN 270 528 450 630 429 577 270 540	G 000000000000000000000000000000000000	A S 0 0 0 0 0 0 0	HT 1 2 0 1 0 2	SOG 0 0 1 0 0 0	FC 3 7 3 8 2 6 2 6	FS 3 1 4 2 4 10 2 1	DFF 0 0 0 0 0 0 0 0	CK 0 0 0 0 0 0 0	C 2 0 2 1 0 2 0 0 0	E 0 1 0 0 0 0 0

 Regular-Season Game Highs:

 Shots on Goal
 1, July 3, 2010, DC at SJ

 Shots
 1, 7 times, last: Oct. 23, 2010, DC vs. TOR

 Fouls Committed
 3, June 13, 2009, DC vs. CHI

 Fouls Suffered
 3, 3 times, last: Aug. 15, 2009, DC at TOR



STEPHEN KING | #7

Position: Midfielder Height: 5-8 Weight: 153 DOB: 3-6-86 Hometown: Birthplace: College: Previous Club: Medford, NJ Medford, NJ University of Maryland Seattle Sounders FC

MLS EXPERIENCE

2010: Acquired from Seattle for a second-round 2011 MLS SuperDraft pick on 4/30, King played his 2010 home games for United at the same stadium where he enjoyed a 2009 U.S. Open Cup final victory with the Sounders FC. The Medford, N.J. native gelled well with the Black-and-Red, playing in 20 MLS regular season matches and starting 16 of them. In 1,415 minutes of action, King registered one assist. His 17 shots were the third-most among United players without a goal scored in the regular season.

2009: After being acquired by Seattle in the 2009 expansion draft, King made ten appearances for the Sounders (3 starts), playing a total of 433 minutes. King asserted himself in Seattle's 2009 U.S. Open Cup run, scoring three goals (two match-winners) while posting one assist. King's extra time winner over Houston on 9/7 propelled the Sounders to the U.S. Open Cup final against United, where Seattle triumphed 2-1 at RFK Stadium in a hard-fought contest.

2008: Drafted in the third round (40th overall) of the 2008 MLS SuperDraft by the Chicago Fire, King played in 20 games that season in his first MLS campaign. The young midfielder started eight matches that season, scoring two goals and registering one assist. He made his first MLS start playing the full 90 minutes at San Jose on 4/12 in 1-0 win. King scored his first MLS career goal in 76th minute at New England on 5/3 in 3-0 win, and his first match-winning strike on 9/6 against New York. In addition to his League experience, King started nine games and logged 707 minutes with one assist for the Fire in the MLS Reserve Division.

COLLEGE EXPERIENCE

2004-2007: At the University of Maryland King started all 93 matches that he played in over a four-year career. He is first all-time in this category, second in all-time assists (33), and second in assists in one season (13). In 2007 the midfielder was a semifinalist for the Hermann Trophy for the second straight year before being named to the College Soccer News All-American first team. That same year the senior Terp was named to the All-ACC first team. King scored 15 goals in 2005 as a sophomore, ranking him 10th all-time for a single season in Maryland history. Even as a freshman, King started every match for Maryland and contributed three game-winning goals.

ACQUIRED


Acquired from Seattle Sounders FC in exchange for a second round 2011 MLS SuperDraft pick on 4/24/10.

THE TEAM

YEAR 2008 2009 2010 Totals	TEAM Chicago Seattle D.C. United	GP 20 10 20 50	GS 8 3 16 27	MIN 854 433 1415 2702	G 2 0 0 2	A 1 0 1 2	SHT 13 3 17 33	SOG 7 0 7 14	FC 3 1 7 11	FS 8 3 14 25	OFF 0 0 0 0	СК 0 0 0 0	C 0 1 1	E 0 0 0 0
YEAR 2008	POSTSEASON Chicago	GP 1	GS 0	MIN 5	G 0	A 0	SHT 0	SOG 0	FC 1	FS 0	OFF 0	СК 0	C 0	E 0
OPPON Chicagu Chivas Columat Coloracl D.C. Ur Housto Kansas Los An. New Er New Yo Philade Real Sa Seattle San Jos Toronto	o USA Jous do as nited n City geles ngland ork Iphia alt Lake se	GP 2 4 4 3 3 3 1 2 5 4 5 1 4 2 5 2	GS 1 3 1 2 0 1 0 3 1 3 0 2 2 4 1	MIN 87 287 282 160 37 90 21 190 25 310 25 234 162 358 106	G 00000001100000	A 0 0 0 0 0 0 0 0 0 0 0 0 0 0 0 0 0 0 0	SHT 1 2 2 1 3 1 0 1 4 3 5 0 6 1 3 0	SOG 1 0 1 0 1 0 0 2 2 2 0 2 1 2 0 2 1 2 0 2 1 2 0 2 1 2 0 2 1 2 0 2 0 2 0 2 0 0 0 0 0 0 0 0 0 0 0 0 0	FC 0 0 0 0 0 0 0 0 0 0 0 0 0 0 0 0 0 0 0	FS 1 4 1 2 2 0 0 0 2 3 4 1 0 1 2 2	OFF 0 0 0 0 0 0 0 0 0 0 0 0 0 0 0 0 0 0	CK 0 0 0 0 0 0 0 0 0 0 0 0 0 0 0 0 0 0 0	C 0 1 0 0 0 0 0 0 0 0 0 0 0 0 0 0 0 0 0	E 000000000000000000000000000000000000
MONT March April May June July August Septem Octobe	nber	GP 11 3 9 8 9 7 7 6	GS 0 1 6 6 4 5 4	MIN 36 146 272 572 548 408 383 337	G 0 1 0 0 1 0	A 0 0 0 1 0 1	SHT 0 1 1 2 8 4 2 5	SOG 0 1 3 2 1 1 5	FC 1 1 1 2 2 0 3	FS 0 1 1 4 9 5 1	OFF 0 0 0 0 0 0 0 0 0 0	CK 0 0 0 0 0 0 0	C 0 1 0 0 0 0 0	E 0 0 0 0 0 0 0 0 0 0 0 0 0 0 0 0 0 0 0

Regular-Season Game Highs:

Goals Assists Shots on Goal Shots Fouls Committed : 1, 2 times, last: Sept. 6, 2008, CHI vs. NY 1, 2 times, last: July 3, 2010, DC at SJ 2, 2 times, last: Oct. 9, 2010, DC vs. SJ 5, June 5, 2010, DC vs. RSL 2, Oct. 9, 2010, DC vs. SJ



Position: Defender Height: 6-0 Weight: 160 DOB: 2-29-92

Hometown: Birthplace: College: Previous Club:

PERRY KITCHEN | #23

Indianapolis, IN Indianapolis, IN University of Akron University of Akron

COLLEGE EXPERIENCE

2010: During his first and only year with the University of Akron, Kitchen made appearances in all 25 matches as the Zips' starting defensive midfielder. He finished the season with six goals and one assist, including the game-winning goal against Cal State Northridge on 9/7. Kitchen was selected to the Soccer America Freshman First Team and the All-MAC First Team, helping Akron to the 2010 College Cup championship.

NATIONAL TEAM EXPERIENCE

2011: Perry Kitchen is currently a member of the U-18 and U-20 National Teams.

2009:Kitchen was captain of the U-17 U.S. National Team residency program and also competed in the 2009 FIFA U-17 World Championship in Nigeria.

ACQUIRED:

Selected in the first round (3rd overall) in the 2011 MLS SuperDraft on 1/13/11.



CHRIS KORB | #22

Position: Defender Height: 5-9 Weight: 160 DOB: 10-8-87 Hometown: Birthplace: College: Previous Club: Gates Mills, OH Cleveland, OH University of Akron University of Akron

COLLEGE EXPERIENCE

2010: During his senior year, Chris Korb started all 25 matches at outside back and was part of a defensive unit that posted 11 shutouts. He logged 2,208 minutes on the field making him third among all University of Akron field players. Korb finished the season with five assists, with two coming in consecutive matches. He was named to the All-MAC Second Team

2009: In his junior year, Korb was a key contributor to Akron's defense that set school records for goals-against-average (0.27) and shutouts (19) while starting all 25 matches. Akron's 19 shutouts is the second highest, single-season total in NCAA history and its GAA and shutout percentage were ranked third all-time. Korb was named to the All-Mid-American Conference First Team and was part of the Top Drawer Soccer National Team of the Week. 2008: Coming back from a leg injury the season before, Korb started all 23 games as part of a defense that led the nation with a 0.45 goals-againstaverage and also posted 13 shutouts. He scored his first career goal against Hartwick in the MAC Tournament semifinals.

2007: Korb suffered a leg injury during the preseason and was a medical redshirt, transferring to the University of Akron.

2006: While at Xavier University, Korb appeared in 18 matches, starting in 15 of those matches. He finished the season with two assists on four shot attempts.

ACQUIRED

Selected in the second round (31st overall) in the 2011 MLS SuperDraft on 1/13/11.



Position: Midfielder Height: 5-7 Weight: 152 DOB: 4-30-87

Hometown: Birthplace: College: Previous Club:

DAX MCCARTY | #10

Orlando, FL Orlando, FL U. of North Carolina FC Dallas

MLS EXPERIENCE

2010: Dax McCarty started 18 of the 21 games he appeared in with FC Dallas throughout 2010, scoring one goal to accompany two assists. He also started all four of Dallas' MLS Cup playoff games and scored one goal, helping the Texas club to the 2010 MLS Cup Final in Toronto.

2009: McCarty appeared in 28 games, making 27 starts for FC Dallas. He scored a career-best three goals and recorded six assists.

2008: McCarty registered 2 assists in the 17 games he played. He had to miss five regular season games due to undergoing sports hernia surgery.

2007: McCarty started 18 of 25 matches, scoring one goal and registering seven assists. He also appeared in one U.S. Open Cup match and registered one assist for his efforts. He had to miss five games due to competing with the U.S. U-20 National Team at the U-20 World Cup.

2006: McCarty was drafted sixth overall in the 2006 MLS SuperDraft by FC Dallas and made his MLS debut on July 1 against Chivas USA. He missed five games during the season while he was with the U-20 National Team.

INTERNATIONAL EXPERIENCE

2011: Shortly after joining D.C. United in the offseason, McCarty captained the United States in a 1-0 friendly victory over Chile on January 23.

2010: McCarty was called into the U.S. National Team January training camp in preparation for the friendly versus Honduras where he entered the game as a substitute for Benny Feilhaber. He was also called into the February training camp in preparation for the friendly versus El Salvador.

2009: McCarty earned his first cap with the U.S. National Team on November 14 in a friendly against Slovakia. He also appeared against Denmark four days later.

2008: McCarty was a member of the U.S. Olympic side that participated in the 2008 Beijing Olympics where he appeared in the team's final match against Nigeria. He was named to the CONCACAF Olympic Qualifying All-Tournament Team Best XI. 2007: During the FIFA U-20 World Cup McCarty appeared in all five games the U.S. played. 2006: McCarty was a regular member of the U-20 National Team and led the side in scoring, often serving as captain. He joined the team for camp in Argentina where he played three games and scored one goal against two club teams as well as the Argentine U-20 team. He appeared in and started all three games during the Milk Cup and scored one goal against Wales. He also played in the Busan International U-20 Four Nations Tournament, where he played all three games and scored once against Argentina.

COLLEGE EXPERIENCE

2005: As a sophomore, McCarty led the UNC Tar Heels with eight assists and was named NSCAA Second Team All-America and All-ACC First Team.

2004: During his freshman season at the University of North Carolina, McCarty started five of the 21 games he played and finished the season with two goals and three assists. He received all-tournament honors at the Carolina Nike Classic

THE TEAM

YEAR 2006 2007 2008 2009 2010 Totals	TEAM FC Dallas FC Dallas FC Dallas FC Dallas FC Dallas	GP 25 17 28 21 93	GS 0 18 8 27 18 71	MIN 12 1604 821 2340 1604 6381	G 0 1 0 3 1 5	A 0 7 2 6 2 17	PTS 0 9 2 12 4 27	SH 0 13 2 32 18 65	SOG 0 5 2 13 6 26	BLK 0 2 0 0 0 2 2	FC 2 12 3 29 17 63	FS 0 46 7 49 25 127	CK 0 25 27 36 25 113	C 0 1 3 4 8	E 0 0 0 0 0 0
YEAR 2007 2010 Totals	POSTSEASON FC Dallas FC Dallas	GP 1 4 5	GS 0 4 4	MIN 14 387 401	G 0 1 1	A 0 0 0	PTS 0 2 2	SH 0 8 8	SOG 0 3 3	BLK 0 0 0	FC 1 4 5	FS 0 6 6	CK 0 0 0	C 0 0 0	E 0 0
OPPON Chicago Chivas Colorac D.C. Ur Housto Sportin Los An, New Er New Ye Philade Real Sa Seattle San Jos Toronto	USA Jus lo n g KC geles ggland Jrk lphia lt Lake	GP 6 8 7 8 6 10 8 6 7 8 1 7 3 3 5	GS 555658557615323	MIN 421 348 443 583 443 749 541 476 630 573 90 385 244 201 254	G 00000001200000000000000000000000000000	A 01 130 222 21 01 01 1	PTS 0 1 1 3 0 2 4 6 2 5 0 1 0 1 1	SH 4 1 9 4 3 5 4 6 11 4 2 4 2 1 5	SOG 1 3 0 2 1 4 3 2 1 1 0 1 3	BLK 0 0 0 0 1 0 1 0 0 0 0 0 0 0 0 0 0	FC 525635663616423	FS 6 9 11 13 9 10 13 10 12 9 2 7 2 5 9	CK 7 4 15 8 8 18 9 6 20 4 1 0 5 1 7	C 0 0 2 1 1 2 0 1 0 0 1 0 0 1 0 0	E 0 0 0 0 0 0 0 0 0 0 0 0 0 0 0 0 0 0 0
MONT March April May June July August Septem Octobe	ıber	GP 4 17 14 12 9 9 17 11	GS 3 16 12 7 7 9 11 6	MIN 261 1317 1021 635 590 779 1155 623	G 0 1 0 0 1 3 0	A 0 3 3 2 0 4 3 2	PTS 0 5 3 2 0 6 9 2	SH 3 13 12 6 3 7 15 6	SOG 0 8 2 1 0 3 8 4	BLK 0 0 0 0 0 2 0	FC 4 8 6 7 13 8 10 7	FS 3 27 21 14 8 19 27 8	CK 4 27 18 9 5 22 25 3	C 1 0 1 0 2 0 3 1	E 0 0 0 0 0 0 0 0

Regular-Season Game Highs:Goals1, 5 times, last: Apr. 17, 2010, DAL at NYAssists1, 17 times, last: May 5, 2010, DAL at HOUPoints3, 2 times, last: Sept. 12, 2009, DAL at LAShots on Goal2, 3 times, last: Oct. 24, 2010, DAL at LAShots3, 8 times, last: Oct. 24, 2010, DAL at LAFouls Committed2, 14 times, last: Oct. 24, 2009, DAL at LAFouls Suffered5, 2 times, last: June 7, 2009, DAL vs. SJ



Position: Def Height: 6-1 Weight: 179 DOB: 8-8

DEVON MCTAVISH | #18

Defender 6-1 179 8-8-84 Hometown: Birthplace: College: Previous Club: Winchester, VA Winchester, VA West Virginia University West Virginia University

MLS EXPERIENCE

2010: As a fifth-year United player, McTavish appeared in 19 League games for the Black-and-Red and started 16 of those matches. The experienced defender was on the field for 1,405 MLS minutes.

2009: In 2009, Devon McTavish played in 11 games (five starts) in MLS play. The versatile defender/midfielder was a big part of the team's Open Cup and Champions League campaigns, as he played every minute in four of the team's five Open Cup games and six of eight Champions League matches. In all competitions, McTavish played in 23 games (16 starts) and collected an assist.

2008: In a season that saw a host of lineup changes from the previous year, McTavish was again one of the most versatile players on the squad. The third-year player began the year as a right midfielder and scored three goals in the team's first two Champions' Cup games. As injuries decimated the team, he was then used as a central back, defensive midfielder and right midfielder. He finished the League season with a goal and four assists in 26 games (25 starts). In all competitions, McTavish tallied four goals and five assists in 42 games (40 starts).

2007: After a rookie season that saw him play just 265 minutes, McTavish made giant strides during his second year. The Winchester, Virginia native made 22 appearances (20 starts) and totaled 1,825 minutes on the pitch as one of the most adaptable players on the team. Used primarily as a center back, McTavish also played at various times as an outside defender, defensive midfielder and outside winger. He was an important part of a defense that allowed just 34 goals in 30 games – third fewest in MLS.

2006: McTavish made five first-team appearances (three starts) in 2006, logging a total of 265 minutes on the pitch. He made his MLS debut on 6/21, coming on as a second-half sub in the team's 1-0 win over Chicago. He earned his first MLS start on 6/24 in United's 1-0 win over Kansas City. His time was limited when he had surgery to remove a portion of his meniscus on 7/27. McTavish also contributed to the reserve team, making eight appearances (seven starts), as the team put together a 6-5-1 record.

COLLEGE EXPERIENCE

2005: Following his senior season at West Virginia University, McTavish was named to the NSCAA All-Mid Atlantic Third Team. He was also a recipient of one of the 2006 Big East Male Scholar Athlete awards. He finished his career ranked third all-time in school history with 75 matches played as a Mountaineer.

2004: As a junior, McTavish played in 20 total games (19 starts). He scored two goals in WVU's 5-0 win against Mount St. Mary's, scored the game-winner against Villanova in WVU's 1-0 win and another game-winning goal against St. John's to give WVU its first berth into the Big East semifinals.

2003: During his sophomore campaign, McTavish started 16 of the 17 matches he saw time in. He finished second on the team in scoring, recording five goals and two assists. He scored the gamewinner against St. Francis and scored two goals against Pittsburgh.

2002: McTavish started in 14 of 15 games as a freshman.

HONORS

Supporters' Shield: 2006, 2007 | U.S. Open Cup champion: 2008

ACQUIRED

Selected in the fourth round (43rd overall) of the 2006 MLS Supplemental Draft on 1/25/06.

THE TEAM

YEAR 2006 2007 2008 2009 2010 Totals	TEAM D.C. United D.C. United D.C. United D.C. United D.C. United	GP 5 22 26 11 19 83	GS 3 20 25 5 16 69	MIN 265 1825 2223 431 1405 6149	G 0 1 0 1 1	A 0 4 0 4 0 4	SHT 1 7 11 0 4 23	SOG 1 4 5 0 1 11	FC 3 25 29 6 17 80	FS 2 15 17 3 11 48	OFF 0 2 0 0 2 0 2	CK 0 1 0 0 1 1	C 0 2 6 4 1 13	E 0 0 0 0 0 0 0
YEAR 2007	POSTSEASON D.C. United	GP 2	GS 1	MIN 121	G 0	A 0	SHT 1	SOG 0	FC 3	FS 1	OFF 0	CK 0	C 1	E 0
OPPON Chicago Chivas Columb Colorac FC Dall Housto Kansas Los An, New Ye Real Sa Seattle San Jos Toronto	o USA pus do as n City geles ngland ork lt Lake se	GP 8 1 9 5 8 4 9 5 7 8 5 2 5 7	GS 7 0 7 3 7 4 8 5 6 6 3 2 4 7	MIN 666 39 513 314 529 353 708 439 569 544 345 171 353 606	G 0 0 0 0 0 0 0 0 0 0 0 0 0 0 0 0 0 0 0	A 0 0 0 0 0 0 0 0 0 0 0 0 0 0 0 0 0 0 0	SHT 0 0 1 3 2 4 2 4 0 2 4 0 2 3	SOG 0 0 0 1 2 1 0 2 3 0 0 2	FC 12 0 12 8 6 4 6 4 5 7 9 2 1 4	FS 7 0 1 0 6 4 6 3 2 3 4 1 2 9	OFF 0 1 0 0 0 1 0 0 0 0 0 0 0 0 0	CK 0 0 0 0 0 0 0 0 0 0 0 0	C 2 0 2 1 1 1 0 0 1 1 2 0 0 2	E 0 0 0 0 0 0 0 0 0 0 0 0 0 0 0 0 0 0 0
MONT March April May June July August Septem Octobe	nber	GP 2 6 5 12 9 11 11 8	GS 2 5 4 8 6 11 10 7	MIN 169 433 365 782 526 990 891 588	G 0 0 0 0 0 1 0	A 0 2 1 1 0 0 0	SHT 0 5 0 2 5 1 4 2	SOG 0 4 0 1 3 0 1 1	FC 0 5 3 13 7 14 11 10	FS 2 4 4 6 6 5 7 3	OFF 1 1 0 0 0 0 0 0 0 0 0 0	CK 1 0 0 0 0 0 0	C 0 1 2 1 0 2 3 3	E 0 0 0 0 0 0 0

 Regular-Season Game Highs:

 Goals
 1, Sept. 20, 2008, DC at LA

 Assists
 2, Apr. 5, 2008, DC vs. TOR

 Shots on Goal
 2, 3 times, last: Apr. 12, 2008, DC at RSL

 Shots Committed
 5, Sept. 12, 2007, DC vs. RSL

 Fouls Suffered
 2, 1 times, last: Oct. 23, 2010, DC vs. TOR

 Fouls Suffered
 2, 8 times, last: Oct. 12, 2008, DC at HOU



Position: Midfielder Height: 5-10 Weight: 160 DOB: 6-27-84

Hometown: Birthplace: College: Previous Club:

KURT MORSINK | #6

San Jose, Costa Rica San Jose, Costa Rica James Madison University Kansas City Wizards

MLS EXPERIENCE

2010: Signing with United on 3/4, Morsink registered 20 games (18 starts) for the Black-and-Red in League play. Morsink was a big part of the team's U.S. Open Cup campaign, playing in four games as a starter. In all competitions, the midfielder played in 27 games (23 starts). Morsink's sole assist of the season came in a charity match against the El Salvador National Team on 6/19.

2009: Morsink played in five games (two starts), accumulating 154 minutes on the field for the Wizards before being waived.

2008: Morsink played in 21 matches (13 starts) for Kansas City, as the midfielder tallied three assists.

2007: A native of San Jose, Costa Rica, Morsink was originally acquired by Kansas City with the 42nd pick in the fourth round of the 2007 MLS SuperDraft. He appeared in 21 games (10 starts), and played in all three of the Wizards' 2007 MLS Cup playoff matches.

COLLEGE EXPERIENCE

2006: As a senior at JMU, Morsink led the Dukes in goals (9), assists (6) and points (24) and ranked among the Colonial Athletic Association leaders in all three categories. He was selected to the All-Colonial Athletic Association first team and NSCAA All-South Atlantic first team. 2005: In his junior year, Morsink started all 20 games JMU played and led team in goals (9), assists (6) and points on his way to being named the Dukes offensive MVP for the second year in a row. He was also selected to the NSCAA All-South Atlantic first team, All-conference first team and All-state first team.

2004: Morsink earned JMU's offensive MVP honors in his second year, scoring nine goals (the most for any Dukes player) and eight assists (tied for most) in 18 games played (all starts). He was named to the NSCAA AII-South Atlantic Region first team, AII-conference first team and AII-state first team.

2003: Morsink played his collegiate career at James Madison University, where as a freshman he set the school record for assists by a freshman and was named Rookie of the Year. He was the team's assist leader (9) and second on team in goals (5) while starting all of the team's 20 games.

ACQUIRED

Signed on 3/5/10.

THE TEAM

YEAR 2007 2008 2009 2010 Totals	TEAM Kansas City Kansas City Kansas City D.C. United	GP 21 21 5 20 67	GS 10 13 2 18 43	MIN 895 1215 154 1558 3822	G 0 0 0 0 0	A 0 3 0 0 3 3	SHT 10 16 0 11 37	SOG 4 0 4 14	FC 24 28 2 20 74	FS 18 25 1 24 68	OFF 0 1 0 0 1	CK 0 1 0 0 1 1	C 7 5 1 5 18	E 0 0 0 0 0 0
YEAR 2007	POSTSEASON Kansas City	GP 3	GS 3	MIN 252	G 0	A 0	SHT 3	SOG 1	FC 7	FS 5	OFF 0	CK 0	C 0	E 0
OPPON Chicago Chivas Colorac FC Dall D.C. Ur Housto Kansas Los Ano New Er New Yo Philade Real Sa San Jos Toronto	DUSA Jus Jo as nited City geles geland yrk lphia It Lake se	GP 7 5 4 5 5 5 5 2 3 7 7 2 3 2 5	GS 7 2 4 2 4 2 4 3 4 2 1 3 3 1 2 2 3	MIN 607 184 304 223 338 180 113 271 275 102 214 135 280	G 000000000000000000000000000000000000	A 0 2 0 0 0 0 0 0 0 0 0 0 0 0 0 0 0 0 0	SHT 7 0 4 3 4 3 2 0 3 3 2 0 1 0 5	SOG 3 0 1 2 1 1 0 0 0 0 3	FC 12 3 7 1 10 3 4 3 1 6 10 1 6 2 5	FS 934458570643523	OFF 0 0 0 0 0 1 0 0 0 0 0 0 0 0 0 0 0	CK 1 0 0 0 0 0 0 0 0 0 0 0 0 0	C 312032220010011	E 0 0 0 0 0 0 0 0 0 0 0 0 0 0 0 0 0 0 0
MONT March April May June July August Septem Octobe	ıber	GP 2 10 12 7 9 10 9 8	GS 1 7 1 5 7 8 7	MIN 106 678 564 186 479 554 658 597	G 000000000000000000000000000000000000	A 0 0 0 0 0 3 0 0 0	SHT 0 9 4 1 7 4 8	SOG 0 4 0 3 2 2 3	FC 1 13 15 3 7 15 8 12	FS 6 12 13 4 4 12 7 10	OFF 0 0 0 0 0 1 0 0	CK 0 1 0 0 0 0 0	C 1 2 2 2 1 5 3 2	E 0 0 0 0 0 0 0

Regular-Season Game Highs:

2, July 17, 2008, KC at CLB
2, 2 times, last: Apr. 9, 2008, KC vs. NE
3, Apr. 9, 2008, KC vs. NE
5, Oct. 13, 2007, KC at NY
4, Mar. 27, 2010, DC at KC



Position: Midfielder Height: 5-8 Weight: 150 DOB: 3-16-93

Hometown: Birthplace: College: Previous Club:

ANDY NAJAR | #14

Choluteca, Honduras Choluteca, Honduras

D.C. United Youth Academy

MLS EXPERIENCE

2010: D.C. United signed Youth Academy standout Andy Najar to a Generation adidas contract on 3/22 with the first team. The 17-year-old midfielder was the second player to sign with the senior squad directly from United's Academy, joining goalkeeper Bill Hamid. Najar went on to be United's most influential player in 2010, racking up a team-high seven goals in all competitions along with two assists. Starting the first match of the 2010 season in Kansas City on 3/27, Najar became the ninth youngest player to start an MLS match, and the tenth youngest player to feature in the League. His movement on and off the ball kept opposing defenses off balance, and his knack for scoring timely goals is uncanny. Najar scored his first ca-reer goal on 4/28 against FC Dallas in a U.S. Open qualifier, while his first League strike came against Chivas USA on 5/29. Both goals were crucial in hard-fought United victories. In MLS, the gifted midfielder played in 26 of 30 possible matches, starting 22 contests. Najar, a native of Honduras, is a green card holder and is classified as a domestic player on United's roster. He was named 2010 MLS Rookie of the Year.

OTHER EXPERIENCE

2009: Played right back with United's U-16 team and tallied four goals before moving up to the U-18 side and scoring nine goals as a forward.

HONORS

2009: United States Soccer Federation Development Academy Starting XI 2009: Leading scorer in the US Developmental Academy Finals in Los Angeles 2009: Washington Post All-Met First Team selection at Edison High School in Alexandria after a stellar sophomore season that saw him notch a school-high 22 goals.

2010: Major League Soccer Rookie of the Year.

ACQUIRED

Signed a Generation adidas contract on 3/22/10, becoming the second D.C. United Academy player to sign with the first team.

YEAR 2010	TEAM D.C. United	GP 26	GS 22	MIN 1983	G 5	A 1	SHT 36	SOG 13	FC 25	FS 25	OFF 6	CK 2	C 6	E 0
OPPON Chicago Chivas Colorac FC Dall Housto Kansas Los Ane New FC Philade Real Sa Seattle San Jos Toronto	o USA Jous Jo as City geles ggland Johia Jihia Jihia Jihia	GP 2 2 2 2 1 2 1 2 2 1 2 2 1 2 2 1 2 2 1 2 2 1 2	GS 2 1 2 1 1 1 1 2 1 2 2 1 2 2 1 2	MIN 180 116 180 90 120 45 180 110 144 90 180 180 89 179	G 0 1 0 0 0 1 0 2 0 0 0 0 0 0 0 0 1 0	A 0 0 0 0 0 0 0 0 0 0 0 0 0 0 0 0 0 0 0	SHT 6 3 5 0 0 4 1 5 2 0 0 3 3 3 1	SOG 1 2 1 0 0 2 0 3 0 0 0 0 2 2 0 0 0 0 0 0 0 0 0 0 0 0 0	FC 2 1 3 1 2 0 0 5 1 2 1 2 4	FS 4 2 2 1 2 0 0 2 1 1 1 2 0 1 6	OFF 0 0 0 0 0 1 1 1 0 0 1 1 2	CK 0 0 0 0 2 0 0 0 0 0 0 0 0 0 0	C 0 1 1 1 0 0 0 0 0 0 1 1 0 0 0 0	E 0 0 0 0 0 0 0 0 0 0 0 0 0 0 0 0 0 0 0
MONT March April May June July August Septem Octobe	nber	GP 1 2 4 3 5 4 4 3	GS 1 2 3 5 3 4 3	MIN 45 110 179 270 447 303 359 270	G 0 1 0 2 0 2 0	A 0 0 0 0 0 1 0 0	SHT 1 3 1 3 9 3 11 5	SOG 0 1 2 4 1 4 0	FC 0 1 4 1 9 2 5 3	FS 0 1 2 5 5 3 8	OFF 0 1 0 1 2 0 2 0	CK 0 2 0 0 0 0 0	C 0 0 2 1 1 1 1	E 0 0 0 0 0 0 0

Regular-Season Game Highs:

Goals	Ŭ	1, 5 times, last: Sept. 25, 2010, DC vs. HOU
Assists		1, Aug. 22, 2010, DC vs. PHI
Shots on Goal		2, 3 times, last: Sept. 25, 2010, DC vs. HOU
Shots		4, 3 times, last: Oct. 16, 2010, DC at CHI
Fouls Committed		4, July 10, 2010, DC at NY
Fouls Suffered		4, Oct. 23, 2010, DC vs. TOR



JOSEPH NGWENYA | #11

Position:ForwardHeight:6-1Weight:175DOB:3-30-81

Hometown: Birthplace: College: Previous Club: Plumtree, Zimbabwe Plumtree, Zimbabwe Coastal Carolina University Houston Dynamo

MLS EXPERIENCE

2010: Ngwenya re-signed with the Dynamo midway through the 2010 campaign. He started in the six of the 12 games he played and scored one goal.

2007: Forward Joseph Ngwenya scored nine goals in 33 games in all competitions for the Houston Dynamo. He tied for the team lead in regular season scoring after scoring seven goals in 25 games all of which he started. He started two of the four playoff games he appeared in and had two assists including a game winner versus F.C. Dallas in the semifinal. Ngwenya also scored the fastest goal in Dynamo history when he scored just 11 seconds into the game against Monarcas Morelia.

2006: Ngwenya made two appearances for the L.A. Galaxy before being traded to the Columbus Crew where he started 17 of the 20 games he appeared in. He tied for the team lead with five goals and two assists. He missed four games due to an MCL sprain. Ngwenya's goal against the New York Red Bulls was named the Crew's Goal of the Year.

2005: Ngwenya started six games for the Galaxy and was limited to appearing in just 16 games due to injuries that plagued his season.

2004: Ngwenya started in eight of the 22 games he appeared in during his rookie season with the Galaxy. He made his first career start against Columbus and scored his first professional goal against D.C. United.

OTHER EXPERIENCE

2009: Ngwenya spent a portion of 2009 with Turkish side Antalyaspor, making 11 appearances for the Super League club.

2008: In January of 2008, Ngwenya was signed by Austrian Bundesliga club SK Austria Kärnten. In July, he appeared in the unofficial T-Home German Supercup for Bayern Munich against Borussia Dortmund.

INTERNATIONAL EXPERIENCE

2008: Ngwenya made his senior international debut for Zimbabwe on June 1 in a World Cup qualifier against Guinea. He also made appearances against Kenya and Namibia.

COLLEGE EXPERIENCE

2003: Ngwenya set Coastal Carolina career records in goals (66) and points (164) and finished third in school history in assists (32). He finished his senior season with 21 goals and 14 assists in 22 games. He led the Big South in points, points per game, game-winning goals and was tied for first in goals and assists. Among the accolades he received were: Soccer America National Player of the Year, Soccer Times National Player of the Year, Hermann Trophy finalist, Big South Player of the Year, CSTV All-America, NSCAA/Adidas All-America first team, and Big South Scholar-Athlete of the Year.

2002: Ngwenya led the nation in scoring with 27 goals and 63 points. He was named NSCAA/ Adidas Scholar Athlete of the Year, second team All-America, Academic All-America first team, and the Big South Athlete of the Year.

2001: Ngwenya's sophomore season saw him lead the team with eight goals and 17 points. He was named to the All-Big South second team.

2000: Ngwenya's freshman season saw the forward lead the team in goals (10), assists (8), and points (28). For his efforts he was the Big South Conference Rookie of the Year and named to the All-Big South first team.

ACQUIRED

Selected with the first pick in the 2010 Re-Entry Draft on 12/8/10.

2011 D.C. UNITED MEDIA GUIDE

YEAR TEAM 2004 Los Angeles 2005 Los Angeles 2006 Los Angeles Columbus 2006 totals 2007 Columbus Houston 2007 totals 2010 Houston Totals	GP 22 16 2 20 22 5 25 30 12 102	GS 8 1 17 18 5 25 30 6 68	MIN 880 620 123 1398 1521 418 1944 2362 589 5972	G 4 0 5 5 0 7 7 1 17	A 2 0 2 2 1 3 4 0 8	PTS 10 0 12 12 1 17 18 2 42	SH 17 10 2 27 29 5 35 40 8 104	SOG 8 0 13 13 2 21 23 2 2 52	BLK 0 0 0 1 0 1 0 1 0 1 0 1	FC 18 13 26 27 6 20 26 14 98	FS 26 21 3 29 32 7 53 60 17 156	CK 0 0 0 0 0 0 0 0 0 0 0 0	C 0 0 5 5 0 4 4 1 10	E 0 0 2 2 0 0 0 2 4
YEARPOSTSEASON2004Los Angeles2007HoustonTotals	GP 1 4 5	GS 1 2 3	MIN 57 229 286	G 0 1 1	A 0 2 2	PTS 0 4 4	SH 1 6 7	SOG 0 3 3	BLK 0 0 0	FC 1 4 5	FS 3 8 11	СК 0 0 0	C 0 0 0	E 0 0 0
OPPONENT Chicago Chivas USA Columbus Colorado 0	GP 7 5 7 10	GS 4 4 4 4	MIN 414 298 437 481	G 3 0 2 2	A 3 1 0 0	PTS 9 1 4 4	SH 13 2 8 6	SOG 10 2 3 4	BLK 0 0 0	FC 9 6 5 12	FS 9 6 13	CK 0 0 0 14	C 0 1 0	E 0 0 1
C Dallas FC Dallas D.C. United Houston Sporting KC Los Angeles New York Real Salt Lake Seattle SanJose Toronto FC	13 11 11 2 11 9 6 1 4 4	9 8 1 6 2 7 5 1 2 4	783 684 90 551 129 594 561 432 90 172 256	2 3 0 1 0 3 0 0 1 0	0 0 1 2 0 0 1 0 1 0	4 0 2 1 2 6 0 0 3 0	13 13 7 3 8 16 7 0 3 4	9 5 0 4 0 3 6 4 0 1 1	0 0 1 0 0 0 0 0 0	7 15 1 13 1 5 10 3 3 4 4	23 13 2 13 6 17 10 13 2 9 6		2 1 2 0 2 0 0 0 0 0	0 0 0 2 1 0 0 0
MONTH April May June July August September October Regular-Season Game High	GP 9 16 18 15 15 18 11	GS 5 12 14 9 9 12 7	MIN 493 1003 1207 807 853 1019 590	G 0 4 5 3 1 3 1 1 3 1	A 1 2 1 0 3	PTS 1 9 12 7 2 6 5	SH 9 13 24 19 10 23 6	SOG 3 4 15 11 4 12 3	BLK 0 1 0 0 0 0	FC 6 17 19 11 15 22 8	FS 8 28 23 22 22 22 38 15	CK 0 0 0 0 0 0	C 0 1 2 2 1 3 1	E 0 0 1 1 1

Regular-Season Game Highs:

Goals	2, July 5, 2007, HOU vs. NY
Assists	2, Oct. 7, 2006, CLB at CHI
Points	4, 2 times, last: July 5, 2007, HOU vs. NY
Shots on Goal	4, July 12, 2007, HOU at CHI
Shots	7, June 28, 2006, CLB at NY
Fouls Committed	5, May 13, 2006, CLB vs. COL
Fouls Suffered	5, 3 times, last: Sept. 8, 2007, HOU vs. RSL



Position: Forward Height: 6-0 Weight: 168 DOB: 5-12-87

Hometown: Birthplace: College: Previous Club:

CHRIS PONTIUS | #13

Yorba Linda, CA West Covina, CA U. of California-Santa Barbara U. of California-Santa Barbara

MLS EXPERIENCE

2010: The striker scored two goals – both in a 6/10 match at Seattle – in 17 regular season appearances and 13 starts for United, totaling 1,189 minutes played. Unfortunately, the forward's season was cut short due to a hamstring injury that plagued him for much of the MLS calendar. Pontius underwent successful surgery on 9/21 after appearing in uniform for the last time on 8/28 at Chivas USA.

2009: With the seventh overall pick of the 2009 MLS SuperDraft, D.C. United selected Chris Pontius out of the University of California, Santa Barbara. United fans knew they had a special player on the team after just 62 minutes of the 2009 MLS season when, in D.C.'s season-opener against the LA Galaxy, the rookie scored his first goal as a professional – a beautiful, bending strike to the far post. Pontius, who was used at nearly every offensive position on the field, went on to play in all but two of the team's 30 League games (23 starts), tallying four goals and three assists. In all competitions, his numbers are even more impressive: 40 of a total 44 games played, 31 starts, eight goals, six assists.

COLLEGE EXPERIENCE

2008: During his senior year, Pontius led UCSB with 14 goals. He started each of the team's 22 games and was second on the team in minutes (1,883). Following his senior campaign, Pontius was named as a MAC Hermann Trophy semifinalist, a member of College Soccer News All-American Second Team, to the NSCAA All-American Third Team, and the All-Far West First Team. 2007: In his junior year, Pontius led the Big West conference with 11 goals and was honored as the Big West Offensive Player of the Year. He played in 21 games (19 starts) and was also named to the All-Big West First Team.

2006: Pontius' versatility was on display during his sophomore season, as he played in 23 matches (22 starts). Though he was primarily used as a left midfielder he also saw time both in the defense and as a forward. He scored a goal and contributed two assists.

2005: During his freshman year, Pontius played in 20 of 21 matches, making five starts for the Gauchos. He scored his first career goal against Northwestern, and finished the season with a total of three.

ACQUIRED

Selected in the first round (seventh overall) in the 2009 MLS SuperDraft on 1/15/09.

2011 D.C. UNITED MEDIA GUIDE

YEAR TEAM 2009 D.C. United 2010 D.C. United Totals	GP 28 17 45	GS 23 13 36	MIN 2113 1189 3302	G 4 2 6	A 3 1 4	SHT 56 25 81	SOG 23 6 29	FC 25 12 37	FS 35 20 55	OFF 12 5 17	CK 0 0 0	C 5 1 6	E 0 0 0
OPPONENT Chicago Chivas USA Columbus Colorado FC Dallas Houston Kansas City Los Angeles New England New York Philadelphia Real Salt Lake Seattle San Jose Toronto FC	GP 4 4 2 2 3 3 4 3 4 3 1 4 4 3 1	GS 3 2 2 2 2 4 2 4 3 1 2 3 3 0	MIN 237 237 180 210 225 315 156 360 270 90 258 298 270 16	G 0 0 0 0 0 0 0 1 0 1 0 3 0 1	A 0 0 0 0 0 0 0 0 0 1 1 1 1 1	SHT 4 3 9 3 6 8 5 6 9 6 2 3 7 9 1	SOG 1 2 4 2 2 2 2 1 3 0 2 0 1 4 4 1	FC 270123307202431	FS 727355625314320	OFF 1 0 1 1 2 0 1 3 2 0 1 0 3 0 0 0 0 0 0 0 0 0 0 0 0 0 0 0 0	CK 0 0 0 0 0 0 0 0 0 0 0 0 0 0 0 0 0 0	C 0 1 0 0 1 0 0 1 0 0 1 1 1 1	E 0 0 0 0 0 0 0 0 0 0 0 0 0 0 0 0 0 0 0
MONTH March April May June July August September October	GP 3 7 8 7 8 6 4 2	GS 3 7 5 7 7 2 3 2	MIN 270 579 466 621 618 265 303 180	G 1 1 3 0 0 0	A 0 2 0 1 0 0 1 0	SHT 6 15 9 20 13 6 8 4	SOG 3 2 4 10 4 2 2 2	FC 1 6 9 6 3 5 4 3	FS 4 7 7 13 10 6 2	OFF 4 3 2 3 2 0 3 0	CK 0 0 0 0 0 0 0	C 0 2 1 0 1 1 1	E 0 0 0 0 0 0 0

Regular-Season Game Highs:



SANTINO QUARANTA | #25

Position:ForwardHeight:6-0Weight:182DOB:10-14-84

Hometown: Birthplace: College: Previous Club:

MLS EXPERIENCE

2010: The United veteran was a constant presence on the field in 2010, leading all D.C. players with 27 games played, 26 starts and 2,331 minutes. Quaranta also led the squad with 58 shots and 24 shots on goal, scoring twice and also recording two assists during the MLS campaign.

2009: After reviving his career in 2008, Santino Quaranta took additional steps forward in 2009. He played in 22 games (19 starts) and tabbed 1,769 minutes of play in MLS matches. The midfielder scored two goals and a set a career-high assist mark with six helpers in League play. Following his impressive play during the first half of the season, Quaranta earned his first U.S. Men's National Team call-up since 2006. The 25-year-old's season was cut short towards the end of the year after rupturing the plantar plate in his left foot on 10/9. In all competitions with United, the Baltimore native made 28 appearances (22 starts) and recorded two goals and nine assists.

2008: Following what became a much-publicized fall from grace. Santino Quaranta found himself out of MLS at the end of 2007. He asked D.C. United for an opportunity to revive a career that had all but escaped him. Following a trial that included several sit-down meetings with members of the technical staff and front office, Quaranta was given a second chance with the Black-and-Red. After humbling early season apologies to United's fervent supporters for past indiscretions and an honest mid-season admission of his past drug addiction, the Baltimore native went on to have the best season of his career. He produced career-highs in games played (27), started (23), minutes (1,963), and goals (five). His Week 24 goal - in a 2-1 loss to San Jose on 9/6 - was tabbed as the Sierra Mist Goal of the Week. In all competitions, Quaranta played in 35 games (30 starts) and tallied six goals and six assists.

2007: After playing just six games with the Galaxy, Quaranta was traded to the New York Red Bulls on 6/30. There he saw action as a substitute in three matches – 47 total minutes – before being sidelined for the rest of the season with a foot injury.

2006: After four appearances as a member of United to begin the season, Quaranta was sent to the LA Galaxy in exchange for a partial allocation and a conditional 2008 MLS SuperDraft pick. While in LA, he played in 12 games (ten starts) and scored three goals.

2005: Despite playing on only 18 games (13 starts) during the season, Quaranta was the third-highest scorer on the team, having notched five goals and

five assists. Three of his five goals were gamewinners, tied for most on the team. He missed a significant number of games due to U.S. Men's National Team call-ups for the CONCACAF Gold Cup and World Cup qualifiers.

2004: A string of injuries limited Quaranta to one League appearance for D.C. United during the 2004 campaign. He made an impact in United's international friendlies, however, striking for two goals and an assist against CD Municipal to accompany his penalty-kick shootout tally in the Black-and-Red's win over Nottingham Forest.

2003: Quaranta got off to a good start netting his only goal of the campaign in the season-opener against the Kansas City Wizards on 4/12. He then struggled much of the season to recover from an MCL injury that he picked up while playing with the U.S. U-20 National Team. The forward underwent arthroscopic surgery in September, causing him to miss the end of the season. He totaled three assists during the season, the first of which led to Marco Etcheverry's goal that earned the Black-and-Red their first road point of the season in a 1-1 tie versus the Colorado Rapids on 4/26. Quaranta also tallied the game-winning assist on Ben Olsen's goal versus the Chicago Fire at Cardinal Stadium on 7/12.

2002: In only his second year in MLS, Quaranta started in all 11 games he appeared in, contributing three goals and four assists. He got off to a quick start with an assist on Ali Curtis' goal in the season opener against the LA Galaxy on 3/23 and scored his first goal against the Dallas Burn on 4/6. Quaranta recorded two assists in the Black-and-Red's 4-2 drubbing of the New York/New Jersey MetroStars on 5/18. He then registered both a goal and an assist on Ryan Nelsen's goal in the 3-2 victory over the New England Revolution on 6/8. Unfortunately the young forward had to miss the last three months of the season due to an abdominal hernia and the subsequent surgery to correct it, which took place on 7/31.

2001: Quaranta was originally selected by D.C. United in the first round (8th overall) of the 2001 MLS SuperDraft on 2/5/01. At the time of his selection, he was the youngest player ever drafted by Major League Soccer. He paid immediate dividends for United, notching five goals and one assist in 16 games (10 starts). The Baltimore, MD native recorded a pair of two-goal games in addition to being named MLS Player of the Week on 7/16, the only United player to receive the award during the season. At the time, Quaranta was the youngest player in league history to play, start, score and earn Player of the Week and MLS All-Star honors. He was the youngest player to appear

in an MLS match when he came on for Mark Lisi in the 74th minute versus New England on 5/9. He was the youngest player to score in MLS history (16 years, 7 months, and 5 days) when he tallied his first MLS goal in the 69th minute versus the Columbus Crew on 5/19. Quaranta started and played the full match versus Bayer Leverkusen on 5/23, tallying an assist. He missed the Miami Fusion (5/30) and Chicago Fire (6/2) games while on tour with U.S. U-17 team. Quaranta made his first career start and played the full 90 minutes versus the MetroStars (6/13), recording his first assist. He scored two goals against New England on 7/14, earning Player of the Week honors (7/16). Quaranta missed the Columbus match (8/25) with a groin injury and the last two games of the campaign, while tending to duty with the U.S. U-17 team at the World Championship in Trinidad & Tobago.

INTERNATIONAL EXPERIENCE

2009: Following his impressive play during the first half of the MLS season, Quaranta earned his first U.S. Men's National Team call-up since 2006. Playing in a Gold Cup game on July 8 in front of his home crowd at RFK Stadium, Quaranta scored his first-ever goal in a USA jersey. In total, Quaranta played four games with the USMNT during the summer.

2005: Quaranta was called up to the U.S. Men's National Team for both Gold Cup and World Cup qualifying competitions. In all, the Baltimore, MD native made eight appearances for the U.S. Men, primarily on the right side of midfield. He saw time in four games during the team's Gold Cup championship run and has seen the field in four World Cup qualifiers, including the last 10 minutes of the World Cup-clinching 2-0 win over Mexico. Quaranta tallied one assist.

2001: Quaranta appeared in 32 matches (29 starts) for the U.S. U-17's. He started in 11 of the 12 full international matches, registering two goals and

seven assists. Overall, Quaranta led the team in assists (11) and was second in goals scored (17). He tallied two goals in the CONCACAF qualifying tournament in April, leading the U.S. to a 3-0 first place finish. He started in two of the three matches at the U-17 World Championship in Trinidad & Tobago.

2000: Quaranta was one of 20 players to train with the United States Under-17 National Team at the full-time residency program in Bradenton, Florida. He appeared in 51 matches (45 starts) for the U-17's during the year. Quaranta was a member of the team's starting 11 in each of its 12 full international matches, scoring six times and recording three assists. For the year, he was the team's assist leader (22) and second leading goal-scorer (23). At the Mundialito of Salerno Tournament in Italy (featuring Argentina, Italy, France, Brazil, and Germany), Quaranta captured the Golden Boot Award as the tournament's top goal-scorer, as he notched three goals in three games. His performance in Salerno was part of a five-game stretch that saw him register eight goals, including a pair of consecutive two-goal games against the U-18 Irvine Strikers and a hat trick versus the U-18 California South Select.

HONORS

MLS All-Star: 2001 MLS Cup champion: 2004 U.S. Open Cup champion: 2008

ACQUIRED

Re-signed with D.C. United on 3/6/08.

THE TEAM

YEAR TEAM 2001 D.C. United 2002 D.C. United 2003 D.C. United 2004 D.C. United 2005 D.C. United 2006 D.C. United Los Angeles 2007 totals 2008 D.C. United 2008 D.C. United 2009 D.C. United 2009 D.C. United 2010 D.C. United Totals	GP 16 11 12 1 18 4 12 16 6 3 9 27 22 27 27 27 159	GS 10 11 8 0 13 0 10 10 10 3 0 3 23 19 26 123	MIN 949 949 738 23 1185 65 772 837 218 47 265 1963 1769 2331 11009	G 53105033000522 26	A 1 4 3 0 5 0 0 0 0 0 0 0 0 4 6 2 25	SHT 34 24 14 1 30 1 14 15 2 1 3 45 32 58 256	SOG 18 11 8 0 17 1 4 5 1 0 1 13 11 24 108	FC 21 24 9 2 24 0 7 7 2 2 4 19 15 9 134	FS 39 24 14 0 34 3 10 13 2 1 3 45 40 30 242	OFF 12 13 4 0 13 1 2 3 0 0 0 7 8 18 78	CK 0 1 0 8 3 0 3 7 0 7 15 25 80 139	C 16012022000715 25	E 000000000000000000000000000000000000
YEARPOSTSEASON2003D.C. United2004D.C. United2005D.C. UnitedTotals	GP 2 2 2 6	GS 1 0 2 3	MIN 81 15 135 231	G 0 0 0 0	A 0 0 0 0	SHT 2 0 0 2	SOG 0 0 0 0	FC 2 0 5 7	FS 5 0 3 8	OFF 1 0 0 1	СК 0 4 4	C 0 1 1	E 0 0 0 0
OPPONENT Chicago Chivas USA Columbus Colorado FC Dallas D.C. United Houston Kansas City Los Angeles Miami New England New York Philadelphia Real Salt Lake Seattle San Jose Tampa Bay Toronto FC	GP 15 10 11 14 2 7 13 10 1 18 2 7 4 8 1 7	GS 14 8 6 10 11 2 4 8 9 1 11 2 5 4 7 1 6	MIN 1182 742 628 749 937 117 426 776 736 736 82 1172 1202 180 469 360 609 73 569	G 022150130061110102	A 321200111037002002	SHT 15 22 13 10 24 1 6 16 16 2 39 42 3 7 3 7 3 17 2 18	SOG 5 8 6 5 13 0 1 9 3 1 15 21 2 3 2 8 0 6	FC 20 4 4 8 11 1 3 12 10 20 3 3 4 5 0 4	FS 20 16 13 11 22 0 10 17 30 2 7 28 2 11 8 12 6 7	OFF 7 3 6 3 6 0 3 6 9 0 7 11 1 1 4 4 4 1 6	CK 10 22 8 4 12 2 4 5 2 0 11 16 4 12 8 12 0 7	C 422110122033101002	E 0 0 0 0 0 0 0 0 0 0 0 0 0 0 0 0 0 0 0
MONTH March April May June July August September October	GP 4 24 27 28 16 27 19 14	GS 3 15 19 22 11 23 18 12	MIN 294 1545 1743 1763 1045 2060 1525 1034	G 06352532	A 1 4 6 8 1 2 2 1	SHT 3 38 29 52 30 53 30 21	SOG 1 20 13 24 18 18 8 6	FC 6 26 21 22 14 25 13 7	FS 7 38 33 45 22 47 33 17	OFF 1 4 14 21 11 15 11 1	CK 3 15 18 33 15 20 15 20	C 2 2 9 4 0 1 4 3	E 0 0 0 0 0 0 0 0 0

Regular-Season Game Highs: 2 2 times, last; July

Regular-Season Game Highs	5:
Goals	2, 2 times, last: July 14, 2001, DC at NE
Assists	2, 2 times, last: Apr. 26, 2009, DC at NY
Shots on Goal	4, June 16, 2001, DC at KC
Shots	6, 2 times, last: May 18, 2002, DC vs. MET
Fouls Committed	5, May 18, 2002, DC vs. MET
Fouls Suffered	8, Aug. 11, 2001, DC at LA



Position: D/M Height: 6-4 Weight: 185 DOB: 12-13-91

Hometown: Birthplace: College: Previous Club:

CONOR SHANOSKY | #17

Sterling, VA Pittsburgh, PA

D.C. United Youth Academy

MLS EXPERIENCE

2010: Conor Shanosky joined United's senior squad on 8/16 but did not play in a regular season game in 2010. The Potomac Falls high school product rose from within D.C.'s Academy and joined Bill Hamid and Andy Najar on the Black-and-Red's growing list of fresh faces that started their United experience at the youth level. Shanosky will be eligible for selection in first team matches in the 2011 MLS season.

INTERNATIONAL EXPERIENCE

2010: Shanosky captained United's U-18 side in 2010 and, for his efforts, was called into Thomas Rongen's United States Under-20 side for the Milk Cup in Northern Ireland. The United States defeated the host nation in this prestigious competition, with Shanosky starting the first two matches of the tournament against China and Norway. In the Milk Cup final, Shanosky came on as a substitute and made his impact felt in the United States' triumph. United States U-18 Head Coach and former United boss Rongen has routinely called upon Shanosky through the midfielder's ascension in United's Academy.

ACQUIRED

Signed with D.C. United on 8/16/10.



CLYDE SIMMS | #19

Position: Midfielder Height: 5-10 Weight: 168 DOB: 8-21-82 Hometown: Birthplace: College: Previous Club: Jamestown, NC Greensboro, NC East Carolina University Richmond Kickers (USL-1)

MLS EXPERIENCE

2010: Clyde Simms' 2010 playing time was hampered due to his second sports hernia injury in two years. Despite this nagging injury, the veteran defensive midfielder played 20 League matches (18 starts), registering a total of 1,508 minutes on the field. The 2010 season marked a major career milestone for Simms. Having played a career total of 153 games (10,780 minutes), he joined only five other players who have played 150 matches or more for D.C. United.

2009: A constant at defensive midfielder for the Black-and-Red, Clyde Simms only missed time this season due to a sports hernia surgery that sidelined him for a few weeks during the summer. He started all 28 games he played in during the MLS season, captaining the squad on occasion. Simms scored his only goal of the year in the U.S. Open Cup final against Seattle. In total, Simms appeared in 34 matches (33 starts) and recorded 2,989 total minutes.

2008: The 2008 season saw Simms solidify himself as the team's first option at defensive midfield, playing in all but three minutes of the team's entire League season. His 30 games played, 30 starts, 2,697 minutes played and two goals were all career highs. He also contributed two assists in League play. The team's iron man also played in all four CONCACAF Champions' Cup games, all four U.S. Open Cup games, all three SuperLiga games and four of six Champions League games. In total, he played in 45 games (43 starts), tallying two goals and three assists. His 3,849 minutes in all competitions was the most-ever for a United player, barely eclipsing the mark set by goalkeeper Troy Perkins (3,847 minutes played) in 2007.

2007: After seeing the field primarily as a substitute early in the year, Simms took hold of the defensive midfield spot midway through the season. He tallied three assists in 25 games (16 starts). United was an impressive 11-1-5 in games in which Simms started. He also scored a game-winning goal against CD Guadalajara on 9/26 in a 2-1 victory in the first leg of Copa Nissan Sudamericana.

2006: Simms quickly established himself as a United regular in 2006, appearing in 24 games (14 starts) for the Black-and-Red. The tenacious midfielder also struck his first career goal for United, scoring the lone strike in D.C.'s 1-0 win over rivals Chicago on 6/21. Simms also chipped in an assist against Kansas City on 6/24. The midfielder also started seven matches for the United reserves, logging an assist in 585 minutes. 2005: Simms joined United after a season with the Richmond Kickers (USL 1). The defensive midfielder adjusted quickly and earned 12 starts in his 25 total appearances. Simms picked up his first career MLS assist in United's 5-1 win over Real Salt Lake on 8/31.

OTHER EXPERIENCE

2004: In his first professional season, Simms started 28 of 31 games for the Richmond Kickers of the USL First Division. As a midfielder, Simms notched three goals, two of which were gamewinners. Simms was the only rookie to be named to the A-League Team of the Week on two occasions during the season. He was honored for his solid play versus the Virginia Beach Mariners on 5/31 and also for his game-winning goal over the Charleston Battery on 6/12.

INTERNATIONAL EXPERIENCE

2005: Simms earned his first cap with the U.S. Men's National Team on 5/28 in a friendly versus England at Soldier Field in Chicago.

COLLEGE EXPERIENCE

2003: At East Carolina University, Simms was an All-Conference USA Third Team selection for the second year in a row and started all 17 games, captaining the team for the third straight year. He was third on the team in shots (21) and recorded two assists. Simms ended his career at East Carolina tied for fifth all-time in games played (72).

2002: As team captain, Simms was an All-Conference USA Third Team selection and started in all 18 games. He was tied for fourth on the team in points (6).

2001: Simms made 18 appearances (17 starts) as a first year captain for the Pirates, notching one assist.

2000: Simms was the lone member of the team to earn All-Conference USA honors (second team) and the first ECU freshman since 1992 to be named All-Conference. He played in all 19 games (18 starts) and scored three goals and had four assists for 10 points.

HONORS

Supporters' Shield: 2006, 2007 U.S. Open Cup champion: 2008

ACQUIRED


Signed as a discovery player on 2/25/05.

2011 D.C. UNITED MEDIA GUIDE

YEAR 2005 2006 2007 2008 2009 2010 Totals	TEAM D.C. United D.C. United D.C. United D.C. United D.C. United D.C. United	GP 26 24 25 30 28 20 153	GS 12 14 16 30 28 18 118	MIN 1263 1351 1505 2697 2457 1508 10781	G 0 1 0 2 0 0 3	A 1 1 3 2 0 0 7	SHT 13 8 15 24 13 12 85	SOG 3 5 7 11 5 6 37	FC 3 11 20 30 23 13 100	FS 6 7 6 17 11 5 52	OFF 0 1 0 1 0 0 2	CK 0 0 0 0 0 0 0 0 0	C 1 0 1 5 4 0 11	E 0 0 0 0 0 0 0 0
YEAR 2006 2007 Totals	POSTSEASON D.C. United D.C. United	GP 3 2 5	GS 0 2 2 2	MIN 15 180 195	G 0 1 1	A 0 0 0	SHT 0 2 2 2	SOG 0 2 2 2	FC 0 2 2 2	FS 0 1 1	OFF 0 1 1	СК 0 0 0	C 0 0 0	E 0 0 0
OPPON Chicage Chivas Colurat Colorac FC Dall Housto Kansas Los An New Er New Ye Philade Real Sa Seattle San Jos Toronto	o USA Jous Jo as nn7 City geles geles geles geland Jrk Iphia Jit Lake	GP 16 10 16 7 9 4 16 12 13 16 1 12 4 6 8	GS 10 6 12 6 7 400 16 11 11 10 1 7 4 6 7	MIN 956 675 1174 520 618 0 1344 940 946 919 78 671 360 540 640	G 1 0 0 0 0 0 0 0 0 0 1 0 0 0 1 0	A 0 1 0 0 1 2 2 0 0 0 0 0 0 0 0 1 0 0 2	SHT 6 4 11 2 6 1 9 8 11 11 0 5 1 3 6	SOG 2 2 4 1 2 5 3 2 6 5 0 3 0 2 4	FC 12 3 6 4 5 0 8 8 13 9 1 7 6 2 11	FS 1 4 4 3 0 0 5 7 8 6 0 3 2 4 5	OFF 0 0 0 0 0 0 0 0 0 0 0 0 0 1 0 0 0 1	CK 0 0 0 0 0 0 0 0 0 0 0 0 0 0	C 220010011201001	E 0 0 0 0 0 0 0 0 0 0 0 0 0 0 0 0 0 0 0
Mont March April May June July August Septem Octobe	nber	GP 4 15 27 25 22 22 22 22 16	GS 4 11 24 20 18 17 13 11	MIN 303 983 2147 1907 1496 1599 1295 1051	G 0 0 0 3 0 0 0 0	A 0 1 1 1 1 2 0	SHT 1 10 23 12 17 7 9 6	SOG 0 5 13 7 6 2 3 1	FC 4 9 16 18 10 19 12 12	FS 1 5 16 10 4 5 6 5	OFF 0 1 0 0 1 0 0	CK 0 0 0 0 0 0 0	C 0 2 1 2 0 4 2 0	E 0 0 0 0 0 0 0

Regular-Season Game Highs:

Goals	Ũ	1, 3 times, last: June 22, 2008, DC vs. SJ
Assists		1, 7 times, last: May 17, 2008, DC at CHV
Shots on Goal		3, May 1, 2010, DC vs. NY
Shots		3, May 31, 2006, DC vs. CLB
Fouls Committed		3, 6 times, last: Aug. 20, 2008, DC at NE
Fouls Suffered		2, 8 times, last: May 30, 2009, DC at NE



ETHAN WHITE | #15

Position: Defender Height: 6-0 Weight: 183 DOB: 1-1-90 Hometown: Birthplace: College: Previous Club Kensington, MD Kensington, MD University of Maryland University of Maryland

COLLEGE EXPERIENCE

2010: White built upon his freshman success in 2010 by starting 20 matches for Maryland, missing three contests through injury. From his centerback position, White led Maryland into the NCAA Tournament with shutout wins over Penn and Penn State before losing to the University of Michigan to exit the tourney. White helped the Terps equal the program-best mark of 15 shutouts in a season, and the defender was named to the All-ACC Second Team.

2009: A native of Kensington, Md., White was a stalwart defender for United's U-18 Academy side before joining the Maryland Terrapins. As a freshman in 2009, White was one of only three players to start all 23 matches for Maryland. He was second on the team in minutes played (2,003), and for his efforts he was named to the AlI-ACC Freshman Team following his first season.

INTERNATIONAL EXPERIENCE

2010: White is currently part of the United States Youth National Team player pool. He has been named to Thomas Rongen's U.S. U-20 side in 2010, including a call-up for the prestigious Milk Cup in Northern Ireland. At this tournament the United States defeated Northern Ireland to claim the trophy, with White featuring alongside fellow United Academy product Conor Shanosky.

ACQUIRED

Signed with D.C. United on 12/14/10.



Position: Forward Height: 5-9 Weight: 160 DOB: 2-5-77

Hometown: Birthplace: College: Previous Club:

JOSH WOLFF | #16

Atlanta, GA Stone Mountain, GA University of South Carolina Sporting Kansas City

MLS EXPERIENCE

2010: Wolff started 16 the 25 games he played and scored two goals for Kansas City. He had three assists and took 21 shots for the Wizards.

2009: Wolff led the team with a career-high 11 goals which was also 10th highest in MLS in 2009. He also set personal records for games played (27) and shots (62).

2008: Returning to the Kansas City Wizards midseason from German club 1860 Munich, he scored the game-tying goal at Columbus in his first game back. He started 11 of the 12 games he played to finish out the season.

2006: Wolff scored five goals and had two assists while starting 18 of the 19 games. He missed a portion of the season due to time spent with the U.S. National Team for the 2006 World Cup in Germany.

2005: 2005 saw Wolff recorded a career-high 10 assists while starting in all 22 games he played. He missed 10 games during the season due to playing the U.S. National Team during the CONCA-CAF Gold Cup.

2004: Wolff enjoyed career year, setting career highs for games started (25), minutes played and points (27). He also had 10 goals and seven assists. He was named to the Western Conference All-Star team.

2003: Prior to the season Wolff was traded to the Wizards from the Chicago Fire. With injuries throughout the season including a torn meniscus, an ankle injury and a fractured rib he was only able to play 13 games but managed to score two goals.

2002: Wolff started in all 14 games he appeared in, scoring five goals before he suffered a torn ACL against Kansas City ending his season.

2001: Due to a left foot stress fracture, Wolff was only able to play in three games but was able to score three goals.

2000: Wolff started in 20 of the 25 games he appeared in. He was the U.S. Open Cup's second leading scorer with six goals and two assists including the "golden goal" in the semifinal.

1999: Before tearing his left ACL and being out for six months, Wolff appeared in 28 straight games, scoring 10 goals.

1998: In Wolff's rookie season he started four of the 14 games he appeared in. He scored one

Open Cup goal and drew a penalty kick in the U.S. Open Cup Final against Columbus to help Chicago wins its second championship. He finished the season with eight goals.

INTERNATIONAL EXPERIENCE

Wolff has appeared 52 times for the U.S. National Team, scoring nine goals and recording five assists. He has been a member of the 2006 and 2002 U.S. World Cup teams. He made two appearances at the 2002 World Cup, in one of which he assisted on Brian McBride's game winning goal against Mexico that advanced the team into the quarterfinals. He scored the winning goal in the 2002 CONCACAF Gold Cup final win over Costa Rica. Wolff scored his first international goal in 2000 against Mexico. He also played every minute of the United States' six Olympic games and scored two goals in Sydney. Wolff was the recipient of the first ever Chevrolet/U.S. Soccer Young Male Athlete of the Year Award in 1998.

COLLEGE EXPERIENCE

Josh Wolff played for three years at the University of South Carolina where he scored 21 goals and had eight assists in 43 games. After his junior season, Wolff left USC and signed with MLS.

ACQUIRED

Signed with D.C. United on 12/15/10 following selection in Stage 2 of the 2010 MLS Re-Entry Draft.

THE TEAM

YEAR 1998 1999 2000 2001 2002 2003 2004 2005 2006 2008 2009 2010 Totals	TEAM Chicago Chicago Chicago Chicago Kansas City Kansas City Kansas City Kansas City Kansas City Kansas City Kansas City Kansas City Kansas City	GP 14 28 25 3 14 13 26 22 19 12 27 25 228	GS 4 17 20 3 14 9 25 22 18 11 27 16 186	MIN 651 1775 1917 244 1223 872 2252 1910 1587 949 2348 1549 17277	G 8 10 7 2 5 2 10 10 5 3 11 2 75	A 3 2 5 0 5 1 7 10 2 3 0 3 41	PTS 19 22 19 4 15 5 27 30 12 9 22 7 191	SH 23 55 49 12 30 14 59 51 41 17 62 21 434	SOG 14 34 26 4 12 9 33 29 19 6 30 12 228	BLK 0 0 0 0 0 0 0 0 0 0 0 0 0 0 0 0 0 0 0	FC 7 18 28 31 18 31 27 27 13 29 10 247	FS 9 20 23 9 24 12 41 40 31 11 25 23 268	CK 1 0 1 2 0 5 4 5 0 0 14 32	C 0 2 4 0 2 1 0 0 1 1 2 1 1 2 1 1	E 0 0 0 0 0 0 0 0 0 0 0 0 0 0 1 0 1
YEAR 1998 2000 2003 2004 2008 Totals	POSTSEASON Chicago Chicago Kansas City Kansas City Kansas City	GP 5 2 1 4 2 14	GS 3 0 4 0 7	MIN 262 51 46 360 43 762	G 0 0 1 0 1	A 0 0 1 0 1 1	PTS 0 0 3 0 3 3	SH 3 0 8 0 14	SOG 2 2 0 4 0 8	BLK 0 0 0 0 0 0 0	FC 9 2 1 7 1 20	FS 8 1 0 5 2 16	CK 0 0 5 0 5 5	C 1 0 0 0 1	E 0 0 0 0 0 0 0
OPPON Chicago Chivas Columb Colorad FC Dall D.C.Un Housto Sportin Los Ang Miam New Er New Yo Philade Rea ISa Seattle San Jos Tampa I Toronto	USA Jus lo as ited n g KC geles ogland ork lphia lt Lake se Bay	GP 17 7 15 25 23 17 7 9 20 6 20 22 2 4 4 19 6 5	GS 17 7 11 21 18 14 6 5 16 5 16 18 1 4 3 14 6 4	MIN 1448 511 1095 1867 1803 1357 525 503 1508 477 1532 1686 119 347 284 1322 509 384	G 516904247377041320	A 303563022044050211	PTS 13 2 15 23 26 11 4 10 16 6 18 18 0 13 2 8 5 1	SH 35 12 38 46 40 28 11 17 32 13 42 44 0 10 4 39 18 5	SOG 18 4 15 24 23 14 3 9 18 5 26 24 0 9 2 21 10 3	BLK 0 0 0 0 0 0 0 0 0 0 0 0 0 0 0 0 0 0 0	FC 21 7 18 23 22 6 7 21 3 23 28 2 5 5 22 6 6 6	FS 36 3 16 38 22 8 3 26 3 15 28 2 18 1 5	CK 0 11 2 0 0 1 1 0 2 9 0 0 2 9 0 0 4 0 0	C 1 0 1 1 4 0 0 0 1 1 4 1 0 0 0 0 0 0 0 0	E 0 1 0 0 0 0 0 0 0 0 0 0 0 0 0 0 0 0 0
Montri March April May June July August Septem Octobe	iber	GP 8 32 30 28 38 38 38 35 19	GS 4 29 25 26 31 26 29 16	MIN 491 2540 2292 2321 2889 2503 2749 1492	G 26 14 11 9 11 19 3	A 1 4 6 3 5 12 7 3	PTS 5 16 34 25 23 34 45 9	SH 13 51 65 57 71 64 84 29	SOG 5 28 36 32 34 34 45 14	BLK 0 0 0 0 0 0 0	FC 5 48 26 37 37 39 41 14	FS 4 43 25 32 41 40 62 21	CK 0 4 0 5 12 3 5 3	C 0 3 2 2 2 4 1 0	E 0 1 0 0 0 0

 Regular-Season Game Highs:

 Goals
 2, 10 times, last: Sept. 5, 2009, KC at NE

 Assists
 3, Aug. 13, 2005, KC at RSL

 Points
 6, May 14, 2005, KC at CLB

 Shots on Goal
 4, 6 times, last: Aug. 16, 2009, KC vs. CHI

 Shots
 7, July 13, 2002, CHI at MET

 Fouls Committed
 4, 10 times, last: Aug. 16, 2009, KC vs. CHI

 Fouls Suffered
 6, Aug. 10, 2005, KC at CHI



Position: D/M 5-10 Height: Weight: 160 DOB: 6-17-88

Hometown: Birthplace: College: Previous club:

DANIEL WOOLARD | #21

Rockville, MD San Jose, Costa Rica University of Maryland University of Maryland

MLS EXPERIENCE

2009: Woolard featured in eight regular season matches for Chicago, starting on four occasions in 409 minutes of play. In the postseason, the defender made two starts, totaling 185 minutes on the pitch.

2008: Appeared in eight MLS games (two starts) in the regular season, recording first senior team minutes on 4/12 at San Jose in a 1-0 win for the Fire. Woolard made his first MLS start on 7/12 in a 1-0 win over Toronto, and he scored his first and only career goal on 10/23 in a 5-2 victory over New York. Appeared in one playoff match for Chicago, coming off the bench for 13 minutes in a 3-0 win over New England in the second leg of the Eastern Conference semifinal. Woolard also started and played seven games in the MLS Reserve Division.

2007: Drafted in the fourth round (47th overall) in the 2007 MLS Supplemental Draft, Woolard did not plav in any first team matches in his rookie season. In the Reserve Division, the defender started and played in 10 of 11 matches, totaling 885 minutes.

OTHER PROFESSIONAL **EXPERIENCE**

2010: After spending a portion of the 2010 preseason with D.C. United, Woolard ultimately signed with the Carolina Railhawks of the USSF Second Division in September. Woolard started all six matches that he played for Carolina, helping the club to first place in the NASL Division and a postseason berth.

COLLEGE EXPERIENCE

Woolard was a top defender for Midwestern State University, ranking second in career starts at MSU with 80. In 2006 during his senior season, Woolard started all 22 games, earning him First Team NSCAA honors. He was also an addidas Division II All-American and the Southwest Soccer Conference Defensive Player of the Year.

ACQUIRED

Signed on 1/7/10.

YEAR 2008 2009 Totals	TEAM Chicago Chicago	GP 8 8 16	GS 2 4 6	MIN 251 409 660	G 1 0 1	A 0 0 0	PTS 2 0 2	SH 2 1 3	SOG 2 0 2	BLK 0 0 0	FC 2 2 4	FS 3 5 8	СК 0 0 0	C 0 0 0	E 0 0 0
YEAR 2008 2009 Totals	POSTSEASON Chicago Chicago	GP 1 2 3	GS 0 2 2 2	MIN 13 185 198	G 0 0 0	A 0 0 0	PTS 0 0 0	SH 0 0 0	SOG 0 0 0	BLK 0 0 0	FC 0 1 1	FS 0 1 1	СК 0 0 0	C 0 0 0	E 0 0 0
OPPON Chivas Columb Colorad FC Dalla D.C. Un Houstol Sporting New Er New Yo Real Sa San Jos Toronto	USA nus o as gited g KC gland ork It Lake se	GP 1 1 1 1 2 1 1 1 2 1 1 1 2 1 1 1 2 1	GS 0 1 0 1 0 0 0 0 1 1 1	MIN 7 90 65 11 109 55 1 13 28 90 101 90	G 0 0 0 0 0 0 0 0 0 0 0 0 0 0	A 0 0 0 0 0 0 0 0 0 0 0	PTS 0 0 0 0 0 0 0 0 0 0 0 0 0 0	SH 0 0 0 0 0 0 0 1 0 1 1	SOG 0 0 0 0 0 0 0 1 0 0 1	BLK 0 0 0 0 0 0 0 0 0 0 0 0 0 0	FC 0 1 0 0 0 1 0 0 0 1 0 0 1 0	FS 0 1 1 0 1 3 0 0 0 2 0 0	CK 0 0 0 0 0 0 0 0 0 0 0	C 0 0 0 0 0 0 0 0 0 0 0 0 0 0 0 0 0 0 0	E 0 0 0 0 0 0 0 0 0 0 0 0 0
MONTI March April May July August Octobe		GP 2 1 3 6 1 3	GS 1 0 5 0 0	MIN 101 11 43 426 55 24	G 0 0 0 1	A 0 0 0 0 0 0	PTS 0 0 0 0 2	SH 0 0 2 0 1	SOG 0 0 1 0 1	BLK 0 0 0 0 0 0	FC 0 0 3 1 0	FS 0 1 4 3 0	CK 0 0 0 0 0 0	C 0 0 0 0 0	E 0 0 0 0 0

Regular-Season Game Highs:

negular-Season Game nigr	15.
Goals	1, Oct. 23, 2008, CHI vs. NY
Points	2, Oct. 23, 2008, CHI vs. NY
Shots on Goal	1, 2 times, last: Oct. 23, 2008
Shots	1, 3 times, last: July 18, 2009
Fouls Committed	1, 4 times, last: Aug. 9, 2009,
Fouls Suffered	3, Aug. 9, 2009, CHI at HOU

2, 00, 23, 2000, CHI VS, NY 1, 2 times, last: Oct. 23, 2008, CHI vs. NY 1, 3 times, last: July 18, 2009, CHI vs. SJ 1, 4 times, last: Aug. 9, 2009, CHI at HOU 3, Aug. 9, 2009, CHI at HOU



JED ZAYNER | #12

Position: Defender Height: 5-10 Weight: 155 DOB: 5-22-84 Hometown: Birthplace: College: Previous club Bedford, TX Bedford, TX Midwestern State University Columbus Crew

MLS EXPERIENCE

2010: Zayner made eight appearances (three starts) with Columbus before joining United in exchange for a 2012 second round MLS SuperDraft selection on 8/6. United also received a conditional 2011 fourth round SuperDraft selection in the deal. While only used sparingly by the Crew, Zayner became a mainstay of the backline for D.C. United. His versatility proved valuable, as the former Indiana player featured in both central defense and on the flanks. All told, Zayer started all nine games that he played for United, registering 798 minutes on the pitch.

2009: The defender played in 20 games (16 starts) during the season, dishing out his first career assist on 5/30 against Seattle. Zayner also played a U.S. Open Cup game and two CONCACAF Champions League games (all starts).

2008: Zayner appeared in six games (two starts) for Columbus as the Crew went on to win the MLS Cup. He also played and started in Columbus' two U.S. Open Cup matches and 10 reserve games.

2007: Coming back from injury, the defender appeared in two games for the Crew, coming on as a substitute in both. He also appeared in 10 Reserve Division games for Columbus, starting seven of them.

2006: Drafted in the second round (13th overall) by Columbus in the 2006 MLS SuperDraft, Zayner suffered a torn ACL and cartilage tear in his left knee in April and was placed on season-ending injured reserve list.

COLLEGE EXPERIENCE

2005: Starting all 17 games he played in, Zayner scored his first career goal on October 23. He was a semifinalist for the MAC Hermann Trophy and was named to the Top Drawer Soccer's Team of the Season first team, NSCAA All-Great Lakes Region first team, and NSCAA/adidas All-America third-team. He finished his college career with 65 games (all starts), and one goal and four assists.

2004: During his sophomore season, Zayner started 23 games and helped anchor a Hoosiers defense that led the conference in nearly every defensive category. He dished out an assist on Indiana's lone goal in the national title game against UC-Santa Barbara and was named to the College Cup All-Tournament team.

2003: In his first season at Indiana University, Zayner started all 25 games and helped record 11 shutouts. He earned Co-Big Ten Freshman of the Year honors and was named to the Big Ten All-Freshman team, and Soccer America's and College Soccer News' Freshman All-America teams. He finished the season with one assist and was selected to the College Cup All-Tournament team.

ACQUIRED

Acquired from Columbus Crew along with a 2011 fourth round MLS SuperDraft selection in exchange for a 2012 second round SuperDraft selection on 8/6/10.

2011 D.C. UNITED MEDIA GUIDE

YEAR TEAM 2007 Columbus 2008 Columbus 2010 Columbus D.C. United 2010 totals Totals	GP 2 6 20 8 9 17 45	GS 0 2 16 3 9 12 30	MIN 20 200 1467 389 798 1187 2874	G 0000000 O	A 0 1 0 0 0 1	SHT 0 2 4 0 2 2 8	SOG 0 1 3 0 0 0 4	FC 0 29 6 15 21 52	FS 0 1 20 2 8 10 31	OFF 0 0 0 2 2 2 2	CK 0 0 0 0 0 0 0 0	C 0 0 3 2 2 4 7	E 0 0 0 0 0 0 0
OPPONENT Chicago Chivas USA Columbus Colorado FC Dallas D.C. United Houston Kansas City Los Angeles New England New York Philadelphia Real Salt Lake Seattle San Jose Toronto FC	GP 3315313332213354	GS 1 2 1 3 1 1 2 2 3 2 0 1 1 2 5 3	MIN 148 169 90 305 100 90 190 270 178 34 90 125 157 450 279	G 000000000000000000000000000000000000	A 0 0 0 0 0 0 0 0 0 0 0 0 0 0 0 0 0 0 0	SHT 1 0 1 1 0 1 1 0 0 0 0 0 0 1 3 0	SOG 0 0 0 1 1 1 0 0 0 0 0 0 0 1 1 1 0	FC 4324115334040459	FS 25 1 20 2 1 1 4 0 1 3 2 4 2	OFF 0 0 0 0 0 1 0 1 0 0 0 0 0 0 0 0 0 0 0	CK 0 0 0 0 0 0 0 0 0 0 0 0 0 0 0 0 0 0 0	C 10000010120100100100100010000000000000	E 0 0 0 0 0 0 0 0 0 0 0 0 0 0 0 0 0 0 0
MONTH March April May June July August September October	GP 1 5 8 7 4 8 5 7	GS 1 2 5 4 0 6 5 7	MIN 90 257 495 417 25 538 450 602	G 000000000000000000000000000000000000	A 0 1 0 0 0 0	SHT 0 1 0 1 0 2 0 4	SOG 0 0 0 0 2 0 2	FC 6 2 9 6 1 12 8 8	FS 16440538	OFF 0 0 0 0 1 1 1 0	CK 0 0 0 0 0 0 0	C 0 1 1 1 0 1 1 2	E 0 0 0 0 0 0 0

Regular-Season Game Highs:

Assists	1, May 30, 2009, CLB at SEA
Shots on Goal	1, 4 times, last: Oct. 17, 2009, CLB at DC
Shots	1, 8 times, last: Oct. 16, 2010, DC at CHI
Fouls Committed	6, Mar. 28, 2009, CLB vs. TOR
Fouls Suffered	3, 3 times, last: Oct. 25, 2009, CLB vs. NE

2010 SEASON

2010 MLS SEASON REVIEW

FINAL REGULAR SEASON STANDINGS

OVERALL								HOME						ROAD					
	GP	w	L	Т	PTS	GF	GA	GD		w	L	Т	GF	GA	w	L	Т	GF	GA
New York	30	15	9	6	51	38	29	9		10	3	2	18	9	5	6	4	20	20
Columbus	30	14	8	8	50	40	34	6		10	3	2	22	12	4	5	6	18	22
Kansas City	30	11	13	6	39	36	35	1		7	5	3	25	19	4	8	3	11	16
Chicago	30	9	12	9	36	37	38	-1		4	4	7	14	13	5	8	2	23	25
Toronto FC	30	9	13	8	35	33	41	-8		6	3	6	19	15	3	10	2	14	26
New England	30	9	16	5	32	32	50	-18		7	5	3	21	18	2	11	2	11	32
Philadelphia	30	8	15	7	31	35	49	-14		6	3	6	22	16	2	12	1	13	33
D.C. United	30	6	20	4	22	21	47	-26		3	11	1	12	25	3	9	3	9	22

	OVERALL								HOME						ROAD					
	GP	w	L	Т	PTS	GF	GA	GD	w	L	т	GF	GA	w	L	т	GF	GA		
Los Angeles	30	18	7	5	59	44	26	18	9	4	2	27	19	9	3	3	17	7		
Real Salt Lake	30	15	4	11	56	45	20	25	11	0	4	31	7	4	4	7	14	13		
FC Dallas	30	12	4	14	50	42	28	14	8	1	6	25	13	4	3	8	17	15		
Seattle	30	14	10	6	48	39	35	4	8	4	3	21	16	6	6	3	18	19		
Colorado	30	12	8	10	46	44	32	12	8	2	5	26	11	4	6	5	18	21		
San Jose	30	13	10	7	46	34	33	1	7	5	3	17	14	6	5	4	17	19		
Houston	30	9	15	6	33	40	49	-9	6	6	3	25	21	3	9	3	15	28		
Chivas USA	30	8	18	4	28	31	45	-14	6	7	2	19	19	2	11	2	12	26		

ASSISTS

Landon Donovan

Sebastien Le Toux

Freddie Ljungberg

Bobby Convey

Fredy Montero

Guillermo Barros

Patrick Nyarko

Schelotto Javier Morales

David Ferreira

TEAM GP

24 16

30 13

27 12

28 11

28 10

30 10

29 10 27

29 9

26 9

10

LA

DAL

HOU

PHI

SJ

CHI

CHI

SEA

CLB

RSL

G

PLAYER

Brad Davis

GOALS

UUALU			
PLAYER	TEAM	GP	G
Chris Wondolowski	SJ	28	18
Edson Buddle	LA	25	17
Dwayne De Rosario	TOR	27	15
Omar Cummings	COL	29	14
Sebastien Le Toux	PHI	28	14
Juan Pablo Angel	NY	30	13
Conor Casey	COL	27	13
Alvaro Saborio	RSL	27	12
Jeff Cunningham	DAL	27	11
Kei Kamara	KC	29	10
Fredy Montero	SEA	29	10
Steve Zakuani	SEA	29	10

Steve Zakuani SEA 29

GOALKEEPING LEADERS

PLAYER Kevin Hartman Nick Rimando Donovan Ricketts Bouna Coundoul Jon Busch William Hesmer Matt Pickens Kasey Keller Joe Cannon Jimmy Nielsen Andrew Dykstra Sean Johnson Stefan Frei Zach Thornton Troy Perkins	TEAM DAL RSL LA NY SJ CLB COL SEA SJ KC CHI CHI CHV DC	GP 20 27 29 27 18 30 29 30 12 29 17 13 28 23 22	MIN 1755 2430 2610 2695 2610 2695 2610 2655 1080 2610 1530 1170 2520 2015 1980	SHTS 68 96 105 133 100 117 120 116 52 114 76 69 145 96 109	56 78 79 105 81 84 88 82 38 80 55 52 108 63 72	GA 12 18 26 28 19 33 32 34 14 34 21 17 37 33 37	GAA 0.62 0.67 0.90 1.04 1.06 1.10 1.15 1.17 1.17 1.27 1.31 1.32 1.47 1.68	W-L-T 10-1-8 15-4-8 18-7-4 14-8-5 7-6-5 14-8-8 11-8-10 14-10-5 6-4-2 10-13-6 5-6-6 4-6-3 8-13-7 6-12-3 3-15-4	SHO 9 14 11 11 7 11 6 10 5 3 8 6 5
Sean Johnson Stefan Frei Zach Thornton	TOR CHV	28 23 22 23 14 23	2520 2015 1980 2070 1260 2047	145 96 109 89 76 109	108 63	37 33	1.32 1.47	8-13-7 6-12-3	3 8

64

TEAM ATTENDANCE REPORT

	HOME GAMES			ROAD GAMES					
	DATES	TOTAL	AVERAGE	DATES	TOTAL	AVERAGE			
Chicago Fire	15	237,216	15,814	15	253,063	16,871			
Chivas USA	15	218,634	14,576	15	234,243	15,616			
Colorado Rapids	15	199,929	13,329	15	253,054	16,870			
Columbus Crew	15	219,628	14,642	15	231,561	15,437			
FC Dallas	15	162,229	10,815	15	250,256	16,684			
D.C. United	15	217,978	14,532	15	275,550	18,370			
Houston Dynamo	15	259,645	17,310	15	221,484	14,766			
Kansas City Wizards	15	154,306	10,287	15	255,919	17,061			
Los Angeles Galaxy	15	321,552	21,437	15	277,839	18,523			
New England Revolution	15	194,802	12,987	15	246,924	16,462			
New York Red Bulls	15	276,616	18,441	15	273,429	18,229			
Philadelphia Union	15	288,810	19,254	15	228,138	15,209			
Real Salt Lake	15	256,427	17,095	15	262,41	17,494			
San Jose Earthquakes	15	144,886	9,659	15	256,575	17,105			
Seattle Sounders FC	15	542,600	36,173	15	249,860	16,657			
Toronto FC	15	306,795	20,453	15	231,748	15,450			
MLS Totals	240	4,002,053	16,675	240	4,002,053	16,675			

2010 MLS CUP PLAYOFFS

CONFERENCE SEMIFINALS – 1ST LEG October 28

Columbus Crew 0 @ Colorado Rapids 0

October 30 Real Salt Lake 1 @ FC Dallas 2 New York Red Bulls 1 @ San Jose Earthquakes 0

October 31 Los Angeles Galaxy 1 @ Seattle Sounders FC 0

CONFERENCE SEMIFINALS – 2ND LEG November 4

San Jose Earthquakes 3 @ New York Red Bulls 1

November 6 Colorado Rapids 2 Columbus Crew 1 (OT) FC Dallas 1 @ Real Salt Lake 1

November 7 Seattle Sounders FC 1 @ Los Angeles Galaxy 2

EASTERN CONFERENCE CHAMPIONSHIP

November 13 San Jose Earthquakes 0 @ Colorado Rapids 1

WESTERN CONFERENCE CHAMPIONSHIP

November 14 FC Dallas 3 @ Los Angeles Galaxy 0

MLS CUP I BMO FIELD, TORONTO, CANADA November 21

Colorado Rapids 2 @ FC Dallas 1 (OT)

MLS BEST XI

- GK Donovan Ricketts (LA Galaxy)
- D Jamison Olave (Real Salt Lake)
 D Nat Borchers (Real Salt Lake)
- D Nat Borchers (Real Salt Lake) D Omar Gonzalez (LA Galaxy)
- D Omar Gonzalez (LA Galaxy)
 M Sebastien Le Toux (Philadelphia Union)
- M Dwayne De Rosario (Toronto FC)
- M Landon Donovan (LA Galaxy)
- M Javier Morales (Real Salt Lake)
- M David Ferreira (FC Dallas)
- F Chris Wondolowski (San Jose Earthquakes)
- F Edson Buddle (LA Galaxy)

MLS AWARD WINNERS

VOLKSWAGEN MVP David Ferreira, FC Dallas

VISA DEFENDER OF THE YEAR Jamison Olave, Real Salt Lake

GOALKEEPER OF THE YEAR Donovan Ricketts, LA Galaxy

ROOKIE OF THE YEAR Andy Najar, D.C. United

NEWCOMER OF THE YEAR Alvaro Saborio, Real Salt Lake

COACH OF THE YEAR Schellas Hyndman, FC Dallas

XBOX 360 FAIR PLAY AWARD Sebastien Le Toux, Philadelphia Union

MLS W.O.R.K.S. HUMANITARIAN OF THE YEAR Seth Stammler, New York Red Bulls

COMEBACK PLAYER OF THE YEAR Bobby Convey, San Jose Earthquakes

65

2010 MLS LINEUPS

3/27 @ Kanasa City Wizards L0-4 I DCU 0-1-0 Perkins Jakovic Jakovic Waliace Walace Morsink Ouaranta Simms (James 35) Castill (Khumalo 75) Pontius Moreno

5/5 v. Kansas City Wizards W 2-1 I DCU 1-5-0 Hamid Graye Talley Pena (McTavish 88) Wallace (A 12] Khumalo (Quaranta 79) Morsink Simms Castillo Cristman (A 34) (Moreno 71) Allsopp (G 12, 34)

6/5 v. Real Salt Lake D 0-0 1 DCU 2-8-1 Perkins Jakovic Pena (James 62) Wallace (McTavish 24) Najar King Simms Pontius Quaranta Allsopp (Cristman 81)

7/15 v. Seattle Sounders Lo-1 I DCU 3-10-3 Perkins McTavish (Cristman 81) Jakovic James Grave Najar King (Boskovic 72) Simms Pontius Moreno (Hernandez 56) Quaranta

8/22 v. Philadelphia Union W 2-0 I DCU 4-14-3 Hamid Jakovic Jakovic James Burch Najar (A 63] Boskovic (King 65) Sirmis (Morsink 78) Quaranta Allsopp (G 22, 63) (Moreno 83) Hernandez

9/25 v. Houston Dynamo L 3-1 I DCU 5-18-3 Perkins McTavish (Carrerio 83) James Jakovic Zayner Najar [G 29] Boskovic Morsink Quaranta [A 29] Allsopp (Varela 74) Hemandez 4/3 v. New England Revolution L 0-2 I DCU 0-2-0 Perkins Talley (James 76) Jakovic Peña Wallace Barklage (Najar 70) Morsink Quaranta Castillo (Khumalo 62) Moreno Pontius

5/8 @ FC Dallas L 0-1 I DCU 1-6-0 Hamid Graye (James 24) Talley McTavish (Moreno 77) Wallace Castillo Simms Morsink Khumalo Allsopp (Emilio 64)

6/10 @ Seattle Sounders W 3-2 | DCU 3-8-1 Perkins Malavish Majar Graye (Rice 49) Najar Simms Pontius [G 39, 44, A 79] (Moreno 81) Emilio (Cristman 62 [G 79]) Quaranta (A 79]

7/18 v. LA Galaxy L 1-2 I DCU 3-11-3 Perkins McTavish Jakovic (Talley 69) James Graye Najar (G 54) King (Boskovic 73) Simms Pontius (Moreno 46) Quaranta Hernandez (A 54)

8/29 @ Chivas USA L 0-1 | DCU 4-15-3 Perkins Zayner (Pontius 78) Rice (James 46) Jakovic Graye Quaranta King Morsink Boskovic Cristman (Najar 57) Moreno

10/2 @ Colorado Rapids W1-0 | DCU 6-18-3 Perkins Graye McTavish McTavish Zayner Najar (A 47+) Morsink Boskovic Quaranta Allsopp [G 47+] (Varela 60) Hernandez (Carreiro 89) 4/10 @ Philadelphia Union L2-31 DCU 0-3-0 Perking Jakovic Wallace Morsink Barklage Pontius Castillo (Moreno 49 [G 70]) Allsopp (Cristman 83) Quaranta [G 63]

5/15 v. Colorado Rapids L 0-1 I DCU 1-7-0 Hamid Graye Talley Pena (Moreno 72) Wallace Khumalo (Barklage 46) Morsink (Najar 80) Simms Castillo Cristman Allsopp

6/26 @ Columbus Crew L 0-2 | DCU 3-9-1 Perkins McTavish (Allsopp 81) Jakovic James (Pena 53) Graye Pontius King Simms Najar Quaranta Cristman (Moreno 72)

7/31 @ Real Salt Lake L0-3 I DCU 3-12-3 Perkins McTavish (Moreno 78) James Talley Burch Najar Boskovic Soskovic Simms (King 44) Quaranta Allsopp (Pontius 57) Hernandez

9/4 v. Columbus Crew L 0-1 1 DCU 4-16-3 Hamid Zayner James Graye Najar Simms Morsink (McTavish 87) King Quaranta Allsopp (Moreno 60) Hernandez

10/9 v. San Jose L 0-2 I DCU 6-19-3 Perkins McTavish (Rodrigues 78) Simms Zayner Grave (Allsopp 59) Varela Morsink King (Carreiro 55) Quaranta Hernandez Moreno 4/17 v. Chicago Fire L 0-2 I DCU 0-4-0 Perkins Talley James Wallace Worsink McTavish (Khumalo 80) Najar Allsopp (Cristman 66) Quaranta Moreno Pontius (Castillo 38)

5/22 @ Houston Dynamo L 0-2 1 DCU 1-8-0 Perkins Graye Pena Talley Wallace Cristman (Pontius 46) Morsink (Emilio 46) Simms Castillo Moreno (Najar 60) Allsopp

7/3 @ San Jose D 1-1 1 DCU 3-9-2 Perkins Jakovich Jakovich Pena Graye Najar (6 54) (Khumalo 89) King (A 54) Simms Pontius Cristman (Moreno 46) Quaranta (Allsopp 89)

8/7 @ New England L 0-1 1 DCU 3-13-3 Hamid McTavish James Talley Burch Najar King Boskovic (Cristman 69) Quaranta Pontius Hernandez

9/11 @ Toronto FC W 1-0 I DCU 5-16-3 Perkins Graye Jakovic James [G 81] Zayner Quaranta Morsink Najar (Talley 89) King Allsopp Hernandez (Boskovic 72)

10/16 @ Chicago Fire D 0-0 I DCU 6-19-4 Perkins McTavish James (Simms 84) Jakovic Zayner Najar Morsink King (Boskovic 78) Quaranta Allsopp Hernandez (Varela 68) 5/1 v. New York Red Bulls L0-2 I DCU 0-5-0 Perkins Graye Talley Emilio 66) Wallace Najar (Moreno 56) Quaranta Morsink Simms (Kig 7–5) Castilio Cristman

5/29 v. Chivas USA W 3-2 I DCU 2-8-0 Hamid Graye Talley [6 92+] Pena Wallace [A 26] Graye King Simms Najar [6 26](Castillo 83) Quaranta (Morsink 89) Allsopp (Cristman 70 [G 76]) Pontius

7/10 @ New York Red Bulls D 0-0 1 DCU 3-9-3 Perkins Jakovic James Graye Najar (Khumalo 88) King Simms Pontius Allsopp (Moreno 46) Quaranta (Cristman 72)

8/14 v, FC Dallas L 1-3 I DCU 3-14-3 Hamid McTavish (Pontius 56) James Talley (Jakovic 53) Burch Najar Boskovic (Cristman 77) King Quaranta Allsopp Hernandez

9/18 @ LA Galaxy L 1-2 | DCU 5-17-3 Perkins Graye Jakovic Zayner Najar [G 60] Morsink (Varela 89) King (Boskovic 46) Quaranta Allsopp (Simms 78) Hernandez

10/23 v. Toronto FC L 2-3 I DCU 6-20-4 Perkins McTavish James Jakovic Graye Najar Boskovic Morsink (King 74) Quaranta (6 2) Hernandez (Varela 76) Moreno (G 39) (Allsopp 82)

2010 SEASON

2010 U.S. OPEN CUP

4/29 v, FC Dallas W 4-2 I DCU 1-0-0 Perkins Graye McTavish Talley Wallace Najar (G 51, A 4] Morsink (Simms 56 (A 59)) Barklage (Quaranta 63) Castillo (G 39) (Moreon 75) Christman (G 4, 59, A 51) (Shipalane 86) 6/2 v. Real Salt Lake W 2-1 1 DCU 2-0-0 Perkins James McTavish Rice Graye Castillo (Pontius 64) Khumalo (Najar 106 [G 107]) King Morsink Emillo [G 81] (Cristman 92) Moreno (Quaranta 64) 6/30 v, Richmond Kickers (Round of 16) W 2-0 DCU 3-0-0 Hamid Jakovic McTavish Najar Rice Khumalo (A 47) King (Sims 82) Morsink Emilio (Quaranta 40 [G 56]) Moreno [G 47, A 56] (Pontius 67) 7/21 v, Harrisburg City Islanders (Quarterfina)) W 2-0 | DCU 4-0-0 Hamid (JA 47) McTavish Talley Boskovic (G 1) (Simms 67) Khumalo (G 47) Mosink Quaranta (A 1) (Graye 89) Allsopp Hernandez (Moreno 67) 9/1 v. Columbus Crew (Semifinal) L 1-2 I DCU 4-1-0 Hamid McTavish (Moreno 99) Jakovic James (Talley 90) Burch Najar King Simms Ouaranta Allsopp (Graye 72) Hernandez [G 13]

2010 FRIENDLIES

5/26 v. AC Milan W 3-2 Hamid (Perkins 46) Pena (James 26) Waliace (McTavish 46) Graye King IA 20(Barklage 64) Simms (Morsink 46) Najar (Khumalo 64) Duaranta (A 30) (Alisopp 46 (G 61)) Pontius (G 30, A 20) (Castillo 46)
 6/19 v. El Salvador
 7/24 v. F.

 W 1-0
 W 4-0

 Perkins (Hamid 46)
 Perkins

 McTavish (Rice 61)
 James

 Jakovic (Pena 46)
 Talley (M

 James
 Rice

 Burch (Mediate 61)
 Graye (M)

 Najar
 Khanik (A 51)

 Vinnes (Chereiro 46, White 83)
 Simario

 Pontius (Khumalo 69)
 Boskovi

 Pimilo (Chersina 46 (S 51))
 Allsopp

 Moreno (Allsopp 46)
 Hernandri

7/24 v. Portsmouth FC W4-0 Perkins (Hamid 46) James Talley (Morsink 61) Rice Graye (White 77) Khumalo (Carreiro 46 [A 65]) Ouaranta (A 31] 3)Simms Boskovic (A 56] (King 61) Allsopp [G 21, 31, 66] (Najar 87) Hernandez (G 56, A 21] (Rivas 67)

2010 SCHEDULE AND RESULTS

DATE 3/27/2010 4/3/2010 4/3/2010 4/10/2010 4/10/2010 5/5/2010 5/5/2010 5/5/2010 5/5/2010 5/2/2010 6/2/2010 8/14/2010 8/2/2010 8/14/2010 8/2/2010 9/11/2010 9/1	OPPONENT et Kansas City New England at Philadolphia CF Char FC Char Kansas City at FC Dallas Colorado AC Milan & Chusa USA Real Sait Lake % Real Sait Lake % Re	LLLWLWLLWWYTWXLTWTLLWWLLLWLLW	SCORE 0-4 0-2 2-3 2-4 0-2 0-2 0-2 0-2 0-2 0-1 0-1 0-2 0-2 0-2 0-2 1-0 0-0 1-2 0-2 0-2 1-0 0-0 1-2 0-2 0-2 0-2 0-2 0-2 0-2 0-2 0-2 0-2 0	10.385 20.664 34.870 18.407 2.804 12.089 10.0328 10.323 3.570 24.471 30.367 13.043 3.074 15.328 36.146 10.240 15.335 10.240 2.989 13.716 2.899 13.716 2.1688 13.71688 13.71688 13.71688 13.71688 13.71688 13.717 3.411 12.218 12.2	W-L-T 0.1-0 0.3-0 0.3-0 0.4-0 - 0.5-0 1.5-0 1.5-0 1.5-0 1.8-0 - 2.8-0 - 3.9-1 3.9-3 3.10.3 3.11.3 - 3.12.3 3.12.3 3.12.3 5.16.3 5.17.3 5.17.3 5.18.3 6.18.3 6.19.3	T4 T6 T7 8 8 T7 7 7 T6 8 8 8 8 8 8 8 8 8 8 8	C PTS 0 0 0 0 0 - 0 3 3 - 6 - 7 10 - 12 12 12 15 - 15 18 18 18 18 18 18 18 18 18 18	KC: Kamara (8) Arnaud (35) Smith (54) Jewsbury (70) NE: Manasily (80,82) DC: Quaranta (83) Moreno (70); PHI: Le Toux (4,40,80) CHI: Papa (74) McBride (89) DC: Malance (15) Angel (61) (89) Najar (51); DAL: Guarda (52) McCarty (57) DY: Intahimi (51) Angel (61) (89) Najar (51); DAL: Guarda (52) McCarty (57) DC: Alloope (12) Angel (54) (84) CC: Ballouchy (67) HOU: Cruz (9) Oduru (55) DC: Entillo (20) Pontius (30) Allsopp (51); ACM: Oddo (70, 74) DC: Entillo (20) Pontius (30) Allsopp (51); ACM: Oddo (70, 74) DC: Entillo (20) Pontius (30) Allsopp (51); ACM: Oddo (70, 74) DC: Pontius (30,44) Cristman (79); SEA: own goal (90) Montero (90) DC: Cristman (51) DC: Najar (54); SL: Opara (16) DC: Najar (54); SL: Opara (16) DC: Majar (54); SL: Opara (16) DC: Balcovic (15) DC: Majar (54); LA: Buddie (38) Donovan (58) DC: Balsovic (16) MC: Saborio (17) Furumar(26) DC: Allsopp (21) 31, 65) Hernandez (56) RE: Saborio (13) Findley (75) CC: Allsopp (22) 31, 65) Hernandez (56) RE: Saborio (13) Findley (76) CC: Allsopp (22) 31, 65) Hernandez (56) CC: Allsopp (22) 31, 65) Hernandez (56) CC: Allsopp (22) 31, 65) Hernandez (56) CC: Allsopp (23) 63) CH: Barras Schelotto (23) DC: Allsopp (24) 50. CH: Barras Schelotto (23) DC: Harrandez (13) CLE: own goal (89) Barros Schelotto (98) CL: Barras Schelotto (23) DC: Allsopp (46)
9/25/2010	Houston	L	1-3	13,828	5-18-3	8	18	DC: Najar (29); HOU: own goal (65) Cameron (70) Oduro (90)
10/23/2010	Toronto FC	Ĺ	2-3	18,071	6-20-4	8	22	DC: Quaranta (2) Moreno (39); TOR: dos Santos (23) De Rosario (48,65)

COMPETITION KEY & Friendly % U.S. Open Cup

2010 MLS STATISTICS (6-20-4, 22 PTS)

UNF	POS M-F	PLAYER	GP 26	GS 22	MIN 1983	G 5	A 1	SHT 36	SOG 13	FC 25	FS 25	OFF	СК 2	C	E 0
9	F	Andy Najar Danny Allsopp	20	18	1983	5	0	36	13	25 10	25 19	6 4	2	2	0
25	г M-F	Santino Quaranta	23	26	2331	2	2	37 58	24	9	30	4 18	80	2	0
25	F	Adam Cristman	17	8	708	2	1	15	4	3 17	13	8	0	2	0
13	г M-F	Chris Pontius	17	13	1189	2	1	25	6	12	20	5	0	2	0
99	F	Jaime Moreno	21	8	905	2	0	25 14	8	7	20	3	7	1	1
2	Г D	Julius James	21	8 16	905 1682	2	0	12	3	38	23 16	3	ó	7	0
2	D	*Carey Talley	15	13	1082	1	0	6	3	38 14	7	0	0	3	0
8 22	D-M				924	0	2	4	2		/	0	0	2	-
22	D-IVI F	Rodney Wallace Pablo Hernandez	11	11 13		0	2	4 29	16	11 29	36	12	17	2	0
21	F M	Stephen King (TOT)	14 20	13	1149 1415	0	1	29 17	7	29	36 14	0	0	2	0
20	M		20	16	1415	0	1	17	7	7	14	0	0	1	0
20	M	Stephen King (DC)	20		205	-	0	4	1	3	2	0	0	1	0
24	M	Brandon Barklage Branko Boskovic	3 13	2 8	205	0	0	4 20	7	3	2	2	0 19	1	0
4	D	Marc Burch	13	8	360	0	0	20	1	7	8	0	0	1	0
4 30	M	Junior Carreiro	3	4	360 43	0	0	2	0	0	2	0	0	0	0
30 12	M	Christian Castillo	-	8	43 691	0	0	14	4	9	12	4	18	2	0
12	F	Luciano Emilio	10 4		157	~	0	14	4	9	0	4	0	2	0
16	F D	Jordan Grave	4 20	1 20	1662	0	0	5	3	10	0 14	1	0	1	0
28	GK	Bill Hamid	20	20	720	0	0	0	0	0	14	0	0	0	0
						-			-				-	-	0
5	DF	Dejan Jakovic	19	18	1624	0	0	3	1	14 7	10	0	0	1	1
17 18		Thabiso Khumalo Devon McTavish	8 19	3 16	270 1405	0	0	3 4	2 1	17	4 11	3 0	0	0 1	0
	D M	Kurt Morsink	20	18		0	0	4 11			24	0	0		0
6					1558	0			4	20		0	0	5	
3	D	Juan Manuel Pena	10	9	700	0	0	0	0	12	4	0	0	2	0
23	GK	Troy Perkins	22	22	1980	0	0	0	0	0	2	0	0	0	0
15	D	Barry Rice	2	1	86	0	0	2	0		1	0	0	0	0
31	D	J.P. Rodrigues	1	0	12	0	0		~	2		0	0	0	0
19	M	Clyde Simms	20	18	1508	0	0	12	6	13	5	0	0	0	0
11	M	Carlos Varela	6	1	173	0	0	1	0	5	2	2	1	0	0
12	D	Jed Zayner (TOT)	17	12	1187	0	0	2	0	21	10	2	0	4	0
12	D	Jed Zayner (DC)	9	9	798	0	0	2	0	15	8	2	0	2	0
48	GK	Andrew Quinn	0	0	0	0	0	0	0	0	0	0	0	0	0
		Own-goals received				1	-								-
	TEAM TO		30	30	2700	21	9	337	134	322	353	71	144	49	2
	OPPONE	INT TOTALS	30	30	2700	47	48	355	140	353	322	80	128	35	2

GAME-WINNING GOALS: Danny Allsopp 3, Carey Talley 1, Julius James 1, Adam Cristman 1 GAME-WINNING ASSISTS: Santino Quaranta 1, Chris Pontius 1, Adam Cristman 1 PENALTY KICK GOALS/ATTEMPTS: Carey Talley 1-1, Jaime Moreno 1-1

D.C. UNITED INDIVIDUAL GOALKEEPING

UNF	POS	GOALKEEPER	GP	GS	MIN	SHTS	sv	GA	GAA	PG	PA	w	L	т	SO
28	GK	Bill Hamid	8	8	720	31	20	10	1.25	0	0	3	5	0	1
23	GK	Troy Perkins	22	22	1980	109	72	37	1.68	2	3	3	15	4	5
	TEAM TO		30	30	2700	140	92	47	1.57	2	3	6	20	4	6
	OPPONEN	IT TOTALS	30	30	2700	134	111	21	0.70	2	2	20	6	4	17

* = PLAYED WITH OTHER TEAMS IN 2010. ONLY D.C. UNITED STATISTICS LISTED HERE.

2010 GAME SUMMARIES

MARCH 27 @ KANSAS CITY WIZARDS | L 0-4

MLS GAME 1 | DCU 0-1-0

KANSAS CITY, KS COMMUNITY AMERICA BALLPARK

DCU: Perkins, Talley, Jakovic, Wallace, Najar (Allsopp 46), Morsink, Quaranta, Simms (James 35), Castillo (Khumalo 75), Pontius, Moreno KC: Nielsen, Harrington, Conrad, Besler, Arnaud, Jewsbury, Auvray, Smith (Aiyegbusi 80), Espinoza (Leathers 68), Wolff (Bunbury 67), Kamara

On the return of their former head coach, Curt Onalfo, the Kansas City Wizards put together a dominating display for a 4-0 victory over visiting D.C. United. The Wizards controlled the first half, but United nearly opened the scoring two minutes in when Wizards defender Matt Besler lost the ball to Santino Quaranta Gund Jaime Moreno in open space at the top of the 18-yard box, but Jimmy Nielsen made an acrobatic save to ban to damine dualinate dualinate touling damine working in working the top of the top o minute. Off-season signing Stephane Auvray picked out Smith's diagonal run behind the D.C. defense, chipping a ball over the top into his feet at the top of the penalty area. Smith then slid a pass into the path of an orrushing Davy Arnaud, who burded is shot. The second half started with Smith nearly creating another goal when his corner kick was headed off the crossbar by Wizards defender Jimmy Conrad. For the second time in the match, the Wizards scored off a deflection when Kamara's cross was redirected into Smith's path, where the former Arsenal player made no mistake, side-footing the ball past Perkins to make it 3-0. The scoring didn't stop there as Dejan Jakovic's hand ball in the box in the 70th minute allowed Jack Jewsbury to add a fourth via a penalty kick and guarantee Kansas City three points to start the season.

SCORING SUMMARY

KC - Kei Kamara 1 (unassisted) 9 KC – Davy Arnaud 1 (Ryan Smith, Stephane Auvray) 35 KC - Ryan Smith 1 (unassisted) 54 KC - Jack Jewsbury 1 (PK) 70

GAME STATS

кс	DC
8	1
8	1
13	5
1	2
3	3
1	4
	8 8 13 1

MISCONDUCT SUMMARY

- DC Dejan Jakovic (caution; Reckless Tackle) 26
- DC Kurt Morsink (caution: Reckless Tackle) 28
- DC Santino Quaranta (caution; Unsporting Behavior) 47 DC - Julius James (caution; Reckless Tackle) 61
- DC Jaime Moreno (caution, reckless tackle), 67
- KC Kei Kamara (caution, reckless tackle), 83

Referee: Kevin Stott Referee's Assistants: Adam Garner: Ian Anderson 4th Official: Tony Russo Time of Game: 1:49 Weather: Cloudy-and-44 degrees Attendance: 10.385

APRIL 3 V. NEW ENGLAND REVOLUTION | L 0-2

WASHINGTON, DC | RFK STADIUM

MLS GAME 2 | DCU 0-2-0

DCU: Perkins, Talley (James 76), Jakovic, Peña, Wallace, Barklage (Najar 70), Morsink, Quaranta, Castillo (Khumalo 62), Moreno, Pontius NE: Burpo, Alston (Barnes 89), Gibbs, Osei, Sinovic, Nyassi (Boggs 69), Phelan, Desire, Tierney, Schilawski (Mansally 68), Dube

Wracked by injuries and forced to start a number of unproven youngsters, the New England Revolution made light of what seemed like a tough trip to Washington, absorbing D.C. United's pressure all night and snatching a 2-0 victory on the back of a Kenny Mansally double at RFK Stadium. The first vesaming or, associating bcc, onliets pressure among it and static ling a 2-witchy for the back of a return phasma (bcc) and the static ling a 2-witchy box and the static line and the st top of the D.C. box before curling a shot over Perkins and into the top corner, sealing the result for the Revs. The Revs hardly sniffed the ball in the game's opening stages, but Kheli Dube almost conjured a goal out of nothing when his hopeful shot from 30 yards out caromed off teammate Zack Schilawski's back, leaving Perkins a spectator as the ball spun wide. No first-half opportunity was more inviting than the one Brandon Barklage offered Chris Pontius a few minutes later, driving a cross right to the forward's head only to watch him nod it over the crossbar from close range. With both teams showing signs of early-season rustiness, the game lacked fluidity for long stretches and Revs coach Steve Nicol would have been pleased to see his squad maintain their discipline and earn a tie. Desperate for a spark, coach Curt Onalfo elected to substitute his wingers with Boyzzz Khumalo and Andy Najar replacing Christian Castillo and Barklage, respectively. United dominated possession but simply could not create enough with it.

SCORING SUMMARY

NE - Kenny Mansally 1 (Chris Tierney) 79' NE - Kenny Mansally 2 (unassisted) 81'

MISCONDUCT SUMMARY

DC - Juan Manuel Peña (caution; Reckless Foul) 86

GAME STATS			
	DC	NE	
Total Shots	12	8	
Shots on Goal	5	4	
Fouls	4	7	
Offsides	0	0	
Corner Kicks	0	0	
Saves	2	5	

Referee: Baldomero Toledo Referee's Assistants: Nate Clement; Eric Boria 4th Official: Jorge Gonzalez Time of Game: 1:50 Weather: Cloudy-and-70 degrees Attendance: 20,664

APRIL 10 @ PHILADELPHIA UNION | L 2-3 PHILADELPHIA, PA | LINCOLN FINANCIAL FIELD

MLS GAME 3 | DCU 0-3-0

DCU: Perkins, Talley, Peña (James 15), Jakovic, Wallace, Morsink, Barklage, Pontius, Castillo (Moreno 49), Allsopp (Cristman 83), Quaranta PHI: Seitz, Orozco, Califf, Arrieta, Harvey, Miglioranzi, Fred, Jacobson (McInerney 80), Torres (Salinas 68), Moreno (Zimmerman 90), Le Toux

Sebastian Le Toux scored a hat trick and the Philadelphia Union brought soccer back to the City of Brotherly Love as the expansion side held off D.C. United 3-2 in front of a crowd of 34,870 in their home debut. Philly struck first in the fifth minute with early pressure from the wings, when Roger Torres swung the ball in towards the near post for Le Toux, who calmy slotted it home for the 1-0 lead. The Union controlled play for the next 20 minutes, as D.C. seemed willing to allow the home side to dictate the tempo. Philly doubled its lead in the 40th minute, thanks again to the French forward; running on to a great deep ball from Alejandro Moreno, Le Toux out-ran two United defenders and slotted home into the far corner of goalkeeper Troy Perkins' net. But it wasn't long into the second half that D.C. got on the board. In the 63rd, Santino Quaranta put pressure on the of goal keeper indy relations include the wash tong into the second name that Doc got on the boat in the cost and pool pool and pool pool and the outstretched hand Union back line and went for the left-footed blast from the right side of the area, curing the shot nicely into the new post past the outstretched hand of Seitz. Seven minutes later, D.C. evened things up, as Jaime Moreno was able to posch a goal literally right out of Seitz shands. Seitz went to clear the ball on a drop-kick when Moreno snatched it and deposited the ball line an open net. Controversy struck the match in the 79th iminute when Alejandro Moreno spun around United defender Dejan Jakovic just outside the area. Jakovic saw red for the challenge as it was deemed too harsh by referee Terry Vaughn's standards. Stepping up to take the free kick was Le Toux, who magically slotted home his third goal to give Philly the lead for good

SCORING SUMMARY

PHI - Sebastien Le Toux 1 (Roger Torres 1, Alejandro Moreno 1) 4

- PHI Sebastien Le Toux 2 (Alejandro Moreno 2) 40
- DC Santino Quaranta 1 (unassisted) 63 DC - Jaime Moreno 1 (unassisted) 70
- PHI Sebastien Le Toux 3 (unassisted) 80

GAME STATS

GAME STATS		
	PHI	DC
Total Shots	7	4
Shots on Goal	7	4
Fouls	11	13
Offsides	3	0
Corner Kicks	1	3
Saves	2	4

MISCONDUCT SUMMARY

DC - Rodney Wallace (caution; Reckless Foul) 35 DC - Brandon Barklage (caution; Reckless Tackle) 41 PHI - Cristian Arrieta (caution: Tactical Foul) 60 DC – Danny Allsopp (caution; Reckless Tackle) 66 DC - Santino Quaranta (caution; Tactical Foul) 73 DC - Dejan Jakovic (ejection; Denied Goal Scoring Opportunity Foul) 78 DC - Adam Cristman (caution; Unsporting Behavior) 89

Referee: Terry Vaughn Referee's Assistants: Chris Strickland; Jason Cullum 4th Official: Hilario Graieda Weather: Sunny-and-63 degrees Attendance: 34 870

APRIL 17 V. CHICAGO FIRE | L 0-2

WASHINGTON, D.C. | RFK STADIUM

MLS GAME 4 | DCU 0-4-0

DCU: Perkins, Talley, James, Wallace, Morsink, McTavish (Khumalo 80), Najar, Allsonn (Cristman 66), Quaranta, Moreno, Pontius (Castillo 38) CHI: Dykstra, Brown, Robinson, Krol, Conde, Lowry, Mapp, Pappa, Husidic, John (McBride 76), Nyarko (Banner 84)

The Chicago Fire snatched their first victory of the season with an assured 2-0 win over a dreary D.C. United side at RFK Stadium, with late goals from Marco Pappa and substitute Brian McBride securing all three points in a battle of early-season strugglers. United had plenty of possession but once again looked hesitant and confused in and around the Fire goal, while several of their defensive errors went unpunished before Pappa's composed strike gave Chicago the lead in the 80th minute. Fire forward Patrick Nyarko made a driving run to the endline and the Ghanaian's cutback found Pappa who settled the ball calmly and rifle a sharp finish into the roof of the net. The result was made certain by a seeing-eye header from McBride. The veteran striker out-muscled Carey Talley to get the slightest of touchest to a hard-struck free kick from Dystra and the ball squirted past Troy Perkins and inside the left post to hand the Fire a deserved road victory. Collins John almost stole an early goal in the 9th minute with a quick thinking chip from the top of the United penalty box that forced Perkins to scamper back towards his own net and pain the ball over the crossbar. Peter Lowry was the next to have a go at goal, skipping a first-time shot wide of Perkins' right-hand post from about 20 yards out. Chris Pontius was taken off due to a hamstring strain in the 31st minute, replaced by Salvadoran Christian Castillo on the left wing. The wind picked up around RFK, dropping temperatures dramatically as the game progressed, and United was frozen out of points for the fourth straight gar

SCORING SUMMARY

CHI - Marco Pappa 2 (Brian McBride 1, Patrick Nyarko 2) 80 CHI - Brian McBride 2 (Andrew Dykstra 1) 89

MISCONDUCT SUMMARY

DC - Julius James (caution; Reckless Tackle) 74 DC - Kurt Morsink (caution; Reckless Foul) 86

GAME STATS

	DC	CHI
Total Shots	13	14
Shots on Goal	3	7
Fouls	9	13
Offsides	0	1
Corner Kicks	6	5
Saves	5	3

Referee: Silviu Petrescu Referee's Assistants: Daniel Belleau; Steven Taylor 4th Official: Andrew Chapin Time of Game: 90:00 Weather: Clear-and-55 degrees Attendance: 18.407

APRIL 28 V. FC DALLAS | W 4-2

U.S. OPEN CUP | PLAY-IN GAME

DCU: Perkins, Graye, McTavish, Talley, Wallace, Najar, Morsink (Simms 56), Barklage (Quaranta 63), Castillo (Moreno 75), Cristman (Shipalane 86) DAL: Hartman, Ihemelu (John 46), Wallace, Edward, Loyd, Alexander (McCarty 46), Guarda, Shea, Harris (Pearce 65), Avila (Wiedeman 76), Yeisley

D.C. United held off FC Dallas' second-half rally in a U.S. Open Cup play-in match at RFK Stadium, riding an Adam Cristman double to a 4-2 victory that pushes United through to the next round of the tournament. United got off to a dream start when Adam Cristman floated in behind the Dallas defense and latched onto Andy Najar's diagonal ball just five minutes in, chipping over Hoops goalkeeper Kevin Hartman to give the home side a 1-0 lead. D.C. doubled its lead six minutes before halftime when Hartman was victimized by a long-range free kick from Christian Castillo. The Salvadoran winger intended his 40-yard in-swinging delivery for a teammate's head, but Brandon Barklage elected to dodge the ball and the Dallas 'keeper could not react in time as it snuck under him and into the net. Minutes into the second half, United scored its third goal as Cristman drifted right to curl an excellent cross for Najar who drilled home his first professional goal at the far post. But the D.C. defense soon let the Hoops back into the game. Bruno Guarda was allowed too much space at the top of the box, and he took advantage by tucking a low drive inside the far post. Minutes later, Atiba Harris slipped between two United defenders and earned a penalty kick when he was fouled by United's Devon Mctavish inside the area. Haftime sub Dax McCarty converted the penalty, but FCD surrendered another goal not long after when D.C. substitute Clyde Simms lofted a pass to Cristman, who beat Hartman to the ball, flicking a header into the empty net for his second goal. D.C. settled down in the final stages as veterans Jaime Moreno and Santino Quaranta came off the bench to marshal possession and help kill off the game.

SCORING SUMMARY

DC - Adam Cristman (Andy Najar) 4 DC - Christian Castillo (unassisted) 39 DC - Andy Najar (Adam Cristman) 51 DAL - Bruno Guarda (unassisted) 52 DAL - Dax McCarty (penalty kick) 57 DC - Adam Cristman (Clyde Simms) 59

GAME STATS

GAME STATS		
	DC	DAL
Total Shots	9	15
Shots on Goal	5	7
Fouls	15	13
Offsides	3	3
Corner Kicks	3	1
Saves	5	1

MISCONDUCT SUMMARY

DC - Kurt Morsink (caution: Beckless Tackle) 21 DC - Rodney Wallace (caution; Reckless Foul) 28 DAL - Anthony Wallace (caution; Reckless Foul) 67 DAL - Edson Edward (caution; Reckless Foul) 72

Referee: Chris Penso Referee's Assistants: Adam Wienckowski: Corev Parker 4th Official: Bryan Roslund Time of Game: 1:53 Weather: Partly Cloudy-and-57 degrees Attendance: 2 804

MAY 1 V. NEW YORK RED BULLS | L 0-2

WASHINGTON, DC | RFK STADIUM

MLS GAME 5 | DCU 0-5-0

DCU: Perkins, Grave, Talley, Pena (Emilio 66), Wallace, Najar (Moreno 56), Quaranta, Morsink, Simms (King 75), Castillo, Cristman NY: Coundoul, Hall, Petke, Ream, Miller, Richards (Borman 73), Robinson, Lindpere, Stammler, Angel (Chinn 89), Ibrahim (Tchani 72)

The Eastern Conference-leading New York Red Bulls had to sweat for their 2-0 victory over D.C. United at RFK Stadium as they absorbed the home side's first-half pressure, but they powered through with second-half goals from Salou Ibrahim and Juan Pablo Angel. United enjoyed plenty of pos-session in the early going and forced Red Bulls goalkeeper Bouna Coundou into several saves. Coundoul partied a goal-bound Clyde Simms header in the 17th minute and scampered back to palm wide a Simms chip early in the second half. The visitors scored first on a fluid counterattack orches-trated by Angel, who took possession near midfield and laid a measured through ball for Dane Richards, who cut inside definder Rodney Wallace and played a low ball into librahim at the near post. The Ghanaian's first short was blocked by D.C. defender Juan Manuel Pena and onrushing goalkeeper prover a low ball into informing the real post. The Christians is as shown by both of the Christians is as a shown by both of the Christians is as a low of the Christians of the Christians is as a low of the Christians of the Christians is as a low of the Christians of the Christians is as a low of the Christians of the Ch midfielder Stephen King, but clear chances were few and far between for the Black-and-Red as the Red Bulls back line defended superbly. The Red Bulls' fifth win of the season matches their win total for all of the 2009 season, as Curt Onalfo's United side remained in the MLS cellar with an 0-5-0 record and only two goals scored in league play – the worst start to a season in club history.

SCORING SUMMARY

NY - Salou Ibrahim (Dane Richards, Juan Pablo Angel) 51 NY - Juan Pablo Angel (Joel Lindpere) 60

MISCONDUCT SUMMARY

NY - Mike Petke (caution; Tactical Foul) 34 DC - Santino Quaranta (caution; Simulation) 39

GAME STATS

GAINE OTATO		
	DC	NY
Total Shots	11	7
Shots on Goal	5	3
Fouls	9	13
Offsides	4	6
Corner Kicks	6	4
Saves	1	5

Referee: Edvin Jurisevic Referee's Assistants: Daniel Belleau; Claudio Badea 4th Official: David Gantar Time of Game: 90:00 Weather: Partly Cloudy-and-85 degrees Attendance: 12,089

WASHINGTON, DC | RFK STADIUM

MAY 5 V. KANSAS CITY WIZARDS | W 2-1

WASHINGTON, DC | RFK STADIUM

MLS GAME 6 | DCU 1-5-0

DCU: Hamid, Graye, Talley, Pena (McTavish 88), Wallace, Khumalo (Quaranta 79), Morsink, Simms, Castillo, Cristman (Moreno 71), Allsopp KC: Nielsen, Harrington, Conrad, Escobar, Hirsig (Kamara 46), Auvray (Rocastle 73), Espinoza, Jewsbury, Myers (Bunbury 51), Smith, Wolff

D.C. United rode a first-half brace by Australian forward Danny Allsopp and stellar goalkeeping by 19-year-old Bill Hamid to defeat the Kansas City Wizards 2-1 and win their first game of the 2010 MLS season. Allsopp's first goal came in the 12th minute when he chased down a United dearance, held off his marker and turned towards goal. Wizards defender Jimmy Conrad blocked his shot late, but the deflection took the ball over goalkeeper Jimmy Nielsen, making Allsopp the first Australian goal-scorer in MLS history. Hamid was first called into action after 15 minutes when he stepped forward to make an instinctive block of Chance Myers's angled shot. Hamid also did well to parry a knuckling half-volley from KC fullback Roger Espi-noza in the 26th minute. Allsopp combined with strike partner Adam Cristman to exploit the Wizards defense again in the 34th minute; KC defender Pablo Escobar badly under-hit a simple pass and the hard-working Cristman took advantage, squaring for Allsopp, who calmly finished inside the far post to give United a 2-0 lead. The visitors came close to scoring in first-half injury time when Jack Jewsbury had his close-range shot saved brilliantly by Hamid. KC coach Peter Vermes brought on forward Kei Kamara as a slu at halftime and the speedster quickly tested Hamid with an angled shot. Allsopp came close to a hat-trick on a curling effort in the 66th minute that Nielsen tipped wide, and United winger Christian Castillo beat Nielsen with a thunderous free kick, but the shot hit the woodwork. Kamara scored for the Wizards in injury time with a sharp one-timer, but time ran out on the visitors as United secured their first league win of the year, and Hamid became the youngest GK in MLS history to record a win.

SCORING SUMMARY

DC – Danny Allsopp (Rodney Wallace) 12 DC – Danny Allsopp (Adam Cristman) 34 KC - Kei Kamara (Josh Wolff, Teal Bunbury) 92+

MISCONDUCT SUMMARY

KC - Rvan Smith (caution: Reckless Tackle) 50

- DC Danny Allsopp (caution; Reckless Tackle) 56
- DC Christian Castillo (caution; Reckless Tackle) 59
- DC Kurt Morsink (caution; Persistent Infringement) 72
- KC Michael Harrington (caution; Reckless Tackle) 88
- DC Santino Quaranta (caution; Reckless Tackle) 89

GAME STATS

GAMESIAIS		
	DC	кс
Total Shots	9	14
Shots on Goal	4	6
Fouls	11	16
Offsides	5	0
Corner Kicks	1	11
Saves	5	2

Referee: Alex Prus Referee's Assistants: James Conlee: Peter Balciunas 4th Official: Chris Penso Time of Game: 1:52 Weather: Partly cloudy-and-82 degrees Attendance: 10.038

MAY 8 @ FC DALLAS | L 0-1

MLS GAME 7 | DCU 1-6-0

FRISCO, TX | PIZZA HUT PARK

DCU: Hamid. Grave (James 24), Talley, McTavish (Moreno 77), Wallace, Castillo, Simms, Morsink, Khumalo, Cristman, Allsopp (Emilio 64) DAL: Hartman, John, Ihemelu, Pearce, Loyd, Harris, Hernandez, McCarty, Shea (Avila 60), Cunningham (Yeisley 85), Ferreira

FC Dallas striker Jeff Cunningham scored the game's only goal in the second half and D.C. United's woes continued as the visitors lost for the sixth time in seven league games while the hosts earned their first win of the season at Pizza Hut Park. D.C.'s chances looked promising to start the game as Clyde Simms rattled the post with his shot in the 13th minute, sparking a wild sequence in front of the Dallas goal that included two brilliant saves from Dallas goalkeeper Kevin Hartman. Hartman saved Christian Castillo's shot from point-blank range and dove to stop Danny Allsopp's rebound attempt, keeping United off the scoreboard. United's 19 yeer-old rookie Bill Harnid got another start in goal after his stellar performance in the team's first league win of the season vs. Kansas City. He played well, but he couldn't prevent Cunningham from scoring his fourth goal of the season after a great buildup from Dallas teammates Heath Pearce and David Ferreira. Pearce started the sequence from the left flank and spotted Ferreira in the middle of the park. The Colombian midfielder then saw Cunningham dashing toward goal and fed him beautifully for an easy finish past the helpless United 'keeper. United didn't go quietly, however, as they tried to gain points in back-to-back games after a brutal five game losing streak to open the MLS season. Their best chance came off the foot of midfielder Kurt Morsink, who blasted a shot off the crossbar in the 79th minute, but the team was unable to beat Hartman on this night. United remained winless in three road games on the season and has failed to score in five of their seven league games to start the season.

SCORING SUMMARY

DAL - Jeff Cunningham (David Ferreira, Heath Pearce) 68

MISCONDUCT SUMMARY

DAL - Daniel Hernandez (caution; Reckless Tackle) 39 DC - Kurt Morsink (caution; Persistent Infringement) 43 DAL - Ugo Ihemelu (caution; Reckless Tackle) 75

GAME STATS

GAINE STATS		
	DC	DAL
Total Shots	18	13
Shots on Goal	6	4
Fouls	9	11
Offsides	5	1
Corner Kicks	5	4
Saves	4	5

Referee: Mark Geiger Referee's Assistants: Jeff Muschik; Brian Poeschel 4th Official: Landis Wiley Time of Game: 1:51 Weather: Clear-and-73 degrees Attendance: 10.323

MAY 15 V. COLORADO RAPIDS | L 0-1

WASHINGTON, D.C. | RFK STADIUM

MLS GAME 8 | DCU 1-7-0

DCU: Hamid, Graye, Talley, Peña (Moreno 72), Wallace, Khumalo (Barklage 46), Morsink (Najar 80), Simms, Castillo, Cristman, Allsopp COL: Pickens, Wynne, Baudet, Moor, Earls, Ballouchy, Mastroeni, Cummings (Amarikwa 89), Larentowicz, Thompson (Clark 68), Casey (LaBauex 89)

The Colorado Rapids finally killed off one of the longest-running streaks in MLS on Saturday night, ending their 11-year winless drought at RFK Stadium with a confident 1-0 victory over hapless D.C. United. The visitors started well, controlling possession early on and nearly taking a lead in the first minute when Conor Casey just missed out on Omar Cummings' cross from the right wing. The cagey match briefly burst into life in the 28th minute as Rapids goalkeeper Matt Pickens had to race out and punch away Christian Castillo's cross before Danny Allsopp arrived. Seconds later, a counterattack gave United's Australian striker space to make a surging solo run into the box, but Pickens held his ground and blocked Allsopp's angled shot. The Rapids seized the lead in contentious fashion in the 67th minute. There was widespread shock at Referee Jorge Gonzalez's decision to wave play on after Wells Thompson slid through Rodney Wallace's ankle near the halfway line, allowing sole goal-scorer Mehdi Ballouchy to lope Clear down the right channel. The Moroccan nonetheless displayed impressive skill to advance on Pena, buy time with a quick stepover and cut inside before drilling a low left-looter just inside the near post, catching Hamid flat-footed as his view was obscured by Pena's attempted block. The Rapids came extremely close to doubling their advantage on several occasions as United's collective spirit sagged. D.C. coach Cut Onafo brought on Jaime Moreno and Andy Najar as subs and switched to a three-man defense in the late going, but his team still struggled to create clear opportunities, and Gonzalez's full-time whistle brought down the curtain on another disappointing evening at RFK.

SCORING SUMMARY

COL – Mehdi Ballouchy 2 (unassisted) 67

MISCONDUCT SUMMARY

DC - Christian Castillo (caution; Reckless Tackle) 15 COL - Pablo Mastroeni (caution; Delaying a Restart) 57 DC - Adam Cristman (caution: Beckless Foul) 73 COL - Mehdi Ballouchy (caution; Tactical Foul) 90 COL - Ross LaBauex (caution: Tactical Foul) 94+

GAME STATS

	DC	COL
Total Shots	10	11
Shots on Goal	3	3
Fouls	12	17
Offsides	0	0
Corner Kicks	5	2
Saves	2	3

Referee: Jorge Gonzalez Referee's Assistants: Steven Taylor: Eric Proctor 4th Official: Jasen Anno Time of Game: 1:51 Weather: Partly Cloudy-and-78 degrees Attendance: 13 570

MAY 22 @ HOUSTON DYNAMO | L 0-2

HOUSTON, TX | ROBERTSON STADIUM

MLS GAME 9 | DCU 1-8-0

DCU: Perkins. Grave. Pena. Talley, Wallace, Cristman (Pontius 46), Morsink (Emilio 46), Simms, Castillo, Moreno (Najar 60), Allsopp HOU: Hall, Mulrooney, Boswell, Robinson, Chabala, Cruz, Davis (Waibel 77), Palmer, Mullan (Ashe 78), Landin (Weaver 61), Oduro

The Houston Dynamo bagged a comfortable 2-0 victory over D.C. United, heaping further misery on D.C.'s worst-ever start. After Houston player Danny Cruz's first effort on goal was saved by Troy Parkins, he gave the Dynamo the lead in the 10th minute off a feed from Mexican forward Luis Landin, who had drawn out the United defense. The 20-year-old Cruz kept his effort Iow and just inside the post, becoming the youngest player to ever score for the Dynamo. After a tough first 25 minutes, D.C. began to respond with their own chances. In the 26th, Jordan Graye flicked the ball to the far post, just missing Clyde Simms, and minutes later midfielder Christian Castillo sent in a low cross that Houston goalkeeper Tally Hall had to push to safety. But the second half was all Houston, and the Dynamo extended their lead 10 minutes after the break when Landin played a give-andgo with Cruz before sending in a cross to forward Dominic Oduro, who ripped a one-timed volley past Perkins and into the net. Soon after recording his second assist of the night, Landin was lucky to avoid a red card for his tackle on United forward Chris Pontius, prompting Houston coach Dominic Kinnear to replace Landin with substitute Carn Weaver minutes later. The final 30 minutes saw the Dynamo in control as United struggled to chase in the oppresive humidity of Houston. The final whistle went with the score 2-0 in favor of the hosts, giving Hall his first shutout as Houston's keeper and keeping the team tied for second place in the Western Conference. Meanwhile, the nightmare start continued for United, which dropped its third game in a row and fell to 1-8-0 on the season.

SCORING SUMMARY

HOU - Danny Cruz 1 (Luis Landin 2, Eddie Robinson 2) 10 HOU - Dominic Oduro 2 (Luis Landin 3) 55

HOU DC

MISCONDUCT SUMMARY

DC - Juan Manuel Pena (caution; Reckless Foul) 18 HOU - Luis Landin (caution; Reckless Foul) 57 DC - Rodney Wallace (caution; Reckless Foul) 65 HOU - Brad Davis (caution; Reckless Tackle) 68

GAME STATS

Total Shots	16	7
Shots on Goal	9	2
Fouls	3	9
Offsides	2	2
Corner Kicks	1	6
Saves	2	7

Referee: Kevin Stott Referee's Assistants: Nate Clement; Eric Boria 4th Official: Elias Bazakos Time of Game: 1:53 Weather: Partly Cloudy-84 degrees Attendance: 24,471

MAY 26 V. AC MILAN | W 3-2

WASHINGTON, D.C. | RFK STADIUM

INTERNATIONAL FRIENDLY

DCU: Hamid (Perkins 46), Pena (James 26), Talley (Rice 46), Wallace (McTavish 46), Graye, King (Barklage 64), Simms (Morsink 46), Najar (Khumalo 64), Emilio (Moreno 46), Quaranta (Allsopp 46), Pontius (Castillo 46) ACM: Abbiati, Abate (Inzaghi 55), Antonini (Diniz 80), Nesta, Terzi (Favalli 64), Flamini (Blasi 38), Jankulovski (Oddo 46), Seedorf, Brocchi (Di Gennaro 73), Pato, **Bonaldinho** (Mancini 61)

D.C. United hosted Italian giants AC Milan in an international friendly and received goals from Luciano Emilio, Chris Pontius and Danny Allsopp while withstanding a late onslaught from the Rossoneri to hang on for a 3-2 win. The visitors nearly scored a minute in when a slick interchange between Clarence Seedorf, Ronaldinho and Alexandre Pato forced goalkeeper Bill Hamid to make a sharp save on Pato's angled drive. United relied on a more direct attack to take a surprising lead in the 20th minute when Stephen King's floated cross found Pontius at the far post. Pontius headed the offering back across the goal and into the path of Emilio, who tapped it home. The Black-and-Red doubled their lead 10 minutes later when Pontius met a corner kick at the near post, beating Abbiati with a deflected header that found the back of the net. To keep the score at 2-0, Rodney Wallace scampered back and cleared a Ronaldinho effort off the goal-line just before halftime. Ronaldinho wowed the crowd early in the second half when he unleashed a swift overhead kick that goalkeeper Troy Perkins watched mercifully bounce back off the post. Minutes later fullback Massimo Oddo under-hit a pass to Abbiati and Allsopp's pressure paid off as he managed an ugly third goal for D.C., which seemed to awaken the Italian side. They earned a penalty for an apparent Kurt Morsink hand-ball, and Oddo converted with ease from the spot. United was unlucky to lose Brandon Barklage to a leg injury, forcing them to play with 10 men. Oddo struck again with a drive that took a deflection on its way past Perkins in the 74th minute, and the Italian defender almost registered a hat-trick with a spectacular full volley attempt that just missed the goal later on. Milan kept up the pressure but could not equalize before the final whistle, and D.C. held on for the surprise win.

SCORING SUMMARY

DC - Luciano Emilio (Chris Pontius, Stephen King) 20 DC - Chris Pontius (Santino Quaranta) 30 DC - Danny Allsopp (Unassisted) 61 ACM - Massimo Oddo (Penalty Kick) 70 ACM – Massimo Oddo (Manuele Blasi) 74

GAME STATS

GAME STATS		
	DC	ACM
Total Shots	6	17
Shots on Goal	3	9
Fouls	7	9
Offsides	1	2
Corner Kicks	4	8
Saves	6	0

MISCONDUCT SUMMARY

ACM - Ignazaio Abate (caution; Reckless Tackle) 35 DC - Kurt Morsink (caution: Dissent) 70

Referee: Mark Kadlecik Referee's Assistants: Nate Clement; Anthony Vasoli 4th Official: Jeff Gontarek Time of Game: 1:50 Weather: Partly Cloudy-and-84 degrees Attendance: 30 367

MAY 29 V. CHIVAS USA | W 3-2

MLS GAME 10 | DCU 2-8-0

WASHINGTON, D.C. | RFK STADIUM

DCU: Hamid, Grave, Talley, Peña, Wallace, Grave, King, Simms, Najar (Castillo 83), Quaranta (Morsink 89), Allsopp (Cristman 70), Pontius CHV: Thornton, Trujillo, Umana (Cuesta 88), Delgado, Saragosa, Lahoud, Zemanski, Gavin, Padilla (Galindo 67), Braun (Macotelo 84), Kljestan

D.C. United and Chivas USA may have been in last place in their respective conferences heading into Saturday's meeting at RFK Stadium, but they served up plenty of entertainment, trading goals all night in a 3-2 victory for the home side. The opener came from the visitors when Chivas USA frontman Justin Braun raced past D.C. centerback Carey Talley, getting around the corner and advancing on United's goal. With a tight angle, Braun hit a low shot underneath Bill Hamid to give the Rojiblancos the lead. In the 26th minute, United grabbed an equalizer when Rodney Wallace tracked down Chivas' clearance and lofted an angled ball to the far post. With Zach Thornton at his mercy, Andy Najar powered a header into the far side of the net for his first league goal. In the 76th minute, Santino Quaranta sent Clyde Simms clear into space behind the Chivas defense, and Simms curled an early ball into the box. Thornton looked certain to gobble up the cross until a backtracking Dario Delgado lunged and poked it away. The ball hit the left post and second-half sub Adam Cristman tapped home the easiest of finishes. But United's lead lasted less than five minutes, Chivas USA caught the Black-and-Red back line napping with a sequence of one- and two-touch passes that culminated in Maykel Galindo stroking a low shot through Hamid's legs in the 80th minute. Just when the Goats seemed to have secured a hard-earned road draw, injury-time drama erupted when Thornton took out Quaranta's legs, drawing a penalty kick and a red card. The home fans erupted at the late breakthrough and after Thornton handed his gloves to Delgado, Talley stepped up to the spot and drilled his bid into the lower left corner to give United their second win of the season.

SCORING SUMMARY

CHV - Justin Braun (Michael Lahoud) 16 DC - Andy Najar (Rodney Wallace) 26 DC - Adam Cristman (Unassisted) 76 CHV - Maykel Galindo (Justin Braun, Sacha Kljestan) 80 DC - Carey Talley (Penalty Kick) 92+

- -

GAME STATS

	DC	CHV
Total Shots	16	7
Shots on Goal	9	2
Fouls	7	11
Offsides	0	2
Corner Kicks	8	2
Saves	0	6

MISCONDUCT SUMMARY

CHV - Mariano Trujillo (caution; Reckless Foul) 78 DC - Stephen King (caution; Reckless Foul) 87 CHV - Zach Thornton (ejection; denied goal-scoring opportunity) 90

Referee: Jasen Anno Referee's Assistants: Kermit Quisenberry; Adam Wienckowski 4th Official: Abiodun Okulaja Time of Game: 1:52 Weather: Partly cloudy-and-78 degrees Attendance: 13,043

JUNE 2 V. REAL SALT LAKE | W 2-1

WASHINGTON, D.C. | RFK STADIUM

U.S. OPEN CUP I PLAY-IN GAME

DCU: Perkins, James, McTavish, Rice, Graye, Castillo (Pontius 64), Khumalo (Najar 106), King, Morsink, Emilio (Cristman 92), Moreno (Quaranta 64) RSL: Reynish, Borchers, McKenzie, Russell, Schuler (Espindola 64), Beltran, Grabavoy (Morales 64), Johnson, Alexandre (Gil 91), Campos (Saborio 64), Warner

D.C. United outlasted Real Salt Lake at RFK Stadium on Wednesday with a 2-1 overtime victory. Just when it looked like the affair would have to be settled by shootout, D.C. phenom Andy Najar entered in the late going to conjure up a win. The best early scoring opportunities were half-chances that fell to United striker Luciano Emilio, who fired wide on the first and later sent a deflected shot over the crossbar. United right winger Boyzzz Khumalo should've put his side ahead at the half-hour mark but scuffed his shot wide. In the second half, Real seemed to have set up a sure goal but was called offside before they could tap home. A breakthrough finally arrived, inspired by United leftback Jordan Graye, who ran onto Emilio's pass down the left channel in the 74th minute and hit a low shot that was deflected straight up by Kyle Reynish. After a series of bobbles, the ball was eventually handled by Warner, drawing an immediate yellow card. Emilio drilled the spot kick into the lower left corner for a 1-0 D.C. lead. Five minutes later, RSL earned a penalty kick of their own when Fabian Espindola's cross hit Barry Rice's hand in the United box. Will Johnson stepped up to level matters at 1-1. The game truned when Kelderman used United's final substitution to bring on Najar in place of Khumalo. The 17-year-old stashed between Betran and Johnson on a dribule into the RSL box before poking a low finish under Reynish for the go-ahead goal. Real pushed, but the Black-and-Red hung on for a hard-earned victory to advance into the USOC round of 16.

SCORING SUMMARY

DC – Luciano Emilio (Penalty Kick) 75 RSL – Will Johnson (Penalty Kick) 81 DC – Andy Najar (Unassisted) 107

MISCONDUCT SUMMARY

RSL – Tony Beltran (caution; Reckless Foul) 70 RSL – Collen Warner (caution; Handball) 73 RSL – Jean Alexandre (caution; Reckless Tackle) 77 DC – Kurt Morsink (caution; Reckless Foul) 92+ DC – Julius James (caution; Violent Conduct) 123+

GAME STATS

	DC	RSL
Total Shots	19	17
Shots on Goal	8	8
Fouls	10	15
Offsides	4	1
Corner Kicks	8	9
Saves	6	6

Referee: Mark Kadlecik Referee's Assistants: Jason Cullum; James Conlee 4th Official: Andrew Chapin Time of Game: 2:29 Weather: Clear-and-88 degrees Artendance: 3,074

JUNE 5 V. REAL SALT LAKE | T 0-0

MLS GAME 11 | DCU 2-8-1

FOXBOROUGH, MA GILLETTE STADIUM

DCU: Perkins, Graye, Jakovic, Peña (James 62), Wallace (McTavish 24), Najar, King, Simms, Pontius, Quaranta, Allsopp (Cristman 81) RSL: Rimando, Russell, Olave, Borchers, Beltran, Johnson, Morales, Alexandre (Grabavoy46), Warner (Williams 61), Espindola, Saborio (Campos 84)

D.C. United and Real Salt Lake fought to no avail throughout an uncomfortable summer evening at RFK on Saturday, laboring to a 0-0 draw as United outplayed the defending MLS Cup champions but could not produce the final touch to break down the RSL defense. Though both sides showed willingness to get forward, missed chances and capable goalkeeping ruled the day. A shocking D.C. lineup change came in the form of centerback Dejan Jakovic, who made a return from a broken clavicle weeks ahead of schedule. United's Andy Najar created a couple of early opportunities, both to nearly miss. The home side had another good chance in the 15th minute when Stephen King roamed forward from his midfield spot lashing a shot as goalkeeper Nick Rimando flung himself to make the save. King tested the former United netwinder again just before the break, clipping a low, near shot that was taken by Rimando as the first half ended scoreless. King remained active in the offensive end in the second, finding clear looks at goal after Robbie Russell's blunder in his own penalty box and later when a cross fell near the six-quad box. However, on both occasions his finishing touch let him down. United invested plenty of hard work and quality play in the match but had nothing to show for it on the scoreboard. Fabian Espindola and Alvaro Saborio both flashed comer-kick headers wide of net, and Heal remained unable to find a way past D.C. keeper Troy Perkins. United striker Santino Quaranta smacked an off-balance bid beyond the right post in the late going, but neither he nor his teammates could get the best of Rimando as the game petered out to a 0-0 draw.

SCORING SUMMARY

None

MISCONDUCT SUMMARY

None

 GAME STATS
 DC
 RSL

 Total Shots
 11
 11
 11

 Shots on Goal
 5
 1
 1

 Fouls
 5
 7
 7

 Offsides
 1
 1
 1

 Corner Kicks
 10
 6

5

Referee: Jair Marrufo Referee's Assistants: Cameron Blair; Anthony Vasoli 4th Official: Alex Prus Time of Game: 1:50 Weather: Cloudy-and-87 degrees Attendance: 15,328

Saves

JUNE 10 @ SEATTLE SOUNDERS | W 3-2

SEATTLE, WA | QWEST FIELD

MLS GAME 12 | DCU 3-8-1

DCU: Perkins, McTavish, Jakovic, James, Graye (Rice 49), Najar, King, Simms, Pontius (Moreno 81), Emilio (Cristman 62), Quaranta SEA: Keller, Riley, Parke, Marshall, Gonzalez, Ljungberg, Evans, Ianni (Sturgis 54), Zakuani (Nyassi 66), Montero, Noonan (Levesque 75)

Chris Pontius scored two goals for D.C. United, who withstood a furious late rally to emerge from Qwest Field with a 3-2 victory in the last MLS match before the World Cup break. Winless away from home in four attempts coming into the match, D.C. conceded twice in the last four minutes of the match but still managed to escape with all three points. Fredy Montero and James Riley scored for Seattle as they dropped to 4-6-3 on the season. D.C. sat back and absorbed Seattle's pressure early, leading a slow-paced opening segment. As the half moved on without a goal, D.C. started taking chances on the offensive end. Luciano Emilio and Andy Najar both notched shots on goal, with Kasey Keller making comfortable saves. Pontius later benefited from a pair of fortunate events; his first goal deflected in off the back of a Sounders defender; and the second went right I fonds date being that the first of the date of which are going to the test of the test of the date of a doubles determine the second which fight through goalkeeper Keller's hands in the 44th minute. The team's third score came from Adam Cristman in the 79th minute. While Seattle did not pressure 'keeper Troy Perkins often, they made two late strikes. First, defender Riley's shot appeared to take a deflection into the net off Santino Quaranta in the 90th minute. Second siter, Montero go to nithe end of a Freddie Ljungberg cross for the final margin. Seattle had one chance to the the match, but a cross from Brad Evans sailed over all the Seattle strikers in the penalty area. With the victory, D.C. United moved into seventh place in the Eastern Conference

SCORING SUMMARY

DC - Chris Pontius (unassisted) 39 DC - Chris Pontius (unassisted) 44 DC – Adam Cristman (Chris Pontius, Santino Quaranta) 79 SEA - Own Goal (Barry Rice) 90 SEA - Fredy Montero (Freddie Ljungberg) 91+

GAME STATS

GAMESTATS		
	SEA	DC
Total Shots	20	6
Shots on Goal	7	5
Fouls	11	11
Offsides	3	4
Corner Kicks	7	1
Saves	2	6

MISCONDUCT SUMMARY

DC - Chris Pontius (caution: Reckless Foul) 24 SEA - Freddie Ljungberg (caution; Unsporting Behavior) 43 DC - Andy Najar (caution: Dissent) 62

Referee: Michael Kennedy Referee's Assistants: Chris Strickland; Adam Garner 4th Official: Baldomero Toledo Time of Game: 1:51 Weather: Cloudy-and-62 degrees Attendance: 36 146

JUNE 19 V. EL SALVADOR | W 1-0

INTERNATIONAL FRIENDLY

WASHINGTON, D.C. | RFK STADIUM

DCU: Perkins (Hamid 46); McTavish (Rice 61), Jakovic (Peña 46), James, Burch (Mediate 61); Najar, Morsink, Simms (Carreiro 46, White 83), Pontius (Khumalo 69); Emilio (Cristman 46), Moreno (Allsopp 46)

ES: Portillo; Henriquez, Salazar, Turcios; D Alas, Monteagudo (Blanco 63), Moscoso (Torres 76), Flores (J Alas 89), Chavarria (Quintanilla 46), Flores

The El Salvador national team was greeted by throngs of supporters for their friendly against D.C. United at RFK Stadium, but it was the MLS team The Liberator and the proceedings from start of finish, as a second-half goal by Adam Cristman gave the hosts a deserved 1-0 victory. United dominated possession early on and created their first chance 15 minutes in when Chris Pontius had his shot blocked into the path of Andy Najar, but the young winger smashed his shot wide of the goal. The chances were few and far between for the Cuscatlecos in the first half as they sat behind the bal, waiting for counter-attacking opportunities. Late in the half, Najar sent a dangerous cross into the area, where an unmarked Julius James stretched but was unable to keep his first-time effort on target. United made wholesale changes at the half, and it was the substitute Adam Cristman who put the Black-and-Red in front just six minutes after the break when Kurt Morsink found space down the right wing and sent a low cross into the path of the on-running Cristman, who calmly slotted home from six yards. The goal briefly energized the visitors, as they earned a free kick 25 yards from or the ormaning chatman, whice daming software holding monitors, yelds as the given being relegated with the status, as the year each of the part of the status and the sta backline and marked its second of the 2010 campaign.

SCORING SUMMARY

DC - Adam Cristman 1 (Kurt Morsink) 51

MISCONDUCT SUMMARY

DC - Andy Najar (caution; Reckless Tackle) 19 ES - Manuel Salazar (caution; Tactical Foul) 55 ES - Mark Lester Blanco (caution; Delaying a Restart) 64 ES - Juan Carlos Moscoso (caution; Tactical Foul) 74 DC - Kurt Morsink (caution: Tactical Foul) 84

GAME STATS

	DC	ES
Total Shots	9	10
Shots on Goal	4	3
Fouls	13	14
Offsides	0	3
Corner Kicks	8	5
Saves	3	3

- -----

Referee: Baldomero Toledo Referee's Assistants: Paul Scott: Thomas Supple 4th official: Andrew Chapin Time of game: 1:51 Weather: Partly Cloudy-and-82 degrees Attendance: 18 369

JUNE 26 @ COLUMBUS CREW | L 0-2

COLUMBUS, OH | COLUMBUS CREW STADIUM

MLS GAME 13 | DCU 3-9-1

DCU: Perkins, McTavish (Allsopp 81), Jakovic, James (Pena 53), Graye, Pontius, King, Simms, Najar, Quaranta, Cristman (Moreno 72) CLB: Hesmer, Brunner, Marshall, Padula (Iro 87), Renteria (Lenhart 70), Carroll, Gaven, Moffat, Rogers, Garey (Ekpo 77), Barros Schelotto

Curt Onalfo made only one change to the starting XI from the team's 3-2 win at Seattle Sounders FC on June 5, but the result was different this t as Guillermo Barros Schelotto scored a controversial goal in the 57th minute and Columbus added an insurance goal 30 minutes later to defeat D.C. United 2-0. It took just 33 seconds for United to test Crew goalkeeper Will Hesmer as Chris Pontius fired a shot from 20 yards out, but Hesmer made onnee asy stor. It Do L 2's best opportunity camera of a bad turnover from Calumbus's feir as Crunner in the 38 fear and that 20 yards due, but relating means that the second Calumbus back-pass, but he hurried a first-timed shot that ended up on the roof of the net. Columbus took the lead in the 57th minute, although replays showed that after Femilio Renteria's shot that ended up on the roof of the net. Columbus took to Scholtot be 57th minute, although replays showed that after Femilio Renteria's shot that ended up on the roof of the net. Columbus took to Scholtot be 57th minute, although replays showed the start Femilio Renteria's shot this the left post, it the most contract with the right first of Scholtot because the short second and tapped it in. In the 87th, a corner kick was flicked on by second-half substitute Steven Lenhart to the far post where Eric Brunner headed it in for the defender's second career goal. Lenhart was later brought down by Clyde Simms for a penalty in stoppage time, but he wasted the penalty with a shot that went straight at Troy Perkins. The win snapped a three-game winless streak for the Crew and ended a six-game unbeaten run for visiting D.C. United

SCORING SUMMARY

CLB - Guillermo Barros Schelotto 5 (unassisted) 57 CLB - Eric Brunner 1 (Steven Lenhart 2, Guillermo Barros Schelotto 4) 87

MISCONDUCT SUMMARY

DC - Andy Najar (caution: Reckless Tackle) 52

GAME STATS

	CLB	DC
Total Shots	24	15
Shots on Goal	9	5
Fouls	8	12
Offsides	2	1
Corner Kicks	6	6
Saves	5	7

Referee: Terry Vaughn Referee's Assistants: Philippe Briere; Daniel Belleau 4th Official: Landis Wilev Time of Game: 1:49 Weather: Sunny-and-87 degrees Attendance: 15.335

FAIRFAX, VA | GEORGE MASON STADIUM JUNE 30 V. RICHMOND KICKERS | W 2-0 US OPEN CUP ROUND OF 16

DCU: Hamid, Jakovic, McTavish, Najar, Rice, Khumalo, King (Simms 82), Morsink, Emilio (Quaranta 40), Moreno (Pontius 67) RIC: Pascale, Yomby (Dos Santos 68), Bothe, Hertel, Gorres, Kalungi, Vercollone (Villanueva 67), Burke (Nsereko 75), Foglesong, Delicate, Elcock

D.C. United continued its promising U.S. Open Cup run with a 2-0 win over the Richmond Kickers despite a spirited challenge from the third-division side, as United moved into the quarterfinals of the competition. The match took place in the midst of a busy stretch of games and was held at the unfamiliar setting of George Mason Stadium in Fairfax, Va. United made a number of changes to their normal lineup, including fielding veteran forward Jaime Moreno on the left wing. The Kickers defended with discipline and proved a handful for United as the two teams traded chances in the early going. Richmond earned a free kick deep in United's corner, and after the initial delivery was partially cleared, Luke Vercollone had his dangerous shot saved by a diving Bill Hamid. The Black-and-Red almost took the lead before the break when Allsopp's work along the left side of the Kickers' box set up Moreno at the far post, but he missed a tap-in and the game remained scoreless. Moreno did not take long to redeem himself in the second half, as he received a square pass from Boyzzz Khumalo at the top of the area and deposited a tidy finish into the left side of the net. D.C. doubled the lead eight minutes later after Santino Quaranta combined with Moreno in a tight space before Quaranta fired a shot off a Richmond defender and into the net. Richmond missed a great chance to pull a goal back minutes later when Edson Elcock got the better of Najar, but his shot from 12 yards floated high and wide of the target. The visitors struggled to mount further resistance as United closed out a win that sent them to a quarterfinal meeting with the Harrisburg City Islanders.

SCORING SUMMARY

DC - Jaime Moreno (Thabiso Khumalo) 47 DC - Santino Quaranta (Jaime Moreno) 56

MISCONDUCT SUMMARY

RIC - Henry Kalungi (Reckless Tackle) 33 DC - Danny Allsopp (Delaying a Restart) 74

GAME STATS		
	DC	RIC
Total Shots	5	11
Shots on Goal	2	5
Fouls	10	13
Offsides	1	0
Corner Kicks	5	7

3 2 Referee: Richard Sanchez Referee's Assistants: Kai Goodrich; Jim Sadowski 4th Official: Shaun Papperman Time of Game: 1:48 Weather: Sunny-and-78 degrees Attendance: 2.985

Saves

JULY 3 @ SAN JOSE EARTHQUAKES | T 1-1 SANTA CLARA, CA | BUCK SHAW STADIUM

MLS GAME 14 | DCU 3-9-2

DCU: Perkins, McTavish, Jakovic, Pena, Graye, Najar (Khumalo 89), King, Simms, Pontius, Cristman (Moreno 46), Quaranta (Allsopp 89) SJ: Busch, Hernandez, Burling, Opara, Corrales, Beitashour (Alvarez 65), McDonald, Cronin, Convey, Johnson (Glen 73), Wondolowski (Jasseh 86)

San Jose was up a goal on United until D.C. rookie Andy Najar put the Black-and-Red on level terms. The 17-year-old product of D.C. United's academy volleyed home a 54th-minute goal to salvage a 1-1 tie with the Quakes. San Jose was heading toward their first home win since May 8 after Ike Opara struck in the 16th minute, but Najar's spectacular goal handed them their third tie in four matches. A Sam Conin long-range blast required goalie Troy Parkins to tip the ball over the bar, and on the ensuing corner kick a battle between Quakes captain Raminc Corrales and D.C. defender Juan Manuel Pena ended with a loose ball at Opara's feet. The rookie used a screen to sneak the ball past goalkeeper Toy Parkins and inside the near post. United did not generate many chances against San Jose's defense in the first half, even after Opara put the Quakes ahead, leading to the haftime inserior of 36-year-old Jaime Moreno, the MLS' all-time leading scorer. It didn't take long for Moreno to have an impact; his long pass in the 54th minute sliced open the Quakes' defense and allowed Stephen King to post up Opara on the left side of the penalty box. Once there, King wheeled around and delivered a perfect cross to the far post where Najar beat his marker and met the ball mid-flight, powering it past goalkeeper Jon Busch. Despite the slow start to the season, United's form continued to be strong, as they improved to 6-11 in their last 8 games overall.

SCORING SUMMARY

SJ – Ike Opara 3 (unassisted) 16 DC – Andy Najar 2 (Stephen King 1) 54

~ .

MISCONDUCT SUMMARY

None

GAME STATS

	SJ	DC
Total Shots	10	15
Shots on Goal	5	6
Fouls	7	6
Offsides	1	4
Corner Kicks	6	6
Saves	5	4

Referee: David Gantar Referee's Assistants: Greg Barkey; Cameron Blair 4th Official: Jasen Anno Weather: Clear and 85 degrees Attendance: 10,304

JULY 10 @ NEW YORK RED BULLS | T 0-0

HARRISON, NJ | RED BULL ARENA

MLS GAME 15 | DCU 3-9-3

DCU: Wicks, Namoff, Burch, Janicki, Wallace, Olsen, Gomez, Simms, Pontius, Khumalo (Fred 55), N'Silu (Barklage 86) CLB: Hesmer, Hejduk, Brunner, Iro (Lenhart 46), Padula, Gaven, Carroll, O'Rourke, Ekpo (Burns 80), Schelotto, Moreno

D.C. United made its first-ever trip to the Red Bulls' shiny new Red Bull Arena and found itself in a physical battle keyed by strong defenses. Early chances titled the home side's way, as the Red Bulls used their threatening possession to create several opportunities on goal. Seth Stammler shot from distance in the 15th minute, but the ball whizzed harmlessly wide of the goal. In the 23rd minute, Juan Pablo Angel forced 'keeper Troy Perkins into a leaping save on a 30-yard free kick, and three minutes later a centered pass reached an on-rushing Angel, but D.C.'s Julius James was marking tighty, and Angel only managed to weakly poke his shot wide of the goal. The United attack improved in the second half when Jaine Moreno came off the bench to provide some spark, and he greatly increased the team's share of possession. The best chance for the Black-and-Red came mid-way through the half when Andy Najar combined with Moreno in midfield, opening a lane for himself as he ran toward goad Junfortunately, he was brought down outside the area before he could get a shot off, and referee Silvu Petrescu waved play on. Despite a good battle in the middle of the park, both teams lacked quality in the final third, and it showed as the defenses won out and the game ended socreles. Despite agood battle in the made point united lost the Atlantic Cup trophy due to its loss earlier in the season to the Red Bulls. The clean sheet was Perkins' second of the MLS season for United as he showed signs of returning to top form after a bumpy start.

SCORING SUMMARY

None

MISCONDUCT SUMMARY

NY - Salou Ibrahim (caution; Reckless Foul) 51

GAME STATS

	1111	DC
Total Shots	15	12
Shots on Goal	3	2
Fouls	17	11
Offsides	4	3
Corner Kicks	2	3
Saves	2	3

Referee: Silviu Petresou Referee's Assistants: -Philippe Briere; Eric Proctor 4th Official: Mark Kadlecik Time of Game: 1:51 Weather: Partly Cloudy-and-81 degrees Attendance: 16,239

JULY 15 V. SEATTLE SOUNDERS | L 0-1

WASHINGTON, D.C. | RFK STADIUM

MLS GAME 16 | DCU 3-10-3

DCU: Perkins, McTavish (Cristman 81), Jakovic, James, Graye, Najar, King (Boskovic 72), Simms, Pontius, Moreno (Hernandez 56), Quaranta SEA: Keller, Riley, Parke (Marshall 62), Ianni, Gonzalez, Noonan (Nyassi 88), Sturgis, Seamon (Alonso 73), Zakuani, Levesque, Montero

D.C. United and Seattle Sounders FC have shown a propensity for drama in their brief but eventful history and this meeting at RFK Stadium continued that pattern. On a muggy night in the nation's capital, the two teams traded blows throughout an end-to-end match before Roger Levesque produced a late header off Fredy Montero's execulent cross to give Sounders FC a 1-0 win. Montero was a live wire all night and he started early, drilling a longrange effort just wide of the post only four minutes into the game. United youngster Andy Najar brought the home crowd to its feet minutes later with a long run out of defense that led to a quick exchange with Santino Quaranta, but Najar brought the home crowd to its feet minutes later with a long run out of defense that led to a quick exchange with Santino Quaranta, but Najar couldn't capitalize as his low shot was saved by Kasey Keller. United coach Curt Onalio debuted both of his new signings in the second half, bringing on Argentinean Pablo Hernandez and Montenegrin Branko Boskovici na neffort to get three points. In the 65th minute, Keller spinted out of his box to intercept a long ball to Najar, but Keller lost the race and as he clutched his ankle in apparent pain, Najar laid off a pass for Quaranta, whose chip toward the net was headed off the line by Patrick lann. On the ensuing comer kick, Keller just barely got his body in the way of Hernandez's header and with the ball still lose, a whistle from referee Alex Prus ended the sequence. The heartbreak for D.C. came in the 88th minute whon a turnover allowed Montero to best Jordan Graye to the endline, whore he lifted a cross to the far post for Levesque d ad using header past Parkins for the match-winner.

SCORING SUMMARY

SEA - Roger Levesque 1 (Fredy Montero 7, Sanna Nyassi 1) 89

DO

MISCONDUCT SUMMARY

DC – Julius James (caution; Reckless Tackle) 54 SEA – Leo Gonzalez (caution; Tactical Foul) 85

GAME STATS

DC	26
10	15
5	5
9	12
3	1
3	11
4	5
	10 5 9 3

SEA 15 5 12 1 11 5 Referee: Alex Prus Referee's Assistants: Cyril Madukanya; Brian Poeschel 4th Official: Michael Kennedy Time of Game: 1:51 Weather: Cloudy-and-89 degrees Attendance: 13,716

JULY 18 V. LA GALAXY | L 1-2

WASHINGTON, D.C. | RFK STADIUM

MLS GAME 17 | DCU 3-11-3

DCU: Perkins, McTavish, Jakovic (Talley 69), James, Graye, Najar, King (Boskovic 73), Simms, Pontius (Moreno 46), Quaranta, Hernandez LA: Ricketts, DeLaGarza, Gonzalez, Berhalter, Dunivant, Franklin, Birchall, Juninho (Stephens 62), Donovan, Buddle (Lewis 77), Gordon (Kirovski 89)

The Los Angeles Galaxy snatched three points on Sunday as strikes from Edson Buddle and Landon Donovan gave them a 2-1 victory over D.C. United. United dought gamely but could not overcome the gulf in quality between themselves and the league's frontrumers. It didn't take long for Donovan to threaten Troy Perkins' goal when he curled a shot over the crossbar in the first 80 seconds. United CS's Santino Quaranta created havoc in the Galaxy penalty box with a free kick a few minutes later, but no one could apply the final touch. United came close again when Clyde Simms blocked a Galaxy elaerance and chased the ball into the LA box, clipping high and wide of Donovan Ricketts' goal. Seven minutes before halftime, Franklin hit a pass behind Buddle's run, allowing Stephen King to arrive first. Buddle read King's clearance and took it back into his own path, advancing into the United box. No one could rise quickly enough to keep him from stroking the rebound through Perkins' legs for a 1-0 Galaxy advantage. Quaranta quickly earned a dangerous set piece as the Black-and-Red tried to respond, but Ricketts gloved Hernández's bending free kick. In the 54th minute, Hernández curled in a delivery from the right Hank and, when Buddle mistimed his leap, young Andy Najar took advantage to thump a header past Ricketts for the equalizer. Soon after, Franklin seized a United turnover and took a crack from 20 yards out. James raced over to block but did so with his hands, and LA. was avarded a penalty kick. Donovan rified the sing his niside the right post beyond Perkins' reach. With the exception of a few late set pieces, miscommunication and missed passes handicapped United's offensive chemistry and the Galaxy went on to earn its 12th League victory.

SCORING SUMMARY

LA – Edson Buddle (unassisted) 38 DC – Andy Najar (Pablo Hernandez) 54 LA – Landon Donovan (penalty kick) 58

GAME STATS

	DC	LA
Total Shots	11	11
Shots on Goal	5	5
Fouls	9	15
Offsides	2	6
Corner Kicks	3	0
Saves	2	4

MISCONDUCT SUMMARY

DC – Julius James (caution; Handball) 58 DC – Carey Talley (caution; Reckless Foul) 84

Referee: Jasen Anno Referee's Assistants: Paul Scott; Peter Manikowski 4th Official: Andrew Chapin Time of Game: 1:49 Weather: Partly Cloudy-and-92 degrees Attendance: 17,688

JULY 21 V. HARRISBURG CITY ISLANDERS | W 2-0

BOYDS, MD | MARYLAND SOCCERPLEX

U.S. OPEN CUP OUARTERFINAL

DCU: Hamid, King, McTavish, Talley, Rice, Boskovic (Simms 67), Khumalo, Morsink, Quaranta (Graye 89), Allsopp, Hernandez (Moreno 67) HAR: Cepero, Bixler, Calvano, Ruthven, Thayer, Bloes, Hotchkin, Kasiguran (Moloi 70), Pelletier (Petrasso 79), Noone (Oppong 83), Williams

D.C. United Head Coach Curt Onalfo used a mix of reserves and first-team regulars as the team put aside its struggles in MLS play and advanced to the U.S. Open Cup semifinal with a comprehensive 2-0 quarterfinal victory over the Harrisburg City Islanders. United got a goal from Branko Boskovic in the first minute of the match and kicked on from there, using crisp possession to outwit their USL-2 foes. A Harrisburg defensive error handed In the maximitate or unerinated and backed on thom mere, daming drasp possession to down them 5022 loss. A his holding densities and the second second into the matched is a misplayed clearance allowed Santino Ouaranta to break in on goal alone. His cutback to Boskovic set up the Montenegrin with a clear look at goal from 12 yards out, and he buried his shot from there. Harrisburg created a few chances through midfielder Kai Kaisguran as his glancing header went just while in the 12 his rook advantage of some lax DC some and a few chances through midfielder Kai Kaisguran as his glancing header went just while in the 12 hit minute. He later took advantage of some lax DC s off a half-volley effort, but it went over Bill Hamid's crossbar. Less than two minutes after the restart, United winger Boyzzz Khumalo broke free down the right flank and sized up a far-post cross for teammate Pablo Hernandez, but Khumalo mis-hit his delivery towards the City Islanders' goal, catching Harrisburg goalkeeper Danny Cepero off guard, and the ball floated into the back of the net for a 2-0 D.C. lead. United maintained their domination of possession, and Harrisburg's frustration boiled over in the 75th minute when Tyler Ruthven launched himself into a challenge from behind on Khumalo, earning himself a straight red card. With the visitors a man down, United killed off the game with more possession and advanced to a semifinal date with the Columbus Crew

SCORING SUMMARY

DC - Branko Boskovic (Santino Quaranta) 1 DC - Thabiso Khumalo (Bill Hamid) 47

MISCONDUCT SUMMARY

HAR - Jason Pelletier (caution; Reckless Foul) 23 HAR - JT Noone (caution: Reckless Foul) 33 DC - Barry Rice (caution; Tactical Foul) 62 HAR - Tyler Ruthven (ejection; Dangerous Foul) 75

GAME STATS

GAME STATS		
	DC	HAR
Total Shots	9	8
Shots on Goal	4	6
Fouls	18	11
Offsides	4	1
Corner Kicks	3	3
Saves	3	4

Referee: Hilario Graieda Referee's Assistants: Jason Cullum, Adam Wienckowski 4th Official: Andrew Chapin Time of Game: 1:50 Weather: Clear-and-88 degrees Attendance: 2.089

JULY 24 V. PORTSMOUTH FC | W 4-0

INTERNATIONAL FRIENDLY

WASHINGTON, D.C. | RFK STADIUM

DCU: Perkins (Hamid 46), James, Talley (Morsink 61), Rice, Graye (White 77), Khumalo (Carreiro 46), Quaranta, Simms, Boskovic (King 61), Allsopp (Najar 87), Hernandez (Rivas 67)

PFC: Ashdown (O'Brien 79), Mullins, Ritchie, Ward, Wilson (Martin 69), Brown, Hughes, Pack (Gregory 60), Citfci, Nugent (Ryan 7), Smith

Portsmouth FC visited the nation's capital as the final stop on their preseason tour of North America, and they were run ragged by D.C. United as the home side delivered a 4-0 shellacking keyed by Danny Allsopp's hat trick. United drew first blood in the 21st minute after a delightful turn by winger Boyzzz Khumalo earned a free kick that D.C. used to maximum effect. Argentinean forward Pablo Hernandez curled a left-footed delivery that was met by Allsopp's glancing header at the far post, beating Portsmouth goalkeeper Jamie Ashdown and giving United an early advantage. Pompey should have leveled eight minutes later when unmarked former England international David Nugent met a cross at the near post, but he somehow missed the target. United doubled their lead on the half-hour mark on a quick counterattack as Branko Boskovic's long pass reached Santino Quaranta, who centered for Allsopp at the top of the box. The Australian powered through a challenge and flicked the ball past Ashdown to run the score to 2-0. Less than ten minutes into the second half, Quaranta quarreled with Portsmouth's Hayden Mullins, prompting referee Jorge Gonzalez to show both players a red card. The third United goal was a great team effort as Hernandez beat three Pompey defenders with some magnificent footwork, then fed Jordan Graye on an overlapping run down the left. The rookie fullback's cross was skillfully flicked on by guest player Junior Carreiro to Boskovic at the far post, where it was then centered to a late-arriving Hernandez for a simple tap-in in the 54th minute. Allsopp later notched his hat trick with a breakaway goal in the 65th minute, keeping his cool as Ashdown advanced and slotting his finish past the keeper to make it 4-0.

SCORING SUMMARY

- DC Danny Allsopp (Pablo Hernandez) 21
- DC Danny Allsopp (Santino Quaranta) 31
- DC Pablo Hernandez (Branko Boskovic) 56
- DC Danny Allsopp (Junior Carreiro) 65

- ----

GAME STATS

	DC	POR
Total Shots	17	7
Shots on Goal	7	2
Fouls	18	9
Offsides	3	2
Corner Kicks	2	6
Saves	2	3

MISCONDUCT SUMMARY

PFC - Marc Wilson (caution; Tactical Foul) 21 PFC - Marlon Pack (caution; Reckless Tackle) 36 PFC - Michael Brown (caution; Persistent Infringement) 45 PFC - Hayden Mullins (ejection; Abusive Language) 54 DC - Santino Quaranta (ejection: Abusive Language) 54 DC - Carey Talley (caution; Dissent) 55 DC – Julius James (caution; Reckless Tackle) 89 DC - Julius James (ejection; Violent Conduct) 90

Referee: Jorge Gonzalez Time of Game: 1:50 Weather: Partly Cloudy-and-97 degrees Attendance: 8.987

JULY 31 @ REAL SALT LAKE | L 0-3

SANDY, UT | RIO TINTO STADIUM

MLS GAME 18 | DCU 3-12-3

DCU: Perkins, McTavish (Moreno 78), James, Talley, Burch, Najar, Boskovic, Simms (King 44), Quaranta, Allsopp (Pontius 57), Hernandez RSL: Rimando, Russell, Borchers, Olave, Wingert, Grabavoy (Gonzalez 88), Beckerman, Morales (Williams 71), Johnson, Findley, Saborio (Alexandre 82)

Real Salt Lake returned to its winning ways on Saturday with a 3-0 defeat of D.C. United on a rainy night at Rio Tinto Stadium. RSL came out pressing to score and in the 13th minute made good on their intent. After receiving a long ball from the back, Findley switched the field of play, finding Ned Grabavoy with space on the right. Grabavoy sent Saborio a perfect through ball, and Saborio shot it undermeath D.C. 'Keeper Troy Perkins. United's best chance of the first half came just after the goal. Santino Quaranta sent a cross toward Andy Najar, running toward the post. However, the teenager's header sailed over the bar. D.C. had several opportunities in the second half, particularly through new acquisition Brank obsokvic. The Montenegrin attacker whistled a 20-yard freekick just past the left post in the "scond half, particularly through new acquisition Brank obsokvic. The Montenegrin attacker whistled a 20-yard freekick just past the left post in the 70th minute. As United pushed to equalize in the second half, RSL began to see chances in the open spaces. Findley found a seam behind the defense in the 79th minute and made United pay. The striker received a diagonal ball from Andy Williams and strode with the ball into the right corner of United's area. After a couple of touches, he blasted a low show at the far post. Perking, diving to his left, got a hand on the ball, but he was unable to stop the short, and RSL wenu up 2-0. Real controlled much of the action in the closing minutes, and in the 94th minute afres some craftly passwork, substitute Nelson Gonzalez received a pass, poked the ball around a defender, ran in alone and chipped the ball and over the DC keeper. The ball nestled into the back of the net, completing the 3-0 rout and rejuvenating RSL's intent to challenge the LA Galaxy for honors in the West.

SCORING SUMMARY

RSL – Alvaro Saborio 8 (Ned Grabavoy 1, Robbie Findley 3) 13 RSL – Robbie Findley 4 (Andy Williams 4) 79 RSL – Nelson Gonzalez 1 (Andy Williams 5) 94+

MISCONDUCT SUMMARY

DC – Carey Talley (caution; Dissent) 17 DC – Branko Boskovic (caution; Dissent) 17 RSL – Chris Wingert (caution; Dissent) 58 DC – Andy Najar (caution; Dissent) 67

GAME STATS

GAIVIE STATS		
	RSL	DC
Total Shots	11	11
Shots on Goal	3	3
Fouls	14	10
Offsides	2	6
Corner Kicks	5	3
Saves	0	3

Referee: Ramon Hernandez Referee's Assistants: Anthony Vasoli; Jeff Hosking 4th Official: Yader Reyes Time of Game: 1:51 Weather: Cloudy-and-87 degrees Attendance: 17,719

AUGUST 7 @ NEW ENGLAND REVOLUTION | L 0-1 FOXBOROUGH, MA | GILLETTE STADIUM MLS GAME 20 | DCU 6-4-10

DCU: Hamid, McTavish, James, Talley, Burch, Najar, King, Boskovic (Cristman 69), Quaranta, Pontius, Hernandez NE: Reis, Osei, Barnes, Gibbs, Tierney, Nyassi, Joseph, Phelan, Smith (Linck 80), Schilawski (Stolica 73), Mansally

New England ruined Ben Olsen's debut as D.C. United Head Coach by posting a 1-0 victory at Gillette Stadium, extending New England's unbeaten streak to seven matches and condemning United to a fourth consecutive loss. Both sides struggled to create chances in a static opening. United looked the marginally better of the two, but Pablo Hennandez directed a header straight at Revolution goalkeeper Matt Reis, and Andy Najar scuffed a decent chance wide after opting to use the outside of his boot rather than the inside. New England gradually started to create some chances as the half progressed. Gibbs narrowly headed over the bar from Mansally's corner kick, while Zack Schlinkwski fired wide from distance. Phelab horke the deadlock by heading the Revolution in from three minutes before the break. The New England midfielder notched his first MLS tally, facing no pressure as he nodded home Tierney's direct service from a free kick near the halfway line. United responded after the break but failed to turn their numerous chances into goals. Hernandez fought to control Branko Boskovic's defit through ball in the 56th minute, but the United striker mishith his shot, allowing Reis to kick away the tame attempt. Seven minutes later Chris Pontius was awarded with a low cross squared across the face of goal, but he too failed to divert the ball past Reis. Stephen King later whistled an effort wide from the edge of the penalty area after Santino Quaranta teed him up for a decent chance. United's most desperate miss occurred last as Hernandez served Adam Cristman an enticing ball to the back post, but he former Revolution striker headed the ball wide from the edge of the penalty and held on for the 1-0 victory.

SCORING SUMMARY

NE - Pat Phelan 1 (Chris Tierney 2) 42

MISCONDUCT SUMMARY

NE – Cory Gibbs (caution; Reckless Foul) 30 DC – Pablo Hernandez (caution; Reckless Foul) 70 DC – Carey Talley (caution; Reckless Foul) 89

GAME STATS

	NE	DC
Total Shots	10	13
Shots on Goal	4	6
Fouls	18	21
Offsides	4	0
Corner Kicks	1	4
Saves	6	3

Referee: Terry Vaughn Referee's Assistants: Kermit Quisenberry; Peter Balciunas 4th Official: Lee Suckle Time of Game: 1:53 Weather: Clear-and-77 degrees Attendance: 12,218

AUGUST 14 V. FC DALLAS | L 1-3

MLS GAME 20 | DCU 3-14-3 (MLS)

WASHINGTON, D.C. | RFK STADIUM

DCU: Hamid, McTavish (Pontius 56), James, Talley (Jakovic 53), Burch, Najar, Boskovic (Cristman 77), King, Quaranta, Allsopp, Hernandez DAL: Hartman, Pearce, John, Loyd, Benitez, Harris, Hernandez, Alexander (Guarda 74), Shea (Goncalves 82), Ferreira, Rodriguez (Cunningham 65)

FC Dallas ran their unbeaten streak to 10 games with a 3-1 win over D.C. United at RFK Stadium on Saturday night. The fierce opening minutes set the mood for the entire game. In the 6th minute Dallas winger Brek Shea clattered into Pablo Hernandez some 20 yards from Kevin Hartman's net. Marc Burch blasted a low left-footer around the wall, but Hartman paried the free kick. The physical play continued as FCD frontruner Mitton Rodriware botch based a now letholder alouing the van, but national paned use the table. The physical pay connects as 100 monthliner winnon noutries guez landed a blow to the back of Julius James' head, frawing a yellow card in the 22nd minute. Bill Hamid was tested twice on a Dallas corner kick, first punching away from danger and then cleanly holding Alexander's shot off the rebound. Shortly after the half-hour math United should have gone ahead as striker Danny Allosop dribbled in on Hartman alone, but the veteran keeper deflected the shout wide of his right-hand post. Moments later Shea caught the DC back four in a flat, static line. He spotted Ferreira racing toward the far post, and the Columbian playmaker tapped in the pass for a 10 lead in the 36th minute. Just after halftime, Dallas doubled the score after a controversial sequence. Shea clearly undercut Talley just outside the United box, but play carried on and Dallas continued to attack until Alexander drilled a share finish just inside the left post. United then changed to a three-man defense, and the team's efforts brought reward in the 80th minute. Jair Benitez outstretched his leg to control Santino Quaranta's delivery to Andy Najar, but the FCD defender's touch sent the ball into the net for an own goal to cut the deficit to 2-1. Dallas' victory was soon assured when Cunningham found a clear route to the net, depositing his 128th career goal and icing his team's 3-1 win.

SCORING SUMMARY

DAL - David Ferreira 6 (Brek Shea 4, Eric Alexander 1) 36 DAL - Eric Alexander 1 (Milton Rodriguez 1, David Ferreira 7) 49 DC - Own goal (Jair Benitez) 80 DAL - Jeff Cunningham 7 (unassisted) 92+

MISCONDUCT SUMMARY

DAL - Milton Rodriguez (caution; Unsporting Behavior) 23 DC - Marc Burch (caution: Reckless Tackle) 69

GAME STATS

GAME STATS		
	DC	FCD
Total Shots	7	6
Shots on Goal	4	4
Fouls	12	12
Offsides	2	1
Corner Kicks	4	6
Saves	1	4

Referee: Abiodun Okulaja Referee's Assistants: Jeff Muschik: James Conlee 4th Official: Geoff Gamble Time of Game: 1:54 Weather: Partly cloudy and 81 degrees Attendance: 12 474

AUGUST 22 V. PHILADELPHIA UNION | W 2-0

WASHINGTON, D.C. | RFK STADIUM

MLS GAME 21 | DCU 4-14-3

DCU: Hamid, Zavner, Jakovic, James, Burch, Najar, Boskovic (King 65), Simms (Morsink 78), Quaranta, Allsonn (Moreno 83), Hernandez PHI: Seitz, Gonzalez, Califf, Orozco Fiscal, Jordan Harvey, Le Toux, Coudet (Nakazawa 59), Miglioranzi, Fred (Zimmerman 69), Moreno (Mapp 16), Mwanga.

D.C. United finally ended their string of misfortune on Sunday with a 2-0 victory over the Philadelphia Union to snare their first league win in more than two months. The Union nearly opened the scoring in the 7th minute when Sebastien Le Toux sturg goalkeeper Bill Hamid's fingers with a sharp half-volley. In the 22nd minute. United provoked a dreadful error from the Philly defense to draw first blood. Dejan Jakovic advanced out of the back and played Andy Najar into space down the right flank. The young Honduran's low cross to the back post caught Union center back Danny Califf who played the ball as he fell, sending it to Allsopp just outside the six-yard box. The Australian touched the ball past Seitz to give United a 1-0 lead. Moments after the goal, the skies darkened, the rain drenched the stadium and the turf turned treacherous. Union adapted more rapidly and held possession in the final stages of the first half. Califf sent a header toward the net off a 42nd-minute corner kick, but the shot was unwittingly blocked by teammate Fred. United doubled their advantage in the 62nd minute when Santino Quaranta set Najar loose down the right side and the teenager sent in another threatening low center pass. Striker Milton Hernandez stepped over the cross, freeing Allsopp to settle the ball and drill a left-footed finish into the right side of the net for his fourth goal of the season. United nearly added a third in the 77th minute when Hernandez knocked a close-range finish past Seitz, but the Argentine's strike was called offside and the 2-0 lead stood as the final. The victory snapped United's eight-game winless streak and gave interim coach Ben Olsen his first win since taking the reins from Curt Onalfo.

SCORING SUMMARY

DC - Danny Allsopp 3 (unassisted) 22 DC - Danny Allsopp 4 (Andy Najar 1) 63

> - -----

GAME STATS

	DC	PHI
Total Shots	8	10
Shots on Goal	6	3
Fouls	13	9
Offsides	3	1
Corner Kicks	2	6
Saves	3	4

MISCONDUCT SUMMARY

DC - Jed Zayner (caution; Reckless Foul) 70 DC - Julius James (caution; Tactical Foul) 92+

Referee: Alex Prus Referee's Assistants: Craig Lowry; Eric Proctor 4th Official: Jorge Gonzalez Time of Game: 1:52 Weather: Cloudy and 83 degrees Attendance: 12,165

AUGUST 29 @ CHIVAS USA | L 0-1

CARSON, CA | THE HOME DEPOT CENTER

MLS GAME 22 | DCU 4-15-3

DCU: Perkins, Zayner (Pontius 78), Rice (James 46), Jakovic, Graye, Quaranta, King, Morsink, Boskovic, Cristman (Najar 57), Moreno CHV: Thornton, Trujillo, Delgado, Umana, Jazic, Espinoza (Lahoud 71), Saragosa, Nagamura, Bornstein, Braun (Zemanski 89), Maldonado (Gordon 46)

Chivas USA got a much-needed win on Sunday evening, using the eighth goal of the season from striker Justin Braun and just enough defense to hold D.C. United at bay for a 1-0 victory at the Home Depot Center. The match saw another strong performance from Braun, who continued a break-out season in his third year in the league. The 23 year-old's latest highlight came in the 13th minute, after teammate Ante Jazic collected a short pass Gat setsor in the timat year in the tenegue? The 23 year-bit statist' ingring fractional interments where the immater are iteminated with back Concertain a static target of the and the static target of the static target or the ingline. The Obeat field une lead traines to Veterain gualeeeper 2201 monitor and an Uniced younge of the first real monitor 2000. Santino Quaranta is defined as that the bounced first of the crossbar them off Thornton's leg out of play for a comer tack. The save of the night belonged to Chivas USA defender Mariano Truillo, however, who in the 6fort was cleared by Truillo, narrowly thwarting what would have been the The MLS of the discussion of the real work of the night equal to the save of the night. The increasing of skipped a league's all-time is denoted back, but the effort values of year and year of the provide the value of the provide the value of the va

SCORING SUMMARY

CHV - Justin Braun 8 (Ante Jazic 1) 13

MISCONDUCT SUMMARY

DC - Kurt Morsink (caution: Beckless Tackle) 31 CHV - Marcelo Saragosa (caution: Reckless Tackle) 72 CHV - Justin Braun (caution; Reckless Foul) 73 DC - Andy Najar (caution; Reckless Tackle) 84

GAME STATS

GAIVIE STATS		
	CHV	DC
Total Shots	9	13
Shots on Goal	3	3
Fouls	13	8
Offsides	4	1
Corner Kicks	2	9
Saves	3	2

Referee: Kevin Stott Referee's Assistants: Ian Anderson; Chris Strickland 4th Official: Ricardo Salazar Time of Game: 1:53 Weather: Clear-and-67 decrees Attendance: 12 517

SEPTEMBER 1 V. COLUMBUS CREW | L 1-2

WASHINGTON, D.C. | RFK STADIUM

U.S. OPEN CUP SEMIFINALS | DCU 4-1-0 (USOC)

DCU: Hamid, McTavish (Moreno 99), Jakovic, James (Talley 90), Burch, Najar, King, Simms, Quaranta, Allsonn (Grave 72), Hernandez CLB: Gruenebaum, Hejduk, Iro, Marshall, O'Rourke (Duka 68), Gaven, Carroll, Moffat (Burns 78), Padula (Garey 68), Barros Schelotto, Lenhart.

Late drama left D.C. United despondent on Wednesday night as the Columbus Crew staged a stunning comeback to advance to the U.S. Open Cup final with a 2-1 victory at RFK Stadium. United started strong and broke through early in the game, earning a penalty kick in the 12th minute. Andy lice sent Pablo Hernandez to the ground in a clumsy challenge inside the box, and Hernandez whistled the ball into the lower right comer on the ensuing spot kick, giving United a 1-0 advantage. The game became increasingly antagonistic as yellow cards were issued to Devon McTavish, Dejan Jakovic and Crew coach Robert Warzycha. In the 59th minute, Hemandez tangled with Danny O'Rourke at midfield and kicked out at the Crew midfielder, prompting an enraged O'Rourke to face up to the Argentinean, resulting in a red card for Hemandez and a yellow for O'Rourke. After a few subsitutions in the 71st minute, Eddie Gaven chased a through ball, but D.C. keeper Bill Hamid denied the effort. Andy Najar came close in the 79th minute with a knuckling shot, but Gruenebaum prevailed. United tried to kill time but fell one minute short. Iro gathered a high ball at the edge of the six-yard box and poked a low drive that Marc Burch deflected past Hamid into his own net in the 89th minute to send the match into overtime. In the 98th minute Steven Lenhart maneuvered deep into the box past Carey Talley before being taken down from behind by the United defender. Talley received a caution, allowing Schelotto to hammer a PK into the roof of the net for a 2-1 Crew lead. Jakovic came close to equalizing the score, but his close range shot soared over the bar, ending the game with a 2-1 Crew victory.

SCORING SUMMARY

DC - Pablo Hernandez (penalty kick) 13 CLB - Own Goal (Marc Burch) 89 CLB - Guillermo Barros Schelotto (penalty kick) 98

GAME STATS

	DC	CLB
Total Shots	12	11
Shots on Goal	4	6
Fouls	12	13
Offsides	1	7
Corner Kicks	4	2
Saves	5	3

MISCONDUCT SUMMARY

DC - Devon McTavish (caution; Reckless Foul) 26 DC - Dejan Jakovic (caution; Reckless Foul) 34 DC - Pablo Hernandez (caution; Serious Foul Play) 59 CLB - Danny O'Rourke (caution; Unsporting Behavior) 59 CLB - Steven Lenhart (caution: Reckless Foul) 96 DC - Carey Talley (caution; Reckless Tackle) 97

Referee: Chris Penso Referee's Assistants: Sean Hurd; Cyril Madukanya 4th Official: Jeff Gontarek Time of Game: 2:32 Weather: Clear-and-91 degrees Attendance: 3.411

SEPTEMBER 4 V. COLUMBUS CREW | L 0-1

WASHINGTON, D.C. | RFK STADIUM

MLS GAME 23 | DCU 4-16-3

DCU: Hamid, Zayner, James, Graye, Najar, Simms, Morsink (McTavish 87), King, Quaranta, Allsopp (Moreno 60), Hernandez CLB: Hesmer, Padula (Francis 30), Marshall, Iro, O'Rourke, Gaven, Carroll, Burns, Duka (Garey 77), Lenhart, Barros Schelotto (Mendoza 89)

Though it was their fourth match in 12 days, the Columbus Crew made light of D.C. United with a 1-0 win at RFK Stadium on Saturday night to keep themselves at the top of the Eastern Conference standings. Columbus were handed their lead by a first-half mistake from D.C. netminder Bill Hamid. The D.C. attack delivered an underwhelming display that resulted in their 15th shutout of the season, tying the league record held by Toronto FC. United created the first opportunity of the game six minutes in when Santino Quaranta crossed to Danny Allsopp, but the Australian striker's header flashed over the crossbar. Allsopp was teed up again in the 20th minute, but was unable to reach Andy Najar's low cross in front of goal. Three minutes later, however, a gaffe from Hamid gifted the visitors a lead against the run of play. Under pressure from Barros Schelotto, the 19-year-old goalkeeper muffed a back pass, then whiffed on a half-volleyed clearance. The Crew's Argentine maestro then side-footed his shot into the net. Ben Ölsen's team responded vigorously, but their attacking limitations continued to reveal themselves as the final, telling pass failed to materialize. Their struggles were compounded by the Crew backline's consistent shape. The Black-and-Red attack was unable to direct a single shot on goal over the 90 minutes, even after 0 lsen turned to veteran Jaime Moreno in search of a second-half spark. Crew striker Steven Lenhart heckled United's defenders all night, winning more than his share of headers. Lenhart and Schelotto together combined for a second Crew goal in the 79th minute, but Lenhart's shot was high. However, one goal was all the Crew needed to secure the win.

SCORING SUMMARY

CLB - Guillermo Barros Schelotto 7 (unassisted) 23

MISCONDUCT SUMMARY

DC - Pablo Hernandez (caution; Reckless Foul) 46+ CLB - Shaun Francis (caution: Reckless Tackle) 47 DC - Jordan Graye (caution; Tactical Foul) 57 CLB - Dilly Duka (caution; Reckless Foul) 58

GAME STATS

GAME STATS		
	DC	CLB
Total Shots	8	9
Shots on Goal	0	2
Fouls	10	12
Offsides	2	4
Corner Kicks	4	4
Saves	1	0

Referee: Hilario Graieda Referee's Assistants: Craig Lowry; Brian Poeschel 4th Official: Jeff Gontarek Time of Game: 1:49 Weather: Clear-and-79 degrees Attendance: 12 075

SEPTEMBER 11 @ TORONTO FC | W 1-0

TORONTO, ON | BMO FIELD

MLS GAME 24 | DCU 5-16-3

DCU: Perkins, Grave, Jakovic, James, Zavner, Quaranta, Morsink, Najar (Talley 89), King, Allsonn, Hernandez (Boskovic 72) TOR: Frei, Hscanovics (LaBrocca 46), Attakora, Cann, Garcia, De Rosario, de Guzman, Mista, Gargan, Saric (Nane 62), Santos (White 69)

Julius James burned his former team by scoring late in the second half to lead D.C. United past Toronto FC, 1-0, on Saturday to dent TFC's playoff aspirations. Fighting for the final playoff spot, hosts Toronto couldn't find a goal against the league's worst team. James, a former TFC defender, gathered a losse ball in the penalty area following a free kick before turning and driving a left-footer past goalkeeper Stefan Frei. DC continued their all-time domination of TFC, stretching their record over the Reds to 6-2-1. It was United interim coach Ben Olsen's second win in six games since tak-ing over from Curt Onafio. Toronto's captain Dwayne De Rosario showed a sense of urgency from the start, nearly scoring in the fourth minute when he drove through five players and fired a shot of the goalpost, signaling the start of an open game. United, led by the strike duo of Pablo Hernández and Danny Allsopp, gave Toronto problems all afternoon. In the 34th minute, Hernández nearly caught TFC napping on a corner. Frei got a hand on the effort before defender Nana Attakora headed clear. Allsopp then gained possession, but sent a blast over the goal. Four minutes later, Allsopp and Hernández combined on a give-and-go before Frei saved Allsop's close-range shot. United's best chance to break the deadlock came two minutes into the second half when Santino Quaranta and Andy Najar came in on Frei, but Quaranta couldn't direct Najar's serve into an open goal. Maicon Santos's return to the starting lineup benefited Toronto's offense. The Brazilian helped open up the field, and in the 36th minute he nearly scored after collecting a pass from De Rosario, but his left-footed drive went just over the crossbar. TFC had a couple of chances toward the end, but United held on for a 1-0 win.

SCORING SUMMARY

DC - Julius James 1 (unassisted) 81

MISCONDUCT SUMMARY

TOR - Julian de Guzman (caution; Reckless Tackle) 53

GAME STATS

Total Shots	9	10
Shots on Goal	1	3
Fouls	9	9
Offsides	5	5
Corner Kicks	2	6
Saves	2	1

Referee: Michael Kennedy Referee's Assistants: Paul Scott; Chris Strickland 4th Official: Geoff Gamble Time of Game: 1:52 Weather: Clear-and-68 degrees Attendance: 20,395

SEPTEMBER 18 @ LOS ANGELES GALAXY | L 1-2

CARSON, CA | HOME DEPOT CENTER

MLS GAME 25 | DCU 5-17-3

DCU: Perkins, Graye, James, Jakovic, Zayner, Najar, Morsink (Varela 89), King (Boskovic 46), Quaranta, Allsopp (Simms 78), Hernandez LA: Ricketts, Franklin, Gonzalez, Marshall, Dunivant, Donovan, Juninho (Bowen 78), Kovalenko, Cazumba (Lewis 63), Buddle, Kirovski (Beckham 53)

The Galaxy averted disaster with a pair of late goals as they beat D.C. United 2-1 at Home Depot Center on Saturday night. D.C. United werer supposed to make things too difficult for the league-leading Galaxy, but the visitors had just as many scoring opportunities in the first half as the hosts. Just five minutes in, Danny Allsopp pushed a 20-yard shot just wide of goal. Los Angeles tested Troy Perkins a handful of times but the keeper responded with three first-half saves. Galaxy keeper Donovan Ricketts, meanwhile, nearly gave away a goal when D.C.'s Pablo Hernández fired a left-footed 22-yard shot on the Jamaican international, who dived to make the save; Ricketts stopped the ball initially but it bounced underneath him and hit the post before he scrambled to stop the ball on the goal line. Early in the second half, the Galaxy tried to add some energy to the match. With David Beckham on the field, LA looked more energetic as he tried to send long balls over D.C.'s defense. Even with the infusion of energy, the Calaxy still surrendered a goal. Santino Quaranta received a ball from Andy Najar at the top of the Galaxy's penalty area and fed it to Hernandez, who caromed a shot off Ricketts' chest. The ball bounced back toward Najar, who tucked the ball in the right corner of the net to establish a 1-0 advantage. However, the Galaxy bounced back in the 81 st minute as Donovan pounced on a loose ball, got past Perkins and slipped the ball into an empty net. Five minutes later, Tristan Bowen crossed the ball in from the right. The ball bounced toward Donovan, who headed the ball just inside the right post to end the game with a 2-0 Galaxy victory.

SCORING SUMMARY

DC - Andy Najar 4 (unassisted) 60 LA - Landon Donovan 6 (unassisted) 81 LA - Landon Donovan 7 (Tristan Bowen 2, Sean Franklin 6) 86

MISCONDUCT SUMMARY

LA - Omar Gonzalez (caution; Tactical Foul) 39 LA - Yohance Marshall (caution: Reckless Foul) 62 I A - Landon Donovan (caution: Delaving a Restart) 87

GAME STATS

	DC	LA
Total Shots	11	14
Shots on Goal	7	6
Fouls	13	10
Offsides	6	3
Corner Kicks	3	0
Saves	5	5

Beferee: Baldomero Toledo Referee's Assistants: Craig Lowry; C.J. Morgante 4th Official: Ricardo Salazar Time of Game: 1:51 Weather: Clear-and-63 degrees Attendance: 20.094

SEPTEMBER 25 V. HOUSTON DYNAMO | L 1-3 MLS GAME 26 | DCU 5-18-3

WASHINGTON D.C. | BEK STADIUM

DCU: Perkins, McTavish (Carreiro 83), James, Jakovic, Zavner, Naiar, Boskovic, Morsink, Quaranta, Allsopp (Varela 74), Hernandez HOU: Onstad, Mulrooney (Cruz 69), Serioux, Cochrane (Robinson 63), Hainault, Ashe, Palmer, Cameron, Davis, Ching, Ngwenya (Oduro 59)

The Houston Dynamo mounted an impressive comeback to beat D.C. United, 3-1, at RFK Stadium on Saturday night. Houston produced three unanswered goals in the second half as United proved unable to maintain their first half lead, marking the latest of many times that D.C. have blown leads in the final stages. Andy Najar opened the scoring on a fine solo effort in the 29th minute. Santino Quaranta blasted a cross-field ball to Najar, In the initial stages. Andly Najal openfet the second of the source staff initiate. Samitima Cultarities based a does nield ball to Najal, who slashed past Andrew Hainault and Adrian Serioux before depositing a left-footed finish into the roof of the net past goalkeeper Pat Onstad. With the strike, his fifth in MLS play, Najar tied the United club record for goals scored by a rookie, a mark jointly held by Quaranta and Freddy Adu. D.C. main-tained their superiority after the break as first Pablo Hermandez, then Danny Allsopp directed headers over the bar. United nearly doubled the score on the hour mark when Hernandez forced a diving parry from Onstad and Allsopp stroked home the rebound, but the offside flag shot up. Houston's Richard Multiconey drove a cross over Perkins to the back post where the ball clanged off Davis' shin. The poor touch hit a wrong-footed United defender Devin McTavish and dribbled into the net to draw Houston level. In the 70th minute Cameron latched onto a well-hit free kick delivery and denaped bern miled header in the net. The game's convolusion rest: in the Youn Inter You

SCORING SUMMARY

DC - Andy Najar 5 (Santino Quaranta 2) 29 HOU - Own goal (Devon McTavish) 66 HOU - Geoff Cameron 2 (Brad Davis 9) 70 HOU - Dominic Oduro 4 (Brian Ching 3, Lovel Palmer 1) 100+

GAME STATS

GAIVIE STATS		
	DC	HOU
Total Shots	15	13
Shots on Goal	5	5
Fouls	13	8
Offsides	5	3
Corner Kicks	6	5
Saves	3	4

MISCONDUCT SUMMARY

HOU - Ryan Cochrane (caution; Dissent) 29 DC - Andy Najar (caution; Reckless Tackle) 69 DC - Jed Zayner (caution; Reckless Foul) 79 HOU - Brad Davis (caution; Delaying a Restart) 82 DC - Julius James (caution; Reckless Tackle) 89 HOU - Geoff Cameron (caution: Reckless Foul) 93+

Referee: Alex Prus Referee's Assistants: George Gansner; Adam Wienckowski 4th Official: Landis Wiley Time of Game: 1:58 Weather: Partly cloudy and 85 degrees Attendance: 13,828

OCTOBER 2 @ COLORADO RAPIDS | W 1-0 COMMERCE CITY, CO | DICK'S SPORTING GOODS PARK

MLS GAME 27 | DCU 6-18-3

DCU: Perkins, Graye, McTavish, Jakovic, Zayner, Najar, Morsink, Boskovic, Quaranta, Allsopp (Varela 60), Hernandez (Carreiro 89) COL: Pickens, Kimura, Palguta, Moor, Earls, Mullan (Smith 60), Mastroeni, Larentowicz, Thompson (Lopez 71), Kandji (Cummings 60), Casey

The league's bottom team, D.C. United, came to Colorado on Saturday night, a place where they hadn't won in more than a decade, and took three points off a Rapids side that had won their last five games at home. A Danny Allsopp goal right at the end of the first half was enough to secure a rare victory for D.C. The home side's first half performance was flat and they failed to create many chances. Central defender Drew Moor came closest with a shot that was cleared by D.C.'s Kurt Morsnik in the eighth minute. DC creates many cleares, Cerulia defender Loredwin to the first 45, but were constantly thwarted by D.C.'s Kurt Morsnik in the eighth minute. DC created more scoring opportunities than Colorado the first 45, but were constantly thwarted by goalkeeper Matt Pickens. In the 23rd minute, United's Santino Quaranta sent a ball into the box to Pablo Hernandez, who tried to chip Pickens, but the 'keeper tipped the ball over the creasbar. Near the end of the half. Alloop intercepted a poor pass from Colorado who use to camp relatest, but use keeper tupped in the bus over the bussear. Near the end of the trans shadpoint into build bus points build bui D.C. goalkeeper Troy Perkins. In the 84th minute, second half substitute Omar Cummings received a Kosuke Minura cross, but couldn't hit the net to equalize. Two minutes later, Moor missed the best chance of the night from a corner as he screwed the perfectly placed ball just wide of the net. Despite the result, Colorado remained in seventh place, still good for a playoff berth.

SCORING SUMMARY

DC - Danny Allsopp 5 (Andy Najar 2) 47+

MISCONDUCT SUMMARY

COL - Scott Palguta (caution; Tactical Foul) 15 DC - Devin McTavish (caution: Tactical Foul) 74 DC - Andy Najar (caution; Delaying a Restart) 85

GAME STATS

GAME STATS		
	COL	DC
Total Shots	10	11
Shots on Goal	3	3
Fouls	9	10
Offsides	1	2
Corner Kicks	5	6
Saves	2	3

Referee: Michael Kennedy Referee's Assistants: Chris Strickland; Paul Scott 4th Official: Terry Vaughn Time of Game: 1:51 Weather: Partly cloudy and 70 degrees Attendance: 15 478

OCTOBER 9 V. SAN JOSE EARTHQUAKES | L 0-2

WASHINGTON, D.C. | RFK STADIUM

MLS GAME 28 | DCU 6-19-3

DCU: Wicks, Namoff, Simms, James (John 62), Quaranta (Fred 85), Gomez (Olsen 46), McTavish, Wallace, Pontius, Emilio, Moreno KCW: Hartman, Leathers, Besler, Conrad, Harrington, Lopez, Hirsig (Zusi 78), Jewsbury, Gomez (Myers 46), Arnaud (Hercegfalvi 69), Wolff

The San Jose Earthquakes secured their playoff spot with a 2-0 victory over D.C. United at RFK Stadium on Saturday night. United were badly shorthanded due to injuries, international call-ups and a yellow-card suspension for Andy Najar, and it showed in their performance. To further complicate matters, both teams played nearly the entire match a man short after Jaime Moreno and Brandon McDonald were ejected for exchanging blows in the opening minutes. The early dismissals created space for both teams, as the home side responded more proactively with plenty of probing possession. Santino Quaranta blasted the ball from nearly 30 yards out in the 32nd minute, but netminder Jon Busch comfortably saved it. Minutes possession: an international construction before the beam of internation so years but in the Schrid International the international by several of Annates before halfitmer, San Jose went ahead with considerable help from the United back line. Standing just outside his own six-yard box, D.C. defender Jordan Graye allowed a cross to bounce over his head and fail to Wondolowski, who cracked a fine finish over United 'keeper Troy Perkins' right shoulder into the near upper corner to hand the Quakes a 1-0 lead. The visitors quickly finished off the game in the second half when Wondolowski took advantage of another D.C. mishap to fire home his second of the night. United alumnus Bobby Convey drew Perkins off his line with a cross from the left, but the goalkeeper charged into a crowd of bodies and knocked the ball to the far post, where Wondolowski was ready to stroke a half-vollev inside the post to double his team's lead. United came close in the 76th, but Pablo Hernandez missed out on several decent chances as his team tried to get back into the game. The Black-and-Red could not find the net before the final whistle, handing San Jose a vital road win that delivered them into the postseasor

SCORING SUMMARY

SJ - Chris Wondolowski 13 (Tim Ward) 45 SJ - Chris Wondolowski 14 (unassisted) 55

MISCONDUCT SUMMARY

SJ - Khari Stephenson (caution; Reckless Foul) 3 DC - Jaime Moreno (ejection; Violent Conduct) 8 SJ - Brandon McDonald (ejection; Violent Conduct) 8

GAME STATS

	DC	SJ	
Total Shots	10	11	
Shots on Goal	6	4	
Fouls	10	12	
Offsides	3	2	
Corner Kicks	8	3	
Saves	2	6	

Referee: Alex Prus Referee's Assistants: George Gansner; Adam Wienckowski 4th Official: Hilario Grajeda Time of Game: 1:52 Weather: Clear-and-76 degrees Attendance: 14,822

OCTOBER 16 @ CHICAGO FIRE | T 0-0

BRIDGEVIEW, IL | TOYOTA PARK

MLS GAME 29 | DCU 6-19-4

DCU: Perkins, McTavish, James (Simms 84), Jakovic, Zayner, Najar, Morsink, King (Boskovic 78), Quaranta, Allsopp, Hernandez (Varela 68) CHI: Dykstra, Kinney, Watson-Siriboe, Conde, Umanzor, Ristic (Bone 62), Lowry, Pause, Pappa (Ljungberg 46), Nyarko, McBride (Carr 89)

Brian McBride couldn't quite get a win in his final match at Toyota Park, as his Chicago Fire played visiting D.C. United to a scoreless draw Saturday afternoon. The retiring forward played 88 minutes up top before coming off to a rousing standing ovation. Before that, though, McBride nearly sent the Toyota Park fans into momentary hysterics in the 15th minute, when he collected Bratislav Ristic's through ball and buried a shot inside the right post. However, the assistant referee's flag was up for offside, nullifying the goal. McBride came close again just before halftime, but the vet couldn't get his flick header on frame, whizzing his shot just wide of the left post. Though most of the attention was focused on McBride, it was the two goalkeepers—Andrew Dykstra and Troy Perkins—who were the stars of the match. Dykstra made a nice save to keep United off the board in the 48th minute, stuffing Stephen King's left-footed shot with a fine reaction stop. Dykstra and defender Wilman Conde combined to save what would Four manace, storm and polynom register of the storm strict with a monotone constraint and a storm and a storm store storm store storm store storm store storm store 12-yard shot. In the end, neither side was able to break through.

SCORING SUMMARY

None

MISCONDUCT SUMMARY

DC - Santino Quaranta (caution; Unsporting Behavior) 5 CHI - Wilman Conde (caution; Persistent Infringement) 37

GAME STATS

GAIVIE STATS		
	CHI	DC
Total Shots	12	13
Shots on Goal	4	4
Fouls	11	14
Offsides	2	0
Corner Kicks	4	6
Saves	4	4

Referee: Mark Geiger Referee's Assistants: Corev Rockwell: Daniel Belleau 4th Official: Abiodun Okulaja Time of Game: 1:51 Weather: Sunny-and-70 degrees Attendance: 19.056

OCTOBER 23 V. TORONTO FC | L 2-3

WASHINGTON, D.C. | RFK STADIUM

MLS GAME 30 | DCU 6-20-4

DCU: Perkins, McTavish, James, Jakovic, Grave, Naiar, Boskovic, Morsink (King 74), Quaranta, Hernandez (Varela 76), Moreno (Allsopp 82) TOR: Kocic, Garcia, Attakora, Harden, Gargan, Lindsay, de Guzman, Peterson (Gala 85), LaBrocca, De Rosario, Santos (Henry 90)

Although Saturday's 3-2 final result at RFK Stadium belonged to Toronto FC, no one could deny that the night belonged to Jaime Moreno, who was honored by MLS commissioner Don Garber and a parade of stars and notables. Then, as if it was scripted, United surged forward and scored one minute in. Devon McTavish hit a low cross to Pablo Hernández, whose shot was blocked by Milos Kocic only to bounce into Santino Quaranta's path. United maintained possession, but the visitors hauled themselves back into the match with a 23rd minute equalizer. Maicon Santos took a pass from Nick LaBrocca and drifted into the D.C. box to drill the ball inside the far post. A few minutes later, Perkins hit a quick drop kick to Moreno, who sped trock self-occer and/ammed into the Doc. book to be init the bain the bain self and the family and the bain self and the second half, Toronto drew level. LaBrocca lofted a long free kick into the United box and De Rosario looped a simple header into the upper corner to Turn the score to 2-2. In the 65th minute, De Rosario gave the Reds their first lead with a simple tap-in at the far post. That certainly put a damper on United's festive evening, though Moreno was given a hero's ovation when he made way for Danny Allsopp in the 81st minute. TFC salted away the win drawing a close to a difficult season for both clubs.

SCORING SUMMARY

DC - Santino Quaranta 2 (unassisted) 2 TOR - Maicon Santos 4 (Nick LaBrocca 5) 23 DC - Jaime Moreno 2 (penalty kick) 39 TOR - Dwavne De Rosario 14 (Nick LaBrocca 6) 48 TOR - Dwayne De Rosario 15 (Jacob Peterson 2, Nicholas Lindsay 3) 65

GAME STATS

GAME STATS		
	DC	TOR
Total Shots	16	7
Shots on Goal	7	4
Fouls	11	15
Offsides	2	5
Corner Kicks	4	2
Saves	1	5

MISCONDUCT SUMMARY

TOR - Julian de Guzman (caution; Handball) 38 DC - Julius James (caution; Goalkeeper Interference) 56 TOR - Nicholas Lindsay (caution; Reckless Foul) 63

Referee: Silviu Petrescu Referee's Assistants: Philippe Briere; Jason Cullum 4th Official: Geoff Gamble Time of Game: 1:54 Weather: Partly Cloudy and 64 degrees Attendance: 18,071

HISTORY

2009 MLS LINEUPS

3/22 @ Los Angeles Galaxy D 2-2 I DCU 0-0-1 Wicks Namoff Jakovic Janicki Wallace IA 62 McTavish (Burch 79) Gomez IG 44) (Jacobson 83) Simms Olsen (Khumalo 72) Emilio Pontius (FG 62)

4/26 @ New York Red Bulls W 3-2 I DCU 2-1-3 Crayton Jakovic Burch [A 91+] Quaranta [A 21, 90] Fred (Barklage 61) Olsen (Jacobson 50) Simms Wallace [G 21] (Khumalo 81 [A 91+]) Pontius [A 90, G 91+] Emilio [G 90]

5/23 v. Real Salt Lake T 0-0 I DCU 3-1-7 Wicks Namoff Jakovic Burch Gomez Jacobson Simms Fred (Wallace 61) Moreno (Pontius 46) Quaranta Emilio (N'Silu 70)

6/20 @ Colorado Rapids L0-3 I DCU 5-3-8 Wicks Janicki (Khumalo 46) Jakovic John Namoff Gomez Olsen (IV:Silu 64) Simms Wallace (McTavish 64) Pontius Quaranta

8/15 @ Toronto FC L 0-2 I DCU 6-5-10 Wicks Burch Jakovic DiRaimondo (Jacobson 46) Fred (Moreno 65) Gomez Emilio Emilio Simms Wallace Quaranta Namoff (James 76)

9/12 v. Seattle Sounders FC L1-2 I DCU 8-6-12 Wicks John Fred (Pontius 53) Olsen (Jacobson 83) Simms Wallace (5 54] Moreno (Gomez 83) Quaranta Emilio 3/28 v. Chicago Fire D 1-1 | DCU 0-0-2 Wicks Namoff Jakovic Burch Pontius Gomez (Barklage 86) Olsen Simms Wallace Emilio [6 7] Moreno (Doe 65)

5/2 v, FC Dallas W 2-1 | DCU 3-1-3 Kocic Jakovic Burch Pontius Olsen (Gomez 58 (A 66)) Quaranta Simms Wallace Emilio (Janicki 84) Moreno [G 56, 66] (Jacobson 74)

5/30 @ New England Revolution L1-2 I DCU 3-2-7 Wicks Burch Jakovic Fred IG 38] (Moreno 78) Jacobson (McTavish 61) Emilio JA 36] (N'Silu 64) Pontius Simms Wallace Quaranta Namoff

7/4 @ Columbus Crew T 1-1 | DCU 5-3-9 Wicks Namoff Burch Wallace Olsen Gomez [G 33] Simms Pontius Khumalo (Fred 55) N'Silu (Barklage 86)

8/22 v. Los Angeles Galaxy D 00 I DCU 6-5-1 Wicks Namoff Jakovic Burch Fred (Jacobson 83) Gomez (Moreno 51) Olsen (Pontius 69) Simms Wallace Emilio Quaranta

9/27 v. San Jose Earthquakes Larthquakes Larthquakes James Burch (Gomez 76) Vaughn Wallace Simms Pontius (A 26) Guaranta Olsen (A 26) Emilio Moreno (G 26) (Khumalo 78) 4/4 v. Houston Dynamo D 1-0 I DCU 1-0-2 Crayton Jakovic Burch Pontius Gomez (Fred 57) Olsen (Janicki 79) Simms Wallace Emilio [G 47] N'Silu (Moreno 65 [E 71])

5/6 @ Kansas City Wizards D 1-1 | DCU 3-1-4 Crayton Namolf Janicki John Wallace [G 27] Barklage (Gomez 61) Jacobson Guaranta [A 27] Moreno [A 27] (Khumalo 87) Pontius (Emilio 46)

6/4 v. New York Red Bulls Wr 2-0 1 DCU 4-2-7 Wicks Burch Pontius Fred [A 36] Simms Widlace Emilio [A 36, E 64] (Moreno 63 [S 93-1]) N'Silu (Gomez 46) Quaranta [G 36] (McTavish 58)

7/18 v. Colorado Rapids W 3-1 I DCU 6-3-9 Wicks Namoff [OG 14, G 56] Janicki Burch Pontius Gomez [A 56, 61] Olsen Gomez [A 56, 61] Olsen Fred [A 61] (Wallace 68) Emilio [G 61] Khumalo (Moreno 46 [G 47])

8/29 @ Chicago Fire Wirbo I DCU 7-5-11 Wicks Burch James Jakovic Fred (Wallace 83) Gomez [A 11] (Moreno 62) Emilio Olsen Simms Quaranta (Pontius 72) Namoff [G 11]

10/3 v. Chivas USA L 0-2 I DCU 8-8-12 Kocic [06 32] James Burch (Emilio 62) Jakovic Vaughn Simms Olsen [E 65] Ouaranta Khumalo (Fred 46) Gomez (Moreno 43) Pontius 4/11 @ Real Salt Lake L 1-2 I DCU 1-1-2 Crayton Namoff Jakovic Burch Fred [A 38] (McTavish 69) Gomez (Deo 76) Jacobson Jacobson Simms Wallace (Ouaranta 82) Pontius [A 38] Emilio [G 38]

5/9 v. Toronto FC D 3-3 I DCU 3-1-5 Kocio McTavish (Pontius 74 (G 86)) Burch Fred (A 9) (Ouarante 59 (A 86)) Gomez Simms Wallace (A 9, 86) Emilio N Silu (G 9) (Moreno 64 (G 92+1))

6/13 v. Chicago Fire Wicks Wicks Jakovic Burch Fred (Khumalo 78) Gomez (G 41) (John 85) Simms Wallace Moreno (G 24) (N'Silu 39) Pontius Quaranta

7/25 @ San Jose Earthquakes D 2-2 I DCU 6-3-10 Wicks Burch Jakovic Namoff Fred Wallace Gomez [G 3, 21] Jacobson (Moreno 55) Olsen (Szetela 73) Emilio (McTavish 85) Pontius

9/5 @ FC Dallas D 2-2 I DCU 7-5-12 Wicks Namoff James Burch [G 44] Wallace McTavish (Moreno 42 [G 58]) Olsen (Emilio 76) Simms Fred Pontius (Jacobson 86) Quaranta

10/17 v. Columbus Crew W1-0 i DCU 9-8-12 Gronin Jakovic Burch McTavish (Vaughn 46) Simms Jacobson Wallace Gomez (Moreno 58) Khumalo (A 17) (Szetela 66) Emilio (A 17) 4/17 v. New England Revolution D 1-1 I DCU 1-1-3 Crayton Namoff Jakovic Burch (Quaranta 46) Pontius Gomez (Fred 60) Olsen [G 91+] Simms (Jacobson 46) Wallace Emilio Moreno (A 91+]

5/16 @ Chivas USA T 2-2 I DCU 3-1-6 Crayton Namoff Jakovic Burch Ouaranta (A 77, G 85] Olsen (Jacobson 7) (Gomez 70) Simms Wallace Pontius (Fred 46) Moreno Emilio [G 77]

6/17 @ Seattle Sounders FC D 3-3 I DCU 5--8 Wicks Burch Jacobson (Gomez 46 [G 63]) Simms Wallace Fred (IV Silu 21 [A 63]) Pontius [G 34] Ouaranta [A 34] Emilio (Khumalo 73)

8/1 @ Houston Dynamo L 3-4 I DCU 6-4-10 Wicks Namoff (A 49) Jakovic Burch (A 87) Fred [G 74] Gomez (Emilio 46 [G 49, 87]) Jacobson Olsen (John 46) Ouaranta Pontius Moreno (A 74) (Szetela 79)

9/9 v. Kansas City Wizards W 1-0 I DCU 8-5-12 Wicks James (John 62) James (John 62) Quaranta (Fred 85) Gomez (Joisen 46) McTavish Wallace Pontius Emilia (G 39) Moreno

10/24 @ Kansas City Wizards D 2-2 I 9-8-13 Cronin James [G 62] Jakovic Burch Wallace Fred [E 92+] Gomez (Moreno 40 [PK 67]) Simms Szetela (Olsen 46) Pontius Emilio (Khumalo 59)

HISTORY

2009 U.S. OPEN CUP

4/22 v. FC Dallas W 2-0 | Play-in game Kocic Namoff (Jakovic 62) Janicki Burch Khumalo Barklage [G 66] Jacobson McTavish Fred [G 21] (Wallace 61) Pontius [A 21] (Moreno 73) Quaranta [A 66] (Peters 82)

9/2 v. Seattle Sounders FC L 1-2 | Final Wicks [E 69] Namoff Jakovic Burch Fred (Quaranta 46) Simms [G 89] Olsen (Wallace 82 [A 89]) Pontius Gomez (Kocic 71) Moreno Emilio

5/20 v. New York Red Bulls W 5-3 I Play-in game Wicks Namoff (DiRaimondo 67) Janicki McTavish John Barklage [G 21] Gomez [A 8, 18](Jacobson 46) Fred [G 26, A 52] (Wallace 58) Khumalo [G 18] N'Silu Pontius [G 8, 52, A 26] (Burch 80)

6/30 v. Ocean City Barons W 2-0 I Third Round Kocic McTavish Janicki Burch Olsen (Pontius 46) Barklage (Wallace 29) Wallace (Simms 75) DiRaimondo (Gomez 68 [G 74]) McTavish [A 8] Jacobson N'Silu [G 90+] Khumalo

7/7 v. Harrisburg City Islanders W 2-1 | Quarterfinals Kocic Namoff (Gomez 71) Janicki John DiRaimondo Fred [A 18] Khumalo [G 8] N'Silu

7/21 v. Rochester Rhinos W 2-1 | Semifinals Kocic John Janicki Namoff McTavish Wallace Jacobson Fred (DiRaimondo 68) Khumalo [G 82] N'Silu (Gomez 79) Moreno [G 41] (Pontius 58)

2009 CONCACAF CHAMPIONS LEAGUE 8/4 @ CD L.A. Firpo D 1-1 (W 5-4 PKs)

7/28 v. CD L.A. Firpo D 1-1 | Preliminary Round, Leg 1 Kocic John McTavish Jakovic (Gomez 46) Janicki Szetela DiRaimondo lacobson Wallace Moreno [G 41] (Pontius 66) N'Silu 9/24 v. CD Marathon W 3-0 I Group B, Game 4 Wicks James John [A 47] Vaughn (McTavish 70) Olsen [A 71] (Jakovic 75) Simms Quaranta [A 55] Wallace Shipalane (Moreno 43 [G 55, E 90+])

Preliminary Round, Leg 2 Wicks Burch Namoff Jakovic Olsen Gomez (G 42) Quaranta (Jacobson 88) Fred [E 118] Wallace Emilio (Szetela 90) Moreno (Pontius 77) 9/30 v. San Juan Jabloteh W 5-1 I Group B, Game 5 Kocic McTavish McIavish James (Burch 78) Habarugira Gomez [G 13, 68, A 43] Simms (Szetela 56) Fred [G 30, A 92+] Jacobson Wallace [A 13, 68] Pontius [A 30] (Shipalane 66) Khumalo [G 43, 92+]

8/18 @ CD Marathon 1-3 | Group B, Game 1 Wicks James John McTavish Habarugira (Simms 75) Janicki Olsen Allen (Wallace 58)

10/20 @ CD Toluca D 1-1 | Group B, Game 6 Cronin Vaughn McTavish (Gomez 68) James John Fred Szetela DiRaimondo (Jakovic 63) Khumalo (Wallace 45) Emilio Pontius (G 6)

8/26 v. Toluca L 1-3 I Group B, Game 2 Wicks John Burch McTavish James Habarugira (Namoff 64) Simms Allen (Fred 31) Jacobson Profile Gray Database Committee Gray Database Committee Gray Pontius (G 47) Commercial (G 14) (Allen 90) Moreno (Ouaranta 45 (A 47)) Emilio (Shipalane 78)

9/15 @ San Juan Jabloteh W 1-0 | Group B, Game 3 Kocic McTavish James Simms John Szetela Wallace Jacobson (DiRaimondo 69)

2009 FRIENDLIES

8/9 v. Real Madrid L 0-3 I Friendly Wicks (Kocic 67) Burch (John 73) Jakovic (McTavish 68) Janicki Fred (DiRaimondo 86) Gomez Emilio (Allen 77) Olsen Wallace Pontius (Simms 63) Moreno (Szetela 63)

Pontius

Emilio [G 47, 71]

2009 SCHEDULE AND RESULTS

DATE	OPPONENT		SCORE		W-L-T			NOTES:
03/22/2009	at Los Angeles	D	2-2	18,013	0-0-1		1	DC: Gomez (44) Pontius (62); LA: Donovan (80,85)
03/28/2009 04/04/2009	Chicago Houston	T	1-1 1-0	15,895 12,594	0-0-2 1-0-2	T4 2	2 5	DC: Emilio (7); CHI: Nyarko (53) DC: Emilio (47)
04/11/2009	at Real Salt Lake	L	1-0	12,594	1-0-2	T4	5	DC: Emilio (47) DC: Emilio (38): RSL: Olave (40) Morales (80)
04/17/2009	New England	b	1-1	14,441	1-1-2	T3	6	DC: Olsen (90); NE: Joseph (50)
04/22/2009	FC Dallas %	Ŵ	2-0	5.163	-	-	-	DC: Fred (21) Barklage (66)
04/26/2009	at New York	Ŵ	3-2	10.303	2-1-3	4	9	DC: Wallace (21) Emilio (90) Pontius (90); NY: Angel (68) Richards (74)
05/02/2009	FC Dallas	Ŵ	2-1	14,225	3-1-3	Ť1	12	DC: Moreno (56.66): DAL: Rocha (28)
05/06/2009	at Kansas City	Ď	1-1	9.077	3-1-4	1	13	DC: Wallace (27); KC: Wolff (52)
05/09/2009	Toronto FC	D	3-3	15.652	3-1-5	1	14	DC: N'Silu (9) Pontius (86) Moreno (90); TOR: De Rosario (52,87) Serioux (63)
05/16/2009	at Chivas USA	Ŧ	2-2	16,223	3-1-6	Ť1	15	DC: Emilio (77) Quaranta (85); CHV: Galindo (25) Lillingston (43)
05/20/2009	New York %	W	5-3	5.056	-	-	-	DC: Pontius (8,52) Khumalo (18) Barklage (21) Fred (26); NY: Richards (44) Rojas (48,61)
05/23/2009	Real Salt Lake	D	0-0	16,089	3-1-7	T1	16	-
05/30/2009	at New England	L	1-2	15,271	3-2-7	T2	16	DC: Fred (36); NE: Joseph (55) Ralston (90)
06/04/2009	New York	W	2-0	11,226	4-2-7	2	19	DC: Quaranta (36) Moreno (90)
06/13/2009	Chicago	W	2-1	18,369	5-2-7	1	22	DC: Moreno (24) Gomez (41); CHI: Pappa (33)
06/17/2009	at Seattle	D	3-3	29,159	5-2-8	1	23	DC: Pontius (34) Gomez (63) own goal (87); SEA: Alonso (38) Jaqua (45) Montero (57)
06/20/2009	at Colorado	L	0-3	11,416	5-3-8	1	23	COL: Cummings (11,45) Clark (49)
06/30/2009	Ocean City %	W	2-0	2,021		-	÷.,	DC: Gomez (74) NíSilu (90)
07/04/2009	at Columbus	D	1-1	14,370	5-3-9	T1	24	DC: Gomez (33); CLB: Moreno (59)
07/07/2009	Harrisburg City %	W	2-1	2,137	-	-	-	DC: Khumalo (8) Jacobson (18); HCI: Paterson (64)
07/18/2009	Colorado	W	3-1	18,248	6-3-9	T2	27	DC: Moreno (47) Namoff (56) Emilio (61); COL: own goal (14)
07/21/2009 07/25/2009	Rochester % at San Jose	W D	2-1 2-2	2,457 9.022	- 6-3-10	3	- 28	DC: Moreno (41) Khumalo (82); ROC: Atieno (68) DC: Gomez (3,21); SJ: Johnson (36) Glen (62)
07/28/2009	CD L.A. Firpo @	Ť	1-1	9,022 8.026	0-3-10	3	- 28	DC: Gomez (3,21); SJ: Johnson (36) Gien (62) DC: Moreno (41); LAF: Benitez (26)
08/01/2009	at Houston	Ĺ	3-4	14.694	- 6-4-10	3	28	DC: Emilio (48,87) Fred (74); HOU: Davis (36) Ching (38,39) Holden (66)
08/04/2009	at CD L.A. Firpo @	Ď	1-1(5-4)		-	-	-	DC: Gomez (42); LAF: Franco (39)
08/09/2009	Real Madrid &	Ľ	0-3	72,368		-	-	RM: Higuain (57,59) Robben (69)
08/15/2009	at Toronto FC	Ľ	0-2	20.638	6-5-10	4	28	TOR: De Rosario (30) White (66)
08/18/2009	at CD Marathon @	Ľ	1-3	3.658	-	1.1	-	DC: Emilio (48); CDM: Martinez (23) Palacios (83) Berrios (88)
08/22/2009	Los Angeles	Đ	0-0	22.134	6-5-11	4	29	
08/26/2009	Toluca @	L	1-3	8.834	-	-	-	DC: Pontius (47); TOL: Marin (5) Mancilla (79.85)
08/29/2009	at Chicago	W	1-0	16,324	7-5-11	4	32	DC: Namoff (11)
09/02/2009	Seattle %	L	1-2	17,329	-	-	-	DC: Simms (89); SEA: Montero (67) Levesque (86)
09/05/2009	at FC Dallas	Ŧ	2-2	10,219	7-5-12	T3	33	DC: Burch (44) Moreno (58); DAL: Cunningham (17) Ferreira (50)
09/09/2009	Kansas City	W	1-0	8,033	8-5-12	3	36	DC: Emilio (39)
09/12/2009	Seattle	L	1-2	19,592	8-6-12	3	36	DC: Wallace (54); SEA: Zakuani (4) Montero (84)
09/15/2009	at San Juan @	W	1-0	-	-	-	-	DC: Gomez (14)
09/24/2009	C.D. Marathon @	W	3-0	5,280		- C	1	DC: Emilio (47,71) Moreno (55)
09/27/2009	San Jose	L	1-2	14,375	8-7-12	4	36	DC: Moreno (26); SJ: Sanchez (58) Johnson (73)
09/30/2009	San Juan @	W	5-1	3,411	-	5	-	DC: Gomez (13,68) Fred (30) Khumalo (43,90); SJJ: Britto (83)
10/03/2009	Chivas USA	L	0-2	24,175	8-8-12	4 T3	36 39	CHV: own goal (32) Padilla (53)
10/17/2009 10/20/2009	Columbus at Toluca @	W	1-0	16,274	9-8-12	13	- 39	DC: Emilio (16) DC: Pontius (6): TOL: Lopez (61)
10/24/2009	at Kansas City	÷	2-2	- 10.385	- 9-8-13	3	- 40	DC: Moreno (66) James (82); KC: Kamara (30) Lopez (90)
10/24/2003	at Narious City		2-2	10,365	5-0-15	5	-40	DC. Moreno (00) James (02), KC. Kamara (00) E0pez (50)

COMPETITION KEY

CONCACAF Champions League
 Friendly

- ~ InterAmerican Cup
- % U.S. Open Cup
- 0.5. Open Cup

2009 LEAGUE STANDINGS

	OVERALL GP W L T PTS GF GA									нс	ME				RO	AD		
	GP W L T PTS GF GA ous 30 13 7 10 49 41 31								W	L	Т	GF	GA	w	L	Т	GF	GA
Columbus	30	13	7	10	49	41	31	10	9	2	4	25	15	4	5	6	16	16
Chicago	30	11	7	12	45	39	34	5	5	4	6	16	17	6	3	6	23	17
New England 30 11 10 9 42 33 37 D.C. United 30 9 8 13 40 43 44								-4	7	4	4	22	16	4	6	5	11	21
D.C. United 30 9 8 13 40 43 44								-1	7	3	5	19	14	2	5	8	24	30
Toronto FC	30	10	11	9	39	37	46	-9	8	3	4	20	14	2	8	5	17	32
Kansas City	30	8	13	9	33	33	42	-9	4	6	4	16	18	4	7	5	17	24
New York	30	5	19	6	21	27	47	-20	5	6	4	24	20	0	13	2	3	27
		(OVEF	RALL						- HC	ME				· RO	AD		
	GP	(W	DVEF L	RALL T	PTS	GF	GA	GD	w	- HC L	DME T	GF	GA	w	RO L	AD T	GF	GA
Los Angeles	GP 30	W 12	L 6	T 12	PTS 48	GF 36	31	5		- HC L 4	_	GF 18	17		• RO L 2	T 8	GF 18	14
Los Angeles Houston	GP	w	L	Т	PTS	GF			W	L	т	GF		w	L	т	GF	
	GP 30	W 12	L 6	T 12	PTS 48	GF 36	31	5	W 7	L 4 1 2	T 4	GF 18	17	W 5	L 2	T 8	GF 18	14
Houston Seattle Chivas USA	GP 30 30	W 12 13	L 6	T 12 9	PTS 48 48	GF 36 39	31 29	5 10	W 7 8	L 4 1	T 4 6	GF 18 23	17 13	W 5 6	L 2 7	T 8 3	GF 18 16	14 16
Houston Seattle	GP 30 30 30	W 12 13 12	L 6 8 7	T 12 9 11	PTS 48 48 47	GF 36 39 38	31 29 29	5 10 9	W 7 8 7	L 4 1 2	T 4 6	GF 18 23 21	17 13 10	W 5 6 5	L 2 7 5	T 8 3 5	GF 18 16 17	14 16 19
Houston Seattle Chivas USA	GP 30 30 30 30	W 12 13 12 13	L 6 8 7 11	T 12 9 11 6	PTS 48 48 47 45	GF 36 39 38 34	31 29 29 31	5 10 9 3	W 7 8 7 9	L 4 1 2	T 4 6 3	GF 18 23 21 25	17 13 10 14	₩ 5 6 5 4	L 2 7 5 8	T 8 3 5 3	GF 18 16 17 9	14 16 19 17
Houston Seattle Chivas USA Real Salt Lake	GP 30 30 30 30 30	W 12 13 12 13 11	L 6 8 7 11 12	T 12 9 11 6 7	PTS 48 48 47 45 40	GF 36 39 38 34 43	31 29 29 31 35	5 10 9 3 8	W 7 8 7 9 9	L 4 1 2 3 1	T 4 6 3 5	GF 18 23 21 25 34	17 13 10 14 11	₩ 5 6 5 4 2	L 2 7 5 8 11	T 8 3 5 3 2	GF 18 16 17 9 9	14 16 19 17 24

HISTORY

2009 MLS STATISTICS (9-8-13, 40 PTS)

UNF	POS	PLAYER	GP	GS	MIN	G	Α	SHT	SOG	FC	FS	OFF	СК	C	E 1
11 99	F	Luciano Emilio	27 24	23	2070 1240	10 9	2	59 22	29 14	17 12	18 17	23 6	0 37	1	1
99 10	M	Jaime Moreno Christian Gomez	24	11 20	1240	9	3	33	14	12	27	6 4	37 54	5	0
13	F-M	Christian Gomez Chris Pontius	27	20	2113	6 4	4	33 56	23	25	35	4 12	54 0	5	0
	M-D												0		0
22	F-M	Rodney Wallace	28	25	2265	3	3	29 32	11	52	11 40	6 8	25	8	0
25	H-IVI M-F	Santino Quaranta	22	19	1769	2	6		11	15		8			0
7		Fred	23	17	1422	2	4	15	4	24	22 18	4	3	4	1
26	D	Bryan Namoff	26	26	2326	2	4	10	5	19			0		0
4	D	Marc Burch	26	25	2174	1	2	20	9	27	11	0	3	5	0
9	F	Ange N'Silu	9	4	452	1	1	7	4	4	6	3	0	1	0
14	M	Ben Olsen	20	18	1371	1	1	20	9	36	35	1	4	7	1
2	D	Julius James (TOT)	17	13	1214	1	0	4	2	25	7	0	0	4	0
2	D	Julius James (DC)	9	8	706	1	0	3	1	13	4	0	0	1	0
17	F-M	Thabiso Khumalo	12	4	358	0	2	8	5	7	0	3	0	0	0
24	M-F	Brandon Barklage	4	1	98	0	0	0	0	6	0	1	1	1	0
27	GK	Louis Crayton	6	6	540	0	0	0	0	1	3	0	0	0	0
29	GK	Steve Cronin	2	2	180	0	0	0	0	0	0	0	0	0	0
6	M	John DiRaimondo (TOT)	1	1	45	0	0	0	0	0	0	0	0	0	0
6	M	John DiRaimondo (DC)	1	1	45	0	0	0	0	0	0	0	0	0	0
30	F	Francis Doe	2	0	40	0	0	2	0	0	0	2	0	0	0
8	M	Andrew Jacobson	17	8	845	0	0	8	1	14	8	0	0	1	0
5	D	Dejan Jakovic	23	23	2070	0	0	4	0	23	17	0	0	6	0
16	D	Greg Janicki	7	5	422	0	0	0	0	4	2	0	0	0	0
3	D	Avery John	6	3	348	0	0	0	0	8	1	0	0	4	0
1	GK	Milos Kocic	4	3	308	0	0	0	0	1	0	0	0	0	0
18	D-M	Devon McTavish	11	5	431	0	0	0	0	6	3	0	0	4	0
19	M	Clyde Simms	28	28	2457	0	0	13	5	23	11	0	0	4	0
12	M	Danny Szetela	4	1	97	0	0	0	0	0	1	0	0	0	0
15	D	Lawson Vaughn (TOT)	3	2	225	0	0	0	0	0	1	0	0	0	0
15	D	Lawson Vaughn (DC)	3	2	225	0	0	0	0	0	1	0	0	0	0
31	GK	Josh Wicks	19	19	1672	0	0	0	0	0	4	0	0	4	0
20	F-M	Ely Allen	0	0	0	0	0	0	0	0	0	0	0	0	0
23	D	David Habarugira	0	0	0	0	0	0	0	0	0	0	0	0	0
21	M	Tiyiselani Shipalane	0	0	0	0	0	0	0	0	0	0	0	0	0
		Own-goals received	1												
	TEAM T OPPON	OTALS ENT TOTALS	30 30	30 30	2700 2700	43 44	35 46	341 361	149 163	356 319	319 356	74 50	127 158	66 49	4 3

GAME-WINNING GOALS: Luciano Emilio 3, Bryan Namoff 2, Santino Quaranta 1, Chris Pontius 1, Jaime Moreno 1, Christian Gomez 1 GAME-WINNING ASSISTS: Christian Gomez 3, Thabiso Khuralo 2, Bryan Namoff 1, Luciano Emilio 1, Fred 1, Marc Burch 1 PENALTY KICK GOALS/ATTEMPTS: Jaime Moreno 6-6, Christian Gomez 2-2

D.C. UNITED INDIVIDUAL GOALKEEPING

_			••	~ ~				-							
UNF	POS	GOALKEEPER	GP	GS	MIN	SHTS	sv	GA	GAA	PG	PA	w	L	т	SO
29	GK	Steve Cronin	2	2	180	12	9	2	1.00	1	1	1	0	1	1
27	GK	Louis Crayton	6	6	540	31	21	8	1.33	0	0	2	1	3	1
31	GK	Josh Wicks	19	19	1672	104	78	26	1.40	4	5	5	5	8	5
1	GK	Milos Kocic	4	3	308	16	9	8	2.34	0	0	1	2	1	0
		TOTALS IENT TOTALS	30 30	30 30	2700 2700	163 149	117 97	44 43	1.47 1.43	5 8	6 8	9 8	8	13 13	7
	00.				2,00		•••			•	•	•	•		•

2008 MLS LINEUPS

3/29 @ Kansas City L 2-0 | DCU 0-1-0 Wells Burch (Fred 57) Martinez Peralta Namoff Mediate (Stratford 82) Gallardo Simms McTavish Fmilio Niell (Quaranta 57)

5/4 @ Colorado L 2-0 I DCU 2-4-0 Wells Namoff Burch Martinez Peralta Ouaranta (Kirk 61) Dyachenko Símms Gallardo Emilio (Doe 59) Niell (Moreno 46)

5/29 @ New England D 2-2 | DCU 3-7-1 Wells McTavish Mediate Martinez Quaranta Gallardo Simms Fred [G 53] (Burch 88) Moreno (Dyachenko 78) Emilio [G 15]

7/23 VS. Houston L 2-0 | DCU 7-8-1 Wells Burch Carroll (Dyanchenko 25) Martinez [E 83] McTavish Simms Fred (Kirk 86) Thomspon (Doe 64) Moreno

8/23 VS. Colorado W 3-0 I DCU 10-10-1 Crayton Namoff Martinez McTavish Thompson (Zaher 75) Quaranta [G 82] Simms (Kirk 87 [G 87]) Vide [G 45] Guerrero [A 45] Emilio (A 45, 82) Moreno (Cordeiro 83)

9/28 @ FC DALLAS L 3-0 I DCU 10-13-3 Crayton McTavish Peralta Namoff Guerrero Khumalo (Cordeiro 72) Fred Simms Quaranta (Martinez 41) Emilio (Dyachenko 55) Moreno [E 84]

4/5 VS. Toronto W 4-1 | DCU 1-1-0 Wells Namoff Martinez Peralta Burch (Moreno 46 [G 78]) McTavish [A 2, 52] Gallardo [G 52] (Dyachenko 56) Simms [A 2] Fred [A 78] Emilio[G 2] (Niell 77 [A 78]) Quaranta (G 5) (A 52)

5/8 VS. Chicago L 2-0 I DCU 2-5-0 Wells Namoff Martinez Peralta Burch Quaranta (Doe 66) Dyachenko (Kirk 92+) Simms Pause Niell Emilio (Stratford 83) Moreno

6/7 @ Chicago W 2-1 | DCU 4-7-1 Wells Namoff (E 88) McTavish Peralta Martinez Quaranta (Burch 75) Gallardo [E 55] Simms Fred (Dvachenko 72 (A 92+]) Emilio (G 92+1 Moreno [G 63] (Cordeiro 84)

8/2 VS. Kansas City W 2-0 | DCU 8-8-1 Wells Namoff McTavish Carroll Burch (A 60) Fred (Thompson 88) Simms Vide Guerrero [A 28] Emilio [G 28] (Kirk 91+) Moreno [A 28] [G 60]

8/30 VS. New York D 0-0 | DCU 10-10-2 Crayton Namoff Martinez McTavish Burch (Gallardo 70) Quaranta Simms Vide Guerrero Emilio (Doe 46+ [Dyachenko 77]) Moreno

10/4 VS. CHIVAS USA L 3-0 I DCU 10-14-3 Crayton Namoff Martinez Peralta Guerrero Gallardo (Burch 71) Simms Vide (Doe 58) Fred (McTavish 51) Khumalo Quaranta

4/12 @ Real Salt Lake L 0-4 | DCU 1-2-0 Carvallo Namoff Peralta Mediate McTavish Dyachenko Simms Morales Burch (Quaranta 46) Fred Emilio (Niell 62) Moreno (Stratford 80)

5/17 @ Chivas USA L 3-1 I DCU 2-6-0 Wells Namoff Burch (Niell 77) Mediate Martinez Quaranta [A 30] Gallardo [G 30] (Dyachenko 74) Simms [A 30] Cordeiro Doe (Emilio 58) Moreno

6/14 VS. New York W 4-1 | DCU 5-7-1 Wells Martinez McTavish [A 59] Peralta Burch Quaranta [A 23] (Mediate 46) Dyachenko (Kirk 71) Simms [G 26] Fred [A 23] Emilio [G 23, 46+,59] Moreno [A 26, 59] (Stratford 75)

8/10 @ New York L 4-1 | DCU 8-9-1 Wells Namoff McTavish Carroll (Martinez 56) Burch Fred [A 16] Simms Vide (Dyachenko 67) Guerrero Emilio [A 16] Guerrero Emilio Moreno [G 16] (Quaranta 46) Moreno [A 27] (Quaranta 46)

9/6 @ San Jose L 2-1 I DCU 10-11-2 Crayton Martinez Burch McTavish Zaher (Cordeiro 64) Quaranta [G 76] Dyachenko [A 76] Simms Guerrero Doe (Thompson 39) Gallardo (Carroll 75)

10/12 @ HOUSTON D 0-0 I DCU 10-14-4 Crayton Namoff [E 73] Peralta Janicki McTavish Guerrero (Martinez 87) Simms Vide Burch Quaranta Khumalo (Doe 65)

4/17 VS. Columbus L 2-1 I DCU 1-3-0 Wells Namoff [G 42] Martinez Peralta [OWN 43] Burch (Niell 57) McTavish (Quaranta 68) Fred Gallardo Simms Emilio [A 42] Moreno [A 42] (Dyachenko 57

5/21 @ Toronto FC L 1-0 I DCU 2-7-0 Wells Peralta Martinez McTavish (Mediate 82) Namoff Fred (Burch 74) Gallardo Simms Quaranta Emilio Moreno (Doe 85)

6/22 VS. San Jose W 3-1 | DCU 6-7-1 Wells McTavish Peralta Martinez [G 55] Fred (Mediate 60) Gallardo [A 55, 88] Simms [G 50] Burch (Cordeiro 46 [A 50]) Emilio [G 88] Moreno (Dyachenko 80)

8/16 @ Chicago W 1-0 | DCU 9-9-1 Wells Namoff McTavish Carroll (Martinez 56) Burch Fred [G 27] Simms Vide (Dyachenko 67)

9/13 VS. FC Dallas D 2-2 I DCU 10-11-3 Crayton Namoff Burch McTavish Martinez Kirk (Fred 46) Quaranta [G 69] Simms Guerrero [A 69] (Dyachenko 72) Khumalo [A 26] (Emilio 68) Moreno [G 26] [A 69]

10/16 VS. NEW ENGLAND W 2-1 I DCU 11-14-4 Crayton McTavish Janicki (Martinez 36) Peralta (Moreno 61 [A 63]) Burch Khumalo (Fred 64) Quaranta [A 80] Simms Guerrero Doe [G 63, 80] Emilio

4/26 VS. Real Salt Lake W 4-1 I DCU 2-3-0 Wells Namoff Martinez Peralta Stratford (Dvachenko 41 [A 67]) Quaranta [G 67] Gallardo (G 80) Simms Fred (Burch 22 [A 80]) Emilio Moreno [G 31, 52] [A 67, 80] (Kirk 82)

5/24 VS. Toronto FC W 3-2 I DCU 3-7-0 Wells Namoff McTavish [A 41] Peralta [G 41] Martinez Quaranta (Mediate 88) Gallardo Simms Fred Emilio [G 72] Moreno [A 41] [G 70] (Burch 85)

6/29 VS. Los Angeles W 4-1 | DCU 7-7-1 Wells McTavish Peralta Martinez [A 60] Quaranta (Burch 27 [A 37]) Gallardo [G 60] [A 68] Simms Fred [A 68] (Dyachenko 77) Emilio [G 37, 68] [A 60] Moreno [G 5] (Olsen 75)

8/20 @ New England L 2-1 I DCU 9-10-1 Cravton Crayton McTavish Zaher (Thompson 46) Burch Namoff Quaranta Simms Vide (Cordeiro 87) Fred (Kirk 72) Moreno [G 69]

9/20 @ Los Angeles L 5-2 | DCU 10-12-3 Crayton Namoff Burch (F 63) McTavish [G 2] Martinez [A 48] (Cordeiro 79) Fred Quaranta (Dyachenko 83) Simms Guerrero [A 2] Khumalo [G 48] Emilio (Doe 87)

HISTORY

2008 U.S. OPEN CUP

7/1 VS. Rochester Rhinos W 2-0 1 Third round Wells Carroll (Mediate 78) Martinez (Thompson 46) Martinez (Thompson 46) Martinez (Thompson 46) Kirk Dyanchenko Stratford (Simms 46) Cordeiro Doe Emilio (Fred 46) 7/8 VS, Chicago W 2-1 | Quarterfinals Wells Namoff (E 99) McTavish McTavish Martinez Carroll (Doe 46 [G 77]) Fred Simms Cordeiro (Thompson 46) Dyachenko (Moreno 62 [A 77, 99) (Peralta 103) Emilio

8/12 V. New England W 3-1 I Semifinals Wells Namoff [A 4] McTavish Peralta Martinez Quaranta [G 48] (Vide 79) Fred (Zaher 88) Simms Guerrero [A 81] (Kirk 86) Emilio [G 4, 81] (Dyachenko 89) Moreno [A 48] 9/3 VS. Charleston Battery W 2-1 I Final Crayton Martinez Martinez Vide (Fred 40 (G 50)) Ouaranta Simms (A 50) Guerrero Emilio (G 41 (Dyachenko 7 (Gallardo 80)) Moreno (Cordeiro 92+) Moreno (Cordeiro 92+)

2008 CONCACAF CHAMPIONS' CUP

3/12 @ Harbour View FC D 1-1 | Quarterfinals, Leg 1 Wells Marnoff Martinez Peralta Burch Simms Gallardo Fred Emilio Moreno (Niell 14 [Stratford 81]) 3/18 VS. Harbour View FC W 5-0 1 Quarterfinals, Leg 2 Wells Namoff Peralta Martinez McTavish (G 26, 67) Burch (Mediate 82) Simms Gallardo (Dyachenko 72) Fred (J A 63) [G 87] Ermilio [G 63, 65] Niell (Quaranta 63 (67)) 81)) 4/1 @ Pachuca CF L0-2 I Semifinals, Leg 1 Wells Namoff Peralta Burch Fred Simms (Quaranta 46) Gallardo (Dyachenko 79) McTavish (Mediate 82) Niell 4/9 VS. Pachuca CF W 2-1 I Semifinals, Leg 2 Wells Mardine Paralta Martinet Martinet

2008 CONCACAF CHAMPIONS LEAGUE

9/16 VS. Deportivo Saprissa L 0-2 I Group A, Game 1 Wells Namoff Burch McTavish [E 35] Martinez Khumalo Quaranta (Doe 76) Simms Thompson Cordeiro (Dyachenko 65) Emilio (Fred 46)

10/29 @ CD Marathon L 2-4 I Group A, Game 6 Wells Martinez (Vide 58) Janicki McTavish Burch Guaranta Guaranta Simms Guerrero Doe Khumalo (Emilio 61) 9/24 @ CD Marathon L 0-2 I Group A, Game 2 Crayton Burch Fred Guerrero Dyachenko (Peralta 61) Khumalo Clyde Simms (Cordeiro 70) (Kirk 73) Martinez Namoff Thompson 10/1 VS. Cruz Azul LO-1 I Group A, Game 3 Wells Thompson Burch Janicki Zaher Kirk (Khumalo 61) McTavish Vide (Cordeiro 46) Dyachenko Doe (Miller 83) Moreno 10/9 @ Deportivo Saprissa D 2-2 | Group A, Game 4 Wells Martinez Janicki (Burch 68 (A 90+)) Zaher Kirk (A 6) (Khumalo 81) Vide (McTavish 61) P, Carroll Dyachenko (G 90+) Miller Doe (G 6) OCTOBER 21 @ Cruz Azul L 0-2 | Group A, Game 5 Thorpe [E 31] Thorpson Namoff (Burch 45) Martinez Zaher Kirk McTavish (Simms 63) P, Carroll Miller Khumalo Corderio (Crayton 32 [E 89])

2008 SUPERLIGA

7/12 VS, C.D. Guadalajara L.1-2 I Group A, Game 1 Wells Namoff (A 76) Burch McTavish Martinez Thompson Dyachenko (Doe 46) Fred Simms Moreno Emilio [G 76] 7/15 VS. Atlante L2-3 I Group A, Game 2 Wells Namoff McTavish Martinez Thompson (A 28) (Cordeiro 69) Fred Simms Doe (G 28) (Quaranta 71) Moreno (A 79) Emilio (G 79) 7/19 VS. Houston L1-3 I Group A, Game 3 Wells Burch (A 76) McTavish Carroll Thompson Fred (Kirk 63) Simms (Martinez 62) Cordeiro Dee [G 76] Emilio (Dyachenko 46)

2008 SCHEDULE AND RESULTS

DATE	OPPONENT	RES	SCORE	ATT	W-L-T	800	DTC	NOTES:
03/12/2008	at Harbour View FC *		1-1	ATT.	VV-L-1	- 105	. 15	DC: McTavish (45): HAR: Palmer (85)
03/18/2008	Harbour View FC *	Ŵ	5-0	12.394				DC: McTavish (40), FAR. Failler (60) DC: McTavish (26,66) Emilio (63,68) Fred (88)
03/29/2008	at Kansas City		0-2	12,394	-0-1-0	- T5	0	KC: Truiillo (47) Lopez (61)
03/29/2008	at Pachuca CF *	Ľ	0-2	10,385	-	- 15	-	PAC: Montes (65.79)
04/05/2008	Toronto FC	Ŵ	4-1	- 20.161	- 1-1-0	- T3	3	DC: Emilio (2) Quaranta (5) Gallardo (52) Moreno (78); TOR: Edu (88)
04/09/2008	Pachuca CF *	Ŵ	2-1	17.329	-		-	DC: Dyachenko (85) Niell (90); PAC: Alvarez (76)
						-		
04/12/2008	at Real Salt Lake	L.	0-4	13,193	1-2-0	T5	3	RSL: Beckerman (12,77) Espindola (19) Findley (87)
04/17/2008	Columbus	L.	1-2	13,329	1-3-0	T5	3	DC: Namoff (42); CLB: Moreno (32) own goal (43)
04/26/2008	Real Salt Lake	W	4-1	23,269	2-3-0	6	6	DC: Moreno (31,52) Quaranta (67) Gallardo (80); RSL: Talley (77)
05/04/2008	at Colorado	L.	0-2	13,115	2-4-0	7	6	COL: Peterson (53) Erpen (72)
05/08/2008	Chicago	L	0-2	18,605	2-5-0	7	6	CHI: Mapp (38) Blanco (62)
05/17/2008	at Chivas USA	L	1-3	13,113	2-6-0	7	6	DC: Gallardo (30); CHV: Marsch (73) Kljestan (76) Flores (82)
05/21/2008		L	0-1	19,971	2-7-0	7	6	TOR: Dichio (7)
05/24/2008	Toronto FC	W	3-2	18,647	3-7-0	7	9	DC: Peralta (41) Moreno (70) Emilio (72); TOR: Dichio (13,45)
05/29/2008		Т	2-2	8,159	3-7-1	7	10	DC: Emilio (15) Fred (53); NE: Cristman (59) Dube (72)
06/07/2008		W	2-1	19,256	4-7-1	6	13	DC: Moreno (63) Emilio (90); CHI: Barrett (27)
06/14/2008		W	4-1	18,622	5-7-1	5	16	DC: Emilio (23,45,59) Simms (26); NY: van den Bergh (54)
06/22/2008	San Jose	W	3-1	17,922	6-7-1	T4	19	DC: Simms (50) Martinez (55) Emilio (88); SJ: Cunliffe (51)
06/29/2008		W	4-1	35,979	7-7-1	3	22	DC: Moreno (5) Emilio (37,68) Gallardo (60); LA: Buddle (26)
07/01/2008	Rochester %	W	2-0	2,752	-	-	-	DC: Burch (78,85)
07/08/2008	Chicago %	W	2-1	4,118	-	-	-	DC: Doe (77) Namoff (99); CHI: Woolard (36)
07/12/2008		L	1-2		-	-	-	DC: Emilio (76); GUA: Arellano (24) Pineda (72)
07/15/2008	Atlante #	L	2-3		-	-	-	DC: Doe (28) Emilio (79); ATN: Rey (15,44) Bermudez (49)
07/19/2008	Houston #	L	1-3	12,893	-	-	-	DC: Doe (76); HOU: Clark (12) Boswell (28) Holden (84)
07/23/2008	Houston	L	0-2	14,660	7-8-1	7	22	HOU: Mullan (20) Ching (79)
08/02/2008	Kansas City	W	2-0	18,731	8-8-1	4	25	DC: Emilio (28) Moreno (60)
08/10/2008		L	1-4	15,038	8-9-1	T4	25	DC: Moreno (16); NY: Angel (27,50) Magee (45) Ubiparipovic (87)
08/12/2008	New England %	W	3-1	6,797	-	-	-	DC: Emilio (4,81) Quaranta (48); NE: Germanese (34)
08/16/2008	at Chicago	W	1-0		9-9-1	4	28	DC: Fred (27)
08/20/2008		L	1-2	14,962		T4	28	DC: Moreno (69); NE: Twellman (24) Larentowicz (49)
08/23/2008	Colorado	W	3-0	17,283	10-10-1		31	DC: Vide (45) Quaranta (82) Kirk (87)
08/30/2008		Т	0-0	15,616	10-10-2	Τ4	32	-
09/03/2008	Charleston %	W	2-1	8,212	-	-	-	DC: Emilio (4) Fred (50); CHR: Fuller (10)
09/06/2008	at San Jose	L	1-2	10,121	10-11-2		32	DC: Quaranta (76); SJ: Álvarez (18) Huckerby (62)
09/13/2008	FC Dallas	Т	2-2	19,890	10-11-3	5	33	DC: Moreno (26) Quaranta (69); DAL: Cooper (9) Guerreiro (79)
09/16/2008	Deportivo Saprissa @	L	0-2	6,105	-	-	-	SAP: Centeno (32) Arrieta (52)
09/20/2008	at Los Angeles	L	2-5	27,000	10-12-3	5	33	DC: McTavish (2) Khumalo (48); LA: Donovan (23,35,90) Gordon (38) Vagenas (81)
09/24/2008	at CD Marathon @	L	0-2	-	-	-	-	MAR: Nunez (67) Norales (84)
09/28/2008	at FC Dallas	L	0-3	12,138	10-13-3	5	33	DAL: Guerreiro (9) Cunningham (56) Cooper (90)
10/01/2008	Cruz Azul @	L	0-1	7,214	-	-	-	CA: Zeballos (56)
10/04/2008	Chivas USA	L	0-3	28,145	10-14-3	5	33	CHV: Eskandarian (35) Victorine (56) Dejair (68)
10/09/2008	at Dep. Saprissa @T	2-2	-	-	-	-	DC: I	Doe (6) Dvachenko (90+): SAP: Elizondo (80.85)
10/12/2008	at Houston	Т	0-0	17.531	10-14-4	6	34	-
10/16/2008	New England	W	2-1	16,672	11-14-4	4	37	DC: Doe (63,80); NE: Twellman (58)
10/21/2008	at Cruz Äzul @	L	0-2	-	-	-	-	CA: Vigneri (36) Zeballos (88)
10/26/2008	at Columbus	L	0-1	19,591	11-15-4	6	37	CLB: Evans (77)
10/29/2008	CD Marathon @	L	2-4	7.156	-	-	-	DC: Doe (10) Janicki (61); MAR: Martinez (31) Berrios (46) Nunez (53) Chavez (68)

COMPETITION KEY CONCACAF Champions Cup CONCACAF Champions League COpa Nissan Sudamericana Friendly FFC Giants Cup	~ \$ #	InterAmerican Cup MLS Cup Playoffs SuperLiga U.S. Open Cup
---	--------------	---

2008 LEAGUE STANDINGS

			- HC	ME				- RO	AD									
GP W L T PTS GF G/									w	L	т	GF	GA	w	L	Т	GF	GA
Columbus	30	17	7	6	57	50	36	14	11	2	2	30	15	6	5	4	20	21
Chicago	30	13	10	7	46	44	33	11	7	5	3	23	17	6	5	4	21	16
New England	30	12	11	7	43	40	43	-3	6	5	4	24	20	6	6	3	16	23
Kansas Čity	30	11	10	9	42	37	39	-2	9	2	4	22	15	2	8	5	15	24
New York	30	10	11	9	39	42	48	-6	9	3	3	30	20	1	8	6	12	28
D.C. United	30	11	15	4	37	43	51	-8	9	4	2	32	19	2	11	2	11	32
Toronto FC	30	9	13	8	35	34	43	-9	6	2	7	17	12	3	11	1	17	31
			· .				~	C D		нс	_		~		RO	AD		~
lleuretere	GP	W	L	Т	PTS	GF	GA	GD	W	- HC	т	GF	GA	W	L	т	GF	GA
Houston	GP 30	W 13	L 5	T 12	PTS 51	GF 45	32	13		L 1	T 4	GF 30	14	W 3	• RO L 4	T 8	GF 15	18
Chivas USA	GP 30 30	W 13 12	L 5 11	T 12 7	PTS 51 43	GF 45 40	32 41		W 10 7	- HC L 1 4	T 4 4	GF 30 21	14 15	W 3 5	L 4 7	T 8 3	GF 15 19	18 26
Chivas USA Real Salt Lake	GP 30 30 30	W 13 12 10	L 5 11 10	T 12 7 10	PTS 51 43 40	GF 45 40 40	32 41 39	13 -1 1	W	L 1 4 1	T 4 4 6	GF 30 21 24	14 15 10	W 3 5 2	L 4 7 9	T 8 3 4	GF 15 19 16	18 26 29
Chivas USA Real Salt Lake Colorado	GP 30 30 30 30	W 13 12 10 11	L 5 11 10 14	T 12 7 10 5	PTS 51 43 40 38	GF 45 40 40 44	32 41 39 45	13 -1 1 -1	W 10 7 8 7	L 1 4 1 5	T 4 6 3	GF 30 21 24 22	14 15 10 14	₩ 3 5 2 4	L 4 7 9	T 8 3 4 2	GF 15 19 16 22	18 26 29 31
Chivas USA Real Salt Lake Colorado FC Dallas	GP 30 30 30 30 30	W 13 12 10 11 8	L 5 11 10 14 10	T 12 7 10 5 12	PTS 51 43 40 38 36	GF 45 40 40 44 45	32 41 39 45 41	13 -1 1 -1 4	W 10 7 8 7 5	L 1 4 1 5 4	T 4 6 3 6	GF 30 21 24 22 23	14 15 10 14 19	₩ 3 5 2 4 3	L 4 7 9 9	T 8 3 4 2 6	GF 15 19 16 22 22	18 26 29 31 22
Chivas USA Real Salt Lake Colorado	GP 30 30 30 30	W 13 12 10 11	L 5 11 10 14	T 12 7 10 5	PTS 51 43 40 38	GF 45 40 40 44	32 41 39 45	13 -1 1 -1	W 10 7 8 7	L 1 4 1 5	T 4 6 3	GF 30 21 24 22	14 15 10 14	₩ 3 5 2 4	L 4 7 9	T 8 3 4 2	GF 15 19 16 22	18 26 29 31

2008 MLS STATISTICS (11-5-4, 37 PTS.)

UNF	POS	PLAYER	GP 27	GS 25	MIN 2141	G 11	A 5	SHT 76	SOG 39	FC 20	FS 38	0FF 10	СК 0	C 3	E 0
99	F	Jaime Moreno	25	21	1861	10	10	36	19	17	46	7	53	3	1
25	M	Santino Quaranta	27	23	1963	5	4	45	13	19	45	7	15	7	0
10	M	Marcelo Gallardo	15	14	1161	4	3	31	17	12	43	3	42	3	1
7	M	Fred	23	20	1690	2	4	29	12	50	26	9	1	4	0
19	M-D	Clvde Simms	30	30	2697	2	2	29	12	30	17	3	0	5	0
30	F	Francis Doe	12	4	435	2	0	24 9	7	7	3	14	1	0	0
12	г M-D	*Ivan Guerrero	13	13	1149	0	4	3	2	12	16	4	23	2	0
12	D-M	Devon McTavish	26	25	2223	1	4	0 11	5	29	17	2	1	6	0
23	D-IVI D	Gonzalo Martinez	26	25	2223	1	2	9	2	29	17	2	0	6	0
23 17	F	Thabiso Khumalo	20	6	468	1	1	9 10	2	29	6	5	2	0	0
5	F	Ouavas Kirk	10	1	468 135	1	0	3	2	3	2	3	2	0	0
5 26	г D		27	27	2398	1	0	3 13	4	3 27	20	3	0	6	2
26	D	Bryan Namoff Gonzalo Peralta	18	17	2398 1514	1	0	6	4	27	13	2	0	3	2
2	M	*Joe Vide	18	7	1514 590	1	0	6 6	3 1	26	13 5	2	0	3	0
3	D	Marc Burch	28	21	590 1817	0	3	13	5	25	5 14	0	26	7	0
	M							7	5	25 30		0	20		1
15		Rod Dyachenko	19	5	776	0	3	7			11	2	1	4	0
22	M	Ryan Cordeiro	8	1	207 279	0	1		2	0	1	0	1	0	0
34	F	Franco Niell	7	3 3	279	0	1	3	0	4	5	6	0	0	0
21	D	Pat Carroll	4			0	0	0	0	1	~	0	0	~	0
12	GK	Jose Carvallo	1	1	90	0	0	0	0	0	0	0	0	0	0
27	GK	Louis Crayton	12	12	1080	0	0	0	0	0	4	0	0	2	0
16	D	Greg Janicki	3	3	216	0	0	2	0	3	2	0	0	0	0
6	M	Domenic Mediate	8	4	437	0	0	2	1	7	2	1	0	2	0
14	M	Ben Olsen	1	0	15	0	0	0	0	1	0	0	0	0	0
16	M	Dan Stratford	5	1	81	0	0	1	0	2	0	0	0	0	0
28	M	Craig Thompson	6	2	241	0	0	1	1	4	3	1	0	2	0
1	GK	Zach Wells	17	17	1530	0	0	0	0	0	1	0	0	0	0
20	D	Michael Zaher	3	2	124	0	0	0	0	3	2	0	0	0	0
8	D	Ibrahim Koroma	0	0	0	0	0	0	0	0	0	0	0	0	0
13	M-D	*Ryan Miller (DC)	0	0	0	0	0	0	0	0	0	0	0	0	0
40	GK	James Thorpe	0	0	0	0	0	0	0	0	0	0	0	0	0
		Is received				1									
	TEAM TO		30	30	2700	43	47	352	152	379	377	78	165	66	6
	OPPONE	NT TOTALS	30	30	2700	51	52	351	155	377	379	82	128	57	4

GAME-WINNING GOALS:

GAINE-WINNING GOALS: Luciano Emilio 4, Joe Vide 1, Clyde Simms 1, Santino Quaranta 1, Jairne Moreno 1, Gonzalo Martinez 1, Francis Doe 1, Fred 1 GAINE-WINNING ASSISTS: Jairne Moreno 3, Ivan Guerrero 2, Santino Quaranta 1, Marcelo Gallardo 1, Luciano Emilio 1, Rod Dyachenko 1, Marc Burch 1 PENALTY KICK GOALS/ATTEMPTS: Jairne Moreno 4-5

D.C. UNITED INDIVIDUAL GOALKEEPING

UNF	POS	GOALKEEPER	GP	GS	MIN	SHTS	sv	GA	GAA	PG	PA	w	L	т	SO
27	GK	Louis Crayton	12	12	1080	64	43	19	1.58	0	0	3	6	3	4
1	GK	Zach Wells	17	17	1530	85	56	28	1.65	0	0	8	8	1	1
12	GK	Jose Carvallo	1	1	90	6	2	4	4.00	0	0	0	1	0	0
	TEAM T	OTALS	30	30	2700	155	101	51	1.70	0	0	11	15	4	5
	OPPONE	ENT TOTALS	30	30	2700	152	108	43	1.43	4	5	15	11	4	11

* = Played with other teams in 2008. Only D.C. United statistics listed here.

2007 MLS LINEUPS

4/7 @ Colorado L1-2 I DCU 0-1-0 Perkins Erpen Boswell Namoff DeRoux (Casel 58 [A 80]) B: Carroll [A 80] Gornez Olsen Moose (Fred 54) Emilio [G 80] Moreno

5/19 @ Toronto FC W 2-1 I DCU 2-3-1 Perkins Namoff Erpen (Kpene 56) Boswell Gomez (Simms 80) Olsen Gros Emilio Moreno [PK 79] (deRoux 87)

6/23 @ Real Salt Lake L 1-2 I DCU 5-4-2 Nolly Namoff (Addlery 79) Boswell Erpen (Simms 59) Gros Fred [A 87] B. Carroll Golsen Emilio [G 87] Dyachenko (Koene 44)

7/22 @ New York L 1-0 I DCU 7-6-3 Perkins McTavish Boswell Vanney Burch (DeRoux 73) Simms (Addlery 55) B. Carroll Gomez Gros Emilio Fred [E 92+]

8/25 @ Toronto FC W 1-0 | DCU 12-6-3 Perkins [A 4] Namoff McTavish Vanney Burch Carroll Gomez (Mediate 84) Simms Fred [G 4] Dyachenko (Moreno 46) Addlery [A 4] (Kpene 61)

9/23 @ Chicago D 1-1 I DCU 15-6-5 Perkins Namoff (Simms 43) Boswell Vanney Burch Mediate (DeRoux 69) Carroll (Addlery 53) McTavish Gros Moreno [G 84] Emilio 4/14 v. Kansas City L-2-4 | DCU 0-2-0 Perkins Erpen [A 11] (Fred 46) Boswell Namoff McTavish B. Carroll [A 11] Gomez [G 34] Olsen Gros Emilio [G 11] Moreno

5/26 v. Houston W 2-1 I DCU 3-3-1 Perkins Namoff Boswell Erpen Fred (Simms 77) Carroll Gomez [G 4, A 27] (Dyachenko 89) Olsen [G 27] Gros Emilio [A 27] Kpene (Addlery 71)

6/28 v. Colorado W 4-1 I DCU 6-4-2 Perkins Erpen Simms Gros Carroll (Dyachenko 90) Fred [A 71, G 82] (Burch 86) Moose Kpene (Addlery 12 [G 71, A 82]) Emilio [G 87]

8/5 @ New England W 3-0 1 DCU 8-6-3 Perkins Boswell Namoff (Mediate 78) Burch (A 31) McTavish Gros (G 22) Olsen (A 76) Dyachenko Sims Emilio (G 31, G 76) Kpene (A 31) (Moreno 46, B. Carroll 74)

9(0) @ FC Dallas W 4-0 1 DCU 13-6-3 Perkins Boswell Namoff Vanney Burch Simms [A 4] Gomez [G 47] [A 50] (Dyachenko 81) Olsen [G 4] (G 46+] (Mediate 62) Fred [G 50] Moreno Emilio (McTavish 51)

9/29 x, Toronto FC W 4-1 I DCU 16-6-5 Perkins McTavish Boswell Vanney Burch [G 52] Fred [A 52] (G 67] Gomez (Carroll 71) Simms [A 66] Gros (Olsen 46 [A 66]) Emilio [G 70] Kpene (Moreno 46 [G 66]) 4/28 @ Columbus L 0-1 I DCU 0-3-0 Perkins Namoff Boswell McTavish (Casal 74) Fred B. Carroll (Moose 46) Gomez (Addlery 68) Olsen Gros Emilio Moreno

6/02 @ L.A. Galaxy D 0-0 1 DCU 3-3-2 Perkins Namoff Boswell Erpen Fred (Dyachenko 91+) Gomez Simms Gros Olsen (Casal 78) Moreno Emilio (Kpene 73)

7/4 @ Kansas City W 1-0 1 DCU 7-4-2 Perkins Gros Vanney McTavish Simms [A 44] Fred [A 44] (deRoux 86) B. Carrol B. Carrol Moose (Mediate 46) Addlery (Dyachenko 77) Emilio [G 44]

8/9 v. L.A. Galaxy W 1-0 I DCU 96-3 Perkins Namoff (Vanney 89) Boswell McTavish Burch (A 27] Olsen (B. Carroll 70) Fred Simms Gros Emilio [G 27] Kpene

906 @ Chivas USA D 2-2 I DCU 13-6-4 Perkins Namoff Boswell Burch Vanney Simms Gomez (A 3) Olsen (Mediate 82) Fred Emilio (G 3) [G 26] Moreno (A 3) (B. Carroll 76)

10/F @ Kansas City D 1-1 I DCU 16-6-6 Perkins Namoff Boswell Burch I/A 56] Vanney Olsen (Moreno 73) McTavish McTavish McTavish Gormez (G 56] (Dyachenko 80) Emilio 5/3 v. New England D 1-1 I DCU 0-3-1 Perkins Erpen Boswell Namoff Fred (Kpene 79) Gomez Olsen Simms (B. Carroll 54) Gross Addlery (Moreno 46 (PK 50)) Emilio

6/10 v. New York W 4-2 I DCU 4-3-2 Perkins Namoff IE 60] Erpen IA 49] Gros [A 15] Fred [A 15, A49] (McTavish 88) B. Carroll [A 72] Gomez [A 72, A 84] Olsen [G 15, G 72, G 84] Burch 91+) Emilio (Moose 74) Moreno [A 84]

7/9 @ Houston Lo-1 | DCU 7-5-2 Perkins Gros Vanney Boswell McTavish Fred Carroll (Simms 76) Gornez Olsen (Burch 66) Addlery (Dyachenko 64) Emilio

8/18 @ Columbus W 2-0 I DCI 10-6-3 Perkins Namoff McTavish Vanney Burch Fred (G 52) Gomez (B. Carroll 76) Simms Gros (Mediate 9) Moreno (Dyachenko 86) Emilio [G 63]

9(09 x, New England W 4-2 I DCU 14-6-4 Perkins Mamoff McTavish Vanney Burch Gros Gros (A 67) (Boswell 77) Simms (B. Carroll 69) (A 83) Fred (G 31) (Olsen 61) [A 67] Emilio (G 67) (G 83) Moreno (A 31) (G 69)

10/13 v. Chicago D 0-0 I DCU 16-6-7 Perkins Namoff McTavish Vanney Burch Gomez Simms Fred (Dyachenko 64) Olsen Emilio Kpene (Carroll 46) 5/6 v. Chivas USA W 2-1 I DCU 1-3-1 Perkins Boswell Erpen Gross B. Carros B. Carros Gomez [G 48] (deRoux 78) Olsen (A 48] Moree (Cassi 46) Kpene (A 43) (Emilio 66) Moreno (PK 65)

6/16 v. Chicago W 3-1 I DCU 5-3-2 Perkins Erpen McTavish Gros Fred B. Carroll (Simms 71) B. Carroll (Simms 71) B. Carroll (Simms 71) Gomez (A 25) (Moose 66) Olsen (Addlery 83) Dyachenko [G 6] Emilio [G 25, G 51]

7/14 v, FC Dallas D 33 I DCU 7-53 Perkins Gros Vanney Boswell (A 45) McTavish Fred (A 8, G 35) B. Carroll Gomez Olsen (A 47) (Simms 91+) Moreno (A 8, A 45) (Kpene 55) Emilio (G 8, G 47)

8/22 v. New York W 3-1 DCU 11-6-3 Perkins Namoff McTavish Vanney Burch Olsen (G 6] (A 8) Gomez (G 8) (Dyachenko 73) Simms Fred (Mediate 83) Emilio (B. Carroll) Moreno (A 8) (G 48)

9/12 v. Real Salt Lake W 2-1 I DCU 15-6-4 Perkins Mamoff Boswell (A 73) McTavish Burch Olsen (Simms 80) Carroll Gornez (A 16) [G 73] Groio [G 16] Kpene (Fred 46) [A 73]

10/20 v. Columbus L23 I DCU 16-7-7 Perkins Boswell McTavish Burch Mediate (Olsen 46 [A 89]) Carroll Gomez [G 89, PK 93+] Fred [A 89] Emilio (Simms 49) Moreno (Kpene 12)

2007 MLS CUP PLAYOFFS

10/25 @. Chicago L 0-1 | Leg 1 Perkins Burch Vanney Fred Gomez Olsen Carroll (Emilio 78) McTavish Simms Kpene (Moreno 46) Namoff

11/1 v. Chicago D 2-2 | Leg 2 Perkins Namoff Boswell (McTavish 59) Vanney Burch (Dyachenko 41 [A 69, A 74]) Olsen Gomez [A 69, G 74] Simms [G 69] Fred Emilio (Addlery 65) Moreno

2007 U.S. OPEN CUP

7/11 @ Harrisburg City Islanders L 0-1 | Third round Nolly Burch Boswell (McTavish 45) Mediate deRoux B. Carroll (Gros 45) Simms Dyachenko (Moose 65) J. Carroll North (Mupier 58) Addlery

2007 CONCACAF CHAMPIONS' CUP

- 2/21 @ CD Olimpia W 4-1 | Quarterfinals, Leg 1 Perkins Erpen [G 74] Gomez [G 29, 59] Emilio [G 44] Olsen Carroll Gros Simms Namoff Boswell Moreno
- 3/1 v CD Olimnia W 3-2 | Quarterfinals, Leg 2 Perkins (Nolly 67) Namoff Boswell Erpen McTavish B. Carroll Gomez [PK 49] [A 84] Simms Gros Emilio [G 37] (Moreno) [84] Moreno

3/15 v. CD Guadalajara D 1-1 I Semifinals, Leg 1 Perkins Erpen Boswel Namoff Olsen B. Carroll (deRoux 60) Gomez [A 91] Simms Gros Emilio [G 91+] Moreno (Walker 70)

4/3 @ CD Guadalaiara L 1-2 | Semifinals, Leg 2 Perkins Erpen Boswel Namoff Olsen Simms B. Carroll Gomez Gros (deRoux 31, Fred 66) Emilio Moreno [G 36] (Walker 76)

2007 COPA SUDAMERICANA

McTavish Boswell

B.Carroll

Dyachenko [G 12] (Simms 59)

Emilio (Kpene 76)

Gros

Fred

9/26 v. CD Guadalajara W 2-1 | Round-of-16, Leg 1 Perkins Namoff (Boswell 88) McTavish Vannev Burch Olsen [G 23] Gomez (B. Carroll 73) Simms [G 55] Fred nilio Moreno (Gros 56)

10/2 @ CD Guadalajara L 0-1 | Round-of-16, Leg 2 Perkins Boswell (Dyachenko 69) Namoff Vannev Gros (deRoux 77) Olsen Gomez Moreno (B. Carroll 63) McTavish Emilio Simms

2007 SUPERLIGA 7/29 v. Club America W 1-0 I Group B, Game 2 Perkins, Burch

7/25 v. Morelia D 1-1 I Perkins I Group B, Game 1 Boswell Gros McTavish Fred B. Carroll Gomez [G 7] Olsen Dyanchenko (Addlery 67) Emilio

2007 FRIENDLIES

7/25 @ CD Motagua W 4-2 | Miami, FL Nolly Namoff (Casal 69) Boswell Erpen (Wilson 60) Erpen (Wilson 60) Olsen (McTavish 60) B. Carroll (Moose 45 [A 34]) Simms (Arguez 69) Gros [G 6] (deRoux 69 [G 74]) Gomez [A 6, G 34] (J. Carroll 60 [A 74]) Moreno [A 34] (Walker 60) Emilio (Kpene 69)

8/1 @ Houston Dynamo L 0-1 | Group B, Game 3 Perkins Boswell Burch (Moreno 63) Gros McTavish Olsen Gomez [A 12] (Namoff 81) Olsen (Mediate 88) B. Carroll (Simms 83) Dyachenko (Kpene 35) Gomez Fred (Namoff 79) Fmilio

8/15 @ L.A. Galaxy L 0-2 | Semifinals Perkins Boswell (Kpene 66) McTavish Namoff Vanney (Gomez 46) Fred (Moose 86) B. Carroll Olsen (B. Carroll 70) Fred Gros Moreno Emilio

2007 SCHEDULE AND RESULTS

DATE 0/221/2007 0/21	OPPONENT AT CD Olimpia * CD Olimpia * CD Guadalajara * at CD Guadalajara * at Los Angeles New York Chicago Chicago Columbus * t Houston # at Nos Angeles at Columbus at Houston # at Nos Angeles at Columbus at Columbus	RWWWTLLLITWWWTWWLWWLLTLTWLWWLWWWTWWTWWLTTL.	SCORE 4 3 2 2 1 1 1 2 2 4 1 1 1 2 2 1 1 1 2 2 2 0 0 4 3 1 2 4 1 0 0 1 3 3 0 1 1 0 0 3 0 0 3 0 0 2 2 0 3 1 0 0 4 2 2 4 2 1 1 2 1 4 1 0 1 1 0 1 3 3 0 1 1 0 0 3 0 0 2 0 3 1 0 0 4 2 2 4 2 1 1 2 1 4 0 1 1 0 0 2 3 1 0 0 2 0 3 1 0 0 0 2 0 3 1 0 0 0 2 0 3 1 0 0 0 2 0 3 1 0 0 0 2 0 3 1 0 0 0 2 0 3 1 0 0 0 2 0 3 1 0 0 0 2 0 3 1 0 0 0 2 0 3 1 0 0 0 2 0 3 1 0 0 0 2 0 3 1 0 0 0 2 0 3 1 0 0 0 2 0 3 1 0 0 0 2 0 3 1 0 0 0 2 0 3 1 0 0 0 2 0 3 1 0 0 0 2 0 3 1 0 0 0 2 0 3 1 0 0 0 0 0 0 0 0 0 0 0 0 0 0 0 0 0	- - - - - - - - - - - - - -	W-L-T	 - PTS 0 0 0 0 1 4 7 7 10 11 14 14 7 7 10 11 14 17 17 223 2 - 4 24 	NOTES: CC: Gomez (29,60) Emilio (45+) Erypern (83); OL1: Carcamo (34) DC: Emilio (37,84) Gomez (14, 49); OL1: H. Thomas (14X 30) Pacini (75) DC: Gross (6) Gomez (34) Emilio (65) DeRoux (74); MOT: V. Bernandez (23) J. Bernandez (90) DC: Emilio (11) Gomez (34); KC: Harrington (3) Victorine (8) Johnson (45) Sealy (54) CLB: Hendrickson (28) DC: Gomez (34) Moreno (52) (75) CC: Gomez (34) Moreno (52) (75) CC: Gomez (34) Moreno (52) (75) DC: Gomez (74) Moreno (54) (75) DC: Dyachenko (15) (75) (75) (75) (75) (75) (75) (75) (7
						55 - -	DC: Gomez (89,90); CLB: Rogers (21,90) Moreno (66) CHI: Rolfe (14) DC: Simms (69) Gomez (74); CHI: Barrett (31) Rolfe (33)

- COMPETITION KEY
 CONCACAF Champions Cup
 ~
 InterAmerican Cup

 @ CONCACAF Champions League
 \$
 MLS Cup Playoffs

 ~ Copa Nissan Sudamericana
 #
 SuperLiga

 & Friendly
 %
 U.S. Open Cup

- FC Giants Cup $^{+}$

2007 LEAGUE STANDINGS

	OVERALL										ME				- RO	AD		
	GP	W	L	Т	PTS	GF	GA	GD	w	L	Т	GF	GA	w	L	Т	GF	GA
D.C. United	30	16	7	7	55	56	34	22	10	2	3	37	22	6	5	4	19	12
New England	30	14	8	8	50	51	43	8	8	3	4	32	21	6	5	4	19	22
New York	30	12	11	7	43	47	45	2	9	3	3	30	16	3	8	4	17	29
Chicago	30	10	10	10	40	31	36	-5	6	3	6	16	15	4	7	4	15	21
Kansas City	30	11	12	7	40	45	45	0	7	5	3	22	18	4	7	4	23	27
Columbus	30	9	11	10	37	39	44	-5	5	5	5	17	17	4	6	5	22	27
Toronto FC	30	6	17	7	25	25	49	-24	5	7	3	17	18	1	10	4	8	31
OVERALL										- нс	ME				RO	AD		
	GP	w	DVEF L	RALL T	PTS	GF	GA	GD	w	- HC L	DME T	GF	GA	w	RO L	AD T	GF	GA
Chivas USA			DVEF L 7	RALL T 8			GA 28	GD 18		- HC L	DME T 4		GA 8		• RO L	AD T 4		GA 20
Houston	GP	W 15 15	DVEF L 7 8	Т	PTS	GF 46 43		18 20	W 10 8	L 1 3	T 4 4	GF		w	L 6 5	T 4 3	GF 18 21	20 12
Houston FC Dallas	GP 30 30 30	W 15	L 7 8 12	T 8	PTS 53 52 44	GF 46 43 37	28 23 44	18 20 -7	W 10 8 7	L 1	T 4	GF 28 22 17	8 11 17	W 5 7 6	L 6 5 7	T 4 3 2	GF 18 21 20	20 12 27
Houston FC Dallas Colorado	GP 30 30 30 30	W 15 15 13 9	L 7 8 12 13	T 8 7	PTS 53 52 44 35	GF 46 43 37 29	28 23 44 34	18 20 -7 -5	W 10 8 7 6	L 1 3 5 4	T 4 3 5	GF 28 22 17 16	8 11 17 11	W 5 7 6 3	L 6 5 7 9	T 4 3 2 3	GF 18 21 20 13	20 12 27 23
Houston FC Dallas	GP 30 30 30	W 15 15 13	L 7 8 12	T 8 7 5	PTS 53 52 44	GF 46 43 37	28 23 44	18 20 -7	W 10 8 7	L 1 3 5	T 4 4 3	GF 28 22 17	8 11 17	W 5 7 6	L 6 5 7	T 4 3 2	GF 18 21 20	20 12 27

2007 MLS STATISTICS (16-7-7, 55 PTS.)

UNF	POS	PLAYER Luciano Emilio	GP 29	GS 28	MIN 2410	G 20	A 1	SHT 79	SOG	FC 35	FS 39	OFF 21	CK	C 2	E 0
10	M	Christian Gomez	29	28	2410	10	9	82	47	35 34	39 43	10	43	6	0
7	M	Fred	27	27	2097	7	8	82 28	44 14	34 45	43 40	21	43 7	5	1
14	M	Ben Olsen	26	23	1881	7	8	28 29	14	45 49	40 41	11	30	э 8	0
	F	Jaime Moreno	24		1440	7		29 34	18	49 24	30		30	3	0
99 4	F D			15 15	1362	1	6 3	34 9		24	30 12	15 1	3 19	3	
	F	Marc Burch	18				3		3					3	0
33		Nicholas Addlery	11	4	456	1		9	2	11	8	10	0	1	0
17	M-D	Joshua Gros	22	22	1854	1	1	11	8	22	20	5	0	3	0
15	F	Rod Dyachenko	14	4	378	1	0	5	3	22	1	3	0	3	0
27	F	Jerson Monteiro (TOT)	5	1	154	1	0	3	3	3	0	1	0	0	0
27	F	Jerson Monteiro (DC)	0	0	0	0	0	0	0	0	0	0	0	0	0
16	M	Brian Carroll	28	19	1801	0	4	7	1	39	15	1	2	7	0
19	M-D	Clyde Simms	25	16	1505	0	3	15	7	20	6	0	0	1	0
32	D	Bobby Boswell	23	22	1963	0	2	7	2	42	4	0	0	5	1
5	D	*Facundo Erpen	11	11	881	0	2	5	0	19	9	0	0	3	0
20	F	Guy-Roland Kpene	15	8	626	0	2	18	12	17	10	8	2	2	0
6	M	Kasali Yinka Casal	4	0	105	0	1	0	0	8	3	1	0	1	0
1	GK	Troy Perkins	29	29	2610	0	1	0	0	1	11	0	0	0	0
21	M-D	Stephen deRoux	6	1	115	0	0	2	1	2	4	3	0	0	0
18	D	Devon McTavish	22	20	1825	0	0	7	4	25	15	0	0	2	0
12	M	Domenic Mediate	10	2	330	0	0	3	2	12	4	4	0	1	0
8	M	Justin Moose	7	4	319	0	0	6	4	6	5	0	2	1	0
26	D	Brvan Namoff	24	24	2089	0	0	3	0	37	23	1	0	6	0
22	GK	Jay Nolly	1	1	90	0	0	0	0	0	0	0	0	0	0
6	D	Greg Vanney (TOT)	24	23	2041	0	0	8	2	31	11	0	12	5	0
6	D	Greg Vanney (DC)	15	14	1261	õ	Ő	2	1	18	6	Ő	12	2	õ
3	M	Bryan Arguez	0	0	0	õ	Ő	ñ	ò	0	õ	Ő	0	õ	õ
24	M-D	Jeff Carroll	õ	õ	Ő	õ	Ő	ő	õ	õ	õ	Ő	õ	õ	õ
40	GK	Shawn Crowe	ñ	õ	Ő	õ	0	õ	õ	õ	õ	0	Ő	õ	õ
25	F	Mira Mupier	ñ	ŏ	ő	õ	ő	ŏ	õ	õ	õ	0	õ	0	Ő
13	F	Brad North	ñ	ő	ñ	õ	ő	ő	õ	ő	ő	0	ő	ő	ő
10	0.000-000	Is received	0	0	0	1	0	0	0	0	0	0	0	0	0
	TEAM TO		30	30	2700	56	52	361	190	509	366	115	120	65	2
		INT TOTALS	30	30	2700	34	36	349	164	366	509	68	120	56	2

GAME-WINNING GOALS: Luciano Emilio 4, Ben Olsen 3, Fred 3, Jaime Moreno 2, Christian Gomez 2, Joshua Gros 1, Nicholas Addlery 1 GAME-WINNING ASSISTS: Christian Gomez 5, Fred 3, Clyde Simms 2, Ben Olsen 2, Troy Perkins 1, Jaime Moreno 1, Luciano Emilio 1, Brian Carroll 1, Marc Burch 1, Bobby Boswell 1, Nicholas Addlery 1 PENALTY KICK GOALS/ATTEMPTS: Jaime Moreno 44, Christian Gomez 2-3

D.C. UNITED INDIVIDUAL GOALKEEPING

UNF	POS	GOALKEEPER	GP	GS	MIN	SHTS	sv	GA	GAA	PG	PA	w	L	т	SO
1	GK	Troy Perkins	29	29	2610	155	117	32	1.10	1	3	16	6	7	8
22	GK	Jay Nolly	1	1	90	9	7	2	2.00	0	0	0	1	0	0
	TEAM TO		30	30	2700	164	124	34	1.13	1	3	16	7	7	8
	OPPONEN	IT TOTALS	30	30	2700	190	130	56	1.87	6	7	7	16	7	5

2007 POSTSEASON STATISTICS

UNF	POS	PLAYER	GP	GS	MIN	G	Α	SHT	SOG	FC	FS	OFF	СК	С	E	
10	M	Christian Gomez	2	2	180	1	1	8	3	3	5	4	4	0	0	
19	M-D	Clyde Simms	2	2	180	1	0	2	2	2	1	1	0	0	0	
15	F	Rod Dyachenko	1	0	49	0	2	1	0	1	1	0	0	0	1	
33	F	Nicholas Addlery	1	0	25	0	0	2	1	0	0	0	0	0	0	
32	D	Bobby Boswell	1	1	59	0	0	1	0	0	1	0	0	0	0	
4	D	Marc Burch	2	2	131	0	0	0	0	1	1	0	0	0	0	
7	M	Fred	2	2	180	0	0	1	0	5	8	0	2	0	0	
16	M	Brian Carroll	1	1	78	0	0	1	0	4	1	0	0	1	0	
11	F	Luciano Emilio	2	1	77	0	0	2	2	0	1	0	0	0	0	
20	F	Guy-Roland Kpene	1	1	45	0	0	0	0	1	3	0	0	0	0	
18	D	Devon McTavish	2	1	121	0	0	1	0	3	1	0	0	1	0	
99	F	Jaime Moreno	2	1	135	0	0	1	0	1	6	1	1	1	0	
26	D	Bryan Namoff	2	2	180	0	0	0	0	4	1	0	0	0	0	
14	M	Ben Olsen	2	2	180	0	0	2	0	3	4	2	3	0	0	
1	GK	Troy Perkins	2	2	180	0	0	0	0	1	1	0	0	1	0	
6	D	Greg Vanney	2	2	180	0	0	0	0	2	0	0	5	0	0	
		TOTALS	2	2	180	2	3	22	8	31	36	8	15	4	1	
	OPPON	IENT TOTALS	2	2	180	3	3	18	9	38	31	2	6	4	0	

GAME-WINNING GOALS: None GAME-WINNING ASSISTS: None PENALTY KICK GOALS/ATTEMPTS: None

D.C. UNITED INDIVIDUAL GOALKEEPING

UNF	POS	GOALKEEPER	GP	GS	MIN	SHTS	sv	GA	GAA	PG	PA	w	L	т	so	REC
1	GK	Troy Perkins	2	2	180	9	5	3	1.50	0	0	0	1	1	0	0-0-0
	TEAM TOTALS OPPONENT TOTALS		2 2	2 2	180 180	9 8	5 5	3 2	1.50 1.00	0 0	0 0	0 1	1 0	1 1	0 1	0-0-0 0-0-0

OT

2006 MLS LINEUPS

4/2 v. New York D 2-2 I DCU 0-0-1 Perkins Frideaux Erpen IG 66] Wilson Gros IA 55] B. Carroll Olsen IA 66] Simms (Eskandarian 46 [G 55]) Adu [A 55, A 65] Filomeno (Quaranta 75) Moreno

5/6 @ Colorado L 1-2 | DCU 3-1-2 Perkins Boswell Erpen (Gros [A 49] Namotfi B. Carroll B. Carroll Skandarian [A 49] Moreno Walker (Adu 44)

6/3 v. New England W 1-0 I DCU 7-1-3 Perkins Namoff Boswell Erpen Gros Adu B. Carroll B. Carroll Simms Eskandarian (Filomeno 75) Moreno (G 14)

6/28 @ Kansas City W 3.2 I DCU 10-1-5 Perkins Erpen Namoff Gors (Wilson 58) Gornez (G 50) (Quaranta 59) B. Carroll (A 16) Simms McTavish Morano (A 50) (Nickell 87) Adu (G 16, A 50)

7/29 @ Real Salt Lake L1-2 | DCU 13-2-6 Perkins Boswell Erpen Adu (Wilson 53) B. Carroll Gomez [A 36] Olsen (Simms 69) Gros [A 36] Moreno [G 36] Moreno [G 36]

9/9 v. Real Salt Lake D 1-1 | DCU 14-3-9 Rimando Varnoff Erpen Prideaux Donnet (Walker 68) B. Carroll Dyachenko (Simms 75) Olsen (Nickell 82) DeRoux Adu (G 45) Moreno 4/8 v. Chivas USA W 2-0 1 DCU 1-0-1 Perkins Boswell Erpen Wilson (Walker 79 [A 91+]) B. Carroll Gomez [A 59] (Adu 76 [A 91+]) Olsen Filomeno (Simms 46) Moreno [G 59, G 91+)

5/13 v. Kansas City W 2-1 I DCU 4-1-2 Perkins Boswell Erpen Gros Mediate B. Carroll Gomez [A 12] Adu Eskandarian [G 12] (Walker 88) Moreno [A 12, PK 23]

6/11 @ Los Angeles D 1-1 | DCU 7-1-4 Perkins Erpen [A 21] Boswell Namoff Gros Adu B. Carroll Gomez [G 21] (Mediate 81) Simms Moreno [A 21] Eskandarian (Filomeno 45)

7/4 @ FC Dallas W 1-0 | DCU 11-1-5 Perkins Boswell Namoff Erpen Gros B. Carroll Gomez [G 34] (Eskandarian 70) Simms (Olsen 76) McTavish (Wilson 46) Adu [A 34]

8/16 @ New York D 0-0 I DCU 13-2-7 Perkins Namolff Bosswell Erpen Gros Adu (Simms 45) B. Carroll Gomez (Dyachenko 85) Olsen Eskandarian (Walker 78) Moreno

9/13 @ New England D 1-1 | DCU 14-3-10 Perkins Erpen Boswell Namotf Gros [G 25] Olsen 8. Carroll Gomez Donnet (DeRoux 71) Adu (Walker 88) Moreno (Dyachenko 75) 4/15 v. Houston W 2-0 I DCU 2-0-1 Parkins Gros [G 25] Boswell Erpen Prideaux B. Carroll Gomez [G 71] (Wilson 89) Olsen Adu Filomeno (Eskandarian 64) Moreno

5/20 @ Columbus D 1-1 I DCU 4-1-3 Perkins Boswell Erpen Adu B. Carroll Filomeno (Simms 75) Gomez [G 29] Gros Moreno Eskandarian

6/17 @ New England D 1-1 | DCU 7-1-5 Perkins Erpen Boswell Gros Namoff Adu B. Carroll Gomez Simms Moreno (G 44] Filomeno I (G 44]

7/8 @ Columbus W 1-0 | DCU 12-1-5 Perkins Boswell Erpen Gros B. Carroll Olsen (Gomez 58) Simms Adu (Wilson 70) Eskandarian [G 42, E 65] Moreno

8/19 v. Colorado D 1-1 i DCU 13-2-8 Perkins Stokes (Walker 45) Boswell Erpen Adu B. Carroll Gomez [G 56] (Mediate 70) Olsen Gros Eskandarian (Dyachenko 87) Moreno [A 56]

9/17 @ Chicago L 0-1 I DCU 14-4-10 Perkins Boswell Namoff [E 73] Donnet (Ssejjemba 65) B. Carroll DeRoux Gomez (Stokes 89) Gros [E 88] Moreno Adu (Dyachenko 76) 4/22 @ New York Wr4-1 I DCU 3-0-1 Perkins Boswell Prideaux (Namotfi 82) Erpen [G 71] Gros Adu B. Carroll (A 59, A 88) Gomez (Simms 85) Olsen [A 59] (Walker 77 [G 88)) Moreno

5/27 @ Kansas City W 3-1 | DCU 5-1-3 Perkins Erpen Boswell [C 46+] Namoff Gros. Adu [A 46+] B. Carroll Gomez [A 2] (Nickell 87) Simms Moreno [G 2, PK 18] (Filomeno 80) Eskandarian (Mediate 68)

6/21 v. Chicago W 1-0 I DCU 8-1-5 Perkins Namoff Bosswell Erpen Gros Mediate (McTavish 44) B. Carroll Gomez [A 17] (Wilson 72) Simms [G 17] Adu Moreno (Walker 77)

7/15 v. Columbus W 3-2 I DCU 13-1-5 Perkins Namoff Boswell Erpen (Wilson 45) Olsen (6 44) (Walker 68) B. Carroll (6 49) Gomez (6 16) Simms Gros Adu (McTavish 82) Moreno

8/26 v. Los Angeles L 2-5 i DCU 13-3-8 Perkins Namoff (DG 71) Boswell Erpen (G 69) Walker (Adu 61) B. Carroll Olsen (Gomez 45 [A 69]) Simms (Mediate 73) Gros Eskandarian Moreno

9/23 v. New York W 4-3 I DCU 15-4-10 Parkins Boswell Erpen I, 6 60, E 611 Donnet IG 88] Gomez (G 60, A 73, A 89] J. Carroll Olsen I, A 731 (Stokes 84) Adu Dyachenko (Moreno 57 IG 73, A 60, A 891) Walker (Simms 64) 4/29 v. FC Dallas D 1-1 I DCU 3-0-2 Perkins Gros [A 17] Boswell Erpen Prideaux (Walker 87) B. Carroll Gomez Olsen [G 17] Adu Eskandarian [A 17] (Filomeno 77) Moreno

5/31 v. Columbus W 5-1 1 DCU 6-1-3 Perkins Erpen Gros (G 58) Adu B. Carroll (J. Carroll 79) Gomez (A 71) (Mediate 73) Simms Eskandarian (G 71) Moreno (PK 8) (Filomen 76 (G 78))

6/24 v, Kansas City W1-0 I DCU 9-1-5 Perkins Erpen Boswell Erpen Gornez (Oueranta 80) Simms (A 52) McTavsh (Wilson 76) Adu Moreno (G 52) (Moose 89)

7/22 @ Chicago D 1-1 | DCU 13-1-6 Perkins Namoff Boswell Erpen Olsen (Walker 80) B. Carroll Simms (Eskandarian 45 [G 74]) Gros Adu Gornez [A 74] Moreno [A 74]

9/3 @ Chivas USA W 2-1 | DCU 14-3-8 Perkins Namoff Boswell Gros [E 94+] Erpen B. Carroll Gomez [G.3, G.33] (Simms 69) Olsen Adu (Donnet 46) Eskandarian Moreno (Walker 56)

9/30 @ Houston L 0-1 | DCU 15-5-10 Perkins Gros Bosweil Namoff Donnet (Simms 77) Gomez (Dyachenko 67) Olsen B. Carroll Adu Moreno (Walker 66) 10/7 v. New England L 1-2 i DCU 15-6-10 Perkina Boswell Namoff (A 26) Donnet (DeRoux 61) B. Carroll Olsen Adu (Walker 82) Gomez (G 26) Dyachenko (Eskandarian 61) Moreno (A 26) 10/15 v. Chicago L2-3 I DCU 15-7-10 Rimando Boswell Erpen Namoff Adu [A34, A 82] B. Carroll Donnet (Olsen 45) Gomez [G 34, G 82] (Simms 84) Gros Dyachenko (Eskandarian 45) Moreno (A 34]

2006 MLS CUP PLAYOFFS

10/21 @ New York W 1-0 I Eastern Conference Semifinal I Leg 1 Perkins Namoff Boswell Erpen Gros B. Carroll 89 Olsen (J. Carroll 89 Adu (Prideaux 78) Gomez (G 77) Eskandarian (Simms 85) Moreno (A 77) 10/29 v. New York D 1-1 I Eastern Conference Semifinal I Leg 2 Perkins Namoff Boswell Erpen Gros IA 86] B. Carroll Olsen Adu (Donnet 81) Gomez (G 86) (Simms 89) Eskandarian (Dyachenko 71) Moreno

2006 U.S. OPEN CUP

8/1 v. Columbus W 2-1 | Fourth Round Rimando Boswell Erpen Adu (Dyachenko 88) B. Carroll (Simms 76) Gomez (A 22, A 93) Olsen (Nickell 98) Gros Eskandarian (Walker 67 (C 93)) Moreno (G 22) 8/23 v. New York W 3-1 I Quarterfinals Rimando Boswel Namoff Erpen Gros [G 37] Mediate [A 37] (Moreno 60) B. Carroll Simms Dyachenko [A 37] (Olsen 59 [A 84]) Eskandarian [A 61] (Stokes 78) Walker [G 61, G 84] (Nickell 85) Perking Namoff Boswell Erpen Gros B. Carroll Olsen Adu (Donnet 65) Gomez (Simms 81) Eskandarian (Dyachenko 75) Moreno

11/5 v. New England L 0-1 | Eastern Conference Championship

9/6 @ Chicago L 0-3 I Semifinals Perkins Namoff Boswell Erpen Gros B. Carroll (DeRoux 80)] Gomez Simms (Olsen 70) Prideaux (Donnet 64) Walker (Dyachenko 46) Adu

2006 FRIENDLIES

3/ 2 @ Getafe L 1-3 Perkins (Rimando 45) Erpen Boswell Boswell Gros [A 10] (Mediate 77) B. Carroll (McTavish 86) Olsen (Simms 45) Gornez [A 10] (Moose 66) Adu (Quaranta 45) Moreno (Dyachenko 77) Filomeno (E 10] (Walker 45) 7/12 v. Celtic FC W 4-0 Firpen (Stokes 77 [A 78]) Boswell (G 66] (McTavish 72) Wilson (DeRoux 77) Gros (Mediate 66) Olsen (J. Carroll 59) Gromez [A 44, A 66] (Dyachenko 67) Adu (G 44) (Nickell 63 [A 78]) Eskandarian (Walker 46 [G 57]) Quaranta (Moose 46) 8/9 v. Real Madrid D 1-1 Perkins Boswell Erpen Gros Gonez (Dyachenko 82) Olsen (Walker 76) B. Carroll Adu Eskandarian (Simms 76) Moreno 8/30 @ Richmond Kickers D +0-1 Canceled due to lightning in 20th minute Rimando Boswell Namoff Gros B. Carroll Olsen Gomez Donnet Adu Walker

2006 SCHEDULE AND RESULTS

Opd/02/2006 New York T 2 2 202 0.0-1 T 1 DC: Eskandraina (55) Erpen (55), WY: Djorkaeff (15) Buddle (18) Opd/02/2006 Houston W 2.0 11.930 1.0 DC: Moreno (59.90) DC: Moreno (14) DC: Mo	DATE	OPPONENT	RESULT	SCORE	ATT.	W-L	-T	POS. PTS NOTES:
09/23/2006 New York W 4-3 21/277 15-4-10 1 55 DC: own gall (10 Gomez (60) Moreno (73) Donnet (89); NY: Guevara (20,82) Altidore (90) 09/30/2006 at Houston L 0-1 20.029 155-101 55 HOU: Ching (86)	03,02,22006 04,02,22005 04,002,2005 04,002,2005 04,002,2005 04,002,2005 04,002,2005 05,002,2005 05,002,2005 05,002,2005 05,002,2005 05,002,2005 05,002,2005 05,002,2005 05,002,2005 05,002,2005 05,002,2005 06,002,2005 06,002,2005 06,002,2005 06,002,2005 06,002,2005 07,002,2005 07,002,2005 07,002,2005 07,002,2005 07,002,2005 07,002,2005 07,002,2005 07,002,2005 07,002,2005 07,002,2005 07,002,2005 07,002,000 07,002,000 07,002,000 07,002,000 07,002,000 07,002,000 07,002,000 07,002,000 07,002,000 07,002,000 07,002,000 07,002,000 07,002,000 07,002,000 07,002,000 07,000 07,000 07,000 07,000 07,000 07,000 07,000 07,000 07,000 07,000 09,000,000 00,000 00,000,000 00,000,0	at Gerate & New York Chivas USA Houston at Calum Vick at Calumbus at Regalate at New Fingland Chicago at New York at Calumbus at Chicago at Chica	$ \begin{array}{c} \mbox{ L} & 1:3 \\ \mbox{ T} & 2:2 \\ \mbox{ W} & 2:0 \\ \mbox{ W} & 4:1 \\ \mbox{ W} & 4:1 \\ \mbox{ L} & 1:1 \\ \mbox{ W} & 2:1 \\ \mbox{ W} & 2:1 \\ \mbox{ W} & 3:1 \\ \mbox{ W} & 3:1 \\ \mbox{ W} & 3:2 \\ \mbox{ W} & 3:2 \\ \mbox{ W} & 4:0 \\ \mbox{ W} & 3:2 \\ \mbox{ W} & 4:0 \\ \mbox{ W} & 1:0 \\ \mbox{ W} & 4:0 \\ \mbox{ W} & 1:0 \\ \mbox{ W} & 4:0 \\ \mbox{ W} & 1:0 \\ \mbox{ W} & 4:0 \\ \mbox{ W} & 1:0 \\ \mbox{ W} & 4:0 \\ \mbo$	- 23,028 11,930 15,015 8,475 8,885 18,225 12,266 12,246 12,246 12,246 12,246 12,246 11,725 22,686 12,2686 11,725 22,686 11,725 22,686 11,725 22,686 11,725 22,686 11,725 22,686 12,240 11,230 22,27 12,245 20,027 4,774 20,027 4,774 20,027 4,774 20,027 4,774 20,027 4,774 20,027 4,774 20,027 4,774 20,027 4,774 20,027 4,774 20,027 4,774 20,027 4,774 20,027 4,774 20,027 4,774 20,027 4,774 20,027 4,774 20,027 4,774 20,027 4,774 20,027 4,774 20,027 24,159 26,685 14,595 26,685 14,595 26,685 14,595 26,685 14,595 26,685 14,595 26,685 14,595 26,685 14,595 26,685 14,595 26,685 14,595 26,685 14,595 26,685 14,595 26,685 14,595 26,685 14,595 26,685 26,685 26,595 26,695	$\begin{array}{c} -\\ 0.0-1\\ 1.0-1\\ 2.0-1\\ 3.0-2\\ 3.1-2\\ 4.1-3\\ 5.1-3\\ 7.1-3\\ 6.1-3\\ 7.1-3\\ 7.1-5\\ 8.1-5\\ 9.1-5\\ 10-1-5\\ 13.1-6\\ 13.2-6\\ -\\ 13.2-8\\ 14.3-8\\ 14.3-8\\ -\\ 13.2-8\\ 14.3-8\\ -\\ 13.2-8\\ 14.3-8\\ -\\ 13.2-8\\ 14.3-8\\ -\\ 13.2-8\\ 14.3-8\\ -\\ 13.2-8\\ 14.3-8\\ -\\ 13.2-8\\ 14.3-8\\ -\\ 13.2-8\\ 14.3-8\\ -\\ 13.2-8\\ -$	- TT2 2 1 2 2 1 1 1 1 1 1 1 1 1 1 1 1 1 1 1 1 1 - 1 1 - 1 1 1 1	- 1 4 7 0 11 11 114 256 292 335 381 - 445 - 467 - 470 - 52 255	DC: Filomeno (10): GET: Jaja (25) Guiza (59) Nano (78) DC: Eskandarian (55) Erpen (15); NY: Djorkaeff (15) Buddle (18) DC: Moreno (59, 90) DC: Gross (25) Gomez (7) DC: Gross (25) Gomez (7) DC: Gross (25) Gomez (7) DC: Gomez (74); OCL Krowski (54) Hernandez (84) DC: Gomez (75); CLB: Ngwenya (23) DC: Moreno (78); CLB: Ngwenya (23) DC: Moreno (74) DC: Moreno (74); NE: Dorman (86) DC: Simms (17) DC: Moreno (72) DC: Gomez (16) B. Carroll (49) Olsen (64); LE: Kamara (45) Vasquez (72) DC: Gomez (16) B. Carroll (49) Olsen (64); LE: Kamara (45) Vasquez (72) DC: Gomez (16) B. Carroll (49) Olsen (64); LE: Kamara (45) Vasquez (72) DC: Schwenz (25); CDL: Backerman (32) DC: Corver (16); RSL: Cunningham (90, 90) DC: Schwenz (25); CDL: Backerman (32) DC: Gomez (16); CDL: Backerman (32) DC: Gomez (17); DC: Gomez (10); COmez (20); CD); C: Gomez (10); COmez (20); CD); CD); CD); CD); CD); CD); CD); CD
	09/13/2006 09/17/2006	at New England at Chicago	T 1-1 L 0-1	6,285 16,713	14-3-10 14-4-10	1	52 52	DC: Gros (25); NE: Dempsey (56) CHI: Herron (61)
	11/05/2006	New England \$	L 0-1	19,552	-	-	-	NE: Twellman (4)

COMPETITION KEY

- VITE LITUON REY CONCACAF Champions Cup CONCACAF Champions League Copa Nissan Sudamericana Friendly SuperLiga Kup Cup @
- Ā
- &
- FC Giants Cup +

2006 LEAGUE STANDINGS

OVERALL							HOME					ROAD						
D.C. United	GP 32	W 15	L 7	T 10	PTS 55	GF 52	GA 38	GD 14	W 9	L 3	Т 4	GF 31	GA 22	W 6	L 4	Т 6	GF 21	GA 16
New England	32	12	8	12	48	39	35	4	8	3	5	23	14	4	5	7	16	21
Chicago	32	13	11	8	47	43	41	2	8	4	4	25	20	5	7	4	18	21
New York	32	9	11	12	39	41	41	0	8	3	5	24	17	1	8	7	17	24
Kansas City	32	10	14	8	38	43	45	-2	7	4	5	31	24	3	10	3	12	21
Columbus	32	8	15	9	33	30	42	-12	4	6	6	16	16	4	9	3	14	26
		(OVER	RALL						- но	ME				- RO	AD		
	 GP	(W	DVEF L		PTS	GF	GA	GD	w	HC L	ME T	 GF	GA	w	- RO L	AD T	 GF	GA
FC Dallas			DVEF L 12	RALL T 4			GA 44	GD 4		- HC L 3	ME T		GA 14		- RO L 9	AD T 3		GA 30
FC Dallas Houston	GP	w	L	Т	PTS	GF			w	L	ME T 1 5	GF		w	L	Т	GF	
	GP 32	W 16	L 12	T 4	PTS 52	GF 48	44	4	W 12	L 3	T 1	GF 28	14	W 4	L 9	T 3	GF 20	30
Houston Chivas USA Colorado	GP 32 32 32 32 32	W 16 11	L 12 8 9 13	T 4 13	PTS 52 46 43 41	GF 48 44 45 36	44 40 42 49	4 4	W 12 8 7 9	L 3 3 2 3	T 1 5	GF 28 27	14 19 12 18	W 4 3 3 2	L 9 5 7 10	T 3 8 6 4	GF 20 17 21 14	30 21 30 31
Houston Chivas USA	GP 32 32 32	W 16 11 10	L 12 8 9	T 4 13 13	PTS 52 46 43	GF 48 44 45	44 40 42	4 4 3	W 12 8 7	L 3 3 2	T 1 5 7	GF 28 27 24	14 19 12	₩ 4 3 3	L 9 5 7	T 3 8 6	GF 20 17 21	30 21 30

HISTORY

2006 MLS STATISTICS (15-7-10, 55 PTS.)

UNF 10	POS M	PLAYER Christian Gomez	GP 30	GS 28	MIN 2367	G 14	A 11	SHT 63	SOG	FC 35	FS 39	OFF 6	CK 55	C	E 0
	F			28											-
99	F	Jaime Moreno Alecko Eskandarian	32 22		2700	11 7	10 2	51 57	31 30	37 28	62 45	22 16	5	3 6	0
11 17			22	16 29	1478 2576		2	57 33	30 18		45 30	3	9	5	2
	D-M D	Joshua Gros		29 30	2576	3 3	5	33 29	18	42 44	30 24	3	0	5	2
5	0	Facundo Erpen	30									0	0	_	1
9	M	Freddy Adu	32	29	2521	2	8	55	25	35	52	26	56	0	0
14	M	Ben Olsen	20	18	1535	2	3	21	10	34	55	3	9		0
16	M	Brian Carroll	31	31	2779	1	3	12	4	44	27	0	0	6	0
32	D	Bobby Boswell	30	30	2700	1	1	5	4	32	15	0	0	8	0
7	F	Lucio Filomeno	11	5	437	1	1	11	5	11	10	3	0	2	0
19	M	Clyde Simms	24	14	1351	1	1	8	5	11	7	1	0	0	0
23	M-F	Jamil Walker	19	3	412	1	1	7	5	3	4	3	1	0	0
7	M	Matias Donnet	8	7	521	1	0	5	3	5	3	0	3	1	0
26	D-M	Bryan Namoff	26	25	2241	0	1	5	2	40	14	0	0	6	1
24	M-D	Jeff Carroll	2	1	101	0	0	0	0	3	0	0	0	0	0
21	M	Stephen deRoux	4	2	228	0	0	3	0	4	3	1	0	1	0
15	M	Rod Dyachenko	9	4	298	0	0	7	2	13	5	3	3	2	0
22	M	Devon McTavish	5	3	265	0	0	1	1	3	2	0	0	0	0
6	M-F	Domenic Mediate	8	2	243	0	0	1	1	4	3	1	0	0	0
8	M	Justin Moose	1	0	1	0	0	0	0	0	0	0	0	0	0
20	F	Matt Nickell	3	0	14	0	0	2	1	2	0	1	0	1	0
1	GK	Troy Perkins	30	30	2700	0	0	0	0	2	3	0	0	2	0
4	D	Brandon Prideaux	9	9	784	0	0	0	0	15	7	0	0	3	0
25	F	*Santino Quaranta	4	0	65	0	0	1	1	0	3	1	3	0	0
18	GK	Nick Rimando	2	2	180	0	0	0	0	0	1	0	0	0	0
31	F	Robert Ssejjemba	1	0	25	0	0	1	1	1	0	1	0	0	0
2	D	David Stokes	3	1	52	0	0	0	0	0	0	0	0	0	0
12	D	John Wilson	11	2	407	0	0	1	1	6	6	0	0	1	0
30	GK	Ryan McIntosh	0	0	0	0	0	0	0	0	0	0	0	0	0
27	M	Andy Metcalf	0	0	0	0	0	0	0	0	0	0	0	0	0
	OWN-GO	OALS RECEIVED				4									
	TEAM TO		32	32	2880	52	49	379	194	454	433	91	144	63	5
	OPPONE	NT TOTALS	32	32	2880	38	30	330	150	437	447	113	139	67	2

GAME-WINNING GOALS: Jaime Moreno 5, Christian Gomez 3, Alecko Eskandarian 2, Clyde Simms 1, Ben Olsen 1, Joshua Gros 1, Matias Donnet 1 GAME-WINNING ASSISTS: Christian Gomez 4, Jaime Moreno 3, Freddy Adu 2, Clyde Simms 1, Ben Olsen 1, Joshua Gros 1, Brian Carroll 1 PENALTY KICK GOALS;ATTEMPTS: Jaime Moreno 3-3

D.C. UNITED INDIVIDUAL GOALKEEPING

UNF	POS	GOALKEEPER	GP	GS	MIN	SHTS	sv	GA	GAA	PG	PA	w	L	т	SO
1	GK	Troy Perkins	30	30	2700	140	100	34	1.13	8	8	15	6	9	8
18	GK	Nick Rimando	2	2	180	10	6	4	2.00	0	1	0	1	1	0
	TEAM T	OTALS	32	32	2880	150	106	38	1.19	8	9	15	7	10	8
	OPPONE	INT TOTALS	32	32	2880	194	137	52	1.63	3	3	7	15	10	3
	00.11		02		2000					•	•				•

* = Played with other teams in 2006. Only D.C. United statistics listed here.

2006 POSTSEASON STATISTICS

OR OR MINI C A CHT SOC EC ES OFE OF

10 10	M	PLAYER Christian Gomez	GP 3	GS 3	260	2 2	A 0	8	SOG 4	FC 5	8	2	11 11	1	E 0	
17	D-M	Joshua Gros	3	3	270	0	1	2	0	1	4	0	0	0	õ	
99	F	Jaime Moreno	3	3	270	0	1	2	0	5	4	4	0	0	0	
9	M	Freddy Adu	3	3	224	0	0	4	3	5	1	5	5	1	0	
32	D	Bobby Boswell	3	3	270	0	0	0	0	1	4	0	0	0	0	
16	M	Brian Carroll	3	3	270	0	0	2	0	5	1	0	0	0	0	
24	M-D	Jeff Carroll	1	0	1	0	0	0	0	0	0	0	0	0	0	
7	M	Matias Donnet	2	0	34	0	0	1	0	0	0	1	1	0	0	
15	M	Rod Dyachenko	2	0	34	0	0	1	0	1	1	1	0	0	0	
5	D	Facundo Erpen	3	3	270	0	0	3	3	8	2	0	0	0	0	
11	F	Alecko Eskandarian	3	3	231	0	0	7	3	2	12	5	0	0	0	
26	D-M	Bryan Namoff	3	3	270	0	0	1	0	6	4	1	0	1	0	
14	M	Ben Olsen	3	3	269	0	0	7	2	8	3	2	0	0	0	
1	GK	Troy Perkins	3	3	270	0	0	0	0	0	0	0	0	0	0	
4	D	Brandon Prideaux	1	0	12	0	0	0	0	0	1	0	0	0	0	
19	M	Clyde Simms	3	0	15	0	0	0	0	0	0	0	0	0	0	
	TEAM T		3	3	270	2	2	38	15	47	45	21	17	3	0	
	OPPON	ENT TOTALS	3	3	270	2	3	32	8	45	47	6	7	4	0	

GAME-WINNING GOALS: Christian Gomez 1 GAME-WINNING ASSISTS: Jaime Moreno 1 PENALTY KICK GOALS/ATTEMPTS: None

D.C. UNITED INDIVIDUAL GOALKEEPING

UNF	POS	GOALKEEPER	GP	GS	MIN	SHTS	SV	GA	GAA	PG	PA	W	L	T	SO	REC
1	GK	Troy Perkins	3	3	270	8	6	2	0.67	0	0	1	1	1	1	0-0-0
	TEAM TOTALS		3	3	270	8	6	2	0.67	0	0	1	1	1	1	0-0-0
	OPPONENT TOTALS		3	3	270	15	13	2	0.67	0	0	1	1	1	1	0-0-0

от

2005 MLS LINEUPS

4/2 @ Chivas USA W 2-0 I DCU 1-0-0 Rimando Prite Boswell Prideaux Gros [G 32] Carroll [A 32] Olsen Gomez [G 76] (Simms 83) Moreno [A 32] Eskandarian (Adu 74)

5/7 v. Columbus W 3-1 I DCU 2-2-2 Rimando Boswell Petke Prideaux Gomez Gros [G 9] (Kovalenko 91+) Olsen [A 9, 71] (Namoff 79) Simms Eskandarian (Carroll 68) Moreno [G 5]

6/12 @ MetroStars T 0-0 I DCU 3-4-4 Rimando Boswell Prideaux Wilson (Stokes 82) Carroll Gomez (Simms 72) Gros Kovalenko Olsen Moreno Quaranta (Eskandarian 46)

7/9 v. Kansas City L 1-0 | DCU 8-6-4 Rimando Boswell Prideaux (Stokes 84) Wilson Carroll Gomez Gros Kovalenko Simms (Nickell 80) Adu Walker (Kuffour 59)

8/10 v. MetroStars W/3-0 I DCU 10-6-5 Rimando Namoff Boswell [G 11] Prideaux Kovalenko [G 76] Carroll Gomez [A 11] (Walker 75 [A 76, 87] Olsen (Simms 78) Gros [G 87] Moreno Quaranta [A 76]

9/3 @ Colorado L 0-1 I DCU 12-9-5 Rimando Erpen (Walker 66) Boswell Prideaux Kovalenko Carroll Olsen (Nickell 84) Gomez Namoff Adu Moreno [E 64] 4/9 v. Chicago D 1-1 | DCU 1-0-1 Rimando Boswell Petke [C 40] Stokes Carroll Goras [A 32] (Adu 62) Gros Guppy (Walker 87) Olsen Eskandarian (Quaranta 69) Moreno

5/14 @ New England L 1-0 I DCU 2-3-2 Rimando Boswell Petke (Namoff 87) Prideaux Adu (Kovalenko 72) Gomez Gros Olsen (Carroll 87) Simms Eskandarian Moreno

6/15 v. Chicago W. 4-3 I DCU 4-4-4 Rimando Bosswell (G 86) Prideaux (Stokes 60 [A 86]) Wilson Carroll (Eskandarian 46) Gomez (G 47, 73) (Simms 82) Gros Kovalenko [A 73, 86] Oisen Moreno (PK 44, A 47, 73] Quaranta [A 47]

7/15 v. San Jose W 3-0 1 DCU 7-6-4 Rimando Boswell Prideaux Wilson Carroll (A 25) Gomez (G 25, 70) (Walker 73) Gros (A 50) (Guppy 83) Kovalenko (A 50) Simms Adu (A 70) Moreno (G 50, A 70) (Kuykendall 81)

(J13 v. Chivas USA W 3-0 I DCU 11-6-5 Rimando Namoff IA 64] Boswell (JA 41] Prideaux Kovalenko (G 64, A 43] Carroll (JA 43] Oisen (Simms 27) Gomez (JA 41] (Wilson 57) Gros Quaranta [G 41] (Nickell 82) Walker (G 43, A 64]

9/10 @ FC Dallas W 2-1 I DCU 13-9-5 Rimando [A 72] Wilson Erpen [G 15] Prideaux Namoff Carroll Kovalenko Gomez [A 15] Gros Adu (Quarenta 62 [G 72]) Walker [A 72] (Simms 90) 4/15 @ Columbus L-0 | DCU 1-1-1 Perkins Boowell Petke Stokes Adu Carroll (Gomez 70) Gros Guppy (Eskandarian 60) Simms Quaranta Walker (Moreno 46)

5/21 v. Kansas City W 3-2 I DCU 3-2-2 Rimando Boswell Namoff Carroll Gomez [G 69, 80] (Kovalenko 87) Gros R Olsen Simms Simms Josep [A 69] (Adu 77 Moreno [PK 29, A 69] (Stokes 96+)

6/19 v. New England W/2-0 I DCU 5-4-4 Rimando Boswell Prideaux Wilson (Stokes 46) Carroll Gomez (A 10) (Simms 58) Gros Gros Kovalenko Olsen Moreno (G 12) Quaranta [G 10, A 12] (Eskandarian 73)

7/20 @ Kansas City T 1-1 I DCU 7-6-5 Rimando Boswell Prideaux Wilson Carroll Gross (G 44) Kovalenko Simms Adu Moreno

8/20 v. Los Angeles L2-3 I DCU 11-7-5 Rimando Namoff (G 37, E 94+) Boswell Prideaux Kovalenko Carroll Simms (Wilson 46) Gomez [A 37] Gros (Walker 58) Quaranta Moreno (PK 66)

9/17 v. Colorado W 2-0 I DCU 14-9-5 Rimando Erpen Prideau X Quaranta [A 80] (Simms 89) Carroll Gornez [G 65] (Adu 85) Olsen Kovalenko [A 80] Moreno [G 80] Walker (Gros 70) 4/23 v. New England L4-31 DCU 1-2-1 Rimando Boowell Petke Carroll Gonez Gros Guppy (A 57) (Simms 64) Olsen Eskandarian (Adu 46 (A 57)) Moreno (PK 50+, PK 52)

5/28 v. Dallas L 2-0 1 DCU 3-4-2 Rimando Boswell Namoff Prideaux Adu Carroll Gomez Kovalenko Olsen (Quaranta 81) Eskandarian Moreno

6/29 @ Chicago L 4-3 I DCU 5-5-4 Rimando Boswell Prideaux (Stokes 46) Wilson [A 14, 47] Carroli (Adu 46) Gomez [G 14] (Walker 78) Gros Kovalenko Simms Kuffour [G 47] Moreno [PK 65]

7/23 @ Los Angeles W1-0 | D&8-5 Rimando Boswell Prideaux Wilson Carroll Gonez (Walker 71) Gros Kovalenko Simms Adu [G 92+] Moreno (Kuykendall 93+)

8/27 @ New England L 1-2 I DCU 11-8-5 Rimando Boswell Erpen Kovalenko [E 91+] Carroll Olsen [A 36] Gomez [A 36] Gores Quaranta [G 36] (Adu 87) Moreno

10/1 @ MetroStars W 4-1 1 DCU 15-9-5 Rimando Erpen Prideaux Gros [A 55, 87] Carroll Olsen [G 55, 86] Adu (Simms 83) Kovalenko Quaranta (Walker 46 [A 55] (Wilson 90) Moreno [G 87, A 86] NY: [OG 47] 4/30 @ Kansas City D 0-0 I DCU 1-2-2 Rimando Petke Prideaux Carroll Gomez (Adu 77) Gros Olsen Simms Moreno (Walker 93+) Quaranta (Thompson 89)

6/4 @ San Jose T 0-0 I DCU 3-4-3 Rimando Boswell Namoff (Wilson 74) Prideaux Carroll Gomez Gros Kovalenko (Eskandarian 79) Olsen Moreno Quaranta (Walker 85)

7/2 @ Columbus W1-0 | DCU 6-5-4 Rimando Boswell Prideaux Wilson Adu (Stokes 46) Carroll Gomez Gros Gros Kuffour (Walker 60) Moreno (LB: (DC 64)

8/6 @ Chicago W 3-2 I DCU 9-6-5 Rimando Namoff Prideaux Gros Kovalenko [G 72] Carroll [G 41] Olsen (Simms 74) Gomez [A 41] (Walker 85) Quaranta JA 72] Moreno [PK 78, A 41] Adu (Wilson 36)

8/31 v. Salt Lake W 5-1 I DCU 12-8-5 Rimando Boswell Boswell Namolf Carroll Olsen (Simms 80 [A 86]) Gomez (G 63) Gros [A 78] Adu (G 46 A) Moreno [PK 14, G 78] (Nickell 83)

10/F @ Salt Lake W 3-1 | DCU 16-9-5 Perkins Namoff Bosweil (G 29) Wilson Kovalenko (Prideaux 74) Carroll Simms Gomez (G 52, A 29) (Olsen 66) Adu (G 50, A 52) Moreno (Walker 46 (A 52))

106

HISTORY

10/8 v. MetroStars L 1-2 I DCU 16-10-4 Rimando Namoff Erpen Prideaux Kovalenko Carroll (Boswell 86) Olsen Gomez Gros (Walker 63) Adu (Wilson 77) Moreno (G 47+) 10/15 v. Columbus D 2-2 I DCU 16-10-5 Rimando Erpen Prideaux Kovalenko [G 45] Carroli (Adu 46) Olsen [A 45] Gomez (Simms 60) Gros Moreno [PK 75] Walker [A 45] (Filomeno 68)

2005 MLS CUP PLAYOFFS

10/21 @ Chicago D 0-0 Rimando Namoff Erpen Prideaux Kovalenko Carroll Gomez (Walker 86) Wilson Gros Quaranta Moreno 10/30 v. Chicago L 0-4 Rimando Namoff Erpen (Boswell 5) Prideaux Quaranta (Adu 46) Carroll Gomez [E 55] Olsen Kovalenko Moreno Walker (Filomeno 46)

2005 U.S. OPEN CUP

93 @ Richmond Kickers W 3-1 I Fourth Round Perkins Boswell (Namoff 46) Wilson Gros Carroll (Olsen 46) Simms Adu [G 26, A 81] Kovalenko (Kuykendall 76) Quaranta Moreno (Gomez 46 [PK 76, G 81]) 8/24 v. FC Dallas Germantown, MD L 1-1 (1-4 PK) I Quarterfinal Perkins Erpen Boswell Prideaux Kovalenko [A 47, E 72] Carroll Olsen (Simms 87) Gomez [G 47] (Namoff 77) Gros Quaranta (Wilson 90) Walker (Adu 65)

2005 CONCACAF CHAMPIONS' CUP

3/9 v. Harbour View Germantown, MD W 2-1 I Quarterfinals, Leg 1 Rimando Namoff Petke Stokes Adu (A 51 (Prideaux 80) Carroll Gomez (A 64) (Simms 84) Olsen Gros (G 64) Eskandarian (G 5) Moreno (A 5, 64) (Quaranta 88) 3/16 @ Harbour View FC W 2-1 I Quarterfinals, Leg 2 Rimando Prideaux Patke Namoff Van Sicklen (Guppy 56 [A 74]) Carroll Olsen Gomez [A 77] Gros Moreno [G 77] Eskandarian (Walker 46 [G 74]) 4/6 v. Purnas UNAM D 1-1 I Semifinals, Leg 1 Rimando Stokes Boswell Petke Gros Carroll Olsen Gomez [G 10] (Adu 79) Guppy [A 10] (Quaranta 70) Eskandarian (Walker 85) Moreno [A 10] 4/13 @ Pumas UNAM L 0-5 I Semifinals, Leg 2 Rimando Boswell Stokes Petke IE 68] Van Sicklen (Adu 58) Gomez (Simms 72) Olsen (Walker 82) Carroll Olsen (Walker 82) Gros Moreno Fskandarian

2005 COPA SUDAMERICANA

9/13 v. Catolica D 1-1 i Leg 1 Rimando Erpen Prideaux (Wilson 82) Gros (Adu 69) Carroll Gormez Olsen (Walker 46 [G 81]) Kovalenko Moreno Quaranta [A 81] 9(22 @ Catolica L-23 | Leg 2 Fineando Fineando Namoff Prideaux Quaranta (Adu 73) Carroll Gomez (G 15, 29) (Wilson 65) Olsen Kovalenko Moreno (A 15, 29) Walker (Gros 46)

2005 FRIENDLIES

7/11 v. Rochester Rhinos Cary, NC W 3-2 Perkins (Weber 46) Simms Boswell (Sahaydek 64) Thompson Kuffour Carroll (Van Sicklen 67) Kuykendall Adu (A 15] (Karterouliotis 46) Guppy (A 21) (Quili 59 (A 68)) Walker (G 15, 21, 68) Nickell 7/28 v. Chelsea FC Landover, MD L 2-3 Rimando (Perkins 46) Prideaux Boswell (G 31) Wilson (Namoff 61) Kovalenko Carroll Gomez (A 31) (Adu 46) Olsen (Simms 63) Gros Moreno (Kuykendall 89) Quaranta (Walker 77) 8/16 @ Harrisburg City Islanders VH 1-0 Perkins (Weber 46) Wilson Arena Merritt Thompson [G 51] Simms Kuykendall Kuffour Van Sicklen Walker (Gros 67) Nickell [A 51] 8/29 v. Colorado Rapids Oneonta, NY L 6-2, I Hall of Fame Game Perkins (Weber 46) Merritt Wilson (deRoux 58) Nickell [G 29] Kuffour [A 4, 29] Harkes (Rodway 60) Van Sicklen Simms Thompson Kuykendal [G 4]

DATE 03/09/2005	OPPONENT Harbour View FC *	RES. W	2-1	ATT. 3,825	W-L-T -	-	. PTS	NOTES: DC: Eşkandarian (5) Gros (64); HAR: Shelton (23)
03/16/2005	at Harbour View FC *	W	2-1	-	-	- T1	- 3	DC: Walker (56) Moreno (60); HAR: Stewart (45+)
04/02/2005 04/06/2005	at Chivas USA Pumas UNAM *	T	2-0 1-1	18,493 21,185	1-0-0		3	DC: Gros (32) Gomez (76) DC: Gomez (10; PUM: A. da Silva (52)
04/06/2005	Chicago	÷	1-1	19.052	- 1-0-1	- T2	4	DC: Boffield (10, POIN: A. da Silva (52) DC: Petke (40); CHI: Rolfe (50)
04/13/2005	at Pumas UNAM *	Ĺ.	0-5	21.000	1-0-1	12	-	PUM: Marioni (12) J. Botero (47.73) Toledo (85) Lozano (89)
04/15/2005	at Columbus	Ľ	0-1	12,449	1-1-1	T4	4	CLB: Buddle (26)
04/23/2005	New England	Ľ	3-4	13.691	1-2-1	T3	4	DC: Moreno (45.82) Quaranta (57): NE: Twellman (26) Joseph (28) Leonard (31) Dempsey (77)
04/30/2005	at Kansas City	Ť	0-0	12.008	1-2-2	Ť4	5	
05/07/2005	Columbus	Ŵ	3-1	14,894	2-2-2	3	8	DC: Moreno (5) Gros (9) Adu (71); CLB: Mediate (69)
05/14/2005	at New England	L	0-1	13,662	2-3-2	T4	8	NE: Twellman (59)
05/21/2005	Kansas City	W	3-2	18,731	3-3-2	3	11	DC: Moreno (29) Gomez (69,80); KC: own goal (62) Sealy (88)
05/28/2005	FC Dallas	L	0-2	16,624	3-4-2	5	11	DAL: Ruiz (49,56)
06/04/2005	at San Jose	Т	0-0	11,989	3-4-3	5	12	-
06/12/2005	at MetroStars	T	0-0	15,125	3-4-4	T5	13	
06/15/2005	Chicago	W	4-3	14,198	4-4-4	5	16	DC: Moreno (44) Gomez (47,73) Boswell (86); CHI: Rolfe (30) Jaqua (38) Segares (62)
06/18/2005	New England	W	2-0	17,611	5-4-4	4	19	DC: Quaranta (10) Moreno (12)
06/29/2005 07/02/2005	at Chicago at Columbus	L W	3-4 1-0	8,202 12.998	5-5-4 6-5-4	5 T3	19 22	DC: Gomez (14) Kuffour (47) Moreno (65); CHI: Jaqua (11) Marsch (40) Thiago (41) Guerrero (61) DC: own goal (64)
07/02/2005	at Columbus Kansas City	VV	0-1	12,998	6-5-4 6-6-4	13	22	KC: Victorine (77)
07/11/2005	Rochester Rhinos &	Ŵ	3-2	8.347	0-0-4	5	- 22	DC: Walker (15,21,68); ROC: Howes (77) Carabajal (88)
07/15/2005	San Jose	Ŵ	3-0	13.978	- 7-6-4	- T3	25	DC: Gomez (25,70) Moreno (50)
07/20/2005	at Kansas City	Ť	1-1	7.560	7-6-5	4	26	DC: Gros (44); KC: Sealy (59)
07/23/2005	at Los Angeles	ŵ	1-0	27.000	8-6-5	T3	29	DC: Adu (90)
07/28/2005	Chelsea FC &	i.	1-2	31.273	-	-	-	DC: Boswell (31); CFC: Duff (35) Crespo (56)
08/03/2005	Richmond Kickers %		3-1	8.412	-	-	-	DC: Adu (26) Gomez (PK 76,81); RCH: Cephas (68)
08/06/2005	at Chicago	Ŵ	3-2	14,448	9-6-5	T3	32	DC: Carroll (41) Kovalenko (72) Moreno (78): CHI: Reiter (83) Rolfe (88)
08/10/2005	MetroStars	W	3-0	11.883	10-6-5	T3	35	DC: Boswell (11) Kovalenko (76) Gros (87)
08/13/2005	Chivas USA	W	3-0	16,169	11-6-5	T3	38	DC: Quaranta (41) Walker (43) Kovalenko (64)
08/16/2005	Harrisburg &	W	1-0	4,000+	-	-	-	DC: Thompson (51)
08/20/2005	Los Angeles	L	2-3	16,863	11-7-5	4	38	DC: Namoff (37) Moreno (66); LA: own goal (28) Donovan (53,67)
08/24/2005	FC Dallas %	L	1-1(1-4)		-	-	-	DC: Gomez (47); FCD: Ruiz (94+)
08/27/2005	at New England	L	1-2	18,049	11-8-5	4	38	DC: Quaranta (36); NE: own goal (48) Twellman (90)
08/29/2005	Colorado &	L	2-6	2,763	-	-	-	DC: Kuykendall (4) Nickell (29); COL: Clavijo (37) Ben Dayan (45) L. Gonzalez (PK 50)
08/31/2005	Real Salt Lake	W	5-1	11.455	12-8-5	T2	41	Lewis (55) Keel (58) Cooke (67) DC: Moreno (14,78) Adu (45) Gomez (63) Walker (86); RSL: Tarley (51)
09/03/2005	at Colorado	VV I	0-1	17.044	12-8-5	3	41	COL: Cooke (22)
09/10/2005	at FC Dallas	Ŵ	2-1	15.263	13-9-5	2	44	DC: Erpen (15) Quaranta (72); DAL: Nunez (87)
09/13/2005	Univers. Catolica ^	Ť	1-1	10.271	13-9-0	2	-	DC: Walker (81); CAT: Quinteros (48+)
09/17/2005	Colorado	ŵ	2-0	21.875	14-9-5	2	47	DC: Gomez (65) Moreno (80)
09/22/2005	at Univ. Catolica ^	i.	2-3	10.000	-	-	-	DC: Gomez (15,29); CAT: Quinteros (40,86) Conca (78)
10/01/2005	at MetroStars	Ŵ	4-1	27.670	15-9-5	2	50	DC: own goal (47) Olsen (55,86) Moreno (87); MET: Magee (19)
10/05/2005	at Real Salt Lake	Ŵ	3-1	14.306	16-9-5	2	53	DC: Boswell (29) Adu (50) Gomez (52); RSL: Williams (78)
10/08/2005	MetroStars	L	1-2	18,751	16-10-5	2	53	DC: Moreno (45); MET: Galvan Rey (17) Djorkaeff (68)
10/15/2005	Columbus	Т	2-2	22,463	16-10-6	2	54	DC: Kovalenko (45) Moreno (75); CLB: Buddle (17,52)
10/21/2005	at Chicago \$	Т	0-0	11,493	-	-	-	
10/30/2005	Chicago \$	L	0-4	20,089	-	-	-	DC: Stewart (10) Guerrero (37,50+) Marsch (67)

- COMPETITION KEY
 InterAmerican Cup

 *
 CONCACAF Champions Cup
 ~

 @
 CONCACAF Champions League
 \$

 MLS Cup Playoffs
 ~

 ~
 Copa Nissan Sudamericana
 #

 %
 Friendly
 %

- Friendly FC Giants Cup +

2005 LEAGUE STANDINGS

		(OVE	RALL						· HO	ME				· RO	AD		
	GP	w	L	Т	PTS	GF	GA	GD	W	L	т	GF	GA	w	L	т	GF	GA
New England	32	17	7	8	59	55	37	18	11	2	3	28	13	6	5	5	27	24
D.C. United	32	16	10	6	54	58	37	21	9	5	2	37	22	7	5	4	21	15
Chicago	32	15	13	4	49	49	50	-1	8	5	3	30	27	7	8	1	19	23
MetroStars	32	12	9	11	47	53	49	4	6	3	7	28	27	6	6	4	25	22
Kansas City	32	11	9	12	45	52	44	8	6	4	6	23	18	5	5	6	29	26
Columbus	32	11	16	5	38	34	45	-11	7	8	1	15	19	4	8	4	19	26
										цо	NAC				PO			
			OVE				~ •	~ ~		но	_		~ •		RO	_		~ •
	GP	w	L	Т	PTS	GF	GA	GD	w	L	т	GF		w	L	т	GF	GA
San Jose			OVEI L 4	T 10			GA 31	GD 22		• HO L 0	_		GA 14		• RO L 4	_		GA 17
San Jose FC Dallas	GP	w	L	Т	PTS	GF			w	L	т	GF		w	L	т	GF	
	GP 32	W 18	L 4	T 10	PTS 64	GF 53	31	22	W 9	L 0	T 7	GF 30	14	W 9	L 4	T 3	GF 23	17
FC Dallas	GP 32 32	W 18 13	L 4 10	T 10 9	PTS 64 48	GF 53 52	31 44	22 8	W 9 8	L 0 3	T 7 5	GF 30 28	14 20	W 9 5	L 4 7	T 3 4	GF 23 24	17 24
FC Dallas Colorado	GP 32 32 32	W 18 13 13	L 4 10 13	T 10 9 6	PTS 64 48 45	GF 53 52 40	31 44 37	22 8 3	W 9 8 10	L 0 3 4	T 7 5 2	GF 30 28 24	14 20 14	W 9 5 3	L 4 7 9	T 3 4 4 3	GF 23 24 16	17 24 23

HISTORY

2005 MLS STATISTICS (16-10-6, 54 PTS)

UNF 99 10	POS FWD MID	PLAYER Jaime Moreno Christian Gomez	GP 29 31	GS 28 30	MIN 2445 2419	G 16 11	A 7 9	SHT 77 64	SOG 46 37	FC 43 22	FS 56 41	OFF 16 7	CK 3 88	C 2 6	E 2 0
25	FWD	Santino Quaranta	18	13 16	1185 1487	5	5 6	30 37	17 16	24	34 56	13	8 32	2	0
9 17	F/M MID	Freddy Adu Joshua Gros	25 30	29	2563	4	6 4	37 29	10	22 51	56 24	4 3	32	4	0
21	MID	Josnua Gros Dema Kovalenko	30 26	29	2563	4 4	4	29 41	12	32	24 44	3 18	3	6 3	1
32	DEF	Bobby Boswell	20	23	2057	4	4	12	6	32	44 12	0	0	3 6	0
23	FWD	Jamil Walker	22	6	732	2	7	21	11	32 14	14	10	1	0	0
14	MID	Ben Olsen	23	22	1874	2	4	23	12	58	51	6	6	7	0
16	MID	Brian Carroll	32	30	2567	1	3	10	4	39	16	0	0	4	0
26	DEF	Brvan Namoff	17	15	1348	1	1	8	3	31	9	1	1	4	1
5	DEF	Facundo Erpen	8	8	696	1	0	5	4	11	10	0	ò	4	0
24	FWD	Nana Kuffour	3	2	181	1	0	3	1	4	3	1	0	0	0
12	DEF*	Mike Petke	7	7	627	1	õ	4	2	10	4	Ó	ō	1	õ
27	DEF	John Wilson	17	11	1099	0	2	5	2	26	14	2	0	2	0
11	FWD	Alecko Eskandarian	12	7	661	0	1	21	8	17	8	2	5	1	0
7	MID	Steve Guppy	5	4	286	0	1	1	0	1	4	4	11	1	0
18	GK	Nick Rimando	30	30	2700	0	1	0	0	1	11	0	0	2	0
19	MID	Clyde Simms	26	12	1263	0	1	13	3	3	6	0	0	1	0
2	DEF	David Stokes	10	3	390	0	1	2	1	12	4	0	0	0	0
7	FWD	Lucio Filomeno	1	0	22	0	0	0	0	0	3	0	0	0	0
28	MID	Shawn Kuykendall	2	0	10	0	0	0	0	1	1	0	0	1	0
29	FWD	Matt Nickell	4	0	31	0	0	1	1	1	1	1	0	0	0
1	GK	Troy Perkins	2	2	180	0	0	0	0	0	0	0	0	0	0
4	DEF	Brandon Prideaux	29	28	2455	0	0	3	2	48	37	0	0	4	0
22	FWD	Jason Thompson	1	0	1	0	0	0	0	1	0	0	0	0	0
		Own-goals received				2									_
		TEAM TOTALS OPPONENT TOTALS	32 32	32 32	2880 2880	58 37	58 31	410 308	201 136	504 479	470 490	88 96	159 108	61 72	5 3

GAME-WINNING GOALS: Santino Quaranta 3, Christian Gomez 3, Freddy Adu 3, Joshua Gros 2, Bobby Boswell 2, Ben Olsen 1, Jaime Moreno 1 GAME-WINNING ASSISTS: Christian Gomez 3, Jamii Walker 2, Brian Carroll 2, Freddy Adu 2, David Stokes 1, Nick Rimando 1, Ben Olsen 1, Jaime Moreno 1, Dema Kovalenko 1, Joshua Gros 1, Bobby Boswell 1 PENALTY KICK GOALSARTEMPTS: Jaime Moreno 9/9

D.C. UNITED INDIVIDUAL GOALKEEPING

UNF	POS	GOALKEEPER	GP	GS	MIN	SH	sv	GA	GAA	PG	PA	w	L	т	SO
1	GK	Troy Perkins	2	2	180	8	5	2	1.00	1	1	1	1	0	0
18	GK	Nick Rimando	30	30	2700	128	92	35	1.17	4	5	15	9	6	11
		TEAM TOTALS	32	32	2880	136	97	37	1.16	5	6	16	10	6	11
		OPPONENT TOTALS	32	32	2880	201	138	58	1.81	9	9	10	16	6	8

2005 POSTSEASON STATISTICS

UNF 9	POS F/M	PLAYER Freddy Adu	GP	GS 0	MIN 45	G	A 0	SHT	SOG	FC 3	FS 4	OFF 0	СК	C	E	CP
32	DEF	Bobby Boswell	1	õ	85	ő	ő	ò	ò	3	0	0	ő	ò	ő	0
16	MID	Brian Carroll	2	2	180	õ	0	1	õ	2	2	0	õ	1	ő	5
5	DEF	Facundo Erpen	2	2	95	õ	Ő	0	õ	õ	1	Ő	õ	ò	ő	õ
7	FWD	Lucio Filomeno	1	0	45	ō	ō	1	ō	2	2	õ	ō	1	ō	5
10	MID	Christian Gomez	2	2	141	0	0	1	1	1	4	1	3	0	1	0
17	MID	Joshua Gros	1	1	90	0	0	1	0	0	0	0	0	0	0	0
21	MID	Dema Kovalenko	2	2	180	0	0	2	0	4	5	0	2	1	0	5
99	FWD	Jaime Moreno	2	2	180	0	0	3	1	3	6	1	0	0	0	0
26	DEF	Bryan Namoff	2	2	180	0	0	1	0	3	2	0	0	0	0	0
14	MID	Ben Olsen	1	1	90	0	0	1	0	1	1	0	1	1	0	5
4	DEF	Brandon Prideaux	2	2	180	0	0	0	0	4	5	0	0	0	0	0
25	FWD	Santino Quaranta	2	2	135	0	0	0	0	5	3	0	4	1	0	4
18	GK	Nick Rimando	2	2	180	0	0	0	0	0	1	0	0	0	0	0
23	FWD	Jamil Walker	2	1	49	0	0	1	1	1	0	1	0	0	0	0
27	DEF	John Wilson	1	1	90	0	0	0	0	0	0	0	0	0	0	0
	TEAM T		2	2	180	0	0	13	4	32	36	3	10	6	1	29
	OPPON	ENT TOTALS	2	2	180	4	4	23	11	38	32	7	7	2	9	10
								-								
D.C). UN	ITED INDIVID	UAL	GC)ALK	(EE	PIN	G								
UNF	POS	GOALKEEPER	GP	GS	MIN	SH	sv	GA	GAA	PG	PA	w	L	т	SO	
18	GK	Nick Rimando	2	2	180	11	5	4	2.00	0	0	0	1	1	1	
	TEAM T		2	2	180	11	5	4	2.00	0	0	0	1	1	1	
	OPPON	ENT TOTALS	2	2	180	4	4	0	0.00	0	0	1	0	1	2	

* = Played with other teams in 2005. Only D.C. United statistics listed here.

4/3 v. San Jose W 2-1 I DCU 1-0-0 Rimando Petke Nelsen Namoff Convey (Stokes 92+) Kovalenko (E 80] Carroll Stewart [A 12] Olsen Moreno [G 12, A 39] (Gros 85) Eskandarian [G 39] (Adu 61)

5/8 v. Columbus D 1-1 I DCU 1-2-3 Rimando Prideaux Nelsen Namoff Convey (Gros 27) Kovalenko [G 4] Carroll Stewart Olsen [A 4] Moreno [A 4] Adu (Eskandarian 60)

6/3 @ Chicago L 0-3 I DCU 3-5-3 Perkins Prideaux Petke Stokes Convey Carroll Kovalenko Stewart Olsen (Ara 76) Adu (Gros 57) Cerritos

7/10 @ Kansas City L 0-1 | DCU 5-6-5 Perkins Nelsen Namoff (Ara 89) Gros Olsen (Hendrickson 85) Carroll Stewart Moreno Eskandarian Adu (Prideaux 71)

8/14 v. New England D 2-2 I DCU 6-8-7 Perkins Namoff Hendrickson Gros Olsen Kovalenko (A 56) Stewart Adu (Carroll 81) Moreno (G 39, 56) Eskandarian (Petke 69)

9/18 v. Chicago W 3-1 | DCU 8-9-9 Rimando Namoff Nelsen Petke Gros (Stewart 70) Carroll Kovalenko (A 40) Olsen (G 40) Gomez (G 8) (Adu 71) Moreno (A 8, 20, 40) Eskandarian (G 20, A 8) (Prideaux 88) 4/10 @ Los Angeles D 1-1 I DCU 1-0-1 Rimando Petke Nelsen (Prideaux 85) Namoff Gros [A 68] Carroll Convey Stewart [A 68] Olsen Moreno (Cerritos 67 [G 68]) Eskandarian (Adu 46)

5/15 v. Kansas City W 1-0 I DCU 2-2-3 Rimando Prideaux Namoff Gros Kovalenko [A 75] Carroll Stewart Olsen (Eskandarian 37) Moreno [G 75] Cerritos (Adu 66)

6/12 v. Colorado D 0-0 I DCU 3-5-4 Perkins Petke Nelsen (Stokes 46) Prideaux Gros Kovalenko Carroll Stewart Olsen Moreno Cerritos (Adu 64)

7/17 v. Los Angeles D 1-1 I DCU 5-6-6 Perkins Prideaux (Adu 71) Nelsen [G 46+] Petke Gros Hendrickson Namoff Carroll Kovalenko [A 46+] Moreno [A 46+]

8/21 @ Columbus D 2-2 1 DCU 6-8-8 Perkins Prideaux Namotf Hendrickson (Petke 71) Gros Kovalenko [A 35] Carroll Stewart [A 35] (Gomez 71) Adu Moreno [PK 76] Eskandarian [G 35]

9/25 @ Columbus L0-1 I DCU 8-10-9 Rimando Nelsen [E 44] Namoff Gros Kovalenko Carroll (Adu 72) Olsen (Hendrickson 49+) Moreno (Stewart 25) Eskandarian 4/17 @ MetroStars L2-3 I DCU 1-1-1 Warren Petke Nelsen Namoff Kovalenko [A 26] (Gros 54 [A 75]) Convey Carroll Stewart Olsen [G 26] Moreno [A 26] (Cerritos 67) Eskandarian (Adu 54 [G 75])

5/19 v. Los Angeles L 2-4 I DCU 2-3-3 Rimando Prideaux (Stokes 52) Petke Namoff [A 47+] Moreno Kovalenko Carroll Stewart Gros Eskandarian Cerritos [G 47+] (Adu 60 (G 67))

6/19 v. Columbus W 3-1 I DCU 4-5-4 Perkins Namoff Gros Carroll (A 6] Kovalenko [A 33](Ara 83) Olsen Moreno [G 6, A 33] Eskandarian [G 33, 45] (Adu 69) Cerritos (A 6]

7/24 @ Dallas L 1-5 I DCU 5-7-6 Perkins Namoff Petke (Thompson 30) Hendrickson Stokes Gros Gros Gros Carroll Moreno Xuffour (Cannon 55) Adu DAL: [0G 34]

8/28 @ New England D 0-0 I DCU 6-8-9 Perkins Prideaux Petke (Stokes 83) Namoff Gros Olsen Kovalenko Stewart Gomez (Carroll 62) Moreno Adu (Kuffour 93+)

10/2 @ MetroStars Wi 1-0 I DCU 9-10-9 Rimando Namoff Petke Hendrickson Gros Carroll Olsen Comez (Quaranta 67) Stewart (Prideaux 64) Adu (G 16) (Stokes 96-1) 4/24 v. Chicago L 0-1 I DCU 1-2-1 Rimando Nelsen Namoff Convey Carroll Kovalenko Kovalenko Stewart (Gros 72) Olsen Moreno (Adu 72) Eskandarian (Cerritos 62)

5/22 @ Colorado L 1-2. IDCU 2-4-3 Perkins Stokes Prideaux Petke Stewart [A 48] Carroll Stewart [A 48] Gros [G 48] Kovalenko (Cerritos 79) Adu [A 48] (Eskandarian 80) Moreno

6/26 @ Dallas D 1-1 | DCU 4-5-5 Perkins Namoff Petke Hendrickson Convey (A 58) Kovalenko Carroll Stewart Olsen (Gros 56 (A 58)) Moreno (Adu 76) Eskandarian (G 58) (Ara 94+)

8/7 @ San Jose L 0-2 I DCU 5-8-6 Perkins Namoff Prideaux Hendrickson Gros Kovalenko (Kuffour 83) Carroll Stewart Olsen Moreno Eskandarian (Adu 73)

9/4 @ Chicago L 1-3 I DCU 6-9-9 Rimando Namoff Nelsen Prideaux Gros Olsen (Carroll 71) Kovalenko Stewart [G 58] Gomez (Kuffour 79) Moreno Adu

10/9 v. New England W 1-0 I DCU 10-10-9 Rimando Nelsen Namoff Gros Olsen IA 32] Carroll Kovalenko [E 74] Gomez [G 32] (Stewart 64) Moreno (Prideaux 94+) Eskandarian (Adu 88) 5/1 @ San Jose D 1-1 I DCU 1-2-2 Rimando Prideaux Nelsen Convey (A 66) (Gros 86) Carroll Kovalenko (G 66) Stewart Olsen Adu (Eskandarian 80) Moreno

5/29 @ New England W 1-0 I DCU 3-4-3 Perkins Namoff (Stokes 46) Petke Prideaux Gros Convey (Ara 92+) Carroll Stewart Olsen Cerritos Cerritos Adu (Eskandarian 56) NE: [OG 5]

7/3 v. MetroStars W 6-2 I DCU 5-5-5 Perkins Nelsen (G 30) Namoff Kovalenko (A 41, 57) Olsen (G 32+1 Carroll Stewart (G 57) (Gros 65) Convey (A 30) (Adu 82) Moreno (G 37, A41, 69) Eskandarina (G 41, 69)

8/11 V. Colorado W 3-1 I DCU 6-8-6 Perkina Prideaux Petke Gros [A 35] Olsen (Carroll 48) Kovalenko Stewart [G 40] Moreno (Stokes 88) Adu [G 35] Eskandarian [A 40] (Kuffour 74) COL: [OG 64]

9/11 v. Dallas W 3-0 I DCU 7-9-9 Rimando Namoff Nelsen Petke Gros (Stokes 90) Carroll Kovalenko Olsen (A 46+1 (Adu 71 (G 841) Gormez (Prideaux 88) Moreno (A 46+, 82, 84) Eskandarian (G 46+, 82, 84)

10/17 v. MetroStars W/3-2 I DCU 11-10-9 Rimando (G 64) Nelsen Namoff IA 23] Adu IA 29, 64] (Prideaux 70) Carroll Olsen [A 23] Stewart Gomez [G 23, 29] (Hendrickson 87) Moreno [A 29] Eskandarian

110 -

HISTORY

2004 MLS CUP PLAYOFFS

10/23 @ MetroStars W 2-0 1 Leg 1 Rimando Nelsen [A 67] Namoff Kovalenko Olsen Carroll Stewart [G 67] Stewart [G 67] Moreno (A 88] (Quaranta 90) Rosenarta [G 68] 10/30 v. MetroStars W 2-0 I Leg 2 Rimando Nelsen Namoff [G 89] Kovalenko Carroll Olsen (Adu 79 [A 85]) Olsen (Adu 79 [A 85]) Stewart (Hendrickson 68) Gornez (Gros 46 [A 85]) Moreno [G 85] Eskandarian 11/6 v. New England W/3-3 (PK 4-3) Eastern Conference Final Rimando Hendrickson Petke Carroll Olsen (A 11) Stewart [A 21, 67] (Prideaux 81) Gornez [G 67] (Adu 69) Moreno [G 21] Eskandarian [G 11, A 67] 11/14 v. Kansas City W 3-2 I MLS Cup final Rimando Netke Nelsen Namoff Olsen Carroll [A 19] Stewart (Prideaux 82) Gomez (Gros 59) Eskandarian [G 19, 23] (Adu 65) Moreno KC: IOG 26]

2004 U.S. OPEN CUP

7/21 @ Richmond Kickers L1-2 I Fourth Round Rimando Mamoff Patke Prideaux (Adu 46 [A 81]) Gros Ara (Stokes 46) Carroll Kovalenko Moreno (Kuffour 77 [G 81]) Eskandarian

2004 FRIENDLIES

6/23 @ Rochester Raging Rhinos W 2-0 Perkins (Rimando 46) Perkins (Rimando 46) Perkie Prideaux Convey (Hendrickson 46) Carroll Kovalenko (A 70] Stewart (Sutton 46) Olsen (Ara 46) Moreno (G 4) (Gros 46) Eskandarian (Adu 46 (G 70) 7/14 v. Nottingham Forest W 1-1 (PK 4-3) Rimando Hendrickson [G 9] Prideaux Stokes (Eskandarian 46) Gros Gros Gros Stewart (A 9) (Namoff 46) Stewart (A 9) (Namoff 46) Kovalenko (Quaranta 66) Moreno (Petke 46) Adu 9/29 v, CD Municipal W 6-0 Perkins [A 30] Stokes [G 36, A 55] Nelsen (Hendrickson 46) Prideaux Lawson [A 13] (Gomez 65 [PK 91+]) Ara [A 13] Kovalenko [A 17] (Gros 46 [A 55]) Kuffour (Carroll 46) Quintanilla [G 13, A 36] (Adu 46) Thompson [G 17, A 30] (Stewart 65) Quaranta [G 30, 55; A 17] (Eskandarian 46)

DATE	OPPONENT San Jose	RES.	SCORE 2-1	ATT. 24.603	W-L-T 1-0-0	POS T1	. PTS	NOTES: DC: Moreno (12) Eskandarian (39): SJ: Ekelund (19)
04/03/2004 04/10/2004	at Los Angeles	T	1-1	27,000	1-0-0			DC: Moreno (12) Eskandarian (39); SJ: Ekelund (19) DC: Cerritos (68): LA: Ruiz (85)
04/17/2004	at MetroStars	Ľ.	2-3	31,419	1-1-1	1 2	4	DC: Olsen (26) Adu (75); MET: Taylor (50,63) Wolyniec (57)
04/24/2004	Chicago	Ľ	0-1	21,235	1-2-1	ŝ	4	CHI: Ralph (57)
05/01/2004	at San Jose	Ť	1-1	17.667	1-2-2	3	5	DC: Kovalenko (66); SJ: Dayak (33)
05/08/2004	Columbus	Ť	1-1	18.376	1-2-3	3	6	DC: Kovalenko (4); CLB: Paule (90)
05/15/2004	Kansas City	ŵ	1-0	16,147	2-2-3	T2	9	DC: Moreno (75)
05/19/2004	Los Angeles	Ľ	2-4	13.043	2-3-3	Ť2	9	DC: Cerritos (45) Adu (67); LA: Moreno (35,39,43) Ngwenya (44)
05/22/2004	at Colorado	Ē	1-2	31,443	2-4-3	3	9	DC: Gros (48); COL: Roberts (13) Pequero (51)
05/29/2004	at New England	Ŵ	1-0	19,314	3-4-3	2	12	DC: own goal (5)
06/05/2004	at Chicago	L	0-3	25,810	3-5-3	3	12	CHI: Ralph (15,55,69)
06/12/2004	Colorado	Т	0-0	21.742	3-5-4	T3	13	
06/19/2004	Columbus	W	3-1	17,176	4-5-4	T2	16	DC: Moreno (6) Eskandarian (33,45); CLB: Lagos (90)
06/23/2004	at Rochester &	W	2-0	14,426	-	-	-	DC: Moreno (4) Adu (70)
06/26/2004	at Dallas	Т	1-1	13,833	4-5-5	T2	17	DC: Eskandarian (58); DAL: Kreis (37)
07/03/2004	MetroStars	W	6-2	16,177	5-5-5	1	20	DC: Nelsen (30) Moreno (37) Eskandarian (41,69) Stewart (57) Olsen (90);
								MET: Gaven (18) Taylor (63)
07/10/2004	at Kansas City	L	0-1	26,223	5-6-5	2	20	KC: Taylor (17)
07/14/2004	Nottingham Forest &		1-1(4-3)	13,333		-	÷.,	DC: Hendrickson (9); NF: Reid (32)
07/17/2004	Los Angeles	T	1-1	17,671	5-6-6	2	21	DC: Nelsen (45); LA: Ruiz (66)
07/21/2004	Richmond %	L	1-2	8,776	1	-	÷.,	DC: Kuffour (81); RCH: Cephas (33,64)
07/24/2004	at Dallas	L.	1-5	11,088	5-7-6	T2	21	DC: own goal (34); DAL: Jolley (10) Johnson (31,73) Davis (45,63)
08/07/2004	at San Jose	Ŵ	0-2 3-1	19,324 10.848	5-8-6 6-8-6	3	21 24	SJ: Mullan (17) De Rosario (82)
08/11/2004 08/14/2004	Colorado New England	T	2-2	13,298	6-8-7	3	24	DC: Adu (35) Stewart (40) own goal (64); COL: Spencer (73) DC: Moreno (39,56); NE: Ralston (38) Dorman (85)
08/21/2004	at Columbus	÷	2-2	23.849	6-8-8	3	26	DC: Eskandarian (35) Moreno (76); CLB: Oughton (42) Paule (54)
08/28/2004	at New England	Ť	0-0	17.236	6-8-9	3	20	DC. Estanuarian (35) Moleno (70), CEB. Ougnton (42) Faule (34)
09/04/2004	at Chicago	Ĺ.	1-3	34,444	6-9-9	4	27	- DC: Stewart (58); CHI: own goal (29) Mapp (65) Gray (83)
09/11/2004	Dallas	Ŵ	3-0	13.024	7-9-9	3	30	DC: Eskandarian (45.82) Adu (84)
09/18/2004	Chicago	Ŵ	3-1	15,851	8-9-9	3	33	DC: Gomez (8) Eskandarian (20) Olsen (40); CHI: Williams (90)
09/25/2004	at Columbus	Ľ	0-1	23,775	8-10-9	3	33	CLB: Sameh (10)
09/29/2004	CD Municipal &	Ŵ	6-0	10,177	-	-	-	DC: Quintanilla (13) Thompson (17) Quaranta (30.55) Stokes (36) Gomez (PK 91+)
10/02/2004	at MetroStars	Ŵ	1-0	32,864	9-10-9	3	36	DC: Adu (16)
10/09/2004	New England	Ŵ	1-0	19,461	10-10-9		39	DC: Gomez (32)
10/17/2004	MetroStars	W	3-2	19,832	11-10-9	2	42	DC: Gomez (23,29) Petke (64); MET: Wolyniec (14) Clark (50)
10/23/2004	at MetroStars \$	W	2-0	11,161	-	-	-	DC: Stewart (67) Eskandarian (88)
10/30/2004	MetroStars \$	W	2-0		-	-	-	DC: Moreno (85) Namoff (89)
11/06/2004	New England \$	W	3-3(4-3)	21,201	-	-	-	DC: Eskandarian (11) Moreno (21) Gomez (67); NE: Twellman (17) Ralston (PK 44) Noonan (85)
11/14/2004	Kansas City \$	W	3-2	25,797	-	-	-	DC: Eskandarian (19,23) own goal (26); KC: Burciaga (6) Wolff (PK 58)

- COMPETITION KEY
 CONCACAF Champions Cup
 ~
 InterAmerican Cup

 @ CONCACAF Champions League
 \$
 MLS Cup Playoffs

 ~ Copa Nissan Sudamericana
 #
 SuperLiga

 % Friendly
 %
 U.S. Open Cup
- Friendly FC Giants Cup
- +

2004 LEAGUE STANDINGS

EASTERN CON									
	GP	W	L	Т	PTS	GF	GA	STREAKS	LAST 10
Columbus	30	12	5	13	49	40	32	Tied 2	5-0-5
D.C. United	30	11	10	9	42	43	42	Won 3	5-2-3
MetroStars	30	11	12	7	40	47	49	Lost 1	2-6-2
New England	30	8	13	9	33	42	43	Won 1	3-5-2
Chicago	30	8	13	9	33	36	44	Lost 2	3-5-2
WESTERN CO	NFER	ENC	E						
	GP	W	L	Т	PTS	GF	GA	STREAKS	LAST 10
Kansas City	30	14	9	7	49	38	30	Won 1	5-3-2
Los Angeles	30	11	9	10	43	42	40	Lost 1	2-4-4
Colorado	30	10	9	11	41	29	32	Tied 2	4-3-3
San Jose	30	9	10	11	38	41	35	Tied 4	2-3-5
Dallas	30	10	14	6	36	34	45	Tied 1	3-6-1

HISTORY

2004 MLS STATISTICS (11-10-9, 42 PTS)

UNF	POS	PLAYER	GP	GS	MIN	G	Α	SHT	SOG	BLK	FC	FS	OFF	СК	C	E
11		Alecko Eskandarian	24	19 27	1627	10 7	2	58	32	0	34	36 51	14	19	8	0
99		Jaime Moreno	27		2279		14	39 33	25	0	26 31	50	11 9	0 36	2	0
9	F	Freddy Adu	30	14	1440	5	3		16	0					4	0
13	M	Christian Gomez	9	8	582	-	0	2	/	0	15	8	3	15	1	0
14	M	Ben Olsen	25	25	2046	3	4	41	26	0	58	58	8	16	7	0
8	M	Earnie Stewart	26	23	2093	3	4	33	16	0	28	13	6	59	5	0
20	F	Ronald Cerritos	10	6	545	2	1	20	9	0	8	7	6	0	1	0
21	F	Dema Kovalenko	25	25	2163	2	10	37	20	1	46	33	5	5	6	2
7	M	Ryan Nelsen	17	17	1417	2	0	7	4	1	24	4	0	0	2	1
17	M	Joshua Gros	29	21	2087	1	4	30	17	0	46	29	0	1	6	0
12	D	Mike Petke	26	23	2027	1	0	7	3	0	40	15	0	0	6	0
6	M	Kevin Ara	6	1	114	0	0	0	0	0	3	3	0	0	1	0
3	D	G.R. Cannon	1	0	35	0	0	0	0	0	3	0	0	0	0	0
16	M	Brian Carroll	30	26	2438	0	1	12	3	0	42	11	0	6	4	0
15	M	Bobby Convey	10	10	823	0	3	16	4	0	15	18	6	23	2	0
5	D	Ezra Hendrickson	12	8	787	0	0	6	3	2	12	7	0	0	2	0
24	M	Nana Kuffour	5	1	90	0	0	1	0	0	2	3	0	0	0	0
26	M	Bryan Namoff	27	27	2384	0	2	4	1	2	62	28	0	0	5	0
4	D	Brandon Prideaux	23	16	1458	0	0	1	0	1	32	17	0	0	1	0
25	F	Santino Quaranta	1	0	23	0	0	1	0	0	2	0	0	0	1	0
2	D	David Stokes	11	3	410	0	0	7	1	0	10	7	0	0	1	0
3	F	Jason Thompson	1	0	60	0	0	0	0	0	2	2	0	0	0	0
		TEAM TOTALS	30	30	2700	43	48	365	187	7	542	410	68	180	66	3
		OPPONENT TOTALS	30	30	2700	42	43	327	131	1	423	532		133	45	4

GAME-WINNING GOALS: Alecko Eskandarian 5, Freddy Adu 1, Christian Gomez 1, Jaime Moreno 1, Mike Petke 1, Earnie Stewart 1 GAME-WINNING ASSISTS: Jaime Moreno 5, Dema Kovalenko 4, Ben Olsen 2, Freddy Adu 1, Alecko Eskandarian 1

PENALTY KICK GOALS/ATTEMPTS: Jaime Moreno 1/2

D.C. UNITED INDIVIDUAL GOALKEEPING

UNF 2	POS GK	PLAYER Trov Perkins	GP 16	GS 16	MIN 1440	SOG 81	SV 52	C/P 53	GA 26	GAA 1.62	PG	PA	W	L 6	T	SO
18	GK	Nick Rimando	13	13	1170	40	26	36	13	1.02	3	3	7	3	3	4
1	GK	Doug Warren	1	1	90	10	6	0	3	3.00	0	0	0	1	0	0
	TEAM T		30	30	2610	141	84	89	42	1.40	1	2	11	10	9	7
	OPPONE	ENT TOTALS	30	30	2700		146	96	43	1.43	4	5	10	11	9	7

2004 POSTSEASON STATISTICS

UNF	POS	PLAYER	GP	GS	MIN	G	А	SHT	SOG	BLK	FS	OFF	СК	с	Е
11	F	Alecko Eskandarian	4	4	365	4	1	15	8	1	9	8	8	1	0
99	F	Jaime Moreno	4	4	389	2	1	5	2	0	10	14	0	0	0
8	M	Earnie Stewart	4	4	321	1	2	1	1	0	4	2	2	1	0
13	M	Christian Gomez	4	4	244	1	0	9	5	0	6	3	6	0	0
26	D	Bryan Namoff	4	4	376	1	0	1	1	0	10	1	0	3	0
9	F	Freddy Adu	3	0	87	0	1	2	2	0	3	2	3	1	0
16	M	Brian Carroll	4	4	390	0	1	0	0	0	4	2	0	0	0
17	M	Joshua Gros	4	1	215	0	1	0	0	0	7	5	0	1	0
7	D	Ryan Nelsen	3	3	270	0	1	1	1	0	3	5	0	2	0
14	M	Ben Olsen	4	4	379	0	1	4	2	0	10	9	3	3	0
5	D	Ezra Hendrickson	2	1	142	0	0	0	0	0	0	1	0	0	0
21	M	Dema Kovalenko	3	3	237	0	0	7	2	1	7	3	0	2	1
12	D	Mike Petke	4	4	390	0	0	1	0	0	6	1	0	0	0
4	D	Brandon Prideaux	2	0	47	0	0	0	0	0	2	0	0	0	0
25	F	Santino Quaranta	2	0	15	0	0	0	0	0	0	0	0	0	0
		TEAM TOTALS	4	4	390	10	9	46	24	2	81	59	22	14	1
		OPPONENT TOTALS	4	4	390	5	2	52	29	ō	62	76	18	9	Ó

GAME-WINNING GOALS: Jaime Moreno 1, Earnie Stewart 1 GAME-WINNING ASSISTS: Freddy Adu 1, Joshua Gros 1, Ryan Nelsen 1

D.(. UNITED INDIVIDU	JAL	GC)ALk	KEEF	ΝΙ	G							
#	GOALKEEPER	GP	GS	MIN	SHTS	sv	C/P	GA	GAA	PG	PA	w	L	т
18	Nick Rimando	4	4	390	2	22	10	5	1.25	2	2	4	0	0
	TEAM TOTALS	4	4	390	2	22	10	5	1.25	0	0	4	0	0
	OPPONENT TOTALS	4	4	390	0	15	7	10	2.50	2	2	0	4	0

4/12 @ Kanasa City L 2-3 I DCU 0-1-0 Rimandf Namoff Patke [G 36] Nelsen Convey [A 46+] Kovalenko Alegria Etcheverry [A 46+] Olsen Stewart Ouaranta [G 46+] (Curtis 84)

5/17.v. Kansas City D 1-1 (2071) I DCU 0-2-4 Rimando Prideaux Vanov Convey (Stoitchkov 87) Nelsen Kovalenko Olsen Etcheverry [PK 31] Stewart Eskandarian (Curtis 90)

6/21 v. New England D 1-1 (207) Prideaux Partka Vanov (A 31) Kovalenko (Quintanilla 86) Namoff Etcheverry (A 31) Alegria Olsen Stoitchkov (G 31) (Eskandarian 70) Curtis (Quarenta 77)

7/19 v. San Jose L1-2 i DCU 4-6-6 Rimando Namoff Prideaux Petke Ivanov Barclay (Etcheverry 60) Nelsen Ousen Ousen Ousen Cuaranta (Quintanilla 74) Stoitchkov (A 13] Curtis [G 13] (Eskandarian 82)

8/24 @ San Jose L 0-1 1 DCU 7-8-6 Rimando Namoff Prideaux Nelsen Vanov Alegria Kovalenko Olsen (Perea 86) Stewart Cerritos Eskandarian (Etcheverry 77)

9/28 v. MetroStars D 1-1 (201) | DCU 10-9-7 Warren Ivanov Petke Nelsen Prideaux Convey Kovalenko Olsen (Quintanilla 6) Etcheverry (PK 64) (Namoff 84) Stewart Cerritos (Martins 78) 4/19 v. Chicago D 00 I DCU 0-1-1 Rimando Nelsen Prideaux Convey Stewart Kovalenko Olsen Etcheverry Quaranta (Eskandarian 66(Alegria 82)) Quintanilla (Curtis 90)

5/31 @ Dallas L 2-3 I DCU 0-3-4 Rimando Prideaux Petke Vanov Olsen Convey (G 51, 89) Alegria (Stoitchkov 72 (A 89)) Kovalenko Stewart Eskandarian (A 51) Quintanilia (A 89)

6/28 @ Columbus L 0-3 I DCU 2-4-6 Rimando Vanov Petke Nelsen Convey Stewart Etcheverry Etcheverry Etcheverry Stoitchkov (Prideaux 45) Curtis (Eskandarian 82)

7/27 @ New England W/ 4-2 I DCU 5-6-6 Rimanoff (Quintanilla 70 [G 83, PK 9]+, A 93+]) Petke Vanov (Etcheverry 46 [A 83]) Olsen Kovalenko [G 93+] Nelsen Quaranta Stoitchkov (Eskandarian 46 [G 93+, A 93+]) Curtis [A 83]

9/6 v. Los Angeles W 2-1 | DCU 8-8-6 Rimando Prideaux Nelsen Petke Ivanov Olsen (G 29] (Convey 63) Kovalenko (G 3] Quintanilla [A 3] Etcheverry (Eskandarian 84) Stetwart (A 29] Cerritos

10/4 @ Columbus D 1-1 (20T) I DCU 10-9-8 Baumstark Namoff Nelsen Prideaux Convey Stewart Alegria (Stoitchkov 70) Quintanilla Etcheverry (PK 59) Martins Cerritos (Ivanov 87) 4/26 @ Colorado D 1-1 (200) D CU 0-1-2 Rimando Nelsen Nelsen Velsen Velsen Kovalenko Etcheverry (G 7) (Cuintanila 84) Olsen (A 7) Stewart Quaranta (A 7) (Stotichkov 67)

6/7 v. Chicago W/ 2-0 I DCU 1-3-4 Rimando Prideaux Petke Ivanov Convey Nelsen Kovalenko [G 45] Olsen [A 45] (Alegria 75) Etcheverry [PK 31] Quintanilla (Eskandarian 62) Curtis [A 45]

7/2 @ Dallas W 3-1 1 DCU 3-4-6 Rimando Ivanov Prideaux Petke Namoff Alegria (Eskandarian 65) Kovalenko [G 79] Alegra (Eskandarian 65) Kovalenko [G 29] Olsen [A 78] Stewart Curtis [A 29, 78] (Stotichkov 79[G 88])

8/9 v. New England W 1-0 | DCU 6-6-6 Rimando Namoff Nelsen Uranov (Quintanilla 65) Prideaux Convey [E 52] Kovalenko [G 92+] Olsen Etchevery Stewart (Stoitchkov 77) Curtis (Eskandarian 65)

9/13 v. San Jose W 2-1 I DCU 9-8-6 Rimando Ivanov Petke Nelsen Prideaux Quintanilla Kovalenko Olsen [G 81] Etcheverry [A 9] (Convey 51) Cerritos [A 9] Stewart [G 9]

10/11 @ New England L0-11 I DCU 10-10-8 Warren Prideaux Petke Namoff Convey Kovalenko Stewart Quintanilla Etcheverny Martins (Stoitchkov 81) Cerritos 5/3 v. Dallas D -00 (207) I DCU 0-1-3 Rimando Nelsen Namoff Convey Alegria (Stoitchkov 64) Olsen Kovalenko Ercheverry Quaranta Stewart (Eskandarian 79)

6/11 @ Colorado D -0 (201) I DCU 1-3-5 Rimando Ivanov Prideaux Petke Nelsen Alegria Olsen Curtis (Stoithkov 73) Etcheverry Quintanilla (Eskandarian 82) Kovalenko

7/5 v. MetroStars L 2-3 (207) 1 DCU 3-5-6 Rimando Ivanov Petke Namoff Kovalenko [G 43] Alegria Nelsen Etcheverry [PK 10] Olsen [A 43] (Barclay 73) Stoitchkov (A 43] (Quaranta 66) Curtis (Eskandarian 81)

8/13 v. Colorado W 1-0 | DCU 7-6-6 Rimando Namoff Petke (Ivanov 81) Prideaux Olsen [A 31] Nelsen Kovalenko Quintanilla [G 31] Etcheverry [A 31] Stoitchkov 76] Stewart Eskandarian (Curtis 64)

9/20 @ Los Angeles L 0-1 (20T) I DCU 9-9-6 Rimando Vanov Petke Nelsen Prideaux Etcheverry (Convey 62) Quintanilla (Namoff 77) Kovalenko Olsen (Eskandarian 75) Cerritos Stewart

10/19 v. Columbus L2.3 (201) | DCU 10-11-8 Warren Prideaux Petke [G 96+] Nelsen Ivanov Kovalenko Quintanilla (Alegria 85 [A 96+]) Convey Cerritos Wartins (Eskandarian 82 [E 93)) Stoitchkov [PK 37] (Namoff 69) 5/10 @ MetroStars L0-1 I DCU 0-2-3 Rimando Petke Nelsen Olsen (Curtis 89) Convey Alegria (Mamoff 80) Quaranta Etcheverry Eskandarian (Stoitchkov 60) Stewart

6/14 v Columbus W 3-0 1 DCU 2-3-5 Rimando Prideaux Petke [G 4:3] Ivanov Namotf Kovalenko Alegria Olsen [A 79, 85] Etcheverry [A 43, 79] Stoitchkov (Eskandarian 69 [G 79, 85]) Curtis [A 79] (Guaranta 85 [A 85])

7/12 @ Chicago W 2-1 | DCU 4-5-6 Rimando Ivanov [G 9] Prideaux Petke Namoff Olsen [G 45] Nelsen Kovalenko [E 91+] Quaranta [A 45] Stoitchkov [A 9,45] Curtis (Efskandarian 86)

8/16 @ Chicago L 1-3 I DCU 7-7-6 Rimando Ivanov Prideaux Nelsen Namoff Alegria (Etcheverry 45) Kovalenko Olsen Stewart Stoitchkov [PK 8] (Eskandarian 66) Curtis

9/25 @ MetroStars W 2-0 | DCU 10-9-6 Rimando (Warren 78) Vanov Petke Namoff Prideaux Convey Kovalenko Stewart (A 67) Olsen (G 12) Cerritos (G 67) (Alegria 89) Martins (Eskandarian 74)

10/25 v. Kansas City D 1-1 (20T) I DCU 10-11-9 Warren Prideaux Nelsen Vanov Convey (A 57) Namoff (A 57) Etcheverry Quintamilla (Stoitchkov 46(6 57)) Stewart (Quaranta 84) Cerritos

114 🛛

2003 MLS CUP PLAYOFFS

11/1 v Chicago L 0-2 I Leg 1 Warren Prideaux Petke Nelsen Namoff Convey Kovalenko Kovalenko Stewart Etcheverry (Duintanilla 57) Stoitchkov (Duaranta 69) Cerritos (Martins 81) 11/9 @ Chicago L 0-2 | Leg 2 Warron Vento Nelsen Prideaux (Stoitchkov 58) Convey Kovalenko Quintanilla [E 79] Etcheverry Quaranta (Cerritos 60) Stewart

2003 U.S. OPEN CUP

7/17 v. Pittsburgh Riverhounds Germantown, MD W 2-1 1 Third Round Warren Prideaux Petke [G 33] (Namoff 69) Stokes Barclay Quintanila [A 33, 44] (Stoitch:kov 79) Nelsem Kolstoin (G 44] Carroll Quaranta Eskandarian

8/6 @ Virginia Beach Mariners Germantown, MD W1-0 (CD1 Fourth Round Warren Namoff (A 97) Petke Prideaux Stokes Carcel (Kovalenko 61) Carcel (Kovalenko 61) Eskandarian Stewart Quintanila (Stoitchkov 61 [G 97])

2003 FRIENDLIES

5/14 v. Tottenham Hotspur W 1-0 Rimando Olsen (Alegria 63) Petke Nelsen Vanov (Prideaux 63) Convey (Quintanilla 70) Etcheverry Kovalenko Harkes (Namoff 79) Stoitchkov (Curtis 67) Quaranta (Stewart 46) TOT: [OG 30] 7/23 v. Blackburn Rovers W 1-1 (PK 6-5) Rimando (Warren 46) Namoti (Petke 72) Prideaux Vanov Stokes Kovalen(Carroll 46 [G 85]) Quaranta (Curris 81 [A 85]) Stotichkov (Olsen 53) Etchevery Eskandarian (Quintanilla 65) 8/27 @ Wilmington Hammerheads W 1-0 | Quarterfinals Warren Ivanov Nelsen Prideaux Stokes Alegria (Namoff 65) Kovalenko Carroll (Olsen 46) Eskandarian [A 30] Stewart Cerritos [G 30]

8/30 v. El Salvador W 3-1 Rimando (Geddes 52) Namoff (Eskandarian 63) Prideaux (Petke 75) Vanov Stokes Stewart [G 24, 50] Kovalenko (A 50) (Alegria 73) Olsen Cerritos (A 24) (Parea 84) Ectheverry (G 39) Quintanilla (A 39) (Carroll 83)

10/1 @ MetroStars Piscataway, NJ L23 I Semifinals Warren (E 58) Ivanov (G 18) (Geddes 61) Petke Nelsen Prideaux Convey Kovalenko Quintanilla (Namoff 79) Eskandarian (Alegria 46 (Stoitchkov 70 [A 76])) Stewart [A 18] Cerritos (G 76]

08/16/2003 at Chicago L 1-3 12,642 7-76 3 27 DC: Stoitchkov (8); CHI: Razov (45) Marsch (61) Beasley (74) 08/27/2003 at Wilmington W 1-0 13,107 7-76 3 27 DC: Stoitchkov (8); CHI: Razov (45) Marsch (61) Beasley (74) 08/27/2003 at Wilmington W 1-0 12,107 7-76 3 27 DC: Stevart (24,50) Etcheverry (39); SAL: Pacheco (6) 08/07/2003 Los Angeles W 2-1 71,077 8-64 30 DC: Stevart (24,50) Etcheverry (39); SAL: Pacheco (6) 09/07/2004 Los Angeles L 0-11 70,79 8-64 30 DC: Stevart (24,50) Etcheverry (39); SAL: Pacheco (6) 09/27/2003 at Los Angeles L 0-107 23,404 30 DC: Etcheverry (64); Marsch (60) 09/27/2003 at Los Angeles L 0-107 23,404 36 DC: Etcheverry (64); MET: Magee (90) 09/27/2003 at MetroStars T 1-107 17,994 36 DC: Etcheverry (64); MET: Magee (90) 100/12/2003 at	08/27/2003 08/30/2003 09/06/2003 09/20/2003 09/22/2003 09/25/2003 09/28/2003 10/01/2003 10/01/2003 10/11/2003 10/19/2003 10/25/2003 11/01/2003	at San Jõse at Wilmington El Salvador & Los Angeles San Jose at Los Angeles at MetroStars MetroStars MetroStars at MetroStars % at Columbus at New England Columbus Kansas City Chicago \$	LTTTLWTLWTWLWLWWWWWLLWWWWLWTLTLLTL	1-1(0T) -0(0T) 0-0(0T) 1-0 1-10 1-2 2-3 2-0 0-0(0T) 3-0 1-1(0T) 2-3 2-1 1-2 1-1 2-1 1-2 1-2 1-2 1-0 1-0 1-2 1-2 1-2 1-0 1-0 1-2 1-2 1-2 1-2 1-2 1-2 1-2 1-2	22,403 17,321 21,518 12,758 17,934 14,028 21,859 7,617 11,807 7,614 13,807 7,614 13,807 10,228 10,025 13,715 13,715 13,715 13,715 13,715 13,715 13,715 13,715 13,715 13,715 13,072 21,892 9,452 20,912 22,870 14,374 10,556 12,642 13,107 5,026 22,2807 14,579 13,507 13,507 13,507 13,507 13,507 13,507 13,507 13,507 13,507 13,507 13,507 13,507 13,507 13,507 13,507 13,507 13,507 13,507 13,507 14,378 13,507 14,507 15,507 14,507 14,507 15,507	- 8-8-6 9-9-6 10-9-6 10-9-7 - 10-9-8 10-10-8 10-11-8 10-11-9 -	T2 T5 555,555555555555555555555555555555	- 30 33 36 37 - 38 38 38 38 38 39 -	DC: Cerritos (20) DC: Stevart (24,60) Etcheverry (39); SAL: Pacheco (6) DC: Kovalenko (3) Olsen (29); LA: Serna (51) DC: Stevart (9) DC: Olsen (12) CS: Walker (80) DC: Olsen (12) Cerritos (67) DC: Etcheverry (64); MET: Guevara (20,43) Wolyniec (88) DE: Vanov (18) Cerritos (76); MET: Guevara (20,43) Wolyniec (88) DE: Nather (82) DC: Stotchkov (57); KC: DE: Paule (19) DC: Stotchkov (57); FC: CLB: West (26) McBride (90,100) DC: Stotchkov (67); KC: Preki (17) CH: Williams (4) Razov (94+)
---	--	--	------------------------------------	--	--	--	--	---	--

COMPETITION KEY

- @
- VIPEITION REY CONCACAF Champions Cup CONCACAF Champions League Copa Nissan Sudamericana Friendly Super Liga
- & Friendly
- FC Giants Cup +

2003 LEAGUE STANDINGS

EASTERN CONFERENCE														
	GP	w	L	Т	PTS	GF	GA	STREAKS	LAST 10					
Chicago	30	15	7	8	53	53	43	Lost 1	5-3-2					
New England	30	12	9	9	45	55	47	Won 5	7-2-1					
MetroStars	30	11	10	9	42	40	40	Lost 2	3-5-2					
D.C. United	30	10	11	9	39	38	36	Tied 1	3-4-3					
Columbus	30	10	12	8	38	44	44	Won 2	5-3-2					
WESTERN CONFERENCE														
GP W L T PTS GF GA STREAKS LAST														
WESTERN CO				т	PTS	GF	GA	STREAKS	LAST 10					
WESTERN COI San Jose				T 9	PTS 51	GF 45	GA 35	STREAKS Tied 1	LAST 10 4-4-2					
	GP	W	L					••••••						
San Jose	GP 30	W 14	L 7	9	51	45	35	Tied 1	4-4-2					
San Jose Kansas City	GP 30 30	W 14 11	L 7 10	9 9	51 42	45 48	35 44	Tied 1 Tied 1	4-4-2 4-4-2					
San Jose Kansas City Colorado	GP 30 30 30	W 14 11 11	L 7 10 12	9 9 7	51 42 40	45 48 40	35 44 45	Tied 1 Tied 1 Lost 2	4-4-2 4-4-2 3-3-4					

116

HISTORY

2003 MLS STATISTICS (10-11-9, 39 PTS)

# 10	POS MID	PLAYER Marco Etcheverry	GP 25	GS 21	MIN 2006	G 6	A	SHT 27	SOG	BLK	FC 30	FS 52	OFF 4	CK 97	C 6	E
14	MID	Ben Olsen	25	26	2239	4	7	131	13	0	47	80	6	5	1	0
8	FWD	Hristo Stoitchkov	20	9	901	5	5	130	12	0	18	27	8	16	6	0
21	MID	Dema Kovalenko	26	26	2401	6	ő	126	14	1	67	68	1	0	6	1
20	M/F	Eliseo Quintanilla	18	12	1179	3	3	23	13	ò	27	24	5	3	3	0
11	FWD	Alecko Eskandarian	23	5	728	3	2	15	7	0	12	16	2	0	3	1
17	FWD	*Ali Curtis	17	12	1035	1	4	19	6	0	20	36	9	0	2	0
12	DEF	Mike Petke	25	25	2343	3	0	11	8	0	41	10	0	0	9	0
15	MID	Bobby Convey	19	16	1576	2	1	27	11	0	34	33	6	14	4	1
25	FWD	Santino Quaranta	12	8	738	1	3	14	8	0	9	14	4	1	0	0
9	FWD	Earnie Stewart	21	21	1923	1	2	24	8	0	22	12	9	35	3	0
27	FWD	*Ronald Cerritos	10	10	915	1	1	15	6	0	8	8	6	0	0	0
3	DEF	Galin Ivanov	24	22	2011	1	1	16	8	0	35	15	1	4	6	0
7	DEF D/M	Rvan Nelsen	24	22	2314	1	0	30	0 12	1	39	18	0	0	5	1
13	MID	Jose Alegria	17	13	1093	0	1	12	5	6	31	21	0	0	4	0
26	DEF	Brvan Namoff	22	17	1665	0	1	3	1	0	28	20	1	0	3	0
19	F/M	Devin Barclay	22	1	113	0	0	0	0	0	5	3	2	0	1	0
28	GK	*Clint Baumstark	3	1	100	0	0	0	0	0	0	0	0	0	0	0
20	FWD	Thiago Martins	5	4	359	0	0	7	2	0	16	11	1	0	1	0
29	MID	*Trevor Perea	1	0	309 4	0	0	0	0	0	0	0	0	0	0	0
	DEF	Brandon Prideaux	28	27	4 2586	0	0	1	0	1	39	37	2	0	6	0
4 18	GK		28	27		0	0		0		39	3/	0		0	0
18	GK	Nick Rimando	25 5	25 4	2318	0	0	0	0	0	1	3	0	0	0	0
1	GK	Doug Warren	-		404		0	0	0	0	1	0	0		0	0
		TEAM TOTALS OPPONENT TOTALS	30 30	30 30	2822 2822	38 36	38 31	331 370	148 165	3 3	530 529	520 512	67 61	175 144	69 53	4 5

GAME-WINNING GOALS: Ben Olsen 4, Dema Kovalenko 3, Eliseo Quintanilla 1, Mike Petke 1, Marco Etcheverry 1 GAME-WINNING ASSISTS: Ben Olsen 2, Marco Etcheverry 2, Hristo Stoitchkov 1, Earnie Stewart 1, Santino Quaranta 1, Alecko Eskandarian 1, Ali

Curtis 1 PENALTY KICK GOALS/ATTEMPTS: Marco Etcheverry 5/5, Hristo Stoitchkov 2/2, Eliseo Quintanilla 1/1

D.C. UNITED INDIVIDUAL GOALKEEPING

UNF	POS	GOALKEEPER	GP	GS	MIN	SH	sv	GA	GAA	PG	PA	w	L	т	SO
28	GK	Clint Baumstark	1	1	100	1	0	1	0.90	0	0	0	0	1	0
18	GK	Nick Rimando	25	25	2318	131	100	29	1.13	3	5	10	9	6	7
1	GK	Doug Warren	5	4	404	33	26	6	1.34	2	2	0	2	2	0
		TEAM TOTALS OPPONENT TOTALS	30 30	30 30	2822 2822	165 148	129 110	36 38	1.15 1.21	5 8	7 8	10 11	11 10	9 9	8 8

2003 POSTSEASON STATISTICS

UNF 27 15 10 3 21 29 26	POS FWD MID DEF MID FWD DEF	PLAYER Ronald Cerritos Bobby Convey Marco Etcheverry Galin Ivanov Dema Kovalenko Thiago Martins Bryan Namoff	GP 2 2 1 2 1 1 1	GS 1 2 2 1 2 0 1	MIN 111 180 147 90 180 9 90	G 0 0 0 0 0 0	A 0 0 0 0 0 0	SHT 1 1 0 2 0 0	SOG 0 0 0 1 0 0	BLK 0 0 0 0 0 0	FC 0 3 1 4 1 5	FS 0 5 8 0 6 0 1	OFF 2 1 0 0 0 0 0	0 1 4 0 0 0	C 0 0 0 1 0 1	E 0 0 0 0 0 0
7 12 4	D/M DEF DEF	Ryan Nelsen Mike Petke Brandon Prideaux	2 2 2	2 2 2	180 180 148	0 0 0	0 0 0	2 0 0	2 0 0	0 0 0	7 4 2	1 3 1	0 0 0	0 0 0	0 1 1	0 0 0
25 20 9	FWD M/F FWD	Santino Quaranta Eliseo Quintanilla Earnie Stewart	2 2 2	1 1 2	81 112 180	0 0 0	0 0 0	2 0 1	0 0 1	0 0 0	2 7 1	5 5 2	1 0 1	0 0 0	0 1 0	0 1 0
8 1	FWD GK	Hristo Stoitchkov Doug Warren TEAM TOTALS OPPONENT TOTALS	2 2 2 2	1 2 2 2	101 180 180 180	0 0 0 4	0 0 0 6	1 0 11 31	1 0 5 12	0 0 0 0	2 0 42 40	2 0 39 42	3 0 8 4	0 0 5 10	2 0 7 7	0 0 1 0
D.C	. UN		UAL	GC)ALk	KEE	PIN	G								
UNF 1	POS GK	GOALKEEPER Doug Warren TEAM TOTALS OPPONENT TOTALS	GP 2 2 2 2	GS 2 2 2 2	MIN 180 180 180	SH 12 12 5	4 4 3	GA 4 4 0	GAA 2.00 2.00 0.00	PG 0 0 0	PA 0 0 0	W 0 0 2	L 2 2 0	T 0 0 0	0 0 2	

* = Played with other teams in 2003. Only D.C. United statistics listed here.

3/23 @ Los Angeles L 1-2 I DCU 0-1-0 Rimando McKinley Prideaux Pope Reyessa Convey [E 40] Etcheverry [A 76] Williams Conteh (Curtis 55 [G 76]) Ouaranta [A 76] (Lisi 81)

4/27 @ Columbus L 0-1 | DCU 2-4-0 Rimando McKinley [E 40] Prideaux Pope Reyes Convey Williams (Nelsen 77) Lisi Etcheverry Curtis (Alavanja 58) Quaranta

- 6/15 @ Kansas City L 0-2 I DCU 4-6-1 Rimando McKinley (Alavanja 61) Prideaux Reyes Villegas Williams Alegria (Perez 80) Etcheverry Convey Curtis (Ludwig 74)
- 7/13 v. Columbus L1-3 I DCU 6-9-1 Rimando McKinley (Lassiter 75) Pope Prideaux Reyes Convey (G 39) (Perez 89) Williams Villegas (A 39) (Etcheverry 67) Alegria Curtis Moreno

8/10 v. Kansas City D 0-0 I DCU 6-11-4 Rimando Pope Nelsen Prideaux Prideaux Villiams McKinley (Villegas 89) Etcheverry Quintanilla (Curtis 81) Moreno (Olsen 66)

9/12 @ MetroStars W 1-0 | DCU 8-13-5 Rimando Pope Prideaux Convey Williams Villegas Olsen Etcheverny [G 46+] Quintanilla (Namoff 89) Zambrano (Lassiter 73) 3/30 v. Chicago W 2-0 I DCU 1-1-0 Rimando McKinley (Nelsen 58) Pope Prideaux Reyes [A 46+] Alegria Williams Alavanja Etcheverry [G 39] (Namoff 75) Conteh [G 46+] (Curtis 67) Quaranta

5/4 v. Chicago L 0-3 I DCU 2-5-0 Rimando Nelsen Reyes Convey Williams Lisi Alavanja (Ziadie 63) Alegria (Ludwig 76) Quaranta Moreno (Curtis 66)

6/19 v. Colorado W 2-0 1 DCU 5-6-1 Rimando McKinley (Perez 52) Prideaux Nelsen (G 17] Reyes Convey Williams Villegas (Namoff 85) Etcheverry Curtis (Lassiter 63) Moreno (PK 72)

7/20 @ Chicago D 0-0 I DCU 6-9-2 Rimando McKinley Nelsen Prideaux Reyes Convey Williams Alavanja (Namoff 53) Villegas (Lassiter 85) Etcheverry Moreno (Curtis 74)

8/17 @ San Jose D 2-2 | DCU 6-11-5 Rimando Prideaux Nelsen Pope [A 5] Reyes Convey McKinley Olsen (Mapp 89) Etcheverry [A 5] Quintanilla [G 5, 61] Moreno

9/14 v, MetroStars W/2-1 I DCU 9-13-5 Prideaux Pope Convey IG 46+, A 87] Alegria Villegas IA 46+] (Mapp 74) Olsen Ercheverry IA 46+, 87] Quintanilia (Lassiter 83) Zambrano (Curtis 71 (I 84)) 4/3 @ Colorado L-0-2 I DCU 1-2-0 Rimando McKinley (Namoff 76) Prideaux Nelsen Reyes Convey Williams Alavanja Alagria (Lisi 66) Conteh (Curtis 60) Quaranta

5/12 v. Columbus D 1-1 | DCU 2-5-1 Rimando McKinley Prideaux Nelsen Namoff (Villegas 45) Convey Williams Alavanja (Perez 73) Etcheverry Moreno JA 47] Quaranta [G 47] (Curtis 81)

6/29 v. Los Angeles W 1-0 | DCU 6-6-1 Rimando McKinley (A 98) Nelsen Prideaux Reyes Convey (G 98) Williams Villegas Etcheverry (A 98) Quaranta (Lassiter 75) Moreno

7/24 @ Columbus L 0-1 I DCU 6-10-2 Rimando Reyes Nelsen Prideaux Namoff (Curtis 74) Alavanja (Mapa 89) Williams Villegas Convey Moreno (Alegria 63) Lassiter

8/25 @ MetroStars L 0-1 | DCU 6-12-5 Rimando Prideaux Pope Nelsen Reyes Convey McKinley (Alavanja 38) Williams Olsen Etcheverry Quintanilla (Lassiter 61)

9/19 v. Dallas L 3-4 I DCU 9-14-5 Rimando Namolf Pope Reyes Etchevery [A 92+] Convey [G 48] Etchevery [A 92+] Zambrano [G 65] (Moreno 67) Quintanila [A 48, 65] Curris 77 (6 92+1) 4/6 @ Dallas L1-2 I DCU 1-3-0 Rimando McKinley [A 61] Prideaux Reyes [E 88] Convey Williams Alavanja (Lisi 87) Etchevery Conteh (Curtis 59 [A 61]) Quaranta [6 61]

5/18 v. MetroStars Wr4-2: IDCU 3-5-1 Rimando McKinley (Perez 45) Prideaux Nelsen (A 16) Reyes (A 16) Alegria (Alavanja 74) Vililegas (G 66) Etcheverry (G 73) Moreno (G 16, 82; A 73) Quaranta (A 66, 82) Quaranta (A 66, 82)

7/4 @ Kansas City L1-2 I DCU 6-7-1 Rimando McKinley Prideaux Pope (Perez 69) Reyes Alavanja Willergs (A 55) Villergs Convey (Alegria 45 (A 55)) Lassiter Moreno (Curtis 21 (G 55))

7/27 v. New England L 0-1 I DCL 6-11-2 Rimando McKinley (Alegria 66) Prideaux Nelsen Reyes Williams Convey Etcheverry Villegas Lassiter (Olsen 45 (Pope 78)) Quintanilla

8/31 v. San Jose W 4-2 I DCU 7-12-5 Rimando McKinley Nelsen (G 74, A 38) Pope (G 84) Reyes Convey (G 38) Williams Olsen (Villegas 74 [G 86, A 74]) Etchevery (A 38, 86) (Prideaux 87) Quintanilla (Zambrano 77) 4/20 v. Kansas City W/2-1 I DCU 2-3-0 Rimando Pope Prideaux Alavanja Williams Alegria (Lisi 45) Convey (A 92) Etchevery Conteh (Curtis 45 (G 71)) Quaranta (Morene 90+)

68 v. New England W 3-2 1 DCU 4-5-1 Rimando McKinley (Perez 5-4) Nelsen (5 39, 64; A 44) Prideaux Reyes Alegria (Convey 62) Williams (A 64) Villeags (A 64) (Alavanja 83) Ercheverry (A 39) Moreno Quaranta (5 44, A 39)

7/6 @ New England L 0-2 I DC 0-8-1 McKinley Perez Prideaux Reyes Williams (Namoff 80) Alegria (Lassiter 63) Etcheverry Villegas (Alavanja 62 [E 91+]) Convey Curtis

7/31 @ Chicago D 0-0 I DCU 6-11-3 Rimando Prideaux Nelsen Pope McKinley Williams Convey Namoff (Alavanja 45) Etcheverry Quintanilla (Olsen 68) Curtis (Lassiter 45)

9/7 @ New England L0-3 I DCU 7-13-5 Rimando McKinley Reyes Prideaux (Zambrano 74) Williams Convey Etcheverry Olsen Moreno

2002 CONCACAF CHAMPIONS' CUP

3/6 @ CSD Comunicaciones L 0-4 | First Leg Rimando McKinley Nelsen [E 35] Pope Prideaux Lisi Williams (E 31) Alavanja Alegria (Namoff 46) Conteh (Ziadie 46) Quaranta (Burke 69)

3/13 v. CSD Comunicaciones W 2-1 | Second Leg Rimando McKinley (Namoff 57) Pope [G 89] Prideaux Reyes Convey Alavanja (Alegria 69) Lisi [G 62] Etcheverry [A 62, 89] Conteh (Curtis 62) Quaranta [A 62]

2002 FRIENDLIES

4/13 @ Richmond W 1-0 McGinty Namoff Nelsen Nelsen Ziadie Convey (Mapp 46) Williams (Reyes 46) Alavanja (Quaranta 72) Lisi [A 48] Alegria Conteh [G 48] Curtis [A 48]

6/23 v. Boca Juniors D 0-0 Rimando Reyes Nelsen Prideaux Villegas Williams Alavanja (Mapp 63) Convey Etcheverry Lassiter (Curtis 77) Moreno

10/17 @ Tottenham Hotspur 10/26 v. CD Aguila W 1-0 W 4-0 W 1-0 Rimando Aimando Barrett [G 85] Agoos Pope (McKinley 46) Reyes Heyes Convey Williams [A 85] Olsen (Villegas 78) Etcheverry (Quintanilla 71) Moreno [A 85] Quaranta (Curtis 83)

Rimando (McGinty 68) Reyes Curtin [A 80] Curtin [A 80] McKinley (Kamler 52) Convey (G 9] Mapp (Alegria 39) Olsen (Villegas 56 [A 61, 62]) Williams Quintanilla [A 9, 61, 62] Quaranta (Curtis 59) Moreno (G 61, 62; A 9) (Lassiter 68 [G 80])

10/17/2002 at Tottenham & W 1-0 DC: W. Barrett (85) 10/26/2002 CD Aguila & W 4-0 17,453 DC: Convey (9) Moreno (61,62) Lassiter (80)
--

- COMPETITION KEY
 CONCACAF Champions Cup
 ~
 InterAmerican Cup

 @ CONCACAF Champions League
 \$
 MLS Cup Playoffs

 ~ Copa Nissan Sudamericana
 #
 SuperLiga

 & Friendly
 %
 U.S. Open Cup
- FC Giants Cup +

2002 LEAGUE STANDINGS

EASTERN CON	IFERE	ENCE											
GP W L T PTS GF GA STREAKS													
New England	28	12	14	2	38	49	49	Won 3	6-3-1				
Columbus	28	11	12	5	38	44	43	Lost 1	5-4-1				
Chicago	28	11	13	4	37	43	38	Won 1	4-5-1				
MetroStars	28	11	15	2	35	41	47	Lost 3	3-7-0				
D.C. United	28	9	14	5	32	31	40	Lost 1	3-4-3				

WESTERN CONFERENCE

WESTEIN CON		LING							
	GP	w	L	Т	PTS	GF	GA	STREAKS	LAST 10
Los Angeles	28	16	9	3	51	44	33	Won 4	8-2-0
San Jose	28	14	11	3	45	45	35	Lost 2	4-5-1
Dallas	28	12	9	7	43	44	43	Won 1	4-5-1
Colorado	28	13	11	4	43	43	48	Tied 1	5-2-3
Kansas City	28	9	10	9	36	37	45	Tied 1	3-5-2

2002 MLS STATISTICS (9-14-5, 32 PTS)

UNF	POS	PLAYER	GP	GS	MIN	G	Α	SHT	SOG	BLK	FC	FS	СК	С	E
15	MID	Bobby Convey	26	25	2248	5	3	39	25	0	35	26	22	3	1
11	FWD	Ali Curtis	20	6	806	5	3	25	12	0	16	25	1	1	0
7	MID	Ryan Nelsen	20	17	1596	4		15	12	3	28	14	0	2	0
10	MID	Marco Etcheverry	24	23	2146	3	8	26	12	1	22	54	139	9	0
9	FWD	Jaime Moreno	16	14	1157	3	4	29	13	0	16	44	2	1	0
25	FWD	Santino Quaranta	11	11	949	3	4	24	11	0	24	24	0	6	0
14	MID	Petter Villegas*	18	14	1346	2	5	30	11	0	34	17	4	1	0
20	M/F	Eliseo Quintanilla	9	9	726	2	2	19	11	0	11	18	0	1	0
22	MID	Ivan McKinley	23	23	1786	1	2	20	7	0	38	16	0	7	1
23	DEF	Eddie Pope	17	16	1471	1	1	11	3	2	23	11	0	1	0
20	FWD	A. Thompson Conteh	5	5	286	1	0	9	4	0	10	2	0	1	0
20	FWD	Henry Zambrano	5	3	240	1	0	10	4	0	4	4	0	0	0
16	MID	Richie Williams	26	25	2307	0	3	8	6	2	57	31	0	8	0
5	DEF	Milton Reyes	24	24	2204	0	2	9	3	1	45	42	1	6	1
13	MID	Jose Alegria	14	11	900	0	1	19	11	1	23	14	7	5	0
14	MID	Ben Olsen	10	7	718	0	1	12	8	1	19	28	3	3	0
9	MID	Lazo Alavanja	17	10	1001	0	0	13	5	0	20	12	6	4	1
15	FWD	Roy Lassiter*	12	3	440	0	0	5	2	0	9	13	0	1	0
8	MID	Mark Lisi*	6	2	265	0	0	0	0	0	7	6	0	1	0
24	FWD	Dennis Ludwig	2	0	30	0	0	2	1	0	0	0	0	0	0
21	MID	Justin Mapp	3	0	28	0	0	0	0	0	0	0	0	0	0
26	MID	Brvan Namoff	11	5	442	0	0	1	0	0	12	9	0	1	0
2	DEF	Orlando Perez*	8	1	268	ō	õ	4	2	ō	2	1	õ	Ó	ō
2	DEF	Brandon Prideaux	27	26	2389	ō	õ	3	1	1	36	26	õ	6	ō
18	GK	Nick Rimando	28	28	2588	ō	0	0	0	0	0	5	ō	1	0
19	DEF	Craig Ziadie*	1	0	27	õ	õ	1	õ	õ	1	õ	ñ	ò	õ
10	02.	TEAM TOTALS	28	28	2588	31	40	334	164	12	492	463	185	69	Ă
		OPPONENT TOTALS	28	28	2588	39	50	358	180	12	461	486	143	63	2

GAME-WINNING GOALS: Marco Etcheverry 3, Ryan Nelsen 2, Eddie Pope 1, Ivan McKinley 1, Ali Curtis 1, Bobby Convey 1 GAME-WINNING ASSISTS: Marco Etcheverry 3, Bobby Convey 2, Richie Williams 1, Petter Villegas 1, Jaime Moreno 1, Ivan McKinley 1 PENALTY KICK GOALS/ATTEMPTS: Jaime Moreno 17, Marco Etcheverry 0/1

D.C. UNITED INDIVIDUAL GOALKEEPING

UNF	POS	GOALKEEPER	GP	GS	MIN	SH	sv	C/P	GA	GAA	PG	PA	w	L	т	SO
18	GK	Nick Rimando	28	28	2588	183	131	85	40	1.39	5	6	9	14	5	7
		TOTALS IENT TOTALS	28 28	28 28	2588 2588	183 163	143 132	85 94	40 31	1.39 1.08	5 1	6 4	9 14	14 9	5 5	7 12

* = Played with other teams in 2002. Only D.C. United statistics listed here.

4/7 v. Kansas City W 3-2 I DCU 1-0-0 Simpson Ziadie Talley Watson (A 33) Denton (A 88) Kamler (Conteh 78) Nelsen Convey (G 33) (Lisi 80 (G 88)) Etcheverry (A 88) Albright Diaz Arce [FK 65, A 33]

5/12 v. San Jose L 2-3 I DCU 3-3-0 Ammann Ziadie (Quaranta 92+) Tallev (A 48] Pope (A 48] Denton (G 48] Lisi (Albright 78) Neisen Convey Etcheverry Moreno (PK 52) Conteh

6/13 v. New York W 2-1 I DCU 4-7-0 Amman Ziadie Talley Watson Lisi [A 78] Armstrong Etcheverry Namoff [A 68] Ouaranta [A 68] Moreno [6 69] (Alegria 82 [E 83]) Albright (Conteh 62 [G 78])

7/7 v. Los Angeles Lo-3 I DCU 5-10-1 Ammann Vermillion (Ziadie 74) Pope (Kamler 88) Nelsen Armstrong Namoff Etcheverry Lisi Albright (Quaranta 66) Conteh Moreno

8/11 @ Los Angeles L 0-1 | DCU 6-13-2 Ammann Vermilion Pope Nelsen Kamler Namoff (Lisi 75) Etcheverry Talley Quaranta (Armstrong 86) Conteh (Albright 78) Moreno

9/8 @ Miami L 1-3 | DCU 8-16-2 Simpson Vermilion Pope (Talley 17) Nelsen (Kamler 58) Albright (Wood 75) Namoff Lisi [G 64] Etcheverry [A 64] Armstrong Moreno Conteh 4/14 @ Chicago L 0-2 I DCU 1-1-0 Ammann Ziadie (J. Cooks 81) Talley Watson Denton (Conteh 68) Kamler (Lisi 68) Nelson Convey Etcheverry [E 91+] Albright Diaz Arce

5/19 @ Columbus L 1-2 I DCU 3-4-0 Ammann Watson Pope Talley (Kamler 46) Ziadie (A 69) Nelsen (Denton 91) Lisi Convey Etcheverry Moreno (Quaranta 49 (G 69)) Conteh (A 69)

6/16 @ Kanasa City W/3-0 I DCU 5-7-0 Simpson [A.63] Ziadie [A.55] (M. Cooks 88) Word Namoff [A.53, 55] Quaranta [G.55, 63] Lisi Armstrong (Denton 87) Etcheverry Moreno (Albright 14 [A.53]) Conteh [G.53]

7/14 @ New England W 3-1 | DCU 6-10-1 Simpson Vermillion Pope Albright Albright Talley Etcheverry [A 71, 94+] Lisi (Namoff 85 [A 94+]) Ouaranta [G 5, 94+] Moreno [G 71, A 5]

8/15 v. MetroStars L1-2 I DCU 6-14-2 Ammann Vermillion (Ziadie 46 (Armstrong 56)) Pope Nelsen Kamler Namoff (Lisi 46 [G 87]) Etcheverry Tailey Ouaranta Conteh Moreno 4/21 v. New England W2-1 I DCU 2-1-0 Ammann Ziadie (A 61] Talley Watson (A 61] Denton Lisi (Pope 73) Nelsen Convey (A 9] Albright (Moreno 64) Conteh (G 9, 61]

5/30 @ Miami L 1-2 I DCU 3-5-0 Ammann Ziadie Talley (Wood 87) Kamler Convey Nelsen (Alegria 46) Lisi Denton Etcheverry [A 54] Moreno (Conteh 72) Albright [C 54]

6/23 @ Tampa Bay L 2-3 1 DCU 5-8-0 Ammann Ziadie Tailey Watson Armstrong [G 91+] Namoff [A 91+] Lisi Etcheverry [A 52] Quaranta (Albright 73) Conteh Moreno [G 52]

7/18 @ San Jose L 0-4 I DCU 6-11-1 Simpson Vermillion Pope Nelsen Kamler Albright (Namoff 68) Talley Lisi (Conteh 58) Armstrong Quaranta Moreno (Ziadie 77)

8/18 @ New England L1-2 I DCU 6-15-2 Amman (Quaranta 59) Pope Nelsen Kamler Armstrong [G 32] Etchevery Talley [E 92+] Lisi (Wood 82) Conteh Moreno 5/5 @ MetroStars L 2-3 I DCU 2-2-0 Ammann Ziadie Tailey Pope Denton Lisi [A 52] (Watson 86) Nelsen Convey Etcheverry [A 52] (Abright 63) Conteh (Kamler 73)

6/2 v. Chicago L 1-2 I DCU 3-6-0 Ammann Ziadie Pope Kamler Denton (Conteh 82) Lisi (Wood 71) Alegria Convey [A 7] Etcheverry [A 7] Albright Moreno [G 7]

6/30 v. Colorado D 1-1 (OT) 1 DCU 5-8-1 Ammann Vermillion Watson Pope Armstrong Namoff Etcheverry [A 59] Lisi (Talley 46) Quaranta (Albright 33) Conteh [G 58] Moreno [A 58]

7/21 @ New York L 1-2 I DCU 6-12-1 Ammann Vermillion (Ziadie 46) Pope Nelsen Armstrong Namoff Tailey [G 58] Etcheverry [A 58] Lisi (Albright 46) Quaranta (Conteh 79) Moreno

8/25 v. Columbus W2-1 I DCU 7-15-2 Simpson Vermillion [A 69] Pope Nelsen Albright (Alegria 77) Namoff Lisi (Convey 49) Etcheverry (Wood 60) Armstrong [G 69] Moreno [A 80] 5/9 v. New England W 5-0 1 DCU 3-2-0 Ammann Ziadie Talley (G 40) Pope [A 34] Denton [A 5] Lisi [A 5, 44, 48] (Quaranta 74) Nelsen Convey [A 34, 40, 44] Etcheverry [A 40] (Alegria 46 (A 48)) Moreno (Albright 60) Conteh [I 65, 34, 44, 48]

6/9 @ Dallas L 0-3 I DCU 3-7-0 Ammann Talley Watson Pope Denton (Conteh 71) Lisi Alegria (Ziadie 46) Alegria (Ziadie 46) Convey Etcheverry Moreno Albright (Quaranta 65)

7/4 @ Colorado L 1-3 I DCU 5-9-1 Ammann Vermillion Watson Pope (Lisi 27) Armstrong Namoff [A 56] (Kamler 85) Etcheverry [A 56] Talley Etcheverry [A 56] Talley Moreno [G 56]

8/1 v. Miami D 2-2 (OT) 1 DCU 6-12-2 Ammann Ziadie Pope Nelsen (A 30) Kamler (A 30) Kamler (A 30) Namoff Etcheverry Talley (A 33) Quaranta (Albright 82) Conteh (G 30, 33) (Armstrong 96) Moreno (A 33)

9(1 v. Tampa Bay W 5-1 I DCU 8-15-2 Simpsov Vermillion Talley [A 71] Nielsen [A 39] Abright Mamoff [A 49] Lisi [G 47] Convey [A 27, 47] (Alegria 52 [G 71]) Armstrong (Kamler 72) Morem (G 39, A 27, 47] (Vibod 75) Conteh [G 27, 49]

2001 U.S. OPEN CUP

10/21 @ Chicago D 0-0 Rimando Namoff Erpen Prideaux Kovalenko Carroll Gomez (Walker 86) Wilson Gros Quaranta Moreno

10/30 v. Chicago L 0-4 Rimando Namoff Erpen (Boswell 5) Prideaux Quaranta (Adu 46) Carroll Gomez [E 55] Olsen Kovalenko Moreno Walker (Filomeno 46)

2001 FC GIANTS CUP

4/4 @ Arnett Gardens W 3-0 | Quarterfinal, Leg 1 Simpson Ziadie Talley [G 59] Watson Denton Kamler Nelsen (A 59) Convey (A 39) (Alegria 68) Etcheverry (A 39, 59) (Namoff 78) Albright (Quaranta 68) Diaz Arce [G 39, PK 66]

4/11 v. Arnett Gardens W 2-1 | Quarterfinal, Leg 2 Ammann Cooks Talley [PK 30] Watson Denton (Goodlet 81) Kamler (Nelsen 46) Alegria Alegria Convey (Namoff 63 [A 86]) Lisi [G 86] Quaranta [A 86] Conteh

8/3 v. CSD Comunicaciones 8/5 @ America W 2-1 | Semifinal L 0-2 | Final Ammann Simpson Vermillion (Ziadie 68) Pope Pope Nelsen Kamler Namoff (Albright 86) Etcheverry [A 26] Talley Quaranta (Lisi 67 [G 89]) Conteh [A 89] Moreno [G 26, A 89] (Wood 91+)

Nelsen Armstrong Namoff Kamler (Alegria 84) Etcheverry Quaranta Conteh (Albright 62) Moreno

2001 FRIENDLIES

5/23 v. Bayer Leverkusen L 3-4 Ammann Nelsen Pope Kamler Ziadie [A 57] Lisi Talley [PK 44] Denton Convey [G 32] (Etcheverry 63 [E 84]) Albright [G 57, A 32] (Conteh 73) Quaranta [A 57]

11/17 v. CD Olimpia D 2-2 Simpson (McGinty 46) Ziadie Wood (Armstrong 69) Nelsen Kamler Lisi [G 89] Williams Moreno (Quaranta 60 [G 74]) Convey [A 74] (Namoff 83) Albright [A 74] (Alegria 75) Conteh

DATE	OPPONENT	RES.	SCORE	ATT.	W-L-T	POS	. PTS	NOTES:
04/04/2001	at Arnett Gardens +	W	3-0	-	-		-	DC: Diaz Arce (39,66) Talley (59)
04/07/2001	Kansas City	W	3-2	22.216	1-0-0	T1	3	DC: Convey (33) Diaz Arce (65) Lisi (88): KC: Lassiter (18) McLeon (44)
04/11/2001	Arnett Gardens +	W	2-1	9.117	-	-	-	DC: Talley (PK 30) Lisi (86): AG: Earl (23)
04/14/2001	at Chicago	L	0-2	19.241	1-1-0	3	3	CHI: Wolff (57) Kovalenko (78)
04/21/2001	New England	W	2-1	15.656	2-1-0	2	6	DC: Conteh (9,61); NE: Okoh (49)
05/05/2001	at MetroStars	L	2-3	20.877	2-2-0	3	6	DC: Moreno (33,52); MET: Mathis (79) Faria (88) Villegas (90)
05/09/2001	New England	W	5-0	10.638	3-2-0	3	9	DC: Conteh (5,34,44,48) Talley (40)
05/12/2001	San Jose		2-3	36.528	3-3-0	3	<u>9</u>	DC: Denton (48) Moreno (52); SJ: Russell (36) Lagos (54,91)
05/19/2001	at Columbus	L	1-2(OT)		3-4-0	Ť3	<u>9</u>	DC: Quaranta (69); CLB: McBride (25) Cunningham (99)
05/23/2001	Bayer Leverkusen &	Ē	3-4	12.098	-		-	DC: Convey (32) Talley (44) Albright (57); BL: Berbatov (14,64,93) Brdaric (35)
05/30/2001	at Miami	ī	1-2	6.524	3-5-0	T3	9	DC: Albright (54); MIA: Preki (11) Rooney (71)
06/02/2001	Chicago	ī	1-2	14,473	3-6-0	T3	9	DC: Moreno (7); CHI: (Wynalda (76) Koyalenko (79)
06/09/2001	at Dallas	ī	0-3	11,114	3-7-0	4	9	DAL: Suarez (17) Rhine (29) Martinez (73)
06/13/2001	MetroStars	Ŵ	2-1	11.581	4-7-0	4	12	DC: Moreno (69) Conteh (78); MET: Faroa (10)
06/16/2001	at Kansas City	Ŵ	3-0	11.083	5-7-0	3	15	DC: Conteh (53) Quaranta (55.63)
06/23/2001	at Tampa Bay	Ĺ	2-3	9,232	5-8-0	Ť3	15	DC: Moreno (52) Armstrong (91+); TB: Raltson (8) Diallo (23) Barclay (42)
06/27/2001	New Jersev %	W	8-0	3.200	-	-	- 1	DC: Albright (20) Conteh (28,39,49) Pope (38) Etcheverry (45) own goal (56) Alegria (74)
06/30/2001	Colorado	Ť	1-1(OT)		5-8-1	3	16	DC: Conteh (58); COL: Baba (41)
07/04/2001	at Colorado	L	1-3	60,500	5-9-1	Ť3	16	DC: Moreno (56); COL: Spencer (1,59,81)
07/07/2001	Los Angeles	L	0-3	23,704	5-10-1	T3	16	LA: Henderickson (46) Hernandez (83) Jones (84)
07/11/2001	Hershev %	W	3-0	5.788	-	-	-	DC: Albright (35) Moreno (70) Quaranta (74)
07/14/2001	at New England	W	3-1	14.691	6-10-1	3	19	DC: Quaranta (5.94+) Moreno (71); NE: Sunsing (87)
07/18/2001	at San Jose	L	0-4	8.673	6-11-1	Ť3	19	SJ: Lagos (37.53) Cerritos (49.56)
07/21/2001	at MetroStars	L	1-2	32.723	6-12-1	4	19	DC: Talley (58); MET: Walsh (6) own goal (86)
07/24/2001	Richmond %	W	2-1	8,439	-	-	-	DC: Conteh (58,86); RCH: Jeffrey (88)
08/01/2001	Miami	Т	2-2(OT)	13,391	6-12-2	T3	20	DC: Conteh (30,33); MIA: Pinedad Chacon (55) Serna (74)
08/03/2001	CSD Comun. +	W	2-1	4,553	-	-	-	DC: Moreno (26) Lisi (89); COM: Rivera (22)
08/05/2001	Club America +	L	0-2	3,127	-	-	-	AMR: Mendoza (52) Valdez (70)
08/11/2001	at Los Angeles	L	0-1	13,805	6-13-2	4	20	LA: Henderickson (72)
08/15/2001	MetroStars	L	1-2	11,618	6-14-2	4	20	DC: Lisi (87); MET: Faria (10) Chung (41)
08/18/2001	at New England	L	1-2	15,226	6-15-2	4	20	NE: Chronopoulous (9,30) Armstrong (32)
08/22/2001	at New England %	L	0-2	7,128	-	-	-	NE: Williams (9,40)
08/25/2001	Columbus	W	2-1	13,855	7-15-2	4	23	DC: Armstrong (69) Conteh (80); CLB: Cunningham (25)
09/01/2001	Tampa Bay	W	5-1	54,282		4	26	DC: Conteh (27,49) Moreno (39) Lisi (47) Alegria (71); TB: Ribeiro (61)
09/08/2001	at Miami	L	1-3	6,219	8-16-2	4	26	DC: Lisi (64); MIA: Pineda Chacon (3,26,70)
11/17/2001	CD Olimpia &	Т	2-2	13,154	-	-	-	DC: Quaranta (74) Lisi (89); OLI: Fuentes (14,70)

- COMPETITION KEY
 CONCACAF Champions Cup
 ~
 InterAmerican Cup

 @ CONCACAF Champions League
 \$
 MLS Cup Playoffs

 ~ Copa Nissan Sudamericana
 #
 SuperLiga

 & Friendly
 %
 U.S. Open Cup

- FC Giants Cup +

2001 LEAGUE STANDINGS

EASTERN DIVI TEAM Y-Miami X-MetroStars #-New England #-D.C. United	SION GP 26 26 27 27 26	W 16 13 7 8	L 5 10 14 16	T 5 3 6 2	PTS 53 42 27 26	GF 57 38 35 42	GA 36 35 52 50	STREAKS Won 1 Won 1 Lost 2 Lost 1	LAST 10 5-3-2 6-4-0 3-5-2 3-6-1
CENTRAL DIVI TEAM Y-Chicago X-Columbus X-Dallas #-Tampa Bay	SION GP 27 26 26 27	W 16 13 10 4	L 6 7 11 21	T 5 6 5 2	PTS 53 45 35 14	GF 50 49 48 32	GA 30 36 47 68	STREAKS Tied 1 Won 2 Tied 1 Lost 3	LAST 10 6-2-2 7-2-1 4-5-1 1-8-1
WESTERN DIV TEAM X-Los Angeles X-San Jose X-Kansas City #-Colorado	SION 26 26 27 26	W 14 13 11 5	L 7 13 13	T 5 6 3 8	PTS 47 45 36 23	GF 52 47 33 36	GA 36 29 53 47	STREAKS Won 2 Lost 1 Won 1 Lost 4	LAST 10 7-3-0 5-4-1 4-4-2 2-5-3

Y = Clinched division; X = Clinched playoff berth; # = Eliminated from playoff contention

2001 MLS STATISTICS (8-16-2, 26 PTS.)

UNF	POS	PLAYER	GP	GS	MIN	G	А	SHT	SOG	FC	FS	OFF	СК	с	Е
20	F	Abdul Thompson Conteh	25	17	1676	14	1	71	45	26	23	30	0	2	ō
9	F	Jaime Moreno	24	23	1888	9	6	60	40	31	87	9	13	4	0
25	F	Santino Quaranta	16	10	949	5	1	34	18	21	39	12	0	1	0
17	M	Mark Lisi	25	20	1720	4	5	33	16	26	26	2	19	1	0
29	M	Stephen Armstrong	15	12	1112	3	0	17	11	33	19	0	4	3	0
3	D	Carey Talley	22	20	1890	2	3	20	12	55	35	0	0	9	1
15	M	Bobby Convey	12	11	992	1	7	22	11	24	26	5	1	4	0
5	M-D*	Eric Denton	11	9	773	1	2	5	4	9	6	0	6	1	0
11	F	Chris Albright	23	14	1411	1	1	41	24	30	39	13	0	5	0
13	M	Jose Alegría	7	2	277	1	1	4	3	7	3	0	1	1	1
21	F	*Raul Diaz Arce	2	2	180	1	1	6	4	1	3	3	0	0	0
10	M	Marco Etcheverry	23	23	2024	0	12	27	11	21	63	2	115	7	1
26	M	Bryan Namoff	15	13	1152	0	7	9	4	39	8	0	0	2	0
19	D	Craig Ziadie	18	13	1307	0	3	4	3	44	25	0	0	6	0
8	M	Brian Kamler	17	11	1094	0	2	10	4	17	13	0	0	1	0
7	M	Ryan Nelsen	19	19	1643	0	2	11	4	33	12	0	0	4	0
23	D	Eddie Pope	19	18	1528	0	2	6	2	30	13	0	0	5	0
4	D	Mark Watson	11	10	923	0	2	1	0	20	9	0	0	3	0
2	GK	Mark Simpson	7	7	630	0	1	0	0	0	0	0	0	0	0
5	D	Scott Vermillion (TOT)	21	18	1546	0	1	7	0	50	12	1	1	4	0
5	D	Scott Vermillion (DC)	12	12	953	0	1	4	0	32	7	1	0	2	0
1	GK	Mike Ammann	19	19	1739	0	0	0	0	2	0	0	0	1	0
6	M	*Judah Cooks	1	0	9	0	0	0	0	0	0	0	0	0	0
33	M-D	Micah Cooks	1	0	2	0	0	0	0	0	0	0	0	0	0
6	F	A.J. Wood	7	1	180	0	0	2	1	8	3	1	0	2	0
22	D	Fred DeGand	0	0	0	0	0	0	0	0	0	0	0	0	0
24	D	Ray Goodlett	0	0	0	0	0	0	0	0	0	0	0	0	0
31	GK	T.J. Hannig (TOT)	0	0	0	0	0	0	0	0	0	0	0	0	0
31	GK	T.J. Hannig (DC)	0	0	0	0	0	0	0	0	0	0	0	0	0
14	M	Ben Olsen	0	0	0	0	0	0	0	0	0	0	0	0	0
22	GK	Ronnie Pascale	0	0	0	0	0	0	0	0	0	0	0	0	0
	TEAM TOTALS		26	26	2375	42	60	387	217	509	459	78	159	64	3
	OPPONE	INT TOTALS	26	26	2375	50	68	319	155	477	492	95	111	50	5

GAME-WINNING GOALS: Abdul Thompson Conteh 5, Jaime Moreno 2, Mark Lisi 1 GAME-WINNING ASSISTS: Mark Lisi 2, Marco Etcheverry 2, Eric Denton 2, Craig Ziadie 1, Mark Watson 1, Ryan Nelsen 1, Bryan Namoff 1, Jaime Moreno 1, Chris Albright 1 PENALTY KICK GOALS/ATTEMPTS: Jaime Moreno 2-3, Carey Talley 0-1, Raul Diaz Arce 1-1

D.C. UNITED INDIVIDUAL GOALKEEPING

								_								от
UNF	POS	GOALKEEPER	GP	GS	MIN	SHTS		GA	GAA	PG	PA	w	L	т	SO	REC
2	GK	Mark Simpson	7	7	630	44	30	12	1.71	1	1	5	2	0	1	0-0-0
1	GK	Mike Ammann	19	19	1739	111	73	38	1.97	3	5	3	14	2	1	0-1-2
	TEAM T		26	26	2375	155	103	50	1.89	4	6	8	16	2	2	0-1-2
	OPPONI	ENT TOTALS	26	26	2375	217	161	42	1.59	3	5	16	8	2	5	1-0-2

* = Played with other teams in 2001. Only D.C. United statistics listed here.

3/25 v. Los Angeles L0-4 I DCU 0-1-0 Presthus Agoos Pope Liamosa Talley (Albright 69) Maessner (tcheverry 57 [E 64]) Williams Olsen (Convey 75) Otero Moreno Wood

4/29 @ San Jose D 2-2 I DCU 1-4-1 Simpson Agoos Tailey Llamosa Aunger Otero Williams Maessner (Convey 87) Etcheverry (G 33) Moreno (G 44) Wood [A 44] (Burke 46)

5/17 @ Kansas City L 0-2 I DCU 2-8-1 Presthus Agoos Pope (Aunger 69) Llamosa Talley Olsen Williams Albright Etcheverry Moreno Burke (Wood 46)

6/17 @ Chicago L 2-3 | DCU 3-10-3 Presthus Talley (Wood 86) Pope Llamosa J. Cooks (G 75] Olsen (Aunger 77) Williams Albright (Denton 52) Etcheverry (G 71] Moreno [A 75] Diaz Arce

7/4 @ Tampa Bay L 0-3 I DCU 4-12-5 Presthus Agoos Pope (Hayes 36) Llamosa Talley Convey Williams Albright (Marino 74) Etcheverry Moreno Diaz Arce

8/5 @ Miami L 1-3 I DCU 6-14-6 Simpson Agoos (Aunger 46) Pope Llamosa [A 33] Talley [A 33] (Wood 77) Convey Williams Olsen (Albright 63) Etcheverry Moreno [G 33] Diaz Arce 4/1 @ MetroStars L 2-3 I DCU 0-2-0 Presthus Agoos [G 84] Pope (Otero 52) Llamosa Talley (Burke 82) Maessner Williams Olsen Moreno [PK 63] Albright Wood

5/3 v. Columbus L 1-2 I DCU 1-5-1 Simpson Agoos Talley (G 59) Llamosa Aunger Convey Williams Olsen (Maessner 81) Etcheverry [A 59] Moreno [A 59] Albright

5/20 @ Los Angeles L 1-2 I DCU 2-9-1 Simpson Agoos Liamosa Pope Talley (J. Cooks 68 [G 75]) Convey (Albright 66) Aunger [A 75] Williams Olsen [A 75] Etcheverry Moreno

6/21 @ MetroStars D 2-2 I DCU 3-10-4 Simpson Pope Lamosa Talley (Denton 83) Talley (Denton 83) Moreno [G 86, A 51] Aunger Williams (Wood 75 [A 86]) Albright [G 51] (Marino 96) Etcheverry [A 86] Diaz Arce

7/8 @ Dallas L 0-3 I DCU 4-13-5 Simpson Talley Pope Llamosa Hayes Aunger Williams (Marino 79) Albright (Denton 66) Etcheverry Moreno Diaz Arce (Wood 83)

8/12 @ Dallas L 0-1 | DCU 6-15-6 Presthus Talley Llamosa Aunger Denton (J. Cooks 85) Williams Albright Moreno Otero (Wood 89) Diaz Arce Marino 4/8 v. Chicago W/3-2 I DCU 1-2-0 Presthus Agoos J. Cools (Burke 90) Olsen [G 93+, A 92+] Aunger Williams Maessner [G 22] (Wood 77) Ercheverry (A 93+] Moreno [G 92+] Albright

5/6 @ Colorado W 5-2 I DCU 2-5-1 Presthus Agoos [A 78] Liamosa [G 70] Aunger [A 62] (Otero 90) Convey (J. Cooks 81) Williams Maessner [A 62] Etcheverry [A 36, 70, 78] Moreno [PK 59, G 62, 78] Albright (Denton 85)

5/27 v, Dallas W 3-2 I DCU 3-9-1 Presthus Agoos Pope Llamosa [G 22] Talley (Wood 71) Olsen Williams Abright [G 11] Ercheverry [A 11] Moreno (Marino 31 (J. Cooks 79) Diaz Arce DAL: [OG 75]

6/24 v. Dallas W 2-0 1 DCU 4-10-4 Presithus Agoos Pope Talley Aunger (A 90) Denton (Williams 86 (A 90)) Convey (M. Cooks 90) Moreno (A 65) Abright (G 65) Wood (Marino 66) Diaz Arce (G 90)

7/12 v. Tampa Bay D 2-2 I DCU 4-13-6 Simpson Denton Talley M. Cooks [A 23] Hayes (Wood 46) Convey (J. Cooks 93) Aunger Albright Etchevery Moreno [G 30, A 23] Diaz Arce [G 23, A 30]

8/19 v. San Jose L 0-1 I DCU 6-16-6 Presthus Agoos Talley Pope J. Cooks Convey Aunger Olsen (Diaz Arce 21) Moreno Albright (Etcheverny 46) Wood (Marino 77) 4/15 @ New England L 1-2 I DCU 1-3-0 Presthus Agoos Pope [A 19] J. Cooks [E 33] Otero [A 19] (Wood 85) Aunger Williams Maessner Etcheverry Moreno [G 19] Burke (Llamosa 42)

5/10 @ Miami L 0-1 I DCU 2-6-1 Simpson Agoos Tailey Llamosa Aunger Olsen Williams Maessner (Convey 75) Etcheverry (Otero 46) Moreno Albright

6/3 @ Columbus D 1-1 I DCU 3-9-2 Presthus Talley Pope J. Cooks Aunger (A 79) Denton (A 79) Denton (A 79) Williams Albright Otero (Convey 70) Marino (Wood 46 (G 79)) Diaz Arce

6/28 v. Los Angeles L 1-2 I DCU 4-11-4 Presthus Agoos [A 14] Pope Tailey [G 14] Denton (Hayes 69) Aunger Williams Albright Convey Wood (Marino 60) Diaz Arce

7/15 @ Los Angeles Wi 2-1 1 DCU 5-13-6 Simpso Denton Talleyo Aunger Aunger Abright (Williams 46) Moreno (A 7, A 53) Ercheverry Marino (G 7) (Goodlett 83) Wood (G 53)

8/26 v. Miami W2-1 I DCU 7-16-6 Prethus (Simpson 46) Agoos Pope Lamosa Aunger (Talley 66) Denton Williams (Marino 66 (G 74)) Otero (J. Cooks 91) Otero (J. Cooks 91) Diaz Arce (G 94) Wood 4/22 v. MetroStars L2-3 I DCU 1-4-0 Presthus Agoos Llamosa Llamosa Ulamosa Ulamosa Otero (Slivinski 79) Aunger Williams Maessner Etcheverry (G 22, PK 25] Wood Burke

5/13 v. New England L1-3 I DCU 2-7-1 Presthus Agoos Talley Llamosa Aunger (Slivinski 73) Convey (Maessner 60) Williams Olsen [A 14] Burke (Hayes 46) Albright

6/10 v. Kansas City D 0-0 I DCU 3-9-3 Presthus Talley Pope J. Cooks Denton Williams Albright Etcheverry Convey Moreno Diaz Arce

7/1 v. Colorado D 1-1 I DCU 4-11-5 Simpson Agoos Pope Talley Denton (Hayes 91) Williams Albright Etcheverry (Aunger 86 (Marino 91)) Convey (A 49) Moreno Diaz Arce (G 49)

9/2 v. MetroStars Wr 3-2 i DCU 6-13-6 Simpson Agnos Pope [A 99] Liamosa Goodlett (Wood 92 [G 99]) Convey [A 68] Williams [A 99] Olsen (Albright 65) Etcheverry [A 68] Moreno [G 68] Diaz Arce [G 6]

8/30 @ New England L 0-1 | DCU 7-17-6 Simpson Talley Goodiett (M. Cooks 82) J. Cooks (Salas 72) Denton Aunger Hayes Convey Otero Marino (Marcoullier 88) Wood 9(3 v. New England W 2-0 1 DCU 8-17-6 Simpson Denton Agoos (A 55) Talley Goodlett (Llamosa 46) Otero Williams Aunger Convey (J. Cooks 84) Hayes (Marion 46 [G 55, G 61]) Wood (A 61) 9(9 x, Miami L 2-6 I DCU 8-18-6 Presthus Denton Pope (J. Cooks 46 (A 53)) Liamosa (E 72) Talley Otero (M. Cooks 79) Williams Aunger (G 53) Convey Marino (Hayes 80) Wood MIA: OG 79

2000 U.S. OPEN CUP

6/14 @ Charleston Battery W 4-0 I Second Round Presthuse Agoos Pope (Llamosa 46) Talley (A 66) J. Cooks Albright Williams (Aunger 80) Olsen Etcheverry (A 63, 78) (Wood 80 (A 86)) Moreno [G 63; A 66, 78, 86] Diaz Arcel (G 66, 78, 86]

7/26 v. Rochester Raging Rhinos W3-0 1 Third Round Simpson Agoos Talley Llamosa Aunger Convey (Denton 82) Williams Abirght [C 12, 89] Etcheverry [A 12, 59, 89] Moreno [G 59]

8/9 v. Miami L-2-3 I Quarterfinal Presthus Denton Pope (Aunger 69) Liamosa (Å 42) Talley Convey Williams Olsen (Å Abright 104+) Etcheverry Moreno (G 42, PK65) Diaz Arce (Å 42) (Wood 46)

2000 CONCACAF CHAMPIONS' CUP

1/17 @ Alajuelense W 2-1 | Quarterfinal Simpson Agoos Liamosa Pope Tailey (G 15] Convey (A 92+) Williams Olsen (G 92+) Etchevery (A 15] Moreno (Simmonds 62) Albright 1/19 @ Los Angeles L 1-1 (PK 2-4) | Semifinals Simpson Agoos Liamosa Pope (Watson 46) Talley Convey Williams Olsen Etcheverry (PK 48) Albright Wood 1/21 @ Pachuca L1-2 I Consolation Match Presthus Agoos Liamosa Watson Talley (G 35) Denton Williams Alegria Convey Simmonds (Olsen 46) Wood (Cooks 80)

2000 FRIENDLIES

7/22 v. Newcastle United W 3-1 Simpson (Presthus 46) Agoos (Denton 46) Talley (Cooks 90) Llamosa (G 33) Aunger (Olsen 76) Convey (A 28, 50) (Hayes 67) Williams Albright (A 33) (Goodlett 67) Etchevery (A 28, 33, 50) Moreno (G 28) Wood (Marino 46 (G 50))

DATE 03/25/2000 04/01/2000 04/01/2000 04/01/2000 04/02/2000 04/02/2000 04/02/2000 05/03/2000 05/03/2000 05/07/2000 05/07/2000 05/07/2000 05/07/2000 06/07/2000 06/07/2000 06/07/2000 06/07/2000 06/07/2000 06/07/2000 06/07/2000 07/04/2000	OPPONENT Los Angeles at MetroStars Chicago at tar San Jose Columbus at Calorada at MartoStars at Calorada at Marto Dallas at Calumbus at Calumbus for Chicago at Calumbus for Chicago at Calumbus Columbus Columbus Columbus Columbus Chicago at Calorada at MetroStars Dallas at Celorada at MetroStars Dallas at Los Angeles Dallas at Calorada at MetroStars Dallas at Los Angeles MetroStars at Los Angeles MetroStars at Los Angeles MetroStars at Los Angeles MetroStars at Los Angeles MetroStars at Los Angeles New England Miami % at Dallas at New England Miami % Aliguelarsa * Los Angeles Aliguelarsa * Dallas at New England Miami %	RES. L L W L L L L W T T W L T L L T W W W U L L L W L W L W L W L U L W L W	SCORE 23 3-2 1-2(0T) 1-2 5-2 0(0T) 1-2 5-2 0(0T) 1-2 5-2 5-2 0(0T) 1-2 5-2 5-2 0(0T) 1-2 2-3 2-2 0-0 1-2 2-3 2-2 2-2 0-1 1-1 2-2 2-2 0-1 1-2 1-2 2-2 2-2 1-1 2-2 2-2 1-1 2-2 2-2	ATT. 27,322 4,147 14,612 27,322 4,147 14,612 15,174 14,612 15,174 14,985 13,717 14,985 13,717 14,985 13,717 14,985 13,714 14,985 14,983 18,120 14,983 18,120 14,983 18,120 14,983 18,120 14,983 18,120 14,983 18,120 14,983 18,120 14,983 18,120 14,983 18,120 14,983 18,120 14,983 18,120 14,983 18,120 14,983 18,120 14,983 18,120 14,983 14,120 15,174 14,138 15,174 14,138 15,174 14,138 15,174 14,138 15,153 15,155 15,153 15,155		- 4 4	5. 0 3 3 4 4 7 7 7 7 7 7 7 7 7 7 7 7 7
--	--	--	--	--	--	-------------	--

PTS NOTES: LA: Mathis (11) Jones (59, 89) Victorine (92)

LA Mathis (11) Jones (59, 98) Victorine (92) DC: Moreno (53) Agoos (84), MET Comas (5) Kelly (23) Valencia (56) DC: Maessner (22) Moreno (92.4) Olsen (93.4); CHI: Stotichkov (46) Marsch (85) DC: Moreno (19) NE: Baba (27, 27) DC: Etcheverry (22,25); MET: own goal (9) Villegas (41) Petke (94) DC: Talley (59); CLE: Warzycha (52) own goal (68) DC: Talley (56) Moreno (55,62,73) Lamosa (70), CCL: Vermillion (56) Agogo (67) MIA: Weltron (98) DC: Mareno (14), NE: Harris (15) Ramos (66) Baba (82) CC: Allergint (15); LA.Iowa (26), Von goal (75); CA. Allergint (15); LA.Iowa (26), Von goal (75); C. Allergint (11) Lamosa (22) own goal (75); DAL: Kreis (13,47) DC: Wood (19); CLE: Cunningham (2)

 D: Arene (63)
 Diaz Aree (66, 78, 86)

 DC: Etchewrey (71) J. Cooks (75) (CH: Wolff Reg Gutiarraz (77) Nowak (83)
 DC: Altright (51) Morene (68); MET: Mahris (18) Ramos (23)

 DC: Altright (55) Diaz Aree (69)
 DC: Altright (55) Diaz Aree (62)
 DC: Diaz Aree (84); COL: Okol (82.4)

 DC: Diaz Aree (84); COL: Okol (82.4)
 DE: Diaz Aree (84); COL: Okol (82.4)
 DE: Diaz Aree (84); COL: Okol (82.4)

 DE: Diaz Aree (84); COL: Okol (82.4)
 DE: Diaz Aree (84); COL: Okol (82.4)
 DE: Diaz Aree (84); COL: Okol (82.4)

 DE: Marine (71); Moort (53); LK-Vagenas (17)
 DC: Marine (71); Moort (53); LK-Vagenas (17)
 DC: Cordone (66)

 DC: Diaz Aree (81); Moort (83); MVAR (83); MUAC: Cordone (66)
 DC: Diaz Aree (86); MUAC: Cordone (66)
 DC: Diaz Aree (86); Mooren (32); MIA: Rooney (20) Serna (47); Lassiter (90)

 DC: Moreno (73); MIA: Rooney (20) Serna (47); Rooney (12.4)
 DA: Marinez (73)
 DE: Morene (73); MIA: Rooney (20) Serna (47); Rooney (12.4)

 DA: Marinez (73)
 JKA: (73); MIA: Rooney (20) Serna (47); Rooney (12.4)
 DA: Marinez (73)
 DC: Moreno (63) Diaz Arce (66,78,86)

SJ: Azizi (53) DC: Marino (74) Diaz Arce (94); MIA: Lassiter (1) NE: Morales (59)

NE: Morales (59) DC: Marino (56,11) DC: Auger (53) own goal (79); MIA: Serna (7,55,63) Welton (47) own goal (57) Beckerman (58) DC: Talley (15) Olsen (32+); LDA: Arnaaz (PK 74) DC: Talley (35) PCF: Prieda (13) Areliano (38)

COMPETITION KEY

- VIPEITION KEY CONCACAF Champions Cup CONCACAF Champions League Copa Nissan Sudamericana Friendly WLS. Open Cup @
- &
- FC Giants Cup

2000 LEAGUE STANDINGS

EASTERN DIVISION

GP	W	L	Т	PTS	GF	GA	STREAKS	LAST 10
32	17	12	3	54	64	56	Lost 1	4-5-1
32	13	13	6	45	47	49	Won 1	5-4-1
32	12	15	5	41	54	56	Won 1	5-5-0
32	8	18	6	30	44	63	Lost 1	4-5-1
333	2 2 2	2 17 2 13 2 12	2 17 12 2 13 13 2 12 15	2 17 12 3 2 13 13 6 2 12 15 5	2 17 12 3 54 2 13 13 6 45 2 12 15 5 41	2 17 12 3 54 64 2 13 13 6 45 47 2 12 15 5 41 54	2 17 12 3 54 64 56 2 13 13 6 45 47 49 2 12 15 5 41 54 56	2 13 13 6 45 47 49 Won 1 2 12 15 5 41 54 56 Won 1

CENTRAL DIVISION

TEAM	GP	w	L	Т	PTS	GF	GA	STREAKS	LAST 10
x-Chicago	32	17	9	6	57	67	51	Won 4	7-1-2
y-Tampa Bay	32	16	12	4	52	62	50	Tied 1	5-3-2
y-Dallas	32	14	14	4	46	54	54	Won 2	6-3-1
z-Columbus	32	11	16	5	38	48	58	Lost 5	3-6-1

WESTERN DIVISION

TEAM	GP	W	L	Т	PTS	GF	GA	STREAKS	LAST 10
x-Kansas City	32	16	7	9	57	47	29	Tied 1	4-2-4
y-Los Angeles	32	14	10	8	50	47	37	Lost 2	4-5-1
y-Colorado	32	13	15	4	43	43	59	Won 1	3-5-2
z-San Jose	32	7	17	8	29	35	50	Lost 1	2-8-0

x-Clinched Division Title: v-Clinched Playoff Berth: z-Failed to gualify for the postseason

οт

2000 MLS STATISTICS (8-18-6, 30 PTS.)

UNF 9 21	POS F F	PLAYER Jaime Moreno Raul Diaz Arce (TOT)	GP 25 23	GS 25 21	MIN 2213 1874	G 12 9	A 7 2	SHT 68 64	SOG 37 32	FC 35 30	FS 81 25	OFF 19 28	CK 44 0	C 0 2	E 0 0
21	F	Raul Diaz Arce (DC)	16	15	1422	5	1	45	23	20	20	17	0	2	0
10	M	Marco Etcheverry	22	20	1810	4	8	34	16	25	39	8	141	6	1
11	F	Pete Marino	15	5	616	4	0	16	13	16	10	7	0	2	0
7	F	A.J. Wood	24	12	1237	3	3	45	21	39	29	11	0	3	0
3	D	Carey Talley	29	28	2458	3	1	27	12	76	41	1	0	8	0
17	F	Chris Albright	25	21	1823	3	0	48	17	45	37	14	3	2	0
6	M	Judah Cooks	15	7	629	2	1	5	4	13	5	0	0	4	1
18	D	Carlos Llamosa	23	20	1974	2	1	8	3	55	36	0	0	8	1
5	D	Geoff Aunger	26	22	2081	1	4	21	7	67	25	1	1	11	0
12	D	Jeff Agoos	23	23	2089	1	3	30	6	20	46	0	3	3	0
14	M	Ben Olsen	13	13	1020	1	3	19	9	21	28	10	30	0	0
20	M	*John Maessner	10	8	707	1	1	10	5	7	11	1	0	2	0
30	M	Bobby Convey	22	18	1614	0	2	38	20	30	20	8	16	5	0
23	D	Eddie Pope	21	21	1740	0	2	13	6	30	24	1	0	0	0
16	M	Richie Williams	29	27	2445	0	2	11	4	68	37	2	0	9	0
33	M-D	Micah Cooks	5	2	165	0	1	2	2	4	3	0	0	0	0
31	M	Eric Denton	16	12	1114	0	1	3	1	7	10	1	7	2	0
8	M	Antonio Otero	13	10	954	0	1	13	4	15	18	3	14	1	0
27	F	*Mike Burke	7	4	290	0	0	5	1	9	3	3	0	2	0
24	D	Ray Goodlett	4	3	223	Ó	0	1	0	6	3	0	Ó	1	0
20	F	David Hayes	10	4	414	0	0	10	3	7	3	3	2	0	0
26	GK	Paul Marcoullier	1	0	2	0	0	0	0	0	0	0	0	0	0
22	GK	Tom Presthus	20	20	1741	0	0	0	0	1	2	0	0	0	0
28	F	Sergio Salas	1	0	18	Ó	0	0	0	1	0	0	Ó	0	0
2	GK	Mark Simpson	13	12	1179	Ó	0	0	0	0	0	0	Ó	0	0
19	M	Mike Slivinski	2	0	32	Ó	0	0	0	1	0	1	2	1	0
	OWN-GC	ALS RECEIVED				2									
	TEAM TO		32 32	32 32	2972 2972	44 63	42 62	472 352	214 186	618 548	531 604	111 127	263 134	72 47	3 2

GAME-WINNING GOALS: A.J. Wood 2, Ben Olsen 1, Jaime Moreno 1, Pete Marino 1, Raul Diaz Arce 1, Chris Albright 1 GAME-WINNING ASSISTS: Jaime Moreno 2, Richie Williams 1, Eddie Pope 1, John Maessner 1, Marco Etcheverry 1, Geoff Aunger 1, Jeff Agoos 1 PENALTY KICK GOALS/ATTEMPTS: Jaime Moreno 2-3, Marco Etcheverry 1-1

D.C. UNITED INDIVIDUAL GOALKEEPING

UNF	POS	GOALKEEPER	GP	GS	MIN	SHTS	SV	GA	GAA	PG	PA	W	L	T	SO	REC
26	GK	Paul Marcoullier	1	0	2	0	0	0	0.00	0	0	0	0	0	0	0-0-0
2	GK	Mark Simpson	13	12	1177	59	38	21	1.61	3	3	4	5	4	1	2-0-4
22	GK	Tom Presthus	20	20	1741	127	78	42	2.17	3	3	4	13	2	2	0-3-1
	TEAM TOTALS		32	32	2972	186	116	63	1.91	6	6	8	18	6	3	2-3-5
	OPPONENT TOTALS		32	32	2972	214	160	44	1.33	3	4	18	8	6	9	3-2-5

* = Played with other teams in 2000. Only D.C. United statistics listed here.

3/20 @ Tampa Bay W 5-2 I DCL 1-0-0 Presthus Agoos Llamosa [6 50] (Talley 83) Pope Sonora Kamler [A 81] Williams [6 81, A 86] Olsen [A 54, 66] (Aunger 86) Ercheverry [A 50, 66, 81] Moreno [G 54] (Wood 83) Lassiter [G 66, 65, A 54]

5/1 @ Chicago L 2-3 I DCU 3-3-0 Presthus Kamler [E 18] Agoos Tailey [E 68] Moore Aunger Sonora [A 67] Etcheverry (Bates 26) Moreno [PK 64] Lassiter [G 67] Wood [A 67]

6/5 v. Columbus W 1-0 | DCU 8-3-0 Presthus Kamler Agoos Sonora [G 65] Aunger Moore Williams Olsen (Talley 82) Etcheverry Moreno Lassiter [A 65]

6/26 v, Kansas City W 3-0 | DCU 11-5-0 Presithus Agoos Llamosa Sonora Kamiler Williams (A 64) Aunger Olsen (A 64) (Peay 87) Lassiter (G 74, 85) Moore (Talley 59 (G 64, A 74)) Wood (A 74, 85)

8/8 v. Tampa Bay W 2-2 (SO 3-2) | DCU 14-7-0 Presthus Maessner (Albright 68) Agoos Pope Talley (Wood 79 [G 85]) Williams Etcheverry [G 16, A 85] Aunger Olsen Lassiter [A 16] Moreno [A 16]

8/28 @ Colorado W 1-0 I DCU 19-7-0 Simpson Agoos Talley Pope Aunger [A 16] Olsen [G 16] Williams [E 87] Maessner Etcheverry Lassiter (Albright 88) Moreno [A 16] 4/3 @ New York W 1-0 | DCU 2-0-0 Presthus Agoos Liamosa Pope Sonora Kamler (Talley 77) Williams Olsen Etcheverry [A 47] Moreno [A 47] Lassiter [G 47]

5/8 v. MetroStars W 2-11 J DCU 4-3-0 Presthus Agoos Liamosa Aunger Sonora Moore Otero (A 57) (Sivinski 66) Williams (Cooks 76) Lassiter [PK 6, A 57] Moreno [G 57] Wood

6/10 v. Miami W 3-1 I DCU 9-3-0 Presthus Kamler Agoos (Pope 46) Sonora (A 8) Moore (Otero 68) Wolliams (G 58, A 32) (Talley 79) Olsen (G 32) Lassiter (G 8) Moreno (A 32) Wood

7/4 @ San Jose L 1-1 (SO 2-3) | DCU 11-6-0 Prestils (A 10) Alamosa Pope (Moore 85) Kamler Williams Aunger (A 10) (Talley 80) Sonora Lassiter Olsen Wood [G 10] (Hayes 81)

8/11 @ New York W 4-1 I DCU 15-7-0 Simpson Agoos Talley [G 21, A 75] Pope Sonora [A 75] Maessner (Morore 76) Williams Albright (Olsen 59 [G 71]) Moreno [G 41] (Wood 67 [G 75]) Etcheverry [A 21, 41] Lassipr

9(4 v. Dallas W 4-1 1 DCU 20-7-0 Presthus (Simpson 77) Agoos Pope Llamosa (Peay 46) Sonora (Cooks 77) Olsen Talley (A 76] Maessner (G 76) Etcheverry (G 24, 47] (Wood 81) Lassiter (A 24, 47) 4/10 @New England W/ 2-2 (SO 3-2) I DCU 3-0-0 Presthus Lamosa Pope Sonora Sonora Kamler (Talley 73) Aunger (G 45, A 73) Olsen (A 73) Etchevery (A 45) Moreno Lassiter (G 73, A 45) 4/17 v. San Jose L 1-1 (SO 2-4) I DCU 3-1-0 Presthus Agoos Liamosa Pope Sonora Kamler (Talley 78) Aunger (G 4, E 75) Olsen Etcheverry (A 4) Moreno Lassiter

5/15 @ Kansas City W 3-3 (SO 3-0) | DCU 5-3-0 Presthus Agoos [A 85] Liamosa Aunger Sonora Williams (Talley 73 [G 85]) Moore (Otero 46) Olsen [A 61] Lassiter [G 61] Moreno [A 19]

6/13 @ Columbus W 2-1 | DCU 10-3-0 Presthus Kamler Talley Sonora Moore [E 61] Otero Aunger Olsen Wood [A 34] (Cooks 64) Erchevery [A 34, 66] Moreno [G 34, 66]

7/7 @ Columbus W/1-1 (SO 2-0) I DCU 12-6-0 Presthus Jamosa (E 75) Talley Kamler Aunger (A 27) Williams Sonora Wood (G 27) Olsen Lassiter (A 27)

8/14 v. Columbus W 2-1 I DCU 16-7-0 Presthus (Simpson 35) Agoos Pope Talley Olsen [A 33] Aunger Williams Sonora (Maessner 9 [G 33]) Ercheverry Moreno [PK 58, A 33] Lassiter

9/10 @ Tampa Bay W 2-1 | DCU 21-7-0 Simpson Agoos Talley Llamosa Sonora Otero (Olsen 64) Aunger Albright (Peay 77) Etcheverry Moreno [G 43] Lassiter [G 23, A 43] 5/22 @ Miami W 3-1 | DCU 6-3-0 Presthus Agoos Llamosa Sonora (A 90) Aunger Moore (A 62) (Talley 75) Williams (A 62) Olsen (Cooks 87) Lassiter (G 62, 71) Etchevery (G 90) Moreno (Wood 71)

6/16 @ Dallas L 0-3 I DCU 10-4-0 Presthus Kamler Agoos Sonora Aunger Otero (Hayes 81) Williams (Talley 74) Olsen Lassiter Etcheverry [E 77] Moreno (Wood 22)

7/10 v. Colorado L 1-2 I DCU 12-7-0 Presthus Kamler Agoos Talley Olsen (A 72] Aunger (Otero 78) Williams Sonora (Moore 23) Wood [G 72] Moreno Lassiter [A 72]

8/21 @ Miami W 2-2 (SO 2-0) | DCU 17-7-0 Simpson Pope (G 3-6) Olsen (A 61) Olsen (A 61) Aunger (Slivinski 74) Williams Maessner (Wood 46) Etcheverry (A 61, 86) Lassiter (G 61, E 63) Moreno

9/18 v. New York W 1-1 (SO 2-1) | DCU 22-7-0 Presthus Agoos Llamosa Pope (Wood 77) Sonora Olsen [A 42] Williams [A 42] Maessner (Talley 46) Etcheverry Lassiter Moreno [G 42] 4/24 v. New England L 2-3 i DCU 3-2-0 Simpson Lamosa (E 76) Pope Sonora Moore Tailey (Wood 65 [G 87]) Olsen (Kamler 24 (A 87)) Etchevery (A 27) Lassiter (G 27) Moreno

5/29 v. Chicago W 3-1 | DCU 7-3-0 Presthus Kamler Agoos [G 39] Sonora Aunger Moore (Talley 71) Williams Olsen [G 65, A 80] Moreno Etcheverry [A 39, 80] Lassiter [G 80, A 65]

6/19 v. Los Angeles L 1-2 I DCU 10-5-0 Presthus Agoos Liamosa Kamler [G 83] Moore (Wood 65) Williams (Hayes 77) Aunger Villiams (Hayes 77) Aunger Olsen [A 83] Otero Lassiter

7/25 @ New England W 2-0 | DCU 13-7-0 Presthus Peay (A 11) Talley (G 33) Pope Cooks Maessner [A 11] Aunger Albright (Slivinski 77) Lassiter [G 11] Otero (A 33) (Onalfo 83) Wood (Hayes 87)

8/25 v, Miami W(3-1 I) DCU 18-7-0 Simpson Pope Talley Olsen (E G3 (Moore 69) Aunger (G 31 Williams (A 9) Maessner (G 9, A 42) Etcheverry (A 31 (Otero 77) Moreno (A 3, 9, 42) Korono (A 3, 9, 42)

9/25 @ Los Angeles W 2-0 | DCU 23-7-0 Prestitus (Simpson 46) Peay (G 56) Talley Pope Sonora (Agoos 46) Moore (A 17) (Cooks 88) Aunger Maessner (Lassiter 46) Albright (A 56) Otero Wood (G 17) 10/6 v. Tampa Bay L 2-4 i DCU 23-8-0 Presthus Agoos (5 70) Liamosa (A 76) (Albright 85) Pope Sonora (A 70) Otero (Wood 63 (A 70, 76)) Williams Olsen Etcheverry Lassiter (G 76) Moreno 10/9 v. New England L 1-1 (SO 2-3) I DCU 23-9-0 Presthus Agoos Liamosa (Aunger 69) Pope Talley Olsen Williams Sonora (Maessner 67) Etchevery Wood Lassiter NE: [OG 2]

1999 MLS CUP PLAYOFFS

10/16 v. Miami W 2-0 i Game 1 Presthus Agoos Sonora Maessner Williams Olsen Etchevery [A 34, 88] (Mocre 16 34, 88] (Mocre 88) Lassiter (Wood 72) 10/24 @ Miami W 0-0 (SO 3-2) I Game 2 Presthue Agoos Talley Popa Sonora Maessner (Aunger 89) Williams (E 35) Olsen Moreno (Wood 86) Etcheverry Lassiter 10/31 v. Columbus W/2-1 I Game 1 Presthus Agoos [A 72] Talley Pope [A 15] Sonora Maessner [A 72] Aunger Olsen [G 72] (Moore 82) Etcheverry [A 15] Moreno [G 15] (Wood 82) Lassiter 11/7 @ Columbus L1-5 I Game 2 Presthus Agoos Tailey Pope (Wood 46) Sonora (Aunger 80) Maessner (Moore 59) Williams Olsen Etcheverry Lassiter [G 7] Moreno 11/13 v Columbus W 4-0 I Game 3 Presthus [A 34] Agoos Llamosa Pope Talley Maessner Williams Olsen Etcheverry [G 86, A 17, 34, 52] Lassiter [G 34, 52] Moreno [G 17, A 52]

11/21 @ Los Angeles W 2-0 | MLS Cup final Presthus Agoos Liamosa (Sonora 74) Pope Talley Maessner Williams Olsen (G 48+] Ercheverry Moreno (G 19) Lassiter (Å 19) (Aunger 87)

1999 U.S. OPEN CUP

9(4 @ Charleston Battery L3-4 (OT) | Third Round Presthus Peay Pope Talley Moore (A 59) Aunger Sonora (Albright 51 (G 59)) Otero (Slivinski 55) Wood (G 84) Moreno (G 28, A 59, 84) Lassiter

1999 CONCACAF CHAMPIONS' CUP

9/29 @ CD Olimpia W 1-0 | Quarterfinal Presithus Agoos Liamosa Pope Sonora Olsen Williams Maessner (Talley 58 (A 68)) Moreno (G 68) Etcheverry Lassiter 10/1 @ Necaxa L 1-3 1 Semifinal Presthus Agoos Llamosa Pope (Albright 69) Talley (G 26) Olsen (A 26) Williams Sonora Moreno Etcheverry Lassiter (Wood 19)

10/3 @ Chicago D 2-2 I Third Place game Simpson Talley Coaks Sivinski Moore Aunger Maessner Wood (G 21 (Olsen 46) Otero (G 50) Albright (A 2)

1999 FRIENDLIES

3/30 (@ Bermuda National Team W 2-0 Presthus (Simpson 46) Sonora (Aunger 46 (A 80)) Pope (Otero 73) Liamosa (Bates 66) Agoos (Hayes 46) Williams (Moore 46) Olsen (Cooks 62) Kamler Etcheverry [G 80] Lassiter (Wood 62) Moreno [PK 18] (Talley 46) 6/29 @ Richmond Kickers L 0-1 | Match abandoned after 22 minutes Talley Lamosa Agoos Sonora Williams Aunger Kamler Olsen Wood Hayes

Od/10/1999 at New England W 3-2 16,373 3-0-0 Od/24/1998 New England L 2.3 16,132 3-1-0 1 Od/24/1998 New England L 2.3 15,132 3-2.0 1 Od/24/1998 New England L 2.3 15,132 3-2.0 1 Od/16/1998 at Kansas City W 4-3 11,186 5-30 2 Ob/5/5/1999 at Kansas City W 4-3 11,186 5-30 2 Ob/5/5/1999 Chicago W 3-1 12,840 7-30 1 Ob/6/5/1999 Chicago W 3-1 17,346 8-10.4 0 Ob/6/1999 Los Angeles L 0-2 2,138 10.40 1 Ob/6/1999 Los Angeles L 0-1 7.23 16.04 1 Ob/6/1999 Columbus W 2-1 18,101 15.32 16.70 1 Ob/6/1999 <	1211 111111111111111111111111111111111	7 7 7 10 111 117 223 226 226 226 229 - 29 30 33 - 33 7 40 41 44 44 7 55 7 57 	
--	---	---	--

COMPETITION KEY

- CONCACAF Champions Cup CONCACAF Champions Cup CONCACAF Champions League Copa Nissan Sudamericana Friendly 8 UsperLiga % U.S. Open Cup @ &
- FC Giants Cup
- ~ InterAmerican Cup

- NOTES: DC: I lar
- NOTES:

 DC: Llamose (50) Moreno (54) Lassiter (66, 86) Williams (81); TB: Gottardi (67,88)

 DC: Moreno (18), Etcheverry (80)

 DC: Marger (45) Lestier (73); ME: Moore (50) Torres (83)

 DC: Marger (45) Lestier (73); ME: Moore (50) Torres (83)

 DC: Lassiter (72) Wood (87); ME: McKniey (22,45) Savarese (37)

 DC: Lassiter (72) Wood (87); ME: McKniey (22,45) Savarese (37)

 DC: Lassiter (72) Wood (87); ME: McKniey (22,45) Savarese (37)

 DC: Lassiter (73) Wood (87); ME: McKniey (22,45) Savarese (37)

 DC: Lassiter (73) Wood (87); ME: McKniey (22,45) Savarese (37)

 DC: Woreno (54) Lassiter (61); CHI: Podbrozny (45) Armas (71) Wolft (82)

 DC: Ayoos (19) Lassiter (61); Talley (85); MC: Hondoron (13) Klein (31) Preki (34)

 DC: Ayoos (16) Gales (165) Lassiter (80); CHI: Podbrozny (14)

 DC: Cassiter (8) Olsen (55) Lassiter (80); CHI: Podbrozny (14)

 DC: Karner (84, 65); CLB: Cunningham (66)

 DC: Karner (81); CA: Hormosolite (22) Centrulegos (90)

 DC: Tassiter (8) Olsen (51) Dely Valdes (74)

 DC: Wood (17); S.J: Centros (84)

 DC: Wood (17); CD: Di Giammation (61) Dely Valdes (74)

 DC: Moreno (14); Meeron (14), DEl Wood (84); CH: Burke (12) Servell (24) Ilarionov (87, 100)

 DC: Etter (17) Talley (33)

 DC: Ober (15) Moorel (85); ME: Morance (19)

 DC: Llamosa (50) Moreno (54) Lassiter (66.86) Williams (81): TB: Gottardi (67.88) DC: Lassiter (23) Moreno (43); TB: Diaz Arce (72) DC: Moreno (42); Villegas (48) DC: Moreno (12); Villegas (48) DC: Moreno (16); DC: Talley (26); NEC: Almaguer (40) Delgado (57) Oliva (68) DC: Viood (2) Otero (50); CHI: Razov (71) Marsch (80) DC: Wood (2) Lassiter (76); TB: Ralston (7) Kotschau (22) Shannon (83) Lagos (88) DC: Moreno (34,66) - DC: Moreno (15) Olsen (72); CLB: Cunningham (82) DC: Lassiter (7); CLB: Elcock (20) Cunningham (41) John (48,61,84) DC: Moreno (17) Lassiter (34,52) Etcheverry (86) DC: Moreno (19) Olsen (45)

1999 LEAGUE STANDINGS

EASTERN CONFERENCE TEAM W L PTS GF GA SOW STREAKS LAST 10 D C Ulpited 22 9 55 42 6 Lost 2 9 2														
D.C. United	23	9	57	65	43	6	Lost 2	8-2						
Columbus	19	13	45	48	39	6	Lost 2	5-5						
ampa Bay	14	18	32	51	50	5	Lost 1	5-5						
Miami	13	19	29	42	59	5	Won 2	4-6						
New England	12	20	26	38	53	5	Won 2	4-6						
MetroStars	7	25	15	32	64	3	Lost 1	2-8						
WESTERN CONFERENCE														
WESTERN CON TEAM	VFER W	ENCI L	E PTS	GF	GA	sow	STREAKS	LAST 10						
TEAM			_	GF 49	GA 29	sow	STREAKS Won 1	LAST 10 6-4						
	w	L	PTS											
TEAM Los Angeles Dallas	W 20	L 12	PTS 54	49	29	3	Won 1	6-4						
TEAM Los Angeles	W 20 19	L 12 13	PTS 54 51	49 54	29 35	3 3	Won 1 Won 5	6-4 8-2						
TEAM Los Angeles Dallas Chicago	W 20 19 18	L 12 13 14	PTS 54 51 48	49 54 51	29 35 36	3 3 3	Won 1 Won 5 Won 2	6-4 8-2 6-4						
TEAM Los Angeles Dallas Chicago Colorado	W 20 19 18 20	L 12 13 14 12	PTS 54 51 48 48	49 54 51 38	29 35 36 39	3 3 3 6	Won 1 Won 5 Won 2 Lost 2	6-4 8-2 6-4 4-6						

1999 MLS STATISTICS (23-9-0, 57 PTS.)

UNF 15	POS F	PLAYER Roy Lassiter	GP 30	GS 29	MIN 2626	G 18	A 11	SHT 85	SOG 47	FC 25	FS 34	OFF 43	СК 0	C 5	E 1
9	F	Jaime Moreno	25	25	2114	10	13	70	34	55	74	12	37	5	0
7	F	A.J. Wood	24	13	1385	8	6	44	17	24	23	10	0	1	0
14	M	Ben Olsen	28	26	2292	5	11	43	26	65	59	9	35	3	0
10	M	Marco Etcheverry	22	22	1890	4	17	37	18	22	54	4	122	8	1
3	D	Carey Talley	29	16	1603	4	4	22	5	40	19	0	0	6	1
5	D	Geoff Aunger	26	24	2132	3	5	23	8	75	18	0	0	7	1
20	M	John Maessner (TOT)	24	21	1605	3	3	17	11	9	12	2	0	2	0
20	M	John Maessner (DC)	11	9	743	3	2	9	7	4	5	0	0	0	0
16	M	Richie Williams	23	23	1996	2	6	12	6	56	22	0	0	4	1
12	D	Jeff Agoos	30	29	2610	2	2	32	11	27	48	1	3	5	0
4	D	Diego Sonora	27	27	2201	1	5	10	5	11	15	1	2	2	0
8	M	*Brian Kamler	16	15	1302	1	2	15	4	8	20	2	0	2	1
18	D	Carlos Llamosa	17	17	1423	1	1	8	4	17	14	0	0	1	2
25	D	Clint Peay	5	2	241	1	1	1	1	6	0	0	0	1	0
23	D	Eddie Pope	19	18	1647	1	0	7	2	26	9	0	0	0	0
11	M	Jason Moore	16	12	999	0	2	5	0	15	45	2	0	5	1
34	M	Antonio Otero	12	8	719	0	2	8	5	12	8	1	12	3	0
17	F	Chris Albright	8	4	347	0	1	6	3	7	4	3	0	1	0
17	M	Brian Bates	1	0	64	0	0	1	0	0	0	0	0	0	0
33	M	Judah Cooks	6	1	148	0	0	0	0	8	1	0	0	1	0
21	F	David Hayes	5	0	44	0	0	2	1	0	1	1	0	0	0
24	D	Curt Onalfo	1	0	7	0	0	0	0	0	0	0	0	0	0
22	GK	Tom Presthus	26	26	2227	0	0	0	0	1	5	0	0	0	0
2	GK	Mark Simpson	9	6	653	0	0	0	0	0	2	0	0	0	0
19	M	Mike Slivinski	4	0	57	0	0	0	0	1	0	1	3	0	0
		OALS RECEIVED				1									
	TEAM T OPPONI	OTALS ENT TOTALS	32 32	32 32	2880 2880	65 43	91 63	440 408	204 177	505 500	480 482	90 168	214 171	60 61	9 8

GAME-WINNING GOALS: Jaime Moreno 5, Roy Lassiter 4, Ben Olsen 3, A.J. Wood 1, Carey Talley 1, Diego Sonora 1, John Maessner 1, Marco Etcheverry 1

GAME-WINNING ASSISTS: Jaime Moreno 5, Roy Lassiter 5, Marco Etcheverry 4, Richie Williams 3, Ben Olsen 2, Clint Peay 1, Antonio Otero 1, Jason Moore 1, John Maessner 1, Geoff Aunger 1

PENALTY KICK GOALS/ATTEMPTS: Jaime Moreno 2-2, Roy Lassiter 1-2

D.C. UNITED INDIVIDUAL GOALKEEPING

UNF	POS	GOALKEEPER	GP	GS	MIN	SHTS	sv	GA	GAA	PG	PA	w	L	т	SO
2	GK	Mark Simpson	9	6	653	48	37	9	1.24	1	1	6	1	0	1
22	GK	Tom Presthus	26	26	2227	129	88	34	1.37	0	1	17	8	0	3
	TEAM TOTALS		32	32	2880	177	125	43	1.34	1	2	23	9	0	6
	OPPONENT TOTALS		32	32	2880	204	129	65	2.03	3	4	9	23	0	1

* = Played with other teams in 1999. Only D.C. United statistics listed here.

1999 POSTSEASON STATISTICS

UNF	POS	PLAYER	GP	GS	MIN	G	Α	SHT	SOG	FC	FS	OFF	CK	С	E
9	F	Jaime Moreno	6	6	526	5	1	16	10	13	21	5	0	0	0
15	F	Roy Lassiter	6	6	519	3	1	14	7	6	10	9	0	1	0
14	M	Ben Olsen	6	6	532	2	0	13	5	13	15	5	0	2	0
10	M	Marco Etcheverry	6	6	540	1	6	6	3	3	17	0	24	1	0
12	D	Jeff Agoos	6	6	540	0	1	7	5	8	15	0	0	0	0
20	M	John Maessner	6	6	508	0	1	3	1	9	5	3	0	0	0
23	D	Eddie Pope	6	6	495	0	1	1	0	10	7	0	0	1	0
22	GK	Tom Presthus	6	6	540	0	1	0	0	1	3	0	0	1	0
3	D	Carey Talley	6	6	540	0	1	3	2	11	7	1	0	1	0
5	D	Geoff Aunger	4	1	104	0	0	1	1	5	1	0	0	2	0
18	D	Carlos Llamosa	2	2	164	0	0	2	0	4	2	0	0	0	0
11	M	Jason Moore	3	0	41	0	0	0	0	0	1	0	0	0	0
4	D	Diego Sonora	5	4	366	0	0	0	0	10	5	2	0	1	0
16	M	Richie Williams	5	5	395	0	0	5	1	11	4	1	0	0	1
7	F	A.J. Wood	4	0	75	0	0	1	0	2	1	1	0	0	0
		TOTALS	6	6	540	11	13	72	35	106	114	27	24	10	1
	OPPON	ENT TOTALS	6	6	540	6	10	59	25	119	103	24	28	11	1

GAME-WINNING GOALS: Jaime Moreno 3. Ben Olsen 1

GAME-WINNING ASSISTS: Marco Etcheverry 2, John Maessner 1, Roy Lassiter 1, Jeff Agoos 1 PENALTY KICK GOALS/ATTEMPTS: None

D.C. UNITED INDIVIDUAL GOALKEEPING

								-								от
UNF	POS	GOALKEEPER	GP	GS	MIN	SHTS	sv	GA	GAA	PG	PA	w	L	т	SO	REC
22	GK	Tom Presthus	6	6	540	25	17	6	1.00	0	0	5	1	0	4	0-0-0
	TEAM TOTALS			6	540	25	17	6	1.00	0	0	5	1	0	4	0-0-0
	OPPONENT TOTALS			6	540	35	23	11	1.83	0	0	1	5	0	1	0-0-0

3/15 @ Miami W 2-0 I DCU 1-0-0 Garlick Agoos Aunger Llamosa Talley (Kamler 46) Harkes Williams [G 16] Sanneh [G 37, A 16] (Olsen 46) Etcheverry [A 37] Wegerle Moreno [A 16, E 29]

4/18 @ New England L 1-1 (SO 2-3) | DCU 4-2-0 Garlick Llamosa (Talley 46) Pope Agoos Aunger (Olsen 73) Williams Harkes Etcheverry (G 33) Sanneh Moreno (A 33) Wegerle

5/13 v. New England W 3-2 I DCU 9-2-0 Garlick Talley Liamosa Gori (Onalfo 85) Aunger Williams Sanneh (G 46) Etcheverry (A 55) Olsen (5 16) (Slivinski 85) Lassiter (G 55, A 46) Moreno

6/7 v. Dallas L44 (SO 1-3) I DCU 12-4-0 Garlick Kamler Llamosa Aunger (Talley 62) Williams (Wood 89) Harkes Sanneh (A 70) Etcheverry (G 31, A 70) Olsen Moreno Lassiter (G 19, 70) DAL: (JOG 88)

7/15 @ New England W 1-0 1 DCU 16-5-0 Garlick Agoos Pope Gori (Glivinski 77 [A 81]) Talley Kamler Williams Harkes Olsen Moreno [A 81] Lassiter [G 81]

8/22 v. MetroStars W 2-1 I DCU 21-5-0 Garlick Agoos (A 78) Pope Lamosa (Talley 46) Umiliams Harkes Etcheverry (G 78) Olsen Moreno (G 59) (Aunger 85) Lassiter 3/21 v. Kansas City W 3-2 I DCU 2-0-0 Garlick Agoos Liamosa Aunger Harkes [G 75, A 38] Kamler [A 38] Williams Olsen Etcheverry [A 75] Wegerle [PK 13, G 38] Wood (Slivinksi 78)

4/26 v. Columbus W1-1 (SO 3-2) 1 DCU 5-2-0 Prestnus Pope Agoos Peay (Wood 74) Peay (Wood 74) Williams (Talley 81) Harkes Etcheverry [A 89] Sanneh (A 89] Moreno [6 89] Olsen

5/16 @ MetroStars U 3-4 1 DCU 9-3-0 Garlick U 9-3-0 Talley (A 76) Llamosa (Onalfo 16 (Wood 69)) Gori Aunger (Olsen 46 (A 86)) Williams (A 86) Sanneh (G 71) Etcheverry Harkes (A 71) Lassiter (G 76) Moreno (G 86, A 76)

6/13 @ Columbus W 3-3 (SO 4-3) | DCU 13-4-0 Presthus Kamler (Gori 71) Liamosa Peay Harkes [G 25] Sanneh Williams [A 67] (Wood 85) Olsen [A 67] (Talley 85) Etchevery [A 25] Moreno [PK 37] Lassiter [G 67]

7/18 v. Chicago W 4-1 I DCU 17-5-0 Garlick Pope Talley Agoos Kamler (A 69) (Gori 87) Harkes Williams Etcheverry (A 90) Olsen (A 69) (Slivinski 76) Moreno (G 78) Lassiter (PK 53, G 69, 90) (Wood 90)

8/26 @ Kansas City W /2-1 | DCU 22-5-0 Garlick Liamosa Pope Agoos (6 86) Talley Williams Kamler (Slivinski 75 (Wood 78)) Etcheverry [G 72, A 86] Olsen Moreno Lassiter 3/29 v. New England W1-1 (SO 3-2) 1 DCU 3-0-0 Garlick Llamosa Pope Harkes Agoos Aunger (Wood 79) Williams Olsen (Kamler 72 [G 88]) Ercheverry (A 88] Moreno [A 88] Woegerle

4/29 v. San Jose W/3-1 I DCU 6-2-0 Garlick Vagos [A 70] Peay [A 59] Williams Harkes [G 11, 59; A 70] (Talley 88) Etcheverry [A 11] Sanneh [A 59] Moreno Olsen (Lassiter 46 [G 70])

5/23 v, Tampa Bay W 3-2 I DCU 10-3-0 Garlick Kamler Talley Gori Harkes Williams Sanneh (G 65) Etcheverry (G 22, A 53) Olsen (A 53) (Slivinski 73) Moreno (Wood 83) Lassiter (F 53, A 65)

6/25 @ Colorado L 1-3 I DCU 13-5-0 Presthus Kamler Talley (Wood 66 [G 68]) Gori (Silvinski 81) Peay (Aunger 46 [A 68]) Williams Harkes Etcheverry Olsen [A 68] Lassiter Moreno

7/25 @ Los Angeles W 1-0 | DCU 18-5-0 Garlick Agoos Talley Pope Gori [E 16] Aunger Harkes Etcheverry Olsen (Onalfo 77) Lassiter (Slivinski 79) Moreno LA: [OG 44]

8/29 @ Tampa Bay L2-2 (SO 0-1) I DCU 22-6-0 Simpson Liamosa Pope [G 85] Aqoos [A 39] Tailey Williamos Kamler (Gori 85) Olsen [A 39] (Wood 77) Etcheverry [A 85] Moreno (Aunger 85) Lassiter [G 39] 4/4 @ Columbus L 1-2 I DCU 3-1-0 Garlick Agoos Pope [E 64] Kamler Aunger (Yorks 87) Williams (Talley 82) Harkes Etcheverry Sanneh Moreno [G 21] Wood (Olsen 65)

5/2 @ Chicago W 3-1 I DCU 7-2-0 Presthus Lamosa (falley 79) Pope Agoos Aunger (Olsen 79 (G 88)) Williams (A 19) Harkes Etchevery (G 86, A 88) Sanneh (A 19) Moreno (A 88) Lassiter (G 19)

5/30 @ Tampa Bay W1-1 (SO 2-1) | DCU 11-3-0 Garlick Kamler Talley (Peay 85) Gori (Wood 66) Aunger Williams Sanneh Harkes Olsen Lassiter [A 68] Moreno (G 68)

7/2 v. Miami W 3-1 I DCU 14-5-0 Garlick Talley Pope Agoos Kamler (Slivinski 70) Williams Harkes JA 55] (Aunger 82) Olsen Etcheverry (A 55] Moreno [G 40, 55] (Wood 79)

7/29 v. Tampa Bay W 2-2 (SO 4-3) | DCU 19-5-0 Garlick Agoos [E 43] Pope Kamiler Talley Williams Harkes Ercheverry [G 21, 54] Olsen (Wood 90) Moreno [A 21] Lassiter (Slivinski 76)

9/13 @ Miami L 3-4 I DCU 22-7-0 Garlick Care (Gori 46) Pope Kamler [A 58] Williams (Slivinski 71) Talley Harkes (6 85) Etcheverry [A 11, 58, 85] Olsen (Wood 82) Moreno [G 11, 58] Lassiter 4/11 v. Colorado W 3-3 (SO 2-0) I DCU 4-1-0 Garlick, SO 2-0) I DCU 4-1-0 Agoos Liamosa Kamier (A 53) Aunger Williams (G 38) Harkes (A 38) Ercheverry (G 45, A 53) Sanneh Wegerie Moreno (G 53, A 38) (Olsen 80)

5/9 v. MetroStars W 2-0 I DCU 8-2-0 Garlick Llamosa Pope (Talley 86) Agoos (Gori 73) Peay Williams (A 56] Harkes Etcheverry [G 40] Sanneh (Olsen 77) Moreno [A 56] Lassiter [G 56]

6/3 @ San Jose W 4-0 1 DCU 12-3-0 Garlick Kamler Llamosa Harkes Aunger Williams (G 65) Olsen (G 56) Olsen (G 54, A 76) (Talley 84) Etcheverry Lassiter (A 54) Moreno [PK 41, A 54] (Wood 78)

7/10 v. Los Angeles W 3-0 i DCU 15-5-0 Garlick Agoos (A 34) (Gori 79) Talley Pope Kamler Harkes (G 23, A 49) Williams Etcheverry (A 23) (Aunger 70) Olsen (A 49) (Slivinski 79) Moreno (G 49) Lassiter (G 34)

8/7 v. Dallas W 1-0 | DCU 20-5-0 Garlick Talley Pope Kamler Aunger Williams Etcheverry Harkes Olsen (Slivinski 80) Moreno Lassiter [PK 57]

9/16 @ Metrostars W 5-0 1 DCU 23-7-0 Presthus Pope Kamier (Aunger 31 [A 83]) Talley Gori Williams Harkes Olsen [G 36] Etcheverry Lassiter [PK 4, A 36] (Wood 72 [G 83]) Moreno [PK 15, A 36] (Silvinski 78) MET: [OG 67] 9/19 v. Miami L 1-3 I DCU 23-8-0 L 1-3 I L Simpson Pope (Aunger 75) Agoos Talley (Gori 46) Sanneh [A 50] (Slivinski 77) Williams Harkes Harkes Olsen [E 35] Etcheverry Moreno [G 50] Lassiter [A 50]

9/27 v. Columbus W 2-2 (SO 3-2) | DCU 24-8-0 Garlick (Presthus 46) Llamosa Talley [A 42] Gori Aunger Cooks Slivinski (Williams 74) Harkes Sanneh (Lassiter 10) Moreno (Agoos 35) Wood [G 42] CLB: [OG 70]

1998 MLS CUP PLAYOFFS

9/30 v. Miami W 2-1 | Game 1 Presthus Llamosa Pope Agoos [A 38] Williams Talley (Aunger 76) Gori [A 38] Harkes Olsen (Cooks 84) Moreno [G 38, A 28] Lassiter [G 28]

10/4 @ Miami W 0-0 (SO 3-2) | Game 2 Presthus l lamosa Pope (Aunger 90) Agoos Gori Williams (Wood 90) Harkes Etcheverry Olsen (Talley 72) Moreno Lassiter [E 3]

10/11 v. Columbus W 2-0 | Game 1 Presthus l lamosa Pope Agoos [A 68] Williams Williams Harkes Gori (Talley 48) Etcheverry [G 78] Olsen [A 78] (Aunger 78) Moreno [A 68] Wood (Sanneh 63 [G 68]) 10/18 @ Columbus L 2-4 | Game 2 Presthus Llamosa (Wood 81) Pope Agoos [A 65] Williams Aunger (Talley 62 [A 77]) Harkes Etcheverry [A 65] Olsen (Sanneh 61 [G 65]) Moreno Lassiter [G 77]

10/21 v. Columbus W 3-0 I Game 3 Presthus Llamosa (Cooks 86) Pope Agoos [G 12] Williams (Aunger 86) Sanneh Harkes [A 44] Etcheverry [A 12] Olsen Moreno [A 44] (Talley 77) Lassiter [G 44, 79]

10/25 v. Chicago L 0-2 I MLS Cup Final Presthus Llamosa (Slivinski 81)

Pope Agoos Williams Sanneh (Wood 70) Harkes Etcheverry Olsen Moreno Lassiter

1998 CONCACAF CHAMPIONS' CUP

8/11 v. Joe Public F.C W 8-0 | Quarterfinal Presthus Agoos [A 67, 72] Pope [A 92] Kamler Williams [A 13] Talley [A 22] (Wood 65 [G 75, 92]) Harkes Etcheverry [A 44] (Slivinski 50) Olsen [G 13, 44; A 29, 75] Moreno (Llamosa 46) Lassiter [G 22, 29, 67, 72]

8/14 v. C.S.D. Leon W 2-0 | Semifinal Garlick Agoos Pope Llamosa (Tallev 46) Kamler Williams [A 10] Harkes [A 61] Etcheverry Olsen Moreno Lassiter [G 10, 61]

8/16 v. C.D. Toluca W 1-0 | Final Garlick Agoos Pope [G 41] Kamler Talley Williams Harkes Etcheverry [A 41] Olsen Lassiter Moreno (Llamosa 76)

1998 INTERAMERICAN CUP

11/14 v. CR Vasco da Gama L 0-1 | First Leg L 0-1 | Fi Presthus Agoos Llamosa Pope Sanneh (Wood 81) Harkes Williams Olsen Etcheverry Lassiter Moreno

12/5 v. CR Vasco da Gama auderdale, Ft. Lauderdale, FL W 2-0 | Second Leg Garlick Aaoos (A 34) Llamosa Pope [G 77] Olsen Harkes Williams Sanneh [G 34] Etcheverry Lassiter [A 77] (Aunger 88) Moreno

1998 FRIENDLIES

6/20 @ Kansas City D 0-0 - Match abandoned after 53 minutes Presthus Peay Llamosa Gori Olsen Williams Harkes Sanneh Etcheverry Lassiter Wood

7/6 @ Hampton Roads Mariners L 1-2 Simpson Care (Onalfo 63) Agoos Gori Olsen [A 43] Harkes [G 43] (Talley 46) Aunger Kamler Etcheverry (Cooks 63) Moreno (Slivinski 46) Wood

11/21 v. Central American Select XI W 2-1 Presthus Pope Llamosa Agoos Olsen (Slivinski 59) Williams Harkes Aunger Gori Wood [G 45] Sanneh (Talley [G 82])

DATE	OPPONENT	RES.	SCORE	ATT.	W-L-T	POS	. PTS	NOTES:
03/15/1998	at Miami	W	2-0	20,450	1-0-0	1	3	DC: Williams (16) Sanneh (37)
03/21/1998	Kansas City	W	3-2	18,108	2-0-0	1	6	DC: Wegerle (13,38) Harkes (75); KC: Johnston (5,16)
03/29/1998	New England	W	2-1	22,263	3-0-0	1	7	DC: Kamler (88); baba (54)
04/04/1998	at Columbus	L	1-2	14,148	3-1-0	1	7	DC: Moreno (21); CLB: Lapper (13) McBride (56)
04/11/1998	Colorado	W	4-3	14,009	4-1-0	2 2	8	DC: Williams (38) Etcheverry (45) Moreno (53); COL: Balboa (39) vermes (72) Harris (83)
04/18/1998	at New England	L	1-2	24,133	4-2-0	2	8	DC: Etcheverry (33); NE: Ribeiro (40)
04/26/1998	Columbus	W	2-1	11,338	5-2-0	2	9	Dc: Moreno (89); CLB John (4)
04/29/1998	San Jose	W	3-1	9,755	6-2-0	T1	12	DC: Harkes (11,59) Lassiter (70); SJ: Lozzano (25)
05/02/1998	at Chicago	W	3-1	27,136	7-2-0	T1	15	DC: Lassiter (19) Etcheverry (86) Olsen (88); CHI: Klopas (9)
05/09/1998	MetroStars	W	2-0	17,027	8-2-0	1	18	DC: Etcheverry (40) Lassiter (56)
05/13/1998	New England	W	3-2	14,442	9-2-0	1	21	DC: Olsen (16) Sanneh (46) Lassiter (55); NE: Ribeiro (50) Chronopoulos (51)
05/16/1998	at MetroStars	L	3-4	15,322	9-3-0	1	21	DC: Sanneh (71) Lassiter (76) Moreno (86); MET: Savarese (21,64) Rooney (42) Hurtado (47)
05/23/1998	Tampa Bay	W	3-2	16,991	10-3-0	1	24	DC: Etcheverry (22) Lassiter (53) Sanneh (65); TB: Prampin (29) Ramos (32)
05/30/1998	at Tampa Bay	W	2-1	8,324	11-3-0	1	25	DC: Moreno (68); TB: Gilmar (40)
06/03/1998	at San Jose	W	4-0	10,191	12-3-0	1	28	DC: Moreno (41) Olsen (54) Williams (65) Sanneh (76)
06/07/1998	Dallas	L	4-5	13,454	12-4-0	1	28	DC: Lassiter (19,70) Etcheverry (31) own goal (88);
00/10/10000		1.6.1		40.047	40.4.0		~~	DAL: Suarez (24) Farrer (38) D.Alvarez (56) Trotman (88)
06/13/1998	at Columbus	W	4-3	13,347	13-4-0	1	29	DC: Harkes (25) Moreno (37) Lassiter (67); CLB: Farrell (7) John (29) West (49)
06/20/1998 06/25/1998	at Kansas City &	D	0-0 1-3	7,023 9,132	- 13-5-0	1	- 29	Match abandoned after 53 minutes
07/02/1998	at Colorado Miami	Ŵ	3-1	13.030	13-5-0	1	32	DC: Wood (68); COL: Paule (2) Paz (20) Bravo (27) DC: Moreno (44,55) Lassiter (76); MIA: Vaudreuil (73)
07/06/1998	at Hampton Roads &		1-2	7.133	14-5-0		- 32	DC: Moterio (44,55) Lassiter (76); MIA: Valdredii (73) DC: Harkes; HRD: Pratt (41), Fenger (70)
07/10/1998	Los Angeles	Ŵ	3-0	23.631	- 15-5-0	1	- 35	DC: Harkes, HND: Prail (41), Penger (70) DC: Harkes (23) Lassiter (34) Moreno (49)
07/15/1998	at New England	Ŵ	1-0	17.206	16-5-0	1	38	DC: Lassiter (81)
07/18/1998	Chicago	Ŵ	4-1	16,779	17-5-0	1	41	DC: Lassiter (53,69,90) Moreno (78); CHI Marsch (38)
07/25/1998	at Los Angeles	Ŵ	1-0	26.873	18-5-0	1	44	DC: own goal (44)
07/29/1998	Tampa Bay	Ŵ	3-2	11.062	19-5-0	1	45	DC: Etcheverry (21,54); TB: Ralston (62) Ramos (88)
08/07/1998	at Dallas	Ŵ	1-0	9.437	20-5-0	1	48	DC: Lassiter (57)
08/11/1998	Joe Public FC *	Ŵ	8-0	7,117	-	1	-	DC: Olsen (13,44) Lassiter (22,29,67,72) Wood (75,92)
08/14/1998	CSD Leon *	Ŵ	2-0	10.526	-	-	-	DC: Lassiter (10.61)
08/16/1998	CD Toluca *	W	1-0	12,607	-	-	-	DC: Pope (41)
08/22/1998	MetroStars	W	2-1	16,729	21-5-0	1	51	DC: Moreno (59) Etcheverry (78); MET: Sonora (41)
08/26/1998	at Kansas City	W	2-1	6,401	22-5-0	1	54	DC: Etcheverry (72) Agoos (86); KC: preki (21)
08/29/1998	at Tampa Bay	L	2-3	12,670	22-6-0	1	54	DC: Lassiter (39) Pope (85); TB: Prampin (18) Kinnear (87)
09/13/1998	at Miami	L	3-4	8,255	22-7-0	1	54	DC: Moreno (11,58) Harkes (85); MIA: McLaren (4,18) Serna (42,64)
09/16/1998	at MetroStars	W	5-0	14,117	23-7-0	1	57	DC: Lassiter (4) Moreno (15) Olsen (26) own goal (67) Wood (83)
09/19/1998	Miami	L	1-3	23,069	23-8-0	1	57	DC: Moreno (50); MIA: McLaren (18) Serna (53,80)
09/27/1998	Columbus	W	3-2	14,440	24-8-0	1	58	DC: Wood (42) own goal (70); CLB: John (10,15)
09/30/1998	Miami \$	W	2-1	15,187	-	-	-	DC: Lassiter (28) Moreno (38); MIA: McLaren (69)
10/04/1998	at Miami \$	W	0-0 (SO)		-	-	-	-
10/11/1998	Columbus \$	W	2-0	17,755		-	-	DC: Sanneh (68) Etcheverry (78)
10/18/1998	at Columbus \$	L	2-4		-	-	-	DC: Sanneh (65) Lassiter (77); CLB: McBride (8,47) Dolley (37) John (81)
10/21/1998 10/25/1998	Columbus \$ Chicago \$	L	3-0 0-2	21,453 51,350		2	2	DC: Agoos (12) Lassiter (44,79) CHI: Podbronzy (29) Gutierrez (45)
11/14/1998	Vasco da Gama ~	Ľ	0-2		2	1		VAS: Felipe (69)
11/21/1998	Central America Sel.		2-1	20,210	1	2		DC: Wood (45), Talley (82)
12/05/1998	Vasco da Gama ~	Ŵ	2-0	7.283				DC: Sanneh (34) Pope (77)
12/03/1330	vasco us Galila ~	~ ~	2-0	1,200				Do. Jannon (JM) i Ope (77)

- COMPETITION KEY
 InterAmerican Cup

 © CONCACAF Champions League
 ~

 © CONCACAF Champions League
 %

 ~
 Copa Nissan Sudamericana

 &
 Friendly

 ~
 Open Cup
- FC Giants Cup +

1998 LEAGUE STANDINGS

EASTERN CON TEAM D.C. United Columbus MetroStars Miami Tampa Bay New England	IFERI W 15 15 15 15 12 11	ENCE 8 17 17 17 20 21	PTS 58 45 39 35 34 29	GF 74 67 54 46 46 53	GA 48 56 63 68 57 66	SOW 7 0 3 5 1 2	STREAKS Won 1 Lost 5 Won 1 Lost 1 Won 2 Lost 2	LAST 10 7-3 5-5 3-7 5-5 6-4 5-5
WESTERN CON TEAM Los Angeles Chicago Colorado Dallas San Jose Kansas City	VFER W 24 20 16 15 13 12	ENC 8 12 16 17 19 20	PTS 68 56 44 37 33 32	GF 85 62 62 43 48 45	GA 44 45 69 59 60 50	SOW 2 2 2 4 3 2	STREAKS Won 1 Lost 1 Won 3 Lost 1 Won 2 Lost 3	LAST 10 8-2 7-3 5-5 4-6 5-5 2-8

1998 MLS STATISTICS (24-8-0, 58 PTS.)

UNF 15 9 10 20 14 7 7 7 7 7 7 7 7 8 23 5 3 4 19 25 3 1 11 8 25 3 1 11 8 22 5 3 4 19 22 5 3 4 19 22 5 3 4 19 22 5 3 4 19 22 5 5 7 7 7 7 7 7 7 7 7 7 7 7 7 7 7 7	POS F F F F M M M M F F D M D D D D M D M G D D G G V	PLAYER Roy Lassiter (TOT) Roy Lassiter (DC) Jaime Moreno Marco Etcheverry John Harkes Tony Sanneh Ben Olsen Richie Williams A.J. Wood *Roy Wegerle Jeff Agoos Brian Kamler Eddie Pope Geoff Aunger Carey Talley Clint Peay Mike Slivinski Danny Care Judah Cooks Scott Garlick Mario Gori Carlos Llamosa Curt Onalfo Tom Presthus	GP 31 25 29 29 17 31 31 31 22 20 22 20 22 20 6 16 1 1 25 17 8 3 6 25	GS 29 23 31 29 29 29 17 24 30 3 5 20 20 20 15 1 1 1 25 9 18 0 5 2	MIN 2691 2151 2610 2590 2600 1367 2107 2673 416 450 1743 1754 1754 1756 394 1756 394 258 45 90 2205 842 1444 72 495	G 18 16 10 6 5 4 3 2 2 1 1 1 0 0 0 0 0 0 0 0 0 0 0 0 0 0 0	A 8 6 11 19 6 6 8 4 0 0 4 4 0 2 2 1 1 0 0 0 0 0 0 0 0 0 0 0 0 0 0 0	SHT 101 85 72 50 33 44 27 14 8 13 23 6 5 15 3 4 0 13 2 0 0 13 2 0 0 0	SOG 52 46 37 21 17 25 10 6 4 6 9 2 1 6 4 6 9 2 1 6 1 0 0 7 1 0 0 7	FC 333 24 42 33 28 28 48 66 8 1 15 9 23 13 38 9 2 2 1 3 29 2 1 2 132 0 0 1 2	FS 42 31 60 67 34 13 39 32 7 4 27 29 13 16 3 2 0 1 4 8 8 1 1 1	OFF 41 30 15 10 10 4 15 2 5 6 0 2 0 0 0 0 0 0 0 0 0 0 0 0 0 0 0 0 0	CK 2 1 0 198 36 0 7 3 0 2 0 1 0 0 0 0 0 0 0 0 0 0 0 0 0 0 0 0	C 5 4 2 9 3 2 2 5 0 0 1 1 4 6 3 3 0 1 0 2 2 3 0 1 0	E 0010010010010000000000000000000000000
24		Curt Onalfo	3	0	72	Ō	0	0			1	0	0	0	0
2 26	GK M	Mark Simpson Lyle Yorks	2 1	2 0	180 4	0	0	0	0	0	1 0	0	0	0	0 0
	TEAM T	DALS RECEIVED OTALS INT TOTALS	32 32	32 32	2880 2880	4 74 48	74 62	505 365	248 165	453 436	413 435	99 200	249 132	54 52	5 7

GAME-WINNING GOALS: Roy Lassiter 5, John Harkes 3, Marco Etcheverry 3, Jaime Moreno 2, Richie Williams 1, Tony Sanneh 1, Jeff Agoos 1 GAME-WINNING ASSISTS: Marco Etcheverry 5, Tony Sanneh 2, Jaime Moreno 2, Mike Slivinski 1, Clint Peav 1, Ben Olsen 1, Roy Lassiter 1, Brian Kamler 1, John Harkes 1, Jeff Agoos 1 PENALTY KICK GOALS/ATTEMPTS: Jaime Moreno 3-5, Roy Lassiter 3-3, Roy Wegerle 1-1

D.C. UNITED INDIVIDUAL GOALKEEPING

UNF	POS	GOALKEEPER		GP	GS	MIN	SHTS	sv	GA	GAA	PG	PA	w	L	т	SO
1	GK	Scott Garlick		25	25	2205	129	88	35	1.43	3	3	19	5	0	7
22	GK	Tom Presthus	(6	5	495	28	19	8	1.45	1	1	5	1	0	0
2	GK	Mark Simpson		2	2	180	8	3	5	2.50	0	0	0	2	0	0
	TEAM TOTALS		:	32	32	2880	165	110	48	1.50	4	4	24	8	0	8
	OPPONE	INT TOTALS	:	32	32	2880	248	162	74	2.31	7	9	8	24	0	0

* = Played with other teams in 1998. Only D.C. United statistics listed here.

1998 POSTSEASON STATISTICS

UNF	POS	PLAYER	GP	GS	MIN	G	Α	SHT	SOG	FC	FS	OFF	СК	C	E
15	F	Roy Lassiter	5	5	363	4	0	16	10	12	3	3	0	0	1
20	M	Tony Sanneh	4	2	216	2	0	5	4	7	3	0	0	1	0
12	D	Jeff Agoos	6	6	540	1	3	5	1	8	11	0	1	1	0
9	F	Jaime Moreno	6	6	527	1	3	21	8	12	23	2	0	0	0
10	M	Marco Etcheverry	5	5	450	1	2	19	3	8	15	2	36	2	0
11	D	Mario Gori	3	3	228	0	1	3	1	5	2	1	0	0	0
6	M	John Harkes	6	6	540	0	1	5	0	9	12	1	6	0	0
14	М	Ben Olsen	6	6	475	0	1	5	4	15	14	4	2	0	0
3	D	Carey Talley	5	1	177	0	1	2	0	3	3	0	0	Ó	0
5	D	Geoff Aunger	5	1	93	0	0	1	0	2	0	0	0	1	0
33	M	Judah Cooks	2	0	10	0	0	0	0	0	0	0	0	0	0
18	D	Carlos Llamosa	6	6	519	0	0	0	0	9	1	0	0	2	0
23	D	Eddie Pope	6	6	539	0	0	5	1	4	11	0	0	0	0
22	GK	Tom Presthus	6	6	540	0	0	0	0	0	0	0	0	0	0
19	M	Mike Slivinski	1	0	9	0	0	0	0	0	0	0	0	Ó	0
16	M	Richie Williams	6	6	535	0	0	5	1	15	6	0	0	2	0
7	F	A.J. Wood	4	1	92	ő	ő	4	2	2	2	Ő	ő	õ	õ
25	D.	Danny Care	0	0	0	ñ	ñ	0	ñ	ñ	ñ	ñ	ñ	ñ	ñ
1	GK	Scott Garlick	0	ő	ő	õ	0	0	0	0	0	0	0	0	0
2	GK	Mark Simpson	0	0	0	0	0	0	0	0	0	0	0	0	0
2			0	0	0	-		0	0	~	0	0	0	0	0
	TEAM T		6	6	540	9	12	96	35	111	106	13	45	9	1
	OPPON	ENT TOTALS	6	6	540	/	7	67	26	111	108	28	26	18	U

GAME-WINNING GOALS: Tony Sanneh 1, Jaime Moreno 1, Jeff Agoos 1 GAME-WINNING ASSISTS: Jeff Agoos 2, Jaime Moreno 1 Mario Gori 1, Marco Etcheverry 1

D.C. UNITED INDIVIDUAL GOALKEEPING

UNF	POS	GOALKEEPER	GP	GS	MIN	SHTS	SV	GA	GAA	PG	PA	W	L	T	SO	REC	
22	GK	Tom Presthus	6	6	540	26	18	7	1.17	0	0	4	2	0	3	0-0-0	
	TEAM T	OTALS ENT TOTALS	6 6	6 6	540 540	26 35	18 23	7 9	1.17 1.50	0 0	0 0	4 2	2 4	0 0	3 2	0-0-0 0-0-0	

οт

3/29 @ Los Angeles W 0-0 (SS 0-3-2) | DCU 1-0-0 Garlick Vaudrel Pope (Maessner 24) Lamosa Agoos WilliamKs WilliamKs Sanneh (Kelderman 83) Harkes Etcheverry Rammel Diaz Arce

5/2 v. Los Angeles W 2-0 I DOU 5-1-0 Simpson Pope Cruz Llamosa (Vaudreuil 30) Agoos Williams Maessner Sanneh (Kelderman 71) Etcheverry (A 80) Moreno [PK 38, G 80] Rammel (Marsch 79 [A 80)]

5/29 @ Columbus W 3-2 I DCU 8-3-0 Simpson Vaudreuil Pope Vaudreuil Sanneh [A 81] (Llamosa) Etcheverry [A 9] Harkes [G 9, A 81] Moreno [FK 17, A 9] Rammel (Maessner 73 [G 81])

7/4 @ Dallas W 3-2 I DCU 12-4-0 Causey Pepe Agoos Iroha (G 2, A 23) Iroha (G 2, A 23) Kelderman 73) Williams (A 2) Liamosa Maessner (A 74) (Wegerle 75) Harkes Diaz Arce (G 74) (Yaudreuil 84) Sanneh (G 23)

7/27 @ MetroStars L1-2 | DCU 14-7-0 Garlick Liamosa Pope Agoos Iroha (Maessner 16 [A 60]) Williams Sanneh [A 60] (Kelderman 76) Harkes [G 60] Ercheverry Moreno Diaz Arce (Wegerle 69)

8/27 v. New England Wr.3-2 I DCU 17-9-0 Prethus Peay Pope Agoos (Llamosa 14) Gori Williams (A 39) (Maessner 88) Sanneh (A 59, 88) Wegerle Etcheverry (G 39, A 59, 88] Moreno (G 59, A 39) Diaz Arce (G 88) (Iroha 88) 4/5 v. MetroStars W 2-1 I bCU 2-0-0 Garlick Agoos Llamosa Pope [G 40] Vaudreuil Etcheverry Harkes [A 89] Sanneh (Maessner 61 (kelderman 89)) Williams Moreno [G 89] Rammel [A 89]

54 @ Dallas L 2-2 (SO 2-3) | DCU 5-2-0 Simpson Vaudreuil Oruz (A 5) Pope Agoos (G 5) Agoos (G 5) Williams (A 5) Williams (A 5) Maessner (Thieman 67) Sanneh (Marsch 56) Keiderman (A 88) Rammel Moreno (G 88)

6/1 @ San Jose W 3-2 1 DCU 9-3-0 Causey Pope Liamosa Agoos Iroha Maessen [A 2, 39] (Peay 84) Williams [A 2, 39] Kelderman [G 39] (Vaudreuil 73) Harkes Rammel [G 21 (Marsch 74) Sanneh [G 86]

7(6 v. Tampa Bay W 3-2 I DCU 13-4-0 Garlick Vaudreuil Pope I, A 80) Liamosa Agoos Williams (A 55) Harkes (Kelderman 46) Sanneh (Maessner 20 IG 55, A 65)) Iroha [G 80, A 55] Wegerle IG 65] (March 86) Diaz Arce (A 80)

7/30 v. Columbus W4-2 I DCU 15-7-0 Presthus Pope Agoos Maessner Williams Sanneh Harkes (A 90) Wegerle (Llamosa 85) Diaz Arco [PK 39, K 62, A 90] Moreno [G 43, PK 62, A 90]

8/31 v. Kansas City W 2-0 I DCU 18-9-0 Garlick Peay Pope Llamosa Gori (Maessner 74) Williams (Wegerle 74 [G 77]) Sanneh Iroha (Harkes 56) Ercheverry [G 22] Moreno [A 77] Diaz Arce 4/12 @ Colorado W 5-2 I DCJ 3-0-0 Garlick Vaudreuil Llamosa Pope Agoos [A 66] Williams Sanneh [A 9, 76] (Maessner 81) Harkes [A 9, 26] Etcheverry [A 26, 86] Moreno (Kelderman 81) Diaz Arca (G 9, 26, 86; PK 64] (Marsch 69)

5/10 v. Dallas L 22 (50 2-3) I DCU 5-3-0 Simpson Vaudreuil Cruz Vaudreuil Maessner (A 50) Maessner (A 50) Kanneh 74) Harkes Etcheverry (A 50) Moreno Diaz Arce (G 50, A 75)

6/7 v. Colorado W 5-D I DCU 10-3-0 Simpson Vaudreuii (A 55, 83) Liamosa Agoos Peav (G 55) Williams (G 66) Williams (G 66) Williams (A 55) (Thieman 73) Keiderman (A 66) Harkes (PK 28, A 31) Rammel Sanneh (G 31) (Marsch 71(G 83))

7/12 @ Los Angeles L 1-3 I DCU 13-5-0 Garlick Llamosa (Vaudreuil 71) Pope Agoos Iroha [A 56, E 64] Williams [G 56] (Kelderman 82) Harkes Etcheverry [E 65] Moreno Diaz Arce [A 56] (Wegerle 75)

8/2 v. Colorado L 22 (SO 2-3) | DCU 15-8-0 Presthus Maessner (A 53) Pope Agoos (roha [A 26] (Llamosa 78) Williams Kelderman (Kamler 72) Sanneh Wegerle (G 53) Diaz Arce (G 26) Moreno (A 26)

9/13 @ Tampa Bay W 2-1 I DU 19-9-0 Garlick Vaudreuil Pope Agoos (A 29) Gori Liamosa Williams Maessner Iroha (G 29) (Harkes 71) Wegerle Sanneh (Etcheverry 80) TE: IOG 3] 4/19 @ MetroStars W 2-1 | DCU 4-0-0 Causey Vaudreuil Llamosa Cruz Maessner Williams [A 4] Sanneh (Thieman 72) Kelderman Etchverry [A 8] Moreno [G 8, A 4] (Rammel 69) Diaz Arce [G 4, A 8]

5/18 @ New England W 0-0 (SO 4-2) DCU 6-3-0 Simpson (Causey 90) Vaudreuil Pope Agoos Iroha Williams Maessner (Marsch 80) Harkes Etcheverry Rammel (Kelderman 69) Sanneh

6/14 @ New England W 1-0 I DCU 11-3-0 Gausey Pope Vaudreuil Williams Iroha Williams Kelderman (Peay 87) Kelderman (Peay 87) Maessner (Llamosa 83) Harkes (A 72) Rammel (Marsch 70 (A 72)) Sanneh (M 72)

7/19 @ Kansas City L 2-3 I DCU 13-6-0 Garlick Vaudreuil (Peay 52) Pope Llamosa Agoos Williams (A 30) Maessner (Kamler 65) Harkes (G 28) Kelderman (Marsch 80) Diaz Arce (G 30) Wagerle (A 28)

8/9 v. Los Angeles W 4-2 I DCU 16-8-0 Presthus Maessner Pope Gori [G 48] Sanneh [A 1,3] Harkes Iroha [G 3] (Williams 55) Etcheverry Moreno [G 1, PK 40] Wegerle [A 1, 3] (Kamler 72)

9/16 v. New England Wr.2-2 (SO 5-4) I DCU 20-9-0 Presthus (Garlick 90) Vaudreui (Maessner 72) Pope Jaurosa Gori Harkes (S 87) Sanneh Iroha (Kelderman 87) Etcheverry (A 87) Moreno Wegerle (Diaz Arce 46) NE: (DG 31) 4/26 v. San Jose L 22 (SO 0-2) I DCU 4-1-0 Causey Pope (Vaudreuil 59) Cruz Liamosa Agoos Williams Maessner Sanneh (Kelderman 83) Echeverry (A 23, A 9) Diza Arce (G 23, A 9) Moreno (G 9, A 23) (Bammel 60)

5/22 v. San Jose W 3-1 I DCU 7-3-0 Simpson Vaudreuil Pope [A 31] Agoos Iroha [A 31] (Peay 46) Williams [A 8] Sanneh Harkes [A 8] Etcheverry Moreno [G 8, PK 87] Diaz Arce [G 31] (Maessner 73)

6/21 @ Kansas City L 2-6 1 DCU 11-4-0 Causey Vaudreuil (Peay 62) Pope Agoos Iroha Williams Kelderman (Marsch 73) Maessner Harkes Diaz Arce (G 59) Sanneh (A 59)

7/25 V. Columbus W1-1 (SO 3-1) I DCU 14-6-0 Garlick Peay (Maessner 83 (A 89)) Pope Viroha Williams (Kelderman 86 (A 89)) Sanneh Harkes Etchevery (G 89) Diaz Arce Moreno (Wegerle 75)

8/16 @ Columbus Lo-2 I DCU 16:9-0 Presthus Llamosa (Kamler 80) Pope Agoos Goril (Vaudreuil 46) Williams (Kelderman 81) Sarineh Harkes Maessner Wegerle Diaz Arce

9/21 v. Tampa Bay L1-2 i DCU 20-10-0 Garlick Vaudreuii Pope [G 53] Llamosa Gori (Kelderman 84) Williams Maessner (Wegerle 74) Harkes Etcheverry [A 53] Moreno [A 53] Diaz Arce (Agoos 77) 9/26 @ Tampa Bay W 5-1 | DCU 21-10-0 Presthus Vaudreuii Llamosa Peay Gori (Agoos 46 [A 53]) Keldeman [G 61, A 64] Maessner Kamler [G 59] Marsch [G 5, 53; A 59] Wegerle Sanneh [G 64, A 53, 61] (Diaz Arce 70)

9/28 v. MetroStars L1-3 I DCU 21-11-0 Garlick Peay (Maessner 71) Pope Villiamos Agoos Williams Sanneh (Iroha 73) Harkes [A 62] (Wegerle 78) Etcheverry Moreno [G 62] Diaz Arce [A 62]

1997 MLS CUP PLAYOFFS

10/5 v. New England W 4-1 I Game 1 Garlick Vaudreuil [A 13, 65] Pope Juancsau [Gori 71] Agoos Williams [A 65, 76] Sanneh [A 56, 76] Harkes (Maessner 69) Etcheverry [A 56] Moreno [G 65, 76; A 13] (Iroha 78) Wegerle [G 13, 56] 10/8 @ New England W1-1 (SO 4-3) I Game 2 Garlick (Presthus 90) Voudreuil (Iroha 89) Pope Jamosa Agoos Williams (G 53) (Kelderman 88) Sanneh Harkes (A 53) Etcheverry (A 53) Moreno Wegerle (Diaz Arce 54)

1997 U.S. OPEN CUP

9/6 @ Hershey Wildcats W 0-0 (FK-22) I Third Round Garlick (Presthus 119) Maessner Pope Agoos Gori Kelderman (Williams 60 [E 112]) Marsch (Kamet6) Iroha Marsch (Sanneh Moreno Wegerle 8/19 v. Tampa Bay W 2-0 I Quarterfinal Garlick Vaudreuil (A 56) Pope Liamosa Agoos Kelderman (Kamler 80) Sanneh (A 89) Maessner Harkes (A 89) Marsch (Iroha 67 (G 89)) Wegerle [G 56]

1997 CONCACAF CHAMPIONS' CUP

8/13 v. United Petrotrin W 1-0 I Quarterfinal Garlick Vaudreuil Liamosa Agoos Gori (Pope 59) Williams (A 84] Sanneh Harkes Etcheverry (G 84] Wegerle (A 84] Diaż Arce (Marsch 90) Diaż Arce (Marsch 90) 8/22 v. Los Angeles L0-1 I Semifinal Presthus Vaudreuil (Kamler 76) Pope Agoos Maessner (Etcheverry 46) Kelderman (Moreno 46) Williams Iroha Harkes Diaz Arce Sanneh 8/24 v. CD Guadalajara D 2-2 1 Third Place Match Garlick Vaudreuil Peay (Liamosa 75) Agoos Gori (Kamler 88) Williams (A 90) Waessner (Iroha 64 [G 90)) Sanneh Etcheverry (A 41, 90) Moreno (A 41) Diaz Arce [G 41]

10/12 v. Columbus W 3-2 | Game 1

Sanneh [G 9, 45] (Iroha 60) Maessner [A 9, 45] Harkes [A 45]

9/3 @ San Francisco Bay Seals

W 2-1 | Semifinal Garlick

Sanneh (Maessner 59) Harkes

Etcheverry [A 62] Diaz Arce [G 62] Moreno [PK 2, A 62]

(Wegerle 71)

Vaudreuil

Llamosa

Gori Williams

Peay

Vaudreuil [A 29]

Garlick

Pope Llamosa

Agoos Williams

Diaz Arce [G 29] Moreno [A 29] 10/15 @ Columbus W 1-0 1 Game 2 Garlick Vaudreuil (A 47) Pope Llamosa Agoos Williams Sanneh Harkes Etcheverry Moreno (A 47) Diaz Arce (G 47) (Maessner 84)

10/29 v. Dallas Lo-0 (PK 3-5) I Final Garlick (Presthus 120) Vaudreuil Peay Llamosa Gori Williams Sanneh (Iroha 46) Maessner (Kamler 75) Etcheverry Diaz Arce Moreno 10/26 v, Colorado W 2-1 1 MLS Cup Final Garlick Vaudreuil (A 37) Pope Llamosa Agoos Williams (A 68) Sanneh (G 68, A 37) Harkes (A 68) Etcheverry Diaz Arce Moreno (G 37)

6/17 @ Richmond Kickers W 4-2 Causey (Presthus 46) Vaudreuil (Care 46) Llamosa (Rammel 76, re-entry) Peay Williams Maessner [A 7] Thieman [G 7] Marsch Rammel (Kamler 60 [G 82]) Sanneh [PK 71, G 87] 6/26 @ Hershey Wildcats W 0-0 (4-3 PK) Causey (Presthus 46) Vaudreuil Liamosa Peay Iroha Williams Maessner (Marsch 46) Kamler (McKay 75) Kelderman (Thieman 46) Rammel Sanneh

1997 FRIENDLIES

 3/2 v. Nagoya Grampus Eight 3,
 1-31
 Tokyo, Japan
 V

 L1-31
 Tokyo, Japan
 V
 Causey
 V

 Causey
 L
 V
 Causey
 V

 Llamosa
 A
 V
 Cruz
 L

 Vaudreuil
 C
 V
 V
 V

 Moreno
 W
 W
 Maessner
 T

 Etcheverry
 E
 E
 Diaz Arce
 M

 Rammel (Kelderman 69)
 IF
 NAG: (OG 35)
 D

3/9 v. Instant-Dict F.C W 7-1 1 Hong Kong Gausey Pope (Imler 60) Agoos Liamosa (Maessner 71) Samneh (5 88) Williams Thieman (Marsch 74) Etcheverny Moreno (6 7, 36, 50) (Rammel 57 [G 73, 84)) Disz Aree (Espindola 78) (DFC: [OG 52] 5/16 v. Leeds United D 1-1 Causey Vaudreuil (Iroha 46) Pope Agoos Peary Keiderma [A 89] Sanneh [G 89] Harkes Kilosevry (Walassner 46 [A 89]) Ercheverry (Williams 46) Marsch Rammel (Thieman 78)

DATE 03/02/1997 03/09/1997 03/21/1997 03/29/1997	OPPONENT at Nagoya Grampus & at Instant-Dict FC & at Jacksonville & at Los Angeles		SCORE 1-3 7-1 2-0 1-0 (SO)	26,842 - -	W-L-T - - 1-0-0	POS	. PTS - - 1	NOTES: DC: own goal (35); NAG: Torres (80) Okayama (85) Stojkovic (87) DC: Moreno (7,36,50) own goal (52) Rammel (73,84) Sanneh (88); IDFC: Muir (43) DC: Marsch, Etcheverry
04/05/1997 04/12/1997 04/19/1997 04/26/1997	MetroStars at Colorado at MetroStars San Jose	W W L	2-1 5-2 2-1 2-3	28,749 4,434 26,322 24,775	2-0-0 3-0-0 4-0-0 4-1-0	1 2 1 1	4 7 10 10	DC: Pope (40) Moreno (89); MET: De Avila (77) DC: Diaz Arce (9,266,48) Moreno (76); COL: C. Henderson (29) Vermes (38) DC: Diaz Arce (4) Moreno (8); MET: Savarese (45) DC: Moreno (9) Diaz Arce (23); SJ: Baicher (67,78)
05/02/1997 05/04/1997 05/10/1997 05/16/1997		U L L T	2-0 2-3 2-3 1-1	21,424 12,166 15,493 10,704	5-1-0 5-2-0 5-3-0	1 1 T1	13 13 13	DC: Moreno (38,80) DC: Agoos (5) Moreno (88); DAL: own goal (33) Kreis (76) DC: Diaz Arce (50) Pope (75); DAL: Washington (2) Kreis (88) DC: Sanneh (99); LU: Lilley (19)
05/18/1997 05/22/1997 05/29/1997 06/01/1997 06/07/1997	at New England San Jose at Columbus at San Jose Colorado	W W W W	1-0 (SO) 3-1 3-2 3-2 5-0	12,214 12,299 14,071 16,790		T1 1 1 1	14 17 20 23 26	DC: Morono (8,87) Diaz Arce (31); SJ: Wynalda (77). DC: Hartse (9) Morono (17) Maessner (81); CJ: E. Farrell (6) Marino (75) DC: Rammel (2) Kelderman (39) Sannah (86); SJ: Lozzano (21) Doyle (86) DC: Hartse (28) Sannah (31) Heav (65) Williams (66) Marsch (63)
06/07/1997 06/14/1997 06/17/1997 06/21/1997 06/26/1997	at New England at Richmond at Kansas City at Hershey &	W W L W	5-0 1-0 4-2 1-6 0-0 (4-3)	26,313 7,518 10,124	11-3-0 -	1	20 29 - 29 -	Dc. Parkes (26) sainlent (31) reay (55) Williams (56) Williams (56) Williams (57) C. Sannell (7) Sannel (PC 71, 87), Kamler (82); RIC: Cehverry (33), Davis (55) Dc. Thieman (7), Sannel (PC 71, 87), Kamler (82); RIC: Cehverry (33), Davis (55) Dc. Diaz Arce (59), KC: Wright (21) Klopas (48) Chung (56) Preki (71) Bowers (83) Rodriguez (87)
07/04/1997 07/06/1997 07/12/1997 07/19/1997	at Dallas Tampa Bay at Los Angeles at Kansas City	W W L	3-2 3-2 1-3 2-3	16,089 18,126 21,874 10,149	12-4-0 13-4-0	1 1 1	32 35 35 35	DC: troha (2) Sanneh (23) Diaz Arce (74): DAL: Peinado (4) Damian (54) DC: Maessner (E5) Wegeler (66) troha (80): TE: Lassiret (15) Gilmar (44) DC: Williams (56): LA: Armas (9) Hurtado (27) Welton (78) DC: Harkes (28) Diaz Arce (30); KC: Chung (11, 15) Takawira (49)
07/25/1997 07/27/1997 07/30/1997 08/02/1997	at MetroStars Columbus Columbus	Ŵ L W L	2-1 1-2 4-2 2-3	18,140 20,104 11,504 16,769	14-6-0 14-7-0 15-7-0	1 1 1 1	36 36 39 39	DC: Etcheverry (89); CLB: Marino (76) DC: Harkse (60); MET: Savarese (71) De Avila (82) DC: Diaz Arce (39.90) Moreno (43.62); CLB: Wood (4) Marino (73) DC: Diaz Arce (26) Wegarle (52); CCDL: C Henderson (10) Patino (61)
08/06/1997 08/09/1997 08/13/1997 08/16/1997	Hershey % Los Angeles United Petrotrin * at Columbus	W W W L	0-0 (3-2) 4-2 1-0 0-2	5,921 19,510 10,063 15,355	- 16-8-0	1	- 42 - 42	C: Moreno (0,40) Iroha (3) (coi (48); LA: Welton (20) Karapetyan (58) DC: Etchevery (84) CLE: Dooley (68) Marino (72)
08/19/1997 08/22/1997 08/24/1997 08/27/1997	Tampa Bay % Los Angeles * CD Guadalajara * New England	Ŵ L T W	2-0 0-1 2-2 3-2	3,527 16,568 8,282 9.675	- - - 17-9-0	5		DC: Wegerle (56) Iroha (89) L4: Jones (10) DC: Diaz Arce (41) Iroha (90); GUA: Acosta (55) Sanchez (PK 84) DC: Etchevery (39) Moreno (59) Diaz Arce (88); NE: Baba (43) McKinley (51)
08/31/1997 09/03/1997 09/13/1997 09/16/1997	Kansas City at San Francisco % at Tampa Bay New England	W W W	2-0 2-1 2-1 3-2	18,123 3,470 14,062 11,607	18-9-0 - 19-9-0	1 - 1 1	48 - 51 52	DC: Etchevery (22) Wegerle (77) DC: Moreno (PX 2) Dia: Arco (82); SF: White (84) DC: worn goal (3) Iroha (29); TB: George (8) DC: own goal (3) Harks (8) (7); NE: Moore (12,53)
09/21/1997 09/26/1997 09/28/1997 10/05/1997	Tampa Bay at Tampa Bay MetroStars New England \$	L W L W	1-2 5-1 1-3 4-1	14,586 16,326 9,686 12,540	20-10-0 21-10-0 21-11-0	1 1	52 55 55	DC: Pope [53]: TB: Vasquez [61] (čilmar (53) DC: Marsch (53) Kanler (53) Kolderman (61) Sanneh (64); TB: Prampin (28) DC: Moreno (62): MET: Kelly (57) Savarese (67) Joseph (70) DC: Wegerle (15,56) Moreno (65, 76); NE: Survis (59)
10/08/1997 10/12/1997 10/15/1997 10/26/1997	at New England \$ Columbus \$ at Columbus \$ Colorado \$	W W W	1-1 (SO) 3-2 1-0 2-1	11,820	-	-	-	DC: Villiams (53): NE: Moore (PK 72) DC: Sanneh (945) Diaz Arce (29); CLB: Farrell (57) Dooley (73) DC: Diaz Arce (47) DC: Moreno (37) Sanneh (68); COL: Paz (75)
10/29/1997	Dallas Burn %	L	0-0 (3-5)	9,776	-	-	-	•

COMPETITION KEY

- JMMPEITION KEY
 InterAmerican Cup

 CONCACAF Champions League
 \$
 MLS Cup Playoffs

 Copa Nissan Sudamericana
 #
 SuperLiga

 Friendly
 %
 U.S. Open Cup
 @
- & Friendly FC Giants Cup +

Λ

1997 LEAGUE STANDINGS

EASTERN CON TEAM D.C. United Tampa Bay	IFERI W 21 17	ENCE L 11 15	PTS 55 45	GF 70 55	GA 53 60	SOW 4 3	STREAKS Lost 1	LAST 10 6-4 5-5
Columbus New England	15 15	17 17	39 37	42 40	41 53	3 4	Won 2 Won 2	6-4 3-7
MetroStars	13	19	35	43	53	2	Won 1	6-4
WESTERN CO	NFER	ENC	E					
TEAM Kansas City Los Angeles Dallas Colorado San Jose	W 21 16 16 14 12	L 11 16 16 18 20	PTS 49 44 42 38 30	GF 57 55 55 50 55	GA 51 44 49 59 59	SOW 7 2 3 2 3	STREAKS Lost 1 Won 6 Lost 2 Won 1 Lost 2	LAST 10 6-4 7-3 4-6 4-6 5-5

HISTORY

1997 MLS STATISTICS (21-11-0, 55 PTS.)

UNF 9 21 20 6 17 17 5 5 10 15 23 19 16 7	POS F F M M F F M M M D M M M M	PLAYER Jaime Moreno Raul Diaz Arce Tony Sanneh John Harkes Roy Wegerle (TOT) Roy Wegerle (DC) Ben Iroha (TOT) Ben Iroha (TOT) Marco Etcheverry Jesse Marsch Eddie Pope John Maessner Richie Williams Kris Kelderman	GP 20 22 29 25 31 17 21 17 20 11 29 32 30 24	GS 20 20 28 23 10 18 15 19 1 29 20 29 9	MIN 1725 1790 2274 2066 1931 1391 1104 1695 233 2513 2008 2606 910	G 16 15 5 5 5 3 4 4 3 3 2 2 2	A 8 6 11 9 4 3 5 5 11 3 2 9 9 4	SHT 66 68 39 43 35 22 17 14 45 5 12 32 22 11	SOG 46 45 19 18 20 14 6 6 19 3 4 18 8 6	FC 30 21 42 19 47 20 34 23 20 8 17 11 56 8	FS 40 19 41 26 21 10 14 14 54 1 24 22 39 10	OFF 19 32 10 17 55 28 1 1 1 1 0 1 5 3 0	CK 0 1 65 39 27 2 0 74 0 0 1 2 8	C 2 0 6 3 1 3 4 0 0 2 3 1	E 0 0 0 0 0 1 1 1 0 0 0 0
7 12	M D	Kris Kelderman Jeff Agoos	24 29	9 27	910 2412	2	4	11 14	6 9	8 32	10 36	0	8 9	1 1	0
14	F	*Steve Rammel	11	9	776	1	1	16	11	16	12	14	õ	1	õ
11	D	Mario Gori	8	8	609	1	0	5	4	6	7	3	0	3	0
8	M	Brian Kamler	5	1	161	1	0	5	3	1	2	1	0	0	0
4	D	Clint Peay	13	8	814	1	0	6	3	12	7	1	0	1	0
24	D	David Vaudreuil	25	19	1790	0	2	4	2	21	18	2	0	0	0
3	D GK	*Arnold Cruz	5 14	5 13	450	0	1	2	1	3	6 5	0	0	0	0
1 26	GK	Scott Garlick *Jeff Causey	6	5	1171 451	0	0	0	0	1	5	0	0	0	0
20 18	D	Carlos Llamosa	25	20	451 1817	0	0	1	0	28	23	0	0	1	0
22	GK	Tom Presthus	7	7	629	0	0	0	0	0	3	0	0	0	0
2	GK	Mark Simpson	7	7	629	0	0	0	0	0	3	0	0	0	0
22	M	Joev Thieman	3	ó	58	õ	ő	0	0	2	0	õ	õ	õ	0
		ALS RECEIVED	0	0	00	2	0	0	0	-	0	0	0	0	0
	TEAM TO		32 32	32 32	2880 2880	70 53	88 62	432 413	239 210	397 423	423 397	149 203	187 148	36 49	2 1

GAME-WINNING GOALS: Jaime Moreno 5, Raul Diaz Arce 4, Tony Sanneh 2, Ben Iroha 2, Jesse Marsch 1, John Maessner 1, John Harkes 1, Marco Etcheverry 1

GAME-WINNING ASSISTS: Tony Sanneh 3, John Harkes 3, Eddie Pope 2, Marco Etcheverry 2, Raul Diaz Arce 2, Jeff Agoos 2, Steve Rammel 1, Jesse Marsch 1, John Maessner 1, Ben Iroha 1

PENALTY KICK GOALS/ATTEMPTS: Jaime Moreno 5-5, Raul Diaz Arce 2-3, John Harkes 1-1

D.C. UNITED INDIVIDUAL GOALKEEPING

UNF	POS	GOALKEEPER	GP	GS	MIN	SHTS	sv	GA	GAA	PG	PA	w	L	т	SO
2	GK	Mark Simpson	7	7	629	35	27	7	1.00	3	3	4	2	0	3
1	GK	Scott Garlick	14	13	1171	82	57	22	1.69	0	0	9	5	0	2
22	GK	Tom Presthus	7	7	629	49	31	13	1.86	0	1	4	2	0	0
26	GK	*Jeff Causey	6	5	451	44	30	11	2.20	0	1	4	2	0	1
		TOTALS IENT TOTALS	32 32	32 32	2880 2880	210 239	145 159	53 70	1.66 2.19	3 8	5 9	21 11	11 21	0 0	6 3

* = Played with other teams in 1997. Only D.C. United statistics listed here.

1997 POSTSEASON STATISTICS

UNF	POS	PLAYER	GP	GS	MIN	G	Α	SHT	SOG	FC	FS	OFF	СК	С	Е
9	F	Jaime Moreno	5	5	438	3	3	16	8	9	18	3	0	1	0
20	M	Tony Sanneh	5	5	420	3	3	8	5	10	6	2	0	1	0
21	F	Raul Diaz Arce	4	3	300	2	0	10	6	7	4	11	0	0	0
17	F	Roy Wegerle (TOT)	2	2	144	2	0	3	2	0	0	5	0	0	0
17	F	Roy Wegerle (DC)	2	2	144	2	0	3	2	0	0	5	0	0	0
16	M	Richie Williams	5	5	448	1	3	5	3	10	6	0	0	0	0
24	D	David Vaudreuil	5	5	449	0	5	1	0	7	4	1	0	0	0
6	M	John Harkes	5	5	429	0	3	10	4	7	9	3	6	0	0
10	M	Marco Etcheverry	4	4	360	0	2	7	5	1	8	3	27	0	0
19	M	John Maessner	3	1	117	0	2	3	1	0	1	0	0	0	0
12	D	Jeff Agoos	5	5	450	0	0	7	1	10	6	2	1	0	0
1	GK	Scott Garlick	5	5	449	0	0	0	0	1	5	0	0	1	0
11	D	Mario Gori	1	0	19	0	0	0	0	0	0	0	0	0	0
5	M	Ben Iroha (TOT)	3	0	43	0	0	2	2	0	3	0	0	0	0
5	M	Ben Iroha (DC)	3	0	43	0	0	2	2	0	3	0	0	0	0
7	M	Kris Kelderman	1	0	2	0	0	0	0	0	0	0	0	0	0
18	D	Carlos Llamosa	5	5	431	0	0	0	0	10	4	0	0	1	0
23	D	Eddie Pope	5	5	450	0	0	1	1	11	8	1	0	0	0
22	GK	Tom Presthus	1	0	1	0	0	0	0	0	0	0	0	0	0
	TEAM 1	TOTALS	5	5	460	11	21	73	38	83	82	31	34	4	0
	OPPON	ENT TOTALS	5	5	460	5	5	62	33	82	83	28	27	10	2

GAME-WINNING GOALS: Tony Sanneh 2, Roy Wegerle 1, Raul Diaz Arce 1 GAME-WINNING ASSISTS: John Harkes 2, Richie Williams 1, David Vaudreuil 1, Tony Sanneh 1, Jaime Moreno 1, John Maessner 1, Marco Ercheverry 1

D.C. UNITED INDIVIDUAL GOALKEEPING

UNF 22	POS GK	GOALKEEPER Tom Presthus	GP 1	GS 0	MIN 1	SHTS 0	sv 0	GA 0	GAA 0.00	PG 0	PA 0	W 1	L 0	T 0	SO 0	OT REC 0-0-0
1	GK	Scott Garlick	5	5	449	33	26	5	1.00	1	1	4	0	0	1	0-0-0
	TEAM TOTALS OPPONENT TOTALS		5 5	5 5	460 460	33 38	26 25	5 11	0.98 2.15	1 0	1 0	5 0	0 5	0 0	1 0	0-0-0 0-0-0

4/6 @ San Jose L 0-1 | DCU 0-1-0 Causey Agoos Fazlagic Gori Lee Etcheverry Harkes Medved (Huwiler 71) Williams (Imler 87) Diaz Arce Suarez

5/5 @ Los Angeles L 1-3 I DCU 1-5-0 Causey Agoos Imler (Crawley 76) Peay Etcheverry Harkes Kamler Kelderman [A 28] (Medved 67) Williams Diaz Arce Rammel [G 28]

6/2 @ Colorado W 2-2 (SO 3-1) | DCU 4-7-0 Causey Agoos Gori Peay Vaudreuil (Imler 78) Etcheverry Kelderman (A 34) (Medved 80) Maessner (G 88] Sanneh Williams (A 34) Diaz Arce (G 34) (Mammel 70)

7/4 @ Dallas L1-1 (SO L3) | DCU 6-10-0 Simpson Agoos (A 61] Gori (Kanher 83) Imiler Harkes Medved (Kelderman 76) Sanneh Vaudreuil Williams Diaz Arce [G 61] Rammel (Maessner 55)

7/31 v. Kansas City L2-31 IDCU 9-12-0 Simpson Agoos Imiler Pope Vaudreuil Kelderman Kelderman (Etcheverry 45 [G 69]) Medved [G 9] (Maessner 64) Sanneh Williams Diaz Arce Rammel (Kanler 74)

8/21 @ MetroStars W-32 | DCU 12-14-0 Simpson Agoos [A 34] Goin Peay Pope [A 77] Etcheverry [G 45, A 34, 77] (Medved 87) Harkes Sanneh [A 45] Williams [G 34] Diaz Arce [G 77, A 45] (Vaudreuil 89) Moreno (Kelderman 78) 4/13 @ Columbus L0-4 I DCU 0-2-0 Causey Agoos Gori (Wescott 66) Imler Lee (Fazlagic 44) Etcheverry Harkes Huwiler Medved Williams Diaz Arce (Marsch 58)

5/12 v. MetroStars L 1-1 (SO 1-2) | DCU 1-6-0 Causey Agoos Huwiler Peay Peay Etchevery Harkes [G 11] Sanneh [A 11] (Medved 54) Williams Diaz Arce Suarez (Crawley 70)

6(5 v. San Jose W 3-1 I DCU 5-7-0 Causey Agoos (A 49) Peay Pope Vaudreuil Etcheverry (A 36) (Maessner 68) Harkes (A 23) Sanneh Williams Diaz Arce (G 23) Rammel (G 36, 49; A 23) (Kelderman 87)

7/7 v. Dallas W 6-1 I DCU 7-10-0 Causey Agoos [A 63] Gori [A 77] Imiler Vaudreuil Harkes [A 18] (Marsch 77) Medved (Maessner 45) Sanneh [A 48] Williams (Kelderman 72) Diaz Arce [G 3, 48, 61, 63] Rammel [G 18, 77; A 3]

8/4 v. Kansas City L 2-4 I DCU 9-13-0 Simpson Agoos Imiler Peay Pope (Gori 45 (G 47)) Etcheverry Maessner (A 47) Medved (Harkes 45) Sanneh (A 47) Williams Diaz Aroe (PK 32) (Rammel 83)

8/25 v. Tampa Bay Wr 3-0 I DCU 13-14-0 Simpson Gori Peay Pope Etcheverry (A 25, 81] Harkes Sanneh (A 81] Williams (Kamler 83) Moreno (G 29, A 25] (Kelderman 67 (G 81)) Rammel (G 25) (Mołeved 72) 4/20 v. Los Angeles L 1-2 I DCU 0-3-0 Causey Agoos Gori (Kamler 45) Peay Harkes Medved [A 7] (Marsch 61) Wescott (Imler 78) Williams [A 7] Diaz Arce [G 7] Rammel

5/15 v. Columbus W 5-2 I DCU 2-6-0 Causey Agoos Huwlier (Kamler 44 [A 53]) Peay Pape Harkes [A 28] Maessner (Etcheverry 44 [A 48, 67, 70]) Sanneh Williams Diaz Arce [G 67, 70] Rammel [G 28, 48, 53; A 67] (Crawley 76)

6/20 @ Kansas City L1-5 I DCU 5-8-0 Causey (Simpson 45) Agoos (Imler 45) Gori Vaudreuil Etcheverry [A 42] (Medved 70) Gelnovatch Harkes Sanneh [G 42] Williams Diaz Arce (Kelderman 45) Rammel

7/12 v. Tampa Bay W 1-0 I DCU 8-10-0 Simpson Agoos Gori Imler Etcheverry [G 72] Harkes (Medved 45) Sanneh Williams Diaz Arce Rammel (Maessner 71 [A 72])

8/7 @ Tampa Bay W 3-1 I DCU 10-13-0 Causey Agoos Gori Peay Pope Ercheverry (A 4, 45) Harkes (Medved 81) Sanneh Williams Diaz Arce (G 45, 87; A 4) Moreno (G 4) (Rammel 75)

8/29 @ Colorado W 2-1 J DCU 14-14-0 Simpson (Causey 45) Agoos (A 49) Gori Peay Pape Harkes (A 3) Medved (G 3) (Kelderman 66) Sanneh (A 49) Williams Dilaz Arce Rammel (G 49) (Maessner 73) 4/27 @ New England L 1-1 (SO 2-3) I DCU 0-4-0 Causey Agoos Imiler Peay Pape Harkes Keiderman [A 69] Keiderd (Kamler 87) Williams [A 69] Diaz Arce [G 69] Rammel (Crawley 66)

5/18 @ Dallas L2-3 I DCU 2-7-0 Causey Agoos IG 01] Imler Peay Harkes Maessner (Etcheverry 44 [A 65, 90]) Sanneh [G 65] (Gori 80) Williams Diaz Arce (Crawley 80) Rammel

6/23 @ San Jose L1-2 | DCU 5-9-0 Simpson Vaudreuil Eicheverry Gelnovatch (Gori 45 [A 50]) Harkes Kelderman Sanneh [A 50] (Maessner 71) Diaz Arce [G 50] Bammel

7/20 @ New England L 0-2 I DCU 8-11-0 Simpson Gori (Maessner 70) Imler Vaudreuil Etcheverry Harkes Sanneh Williams Diaz Arce [E 36] Rammel (Medved 45)

8/10 @ Columbus L2-3 I DCU 10-14-0 Causey Agoos Gori Pope Vaudreuil (Medved 78) Harkes [A 27] Maessner (Kelderman 63) Sanneh (Rammel 78) Williams [A 31] Diaz Arce [G 31] Moreno [G 27]

9/6 v. MetroStars L 1-2 l DCU 14-15-0 Simpson Agoos (Maessner 63) Gori Peay Pope Etchevery Harkes [A 50] Medved (Kamler 73) Sanneh [G 50] Moreno Rammel 5/1 v. Dallas Wr 3-1 I DCU 1-4-0 Causey Imiler Kamler Peavyerry [G 53] Harkas [A 63] Kelderman Williams Diaz Arce [PK 15] Rammel [G 63] (Huwiler 86)

5/30 @ MetroStars W 2-1 I DCU 3-7-0 Causey Agoos Gor [A 32] Imler (Peay 37) Pope Etcheverry (A 19, 32] Harkes Kelderman (Maessner 72) Williams Rammel [G 19] (Medved 83) Sanneh [G 32]

6/30 v. New England W/3-1 I DCU 69-0 Simpson Agoos Gori (Kamler 69) Imiler Etcheverity Harkes (G 89, A 82) Harkes (G 89, A 82) Medved (Maessare 62) Williams Diaz Arce (G 82) Rammel (G 1) (Sanneh 62)

7/28 v. Columbus W/2-0 I DCU 9-11-0 Simpson Agoos Gori (Kamler 52) Imiler Vaudreuil Etcheverry (Marsch 72 [G 83]) Kelderman Medved Sanneh [A 1] Williams Rammel [C 1] (Maessner 66)

8/18 v. Los Angeles W 2-1 I DCU 11-14-0 Simpson Gori Peay Pope [G 57] Etcheverry [A 3, 57] Harkes [G 3] Sanneh Williams Diaz Arce Moreno (Kelderman 80)

9/14 @ Tampa Bay L 0-2 I DCU 14-16-0 Causey Agoos Gori Peay (Maessner 82) Pope Etcheverry Harkes Sanneh (Medved 71) Williams Diaz Arce Moreno (Rammel 62) 9/17 v. New England W 3-2 I DCU 15-16-0 Causey Peay Peay Pope [G 58] Etcheverry [A 58, 89] Harkes Sanneh (Maessner 45) Williams Diaz Arce [G 62, 89] Moreno [A 62, 89] (Medved 89) 9/21 v. Colorado W(3-1 I DCU 16-16-0 Simpson Agoos Gori Pope Vaudreuil (A 22) Etcheverry Harkes (Kaessner 61) Medved (G 32) Williams (A 32) (Kelderman 73) Diaz Arce (G 22, PK 23) Moreno (Rammel 69)

1996 MLS CUP PLAYOFFS

9/24 @ MetroStars L 2-2 (SO 5-6) | Game 1 Simpson (Causey 89) Agoos Gori Peay Pope Etcheverry [A 56] Harkes Maesner (Sanneh 62) Williams Diaz Arce [G 24, A 56] Moreno [G 56] 9/27 v. MetroStars W 1-0 I Game 2 Simpson Gori Peay Pope Etcheverry [G 72] (Sanneh 80) Harkes (Vaudreuil 84) Maessner (Medved 57) Williams Diaz Arce Moreno [A 72] 10/2 v. MetroStars W 2-1 I Game 3 Simpson Gori Peap Pope Ercheverny (Vaudreuil 89) Harkes Maessner (Medved 69) Williams Diaz Arce [FK 89] Rammel [G 67] (Sanneh 76) 10/10 v. Tampa Bay W/4-1 I Game 1 Simpson Gori Peay IA 54] (Vaudreuil 70) Pope Etcheverry (Sanneh 76) Harkes [A 36, 60] Maessner (Medved 72) Williams Diaz Arce [G 36, 58, 60] Bammel [G 11] 10/12 @ Tampa Bay W 2-1 I Game 2 Simpson Agoos Gori Pope Vaudreuil Etcheverry Harkes Maessner (Medved 73) Williams [G 49, A 82] Diaz Arce [G 82] Moreno (Sanneh 82)

10/20 v. Los Angeles W 3-2 OT I MLS Cup Final Simpson Agoos Gori (Medved 70 [G 81]) Peay Pope [G 94] Ercheverry [A 73, 94] Harkes Maessner (Sanneh 59 [G 73]) Diaz Arce Moreno

1996 U.S. OPEN CUP

9/4 v. Carolina Dynamo Charlottesville, VA W 2-0 I Quarterfinal Causey Quarterfinal Vaudreuil Peav Agoos [A 50] Gon (Kamler 85) Medved (Imler 75) Kelderman (Maessner 64) Williams [E 89] Harkes [A 83] Sanneh [A 83] Rammel [C 50, 83]

10/27 @ Dallas W/2-0 I Semifinal Simpson Peay Agoos Pope Etcheverry (A 12) (Rammel 86) Medved (Imler 73) Gori Moreno [G 12, 82] Sanneh Diaz Arce

1996 FRIENDLIES

9/10 v, Luis Angel Firpo W 2-1 Causey Vaudreuil Imler Peay Gori (Kamler 72) Williams Medved (Sanneh 85) Maessner (G 81) Etcheverry [A 81] Diaz Arce Moreno (Rammel 61) LAF: [OG 28] 10/30 v. Rochester Raging Rhinos W 3-0 1 Final Simpson Peay (Vaudreuil 46) Pope [G 63] Agoos (Imler 71) Gori Williams [A 63] Maessner (Sanneh 46 [A 63, 89]) Harkes (Kamler 66) Etchevery Diaz Arce [G 45] (Rammel 74) Moreno [G 89]

1996 SCHEDULE AND RESULTS

DATE	OPPONENT		SCORE		W-L-T		PTS	
04/06/1996	at San Jose	L		31,683	0-1-0		0	SJ: Wynalda (88)
04/13/1996	at Columbus	Ļ.	0-4 1-2	25,266	0-2-0	T3	0	CLB: own goal (18) McBride (29,86) Marino (48)
04/20/1996 04/27/1996	Los Angeles at New England	L	1-2	35,032 32,864	0-3-0 0-4-0	T4 T4	ő	DC: Diaz Arce (7); LA: Cienfuegos (21) Salcedo (72) DC: Diaz Arce (69); NE: Aunger (78)
05/01/1996	at New England Dallas	Ŵ	3-1	32,864	1-4-0	4	3	DC: Diaz Arce (69); NE: Aunger (78) DC: Diaz Arce (15) Etcheverry (53) Rammel (64); DAL: Rodriguez (43)
05/05/1996	at Los Angeles	L	1-3	20.471	1-4-0	4	3	DC: Diaz Arce (15) Etcheveny (53) Rammei (64); DAL: Rodriguez (43) DC: Rammel (28); LA: Vasquez (42) Hurtado (53) Salcedo (71)
05/12/1996	MetroStars	ĩ	1-2	14,722	1-6-0	4	3	DC: Hartes (11): MET: Savarese (64)
05/12/1996	Columbus	Ŵ	5-2	7.422	2-6-0	3	6	DC: Harkes (11); ME1: Savarese (64) DC: Rammel (28.48.53) Diaz Arce (67.70); CLB: McBride (76) Paz (85)
05/18/1996	at Dallas	i	2-3	23.251	2-7-0	3	6	DC: Sanneh (65) Agoos (90); DAL: Kreis (40,82) Sanchez (88)
05/30/1996	at MetroStars	Ŵ	2-3	25.322	3-7-0	T2	9	DC: Samel (19) Sanneh (32): MET: Wood (27)
06/02/1996	at Colorado	Ŵ	3-2	8.517	4-7-0	2	10	DC: Diaz Arce (34) Maessner (88); COL: Trittschuh (67) Harbor (77)
06/05/1996	San Jose	Ŵ	3-1	15.845	5-7-0	2	13	DC: Diaz Arce (23) Rammel (36.49): SJ: Butler (68)
06/20/1996	at Kansas City	L	1-5	9.458	5-8-0	2	13	DC: Sanneh (42): KC: Preki (6) Takawira (28,54) Chung (30) Sorber (35)
06/23/1996	at San Jose	Ľ	1-2	14.088	5-9-0	2	13	DC: Diaz Arce (50): SJ: E. Espinoza (41) Baicher (66)
06/30/1996	New England	Ŵ	3-1	19,355	6-9-0	2	16	DC: Rammel (0) Diaz Arce (46) Harkes (89): NE: Naveda (38)
07/04/1996	at Dallas	Ľ	1-2	16,177	6-10-0	2	16	DC: Diaz Arce (61): DAL: Kreis (33)
07/07/1996	Dallas	Ŵ	6-1	11.244	7-10-0	2	19	DC: Diaz Arce (3.48.61.63) Rammel (18.77): DAL: Ashton (69)
07/12/1996	Tampa Bay	Ŵ	1-0	20.014	8-10-0	2	22	DC: Etcheverry (72)
07/20/1996	at New England	i' -	0-2	18.347	8-11-0	2	22	NE: Sawatzky (54.77)
07/28/1996	Columbus	Ŵ	2-0	11,173	9-11-0	2	25	DC: Rammel (0) Marsch (83)
07/31/1996	Kansas City	L	2-3	9.457	9-12-0	2	25	DC: Medved (9) Etcheverry (69); KC: own goal (19) Preki (32) Chung (64)
08/04/1996	Kansas City	L	2-4	12.356	9-13-0	2	25	DC: Diaz Arce (32) Gori (47): KC: Chung (16,59) Takawira (66,78)
08/07/1996	at Tampa Bay	W	3-1	6.476	10-13-0	2	28	DC: Moreno (4) Diaz Arce (45.87); TB: Lassiter (90)
08/10/1996	at Columbus	L	2-3	18,587	10-14-0	2	28	DC: Moreno (27) Diaz Arce (31); CLB: Iribarren (55) McBride (57) Paz (60)
08/18/1996	Los Angeles	W	2-1	24,536	11-14-0	2	31	DC: Harkes (3) Pope (56); LA: Hurtado (77)
08/21/1996	at MetroStars	W	3-2	20,416	12-14-0	2	34	DC: Williams (34) Etcheverry (45) Diaz Arce (77); MET: De Avila (26,65)
08/25/1996	Tampa Bay	W	3-0	15,804	13-14-0	2	37	DC: Rammel (25) Moreno (29) Kelderman (81)
08/29/1996	at Colorado	W	2-1	6,368	14-14-0	2	40	DC: Medved (3) Rammel (49); COL: Harbor (40)
09/04/1996	Carolina Dynamo %	W	2-0	1,829	-	-	-	DC: Rammel (50,83)
09/06/1996	MetroStars	L	1-2	8,053	14-15-0	2	40	DC: Sanneh (50); MET: De Avila (18) Joseph (30)
09/10/1996	at Luis Angel Firpo &		2-1	-	-	-	-	DC: OG (28), Maessner (81)
09/14/1996	at Tampa Bay	L	0-2	8,135	14-16-0		40	TB: Ralston (4) Lassiter (51)
09/17/1996	New England	W	3-2	7,360	15-16-0		43	DC: Pope (58) Diaz Arce (62,89); NE: Moore (39,78)
09/21/1996	Colorado	W	3-1	20,573	16-16-0		46	DC: Diaz Arce (27,53) Medved (32); COL: C. Henderson (90)
09/24/1996	at MetroStars \$	L	2-2 (SO)		-	-	-	DC: Diaz Arce (24) Moreno (56); MET: De Avila (38) Savarese (75)
09/27/1996	MetroStars \$	W	1-0	21,442	-	-	-	DC: Etcheverry (72)
10/02/1996	MetroStars \$	W	2-1	20,423	-	-	-	DC: Rammel (67) Diaz Arce (PK 89); MET: De Avila (86)
10/10/1996 10/12/1996	Tampa Bay \$	W	4-1 2-1	23,566 9.339	-	-	2	DC: Diaz Arce (36,58,60) Rammel (54); TB: Lassiter (42) DC: Williams (49) Diaz Arce (82); TB: Ralston (14)
10/12/1996	at Tampa Bay \$	W	3-2 (OT)		1	2		DC: Williams (49) Diaz Arce (52); TD: Maiston (14)
10/20/1996	Los Angeles \$ Dallas %	W	2-0	34,643 1,958	2	2		DC: Sanneh (73) Medved (81) Pope (94); LA: Hurtado (5) Armas (56) DC: Moreno (12,82)
10/27/1996	Bochester Bhinos %	W	3-0	7 234	2	2	2	DC: Noreno (12,82) DC: Diaz Arce (45) Pope (63) Moreno (89)
10/29/1996	Dallas Burn %	L	0-0(3-5)		1			DC. Diaz Arce (+3) Fupe (03) Moreno (89)
10/23/1997	Dallas Duffi %	L	0-0(3-5)	5,770	-	-	-	

- COMPETITION KEY
 CONCACAF Champions Cup
 ~
 InterAmerican Cup

 @ CONCACAF Champions League
 \$
 MLS Cup Playoffs

 ~ Copa Nissan Sudamericana
 #
 SuperLiga

 & Friendly
 %
 U.S. Open Cup

- - FC Giants Cup

1996 LEAGUE STANDINGS

EASTERN CONFERENCE										
TEAM	W	L	PTS	GF	GA	SOW	STREAKS	LAST 10		
Tampa Bay	20	12	58	66	51	1	Won 6	7-3		
D.C. United	16	16	46	62	56	1	Won 2	7-3		
MetroStars	15	17	39	45	47	3	Lost 1	4-6		
Columbus	15	17	37	59	60	4	Won 1	9-1		
New England	15	17	33	43	56	6	Lost 3	4-6		
-										
WESTERN CONFERENCE										
WESTERN CON	VFER	ENC	E							
WESTERN CON TEAM	NFER W	ENC	E PTS	GF	GA	sow	STREAKS	LAST 10		
			_	GF 59	GA 49	SOW 4	STREAKS Won 3	LAST 10 4-6		
TEAM	W	L	PTS							
TEAM Los Angeles	W 19	L 13	PTS 49	59	49	4	Won 3	4-6		
TEAM Los Angeles Dallas	W 19 17	L 13 15	PTS 49 41	59 50	49 48	4 5	Won 3 Lost 2	4-6 4-6		
TEAM Los Angeles Dallas Kansas City	W 19 17 17	L 13 15 15	PTS 49 41 41	59 50 61	49 48 63	4 5 5	Won 3 Lost 2 Lost 2	4-6 4-6 6-4		

1996 MLS STATISTICS (16-16-0, 46 PTS.)

UNF	POS	PLAYER	GP	GS	MIN	G	Α	SHT	SOG	FC	FS	OFF	СК	с	Е
21	F	Raul Diaz Arce	28	28	2351	23	2	100	49	32	26	35	1	6	1
14	F	Steve Rammel	26	20	1649	14	3	54	32	27	42	20	0	4	0
10	M	Marco Etcheverry	26	23	2144	4	19	51	30	36	50	4	77	7	0
20	M	Tony Sanneh	25	24	2047	4	8	32	19	55	20	5	1	4	0
6	M	John Harkes	29	28	2469	3	8	44	26	31	47	8	79	4	0
9	F	Jaime Moreno	9	9	700	3	3	21	9	14	17	8	2	0	0
13	M	Shawn Medved	27	13	1171	3	1	17	12	23	22	1	5	0	0
23	D	Eddie Pope	18	18	1575	2	1	12	4	14	13	0	0	2	0
12	D	Jeff Agoos	32	32	2805	1	5	19	7	24	43	0	10	4	0
16	M	Richie Williams	30	30	2570	1	5	29	8	49	38	5	8	5	1
11	D	Mario Gori	25	22	1925	1	3	10	7	31	26	3	6	3	0
7	M	Kris Kelderman	18	8	817	1	3	14	6	13	7	0	0	0	0
19	M	John Maessner	20	5	713	1	2	12	5	3	9	0	2	0	0
15	M	Jesse Marsch	4	0	92	1	0	1	1	0	0	0	0	0	0
8	M	Brian Kamler	12	3	470	0	1	4	2	4	3	0	1	0	0
24	D	David Vaudreuil	14	13	1147	0	1	4	3	12	4	0	0	0	0
26	GK	Jeff Causey	19	18	1620	0	0	0	0	0	0	0	0	2	0
22	F	Ben Crawley	5	0	82	0	0	1	0	2	2	0	0	1	0
3	D	Said Fazlagic	2	1	136	0	0	0	0	3	1	0	0	1	0
25	M	George Gelnovatch	2	2	135	0	0	0	0	1	4	0	0	0	0
18	M	Mike Huwiler	5	3	247	0	0	0	0	1	3	0	0	1	0
3	M	Erik Imler	19	15	1355	0	0	1	0	17	4	0	0	0	0
20	D	Thor Lee	2	2	134	0	0	0	0	2	2	0	0	1	0
4	D	Clint Peay	19	18	1665	0	0	6	2	22	15	0	0	2	0
2	GK	Mark Simpson	15	14	1260	0	0	0	0	0	1	0	0	0	0
9	F	Juan Suarez	2	2	160	0	0	4	1	1	3	0	0	0	0
12	M	Sterling Wescott	2	1	102	0	0	0	0	0	1	0	2	0	0
1	GK	Mile Miovac	0	0	0	0	0	0	0	0	0	0	0	0	0
	TEAM 1		32	32	2880	62	65	436	223	417	403	89	194	47	2
	OPPON	ENT TOTALS	32	32	2880	56	46	346	184	407	409	144	149	63	1

GAME-WINNING GOALS: Steve Rammel 6, Raul Diaz Arce 4, Marco Etcheverry 2, Tony Sanneh 1, Eddie Pope 1, Shawn Medved 1, GAME-WINNING ASSISTS: Marco Etcheverry 6, Tony Sanneh 2, Jaime Moreno 2, John Harkes 2, Richie Williams 1, Eddie Pope 1, John Maessner 1, Brian Kamler 1, Mario Gori 1, Jeff Agoos 1 PENALTY KICK GOALS/ATTEMPTS: Raul Diaz Arce 4-4

PENALI Y NICK GUALS/AI TEMPTS: Haui Diaz Arce 4-4

D.C. UNITED INDIVIDUAL GOALKEEPING

UNF	POS	GOALKEEPER	GP	GS	MIN	SHTS	sv	GA	GAA	PG	PA	w	L	т	SO
2	GK	Mark Simpson	15	14	1260	69	46	21	1.50	0	0	7	6	0	3
26	GK	Jeff Causey	19	18	1620	115	70	35	1.94	7	8	9	10	0	0
	TEAM TO		32	32	2880	184	116	56	1.75	7	8	16	16	0	3
	OPPONE	NT TOTALS	32	32	2880	223	134	62	1.94	4	4	16	16	0	4

1996 POSTSEASON STATISTICS

UNF	POS	PLAYER	GP	GS	MIN	G	Α	SHT	SOG	FC	FS	OFF	СК	С	E
21	F	Raul Diaz Arce	6	6	544	6	1	19	12	12	5	9	0	0	0
14	F	Steve Rammel	2	2	166	2	0	4	2	2	5	1	0	0	0
10	M	Marco Etcheverry	6	6	519	1	3	13	6	9	9	2	28	2	0
9	F	Jaime Moreno	4	4	355	1	1	9	3	5	10	1	4	1	1
16	M	Richie Williams	6	6	544	1	1	9	5	7	6	0	0	1	0
13	M	Shawn Medved	5	0	113	1	0	3	3	2	0	1	0	0	0
23	D	Eddie Pope	6	6	544	1	0	3	1	2	2	0	0	0	0
20	M	Tony Sanneh	6	0	109	1	0	1	1	2	2	1	0	0	0
6	M	John Harkes	6	6	538	0	2	6	6	7	14	3	11	0	0
4	D	Clint Peay	5	5	434	0	1	3	2	5	3	0	0	2	0
12	D	Jeff Agoos	6	6	544	0	0	2	0	1	12	0	0	1	0
26	GK	Jeff Causey	1	0	1	0	0	0	0	0	0	0	0	0	0
11	D	Mario Gori	6	6	520	0	0	0	0	5	9	0	0	1	0
19	M	John Maessner	6	6	392	0	0	12	3	4	1	4	0	0	0
2	GK	Mark Simpson	6	6	543	0	0	0	0	0	0	0	0	1	0
24	D	David Vaudreuil	4	1	117	0	0	0	0	2	3	0	0	1	0
	TEAM T	OTALS	6	6	540	14	9	84	44	65	81	22	43	10	1
	OPPON	ENT TOTALS	6	6	540	7	7	61	28	81	65	22	26	14	0

GAME-WINNING GOALS: Raul Diaz Arce 2, Steve Rammel 1, Eddie Pope 1, Marco Etcheverry 1 GAME-WINNING ASSISTS: Richie Williams 1, Clint Peay 1, Jaime Moreno 1, Marco Etcheverry 1 PENALTY KICK GOALS/ATTEMPTS: Raul Diaz Arce 1-1

D.C. UNITED INDIVIDUAL GOALKEEPING

UNF	POS	GOALKEEPER	GP	GS	MIN	SHTS	sv	GA	GAA	PG	PA	w	L	т	so	REC
26	GK	Jeff Causey	1	0	1	0	0	0	0.00	0	0	0	1	0	0	0-0-0
2	GK	Mark Simpson	6	6	543	28	21	7	1.16	0	0	5	0	0	1	1-0-0
	TEAM T		6	6	540	28	21	7	1.17	0	0	5	1	0	1	1-0-0
	OPPON	ENT TOTALS	6	6	540	44	30	14	2.33	1	1	1	5	0	0	0-1-0

от

ALL-TIME CUP RECORD

CONCACAF CHAMPIONS CUP

CONCACAF CHAMPIONS LEAGUE

DAIE	OPPONENT	RESULI	SCORE	ALL.	NOTES:
09/16/2008	Deportivo Saprissa	L	0-2	6,105	SAP: Centeno (32) Arrieta (52)
09/24/2008	at CD Marathon	L	0-2	-	CDM: Nunez (65) Norales (82)
10/01/2008	Cruz Azul	L	0-1	7,214	CA: Zeballos (56)
10/09/2008	at Deportivo Saprissa	Т	2-2	-	DC: Doe (6) Dyachenko (90+); SAP: Elizondo (82, 86)
10/21/2008	at Cruz Azul	L	0-2	-	CA: Vignieri (36) Elizondo (88)
10/29/2008	Marathon	L	4-2	7,156	DC: Doe (10) Janicki (61) ; CDM: Martinez (31) Berrios (46) Nunez (53) Chavez (68)
07/28/2009	CD L.A. Firpo	D	1-1	8,026	DC: Moreno (41); LAF: Benitez (26)
08/04/2009	at CD L.A. Firpo	D	1-1	-	DC: Gomez (42); LAF: Franco (39)
08/18/2009	at CD Marathon	L	1-3	3,658	DC: Emilio (48); CDM: Martinez (23) Palacios (83) Berrios (88)
08/26/2009	Toluca	L	1-3	8,834	DC: Pontius (47); TOL: Marin (5) Mancilla (79,85)
09/15/2009	at San Juan	W	1-0	-	DC: Gomez (14)
09/24/2009	CD Marathon	W	3-0	5,280	DC: Emilio (47,71) Moreno (55)
09/30/2009	San Juan	W	5-1	3,411	DC: Gomez (13,68) Fred (30) Khumalo (43,90); SJJ: Britto (83)
10/20/2009	at Toluca	D	1-1	-	DC: Pontius (6); TOL: Lopez (61)

COPA SUDAMERICANVA

DATE	OPPONENT	RESULT	SCORE	ATT.
09/13/2005	Universidad Catolica	Т	1-1	10,271
09/22/2005	at Univ. Catolica	L	2-3	10,000
09/26/2007	CD Guadalajara	W	2-1	21,022
10/02/2007	at CD Guadalajara	L	0-1	50,000

CONCACAF GIANTS' CUP

DATE	OPPONENT	RESULT		ATT.
04/04/2001	at Arnett Gardens FC	W	3-0	-
04/11/2001	Arnett Gardens FC	W	2-1	9.117
08/03/2001	CSD Comunicaciones	W	2-1	4,553
08/05/2001	Club America	1	0-2	3 127

INTERAMERICAN CUP

DATE	OPPONENT	RESULT	SCORE	ATT.
11/14/1998	Vasco da Gama	W	0-1	26,216
12/05/1998	Vasco da Gama		2-0	7,283

MLS CUP PLAYOFFS

NOTES: DC: Walker (81); CAT: Quinteros (48+) DC: Gomez (15,29); CAT: Quinteros (40,86) Conca (78) DC: Olsen (23) Simms (55); GUA: S. Santana (61) GUA: R. Morales (64)

NOTES: DC: Diaz Arce (39,66) Talley (59) DC: Talley (PK 30) Lisi (86); AG: Earl (23) DC: Moreno (26) Lisi (89); COM: Rivera (22) AMR: Mendoza (52) Valdez (70)

NOTES:

VAS: Felipe (69) DC: Sanneh (34) Pope (77)

Т	0-0	11,493
L	0-4	20,089
W	1-0	8,630
Т	1-1	21,455
L	0-1	19,552
L	0-1	17,834
Т	2-2	19,438
	T W T L L T	L 0-4 W 1-0 T 1-1 L 0-1

SUPERLIGA

DATE	OPPONENT	RESULT	SCORE	ATT.
07/25/2007	Monarcas Morelia	Т	1-1	13,335
07/29/2007	Club America	W	1-0	18,604
08/01/2007	at Houston	L	0-1	11,013
08/15/2007	at Los Angeles	L	0-2	17,223
07/12/2008	CD Guadalajara	L	1-2	22,453
07/15/2008	Atlante	L	2-3	12,122
07/19/2008	Houston	L	1-3	12,893

U.S. OPEN CUP

0.3.					
DATE	OPPONENT	RESULT	SCORE	ATT.	NOTES:
10/27/1996	Dallas	W	2-0	1.958	DC: Moreno (12.82)
10/30/1996	Rochester Rhinos	Ŵ	3-0	7.234	DC: Diaz Arce (45) Pope (63) Moreno (89)
06/26/1997	at Hershev	W (PK)	0-0(4-3)	6.332	-
08/06/1997	Hershev	W (PK)	0-0(3-2)	5.921	-
08/19/1997	Tampa Bay	W	2-0	3,527	DC: Wegerle (56) Iroha (89)
09/03/1997	at San Francisco	W	2-1	3.470	DC: Moreno (PK 2) Diaz Arce (62): SF: White (84)
10/29/1997	Dallas Burn	L (PK)	0-0(3-5)	9.776	-
08/04/1999	at Charleston	L	3-4(OT)	5.456	DC: Moreno (28) Albright (59) Wood (84); CH: Burke (12) Sewell (24) Ilarionov (87,100)
06/14/2000	Charleston	W	4-0	3.627	DC: Moreno (63) Diaz Arce (66,78,86)
07/26/2000	Rochester	W	3-0	3,186	DC: Albright (12,89) Moreno (59)
08/09/2000	Miami	L	2-3	3.864	DC: Moreno (42,65); MIA: own goal (5) Serna (43) Rooney (112+)
06/27/2001	New Jersev	W	8-0	3.200	DC: Albright (20) Conteh (28.39.49) Pope (38) Etcheverry (45) own goal (56) Alegria (74)
07/11/2001	Hershey	W	3-0	5,788	DC: Albright (35) Moreno (70) Quaranta (74)
07/24/2001	Richmond	W	2-1	8,439	DC: Conteh (58,86); RCH: Jeffrey (88)
08/22/2001	at New England	L	0-2	7,128	NE: Williams (9,40)
07/17/2003	Pittsburgh	W	2-1	3,073	DC: Petke (33) Kovalenko (44); PIT: Martins (74)
08/06/2003	Virginia Beach	W	1-0	2,870	DC: Stoichkov (97+)
10/01/2003	at MetroStars	L	2-3	3,791	DC: Ivanov (18) Cerritos (76); MET: Guevara (20,43) Wolyniec (88)
07/21/2004	Richmond	L	1-2	8,776	DC: Kuffour (81); RCH: Cephas (33,64)
08/03/2005	Richmond	W	3-1	8,412	DC: Adu (26) Gomez (PK 76,81); RCH: Cephas (68)
08/24/2005	FC Dallas	L	1-1(1-4)	4,258	DC: Gomez (47); FCD: Ruiz (94+)
08/01/2006	Columbus	W (OT)	2-1	4,774	DC: Moreno (22) Walker (93); CLB: Marshall (18)
08/23/2006	New York	W	3-1	8,637	DC: Gros (37) Walker (61,84); NY: Guevara (41)
09/06/2006	Chicago	L	0-3	5,153	CHI: Mapp (58) Carr (76,91+)
07/01/2008	Rochester Rhinos	W	2-0	2,752	DC: Burch (78,85)
07/08/2008	Chicago	W	2-1	4,118	DC: Doe (77), Namoff (99); CHI: Woolard (36)
08/12/2008	New England	W	3-1	6,796	DC: Emilio (4,81) Quaranta (48); NE: Germanese (34)
09/03/2008 04/22/2009	Charleston FC Dallas	W	2-1 2-0	8,212 5,163	DC: Emilio (4), Fred (50); CHR: Fuller (10)
05/20/2009	New York	Ŵ	2-0 5-3	5,056	DC: Fred (21) Barklage (66) DC: Pontius (8,52) Khumalo (18) Barklage (21) Fred (26); NY: Richards (44) Rojas (48,61)
06/30/2009		W	2-0	2.021	DC: Pontius (8,52) Knumaio (18) barkiage (21) Fred (26); NT: Richards (44) Rojas (48,61) DC: Gomez (74) NíSilu (90)
06/30/2009	Ocean City	W	2-0	2,021	
07/21/2009	Harrisburg City Rochester	W	2-1	2,137	DC: Khumalo (8) Jacobson (18); HCI: Paterson (64) DC: Moreno (41) Khumalo (82); ROC: Atieno (68)
09/02/2009	Seattle	L	1-2	2,457	DC: Simms (89); SEA: Montero (67) Levesque (86)
04/28/2010	FC Dallas	Ŵ	4-2	2.804	DC: Cristman (4, 59) Castillo (39) Najar (51); DAL: Guarda (52), McCarty (57)
06/02/2010	Real Salt Lake	Ŵ	2-1	3.074	DC: Emilio (75), Najar (106); RSL: Warner (81)
06/30/2010	Richmond	W	2-1	2,985	DC: Emilio (75), Najar (106); NSL: Warner (81) DC: Moreno (47), Quaranta (56)
07/21/2010	Harrisburg City	Ŵ	2-0	2,809	DC: Boskovic (1) Khumalo (47)
09/01/2010	Columbus	L	1-2	3.411	DC: Hernandez (13); COL: Iro (89) Schelotto (98)
03/01/2010	Columbus	L .	1-2	3,411	DC. Hemandez (15), COL. no (55) Schelotto (56)

DC: Stewart (10) Guerrero (37,50+) Marsch (67) DC: Gomez (77) DC: Gomez (66); NY: Altidore (70) NE: Twellman (4) CHI: Rolfe (14) DC: Simms (69) Gomez (74); CHI: Barrett (31) Rolfe (33)

NOTES: DC: Gomez (7); MOR: D. Martinez (79) DC: Dyachenko (12) HOU: Ching (60) LA: Beckham (27) Donovan (47) DC: Emilio (76); GUA: Arellano (24) Pineda (72) DC: Doe (28) Emilio (79); ATN: Fey (15,44) Bermudez (49) DC: Doe (76); HOU: Clark (12) Boswell (26) Holden (84)

ALL-TIME FRIENDLIES

001/01/936 att 0021/01/937 att 03/021/937 att 03/021/937 att 03/021/937 att 03/021/937 att 03/021/937 att 03/021/937 att 06/17/1937 att 06/17/1937 att 06/17/19387 att 07/06/1938 att 06/22/1939 att 06/22/1930 att 06/22/2001 att 06/22/2001 att 06/22/2003 btt 06/22/2004 btt 06/22/2004 btt 06/22/2004 btt 06/22/2004 btt 06/22/2004 btt 06/22/2004 btt	L Luis Angel Firpo L Luis Angel Firpo Nagoya Grampus Linstant-Dict FC Jacksonville Linstant-Dict FC Komson File/Immond L Kanasa Cruy Hampton Roads L Kanasa Cruy L Hampton Roads L Bermuad Nat'l Team Richmond do Junipal Richmond do Junipal Richmond do Junipal Richmond do Junipal Richmond do Junipal Richmond do Junipal Richmond Salvador Rochester Rhinos Richespal D Motagoal Gradien Bior Ford Salvador Gater Biorado Jonado Jonado Jonado Jonado Jonado Lingtham Forest D Motagoal Salvador L Gater Biorado Jon	L W W L W L T W T W W W W W W W U N L W L T T W	$\begin{array}{c} 2.1\\ 1.3\\ 7.1\\ 1.4\\ 2.0\\ 1.4\\ 2.0\\ 0.1\\ 2.2\\ 2.1\\ 0.4\\ 2.2\\ 0.1\\ 0.4\\ 2.2\\ 0.0\\ 0.0\\ 0.0\\ 0.0\\ 0.0\\ 0.0\\ 0.0$	ATT. 26,842 - 10,704 7,518 7,023 5,000+ 12,610 13,120 14,425 9,452 24,2569 14,425 9,452 24,2569 14,425 9,452 24,2763 11,273 4,000+ 12,273 4,000+ 12,273 4,000+ 12,273 4,000+ 12,273 4,000+ 12,273 4,000+ 12,273 4,000+ 12,273 4,000+ 12,273 4,000+ 12,273 4,000+ 12,273 4,000+ 12,273 4,000+ 12,273 4,000+ 12,273 4,000+ 12,273 12,273 4,000+ 12,273 12,273 4,000+ 12,273 12,273 4,000+ 12,273 12,273 12,273 12,273 12,273 12,273 12,273 12,273 12,273 12,273 12,273 12,273 12,273 12,273 12,273 12,273 12,273 12,273 12,273 14,275 12,273 12,275	NOTES: DC: OG (28), Maessner (81) DC: Ovin goal (35); NAG: Torres (80) Okayama (85) Stojkovic (87) DC: Wareno (7, 45, 50) ovin goal (52) Rammel (73, 84) Sanneh (88); IDFC: Muir (43) DC: Stamach, 188); ILLI'IIIIIIIIIIIIIIIIIIIIIIIIIIIIIIIII
08/09/2006 R/ 08/30/2006 at 03/09/2007 Cl 03/22/2008 at 08/09/2009 R/ 05/26/2010 A/ 06/19/2010 El	eal Madrid t Richmond D Motagua t Richmond leal Madrid C Milan I Salvador	T T W	1-1 0-0	66,830	DC: Eskandarian (25); MAD: Cassano (22) Game canceled due to lightning in 20th mnute

INDIVIDUAL LEADERS (ALL-TIME)

SOG

388

156

155

141

121

116

103

95 77

71

FC

436

389 352

295

223 209

173 170

164 163

FS

688

474 433 229

200

199

158

158

149

145

CAUT

56

23

21

6

4 4

4 3

32

СК 963 255

206

180

145

132

124

94

76 48

OFF

87

36

83 35

Abdul Thompson Conteh 30

John Harkes

EJECT

GAMES PLAYED PLA

GAMES PLAYED				
			SHOTS ON GOAL	
PLAYER	GP		PLAYER	GP
Jaime Moreno	329		Jaime Moreno	329 191
Ben Olsen	221 195		Marco Etcheverry Ben Olsen	191 221
Bryan Namoff Marco Etcheverry	195		Christian Gomez	124
Richie Williams	169		Raul Diaz Arce	68
Clyde Simms	153		Luciano Emilio	87
Eddie Pope	143		Santino Quaranta	138
Santino Quaranta	138		Roy Lassiter	67
Jeff Agoos	135		Alecko Eskandarian	81
Christian Gomez	124		Bobby Convey	89
Carey Talley	124		Dobby convey	00
			FOULS COMMITTED	
GAMES STARTED			PLAYER	GP
PLAYER	GS		Ben Olsen	221
Jaime Moreno	288		Jaime Moreno	329
Ben Olsen	200		Richie Williams	169
Marco Etcheverry	180		Bryan Namoff	195
Bryan Namoff	179		Carey Talley	124
Richie Williams	164		Marco Etcheverry	191
Eddie Pope	140		Geoff Aunger	74
Jeff Agoos	131		Brandon Prideaux	116
Clyde Simms	118		Brian Carroll	121
Christian Gomez	113		Eddie Pope	143
Santino Quaranta	110			
MINUTES PLAYED			FOULS SUFFERED PLAYER	GP
PLAYER	MIN		Jaime Moreno	329
Jaime Moreno	25277		Ben Olsen	221
Ben Olsen	17098		Marco Etcheverry	191
Marco Etcheverry	16305		Santino Quaranta	138
Bryan Namoff	16045		Jeff Agoos	135
Richie Williams	14597		Richie Williams	169
Eddie Pope	12228		Freddy Adu	87
Jeff Agoos	11696		Christian Gomez	124
Clyde Simms	10781		Bryan Namoff	195
Santino Quaranta	9972		Dema Kovalenko	77
Brandon Prideaux	9672			
			CAUTIONS (YELLOWS)	
GOALS			PLAYER	GP
PLAYER	GP	GOALS	Marco Etcheverry	191
Jaime Moreno	329	131	Ben Olsen	221
Christian Gomez	124	45	Bryan Namoff	195
Raul Diaz Arce	68	44	Richie Williams	169
Luciano Emilio	87	41	Jaime Moreno	329
Roy Lassiter	67	36 34	Carey Talley	124
Marco Etcheverry Ben Olsen	191 221	34 29	Christian Gomez Geoff Aunger	124 74
Santino Quaranta	138		Geon Aunger	
			Sontino Quaranta	
		23	Santino Quaranta	138
Alecko Eskandarian	81	20	Santino Quaranta Brian Carroll	138 121
Alecko Eskandarian Abdul Thompson Conter	81		Santino Quaranta Brian Carroll	121
Alecko Eskandarian	81 30	20 15	Santino Quaranta	121 (S)
Alecko Eskandarian Abdul Thompson Conter	81 30	20 15	Santino Quaranta Brian Carroll EJECTIONS (RED CARD PLAYER Jaime Moreno	121
Alecko Eskandarian Abdul Thompson Conteh Steve Rammel	81 30	20 15	Santino Quaranta Brian Carroll EJECTIONS (RED CARD PLAYER Jaime Moreno Marco Etcheverry	121 S) GP
Alecko Eskandarian Abdul Thompson Contel Steve Rammel ASSISTS PLAYER Jaime Moreno	81 30 37 GP 329	20 15 15 ASTS 102	Santino Quaranta Brian Carroll EJECTIONS (RED CARD PLAYER Jaime Moreno Marco Etcheverry Dema Kovalenko	121 GP 329 191 77
Alecko Eskandarian Abdul Thompson Contel Steve Rammel ASSISTS PLAYER Jaime Moreno Marco Etcheverry	81 30 37 GP 329 191	20 15 15 ASTS 102 101	Santino Quaranta Brian Carroll EJECTIONS (RED CARD PLAYER Jaime Moreno Marco Etcheverry Dema Kovalenko Bryan Namoff	121 GP 329 191 77 195
Alecko Eskandarian Abdul Thompson Contel Steve Rammel PLAYER Jaime Moreno Marco Etcheverry Ben Olsen	81 30 37 GP 329 191 221	20 15 15 ASTS 102 101 49	Santino Quaranta Brian Carroll EJECTIONS (RED CARD PLAYER Jaime Moreno Marco Etcheverry Dema Kovalenko Bryan Namoff Joshua Gros	121 GP 329 191 77 195 110
Alecko Eskandarian Abdul Thompson Contel Steve Rammel ASSISTS PLAYER Jaime Moreno Marco Etcheverry Ben Olsen Christian Gomez	81 30 37 GP 329 191 221 124	20 15 15 102 101 49 33	Santino Quaranta Brian Carroll EJECTIONS (RED CARD PLAYER Jaime Moreno Marco Etcheverry Dema Kovalenko Bryan Namoff Joshua Gros Carlos Llamosa	121 GP 329 191 77 195
Alecko Eskandarian Abdul Thompson Contel Steve Rammel ASSISTS PLAYER Jaime Moreno Marco Etcheverry Ben Olsen Christian Gomez Richie Williams	81 30 37 GP 329 191 221 124 169	20 15 ASTS 102 101 49 33 29	Santino Quaranta Brian Carroll EJECTIONS (RED CARD PLAYER Jaime Moreno Marco Etcheverry Dema Kovalenko Bryan Namoff Joshua Gros	121 GP 329 191 77 195 110
Alecko Eskandarian Abdul Thompson Contel Steve Rammel ASSISTS PLAYER Jaime Moreno Marco Etcheverry Ben Olsen Christian Gomez Richie Williams Santino Quaranta	81 30 37 GP 329 191 221 124 169 138	20 15 15 102 101 49 33 29 25	Santino Quaranta Brian Carroll EJECTIONS (RED CARD PLAYER Jaime Moreno Marco Etcheverry Dema Kovalenko Bryan Namoff Joshua Gros Carlos Llamosa 7 players tied with	121 GP 329 191 77 195 110
Alecko Eskandarian Abdul Thompson Contel Steve Rammel ASSISTS PLAYER Jaime Moreno Marco Etcheverry Ben Olsen Christian Gomez Richie Williams Santino Quaranta Tony Sanneh	81 30 37 GP 329 191 221 124 169 138 71	20 15 15 ASTS 102 101 49 33 29 25 25	Santino Quaranta Brian Carroll PLAYER Jaime Moreno Marco Etcheverry Dema Kovalenko Bryan Namoff Joshua Gros Carlos Llamosa 7 players tied with CORNER KICKS	121 GP 329 191 77 195 110 83
Alecko Eskandarian Abdul Thompson Contel Steve Rammel ASSISTS PLAYER Jaime Moreno Marco Etcheverry Ben Olsen Christian Gomez Richie Williams Santino Quaranta Tony Sanneh John Harkes	GP 329 191 221 124 169 138 71 83	20 15 15 ASTS 102 101 49 33 29 25 25 25 23	Santino Quaranta Brian Carroll EJECTIONS (RED CARD PLAYER Jaime Moreno Marco Etcheverry Dema Kovalenko Bryan Namoff Joshua Gros Carlos Llamosa 7 players tied with CORNER KICKS PLAYER	121 S) GP 329 191 77 195 110 83 GP
Alecko Eskandarian Abdul Thompson Contel Steve Rammel ASSISTS PLAVER Jaime Moreno Marco Etcheverry Ben Olsen Christian Gomez Richie Williams Santino Quaranta Tony Sanneh John Harkes Freddy Adu	GP 329 191 221 124 169 138 71 83 87	20 15 15 102 101 49 33 29 25 25 25 23 17	Santino Quaranta Brian Carroll PLAYER Jaime Moreno Marco Etcheverry Dema Kovalenko Bryan Namoff Joshua Gros Carlos Llamosa 7 players tied with CORNER KICKS PLAYER Marco Etcheverry	121 S) GP 329 191 77 195 110 83 GP 191
Alecko Eskandarian Abdul Thompson Contel Steve Rammel ASSISTS PLAYER Jaime Moreno Marco Etcheverry Ben Olsen Christian Gomez Richie Williams Santino Quaranta Tony Sanneh John Harkes Freddy Adu Jeff Agoos	GP 329 191 221 124 169 138 71 83 87 135	20 15 15 102 101 49 33 29 25 25 25 25 23 17	Santino Quaranta Brian Carroll EJECTIONS (RED CARD PLAYER Jaime Moreno Marco Etcheverry Dema Kovalenko Bryan Namoff Joshua Gros Carlos Llamosa 7 players tied with CORNER KICKS PLAYER Marco Etcheverry Christian Gomez	121 GP 329 191 77 195 110 83 GP 191 124
Alecko Eskandarian Abdul Thompson Contel Steve Rammel ASSISTS PLAVER Jaime Moreno Marco Etcheverry Ben Olsen Christian Gomez Richie Williams Santino Quaranta Tony Sanneh John Harkes Freddy Adu	GP 329 191 221 124 169 138 71 83 87	20 15 15 102 101 49 33 29 25 25 25 23 17	Santino Quaranta Brian Carroll EJECTIONS (RED CARD PLAYER Jaime Moreno Marco Etcheverry Dema Kovalenko Bryan Namoff Joshua Gros Carlos Llamosa 7 players tied with CORNER KICKS PLAYER Marco Etcheverry Christian Gomez Jaime Moreno	121 GP 329 191 77 195 110 83 GP 191 124 329
Alecko Eskandarian Abdul Thompson Conter Steve Rammel ASSISTS PLAYER Jaime Moreno Marco Etcheverry Ben Olsen Christian Gomez Richie Williams Santino Quaranta Tony Sanneh John Harkes Freddy Adu Jeff Agoos Roy Lassiter	GP 329 191 221 124 169 138 71 83 87 135	20 15 15 102 101 49 33 29 25 25 25 25 23 17	Santino Quaranta Brian Carroll ELECTIONS (RED CARD PLAYER Jaime Moreno Marco Etcheverry Dema Kovalenko Bryan Namoff Joshua Gros Carlos Llamosa 7 players tied with CORNER KICKS PLAYER Marco Etcheverry Christian Gomez Jaime Moreno John Harkes	121 GP 329 191 77 195 110 83 GP 191 124 329 83
Alecko Eskandarian Abdul Thompson Contel Steve Rammel ASSISTS PLAYER Jaime Moreno Marco Etcheverry Ben Olsen Christian Gomez Richie Williams Santino Quaranta Tony Sanneh John Harkes Freddy Adu Jeff Agoos Roy Lassiter SHOTS	GP 329 191 221 124 169 138 71 83 87 135 67	20 15 15 102 101 49 33 29 25 25 25 25 23 17	Santino Quaranta Brian Carroll Bester Tons (RED CARD PLAYER Jaime Moreno Marco Etcheverry Dema Kovalenko Bryan Namoff Joshua Gros Carlos Llamosa 7 players tied with CORNER KICKS PLAYER Marco Etcheverry Christian Gornez John Harkes Ben Olsen	121 GP 329 191 77 195 110 83 GP 191 124 329 83 221
Alecko Eskandarian Abdul Thompson Contel Steve Rammel ASSISTS PLAYER Jaime Moreno Marco Etcheverry Ben Olsen Christian Gomez Richie Williams Santino Quaranta John Harkes Freddy Adu Jeff Agoos Röy Lassiter SHOTS PLAYER	GP 329 191 221 124 169 138 71 83 87 135 67 GP	20 15 15 ASTS 102 101 49 33 29 25 25 25 23 17 17 17 5HOTS	Santino Quaranta Brian Carroll PLAYER Jaime Moreno Marco Etcheverry Dema Kovalenko Bryan Namoff Joshua Gros Carlos Llamosa 7 players tied with CORNER KICKS PLAYER Marco Etcheverry Christian Gomez Jaime Moreno John Harkes Ben Olsen Santino Quaranta	121 GP 329 191 77 195 110 83 GP 191 124 329 83 221 138
Alecko Eskandarian Abdul Thompson Contel Steve Rammel ASSISTS PLAYER Jaime Moreno Marco Etcheverry Ban Olsan Ghristian Gomez Richie Williams Santino Quaranta Tony Sanneh John Harkes Freddy Adu Jeff Agoos Roy Lassiter SHOTS PLAYER Jaime Moreno	GP 329 191 221 124 169 138 71 83 87 135 67	20 15 15 102 101 49 33 29 25 25 25 23 17 17 17	Santino Quaranta Brian Carroll Brian Carroll EJECTIONS (RED CARD PLAYER Jaime Moreno Marco Etcheverry Dema Kovalenko Bryan Namoff Joshua Gros Carlos Llamosa 7 players tied with CORNER KICKS PLAYER Marco Etcheverry Christian Gornez John Harkes Ben Olsen Santino Quaranta Freddy Adu	121 GP 329 191 77 195 110 83 GP 191 124 329 83 221
Alecko Eskandarian Abdul Thompson Contel Steve Rammel ASSISTS PLAYER Jaime Moreno Marco Etcheverry Ben Olsen Christian Gomez Richie Williams Santino Quaranta John Harkes Freddy Adu Jeff Agoos Röy Lassiter SHOTS PLAYER	GP 329 191 221 124 169 138 71 83 87 135 67 GP 329	20 15 15 ASTS 102 101 49 33 29 25 25 25 25 23 17 17 17 SHOTS 674	Santino Quaranta Brian Carroll PLAYER Jaime Moreno Marco Etcheverry Dema Kovalenko Bryan Namoff Joshua Gros Carlos Llamosa 7 players tied with CORNER KICKS PLAYER Marco Etcheverry Christian Gomez Jaime Moreno John Harkes Ben Olsen Santino Quaranta	121 GP 329 191 77 195 110 83 GP 191 124 329 83 221 138 87
Alecko Eskandarian Abdul Thompson Contel Steve Rammel ASSISTS PLAYER Jaime Moreno Marco Etcheverry Ben Olsen Christian Gomez Richie Williams Santino Quaranta Tony Sanneh John Harkes Freddy Adu Jeff Agoos Roy Lassiter SHOTS PLAYER Jaime Moreno Marco Etcheverry	GP 329 191 221 124 169 138 71 83 87 135 67 GP 329 191	20 15 15 ASTS 102 101 49 33 29 25 25 25 23 17 17 SHOTS 674 319	Santino Quaranta Brian Carroll PLAYER Jaime Moreno Marco Etcheverry Dema Kovalenko Bryan Namoff Joshua Gros Carlos Llamosa 7 players tied with CORNER KICKS PLAYER Marco Etcheverry Christian Gomez Jaime Moreno John Harkes Ben Olsen Santino Quaranta Freddy Adu Earnie Stewart	121 (S) GP 329 191 77 195 110 83 GP 191 124 329 83 221 138 87 47
Alecko Eskandarian Abdul Thompson Contel' Steve Rammel ASSISTS PLAYER Jaime Moreno Marco Etcheverry Ben Olsen Christian Gomez Richie Williams Santino Quaranta John Harkes Freddy Adu Jeff Agoos Roy Lassiter SHOTS PLAYER Jaime Moreno Marco Etcheverry Ben Olsen Christian Gomez Santino Quaranta	GP 329 191 221 124 169 138 71 135 67 GP 329 191 221 124 135 47 135 135 132 329 191 221 124 138	20 15 15 ASTS 102 101 49 33 29 25 25 25 25 25 23 17 17 17 17 17 5HOTS 674 319 283 254 239	Santino Quaranta Brian Carroll PLAYER Jaime Moreno Marco Etcheverry Dema Kovalenko Bryan Namoff Joshua Gros Carlos Llamosa 7 players tied with CORNER KICKS PLAYER Marco Etcheverry Christian Gomez Jaime Moreno John Harkes Ben Olsen Santino Quaranta Freddy Adu Earnie Stewart Bobby Convey Marco Burch	GP 191 77 195 110 83 GP 191 124 83 GP 191 124 329 83 221 138 87 47 89
Alecko Eskandarian Abdul Thompson Contel Steve Rammel ASSISTS PLAYER Jaime Moreno Marco Etcheverry Ben Olsen Christian Gomez Richie Williams Santino Quaranta Tony Sanneh John Harkes Freddy Adu Jeff Agoos Roy Lassiter SHOTS PLAYER Jaime Moreno Marco Etcheverry Ben Olsen Christian Gomez Santino Quaranta Raul Diaz Arce	GP 329 191 221 124 169 138 71 83 87 135 67 GP 329 191 221 124 135 67	20 15 15 ASTS 102 101 49 33 29 25 25 25 23 17 17 17 SHOTS 674 319 283 254 233 27 23 23 23 23 23 23 23 23 23 23	Santino Quaranta Brian Carroll EJECTIONS (RED CARD PLAYER Jaime Moreno Marco Etcheverry Dema Kovalenko Bryan Namoff Joshua Gros Carlos Llamosa 7 players tied with CORLEN KICKS PLAYER Marco Etcheverry Christian Gomez John Harkes Ben Olsen Santino Quaranta Freddy Adu Earnie Stewart Bobby Convey Marc Burch	GP 191 195 110 83 GP 191 124 329 195 110 83 6P 191 124 329 83 8221 138 87 89 76
Alecko Eskandarian Abdul Thompson Contel Steve Rammel Asslists PLAYER Jaime Moreno Marco Etcheverry Ben Olsen Christian Gomez Richie Williams Santino Quaranta Tony Sanneh John Harkes Freddy Adu Jeff Agoos Roy Lassiter SHOTS PLAYER Jaime Moreno Marco Etcheverry Ben Olsen Christian Gomez Santino Quaranta Raul Diaz Arce Luciano Emilio	GP 329 191 124 168 71 83 71 83 71 83 71 83 71 83 67 GP 329 191 221 138 67 124 138 67 87	20 15 15 ASTS 102 101 49 33 29 25 25 25 25 25 25 25 25 25 25	Santino Quaranta Brian Carroll PLAYER Jaime Moreno Marco Etcheverry Dema Kovalenko Bryan Namoff Joshua Gros Carlos Llamosa 7 players tied with CORNER KICKS PLAYER Marco Etcheverry Christian Gomez Jaime Moreno John Harkes Ben Olsen Santino Quaranta Freddy Adu Earnie Stewart Bobby Convey Marce Burch OFFSIDES PLAYER	GP 329 191 77 195 110 83 GP 191 124 329 83 221 138 87 47 89 76 GP
Alecko Eskandarian Abdul Thompson Contel Steve Rammel ASSISTS PLAYER Jaime Moreno Marco Etcheverry Ben Olsen Christian Gomez Richie Williams Santino Quaranta Tony Sanneh John Harkes Freddy Adu Jeff Agoos Roy Lassiter SHOTS PLAYER Jaime Moreno Marco Etcheverry Ben Olsen Christian Gomez Santino Quaranta Raul Diaz Arce Luciano Emilio Roy Lassiter	GP 329 191 124 169 138 771 83 87 135 67 GP 329 191 221 1124 135 67 GP 329 191 221 124 135 67 67	20 15 15 ASTS 102 101 49 33 29 25 25 25 23 17 17 17 SHOTS 674 319 283 254 239 25 23 217 17 17 17	Santino Quaranta Brian Carroll Brian Carroll ELECTIONS (RED CARD PLAYER Jaime Moreno Marco Etcheverry Dema Kovalenko Bryan Namoff Joshua Gros Carlos Llamosa 7 players tied with CORNER KICKS PLAYER Marco Etcheverry Christian Gomez John Harkes Ben Olsen Santino Quaranta Freddy Adu Earnie Stewart Bobby Convey Marc Burch OFFSIDES PLAYER Jaime Moreno	GP 329 191 195 110 83 GP 191 124 83 221 138 83 221 138 87 47 89 76 GP 329
Alecko Eskandarian Abdul Thompson Contel Steve Rammel Asslists PLAYER Jaime Moreno Marco Etcheverry Ben Olsen Christian Gomez Richie Williams Santino Quaranta John Harkes Freddy Adu Jeff Agoos Roy Lassiter SHOTS PLAYER Jaime Moreno Marco Etcheverry Ben Olsen Christian Gomez Santino Quaranta Raul Diaz Arce Luciano Emilio Roy Lassiter	GP 329 191 124 169 138 71 138 71 135 67 GP 329 191 124 138 87 135 67 221 124 138 87 71 35 67 88 87	20 15 15 ASTS 102 101 49 33 29 25 25 25 25 25 25 25 25 25 25	Santino Quaranta Brian Carroll PLAYER Jaime Moreno Marco Etcheverry Dema Kovalenko Bryan Namoff Joshua Gros Carlos Llamosa 7 players tied with CORNER KICKS PLAYER Marco Etcheverry Christian Gomez Jaime Moreno John Harkes Ben Olsen Santino Quaranta Freddy Adu Earnie Stewart Bobby Convey Marco Burch SofterSDES PLAYER Jaime Moreno Raul Diaz Arce	GP 329 191 77 195 110 83 GP 191 124 329 83 83 67 76 GP 221 138 87 76 68
Alecko Eskandarian Abdul Thompson Contel Steve Rammel ASSISTS PLAYER Jaime Moreno Marco Etcheverry Ben Olsen Christian Gomez Richie Williams Santino Quaranta Tony Sanneh John Harkes Freddy Adu Jeff Agoos Roy Lassiter SHOTS PLAYER Jaime Moreno Marco Etcheverry Ben Olsen Christian Gomez Santino Quaranta Raul Diaz Arce Luciano Emilio Roy Lassiter	GP 329 191 124 169 138 771 83 87 135 67 GP 329 191 221 1124 135 67 GP 329 191 221 124 135 67 67	20 15 15 ASTS 102 101 49 33 29 25 25 25 23 17 17 17 SHOTS 674 319 283 254 239 25 23 217 17 17 17	Santino Quaranta Brian Carroll Brian Carroll EJECTIONS (RED CARD PLAYER Jaime Moreno Marco Etcheverry Dema Kovalenko Bryan Namoff Joshua Gros Carlos Llamosa 7 players tied with CORNER KICKS PLAYER Marco Etcheverry Christian Gornez John Harkes Ben Olsen Santino Quaranta Freddy Adu Earnie Stewart Bobby Convey Marc Burch OFFSIDES PLAYER Jaime Moreno Raul Diaz Arce Roy Lassiter	GP 1911 77 195 6 929 1911 77 195 83 221 110 83 221 138 83 221 138 87 47 89 76 68 67
Alecko Eskandarian Abdul Thompson Contel Steve Rammel Asslists PLAYER Jaime Moreno Marco Etcheverry Ben Olsen Christian Gomez Richie Williams Santino Quaranta John Harkes Freddy Adu Jeff Agoos Roy Lassiter SHOTS PLAYER Jaime Moreno Marco Etcheverry Ben Olsen Christian Gomez Santino Quaranta Raul Diaz Arce Luciano Emilio Roy Lassiter	GP 329 191 124 169 138 71 138 71 135 67 GP 329 191 124 138 87 135 67 221 124 138 87 71 35 67 88 87	ASTS ASTS 102 101 49 33 29 25 25 25 25 25 25 25 25 25 25	Santino Quaranta Brian Carroll PLAYER Jaime Moreno Marco Etcheverry Dema Kovalenko Bryan Namoff Joshua Gros Carlos Llamosa 7 players tied with CORNER KICKS PLAYER Marco Etcheverry Christian Gomez Jaime Moreno John Harkes Ben Olsen Santino Quaranta Freddy Adu Earnie Stewart Bobby Convey Marco Burch OFFSIDES PLAYER Jaime Moreno Raul Diaz Arce Roy Lassiter	GP 329 1911 77 1955 83 GP 1910 83 GP 1911 124 329 83 82 2211 138 87 66 GP 329 68 67 138
Alecko Eskandarian Abdul Thompson Contel Steve Rammel Asslists PLAYER Jaime Moreno Marco Etcheverry Ben Olsen Christian Gomez Richie Williams Santino Quaranta John Harkes Freddy Adu Jeff Agoos Roy Lassiter SHOTS PLAYER Jaime Moreno Marco Etcheverry Ben Olsen Christian Gomez Santino Quaranta Raul Diaz Arce Luciano Emilio Roy Lassiter	GP 329 191 124 169 138 71 138 71 135 67 GP 329 191 124 138 87 135 67 221 124 138 87 71 35 67 88 87	ASTS ASTS 102 101 49 33 29 25 25 25 25 25 25 25 25 25 25	Santino Quaranta Brian Carroll Brian Carroll EJECTIONS (RED CARD PLAYER Jaime Moreno Marco Etcheverry Dema Kovalenko Bryan Namoff Joshua Gros Carlos Llamosa 7 players tied with CORNER KICKS PLAYER Marco Etcheverry Christian Gomez John Harkes Ben Olsen Santino Quaranta Freddy Adu Earnie Stewart Bobby Convey Marc Burch OFFSIDES PLAYER Jaime Moreno Jaime Moreno Jaime Moreno FlayER Jaime Moreno Rau Diaz Arce Roy Lassier Santino Quaranta Ben Olsen	GP 121 (GP 1911 77 195 1910 177 195 1911 124 329 83 221 138 87 47 668 67 138 2221
Alecko Eskandarian Abdul Thompson Contel Steve Rammel Asslists PLAYER Jaime Moreno Marco Etcheverry Ben Olsen Christian Gomez Richie Williams Santino Quaranta John Harkes Freddy Adu Jeff Agoos Roy Lassiter SHOTS PLAYER Jaime Moreno Marco Etcheverry Ben Olsen Christian Gomez Santino Quaranta Raul Diaz Arce Luciano Emilio Roy Lassiter	GP 329 191 124 169 138 71 138 71 135 67 GP 329 191 124 138 87 135 67 221 124 138 87 71 35 67 88 87	ASTS ASTS 102 101 49 33 29 25 25 25 25 25 25 25 25 25 25	Santino Quaranta Brian Carroll EJECTIONS (RED CARD PLAYER Jaime Moreno Marco Etcheverry Dema Kovalenko Bryan Namoff Joshua Gros Carlos Llamosa 7 players tied with CORNER KICKS PLAYER Marco Etcheverry Christian Gomez John Harkes Ben Olsen Santino Quaranta Freddy Adu Earnie Stewart Bobby Convey Marc Burch OFFSIDES PLAYER Jaime Moreno Raul Diaz Arce Roy Lassiter Santino Quaranta Ben Olsen Luciano Emilio	GP 191 121 S) GP 329 191 77 195 110 83 GP 191 124 329 83 221 138 87 67 138 87 67 138 87
Alecko Eskandarian Abdul Thompson Contel Steve Rammel Asslists PLAYER Jaime Moreno Marco Etcheverry Ben Olsen Christian Gomez Richie Williams Santino Quaranta John Harkes Freddy Adu Jeff Agoos Roy Lassiter SHOTS PLAYER Jaime Moreno Marco Etcheverry Ben Olsen Christian Gomez Santino Quaranta Raul Diaz Arce Luciano Emilio Roy Lassiter	GP 329 191 124 169 138 71 138 71 135 67 GP 329 191 124 138 87 135 67 221 124 138 87 71 35 67 88 87	ASTS ASTS 102 101 49 33 29 25 25 25 25 25 25 25 25 25 25	Santino Quaranta Brian Carroll Brian Carroll EJECTIONS (RED CARD PLAYER Jaime Moreno Marco Etcheverry Dema Kovalenko Bryan Namoff Joshua Gros Carlos Llamosa 7 players tied with CORNER KICKS PLAYER Marco Etcheverry Christian Gomez John Harkes Ben Olsen Santino Quaranta Freddy Adu Earnie Stewart Bobby Convey Marc Burch OFFSIDES PLAYER Jaime Moreno Jaime Moreno Jaime Moreno FlayER Jaime Moreno Rau Diaz Arce Roy Lassier Santino Quaranta Ben Olsen	GP 121 (GP 1911 77 195 1910 177 195 1911 124 329 83 221 138 87 47 668 67 138 2221

GAME-WINNING GOAL	S	014/0	
PLAYER Jaime Moreno	GP 329	GWG 26	
Ben Olsen	221	13	
Luciano Emilio	87	11	
Marco Etcheverry Christian Gomez	191 124	11 10	
Baul Diaz Arce	68	9	
Roy Lassiter	67	9	
Alecko Eskandarian	81	7	
Steve Rammel Abdul Thompson Conteh	37 30	6 5	
Santino Quaranta	138	5	
GAME-WINNING ASSIS	TS		
PLAYER	GP	GWA	
Jaime Moreno Marco Etcheverry	329 191	26 25	
Christian Gomez	124	15	
Ben Olsen	221	11	
Tony Sanneh John Harkes	71 83	7	
Roy Lassiter	83 67	6	
Richie Williams	169	6	
Freddy Adu	87	5	
Jeff Agoos Dema Kovalenko	135 77	5 5	
		0	
HAT TRICKS PLAYER	GP	HATS	
Raul Diaz Arce	68	2	
Abdul Thompson Conteh	30	1	
Luciano Emilio Roy Lassiter	87 67	1 1	
Jaime Moreno	329	1	
Ben Olsen	221	1	
Steve Rammel	37	1	
MULTI-GOAL GAMES			
PLAYER Jaime Moreno	GP 329	GAMES 17	
Luciano Emilio	8/	8	
Christian Gomez	124	8	
Raul Diaz Arce Alecko Eskandarian	68 81	7 5	
Roy Lassiter	67	5	
Abdul Thompson Conteh	30	4	
Marco Etcheverry Ben Olsen	191 221	3	
Steve Rammel	37	3 3	
PENALTY-KICK GOALS			
PLAYER		PKG	
Jaime Moreno	329	43 7	
Raul Diaz Arce Marco Etcheverry	68 191	6	
Christian Gomez	124	4	
Roy Lassiter	67 21	4	
Hristo Stoitchkov John Harkes	83	2	
Eliseo Quintanilla Carey Talley	27	1	
Carey Talley	124	1	
Roy Wegerle	22	1	
GOALS PER GAME PLAYER	GP	00416	AVG
Raul Diaz Arce	GP 68	GOALS 44 36	AVG 0.65
Roy Lassiter	67 87	36	0.54
Luciano Emilio	87 329	41 131	0.47
Jaime Moreno Christian Gomez	329 124	131 45	0.40 0.36
Alecko Eskandarian	81	20	0.25
Marco Etcheverry	191	34	0.18
Santino Quaranta Ben Olsen	138 221	23 29	0.17 0.13
Minimum:	20 goa	ls	0.15
ASSISTS PER GAME			
PLAYER	GP	ASTS	AVG
Marco Etcheverry Tony Sanneh	191	101	0.53 0.35
Jaime Moreno	329	25 102	0.35
John Harkes	83	23 33	0.28
Christian Gomez Ben Olsen	124 221	33 49	0.27
Santino Quaranta	138	49 25	0.22 0.18
Richie Williams	138 169	29	0.17
Minimum:	20 ass	ists	

GOALS PER PLAYER Raul Diaz Arce Roy Lassiter Luciano Emilio Jaime Moreno Christian Gomez Alecko Eskandarian Santino Quaranta Marco Etcheverry Ben Olsen Minimum:	90 MII MIN 5743 5217 6778 25277 9252 4494 9972 16305 17098 20 goa	GOALS 44 36 41 131 45 20 23 34 29	AVG 0.69 0.54 0.47 0.44 0.40 0.21 0.19 0.15	
ASSISTS PER PLAYER Marco Etcheverry Tony Sanneh Jaime Moreno Christian Gomez John Harkes Ben Olsen Ben Olsen Santino Quaranta Richie Williams Minimum:	90 MII MIN 16305 5688 25277 9252 7135 17098 9972 14597 20 ass	ASTS 101 25 102 33 23 49 25 29	AVG 0.56 0.40 0.36 0.32 0.29 0.26 0.23 0.18	
SCORING PCT. PLAYER Roy Lassiter Raul Diaz Arce Jaime Moreno Luciano Emilio Christian Gomez Alecko Eskandarian Marco Etcheverry Ben Olsen Santino Quaranta Minimum:	GP 67 68 329 87 124 81 191 221 138 20 goa	SHOTS 175 219 674 215 254 151 319 283 239 Is	GOAL 36 44 131 41 45 20 34 29 23	SPCT 20.6 20.1 19.4 19.1 17.7 13.2 10.7 10.2 9.6
SHOTS ON GOAL PCT. PLAYER Jaime Moreno Christian Gomez Raul Diaz Arce Ben Olsen Roy Lassiter Luciano Emilio Alecko Eskandarian Marco Etcheverry Santino Quaranta Minimum:	GP 329 124 68 221 67 87 81 191 138 75 sho	SHOTS 674 254 219 283 175 215 151 319 239 ts on goa	SOG 388 141 121 155 95 116 77 156 103	PCT 57.6 55.5 55.3 54.8 54.3 54.0 51.0 48.9 43.1
GAMES PLAYED IN GO PLAYER Troy Perkins Nick Rimando Tom Presthus Mark Simpson Scott Garlick Jeff Causey Mike Arnmann Josh Wicks Louis Crayton Zach Wells	AL GP 99 59 59 25 19 19 18 17			
GAMES STARTED IN G PLAYER Tray Perkins Nick Rimando Tom Presthus Mark Simpson Scott Garlick Jeff Causey Mike Ammann Josh Wicks Louis Crayton Zach Wells	OAL GS 99 98 58 48 23 19 19 18 17			
MINUTES PLAYED IN G PLAYER Nick Rimando Troy Perkins Tom Presthus Mark Simpson Scott Garlick Jeff Causey Mike Ammann Josh Wicks Louis Crayton Zach Wells	OAL MIN 8956 8910 5092 4529 3376 2071 1739 1672 1620 1530			

GOALS AGAINST AVG	MIN SHTS	SVS GA G	AA W-L-T	SHO	SAVES PLAYER	GP	SVS		
	8956 476		22 41-36-21	29	Nick Rimando	98	355		
	8910 477		32 39-34-26	24	Trov Perkins	99	346		
	4529 256		49 26-18-4	9	Tom Presthus	59	216		
Tom Presthus 59	5092 313	216 97 1	71 30-24-2	5	Mark Simpson	53	181		
Minimum: 4000 r	ninutes played	1			Scott Garlick	39	145		
					Jeff Causey	25	100		
WINNING PCT. PLAYER	GP WO	N LOST TIFF	PCT		Josh Wicks	19 19	78 73		
Scott Garlick	39 28	N LOST HEL	.737		Mike Ammann Louis Cravton	19	73 64		
Mark Simpson	53 26	18 4	.583		Zach Wells	17	56		
Tom Presthus	59 30	24 2	.554		Zuen wens	.,	50		
Nick Rimando	98 41	36 21	.526		SHUTOUTS				
Troy Perkins	99 39	34 26	.525		PLAYER	GP	SHO		
Minimum:	20 wins				Nick Rimando	98	29		
					Troy Perkins	99	24		
WINS PLAYER	GP WOI	N			Scott Garlick Mark Simpson	39 53	9 9		
Nick Rimando	98 41				Louis Cravton	18	5		
Trov Perkins	99 39				Tom Presthus	59	5		
Tom Presthus	59 30				Josh Wicks	19	5		
Scott Garlick	39 28				Mike Ammann	19	1		
Mark Simpson	53 26				Jeff Causey	25	1		
Jeff Causey	25 13				Steve Cronin	2	1		
Zach Wells Louis Cravton	17 8 18 5				Bill Hamid Zach Wells	8 17	1 1		
Josh Wicks	18 5				Zach vvens	17	1		
Mike Ammann	19 3				SAVES PERCENTAGE				
Bill Hamid	8 3				PLAYER	GP	SAVES	SOG	PCT
					Nick Rimando	98	355	492	72.2
LOSSES		_			Troy Perkins	99	346	493	70.2
PLAYER	GP LOS 98 36	T			Mark Simpson Tom Presthus	53 59	181 216	263 333	68.8
Nick Rimando Trov Perkins	98 36 99 34				Minimum:	59 150 s		333	64.9
Tom Presthus	59 34 59 24				IVIIIIIIIIUIII.	150 5	aves		
Mark Simpson	53 18								
Mike Ammann	19 14								
Jeff Causey	25 12								
Scott Garlick	39 10								
Zach Wells	17 8								
Louis Crayton Bill Hamid	18 7 8 5								
Josh Wicks	8 5 19 5								
00011 111010	10 0								

INDIVIDUAL YEAR-BY-YEAR LEADERS

~ · · · · ·			0004	1.1. 1.4	07	
	S PLAYED		2004	Jaime Moreno	27	
YEAR	PLAYER	GP		Bryan Namoff	27	
2010	Santino Quaranta	27	2003	Brandon Prideaux	27	
2009	Chris Pontius	28	2002	Nick Rimando	28	
	Clyde Simms	28	2001	Marco Etcheverry	23	
	Rodney Wallace	28		Jaime Moreno	23	
2008	Clyde Simms	30	2000	Carey Talley	28	
2007	Luciano Emilio	29	1999	Jeff Agoos	29	
	Troy Perkins	29		Roy Lassiter	29	
2006	Freddy Adu	32	1998	Jaime Moreno	31	
	Jaime Moreno	32	1997	Eddie Pope	29	
2005	Brian Carroll	32		Richie Williams	29	
2004	Freddy Adu	30	1996	Jeff Agoos	32	
	Brian Carroll	30		3		
2003	Brandon Prideaux	28	MINUT	ES PLAYED		
2002	Nick Bimando	28	YFAR	PLAYER	MIN	
2001	Abdul Thompson Conteh	25	2010	Santino Quaranta	2331	
2001	Mark Lisi	25	2009	Clyde Simms	2457	
2000	Carey Talley	29	2008	Clyde Simms	2697	
2000	Richie Williams	29	2007	Troy Perkins	2610	
1999	Jeff Agoos	30	2006	Brian Carroll	2779	
1333	Roy Lassiter	30	2005	Nick Rimando	2700	
1998	Jaime Moreno	31	2005	Brian Carroll	2438	
1330	Ben Olsen	31	2004	Brandon Prideaux	2430	
	Bichie Williams	31	2003	Nick Rimando	2588	
4007						
1997	John Maessner	32	2001	Marco Etcheverry	2024	
1996	Jeff Agoos	32	2000	Carey Talley	2458	
			1999	Roy Lassiter	2626	
	S STARTED		1998	Richie Williams	2673	
YEAR	PLAYER	GS	1997	Richie Williams	2606	
2010	Santino Quaranta	26	1996	Jeff Agoos	2805	
2009	Clyde Simms	28				
2008	Clyde Simms	30	GOALS	5		
2007	Troy Perkins	29	YEAR	PLAYER	GP	GOALS
2006	Brian Carroll	31	2010	Danny Allsopp	23	5
	Jaime Moreno	31		Andy Najar	26	5
2005	Brian Carroll	30	2009	Luciano Emilio	27	10
	Christian Gomez	30	2008	Luciano Emilio	27	11
	Nick Rimando	30				

2007			
		~~	
2007	Luciano Emilio	29	20
2006	Christian Gomez	30	14
2005	Jaime Moreno	29	16
2004	Alecko Eskandarian Marco Etcheverry	24	10
2003	Marco Etcheverry	25	6
	Dema Kovalenko	26	6
2002	Bobby Convey	26	5
	Ali Curtis	20	5
2001	Abdul Thompson Conteh	25	14
2000	Jaime Moreno	25	12
1999	Roy Lassiter	30	18
1998	Roy Lassiter	25	18
1997	Jaime Moreno	20	16
1996	Jaime Moreno Raul Diaz Arce	28	23
1000	Hadi Bide / 100	20	20
ASSIST	·e		
YEAR	PLAYER	GP	ASTS
2010			
2010	Santino Quaranta	27 11	2 2
0000	Rodney Wallace		
2009	Santino Quaranta	22	6
2008	Jaime Moreno	25	10
2007	Christian Gomez	27	9
2006	Christian Gomez	30	11
2005	Christian Gomez	31	9
2004	Jaime Moreno	27	14
2003	Marco Etcheverry	25	7
	Ben Olsen	26	7
2002	Marco Etcheverry	24	8
2001	Marco Etcheverry	23	12
2000	Marco Etcheverry	22	8
1999	Marco Etcheverry	22	17
1998		29	19
1997	Marco Etcheverry Marco Etcheverry	20	11
1337	Tony Sanneh	29	11
1996	Marco Etcheverry	26	19
1990	Ivial co Etcheventy	20	19
SHOTS	0.0.50		011070
YEAR	PLAYER	GP	SHOTS
2010	Santino Quaranta	27	58
2009	Luciano Emilio	27	59
2008	Luciano Emilio	27	76
2007	Christian Gomez	27	82
2006	Christian Gomez	30	63
2005	Jaime Moreno	29	77
2004	Alecko Eskandarian	24	58
2003	Ben Olsen	26	31
2002	Bobby Convey Abdul Thompson Conteh	26	39
2001	Abdul Thompson Conteh	25	71
2000	Jaime Moreno	25	68
1999	Roy Lassiter	30	85
1998	Jaime Moreno	31	87
	Roul Diaz Areo		69
1997	Raul Diaz Arce	22	68 100
1997 1996	Raul Diaz Arce Raul Diaz Arce		68 100
1996	Raul Diaz Arce	22	
1996 SHOTS	Raul Diaz Arce	22 28	100
1996 SHOTS YEAR	Raul Diaz Arce ON GOAL PLAYER	22 28 GP	100 SOG
1996 SHOTS YEAR 2010	Raul Diaz Arce ON GOAL PLAYER Santino Quaranta	22 28 GP	100 SOG 24
1996 SHOTS YEAR 2010 2009	Raul Diaz Arce ON GOAL PLAYER Santino Quaranta Luciano Emilio	22 28 GP 27 27	100 SOG 24 29
1996 SHOTS YEAR 2010 2009 2007	Raul Diaz Arce ON GOAL PLAYER Santino Quaranta Luciano Emilio Luciano Emilio	22 28 GP 27 27 29	100 SOG 24 29 47
1996 SHOTS YEAR 2010 2009 2007 2006	Raul Diaz Arce ON GOAL PLAYER Santino Quaranta Luciano Emilio Luciano Emilio Christian Gomez	22 28 GP 27 27 29 30	100 SOG 24 29 47 35
1996 SHOTS YEAR 2010 2009 2007 2006 2005	Raul Diaz Arce ON GOAL PLAYER Santino Quaranta Luciano Emilio Luciano Emilio Christian Gomez Jaime Moreno	22 28 GP 27 27 29 30 29	100 SOG 24 29 47 35 46
1996 SHOTS YEAR 2010 2009 2007 2006 2005 2004	Raul Diaz Arce ON GOAL PLAYER Santino Quaranta Luciano Emilio Luciano Emilio Christian Gomez Jaime Moreno Alecko Eskandarian	22 28 GP 27 27 29 30 29 29 24	100 SOG 24 29 47 35 46 32
1996 SHOTS YEAR 2010 2009 2007 2006 2005 2004 2003	Raul Diaz Arce ON GOAL PLAYER Santino Quaranta Luciano Emilio Luciano Emilio Christian Gomez Jaime Moreno Alecko Eskandarian Dema Kovalenko	22 28 GP 27 27 29 30 29 24 26	100 SOG 24 29 47 35 46 32 14
1996 SHOTS YEAR 2010 2009 2007 2006 2005 2004	Raul Diaz Arce ON GOAL PLAYER Santino Quaranta Luciano Emilio Luciano Emilio Christian Gomez Jaime Moreno Alecko Eskandarian Dema Kovalenko	22 28 GP 27 27 29 30 29 24 26 26	100 SOG 24 29 47 35 46 32 14 25
1996 SHOTS YEAR 2010 2009 2007 2006 2005 2004 2003 2002 2001	Raul Diaz Arce ON GOAL PLAYER Santino Quaranta Luciano Emilio Luciano Emilio Christian Gomez Jaime Moreno Alecko Eskandarian Dema Kovalenko Bobby Convey Abdul Thompson Conteh	22 28 GP 27 27 29 30 29 24 26 26 25	100 SOG 24 29 47 35 46 32 14 25 45
1996 SHOTS YEAR 2010 2009 2007 2006 2005 2004 2003 2002 2001 2000	Raul Diaz Arce ON GOAL PLAYER Santino Quaranta Luciano Emilio Luciano Emilio Christian Gomez Jaime Moreno Alecko Eskandarian Dema Kovalenko Bobby Convey Abdul Thompson Conteh Jaime Moreno	22 28 GP 27 27 29 30 29 24 26 26 25 25	100 SOG 24 29 47 35 46 32 14 25 45 37
1996 SHOTS YEAR 2010 2009 2007 2006 2005 2004 2003 2002 2001	Raul Diaz Arce ON GOAL PLAYER Santino Quaranta Luciano Emilio Luciano Emilio Christian Gomez Jaime Moreno Alecko Eskandarian Dema Kovalenko Bobby Convey Abdul Thompson Conteh Jaime Moreno Roy Lassiter	22 28 GP 27 29 30 29 24 26 26 25 25 30	100 SOG 24 29 47 35 46 32 14 25 45
1996 SHOTS YEAR 2010 2009 2007 2006 2005 2004 2003 2002 2001 2000	Raul Diaz Arce ON GOAL PLAYER Santino Quaranta Luciano Emilio Luciano Emilio Christian Gomez Jaime Moreno Alecko Eskandarian Dema Kovalenko Bobby Convey Abdul Thompson Conteh Jaime Moreno Roy Lassiter	22 28 GP 27 29 30 29 24 26 26 25 25 30	100 SOG 24 29 47 35 46 32 14 25 45 37
1996 SHOTS 2009 2007 2006 2005 2004 2003 2002 2001 2000 1999	Raul Diaz Arce ON GOAL PLAYER Santino Quaranta Luciano Emilio Luciano Emilio Christian Gomez Jaime Moreno Alecko Eskandarian Dema Kovalenko Bobby Convey Abdul Thompson Conteh Jaime Moreno Roy Lassiter Jaime Moreno	22 28 GP 27 29 30 29 24 26 26 25 25 30	100 SOG 24 29 47 35 46 32 14 25 45 37 47
1996 SHOTS 2009 2007 2006 2005 2004 2003 2002 2001 2000 1999 1998	Raul Diaz Arce ON GOAL PLAYER Santino Quaranta Luciano Emilio Luciano Emilio Christian Gomez Jaime Moreno Alecko Eskandarian Dema Kovalenko Bobby Convey Abdul Thompson Conteh Jaime Moreno Roy Lassiter	22 28 GP 27 27 29 30 29 24 26 26 25 25	100 SOG 24 29 47 35 46 32 14 25 45 37 47 48
1996 SHOTS YEAR 2010 2009 2007 2006 2005 2004 2003 2002 2001 2000 1999 1998 1997 1996	Raul Diaz Arce ON GOAL PLAYER Santino Quaranta Luciano Emilio Luciano Emilio Christian Gomez Jaime Moreno Alecko Eskandarian Dema Kovalenko Bobby Convey Abdul Thompson Conteh Jaime Moreno Roy Lassiter Jaime Moreno Roy Lassiter Jaime Moreno Raul Diaz Arce	22 28 GP 27 29 30 29 24 26 26 25 25 30 31 20	100 SOG 24 29 47 35 46 32 14 25 45 37 45 37 47 48 46
1996 SHOTS YEAR 2010 2009 2007 2006 2005 2004 2003 2002 2001 2000 1999 1998 1997 1996	Raul Diaz Arce ON GOAL PLAYER Santino Quaranta Luciano Emilio Luciano Emilio Christian Gomez Jaime Moreno Alecko Eskandarian Dema Kovalenko Bobby Convey Abdul Thompson Conteh Jaime Moreno Roy Lassiter Jaime Moreno Roy Lassiter Jaime Moreno Raul Diaz Arce	22 28 GP 27 29 30 29 24 26 26 25 25 30 31 20	50G 24 29 47 35 46 32 14 25 45 37 47 48 46 49
1996 SHOTS YEAR 2010 2007 2006 2005 2004 2003 2002 2001 2000 1999 1998 1997 1996 FOULS	Raul Diaz Arce ON GOAL PLAYER Santino Quaranta Luciano Emilio Christian Gomez Jaime Moreno Alecko Eskandarian Dema Kovalenko Bobby Convey Abdul Thompson Conteh Jaime Moreno Roy Lassiter Jaime Moreno Raul Diaz Arce COMMITTED	22 28 GP 27 29 30 29 24 26 25 25 30 31 20 28	50G 24 29 47 35 46 32 14 25 45 37 47 48 46 49
1996 SHOTS YEAR 2010 2007 2006 2005 2004 2003 2002 2001 2000 1999 1998 1997 1996 FOULS	Raul Diaz Arce ON GOAL PLAYER Santino Quaranta Luciano Emilio Christian Gomez Jaime Moreno Alecko Eskandarian Dema Kovalenko Bobby Convey Abdul Thompson Conteh Jaime Moreno Roy Lassiter Jaime Moreno Raul Diaz Arce COMMITTED PLAYER Julius James	22 28 GP 27 29 30 29 24 26 26 25 25 30 31 20	100 SOG 24 29 47 35 46 32 14 25 45 37 47 45 37 47 48 46 49 FC 38
1996 SHOTS YEAR 2010 2009 2007 2006 2005 2004 2003 2004 2003 2000 1999 1998 1997 1996 FOULS YEAR 2010 2009	Raul Diaz Arce ON GOAL PLAYER Santino Quaranta Luciano Emilio Christian Gomez Jaime Moreno Alecko Eskandarian Dema Kovalenko Bobby Convey Abdul Thompson Conteh Jaime Moreno Roy Lassiter Jaime Moreno Raul Diaz Arce COMMITTED PLAYER Julius James	22 28 GP 27 27 29 30 29 24 26 25 25 30 31 20 28 GP	100 SOG 24 29 47 35 46 32 14 25 45 37 47 48 46 49 FC
1996 SHOTS YEAR 2010 2009 2007 2006 2005 2004 2003 2004 2003 2000 1999 1998 1997 1996 FOULS YEAR 2010 2009	Raul Diaz Arce ON GOAL PLAYER Santino Quaranta Luciano Emilio Luciano Emilio Christian Gomez Jaime Moreno Alecko Eskandarian Dema Kovalenko Bobby Convey Abdul Thompson Conteh Jaime Moreno Raul Diaz Arce COMMITED PLAYER Julius James Rodney Wallace	22 28 GP 27 27 29 30 29 20 24 26 25 25 25 30 31 20 28 GP 22 28	100 SOG 24 29 47 35 46 32 14 25 45 37 47 45 37 47 48 46 49 FC 38
1996 SHOTS YEAR 2010 2007 2006 2005 2004 2003 2002 2001 2000 1999 1998 1997 1996 FOULS YEAR 2010 2009 2008	Raul Diaz Arce ON GOAL PLAYER Santino Quaranta Luciano Emilio Luciano Emilio Christian Gomez Jaime Moreno Alecko Eskandarian Dema Kovalenko Bobby Convey Abdul Thompson Conteh Jaime Moreno Roy Lassiter Jaime Moreno Raul Diaz Arce COMMITTED PLAYER Julius James Rodney Wallace Fred	22 28 GP 27 27 29 29 24 26 25 30 31 20 25 30 31 20 8 BP 22 28 23	100 SOG 24 29 47 35 46 32 14 25 45 37 47 48 46 49 FC 38 52
1996 SHOTS YEAR 2010 2009 2007 2006 2005 2004 2003 2004 2003 2000 1999 1998 1997 1996 FOULS YEAR 2010 2009	Raul Diaz Arce ON GOAL PLAYER Santino Quaranta Luciano Emilio Luciano Emilio Christian Gomez Jaime Moreno Alecko Eskandarian Dema Kovalenko Bobby Convey Abdul Thompson Conteh Jaime Moreno Raul Diaz Arce COMMITTED PLAYER Julius James Rodney Wallace Fred Ben Olsen	22 28 GP 27 27 29 30 29 24 26 25 25 25 25 30 31 20 28 GP 22 28	100 SOG 24 29 47 35 46 32 14 25 45 37 47 45 37 47 48 46 49 FC 38 50
1996 SHOTS YEAR 2010 2007 2006 2005 2004 2002 2001 2000 1999 1998 1997 1998 1997 1998 1997 1998 YEAR 2010 2009 2008 2009 2008	Raul Diaz Arce ON GOAL PLAYER Santino Quaranta Luciano Emilio Luciano Emilio Christian Gomez Jaime Moreno Alecko Eskandarian Dema Kovalenko Bobby Convey Abdul Thompson Conteh Jaime Moreno Roy Lassiter Jaime Moreno Raul Diaz Arce COMMITTED PLAYER Julius James Rodney Wallace Fred Ben Olsen Brian Carroll	22 28 GP 27 27 29 20 29 24 26 25 25 30 29 24 26 25 31 20 28 6P 22 28 23 31 20 23 31 20 23 31 20 23 31 31 20 23 31 20 23 31 20 25 31 25 30 25 31 25 30 26 25 30 26 25 30 20 25 30 20 25 30 20 25 30 20 25 30 20 25 30 20 25 30 20 25 30 20 25 30 20 25 25 25 30 20 20 20 20 20 20 20 20 20 20 20 20 20	100 SOG 24 29 47 35 46 32 14 25 45 37 47 48 46 49 FC 38 52 50 49
1996 SHOTS YEAR 2010 2007 2007 2005 2004 2003 2002 2001 2000 1999 1997 1996 FOULS YEAR 2010 2009 2007 2006	Raul Diaz Arce ON GOAL PLAYER Santino Quaranta Luciano Emilio Luciano Emilio Christian Gomez Jaime Moreno Alecko Eskandarian Dema Kovalenko Bobby Convey Abdul Thompson Conteh Jaime Moreno Roy Lassiter Jaime Moreno Raul Diaz Arce COMMITTED PLAYER Julius James Rodney Wallace Fred Ben Olsen Brian Carroll Fracunde Erpen	22 28 GP 27 27 29 20 29 24 26 25 25 30 29 24 26 25 31 20 28 6P 22 28 23 31 20 23 31 20 23 31 20 23 31 31 20 23 31 20 23 31 20 25 31 25 30 25 31 25 30 26 25 30 26 25 30 20 25 30 20 25 30 20 25 30 20 25 30 20 25 30 20 25 30 20 25 30 20 25 30 20 25 25 25 30 20 20 20 20 20 20 20 20 20 20 20 20 20	SOG 24 29 47 35 46 32 14 25 46 49 FC 38 50 49 44 44
1996 SHOTS YEAR 2010 2007 2006 2005 2004 2003 2002 2001 2000 1999 1998 YEAR 2010 2009 2009 2007 2006 2005	Raul Diaz Arce ON GOAL PLAYER Santino Quaranta Luciano Emilio Luciano Emilio Christian Gomez Jaime Moreno Alecko Eskandarian Dema Kovalenko Bobby Convey Abdul Thompson Conteh Jaime Moreno Jaime Moreno Jaime Moreno Jaime Moreno PLAYER Julius James Rodney Wallace Fred Ben Olsen Brain Carroll Facundo Erpen Ben Olsen	22 28 GP 27 29 30 29 24 26 25 25 25 30 31 20 28 GP 22 28 23 24 31 30 23	SOG 24 29 47 35 46 32 14 25 45 37 47 48 46 49 FC 38 52 50 44 45
1996 SHOTS YEAR 2010 2009 2007 2006 2005 2004 2002 2001 2000 1999 1997 1998 1997 1998 1997 1998 1997 2000 FOULS YEAR 2010 2009 2007 2008 2007 2008	Raul Diaz Arce ON GOAL PLAYER Santino Quaranta Luciano Emilio Luciano Emilio Christian Gomez Jaime Moreno Alecko Eskandarian Dema Kovalenko Bobby Convey Abdul Thompson Conteh Jaime Moreno Roy Lassiter Jaime Moreno Raul Diaz Arce COMMITTED PLAYER Julius James Rodney Wallace Fred Ben Olsen Bryan Namoff	22 28 GP 27 29 30 29 24 26 26 25 30 31 20 25 30 31 20 28 GP 22 28 23 24 31 30 23 27	SOG 24 29 47 35 46 32 14 25 45 37 47 48 46 49 FC 38 50 49 44 45 8 62
1996 SHOTS YEAR 2010 2009 2007 2006 2005 2004 2002 2001 2000 1999 1998 1997 1996 FOULS YEAR 2010 2009 2008 2009 2008 2007 2006	Raul Diaz Arce ON GOAL PLAYER Santino Quaranta Luciano Emilio Luciano Emilio Christian Gomez Jaime Moreno Alecko Eskandarian Dema Kovalenko Bobby Convey Abdul Thompson Conteh Jaime Moreno Roy Lassiter Jaime Moreno Raul Diaz Arce COMMITTED PLAYER Julius James Rodney Wallace Fred Ben Olsen Bryan Namoff	22 28 GP 27 27 29 30 29 24 26 25 25 30 31 20 28 31 20 28 23 24 31 30 23 24 25 25 30 31 20 28 23 24 26 25 25 30 20 27 27 29 20 27 27 29 20 29 20 29 20 20 20 20 20 20 20 20 20 20 20 20 20	100 SOG 24 29 47 35 46 32 14 25 45 37 47 48 46 49 FC 38 52 50 9 44 44 58 62 67
1996 SHOTS YEAR 2010 2007 2006 2003 2004 2003 2001 2003 2001 2003 2004 2003 2004 2005 2005 2004 2005 2004 2005 2004 2005 2004 2005 2004 2005 2004	Raul Diaz Arce ON GOAL PLAYER Santino Quaranta Luciano Emilio Luciano Emilio Christian Gomez Jaime Moreno Alecko Eskandarian Dema Kovalenko Bobby Convey Abdul Thompson Conteh Jaime Moreno Roy Lassiter Jaime Moreno Raul Diaz Arce COMMITTED PLAYER Julius James Rodney Wallace Fred Ben Olsen Bryan Namoff	22 28 GP 27 29 30 29 29 29 29 29 20 29 25 30 31 20 28 GP 22 8 31 20 28 31 20 28 23 24 31 30 23 27 23 24 26 26 27 27 29 30 29 29 27 27 29 30 29 27 27 29 30 29 29 20 29 20 29 20 29 20 29 20 20 20 20 20 20 20 20 20 20 20 20 20	SOG 24 29 47 35 46 32 14 25 45 37 47 38 52 50 49 FC 38 52 50 49 44 58 50 44 58 50 57
1996 SHOTS YEAR 2010 2007 2006 2002 2001 2002 2001 2002 2001 2002 2001 2002 1998 FOLLS YEAR 2001 2002 2001 2005 2007 2006 2007 2006 2007 2006 2007 2006 2007 2006 2007 2006 2007 2006 2004 2003 2001	Raul Diaz Arce ON GOAL PLAYER Santino Quaranta Luciano Emilio Luciano Emilio Christian Gomez Jaime Moreno Alecko Eskandarian Dema Kovalenko Bobby Convey Abdul Thompson Conteh Jaime Moreno Roy Lassiter Jaime Moreno Raul Diaz Arce COMMITTED PLAYER Julius James Rodney Wallace Fred Ben Olsen Bryan Namoff	22 28 GP 27 27 29 24 26 25 25 25 25 25 30 31 20 28 23 31 20 28 23 24 31 30 22 22 24 24 22 22 30 24 22 22 23 24 22 25 25 25 25 27 29 29 29 29 29 20 29 29 29 29 20 29 29 20 29 29 20 29 20 29 20 29 20 29 20 29 29 20 20 29 20 20 29 20 20 20 20 20 20 20 20 20 20 20 20 20	100 SOG 24 29 47 35 46 32 14 25 45 37 47 47 48 46 49 FC 38 52 50 9 44 44 58 67 55
1096 SHOTS YEAR 2007 2006 2007 2006 2001 2002 2001 2002 2001 2002 2001 2002 2001 1999 1998 1997 1998 1997 1998 2000 2000 2000 2000 2000 2000 2000 2000 2000 2000 2000 2000 2000 2001 2002 2001 2002 2001 2002 2001	Raul Diaz Arce ON GOAL PLAYER Santino Quaranta Luciano Emilio Luciano Emilio Christian Gomez Jaime Moreno Alecko Eskandarian Dema Kovalenko Bobby Convey Abdul Thompson Conteh Jaime Moreno Roy Lassiter Jaime Moreno Raul Diaz Arce COMMITTED PLAYER Julius James Rodney Wallace Fred Ben Olsen Bryan Namoff	22 28 GP 27 27 29 29 24 26 25 30 31 20 22 8 8 31 30 23 24 31 30 23 24 22 8 23 24 22 8 23 24 22 8 23 22 28 22 28 29 29 29 29 29 29 29 29 29 29 29 29 29	SOG 24 29 47 35 46 37 47 35 45 50 44 50 44 50 44 52 50 44 52 50 44 58 50 44 58 50 57
1996 SHOTS YEAR 2010 2007 2006 2001 2002 2001 2002 2001 2002 2001 1999 1996 FOULS YEAR 2006 2007 2008 2007 2008 2007 2008 2007 2008 2007 2008 2007 2008 2007 2008 2004 2005 2004 2005 2004 2001 2002 2001 2002 2001 2002 2001 2002 2001 2002	Raul Diaz Arce ON GOAL PLAYER Santino Quaranta Luciano Emilio Luciano Emilio Christian Gomez Jaime Moreno Alecko Eskandarian Dema Kovalenko Bobby Convey Abdul Thompson Conteh Jaime Moreno Jaime Moreno Jaime Moreno PLAYER OCMMITTED PLAYER Julius James Rodney Wallace Fred Ben Olsen Brian Carroll Ben Olsen Brian Carroll Ben Olsen Brian Carrol Bryan Namoff Dema Kovalenko Richie Williams Carey Talley Carey Tal	22 28 GP 27 27 29 24 26 25 25 25 30 31 20 28 28 30 31 20 28 22 28 32 24 31 20 28 22 22 28 32 24 31 20 22 22 22 22 22 22 22 22 22 22 22 22	100 SOG 24 29 47 35 46 32 14 25 37 47 35 46 49 FC 352 50 44 58 62 57 66 555 76
1096 SHOTS YEAR 2007 2006 2005 2004 2001 2002 2001 2002 2001 2002 2001 2002 2001 2005 2006 2006 2005 2006 2005 2006 2005 2006 2005 2006 2007 2008 2009 2001 2000 20001 20002 2001 2000	Raul Diaz Arce ON GOAL PLAYER Santino Quaranta Luciano Emilio Luciano Emilio Christian Gomez Jaime Moreno Alecko Eskandarian Dema Kovalenko Bobby Convey Abdul Thompson Conteh Jaime Moreno Jaime Moreno Jaime Moreno PLAYER OCMMITTED PLAYER Julius James Rodney Wallace Fred Ben Olsen Brian Carroll Ben Olsen Brian Carroll Ben Olsen Brian Carrol Bryan Namoff Dema Kovalenko Richie Williams Carey Talley Carey Tal	22 28 GP 27 27 29 20 29 24 26 25 30 31 20 28 25 30 31 20 28 23 24 20 28 23 24 20 28 23 24 20 28 23 24 20 28 29 20 29 20 29 20 29 20 29 20 20 20 20 20 20 20 20 20 20 20 20 20	SOG 24 29 47 35 46 32 14 25 45 37 47 48 49 FC 38 50 44 45 62 57 576 66
1996 SHOTS YEAR 2010 2009 2005 2004 2005 2004 2000 2000 2000 1999 2000 1998 YEAR 2010 2009 2009 2009 2009 2009 2009 2009	Raul Diaz Arce ON GOAL PLAYER Santino Quaranta Luciano Emilio Luciano Emilio Christian Gomez Jaime Moreno Alecko Eskandarian Dema Kovalenko Bobby Convey Abdul Thompson Conteh Jaime Moreno Roy Lassiter Jaime Moreno Raul Diaz Arce COMMITTED PLAYER PLAYER Julius James Rodney Wallace Fred Ben Olsen Brian Carroll FrauMoErpen Ben Olsen Brian Carroll Bryan Namoff Dema Kovalenko Richie Williams Carey Talley Carey Car	22 28 GP 27 27 29 30 29 24 26 25 30 28 24 25 30 28 22 28 23 24 31 20 28 GP 22 28 23 24 31 30 29 20 29 20 23 23 23 23 23 23 23 23 23 23 23 23 23	100 SOG 24 29 47 35 46 32 425 37 47 35 45 37 47 55 76 55 76 56
1096 SHOTS YEAR 2007 2006 2005 2004 2005 2004 2001 2002 2001 2002 2001 2002 2001 2005 2006 2006 2005 2006 2005 2006 2005 2006 2005 2006 2007 2008 2009 2001 2000 20001 20002 2001 2000	Raul Diaz Arce ON GOAL PLAYER Santino Quaranta Luciano Emilio Luciano Emilio Christian Gomez Jaime Moreno Alecko Eskandarian Dema Kovalenko Bobby Convey Abdul Thompson Conteh Jaime Moreno Jaime Moreno Jaime Moreno PLAYER OCMMITTED PLAYER Julius James Rodney Wallace Fred Ben Olsen Brian Carroll Ben Olsen Brian Carroll Ben Olsen Brian Carrol Bryan Namoff Dema Kovalenko Richie Williams Carey Talley Carey Tal	22 28 GP 27 27 29 20 29 24 26 25 30 31 20 28 25 30 31 20 28 23 24 20 28 23 24 20 28 23 24 20 28 23 24 20 28 29 20 29 20 29 20 29 20 29 20 20 20 20 20 20 20 20 20 20 20 20 20	SOG 24 29 47 35 46 32 14 25 45 37 47 48 49 FC 38 50 44 45 62 57 576 66

VEAD	SUFFERED	GP	FS
2010	PLAYER Pablo Hernandez	14	36
2009	Santino Quaranta	22	40
2008	Jaime Moreno	25	46
2007 2006	Santino Quaranta Jaime Moreno Christian Gomez Jaime Moreno	27	43
		32	62
2005	Freddy Adu	25	56
0004	Jaime Moreno Ben Olsen Marco Etcheverry Jaime Moreno Jaime Moreno Marco Etcheverry Marco Etcheverry	29	56
2004	Ben Olsen	25 26	58 80
2003	Marco Etchovorn	20	54
2002	Jaime Moreno	24	87
2000	Jaime Moreno	25	81
1999	Jaime Moreno	25	74
1998 1997 1996	Marco Etcheverry	29	67
1997	Marco Etcheverry	20	54
1996	Marco Etcheverry	26	50
CAUTI	ONS (YELLOWS)		
VEAD	PLAYER	GP	CAUT
2010	Julius James	22	7
2009	Julius James Rodney Wallace	28	8
2008	Marc Burch	28	7
	Santino Quaranta	27	7
2007	Ben Olsen	24 30	8
2006	Bobby Boswell		8
2005	Ben Olsen	23	7
2004	Alecko Eskandarian	24 25	8 9
2003	Marco Etchovorry	23	9
2002	Carey Talley	24	9
2001	Geoff Aunger	26	11
1999	Marco Etcheverry	22	8
1998	Marco Etcheverry	29	9
1997	Tony Sanneh	29	6
1996	Marc Burch Santino Quaranta Ben Olsen Bobby Boswell Ben Olsen Alecko Eskandarian Mike Petke Marco Etcheverry Gaert Jalley Geoff Aunger Marco Etcheverry Tony Sanneh Marco Etcheverry	26	7
	IONS (RED CARDS)		
	PLAYER	GP	EJECT
2010	Dejan Jakovic	19	1
	Jaime Moreno	21	1
2009	4 players tied with 1		
2008	Bryan Namoff	27	2
2007	Bobby Boswell	23	1
	Fred	26	1
2006 2005	Joshua Gros Jaime Moreno Dema Kovalenko	29	2
2005 2004	Jaime Moreno	29 25	2 2
2004	A players tigd with 1	25	2
2003	4 players tied with 1 4 players tied with 1		
2002	Jose Alegria	7	1
2001	Marco Etcheverry	23	1
	Marco Etcheverry Carey Talley	22	1
2000	Judah Cooks	15	1
	Marco Etcheverry	22	1
	Carlos Llamosa	23	1
1999	Carlos Llamosa	17	2
1998	5 players tied with 1		
1997	Marco Etcheverry	20	1
1000	Ben Iroha	17	1 1
1996	Raul Diaz Arce Richie Williams	28 30	1
		00	•
CORNI	ER KICKS	GP	СК
YEAR 2010	PLAYER Contine Output		
2010	Santino Quaranta	27 27	80
2009	Laimo Morono	27	54 53
2000	Christian Gomez	27	43
2006	Freddy Adu	32	56
2005	Christian Gomez	31	88
2004	Earnie Stewart	26	59
2003		25	97
2002	Marco Etcheverry		
2001	Marco Etcheverry Marco Etcheverry	24	139
2000	Marco Etcheverry Marco Etcheverry Marco Etcheverry	24 23	115
	Marco Etcheverry Marco Etcheverry Marco Etcheverry Marco Etcheverry	24 23 22	115 141
1999	Marco Etcheverry Marco Etcheverry Marco Etcheverry Marco Etcheverry Marco Etcheverry	24 23 22 22	115 141 122
1998	Marco Etcheverry	24 23 22 22 29	115 141 122 198
1998	Marco Etcheverry	24 23 22 22 29 20	115 141 122 198 74
1998	Iviarco Etcheverry	24 23 22 22 29	115 141 122 198
1998 1997 1996 OFFSII	Marco Etcheverry Marco Etcheverry John Harkes	24 23 22 29 20 29	115 141 122 198 74 79
1998 1997 1996 OFFSII YEAR	Marco Etcheverry Marco Etcheverry John Harkes	24 23 22 29 20 29 6P	115 141 122 198 74 79 OFF
1998 1997 1996 OFFSII YEAR 2010	Marco Etcheverry Marco Etcheverry John Harkes	24 23 22 29 20 29 GP 27	115 141 122 198 74 79 OFF 18
1998 1997 1996 OFFSII YEAR 2010 2009	Marco Echeverry John Harkes DES PLAYER Santino Quaranta Luciano Emilio	24 23 22 29 20 29 20 29 GP 27 27	115 141 122 198 74 79 OFF 18 23
1998 1997 1996 OFFSII YEAR 2010 2009 2008	Marco Echeverry John Harkes DES PLAYER Santino Quaranta Luciano Emilio	24 23 22 29 20 29 20 29 GP 27 27 27 12	115 141 122 198 74 79 OFF 18 23 14
1998 1997 1996 OFFSII YEAR 2010 2009	Marco Echeverry John Harkes DES PLAYER Santino Quaranta Luciano Emilio Francis Doe Fred	24 23 22 29 20 29 20 29 20 29 27 27 27 12 26	115 141 122 198 74 79 OFF 18 23 14 21
1998 1997 1996 OFFSII YEAR 2010 2009 2008	Marco Etcheverry John Harkes DES PLAYER Santino Quaranta Luciano Emilio Francis Doe Fred Luciano Emilio	24 23 22 29 20 29 20 29 GP 27 27 27 12	115 141 122 198 74 79 OFF 18 23 14
1998 1997 1996 OFFSII YEAR 2010 2009 2008 2007	Marco Echeverry John Harkes DES PLAYER Santino Quaranta Luciano Emilio Francis Doe Fred	24 23 22 29 20 29 20 29 GP 27 27 12 26 29	115 141 122 198 74 79 OFF 18 23 14 21 21

2004	Alecko Eskandarian	24	14
2003	Ali Curtis	17	9
2000	Earnie Stewart	21	9
2002	Eliseo Quintanilla	9	15
2002	Abdul Thompson Contob	25	30
2001	Abdul Thompson Conteh	25	19
1999	Jaime Moreno Roy Lassiter	30	43
	HOY LASSILEI		
1998	Roy Lassiter	25	30
1997	Raul Diaz Arce	22	32
1996	Raul Diaz Arce	28	35
CAME	WINNING GOALS		
YEAR	PLAYER	GP	GWG
2010	Danny Allsopp	23	3
2010	Luciano Emilio	23	3
2009	Luciano Emilio	27	4
2008	Luciano Emilio	29	4
2007	Jaime Moreno	29 32	
2006	Jaime ivioreno	32 25	5 3
2005	Freddy Adu	31	
	Christian Gomez Santino Quaranta	18	3 3
2004	Alecko Eskandarian	24	
2004 2003	Ben Olsen		5 4
		26	
2002	Marco Etcheverry	24	3
2001	Abdul Thompson Conteh	25	5
2000	A.J. Wood	24	2
1999	Jaime Moreno	25	5
1998	Roy Lassiter	25	5
1997 1996	Jaime Moreno Steve Rammel	20 26	5
1990	Steve hammer	20	6
GAME	WINNING ASSISTS		
YEAR	PLAYER	GP	GWA
2010	Adam Cristman	17	1
	Chris Pontius	17	1
	Santino Quaranta	27	1
2009	Christian Gomez	27	3
2008	Jaime Moreno	25	3 3
2007	Christian Gomez	27	5
2006	Christian Gomez	30	4
2005	Christian Gomez	31	3
2004	Jaime Moreno	27	5
2003	Marco Etcheverry	25	2
2000	Ben Olsen	26	2
2002	Marco Etcheverry	24	3
2001	Eric Denton	11	2
2001	Marco Etcheverry	23	2
	Mark Lisi	25	2
2000	Jaime Moreno	25	2
1999	Roy Lassiter	30	5
1000	Jaime Moreno	25	5
1998	Marco Etcheverry	29	5
1997	John Harkes	25	3
1007	Tony Sanneh	29	3
1996	Marco Etcheverry	26	6
	TY-KICK GOALS		
	PLAYER	GP	PKG
2010	Jaime Moreno	21	1
	Carey Talley Jaime Moreno	15	1
2009	Jaime Moreno	24	6
2008	Jaime Moreno	25	4
2007	Jaime Moreno	21	4
2006	Jaime Moreno	32	3
2005	Jaime Moreno	29	9
2004	Jaime Moreno	27	1
2003	Marco Etcheverry	25	5
2002	Jaime Moreno	16	1
2001			
	Jaime Moreno	24	2
2000	Jaime Moreno	25	2
2000 1999	Jaime Moreno Jaime Moreno	25 25	2 2
2000	Jaime Moreno Jaime Moreno Roy Lassiter	25 25 25	2 2 3
2000 1999 1998	Jaime Moreno Jaime Moreno Roy Lassiter Jaime Moreno	25 25 25 31	2 2 3 3
2000 1999 1998 1997	Jaime Moreno Jaime Moreno Roy Lassiter Jaime Moreno Jaime Moreno	25 25 25 31 20	2 2 3 5
2000 1999 1998	Jaime Moreno Jaime Moreno Roy Lassiter Jaime Moreno	25 25 25 31	2 2 3 3
2000 1999 1998 1997 1996	Jaime Moreno Jaime Moreno Roy Lassiter Jaime Moreno Jaime Moreno Raul Diaz Arce	25 25 25 31 20	2 2 3 5
2000 1999 1998 1997 1996 GOALS	Jaime Moreno Jaime Moreno Roy Lassiter Jaime Moreno Jaime Moreno	25 25 31 20 28	2 2 3 5 4
2000 1999 1998 1997 1996	Jaime Moreno Jaime Moreno Roy Lassiter Jaime Moreno Raul Diaz Arce SPER GAME PLAYER Danny Allsopp	25 25 31 20 28 GP	2 2 3 5
2000 1999 1998 1997 1996 GOALS YEAR	Jaime Moreno Jaime Moreno Roy Lassiter Jaime Moreno Jaime Moreno Raul Diaz Arce	25 25 31 20 28	2 2 3 5 4 G
2000 1999 1998 1997 1996 GOALS YEAR 2010	Jaime Moreno Jaime Moreno Roy Lassiter Jaime Moreno Raul Diaz Arce SPER GAME PLAYER Danny Allsopp	25 25 31 20 28 GP 23	2 2 3 5 4 G 5
2000 1999 1998 1997 1996 GOALS YEAR 2010 2009	Jaime Moreno Jaime Moreno Roy Lassiter Jaime Moreno Raul Diaz Arce SPER GAME PLAYER Danny Allsopp Jaime Moreno	25 25 31 20 28 GP 23 24	2 2 3 5 4 G 5 9
2000 1999 1998 1997 1996 GOALS YEAR 2010 2009 2008	Jaime Moreno Jaime Moreno Roy Lassiter Jaime Moreno Raul Diaz Arce SPER CAME PLAYER Danny Allsopp Jaime Moreno Luciano Emilio	25 25 31 20 28 GP 23 24 27	2 2 3 5 4 G 5 9 11
2000 1999 1998 1997 1996 GOALS YEAR 2010 2009 2008 2007	Jaime Moreno Jaime Moreno Roy Lassiter Jaime Moreno Raul Diaz Arce SPER GAME PLAYER Danny Allsopp Jaime Moreno Luciano Emilio Luciano Emilio Christian Gomez	25 25 31 20 28 GP 23 24 27 29	2 2 3 5 4 G 5 9 11 20
2000 1999 1998 1997 1996 GOALS YEAR 2010 2009 2008 2007 2006	Jaime Moreno Jaime Moreno Roy Lassiter Jaime Moreno Raul Diaz Arce SPER GAME PLAYER Danny Allsopp Jaime Moreno Luciano Emilio Luciano Emilio Christian Gomez Jaime Moreno	25 25 31 20 28 GP 23 24 27 29 30	2 2 3 5 4 G 5 9 11 20 14
2000 1999 1998 1997 1996 GOALS YEAR 2010 2009 2008 2007 2006 2005	Jaime Moreno Jaime Moreno Roy Lassiter Jaime Moreno Raul Diaz Arce SPER CAME PLAYER Danny Allsopp Jaime Moreno Luciano Emilio Christian Gomez Jaime Moreno Alecko Eskadarian	25 25 31 20 28 GP 23 24 27 29 30 29	2 2 3 5 4 G 5 9 11 20 14 16
2000 1999 1998 1997 1996 GOALS YEAR 2010 2009 2008 2007 2006 2005 2004	Jaime Moreno Jaime Moreno Roy Lassiter Jaime Moreno Raul Diaz Arce SPER GAME PLAYER Danny Allsopp Jaime Moreno Luciano Emilio Luciano Emilio Christian Gomez Jaime Moreno	25 25 31 20 28 GP 23 24 27 29 30 29 24	2 2 3 5 4 G 5 9 11 20 14 16 10
2000 1999 1998 1997 1996 GOALS YEAR 2010 2009 2008 2007 2006 2005 2004 2004	Jaime Moreno Jaime Moreno Roy Lassiter Jaime Moreno Raul Diaz Arce S PER GAME PLAYER Danny Allsopp Jaime Moreno Luciano Emilio Christian Gomez Jaime Moreno Alecko Eskandarian Marco Etchevery	25 25 25 31 20 28 GP 23 24 27 29 30 29 24 25	2 2 3 5 4 G 5 9 11 20 14 16 10 6
2000 1999 1998 1997 1996 GOALS YEAR 2010 2009 2008 2007 2006 2005 2004 2003 2004 2003 2002	Jaime Moreno Jaime Moreno Roy Lassiter Jaime Moreno Raul Diaz Arce SPER CAME PLAYER Danny Allsopp Jaime Moreno Luciano Emilio Luciano Emilio Christian Gomez Jaime Moreno Alecko Eskandarian Marco Etcheverry Ali Curtis Abdul Thompson Conteh	25 25 25 31 20 28 GP 23 24 27 29 30 29 24 25 20	2 2 3 5 4 G 5 9 11 20 14 16 10 6 5
2000 1999 1998 1997 1996 GOALS YEAR 2010 2009 2008 2007 2006 2005 2004 2005 2004 2003 2002	Jaime Moreno Jaime Moreno Roy Lassiter Jaime Moreno Jaime Moreno SPER GAME PLAYER Danny Allsopp Jaime Moreno Luciano Emilio Luciano Emilio Christian Gomez Jaime Moreno Alecko Eskandarian Marco Etcheverny AbiCut Tison Conteh Jaime Moreno	25 25 25 31 20 28 GP 23 24 27 29 30 29 24 25 20 25	2 2 3 5 4 G 5 9 11 20 14 16 10 6 5 14
2000 1999 1998 1997 1996 GOALS YEAR 2010 2008 2007 2006 2005 2004 2003 2004 2002 2001	Jaime Moreno Jaime Moreno Roy Lassiter Jaime Moreno Raul Diaz Arce SPER CAME PLAYER Danny Allsopp Jaime Moreno Luciano Emilio Luciano Emilio Christian Gomez Jaime Moreno Alecko Eskandarian Marco Etcheverry Ali Curtis Abdul Thompson Conteh Jaime Moreno Roy Lassiter	25 25 25 31 20 28 GP 23 24 27 29 30 29 24 25 20 25 25	2 2 3 5 4 G 5 9 11 20 14 10 6 5 14 12
2000 1999 1998 1997 1996 GOALS YEAR 2010 2009 2008 2007 2006 2005 2004 2003 2004 2003 2002 2001 2000 2001 2000	Jaime Moreno Jaime Moreno Roy Lassiter Jaime Moreno Raul Diaz Arce SPER CAME PLAYER Danny Allsopp Jaime Moreno Luciano Emilio Luciano Emilio Christian Gomez Jaime Moreno Alecko Eskandarian Marco Etcheverry Ali Curtis Abdul Thompson Conteh Jaime Moreno Roy Lassiter Roy Lassiter	25 25 25 31 20 28 GP 23 24 27 29 30 29 24 25 20 25 25 30	2 2 3 5 4 G 5 9 11 20 14 10 6 5 14 12 18
2000 1999 1998 1997 1996 YEAR 2010 2009 2008 2007 2006 2005 2004 2005 2004 2005 2004 2002 2001 2000 1999	Jaime Moreno Jaime Moreno Roy Lassiter Jaime Moreno Raul Diaz Arce SPER CAME PLAYER Danny Allsopp Jaime Moreno Luciano Emilio Luciano Emilio Christian Gomez Jaime Moreno Alecko Eskandarian Marco Etcheverry Ali Curtis Abdul Thompson Conteh Jaime Moreno Roy Lassiter Roy Lassiter	25 25 25 31 20 28 GP 23 24 27 29 20 29 24 25 20 25 20 25 30 25	2 2 3 5 4 G 5 9 11 20 14 16 10 6 5 14 12 18 18
2000 1999 1998 1997 1996 YEAR 2010 2009 2008 2007 2006 2005 2004 2005 2006 2005 2004 2003 2002 2001 2000 1999 1998 1997	Jaime Moreno Jaime Moreno Roy Lassiter Jaime Moreno Jaime Moreno SPER GAME PLAYER Danny Allsopp Jaime Moreno Luciano Emilio Luciano Emilio Christian Gomez Jaime Moreno Alecko Eskandarian Marco Etcheverny Ali Curtis Abdul Thompson Conteh Jaime Moreno Roy Lassiter	25 25 25 31 20 28 GP 23 24 27 29 30 29 24 25 20 25 20 25 20	2 2 3 5 4 G 5 9 11 20 14 16 5 14 12 18 18

AVG 0.22 0.38 0.41 0.69 0.47 0.55 0.42 0.24 0.25 0.56 0.48 0.60 0.72 0.80 0.82

VEAD	S PER GAME	GP	ASTS	AVG	
2009	PLAYER Santino Quaranta	22	A313 6	0.27	
2008	Jaime Moreno	25	6 10	0.40	
2007	Christian Gomez	27	9 11	0.33	
2006	Santino Quaranta Jaime Moreno Christian Gomez Christian Gomez Jaimi Walker Jaime Moreno Marco Etcheverry Bobby Convey Marco Etcheverry Marco Etcheverry Marco Etcheverry Marco Etcheverry Marco Etcheverry	25 27 30	11	0.37	
2005	Jamil Walker	22	7 14 7 8 7	0.32	
2004	Jaime Moreno	27	14	0.52	
2003	Marco Etcheverry	25	0	0.28	
2002	Bobby Convey	12	7	0.58	
2000	Marco Etcheverry	22	8	0.36	
1999	Marco Etcheverry	22	8 17 19 11 19	0.77	
1998	Marco Etcheverry	29	19	0.66	
1997	Marco Etcheverry Marco Etcheverry	20	11	0.55	
1996 Minimu	Marco Etcheverry m: 5 assists	30 22 27 25 24 12 22 22 29 20 26	19	0.73	
SCORIN	IG PCT.	~ ~			PCT
2010	PLAYER Andy Najar	GP 26	26 26	G	13.9
2009	Jaime Moreno	20	22	9	40.9
2007	Luciano Emilio	29	79	20	25.3
2006	Christian Gomez	30	63	14	22.2
2005	Jaime Moreno	29	77	16	20.8
2004	Jaime Moreno	27	39	7	17.9
2003	Dema Kovalenko	26	26	6	23.1
2002	Ali Curtis	20	25	5	20.0
2001	Abdul Inompson Conten	25	/1	14	19.7 17.6
1999	Boy Lassiter	20	00 85	12	21.2
1998	Roy Lassiter	25	85	18	21.2
1997	Jaime Moreno	20	66	16	24.2
1996	Andy Najar Jaime Moreno Luciano Emilio Christian Gomez Jaime Moreno Dema Kovalenko Ali Curtis Abdul Thompson Conteh Jaime Moreno Roy Lassiter Jaime Moreno Steve Rammel	26	SH 36 22 79 63 77 26 25 71 68 85 85 66 54	14	25.9
SHOTS	ON GOAL PCT.				
YEAR	PLAYER Santino Quaranta	GP	SH	SOG 24 29 47 31 46 25 25 40 37 26	PCT
2010	Santino Quaranta	27	58	24	41.4
2009	Luciano Emilio	27	59	29	49.2
2007	Luciano Emilio	29	79	47	59.5
2006	Jaime Moreno	32	51	31	60.8
2005	Santino Quaranta Luciano Emilio Luciano Emilio Jaime Moreno Jaime Moreno Bobby Convey Jaime Moreno Jaime Moreno Ban Olsen	29	//	46	59.7
2004	Jaime Moreno	27	39	25	64.1 64.1
2002	laime Moreno	20	59 60	20	66.7
2000	Jaime Moreno	25	68	37	54.4
1999	Ben Olsen	28	43	26	60.5
1998	Ben Olsen Ben Olsen	31	44	25	56.8
1997	Jaime Moreno	31 20 26	66	26 25 46 32	69.7
1996	Ben Olsen Jaime Moreno Steve Rammel	26	43 44 66 54	32	59.3
Minimu	m: 20 shots on goal				
GAMES	PLAYED IN GOAL				
YEAR	PLAYER	GP			
2010	Troy Perkins	22			
2009	Josh Wicks	19 17			
2008	Zach Wells	29			
2006	Troy Perkins	30			
2005	Nick Rimando	30			
2004	Troy Perkins	16			
2003	Nick Rimando	25			
2002	Nick Rimando	28			
2001	PLAYER Troy Perkins Josh Wicks Zach Wells Troy Perkins Troy Perkins Nick Rimando Nick Rimando Nick Rimando Nick Rimando Mike Ammann Tom Presthus Tom Presthus Scott Garlick	19 20			
2000	Tom Prestnus	20			
1999 1998 1997	Scott Garlick	25			
1997	Scott Garlick	14			
1996	Scott Garlick Jeff Causey	19			
CAME	STARTED IN GOAL				
		GS			
2010	Troy Perkins	22			
2009	Josh Wicks	19			
2008	Zach Wells	17			
2007	Troy Perkins	29			
2006	PLAYER Troy Perkins Josh Wicks Zach Wells Troy Perkins Nick Rimando Nick Rimando Nick Rimando Nick Rimando Mike Ammann Tom Presthus Tom Presthus	30			
2005	Nick Rimando	30			
2004	Iroy Perkins	16			
2003	Nick Rimando	25 28			
2002	Mike Ammann	28 19			
2000	Tom Presthus	20			
1999	Tom Presthus	26			
1998	Scott Garlick Scott Garlick	25			
1997	Scott Garlick	13			
1996	Jeff Causey	18			

A (E A D	ES PLAYED IN GOAL PLAYER	MIN				
2010	Troy Perkins	1980				
2009	Josh Wicks	1672				
2008	Zach Wells	1530				
2007	Troy Perkins	2610				
2006	Iroy Perkins	2700 2700				
2005	Trov Perkins	1440				
2003	Nick Rimando	2318				
2002	Nick Rimando	2588				
2001	Mike Ammann	1739				
2000	Tom Presthus	1741 2227				
1999	Scott Garlick	2227				
1997	Scott Garlick	1171				
1996	PLAYEH Troy Perkins Josh Wicks Zach Wells Troy Perkins Nick Rimando Nick Rimando Nick Rimando Nick Rimando Mike Ammano Tom Presthus Scott Garlick Scott Garlick Jeff Causey	1620				
GOALS	AGAINST AVG. PLAYER Troy Perkins Josh Wicks Louis Crayton Troy Perkins Troy Perkins Nick Rimando Nick Rimando Nick Rimando Nick Rimando Nick Rimando Nick Rimando Nick Rimando Scott Garlick Scott Garlick Scott Garlick Mark Simpson m: 1000 minutes played			GA 37 26 19 32 34 35 13 29 40 38 21 34 35 22 21		
YEAR	PLAYER Tour Darking	GP	MIN	GA	GAA 1.68	
2010	Josh Wicks	19	1980	37 26	1.68	
2008	Louis Crayton	12	1080	19	1.58	
2007	Troy Perkins	29	2610	32	1.10 1.13	
2006	Troy Perkins	30	2700	34	1.13	
2005	Nick Rimando	30	2700	35	1.17	
2004	Nick Rimando	13	11/0	13	1.00 1.13	
2003	Nick Rimando	20	2588	29	1.13	
2002	Mike Ammann	19	1739	38	1.97	
2000	Mark Simpson	13	1177	21	1.39 1.97 1.61 1.37 1.43 1.69	
1999	Tom Presthus	26	2227	34	1.37	
1998	Scott Garlick	25	2205	35	1.43	
1997	Scott Garlick	14	1171	22	1.69	
1996	Mark Simpson	15	1260	21	1.50	
WINNI	VG PCT. PLAYER Josh Wicks Zach Wells Troy Perkins Troy Perkins Nick Rimando Nick Rimando Nick Rimando Nick Rimando Mark Simpson Mark Simpson Tom Presthus Scott Gariick Mark Simpson m: 5 wins			LOST 5 8 6 9 3 9 14 2 1 1 5 6		
YEAR	PLAYER	GP	WON	LOST	TIED	PCT
2009	Josh Wicks Zoob Wiello	19	5	5	8	.500
2008	Troy Perkins	29	0 16	6	7	672
2006	Troy Perkins	30	15	6	9	.650
2005	Nick Rimando	30	15	9	6	.600
2004	Nick Rimando	13	7	3	3	.654
2003	Nick Rimando	25	10	9	6	.520
2002	Nick Rimando	28	9	14	5	.411
2001	Mark Simpson	/	5	2	0	./14
1999	Tom Presthus	9 6	5	1	0	.007
1997	Scott Garlick	14	9	5	0	.643
1996	Mark Simpson	15	7	6	ō	.538
WINS	PLAYER Bill Hamid Troy Perkins					
YEAR	PLAYER	GP 8 22	WON			
2010	Bill Hamid	8	3			
	Troy Perkins	22 19 17 29 30 30 13 25 28 7 20	3			
2009	Josh Wicks	19	5			
2008	Zach vvens Trov Perkins	29	8 16			
2006	Troy Perkins	30	15			
2005	Nick Rimando	30	15			
2004	Nick Rimando	13	7			
2003	Nick Rimando	25	10			
2002	Nick Rimando	28	9			
2001	Nick Rimando Mark Simpson Tom Presthus	/	5 4			
2000	Mark Simpson	7 20 13	4			
1999	Tom Presthus	26	17			
1998	Scott Garlick	25 14	19			
1997	Scott Garlick	14	9			
1996	Troy Perkins Josh Wicks Zach Wells Troy Perkins Nick Rimando Nick Rimando Nick Rimando Nick Rimando Mark Simpson Tom Presthus Mark Simpson Tom Presthus Scott Garlick Scott Garlick Jeff Causey	19	9			
LOSSE	S	-				
YEAR	PLAYER		LOST			
2010	Troy Perkins		15 5			
2009 2008	Josh Wicks	19 17	5 8			
2008	Zach Wells Troy Perkins	29	8 6			
2007	Troy Perkins	30	6			
2005	Nick Rimando	30	9			
2004	Troy Perkins	16	6			
2003	Nick Rimando	25	9			
2002	Nick Rimando	28	14			
2001	Mike Ammann Tom Presthus	19 20	14			
2000 1999	Tom Presthus	20 26	13 8			
1999	Scott Garlick	25	5			
1997	Scott Garlick	14	5			
1996	Jeff Causey	19	10			

SAVES YEAR 2010 2009 2008 2007 2006 2005 2004 2003 2002 2001 2000 1999 1998 1997 1996	PLAYER Troy Perkins Josh Wicks Zach Wells Troy Perkins Troy Perkins Nick Rimando Troy Perkins Nick Rimando Mike Ammann Tom Presthus Tom Presthus Scott Garlick Scott Garlick Jeff Causey	GP 22 19 17 30 30 16 25 28 19 20 26 25 14	SVS 72 78 56 117 100 92 52 100 131 73 78 88 88 88 57 70		
SHUT					
YEAR 2010 2008 2007 2006 2007 2006 2005 2004 2003 2002 2001 2000 1999 1998 1997 1996	PLAYER Tray Perkins Josh Wicks Louis Crayton Tray Perkins Tray Perkins Nick Rimando Nick Rimando Nick Rimando Nick Rimando Nick Rimando Mika Ammann Mark Simpson Tom Presthus Tom Presthus Scott Garlick Mark Simpson Mark Simpson	GP 22 19 29 30 30 30 30 30 30 25 28 19 7 20 26 25 7 15	SHO 5 5 4 8 8 11 4 7 7 1 1 2 3 7 3 3 3		
SAVES YEAR	PERCENTAGE PLAYER	00.0	AVES	SOG	PCT
2010 2009 2008 2007 2006 2005 2004 2003 2002 2001 2000 1999 1998 1997 1996	Tray Perkins Josh Wicks Louis Crayton Tray Perkins Tray Perkins Nick Rimando Tray Perkins Nick Rimando Nick Rimando Nick Rimando Nick Rimando Nick Rimando Nick Rimando Nick Rimando Scott Garlick Scott Garlick Scott Garlick Mark Simpson Im: 40 saves	GF 3 22 19 12 29 30 16 25 28 19 20 26 25 14 15	72 78 43 117 100 92 52 100 131 73 78 88 88 57 46	109 104 64 155 140 128 81 131 183 111 127 129 129 82 69	66.1 75.0 67.2 75.5 71.4 71.9 64.2 76.3 71.6 65.8 61.4 68.2 68.2 68.2 69.5 66.7

INDIVIDUAL SINGLE-SEASON LEADERS

GAMES PLAYED

GAINE	S PLAYED		
YEAR	PLAYER Jeff Agoos	GP 32	
1996	Jell Agoos John Maessner	32	
2005	John Maessner Brian Carroll	32	
1996 1997 2005 2006 2006	Freddy Adu	32	
2006	Jaime Moreno	32	
GAMES	STARTED		
1996	S STARTED PLAYER Jeff Agoos Jaime Moreno Brian Carroll Jaime Moreno st tiod with	GS 32	
1998	Jaime Moreno	31	
2006	Brian Carroll	31	
2006 9 playor	Jaime Moreno s tied with	31 30	
5 player	s ded with	30	
MINUT	ES PLAYED	MIN	
1996	Jeff Agoos	2805	
2006	Brian Carroll	2779	
2005	Nick Rimando	2700	
2006	Bobby Boswell Jaime Moreno	2700 2700	
2006	PLAYED PLAYER Jeff Agoos Brian Carroll Nick Rimando Bobby Boswell Jaime Moreno Troy Perkins	2700	
GOALS YEAR	PLAYER Raul Diaz Arce Luciano Emilio Roy Lassiter Roy Lassiter Jaime Moreno Jaime Moreno Jaime Moreno	GP	GOALS
1996	Raul Diaz Arce	28	23
2007	Luciano Emilio	29	20
1998	Roy Lassiter	25 30	18 18
1999	Jaime Moreno	20	16
1998	Jaime Moreno	31 29	16
2005	Jaime Moreno	29	16
ASSIST	S		
YEAR	PLAYER	GP	ASTS
1996	S PLAYER Marco Etcheverry Marco Etcheverry Jaime Moreno Jaime Moreno	20	19 19
1999	Marco Etcheverry	22	17
2004	Jaime Moreno		14
1999	Jaime Moreno	25	13
SHOTS			
YEAR	PLAYER Boul Diaz Area	GP	SHOTS
	PLAYER Raul Diaz Arce Jaime Moreno	20	SHOTS 100 87
	Jaime Moreno Roy Lassiter	31 25	87 85
	Jaime Moreno Roy Lassiter Roy Lassiter	31 25	87 85 85
YEAR 1996 1998 1998 1999 2007	Jaime Moreno Roy Lassiter	31	87 85
1998 1998 1999 2007 SHOTS	Jaime Moreno Roy Lassiter Roy Lassiter Christian Gomez ON GOAL	31 25 30 27	87 85 85 82
1998 1998 1999 2007 SHOTS	Jaime Moreno Roy Lassiter Roy Lassiter Christian Gomez ON GOAL	31 25 30 27	87 85 85 82
1998 1998 1999 2007 SHOTS	Jaime Moreno Roy Lassiter Roy Lassiter Christian Gomez ON GOAL	31 25 30 27	87 85 85 82 SOG 49 48
1998 1998 1999 2007 SHOTS	Jaime Moreno Roy Lassiter Roy Lassiter Christian Gomez ON GOAL	31 25 30 27 GP 28 31 30	87 85 85 82 SOG 49 48
1998 1998 1999 2007 SHOTS	Jaime Moreno Roy Lassiter Roy Lassiter Christian Gomez ON GOAL	31 25 30 27 GP 28 31 30	87 85 85 82 SOG 49 48 47 47
1998 1998 1999 2007 SHOTS	Jaime Moreno Roy Lassiter Roy Lassiter Christian Gomez ON GOAL	31 25 30 27 GP 28 31 30 29 20	87 85 85 82 82 80 49 48 47 47 46
1998 1998 1999 2007 SHOTS	Jaime Moreno Roy Lassiter Roy Lassiter Christian Gomez ON GOAL	31 25 30 27 GP 28 31 30	87 85 85 82 SOG 49 48 47 47
1998 1998 1999 2007 SHOTS YEAR 1996 1998 1999 2007 1997 1998 2005	Jaime Moreno Roy Lassiter Roy Lassiter Christian Gomez ON GOAL PLAYER Raul Diaz Arce Jaime Moreno Roy Lassiter Luciano Emilio Jaime Moreno Roy Lassiter Jaime Moreno	31 25 30 27 GP 28 31 30 29 20 25	87 85 85 82 82 80 49 48 47 47 46 46
1998 1998 1999 2007 SHOTS YEAR 1996 1999 2007 1999 2007 1997 1998 2005 FOULS YEAR	Jaime Moreno Roy Lassiter Roy Lassiter Christian Gomez ON GOAL PLAYER Raul Diaz Arce Jaime Moreno Roy Lassiter Luciano Emilio Jaime Moreno Roy Lassiter Jaime Moreno COMMITTED PLAYER	31 25 30 27 GP 28 31 30 29 20 25 29 GP	87 87 85 85 82 85 82 49 48 47 47 46 46 46 46
1998 1998 1999 2007 SHOTS YEAR 1996 1999 2007 1999 2007 1997 1998 2005 FOULS YEAR	Jaime Moreno Roy Lassiter Roy Lassiter Christian Gomez ON GOAL PLAYER Raul Diaz Arce Jaime Moreno Roy Lassiter Luciano Emilio Jaime Moreno Roy Lassiter Jaime Moreno COMMITTED PLAYER	31 25 30 27 GP 28 31 30 29 20 25 29 GP 29	87 87 85 85 82 85 82 49 48 47 47 46 46 46 46
1998 1998 1999 2007 SHOTS YEAR 1996 1999 2007 1999 2007 1997 1998 2005 FOULS YEAR	Jaime Moreno Roy Lassiter Roy Lassiter Christian Gomez ON GOAL PLAYER Raul Diaz Arce Jaime Moreno Roy Lassiter Luciano Emilio Jaime Moreno Roy Lassiter Jaime Moreno COMMITTED PLAYER Carey Talley Geoff Auroper	31 25 30 27 GP 28 31 30 29 20 25 29 GP 29 29 20	87 87 85 85 82 82 82 49 48 47 47 46 46 46 46 46 FC 76 75
1998 1998 1999 2007 SHOTS YEAR 1996 1998 1999 2007 1997 1998 2005 FOULS YEAR 2000 1999 2000	Jaime Moreno Roy Lassiter Roy Lassiter Christian Gomez DIAYER Raul Diaz Arce Jaime Moreno Roy Lassiter Luciano Emilio Jaime Moreno Roy Lassiter Jaime Moreno COMMITTED PLAYER Carey Talley Geoff Aunger Richie Williams Geoff Aunger	31 25 30 27 GP 28 31 30 29 20 25 29 GP 29	87 87 85 85 82 82 82 49 48 47 47 46 46 46 46 46 76 76 76 68 67
1998 1998 1999 2007 SHOTS YEAR 1996 1999 2007 1999 2007 1997 1998 2005 FOULS YEAR	Jaime Moreno Roy Lassiter Roy Lassiter Christian Gomez ON GOAL PLAYER Raul Diaz Arce Jaime Moreno Roy Lassiter Luciano Emilio Jaime Moreno Roy Lassiter Jaime Moreno COMUNITED PLAYER Carey Talley Geoff Aunger Richie Williams	31 25 30 27 GP 28 31 30 29 20 25 29 GP 29 26 29	87 87 85 85 82 82 82 82 49 48 47 47 46 46 46 76 76 75 68
1998 1998 1999 2007 SHOTS YEAR 1996 1999 2007 1997 1997 2005 FOULS YEAR 2000 1999 2000 2000 2000	Jaime Moreno Roy Lassiter Roy Lassiter Christian Gomez ON GOAL PLAYER Raul Diaz Arce Jaime Moreno Roy Lassiter Luciano Emilio Jaime Moreno Roy Lassiter Jaime Moreno COMMITTED PLAYER Carey Talley Geoff Aunger Richie Williams Geoff Aunger Dema Kovalenko	31 25 30 27 GP 28 31 30 29 20 25 29 GP 29 26 29 26	87 87 85 85 82 82 82 49 48 47 47 46 46 46 46 46 76 76 76 68 67
1998 1998 1999 2007 SHOTS YEAR 1996 1999 2007 1999 2005 FOULS YEAR 2000 2000 2000 2000 2000 2003 FOULS	Jaime Moreno Roy Lassiter Roy Lassiter Christian Gomez ON GOAL PLAYER Raul Diaz Arce Jaime Moreno Roy Lassiter Luciano Emilio Jaime Moreno Roy Lassiter Jaime Moreno COMMITTED PLAYER Carey Talley Geoff Aunger Dema Kovalenko SUFFERED PLAYER	31 25 30 27 GP 28 31 30 29 20 25 29 26 29 26 26 26 26	87 87 85 85 82 82 82 82 49 48 47 46 46 46 46 46 46 75 68 67 67 55 87 75 56 87 75 75 75 75 75 75 75 75 75 75 75 75 75
1998 1998 1999 2007 SHOTS YEAR 1996 1999 2007 1999 2005 FOULS YEAR 2000 2000 2000 2000 2000 2003 FOULS	Jaime Moreno Roy Lassiter Roy Lassiter Christian Gomez PLAYER Raul Diaz Arce Jaime Moreno Roy Lassiter Luciano Emilio Jaime Moreno Roy Lassiter Jaime Moreno COMMITTED PLAYER Carey Talley Geoff Aunger Richie Williams Geoff Aunger Dema Kovalenko SUFFERED PLAYER Jaime Moreno	31 25 30 27 GP 28 31 30 29 20 25 29 26 29 26 26 26 GP 24	87 87 85 85 82 49 48 47 46 46 46 46 46 46 75 68 67 67 67 67 58 87
1998 1998 1999 2007 SHOTS YEAR 1996 1999 2007 1999 2005 FOULS YEAR 2000 2000 2000 2000 2000 2003 FOULS	Jaime Moreno Roy Lassiter Roy Lassiter Christian Gomez ON GOAL PLAYER Raul Diaz Arce Jaime Moreno Roy Lassiter Jaime Moreno Roy Lassiter Jaime Moreno COMMITTED PLAYER Carey Talley Geoff Aunger Richie Williams Geoff Aunger Dema Kovalenko SUFFERED PLAYER Jaime Moreno Jaime Moreno	31 25 30 27 GP 28 31 30 29 20 25 29 GP 29 26 29 26 29 26 29 26 29 26 29	87 87 85 85 82 82 82 82 49 48 47 46 46 46 46 46 46 75 68 67 67 55 87 75 56 87 75 75 75 75 75 75 75 75 75 75 75 75 75
1998 1998 1999 2007 SHOTS YEAR 1996 1998 1999 2007 1997 1997 1997 1998 2005 FOULS YEAR 2000 2000 2000 2000 2000 2000 2000 20	Jaime Moreno Roy Lassiter Roy Lassiter Christian Gomez ON GOAL PLAYER Raul Diaz Arce Jaime Moreno Roy Lassiter Luciano Emilio Jaime Moreno Roy Lassiter Jaime Moreno COMMITTED PLAYER Carey Talley Geoff Aunger Dema Kovalenko SUFFERED PLAYER Jaime Moreno Jaime Moreno Ben Olsen Jaime Moreno	31 25 30 27 GP 28 31 30 20 25 29 20 25 29 20 25 29 26 26 26 26 26 GP 24 25 25 25 25	87 85 85 82 49 48 47 47 47 46 46 46 46 76 76 68 67 67 67 67 81 81 80 74
1998 1999 2007 SHOTS YEAR 1996 1998 1999 2007 2005 FOULS YEAR 2000 2000 2000 2000 2000 2000 2000 20	Jaime Moreno Roy Lassiter Roy Lassiter Christian Gomez ON GOAL PLAYER Raul Diaz Arce Jaime Moreno Roy Lassiter Luciano Emilio Jaime Moreno COMMITTED PLAYER Carey Talley Geoff Aunger Beoff Aunger Dema Kovalenko SUFFERED PLAYER Jaime Moreno Jaime Moreno Jaime Moreno Jaime Moreno Jaime Moreno Ben Olsen	31 25 30 27 GP 28 31 30 29 20 25 29 29 20 25 29 20 25 29 26 26 GP 24 25 26	87 85 85 82 49 48 47 46 46 46 46 46 46 75 67 67 67 67 67 87 81 80
1998 1998 1998 2007 YEAR 1996 1998 2007 1997 1997 1997 1997 1997 2005 FOULS YEAR 2000 2000 2000 2000 2000 2000 2000 20	Jaime Moreno Roy Lassiter Roy Lassiter Christian Gomez ON GOAL PLAYER Raul Diaz Arce Jaime Moreno Roy Lassiter Luciano Emilio Jaime Moreno Roy Lassiter Jaime Moreno COMMITTED PLAYER Geoff Aunger Dema Kovalenko SUFFERED PLAYER Jaime Moreno Jaime Moreno Jaime Moreno Jaime Moreno Dem Gusen Jaime Moreno Dema Kovalenko	31 25 30 27 6P 28 31 30 29 20 25 29 20 29 20 29 26 29 26 29 26 29 26 29 26 29 26 29 26 22 26 22 26 22 26 26 27 27 27 29 29 20 29 29 20 29 29 20 29 20 29 20 29 20 29 20 20 20 20 20 20 20 20 20 20 20 20 20	87 85 85 82 SOG 49 48 47 47 47 46 46 46 46 46 46 46 57 5 68 67 67 67 87 80 74 80 74
1998 1998 1998 2007 YEAR 1996 1998 2007 1997 1997 1997 1997 1997 2005 FOULS YEAR 2000 2000 2000 2000 2000 2000 2000 20	Jaime Moreno Roy Lassiter Roy Lassiter Christian Gomez ON GOAL PLAYER Raul Diaz Arce Jaime Moreno Roy Lassiter Luciano Emilio Jaime Moreno Roy Lassiter Jaime Moreno COMMITTED PLAYER Geoff Aunger Dema Kovalenko SUFFERED PLAYER Jaime Moreno Jaime Moreno Jaime Moreno Jaime Moreno Dem Gusen Jaime Moreno Dema Kovalenko	31 25 30 27 GP 28 31 30 29 20 25 29 26 25 29 26 26 26 26 26 26 26 26 26 26 26 26 26	87 87 85 82 82 82 82 82 49 48 47 47 47 47 47 46 46 46 46 46 46 76 75 68 67 67 67 67 67 67 67 67 81 80 74 68 74 80 74 80 74 80 74 80 74 80 75 80 80 80 80 80 80 80 80 80 80 80 80 80
1998 1998 1998 2007 YEAR 1996 1998 2007 1997 1997 1997 1997 1997 2005 FOULS YEAR 2000 2000 2000 2000 2000 2000 2000 20	Jaime Moreno Roy Lassiter Roy Lassiter Christian Gomez ON GOAL PLAYER Raul Diaz Arce Jaime Moreno Roy Lassiter Luciano Emilio Jaime Moreno Roy Lassiter Jaime Moreno COMMITTED PLAYER Geoff Aunger Dema Kovalenko SUFFERED PLAYER Jaime Moreno Jaime Moreno Jaime Moreno Jaime Moreno Dem Gusen Jaime Moreno Dema Kovalenko	31 25 30 27 GP 28 31 30 29 20 25 29 26 25 29 26 26 26 26 26 26 26 26 26 26 26 26 26	87 87 85 82 82 82 82 82 82 49 48 47 47 47 47 46 46 46 46 46 46 76 75 68 67 67 67 67 81 80 74 68 80 74 68 80 74 9 80 74 80 74 81 82 82 82 82 82 82 82 82 82 82 82 82 82
1998 1998 1998 2007 YEAR 1996 1998 2007 1997 1997 1997 1997 1997 2005 FOULS YEAR 2000 2000 2000 2000 2000 2000 2000 20	Jaime Moreno Roy Lassiter Roy Lassiter Christian Gomez ON GOAL PLAYER Raul Diaz Arce Jaime Moreno Roy Lassiter Luciano Emilio Jaime Moreno Roy Lassiter Jaime Moreno COMMITTED PLAYER Geoff Aunger Dema Kovalenko SUFFERED PLAYER Jaime Moreno Jaime Moreno Jaime Moreno Jaime Moreno Dem Gusen Jaime Moreno Dema Kovalenko	GP 25 29 26 29 26 29 26 29 26 29 26 29 26 29 26 29 26 29 26 29 26 29 26 29 26 29 26 29 29 26 29 29 29 29 29 29 29 29 29 29 29 29 29	87 87 85 82 82 82 82 82 49 48 47 47 47 47 47 46 46 46 46 46 46 76 75 68 67 67 67 67 67 67 67 67 81 80 74 68 74 80 74 80 74 80 74 80 74 80 75 80 80 80 80 80 80 80 80 80 80 80 80 80
1998 1998 1998 2007 YEAR 1996 1998 2007 1997 1997 1997 1997 1997 2005 FOULS YEAR 2000 2000 2000 2000 2000 2000 2000 20	Jaime Moreno Roy Lassiter Roy Lassiter Christian Gomez ON GOAL PLAYER Raul Diaz Arce Jaime Moreno Roy Lassiter Luciano Emilio Jaime Moreno Roy Lassiter Jaime Moreno COMMITTED PLAYER Geoff Aunger Dema Kovalenko SUFFERED PLAYER Jaime Moreno Jaime Moreno Jaime Moreno Jaime Moreno Dem Gusen Jaime Moreno Dema Kovalenko	GP 25 29 26 29 26 29 26 29 26 29 26 29 26 29 26 29 26 29 26 29 26 29 26 29 26 29 26 29 29 26 29 29 29 29 29 29 29 29 29 29 29 29 29	87 87 85 82 82 82 82 82 49 48 47 47 47 47 46 46 46 46 46 46 46 46 76 75 68 67 67 67 67 81 80 74 68 80 74 9 9 9
1998 1998 2007 SHOTS SHOTS SHOTS SHOTS T998 2007 1998 2007 FOULS 2007 2007 2000 2000 2000 2000 2000 200	Jaime Moreno Roy Lassiter Roy Lassiter Christian Gomez ON GOAL PLAYER Raul Diaz Arce Jaime Moreno Roy Lassiter Luciano Emilio Jaime Moreno Roy Lassiter Jaime Moreno COMUTTED PLAYER Carey Talley Geoff Aunger Dema Kovalenko SUFFERED PLAYER Jaime Moreno Jaime Moreno Jaime Moreno Jaime Moreno Dema Kovalenko	GP 26 27 30 27 30 27 30 29 20 25 29 26 29 26 29 26 29 26 29 26 29 26 29 26 29 26 29 26 29 26 29 26 29 26 29 29 26 29 29 20 27 27 27 27 27 27 27 27 27 27 27 27 27	87 87 85 82 82 82 82 82 84 47 47 47 46 46 46 46 46 75 67 67 67 67 67 67 67 67 67 67 67 67 67

EJECTIONS (RED CARDS)

	PLAYER	GP	EJECT		
1999	PLAYER Carlos Llamosa	17 25 29 29 27	2		
2004	Dema Kovalenko	25	2		
2005	Jaime Moreno	29	2 2		
2006	Joshua Gros Bryan Namoff	29	2		
2000	Carlos Llamosa Dema Kovalenko Jaime Moreno Joshua Gros Bryan Namoff	27	2		
CORNE	R KICKS	0.0	01/		
1998	PLAYER Marco Etcheverry	GP 29 22 24 22 23	LK 198		
2000	Marco Etcheverry	22	141		
2002	Marco Etcheverry	24	139		
1999	Marco Etcheverry Marco Etcheverry Marco Etcheverry Marco Etcheverry Marco Etcheverry Marco Etcheverry	22	122		
2001	Marco Etcheverry	23	115		
OFFSIC	ES				
YEAR	PLAYER	GP	OFF		
1999	Roy Lassiter	30	43		
1990	Raul Diaz Arce	20	OFF 43 35 32		
1998	Roy Lassiter	25	30		
2001	PLAYER Roy Lassiter Raul Diaz Arce Raul Diaz Arce Roy Lassiter Abdul Thompson Conteh	25	30		
YEAR	PLAYER	GP	GWG		
1996	Steve Rammel	26	6		
1997	Jaime Moreno	20	5		
1998	Hoy Lassiter	25	5		
2001	Abdul Thompson Conteh	25	5		
2004	Alecko Eskandarian	24	5		
2006	WINNING GOALS PLAYER Steve Rammel Jaime Moreno Roy Lassiter Jaime Moreno Abdul Thompson Conteh Alecko Eskandarian Jaime Moreno	32	5		
CANAL					
YEAR	PLAYER	GP	GWA 6 5 5		
1996	Marco Etcheverry	26	6		
1998	Marco Etcheverry	29	5		
1999	Roy Lassiter	30	5		
2004	Jaime Moreno	25	5 5		
2007	Minumuk ASSISTS PLAYER Marco Etcheverry Marco Etcheverry Roy Lassiter Jaime Moreno Jaime Moreno Christian Gomez	25 27 27	5		
YEAR	TY-KICK GOALS	GP	PKG		
2005	Jaime Moreno	29	9		
2009	Jaime Moreno	24	6		
1997	Jaime Moreno	20	5		
1997 2003	Jaime Moreno Marco Etcheverry Baul Diaz Area	20 25	5		
1997 2003 1996 2007	Jaime Moreno Marco Etcheverry Raul Diaz Arce Jaime Moreno	20 25 28 21	5 5 4 4		
1997 2003 1996 2007 2008	Jaime Moreno Marco Etcheverry Raul Diaz Arce Jaime Moreno Jaime Moreno	20 25 28 21 25	5 5 4 4 4		
00416	DED CAME	GP 29 24 20 25 28 21 25			
00416	DED CAME			AVG	
00416	DED CAME			AVG 0.82	
00416	DED CAME			AVG 0.82 0.80	
00416	DED CAME			AVG 0.82 0.80 0.72	
00416	DED CAME			AVG 0.82 0.80 0.72 0.69 0.68	
GOALS YEAR 1996 1997 1998 2007 1997	PER GAME PLAYER Raul Diaz Arce Jaime Moreno Roy Lassiter Luciano Emilio Raul Diaz Arce		5 5 4 4 4 4 GLS 23 16 18 20 15	AVG 0.82 0.80 0.72 0.69 0.68	
GOALS YEAR 1996 1997 1998 2007 1997 Minimu	PER GAME PLAYER Raul Diaz Arce Jaime Moreno Roy Lassiter Luciano Emilio Raul Diaz Arce m: 5 goals			AVG 0.82 0.80 0.72 0.69 0.68	
GOALS YEAR 1996 1997 1998 2007 1997 Minimu	PER GAME PLAYER Raul Diaz Arce Jaime Moreno Roy Lassiter Luciano Emilio Raul Diaz Arce m: 5 goals	GP 28 20 25 29 22	GLS 23 16 18 20 15		
GOALS YEAR 1996 1997 1998 2007 1997 Minimu	PER GAME PLAYER Raul Diaz Arce Jaime Moreno Roy Lassiter Luciano Emilio Raul Diaz Arce m: 5 goals	GP 28 20 25 29 22	GLS 23 16 18 20 15		
GOALS YEAR 1996 1997 1998 2007 1997 Minimu	PER GAME PLAYER Raul Diaz Arce Jaime Moreno Roy Lassiter Luciano Emilio Raul Diaz Arce m: 5 goals	GP 28 20 25 29 22	GLS 23 16 18 20 15		
GOALS YEAR 1996 1997 1998 2007 1997 Minimu	PER GAME PLAYER Raul Diaz Arce Jaime Moreno Roy Lassiter Luciano Emilio Raul Diaz Arce m: 5 goals	GP 28 20 25 29 22	GLS 23 16 18 20 15		
GOALS YEAR 1996 1997 1998 2007 1997 Minimu	PER GAME PLAYER Raul Diaz Arce Jaime Moreno Roy Lassiter Luciano Emilio Raul Diaz Arce m: 5 goals	GP 28 20 25 29 22	GLS 23 16 18 20 15		
GOALS YEAR 1996 1997 1998 2007 1997 Minimu ASSIST YEAR 1999 1996 1998 2001 1997	PER GAME PLAYER Raul Diaz Arce Jaime Moreno Roy Lassiter Luciano Emilio Raul Diaz Arce m: 5 goals TS PER GAME PLAYER Marco Etcheverry Marco Etcheverry Marco Etcheverry Bobby Convey Marco Etcheverry	GP 28 20 25 29 22			
GOALS YEAR 1996 1997 1998 2007 Minimu ASSIST YEAR 1999 1996 1998 2001 1997 Minimu	PER GAME PLAYER Raul Diaz Arce Jaime Moreno Roy Lassiter Luciano Emilio Raul Diaz Arce m: 5 goals FS PER GAME PLAYER Marco Etcheverry Marco Etc	GP 28 20 25 29 22	GLS 23 16 18 20 15		
GOALS YEAR 1996 1997 1998 2007 1997 Minimu ASSIST YEAR 1999 1996 2001 1997 Minimu SCORII	PER GAME PLAYER Raul Diaz Arce Jaime Moreno Roy Lassiter Luciano Emilio Raul Diaz Arce m: 5 goals FS PER GAME PLAYER Marco Etcheverry Marco Etc	GP 28 20 25 29 22 GP 22 26 29 12 20	GLS 23 16 18 20 15 15 ASTS 17 19 19 7 11	AVG 0.77 0.73 0.66 0.58 0.55	DOT
GOALS YEAR 1996 1997 1998 2007 1997 Minimu ASSIST YEAR 1999 1996 1998 2001 1997 Minimu Minimu SCORIII YEAR	PER GAME PLAYER Raul Diaz Arce Jaime Moreno Roy Lassiter Luciano Emilio Raul Diaz Arce m: 5 goals S PER GAME PLAYER Marco Etcheverry Marco Etch	GP 28 20 25 29 22 GP 22 26 29 12 20	GLS 23 16 18 20 15 15 ASTS 17 19 19 7 11	AVG 0.77 0.73 0.66 0.58 0.55	PCT 40.9
GOALS YEAR 1996 1997 1998 2007 1997 Minimu ASSIST YEAR 1999 1996 1998 2001 1997 Minimu Minimu SCORIII YEAR	PER GAME PLAYER Raul Diaz Arce Jaime Moreno Roy Lassiter Luciano Emilio Raul Diaz Arce m: 5 goals S PER GAME PLAYER Marco Etcheverry Marco Etch	GP 28 20 25 29 22 GP 22 26 29 12 20	GLS 23 16 18 20 15 15 ASTS 17 19 19 7 11	AVG 0.77 0.73 0.66 0.58 0.55	PCT 40.9 27.8
GOALS YEAR 1996 1997 1998 2007 1997 Minimu ASSIST YEAR 1999 1996 1998 2001 1997 Minimu Minimu SCORIII YEAR	PER GAME PLAYER Raul Diaz Arce Jaime Moreno Roy Lassiter Luciano Emilio Raul Diaz Arce m: 5 goals S PER GAME PLAYER Marco Etcheverry Marco Etch	GP 28 20 25 29 22 GP 22 26 29 12 20	GLS 23 16 18 20 15 15 ASTS 17 19 19 7 11	AVG 0.77 0.73 0.66 0.58 0.55	PCT 40.9 27.8 25.9
GOALS YEAR 1996 1997 1998 2007 1997 Minimu ASSIST YEAR 1999 1996 1998 2001 1997 Minimu Minimu SCORIII YEAR	PER GAME PLAYER Raul Diaz Arce Jaime Moreno Roy Lassiter Luciano Emilio Raul Diaz Arce m: 5 goals S PER GAME PLAYER Marco Etcheverry Marco Etch	GP 28 20 25 29 22 GP 22 26 29 12 20	GLS 23 16 18 20 15 15 ASTS 17 19 19 7 11	AVG 0.77 0.73 0.66 0.58 0.55	PCT 40.9 27.8 25.9 25.3
GOALS YEAR 1996 1997 1998 2007 Minimu ASSIST YEAR 1999 1996 2001 YEAR 2009 2008 1996 2007	PER GAME PLAYER Raul Diaz Arce Jaime Moreno Roy Lassiter Luciano Emilio Raul Diaz Arce m: 5 goals FS PER GAME PLAYER Marco Etcheverry Marco Etcheverry Jaime Moreno Jaime Moreno Jaime Moreno Steve Rammel Luciano Emilio Fred	GP 28 20 25 29 22 GP 22 26 29 12 20	GLS 23 16 18 20 15	AVG 0.77 0.73 0.66 0.58 0.55	PCT 40.9 27.8 25.9 25.3 25.0
GOALS YEAR 1996 1997 1998 2007 Minimu ASSIST YEAR 1999 1996 1998 2001 1997 Minimu YEAR 2009 2008 1996 2007 2007 Minimu	PER GAME PLAYER Raul Diaz Arce Jaime Moreno Roy Lassiter Luciano Emilio Raul Diaz Arce m: 5 goals FS PER GAME PLAYER Marco Etcheverry Marco Etcheverry Steve Rammel Luciano Emilio Fred m: 5 goals	GP 28 20 25 29 22 GP 22 26 29 12 20	GLS 23 16 18 20 15 15 ASTS 17 19 19 7 11	AVG 0.77 0.73 0.66 0.58 0.55	PCT 40.9 27.8 25.9 25.3 25.0
GOALS YEAR 1996 1997 1998 2007 1997 Minimu YEAR 1999 1996 1998 2001 1997 Minimu SCORII YEAR 2009 2008 1996 2007 2007 2007 2007	PER GAME PLAYER Raul Diaz Arce Jaime Moreno Roy Lassiter Luciano Emilio Raul Diaz Arce m: 5 goals FPER GAME PLAYER Marco Etcheverry Marco Etcheverry Marco Etcheverry Marco Etcheverry m: 5 assits VG PCT. PLAYER Jaime Moreno Steve Rammel Luciano Emilio Fred m: 5 goals	GP 28 20 25 29 22 26 29 22 20 GP 24 25 26 29 26 29 26	GLS 23 16 18 20 15 17 19 19 7 11 5 5 4 79 28	AVG 0.77 0.73 0.66 0.58 0.55 9 10 14 20 7	
GOALS YEAR 1996 1997 1998 2007 1997 Minimu YEAR 1999 1996 1998 2001 1997 Minimu SCORII YEAR 2009 2008 1996 2007 2007 2007 2007	PER GAME PLAYER Raul Diaz Arce Jaime Moreno Roy Lassiter Luciano Emilio Raul Diaz Arce m: 5 goals FPER GAME PLAYER Marco Etcheverry Marco Etcheverry Marco Etcheverry Marco Etcheverry m: 5 assits VG PCT. PLAYER Jaime Moreno Steve Rammel Luciano Emilio Fred m: 5 goals	GP 28 20 25 29 22 26 29 22 20 GP 24 25 26 29 26 29 26	GLS 23 16 18 20 15 17 19 19 7 11 5 5 4 79 28	AVG 0.77 0.73 0.66 0.58 0.55 9 10 14 20 7	
GOALS YEAR 1996 1997 1998 2007 1997 Minimu YEAR 1999 1996 1998 2001 1997 Minimu SCORII YEAR 2009 2008 1996 2007 2007 2007 2007	PER GAME PLAYER Raul Diaz Arce Jaime Moreno Roy Lassiter Luciano Emilio Raul Diaz Arce m: 5 goals FPER GAME PLAYER Marco Etcheverry Marco Etcheverry Marco Etcheverry Marco Etcheverry m: 5 assits VG PCT. PLAYER Jaime Moreno Steve Rammel Luciano Emilio Fred m: 5 goals	GP 28 20 25 29 22 26 29 22 20 GP 24 25 26 29 26 29 26	GLS 23 16 18 20 15 17 19 19 7 11 5 5 4 79 28	AVG 0.77 0.73 0.66 0.58 0.55 9 10 14 20 7	
GOALS YEAR 1996 1997 1998 2007 1997 Minimu YEAR 1999 1996 1998 2001 1997 Minimu SCORII YEAR 2009 2008 1996 2007 2007 2007 2007	PER GAME PLAYER Raul Diaz Arce Jaime Moreno Roy Lassiter Luciano Emilio Raul Diaz Arce m: 5 goals FPER GAME PLAYER Marco Etcheverry Marco Etcheverry Marco Etcheverry Marco Etcheverry m: 5 assits VG PCT. PLAYER Jaime Moreno Steve Rammel Luciano Emilio Fred m: 5 goals	GP 28 20 25 29 22 26 29 22 20 GP 24 25 26 29 26 29 26	GLS 23 16 18 20 15 17 19 19 7 11 5 5 4 79 28	AVG 0.77 0.73 0.66 0.58 0.55 9 10 14 20 7	
GOALS YEAR 1996 1997 1998 2007 1997 Minimu YEAR 1999 1996 1998 2001 1997 Minimu SCORII YEAR 2009 2008 1996 2007 2007 2007 2007	PER GAME PLAYER Raul Diaz Arce Jaime Moreno Roy Lassiter Luciano Emilio Raul Diaz Arce m: 5 goals FPER GAME PLAYER Marco Etcheverry Marco Etcheverry Marco Etcheverry Marco Etcheverry m: 5 assits VG PCT. PLAYER Jaime Moreno Steve Rammel Luciano Emilio Fred m: 5 goals	GP 28 20 25 29 22 26 29 22 20 GP 24 25 26 29 26 29 26	GLS 23 16 18 20 15 17 19 19 7 11 5 5 4 79 28	AVG 0.77 0.73 0.66 0.58 0.55 9 10 14 20 7	
GOALS YEAR 1998 2007 1998 2007 1998 2007 1997 YEAR 1996 1997 2001 1997 Minimu SCORII 1997 2001 1997 2001 1997 2007 Minimu SHOTS 2007 1997 2007 Minimu SHOTS 1997 2001 1997 2001 1997 2002	PER GAME PLAYER Raul Diaz Arce Jaime Moreno Roy Lassiter Luciano Emilio Raul Diaz Arce m: 5 goals FPER GAME PLAYER Marco Etcheverry Marco Etcheverry Marco Etcheverry Marco Etcheverry m: 5 assits VG PCT. PLAYER Jaime Moreno Steve Rammel Luciano Emilio Fred m: 5 goals	GP 28 20 25 29 22 26 29 22 20 GP 24 25 26 29 26 29 26	GLS 23 16 18 20 15 15 ASTS 17 19 19 7 11	AVG 0.77 0.73 0.66 0.58 0.55 9 10 14 20 7	

GAMES PLAYED IN GOAL YEAR PLAYER 2005 Nick Rimando 2006 Troy Perkins 2007 Troy Perkins 2002 Nick Rimando 1999 Tom Presthus	GP 30 30 29 28 26				WINS YEAR 1998 1999 2007 2005 2006	PLAYER Scott Garlick Tom Presthus Troy Perkins Nick Rimando Troy Perkins	GP 25 26 29 30 30	WON 19 17 16 15 15	
GAMES STARTED IN GOAL YEAR PLAYER 2005 Nick Rimando 2006 Tray Perkins 2007 Tray Perkins 2002 Nick Rimando 1999 Tom Presthus	GS 30 30 29 28 26				LOSSI YEAR 2010 2001 2002 2000 1996 2003	ES PLAYER Troy Perkins Mike Ammann Nick Rimando Tom Presthus Jeff Causey Nick Rimando	GP 22 19 28 20 19 25	LOST 15 14 14 13 10 9	
MINUTES PLAYED IN GOAL YEAR PLAYER 2005 Nick Rimando 2006 Troy Perkins 2007 Troy Perkins 2002 Nick Rimando 2003 Nick Rimando	MIN 2700 2700 2610 2588 2318				2005 SAVES YEAR 2002 2007 2003 2006	PLAYER Nick Rimando Troy Perkins Nick Rimando Troy Perkins	30 GP 28 29 25 30	9 SVS 131 117 100 100	
GOALS AGAINST AVG. YEAR PLAYER 2004 Nick Rimando 2007 Troy Parkins 2003 Nick Rimando 2006 Troy Parkins 2005 Nick Rimando Minimum: 1000 minutes played WINNING PCT.	GP MIN 13 1170 29 2610 25 2318 30 2700 30 2700		GAA 1.00 1.10 1.13 1.13 1.17		2005 SHUT YEAR 2005 2006 2007 1998 2002 2003	Nick Rimando DUTS PLAYER Nick Rimando Troy Perkins Scott Garlick Nick Rimando Nick Rimando	30 GP 30 29 25 28 25	92 SHO 11 8 8 7 7 7	
YEAR PLAYER 1999 Mark Simpson 1998 Tom Presthus 1998 Scott Garlick 2001 Mark Simpson 1999 Tom Presthus Minimum: 5 wins	GP WON 9 6 6 5 25 19 7 5 26 17	LOST 1 5 2 8	TIED 0 0 0 0 0	PCT .857 .833 .792 .714 .680		S PERCENTAGE PLAYER Nick Rimando Troy Perkins Josh Wicks Nick Rimando Nick Rimando	GP 25 29 19 30 28	SAVES SOG 100 131 117 155 78 104 92 128 131 183	PCT 76.3 75.5 75.0 71.9 71.6

Minimum: 40 saves

ALL-TIME MLS STATISTICS

UNF	POS	PLAYER	GP	~~	MIN	~		SHT	SOG	FC	FS	OFF	СК	~	-
99	F	Jaime Moreno	329	GS 288	25277	G 131	A 102	674	388	389	г э 688	172	206	C 29	E 6
10	M	Christian Gomez	124	113	9252	45	33	254	141	125	158	30	255	25	Ő
21	F	Raul Diaz Arce	68	65	5743	44	10	219	121	74	68	87	1	8	1
11	F	Luciano Emilio	87	77	6778	41	8	215	116	73	95	55	0	6	1
27	F	Roy Lassiter	67	55	5217	36	17	175	95	58	78	81	1	10	1
10	M	Marco Etcheverry	191	180	16305	34	101	319	156	209	433	46	963	56	4
14	M	Ben Olsen	221	200	17098	29	49	283	155	436	474	75	145	45	2
25	F	Santino Quaranta	138	110	9972	23	25	239	103	123	229	76	132	23	0
11 14	F	Alecko Eskandarian	81	47	4494 2425	20	7 4	151 70	77 43	91	105 54	34 34	33 0	17	2
20	F	Steve Rammel Abdul Thompson Conteh	37 30	29 22	2425 1962	15 15	4	70 80	43 49	43 36	54 25	34	0	5 3	0
20	M	Tony Sanneh	71	69	5688	14	25	104	55	125	74	19	2	12	0
6	M	John Harkes	83	80	7135	14	23	137	65	78	107	35	180	10	Ő
6	F	A.J. Wood	74	29	3218	14	9	105	45	79	62	27	0	6	ō
21	F	Dema Kovalenko	77	74	6621	12	14	104	47	145	145	24	8	15	4
9	F	Freddy Adu	87	59	5448	11	17	125	57	88	158	39	124	8	0
7	M-F	Fred	72	60	5209	11	16	72	30	119	88	34	11	13	2
8	D	Carey Talley	124	96	8848	10	10	90	37	223	118	1	0	29	2 3
17 16	M	Joshua Gros Richie Williams	110 169	101 164	9080 14597	9 8	14 29	103 109	55 42	161 352	103 199	15 12	2 13	20 34	3
30	M	Bobby Convey	89	80	7253	8	16	142	42 71	138	123	33	76	34 18	2
23	D	Eddie Pope	143	140	12228	8	8	67	23	163	123	2	0	12	1
20	M	John Maessner	73	42	4171	7	14	63	35	25	47	6	3	4	Ó
7	M	Ryan Nelsen	81	78	6970	7	5	63	32	124	48	ō	ō	13	2
12	D	Jeff Agoos	135	131	11696	6	17	108	39	118	200	2	25	14	1
17	F	Ali Curtis	37	18	1841	6	5	44	18	36	61	17	1	3	0
13	F-M	Chris Pontius	45	36	3302	6	4	81	29	37	55	17	0	6	0
20	M	Eliseo Quintanilla	27	21	1905	5	5	42	24	38	42	20	3	4	0
8	F	Hristo Stoitchkov	21	9	901	5	5	30	12	18	27	8	16	6	0
17 14	F M-F	Roy Wegerle	22 26	15 22	1388 1983	5 5	3 1	30 36	18 13	21 25	14 25	34 6	29 2	1 6	0
9	F	Andy Najar Danny Allsopp	20	18	1983	5	0	36 37	13	25 10	25 19	4	0	2	0
12	D	Mike Petke	58	55	4997	5	0	22	13	91	29	0	0	16	0
26	M	Bryan Namoff	195	179	16045	4	16	56	20	295	149	4	1	36	4
5	D	Geoff Aunger	74	61	5602	4	11	49	16	173	56	1	1	24	1
8	M	Earnie Stewart	47	44	4016	4	6	57	24	50	25	15	94	8	0
5	M	Ben Iroha	17	15	1104	4	5	14	6	23	14	1	0	3	1
17	M	Mark Lisi	31	22	1985	4	5	33	16	33	32	3	19	2	0
32	D	Bobby Boswell	80	78	7007	4	4	24	12	106	31	0	0	19	1
5	D	Facundo Erpen	49	49 14	4203	4	4	39	13	74	43	0	0 42	9	1
10 15	M	Marcelo Gallardo Jesse Marsch	15 15	14	1161 325	4 4	3 3	31 6	17 4	12 8	43 1	3 0	42 0	3 0	1 0
17	F	Chris Albright	56	39	3581	4	2	95	44	82	80	30	3	8	0
11	F	Pete Marino	15	5	616	4	0	16	13	16	10	7	0	2	Ő
8	M	Brian Kamler	72	50	4770	3	9	57	22	39	60	5	2	4	1
13	M-F	Jamil Walker	41	9	1144	3	8	28	16	17	18	13	2	0	0
7	M	Kris Kelderman	42	17	1727	3	7	25	12	21	17	0	8	1	0
19	M	Clyde Simms	153	118	10781	3	7	85	37	100	52	2	0	11	0
22	M	Rodney Wallace	39	36	3189	3	5	33	12	63	22	6	0	10	0
20	F	Ronald Cerritos	20	16	1460	3	2	35	15	16	15	12	0	1	0
18 13	D M	Carlos Llamosa Shawn Medved	83 27	75 13	6658 1171	3 3	2 1	19 17	8 12	129 23	81 22	0 1	0 5	16 0	3 0
29	M	Stephen Armstrong	15	12	1112	3	0	17	12	23	19	0	5	3	0
16	M	Brian Carroll	121	106	9585	2	11	41	12	164	69	1	8	21	0
4	F	Marc Burch	76	65	5713	2	8	44	18	80	41	1	48	16	1
11	M	Petter Villegas	18	14	1346	2	5	30	11	34	17	9	4	1	0
11	D	Mario Gori	50	39	3376	2	3	28	18	50	41	6	7	8	1
4	D	Clint Peay	43	33	3114	2	2	16	7	49	25	1	0	7	0
33	M	Judah Cooks	23	9	876	2	1	6	5	22	7	0	0	5	1
7	F	Adam Cristman	17	8	708	2	1	15	4 7	17	13	8	0	2	0
30 2	F D	Francis Doe Julius James	14 31	4 24	475 2388	2 2	0	11 15	4	7 51	3 20	16 0	1 0	0	0 0
2	D	Diego Sonora	27	24	2388	2	5	10	4 5	11	20 15	1	2	8 2	0
18	M	Devon McTavish	83	69	6149	1	4	23	11	80	48	2	1	13	0
13	M	Jose Alegria	38	26	2270	1	3	35	19	61	38	2	8	10	1
31	M	Eric Denton	27	21	1887	1	3	8	5	16	16	1	13	3	0
15	M	Rod Dyachenko	42	13	1452	1	3	19	10	65	17	8	4	9	0
17	F	Thabiso Khumalo	27	13	1096	1	3	21	9	15	10	11	2	0	0
33	F	Nicholas Addlery	11	4	456	1	2	9	2	11	8	10	0	1	0
23	D	Gonzalo Martinez	26	22	2102	1	2	9 20	2	29	18	1	0	6 7	1
8	M F	Ivan McKinley	23	23	1786 459	1 1	2 1		5	38 11	16		0		1
7 3	г D	Lucio Filomeno Galin Ivanov	12 24	5 22	459 2011	1	1	11 16	э 8	35	13 15	3 1	0 4	2 6	0
9	F	Ange N'Silu	9	4	452	1	1	7	0 4	4	6	3	0	1	0
7	M	Matias Donnet	8	7	521	1	ò	5	3	5	3	õ	3	1	Ő
5	F	Quavas Kirk	10	1	135	1	Õ	3	1	3	2	3	0	0	Ő
24	M	Nana Kuffour	8	3	271	1	Ō	4	1	6	6	1	0	0	0
2	D	Gonzalo Peralta	18	17	1514	1	0	6	3	26	13	2	0	3	0
3	M	Joe Vide	8	7	590	1	0	6	1	17	5	0	0	1	0
17	F	Henry Zambrano	5	3	240	1	0	10	4	4	4	6	0	0	0
12 34	D-M M	Ivan Guerrero	13 25	13 18	1149 1673	0	4 3	8 21	2	12 27	16 26	4 4	23 26	2 4	0
34 24	M D	Antonio Otero David Vaudreuil	25 39	18 32	1673 2937	0	3	21	9 5	27 33	26 22	4 2	26 0	4	0
24 19	D	Craig Ziadie	39 19	32 13	1334	0	3	8 5	3	33 45	22	0	0	6	0
20	F	Guy-Roland Kpene	15	8	626	0	2	18	12	17	10	8	2	2	0
11	M	Jason Moore	16	12	999	Ő	2	5	0	15	45	2	Ō	5	1
5	D	Milton Reyes	24	24	2204	0	2	9	3	45	42	1	1	6	1

															_
UNF 4	POS D	PLAYER Mark Watson	GP 11	GS 10	MIN 923	G 0	A 2	SHT 1	SOG	FC 20	FS 9	OFF 0	СК 0	С 3	E 0
12	D	John Wilson	28	13	1506	ō	2	6	3	32	20	2	0	3	0
6	M	Kasali Yinka Casal	4	0	105	0	1	0	0	8	3	1	0	1	0
33	M-D F	Micah Cooks	6	2	167	0	1	2 7	2	4	3	0	0	0	0
22 3	F D	Ryan Cordeiro Arnold Cruz	8 5	1 5	207 450	0 0	1 1	2	2 1	0 3	1 6	0 0	1 0	0 0	0 0
1	GK	Scott Garlick	39	38	3376	ŏ	1	0	ò	2	9	õ	õ	2	õ
7	M	Steve Guppy	5	4	286	0	1	1	0	1	4	4	11	1	0
21	F	Pablo Hernandez	14	13	1149	0	1	29	16	29	36	12	17	2	0
20 34	M F	Stephen King Franco Niell	20 7	16 3	1415 279	0 0	1 1	17 3	7 0	7 4	14 5	0 6	0 0	1 0	0 0
23	GK	Troy Perkins	, 99	99	8910	õ	1	0	õ	3	16	0	õ	2	0
18	GK	Nick Rimando	98	98	8956	ō	1	0	ō	3	20	õ	õ	4	Ō
2	GK	Mark Simpson	53	48	4531	0	1	0	0	0	7	0	0	0	0
19	M	Mike Slivinski	22	1 7	347	0	1 1	4	0	4 22	2	2	5 0	1	0
2 5	D D	David Stokes Scott Vermillion	24 12	12	852 953	0 0	1	9 4	2 0	32	11 7	0 1	0	1 2	0 0
6	M	Lazo Alavanja	17	10	1001	ŏ	Ó	13	5	20	12	ò	6	4	1
1	GK	Mike Ammann	19	19	1739	0	0	0	0	2	0	0	0	1	0
6	M	Kevin Ara	6	1	114	0	0	0	0	3	3	1	0	1	0
19 24	F M-F	Devin Barclay Brandon Barklage	3 7	1 3	113 303	0	0	0	0 1	5 9	3 2	2 1	0 1	1 2	0 0
17	M	Brian Bates	1	0	64	õ	0	1	ò	0	õ	ò	ò	0	0
28	GK	Clint Baumstark	1	1	100	0	0	0	0	0	0	0	0	0	0
27	M	Branko Boskovic	13	8	771	0	0	20	7	7	8	2	19	1	0
27 3	F D	Mike Burke G.R. Cannon	7 1	4 0	290 35	0 0	0	5 0	1	9 3	3 0	3 0	0 0	2 0	0 0
25	D	Danny Care	1	1	45	õ	0	Ő	õ	2	õ	õ	õ	1	0
30	M	Junior Carreiro	3	0	43	ō	0	0	ō	0	2	õ	õ	0	Ō
24	M-D	Jeff Carroll	2	1	101	0	0	0	0	3	0	0	0	0	0
21	D GK	Pat Carroll	4 1	3	186 90	0 0	0	0	0	1 0	0	0	0	0 0	0 0
12 12	F	Jose Carvallo Christian Castillo	10	1 8	90 691	0	0	14	0 4	9	0 12	0 4	0 18	2	0
26	GK	Jeff Causey	25	23	2071	ŏ	Ő	0	0	1	1	0	0	3	õ
22	F	Ben Crawley	5	0	82	0	0	1	0	2	2	0	0	1	0
27	GK	Louis Crayton	18	18	1620	0	0	0	0	1	7	0	0	2	0
29 21	GK M	Steve Cronin Stephen deRoux	2 10	2 3	180 343	0 0	0	0 5	0 1	0 6	0	0 4	0 0	0 1	0 0
6	M	John DiRaimondo	1	1	45	ŏ	ŏ	õ	ò	ŏ	ó	0	õ	ò	õ
3	D	Said Fazlagic	2	1	136	0	0	0	0	3	1	0	0	1	0
25	M	George Gelnovatch	2	2	135	0	0	0	0	1	4	0	0	0	0
24 16	D-M D	Ray Goodlett Jordan Graye	4 20	3 20	223 1662	0	0	1 5	0 3	6 10	3 14	0 1	0 0	1 1	0 0
28	GK	Bill Hamid	8	8	720	0	0	0	0	0	14	0	0	0	0
21	F	David Hayes	15	4	458	õ	Ő	12	4	7	4	4	2	õ	õ
5	D	Ezra Hendrickson	12	8	787	0	0	6	3	12	7	1	0	2	0
18	M	Mike Huwiler	5	3	247	0	0	0	0	1	3	0	0	1	0
3 8	M	Erik Imler Andrew Jacobson	19 17	15 8	1355 845	0 0	0	1 8	0 1	17 14	4 8	0 0	0 0	0 1	0 0
5	D	Dejan Jakovic	42	41	3694	ŏ	Ő	7	1	37	27	õ	õ	7	1
16	D	Greg Janicki	10	8	638	0	0	2	0	7	4	0	0	0	0
3	D	Avery John	6	3	348	0	0	0	0	8	1	0	0	4	0
1 28	GK M	Milos Kocic Shawn Kuykendall	4 2	3 0	308 10	0 0	0	0	0	1 1	0 1	0 0	0 0	0 1	0 0
20	D	Thor Lee	2	2	134	ŏ	ŏ	ŏ	ŏ	2	2	õ	õ	1	õ
24	F	Dennis Ludwig	2	0	30	0	0	2	1	0	0	0	0	0	0
21	M	Justin Mapp	3	0	28	0	0	0	0	0	0	1	0	0	0
26 19	GK F	Paul Marcoullier Thiago Martins	1 5	0 4	2 359	0 0	0	0 7	0 3	0 16	0 11	0 1	0 0	0 1	0 0
6	M-F	Domenic Mediate	26	8	1010	0	0	6	4	23	9	6	õ	3	õ
8	M	Justin Moose	8	4	320	0	0	6	4	6	5	0	2	1	0
6	M	Kurt Morsink	20	18	1558	0	0	11	4	20	24	0	0	5	0
20 22	F GK	Matt Nickell Jay Nolly	7 1	0 1	45 90	0 0	0	3 0	2 0	3 0	1 0	2 0	0 0	1 0	0 0
24	D	Curt Onalfo	4	0	79	õ	0	Ő	õ	0	1	õ	õ	0	0
3	D	Juan Manuel Pena	10	9	700	0	0	0	0	12	4	0	0	2	0
24	M	Trevor Perea	1	0	4	0	0	0	0	0	0	0	0	0	0
2 22	D GK	Orlando Perez Tom Presthus	8 59	1 58	268 5092	0 0	0	4	2 0	2 3	1 11	0 0	0 0	0 1	0 0
4	D	Brandon Prideaux	116	106	9672	0	0	8	3	170	124	3	õ	20	0
15	D	Barry Rice	2	1	86	ō	Ō	2	ō	1	1	õ	ō	0	Ō
31	D	J.P. Rodrigues	1	0	12	0	0	0	0	2	1	0	0	0	0
28	F F	Sergio Salas	1	0	18	0	0	0	0	1	0	0	0	0	0
31 16	M	Robert Ssejjemba Dan Stratford	1 5	0 1	25 81	0	0	1 1	1 0	1 2	0 0	1 0	0 0	0 0	0 0
9	F	Juan Suarez	2	2	160	õ	Ő	4	1	1	3	0	Ő	õ	õ
12	M	Danny Szetela	4	1	97	0	0	0	0	0	1	0	0	0	0
22	M	Joey Thieman	3	0	58	0	0	0	0	2	0	0	0	0	0
28 22	F F	Craig Thompson Jason Thompson	6 2	2 0	241 61	0 0	0 0	1 0	1 0	4 3	3 2	1 0	0 0	2 0	0 0
6	D	Greg Vanney	2 15	14	1261	0	0	2	1	3 18	6	0	12	2	0
11	M	Carlos Varela	6	1	173	0	0	1	0	5	2	2	1	0	0
15	D	Lawson Vaughn	3	2	225	0	0	0	0	0	1	0	0	0	0
1	GK	Doug Warren	6	5	494	0	0	0	0	1	0	0	0	0	0
1 12	GK M	Zach Wells Sterling Wescott	17 2	17 1	1530 102	0	0	0	0	0	1 1	0	0 2	0	0 0
31	GK	Josh Wicks	19	19	1672	0	0	0	0	0	4	0	0	4	0
26	M	Lyle Yorks	1	0	4	0	0	0	0	0	0	0	0	0	0
20	D	Michael Zaher	3	2	124	0	0	0	0	3	2	0	0	0	0
12	D Own-goal	Jed Zayner Is received	9 21	9	798	0	0	2	0	15	8	2	0	2	0
	TEAM TO	DTALS	458	458	41537	742	796	5882	2864	6987	6387	1374	2665	906	59
	OPPONE	NT TOTALS	458	458	41537	682	732	5318	2464	6537		1599	2049	819	51

ALL-TIME MLS STATISTICS

D.C. UNITED INDIVIDUAL GOALKEEPING

UNF	POS	GOALKEEPER	GP	GS	MIN	SHTS	SV	GA	GAA	PG	PA	W	L	т	SO
26	GK	Paul Marcoullier	1	0	2	0	0	0	0.00	0	0	0	0	0	0
28	GK	Clint Baumstark	1	1	100	1	0	1	0.90	0	0	0	0	1	0
29	GK	Steve Cronin	2	2	180	12	9	2	1.00	1	1	1	0	1	1
18	GK	Nick Rimando	98	98	8956	492	355	121	1.22	15	20	41	36	21	29
28	GK	Bill Hamid	8	8	720	31	20	10	1.25	0	0	3	5	0	1
23	GK	Troy Perkins	99	99	8910	493	346	131	1.32	13	17	39	34	26	24
31	GK	Josh Wicks	19	19	1672	104	78	26	1.40	4	5	5	5	8	5
2	GK	Mark Simpson	53	48	4529	263	181	75	1.49	8	8	26	18	4	9
27	GK	Louis Crayton	18	18	1620	95	64	27	1.50	0	0	5	7	6	5
1	GK	Scott Garlick	39	38	3376	211	145	57	1.52	3	3	28	10	0	9
1	GK	Doug Warren	6	5	494	43	32	9	1.64	2	2	0	3	2	0
1	GK	Zach Wells	17	17	1530	85	56	28	1.65	0	0	8	8	1	1
22	GK	Tom Presthus	59	58	5092	333	216	97	1.71	4	6	30	24	2	5
1	GK	Mike Ammann	19	19	1739	111	73	38	1.97	3	5	3	14	2	1
26	GK	Jeff Causey	25	23	2071	159	100	46	2.00	7	9	13	12	0	1
22	GK	Jay Nolly	1	1	90	9	7	2	2.00	0	0	0	1	0	0
1	GK	Milos Kocic	4	3	308	16	9	8	2.34	0	0	1	2	1	0
12	GK	Jose Carvallo	1	1	90	6	2	4	4.00	0	0	0	1	0	0
	TOTALS	TALS	458 458	458 458	41537 41537	2464 2864	1693 2000	682 742	1.48 1.61	60 70	76 83	203 180	180 203	75 75	95 98

ALL-TIME POSTSEASON STATISTICS

UNF	POS	PLAYER	GP	GS	MIN	G	Α	SHT	SOG	FC	FS	OFF	СК	с	Е
99	F	Jaime Moreno	32	31	2820	12	10	73	32	58	102	17	5	3	1
21	F	Raul Diaz Arce	10	9	844	8 7	1	29 30	18	19	9	20	0	0	0
27 20	M	Roy Lassiter Tony Sanneh	11 15	11 7	882 745	6	1 3	30 14	17 10	18 19	13 11	12 3	0 0	1 2	1 0
11	F	Alecko Eskandarian	7	7	596	4	1	22	11	11	20	8	8	1	0
10	M	Christian Gomez	11	11	825 2016	4	1 13	26 46	13 17	15 24	20 57	8 7	24 119	1	1
10 16	M	Marco Etcheverry Richie Williams	23 22	23 22	1922	3 2	13	46 24	10	24 43	57 22	1	0	5 3	0 1
14	M	Ben Olsen	22	22	1925	2	2	32	13	50	46	14	9	6	0
14	F	Steve Rammel	2	2	166	2	0	4	2	2	5	1	0	0	0
17 12	F D	Roy Wegerle Jeff Agoos	2 23	2 23	144 2074	2 1	0 4	3 21	2 7	0 27	0 44	5 2	0 2	0 2	0
8	M	Earnie Stewart	6	6	501	1	2	2	2	5	4	5	2	1	0
23	D	Eddie Pope	23	23 0	2028	1 1	1	10	3 3	27 2	28	1	0	1 0	0
13 26	M	Shawn Medved Bryan Namoff	5 12	0 12	113 1096	1	0	3 3	3	2	0 9	2	0 0	5	0
19	M	Clyde Simms	5	2	195	1	Ő	2	2	2	1	1	0	Ő	0
6	M	John Harkes	17	17	1507	0	6	21	10	23	35	7	23	0	0
24 20	D	David Vaudreuil John Maessner	9 15	6 13	566 1017	0	5 3	1 18	0 5	9 13	7 7	1 7	0	1 0	0
15	M	Rod Dyachenko	3	0	83	õ	2	2	0	2	2	1	0	Ő	1
17	M	Joshua Gros	8	5	575	0	2	3	0	8	9	0	0	1	0
3 9	D F	Carey Talley Freddy Adu	11 7	7 3	717 356	0	2 1	5 7	2 6	14 11	10 7	1 5	0 8	1 3	0
16	M	Brian Carroll	10	10	918	0	1	4	0	15	6	0	0	2	0
11	D	Mario Gori	10	9	767	0	1	3	1	10	11	1	0	1	0
7 4	M D	Ryan Nelsen Clint Peay	5 5	5 5	450 434	0	1 1	3 3	3 2	10 5	6 3	0	0	2 2	0
22	GK	Tom Presthus	13	12	1081	0	1	0	0	1	3	0	0	1	0
33	F	Nicholas Addlery	1	0	25	0	0	2	1	0	0	0	0	0	0
5 32	D D	Geoff Aunger Bobby Boswell	9 5	2 4	197 414	0	0	2	1 0	7 4	1 5	0 0	0 0	3 0	0
32 4	F	Marc Burch	2	2	131	0	0	0	0	4	5 1	0	0	0	0
7	M-F	Fred	2	2	180	Ő	Ő	1	0	5	8	0	2	0	0
24	M-D	Jeff Carroll	1	0	1	0	0	0	0	0	0	0	0	0	0
26 20	GK F	Jeff Causey Ronald Cerritos	1 2	0 1	1 111	0	0	0 1	0	0	0	0 2	0	0	0
30	M	Bobby Convey	2	2	180	Ō	Ō	1	ō	3	5	1	1	ō	0
33	M	Judah Cooks	2	0	10	0	0	0	0	0	0	0	0	0	0
7 11	M F	Matias Donnet Luciano Emilio	2 2	0 1	34 77	0	0	1 2	0 2	0	0 1	1 0	1 0	0 0	0 0
5	D	Facundo Erpen	5	5	365	Ő	Ő	3	3	8	3	õ	Ő	õ	Ő
7	F	Lucio Filomeno	1	0	45	0	0	1	0	2	2	0	0	1	0
1 5	GK D	Scott Garlick Ezra Hendrickson	5 2	5 1	449 142	0	0	0	0	1 0	5 1	0	0	1 0	0 0
5	M	Ben Iroha	3	0	43	0	0	2	2	0	3	0	0	0	0
3	D	Galin Ivanov	1	1	90	0	0	0	0	1	0	0	0	0	0
7 21	M F	Kris Kelderman Dema Kovalenko	1 7	0 7	2 597	0 0	0	0 11	0 3	0 15	0 14	0 0	0 2	0 4	0 1
20	F	Guy-Roland Kpene	1	1	45	0	0	0	0	10	3	0	0	0	0
18	D	Carlos Llamosa	13	13	1114	0	0	2	0	23	7	0	0	3	0
19 18	F M	Thiago Martins Devon McTavish	1 2	0	9 121	0	0	0 1	0 0	1 3	0 1	0 0	0 0	0 1	0 0
10	M	Jason Moore	3	1 0	41	0	0	0	0	0	1	0	0	0	0
1	GK	Troy Perkins	5	5	450	0	0	0	0	1	1	0	0	1	0
12 4	D D	Mike Petke Brandon Prideaux	6 7	6 4	570 387	0	0	1 0	0	10 8	4 7	0	0	1 1	0
4 25	F	Santino Quaranta	6	4	231	0	0	2	0	8	8	1	4	1	0
20	M	Eliseo Quintanilla	2	1	112	0	0	0	0	7	5	0	0	1	1
18 2	GK GK	Nick Rimando Mark Simpson	6 6	6 6	570 543	0 0	0 0	0 0	0 0	0 0	2 0	0 0	0 0	0 1	0
2 19	M	Mike Slivinski	1	0	543 9	0	0	0	0	0	0	0	0	0	0
4	D	Diego Sonora	5	4	366	Ō	Ō	0	Ō	10	5	2	0	1	0
8 6	F	Hristo Stoitchkov Greg Vanney	2 2	1	101 180	0	0	1	1	2	2	3 0	0 5	2 0	0
13	M-F	Jamil Walker	2	1	49	0	0	1	1	1	0	1	0	0	0
1	GK	Doug Warren	2	2	180	0	0	0	0	0	0	0	0	0	0
12	D	John Wilson	1 8	1 1	90	0	0	0 5	0	0 4	0 3	0 1	0	0	0
6	P Own-goal:	A.J. Wood s received	8	1	167	0 1	0	5	Z	4	3	1	0	0	0
	TEAM TO	TALS NT TOTALS	36 36	36 36	3280 3280	59 43	69 47	455 405	208 181	598 616	598 587	143 131	215 155	67 79	7 3
D.C	. UNI		AL	GC)ALK	EE	PIN	G							
UNF	POS	GOALKEEPER	GP	GS	MIN	SHT	s sv	GA	GAA	PG	PA	w	L	T	OT SO REC
26 1	GK GK	Jeff Causey Troy Perkins	1 5	0 5	1 450	0 17	0 11	0 5	0.00 1.00	0 0	0 0	0 1	1 2	0 2	0 0-0-0 1 0-0-0
1	GK	Scott Garlick	5	5	430	33	26	5	1.00	1	1	4	0	0	1 0-0-0
22	GK	Tom Presthus	13	12	1081	51	35	13	1.08	0	0	10	3	0	7 0-0-0
2 18	GK GK	Mark Simpson Nick Rimando	6 6	6 6	543 570	28 40	21 27	7 9	1.16 1.42	0	0 2	5 3	0 1	0 2	1 1-0-0 3 1-0-0
1	GK	Doug Warren	2	2	180	12	8	4	2.00	0	0	õ	2	0	0 0-0-0
	TEAM TO	TALS	36	36	3280	181	128	43	1.18	3	3	24	9	3 3	13 2-0-0
	OPPONEI	NT TOTALS	36	36	3280	208	143	59	1.62	1	1	9	24	3	9 0-2-0

ALL-TIME RESERVE DIVISION STATISTICS (2005-08)

POS	PLAYER	GP	GS	MIN	G	А	с	Е	GWG	GWA
FWD	Nicholas Addlery	12	10	866	3	2	1	ō	1	1
MID	Freddy Adu	5	3	270	1	3	1	0	0	1
MID	Roland Aguilara*	2	1	85	0	0	0	0	0	0
MID FWD	Jason Amaguana* Kenny Anaba*	3 7	0 4	69 363	0	0	0	0	0	0
DEF	Kenny Arena	7	6	584	0	1	0	0	0	0
MID	Bryan Arguez	9	9	753	1	0	1	0	1	0
FWD FWD	Jeremy Barlow Dwight Barnett*	8 2	5 2	507 108	1 1	0	1 0	0 0	0 0	0
DEE	Bobby Boswell	4	4	405	0	1	0	0	0	0
MID	Felix Brillant*	1	1	90	0	1	ō	Ō	0	Ō
DEF	Matthew Britner*	1	0	23	0	0	0	0	0	0
DEF DEF	Marc Burch Jonathan Burklo*	9 2	9 0	766 48	1 0	2 0	4 0	0	0	0
MID	Brian Carroll	5	2	259	0	0	0	0	0	0
MID	Jeff Carroll	22	20	1718	1	4	1	1	1	1
DEF	Pat Carroll	9	7 5	666 444	0	1	0	0	0	1
GK MID	Jose Carvallo Kasali Yinka Casal	6 5	5	444 436	0	0 1	0	0	0	0
MID	Aaron Chandler	3	2	195	õ	ò	ŏ	õ	õ	0
MID	Jacob Coggins*	1	1	68	0	0	1	0	0	0
DEF MID	Judah Cooks*	3 10	0 10	65 900	0 4	0	0	0	0	0
MID	Ryan Cordeiro Matt Cross	10	1	900 63	4	2 0	0	0	2 0	0
GK	Shawn Crowe	3	1	70	0	0	0	0	0	0
MID	Leo Cullen*	2	0	80	0	0	0	0	0	0
DEF M/D	Jeff Curtin Stephen deRoux	1 23	1 19	45 1609	0 0	0 1	0 2	0	0	0
FWD	Francis Doe	3	19	1009	0	0	0	0	0	0
MID	Rod Dyachenko	31	26	2311	7	9	3	0	0	2
DEF	Facundo Erpen	3	2	225	0	0	1	0	0	0
FWD FWD	Alecko Eskandarian Lucio Filomeno	2 4	2 4	118 298	0 4	0 1	0 0	0 0	0 1	0 1
DEF	Ryan Futagaki*	1	1	90	0	ò	ŏ	õ	ò	0
MID	Josh Gros	4	2	225	0	1	2	0	0	0
MID DEF	Steve Guppy Allen Handy*	1 1	1 1	90 90	0 0	1 0	0 0	0 0	0 0	0
MID	Pat Healy*	1	0	90 45	0	0	0	0	0	0
DEF	Greg Janicki*	2	1	135	ō	0	ō	Ō	0	Ō
DEF	Kelvin Jones*	5	0	198	0	0	0	0	0	0
MID FWD	Anders Kelto Thabiso Khumalo*	0	1 2	45 180	0 1	0	0	0	0	0
FWD	Quavas Kirk	10	10	897	3	2	õ	õ	1	0
FWD	Guy-Roland Kpene	8	6	403	2	1	1	0	0	0
MID M/F	Dema Kovalenko Nana Kuffour	4 12	2 11	143 651	1 3	0 4	0 2	0 0	1 1	0
DEE	Shawn Kuykendall	12	12	1080	0	2	2	0	0	0
DEF	Ricky Lewis	2	1	135	0	0	1	ō	0	0
MID	Amir Lowry*	3	0	86	0	0	0	0	0	0
DEF DEF	Laurent Manuel* Gonzalo Martinez	3 1	1 1	157 45	0 0	0 0	0	0 0	0 0	0
DEF	Trevor McEachron*	3	1	45 89	0	0	0	0	0	3
GK	Ryan McIntosh	7	3	360	0	0	0	0	0	0
DEF MID	Devon McTavish	11 20	10 19	599 856	0 3	0 4	0 1	1 1	0	3 1
DEE	Domenic Mediate Tim Merritt	11	9	772	3	4	1	0	0	1
MID	Andy Metcalf	12	9	873	0	1	Ó	ō	0	0
MID	Justin Moose	22	21	1809	3	2	2	0	2	0
FWD FWD	Jerson Monterio Mira Mupier	3 6	3 3	270 320	2 3	0	1 1	0	0	0
MID	Dane Murphy	10	10	872	0	0	2	õ	0	0
GK	Mark Murphy	1	0	15	0	0	0	0	0	0
DEF	Bryan Namoff	4	4	312	0	0	0	0	0	0
FWD	Matt Nickell Franco Niell	20 5	15 5	1045 411	8 4	4	3	0	1 1	1 0
GK/F	Jay Nolly	11	11	905	0	ò	0	ŏ	ò	0
FWD	Brad North	12	11	871	0	1	0	0	0	0
GK MID	John OʻHara* Ryan OʻNeill*	1 2	0	15 69	0	0	0	0	0	0
MID	Ben Olsen	2	1	69 45	0	0	0	0	0	0
MID	Jeremy Olsen	1	0	25	ō	Ō	ō	Ō	0	Ō
DEF	Brandown Owens*	2	2	180	0	0	0	0	0	0
GK GK	Ronnie Pascale Troy Perkins	3 12	0 12	97 1019	0 0	0	0	0	0	0
FWD	Damien Pottinger*	1	0	40	0	0	0	0	0	0
DEF	Brandon Prideaux	5	4	263	0	1	1	0	0	0
M/F	Santino Quaranta	6	6	342	1	1	0	0	1	1
MID MID	Eric Quill* Eliseo Quintanilla	1 4	0 4	45 360	1 1	0 3	0 0	0 0	0 0	0 1
MID	Grady Renfrow*	6	2	175	0	1	0	0	0	0
DEF	Josh Rife*	2	1	98	0	0	0	0	0	0
GK MID	Nick Rimando Ian Rodway*	8 1	8 0	630 45	0	1 0	0	0	0	0
DEF	Tim Sahaydak*	1	1	90	0	1	1	0	0	0
	-									

	LAYER	GP	GS	MIN	G	Α	С	Е	GWG	GWA
	lyde Simms	16	16	1340	1	1	0	0	0	0
	ric Solomon	1	0	14	0	0	0	0	0	0
	obert Ssejjemba	3	3	225	3	0	0	0	1	0
DEF D	lavid Stokes	15	12	1143	1	0	2	1	0	0
FWD D	an Stratford	7	6	508	1	0	1	0	0	0
GK A	ndrew Terris	2	0	61	0	0	0	0	0	0
MID C	raig Thompson	5	5	405	0	0	0	0	0	0
M/F Ja	ason Thompson	11	10	745	2	0	2	1	1	0
GK Ja	ames Thorpe	7	5	441	0	0	0	0	0	0
D/M Ja	ake Traeger*	1	1	90	0	0	0	0	0	0
DEF Id	dris Ugriovhe*	5	1	168	1	0	0	0	0	0
	lick Van Sicklen	11	8	756	0	1	3	0	0	0
FWD Ja	amil Walker	23	19	1570	11	4	0	0	3	2
MID G	ieoff Walker	1	0	27	0	0	0	0	0	0
FWD Ja	amil Walker	2	1	103	0	1	0	0	0	1
GK/F A	ndrew Weber	3	0	58	0	1	0	0	0	0
DEF Jo	ohn Wilson	19	17	1347	1	1	0	0	1	0
DEF N	1ike Zaher	10	9	806	0	1	0	0	0	0
Team Tota	als	46	46	4140	82	74	44	6	20	22

Penalty Kicks (Made/Attempted) Freddy Adu (1/1), Robert Ssejjemba (1/1), Ryan Cordeiro (0/1)

D.C. UNITED RESERVES INDIVIDUAL GOALKEEPING

POS	GOALKEEPER	GP	GS	MIN	GA	GAA	PA	PG	w	L	т	SO
GK	Jose Carvallo	6	5	444	7	1.42	0	0	2	2	1	0
GK	Shawn Crowe	3	1	71	0	0.00	0	0	2	3	4	2
GK	Ryan McIntosh	7	4	450	7	1.25	0	0	1	3	1	1
GK	Mark Murphy	1	0	15	1	6.00	0	0	0	0	0	0
GK	Jay Nolly	11	11	897	10	0.99	1	0	2	3	4	2
GK	John O'Hara*	1	0	15	0	0.00	0	0	0	0	0	0
GK	Ronnie Pascale	3	0	97	1	0.93	0	0	0	0	1	0
GK	Troy Perkins	12	12	1019	17	1.50	1	1	8	3	0	2
GK	Nick Rimando	8	8	630	4	0.57	1	1	5	2	0	1
GK	Andrew Terris	2	0	61	4	5.90	0	0	0	1	0	0
GK	James Thorpe	7	5	441	14	2.85	1	1	3	2	0	0
Team	Totals	46	46	4140	65	1.41	4	3	23	19	11	8

*Guest Player

ALL-TIME U.S. OPEN CUP STATISTICS

Games In U.S. Open C.G. Pratches played While a member of D.C. United PUEAR TEAM OP GS MIN GLS CARROLL, PAT YEAR TEAM OP GS MIN GLS CANNOL 2008 D.C 2 C.S. MIN GLS COUNSY, VEFE YEAR TEAM OP GS MIN GLS GLS 2008 D.C 2 1 1 80 0 0 Cannot transfer Cannot year Cann												
DDLEFY_NCHOLAS MIN GLS CAUGE Y LEAM GP GS MIN GLS ADJ, FREDOY DC 1 900 0 0 CAUGE Y LEAM GP GS MIN GLS ADJ, FREDOY DC 1 0 450 0 PEAR TEAM GP GS MIN GLS Z000 DC 2 2 178 0 PEAR TEAM GP GS MIN GLS Z000 DC 2 2 178 0 PEAR TEAM GP GS MIN GLS Z000 DC 2 2 180 0 PEAR TEAM GP GS MIN GLS Z000 DC 2 2 180 0 PEAR TEAM GP GS MIN GLS Z000 DC 3 2 188 PEAR TEAM GP GS MIN GLS Z000 DC 1 S S MIN <t< th=""><th></th><th></th><th></th><th></th><th></th><th>ayed</th><th></th><th>MIN GIS</th></t<>						ayed		MIN GIS				
YEAR TEAM GP GS MIN GLS CAUSEY_JEFF YEAR TEAM GP GS MIN GLS 2007 DC 1 0 0 45 0 1986 DC 1 180 0 0 2006 DC 2 1 145 1 2003 DC 2 2 180 0 2 2 180 0 2003 DC 2 2 180 0 2003 DC 2 2 180 0 2001 DC 4 0					eu.							
2007 DC 1 1 90 0 YEAR TEAM GP GS MIN GLS VPAR TEAM GP GS MIN GLS Construction					MIN	GLS	CAUSEY, JEFF					
ADJ. FREDOV VERAR TERM GP GS MIN GLS CERRITOS, RONALD VEAR TEAM GP GS MIN GLS 2006 DC 2 2 178 0 0 2 205 0 2 2 178 0 2005 DC 2 2 178 0 0 0 2 178 0 42005 JEF TEAM GP GS MIN GLS 0 1 0 0 16 0 1866 DC 2 2 180 0 2001 DC 4 2 0 1 0 0 0 0 0 0 1 0	2007	DC	1	1	90	0	YEAR TEAM GP GS I					
2004 DC 1 0 45 0 YEAR TEAM GP GS MIN GLS 2006 DC 2 2 178 0 Construction 2003 DC 2 2 189 2 2006 DC 2 2 178 0 Construction 2 2 189 2 189 2 189 1 Construction 2 189 1 Construction 2 189 0 1 1 90 0								10 0				
2005 DC 2 1 145 1 200 DC 2 2 100 2 AQ006 JC 2 2 100 D CONTEH, ABDULTHOMESON YBAR TEAM GP GS MIN GLS CONTEH, ABDULTHOMESON CONTEH, ABDULTHOMESON 2000 DC 2 2 100 D CONTEH, ABDULTHOMESON CONTEH, ABDULTHOMESON 2000 DC 2 2 100 D CONTEH, ABDULTHOMESON CONTEH, ABDULTHOMESON 2000 DC 2 2 180 D CONTEN, ADDE 2 100 D 100 D 0 D								VIN GLS				
ACOOS_JEFF CONTEH, ABDU THOMPSON CONTEH, ABDU THOMPSON CAM CP SS MIN GLS YEAR TEAM GP GS MIN GLS 2 2160 0 1986 DC 2 2 1800 0 CONVEY BOBBY CONVEY BOBBY VEAR TEAM GP GS MIN GLS 2003 DC 1 90 0 VEAR TEAM GP GS MIN GLS 2003 DC 1 90 0 2000 DC 2 2 186 0 2003 DC 1 90 0 2001 DC 3 301 2 166 0 2003 DC 1 199 0 150 2003 DC 3 3 205 DC 1 165 11 10 0 10 11 10 11 10 10 11 10 10 11 10 11								80 2				
VEAR TEAM GP GS MIN GLS 201 DC 4 2 216 5 1986 DC 2 2 210 0 CONVEY BOBBY CONVEY BOBBY VEAR TEAM GP GS MIN GLS 2003 DC 1 990 0 0 160 0 VEAR TEAM GP GS MIN GLS 2003 DC 1 990 0 100 0 100 <			2	2	170	0						
1986 DC 3 251 0 1997 DC 2 2 100 YEAR TEAM GP GS MIN GLS 2000 DC 2 2 180 0 YEAR TEAM GP GS MIN GLS 1999 DC 0 0 9 1 90 0 2000 DC 3 3 251 0 1 90 0 2000 DC 3 3 251 0 1 90 0 ALEGRIA, JOSE MIN GLS 200 DC 1 90 0 ALLSOPP, DANNY YEAR TEAM GP GS MIN GLS 2008 DC 3 251 0 ALLSOPP, DANNY YEAR TEAM GP GS MIN GLS 2008 DC 1 14 2 APARA TEAM GP GS MIN GLS 2000 DC 1 <th></th> <th></th> <th>1 GP</th> <th>GS</th> <th>MIN</th> <th>GLS</th> <th>YEAR TEAM GP GS 1 2001 DC 4 2 2</th> <th></th>			1 GP	GS	MIN	GLS	YEAR TEAM GP GS 1 2001 DC 4 2 2					
2000 DC 2 1 180 0 YEAR TEAM (PP) CS MIN CLS PLBAR TEAM (PP) CS MIN GLS 2000 DC 1 0 0 184 0 PLBAR TEAM (PP) CS MIN GLS 2001 DC 1 0 0 0 0 0 186 0 2003 DC 1 0		DC	3	3	251	0						
ALBRIGHT, CHRIS VEAR TEAM GP GS MIN GLS 2001 DC 1 90 0 1999 DC 0 4 3 301 2 200 DC 1 90 0 2000 DC 1 1 90 0 1 90 0 2001 DC 1 0 45 1 200 DC 1 90 0 VEAR TEAM GP GS MIN GLS CORNE, NOR NAN YEAR TEAM GP GS MIN GLS 2001 DC 1 0 45 1 YEAR TEAM GP GS MIN GLS 2001 DC 2 2 180 0 YEAR TEAM GP GS MIN GLS 2001 DC 1 1 45 0 2008 DC 1 1 10 0 2004 DC 1 1 50 0 2008 DC 1 1 10 0 <								VIN GLS				
YEAR TEAM GP GS MIN GLS 2003 DC 1 1 90 0 2000 DC 3 2 188 2 200 DC 1 1 90 0 VERA TEAM GP GS MIN GLS COOKS JUDH 2000 DC 1 1 90 0 VERA TEAM GP GS MIN GLS COOKS JUDH YEAR TEAM GP GS MIN GLS 2010 DC 3 3 SZ 0 CONS JUDH CS MIN GLS 2008 DC 1 1 90 0 JUDH CS JUDH CS JUDH		нт сн	RIS									
2000 DC 3 2 188 2 COOKS, JUDAH 2001 DC 1 1 90 0 ALEGRIA, JOSE CORKS, JUDAH COOKS, JUDAH CLS MIN GLS 2003 DC 1 0 45 1 CORKS, JUDAH CORKS, JUDAH 2001 DC 1 0 45 1 CORMEIRO, RVAN CRATTON, LOUIS VEAR TEAM GP GS MIN GLS CRATTON, LOUIS MIN GLS 2001 DC 2 1 14 2 2 1 14 2 2004 DC 1 1 45 0 2010 DC 2 1 14 2 2004 DC 1 1 45 0 2010 DC 2 1 14 2 2004 DC 1 1 0 0 2 2 1 10 2 <t< th=""><th>YEAR</th><th>TEAN</th><th>1 GP</th><th></th><th></th><th></th><th></th><th></th></t<>	YEAR	TEAN	1 GP									
2001 DC 4 3 301 2 YEAR TEAM GP GS MIN GLS VEAR TEAM GP GS MIN GLS CORDEIRO, RVAN YEAR TEAM GP GS MIN GLS 2001 DC 1 0 4 5 1 0 0 3 2 136 0 VEAR TEAM GP GS MIN GLS CORDEIRO, RVAN YEAR TEAM GP GS MIN GLS 2010 DC 3 3 252 0							COOKS, JUDAH					
ALEGRIA, JOSE CORDEIRO, RYAN CORDEIRO, RYAN CORDEIRO, RYAN 2003 DC 1 0 45 1 2008 DC 2 136 0 ALLSOPP, DANNY YEAR TEAM GP GS MIN GLS 2 136 0 ALLSOPP, DANNY YEAR TEAM GP GS MIN GLS 200 DC 1 1 90 0 AMMANN, MIKE YEAR TEAM GP GS MIN GLS 2010 DC 2 1 11.4 2 ARA, KEVIN YEAR TEAM GP GS MIN GLS 2001 DC 1 45 0 2000 DC 1 0 24 0 ARASTRONG, STEPHEN YEAR TEAM GP GS MIN GLS 2000 DC 1 10 0 2000 DC 1 10 0 2000 DC 1 100 0 2000 DC <td< th=""><th>2001</th><th>DC</th><th>4</th><th>3</th><th>301</th><th>2</th><th></th><th></th></td<>	2001	DC	4	3	301	2						
2003 DC 3 2 156 0 YEAR TEAM GP GS MIN GLS 2010 DC 3 3 220 DC 3 2 166 0 2010 DC 3 3 220 D CRAYTON, LOUIS YEAR TEAM GP GS MIN GLS 2010 DC 2 3 3 220 DC 1 190 0 AMMANN, MIKE YEAR TEAM GP GS MIN GLS CHRITICAL YEAR TEAM GP GS MIN GLS 2001 DC 2 1 1 2 0 2 1 11 2 YEAR TEAM GP GS MIN GLS 2 1 <th></th> <th></th> <th></th> <th></th> <th></th> <th></th> <th></th> <th>10 0</th>								10 0				
2001 DC 1 0 45 1 2008 DC 3 2 136 0 ALLSOPP, DANNY YEAR TEAM GP GS MIN GLS CRAYTON, LOUIS YEAR TEAM GP GS MIN GLS 2010 DC 3 2 180 0 CRAYTON, LOUIS YEAR TEAM GP GS MIN GLS YEAR TEAM GP GS MIN GLS CRISTMAN, ADAM AMAN YEAR TEAM GP GS MIN GLS 2010 DC 2 1 114 2 YEAR TEAM GP GS MIN GLS CURTS, ALI YEAR TEAM GP GS MIN GLS 2000 DC 1 1 90 0 2001 DC 3 1 153 0 2007 DC 1 1 90 0 2007 DC 1 1 90 0 2007 DC								VIN GLS				
YEAR TEAM GP GS MIN GLS YEAR TEAM GP GS MIN GLS 2010 DC 3 3 252 0 2008 DC 1 1 90 0 AMMANN, MIKE YEAR TEAM GP GS MIN GLS CRISTMAN, ADAM YEAR TEAM GP GS MIN GLS 2001 DC 2 1 14 5 0 2003 DC 1 144 2 ARA, KEVIN YEAR TEAM GP GS MIN GLS CURTIS, ALI YEAR TEAM GP GS MIN GLS 2004 DC 4 459 0 2000 DC 2 1 100 0 2000 DC 3 1 100 0 2000 DC 1 90 0 2000 DC 3 1 153 0 2007 DC 1 90 0 2000 DC 3 1 150 0 2000 DEA A	2001	DC	1	0	45	1		36 0				
2010 DC 3 3 252 0 2008 DC 1 1 90 0 AMMANN, MIKE YEAR TEAM GP GS MIN GLS YEAR TEAM GP GS MIN LS 2001 DC 2 2 180 0 YEAR TEAM GP GS MIN GLS 204 DC 1 1 45 0 YEAR TEAM GP GS MIN GLS 204 DC 1 1 45 0 YEAR TEAM GP GS MIN GLS 2001 DC 4 4 329 0 YEAR TEAM GP GS MIN GLS 2000 DC 3 1 153 0 2000 DC 1 1 0 0 2000 DC 3 2 SS MIN GLS YEAR TEAM GP GS MIN GLS 200 <td< th=""><th></th><th></th><th></th><th></th><th></th><th></th><th></th><th></th></td<>												
AMMANN, MIKE YEAR TEAM GP GS MIN GLS 2001 DC 2 2 180 0 2010 DC 2 1 114 2 ARA, KEVIN YEAR TEAM GP GS MIN GLS 2010 DC 2 1 1 45 0 ARM STRONG, STEPHEN YEAR TEAM GP GS MIN GLS 200 DC 2 1 1 0 0 2001 DC 4 4 329 0 DENTON, STEPHEN YEAR TEAM GP GS MIN GLS 2000 DC 1 1 00 0 2007 DC 1 1 100 0 2000 DC 1 1 90 0 2007 DC 1 1 100 0 2000 DC 1 1 90 0 2007 DC 1 10 S												
YEAR TEAM GP GS MIN GLS YEAR TEAM GP GS MIN GLS 2001 DC 2 1 180 0 2010 DC 2 1 114 2 ARA, KEVIN YEAR TEAM GP GS MIN GLS CURTIS, ALI YEAR TEAM GP GS MIN GLS ARMSTRONG, STEPHEN VEAR TEAM GP GS MIN GLS DENTON, ERIC YEAR TEAM GP GS MIN GLS 2001 DC 4 4 329 0 DENTON, ERIC YEAR TEAM GP GS MIN GLS 2000 DC 1 100 0 D DENOUX, STEPHEN YEAR TEAM GP GS MIN GLS 2000 DC 1 1 90 0 DIAZ ACE, RAUL YEAR TEAM GP GS MIN GLS 2000 DC 1 1 90 0 DIAZ ACE, RAUL YEAR TEAM GP GS MIN G												
ARA, KEVIN CURTIS, ALI YEAR TEAM GP GS MIN GLS 2004 DC 1 1 65 0 ARMSTRONG, STEPHEN YEAR TEAM GP GS MIN GLS 2001 DC 4 329 0 Devitorial PERTONIC, STEPHEN YEAR TEAM GP GS MIN GLS 2000 DC 1 120 0 AUNGER, GEOFF YEAR TEAM GP GS MIN GLS 2006 DC 1 0 0 2000 DC 1 1 153 0 DEACLAY, DEVIN YEAR TEAM GP GS MIN GLS 2003 DC 1 1 90 0 D98 2 2 106 1 109 0 2003 DC 1 1 63 0 100 0 2 10 D 0 D D D <	YEAR	TEAN	1 GP				YEAR TEAM GP GS I					
YEAR TEAM GP GS MIN GLS YEAR TEAM GP GS MIN GLS ARMSTRONG, STEPHEN YEAR TEAM GP GS MIN GLS 2003 DC 1 0 24 0 ARMSTRONG, STEPHEN YEAR TEAM GP GS MIN GLS 2000 DC 2 1 120 0 AUNGER, GEOFF YEAR TEAM GP GS MIN GLS 2007 DC 1 1 90 0 BARCLAY, DEVIN YEAR TEAM GP GS MIN GLS 2007 DC 1 1 90 0 BARCLAY, DEVIN YEAR TEAM GP GS MIN GLS 2006 DC 1 1 90 0 BARKLAGE, BRANDON YEAR TEAM GP GS MIN GLS 2000 DC 2 2 101 1 2000 DC 2 1 16LS 2 <t< th=""><th>2001</th><th>DC</th><th>2</th><th>2</th><th>180</th><th>0</th><th>2010 DC 2 1</th><th>14 2</th></t<>	2001	DC	2	2	180	0	2010 DC 2 1	14 2				
2004 DC 1 1 45 0 2003 DC 1 0 24 0 ARMSTRONG, STEPHEN YEAR TEAM GP ALMORER, GEOFF S MIN GLS DENTON, ERT DENTON, ERT DENTON, ERT YEAR TEAM GP GS MIN GLS 2000 DC 2 1 120 0 AUNCER, GEOFF YEAR TEAM GP GS MIN GLS 2006 DC 1 0 100 0 2000 DC 1 1 100 0 2007 DC 1 1 0 0 2003 DC 1 1 90 0 1996 DC 2 164 1 2003 DC 1 1 63 0 YEAR TEAM GP GS MIN GLS 2010 DC 1 1 67 1 2000 DC 3 2 2 13 0	ARA, KE		100	00	MIN	CLS						
YEAR TEAM GP GS MIN GLS YEAR TEAM GP GS MIN GLS 2000 DC 4 4 329 0 2000 DC 1 120 0 VEAR TEAM GP GS MIN GLS 2000 DC 1 100 0 2000 DC 3 1 153 0 2006 DC 1 1 90 0 BARCLAY, DEVIN TEAM GP GS MIN GLS YEAR TEAM GP GS MIN GLS YEAR TEAM GP GS MIN GLS YEAR TEAM GP GS MIN GLS YEAR TEAM GP GS MIN GLS Z000 DC 2 2 164 1 2010 DC 1 1 63 0 Z000 DC 2 2 165 1 2010 DC 1 1												
2001 DC 4 4 329 0 2000 DC 2 1 120 0 AUNGER, GEOFF YEAR TEAM GP TEAM GP GS MIN GLS DEROUX, STEPHEN YEAR TEAM GP TEAM GP GS MIN GLS 1999 DC 1 1 100 0 2007 DC 1 1 90 0 BARCLAY, DEVIN YEAR TEAM GP GS MIN GLS DIAZ ARCE, RAUL YEAR TEAM GP GS MIN GLS 2003 DC 1 1 90 0 0 1 90 0 BARKLAGE, BRANDON YEAR TEAM GP GS MIN GLS 0 1 0 0 0 2010 DC 1 1 67 1 2000 DC 2 2 10 1 2010 DC 1 1 67 1 200 2 1 165 1 2005<	ARMST	RONG	, STEP	HEN			DENTON, ERIC					
AUNGER, GEOFF DEROUX, STEPHEN YEAR TEAM GP GS MIN GLS 1999 DC 1 1 100 0 2000 DC 3 1 153 0 2006 DC 1 1 90 0 BARCLAY, DEVIN YEAR TEAM GP GS MIN GLS 2007 DC 1 1 90 0 BARKLAGE, BRANDON YEAR TEAM GP GS MIN GLS 2000 DC 2 2 164 1 2000 DC 1 1 63 0 2000 DC 2 2 164 1 2010 DC 1 1 63 0 2009 DC 4 2 2 1165 1 2010 DC 1 1 63 0 2009 DC 4 2 2 1165 1 2006 DC <												
YEAR TEAM GP GS MIN GLS YEAR TEAM GP GS MIN GLS 1999 DC 3 1 153 0 2006 DC 1 1 90 0 BARCLAY, DEVIN YEAR TEAM GP GS MIN GLS DIAZ ARCE, RAUL YEAR TEAM GP GS MIN GLS BARKLAKGE, BRANDON YEAR TEAM GP GS MIN GLS DIAZ ARCE, RAUL YEAR TEAM GP GS MIN GLS 2000 DC 1 1 63 0 1997 DC 2 164 1 2000 DC 4 4 29 2 104 1 2000 DC 3 3 225 3 2010 DC 1 1 63 0 YEAR TEAM GP GS MIN GLS 2010 DC 1 1 63 0 2008 DC 2 1 165 1 YEAR TEAM GP GS <				4	323	0		20 0				
2000 DC 3 1 153 0 2007 DC 1 1 90 0 BARCLAY, DEVIN YEAR TEAM GP GS MIN GLS 1 90 0 2003 DC 1 1 90 0 1 1 90 0 BARCLAY, DEVIN YEAR TEAM GP GS MIN GLS 1 1997 DC 2 2 164 1 2003 DC 1 1 63 0 2009 DC 2 2 10 1 0 0 3 3 3 3 0 0 2039 DC 4 2 2 213 0				GS	MIN	GLS		VIN GLS				
BARCLAY, DEVIN DIAZ ARCE, RAUL YEAR TEAM GP GS MIN GLS YEAR TEAM GP GS MIN GLS 2003 DC 1 1 90 0 1996 DC 2 2 104 1 BARKLAGE, BRANDON YEAR TEAM GP GS MIN GLS 2000 DC 3 225 3 2009 DC 4 4 299 2 2000 DC 3 225 3 2010 DC 1 1 63 0 YEAR TEAM GP GS MIN GLS 2010 DC 1 1 67 1 2006 DC 2 1 165 1 2007 DC 1 1 62 1 165 1 2006 DC 2 1 165 1 2007 DC 1 1 45 0 206 <												
YEAR TEAM GP GS MIN GLS YEAR TEAM GP GS MIN GLS 2003 DC 1 1 90 0 1996 DC 2 2 164 1 BARKLAGE, BRANDON TEAM GP GS MIN GLS 2000 DC 3 3 225 3 2009 DC 4 4 299 2 DIRAIMOND, JOHN JUND, JU												
BARKLAGE, BRANDON 1997 DC 2 2 2 100 1 YEAR TEAM GP GS MIN GLS 3 3203 3 225 3 225 3 2010 DC 1 1 63 0 YEAR TEAM GP GS MIN GLS 2009 DC 4 2 2 213 0 2010 DC 1 1 63 0 YEAR TEAM GP GS MIN GLS 2008 DC 2 1 165 1 2010 DC 1 1 6LS YEAR TEAM GP GS MIN GLS 2008 DC 2 1 165 1 2005 DC 2 2 165 0 2008 DC 1 0 26 0 2006 DC 3 300 0 2007 DC 1 1 6LS	YEAR	TEAN	1 GP				YEAR TEAM GP GS I					
BARKLAGE, BRANDON 2000 D.C 3 <th 3"3"3<="" colspan="4" th=""><th>2003</th><th>DC</th><th>1</th><th>1</th><th>90</th><th>0</th><th></th><th></th></th>	<th>2003</th> <th>DC</th> <th>1</th> <th>1</th> <th>90</th> <th>0</th> <th></th> <th></th>				2003	DC	1	1	90	0		
2010 DC 4 4 299 2 2010 DC 1 1 63 0 YEAR TEAM GP GS S 2113 0 BOSKOVIC, BRANCO YEAR TEAM GP GS MIN GLS DOE, FRANCIS YEAR TEAM GP GS MIN GLS 2010 DC 1 1 67 1 YEAR TEAM GP GS MIN GLS YEAR TEAM GP GS MIN GLS DONNET, MATAS 2006 DC 2 1 165 1 20005 DC 2 2 165 0 2006 DC 1 0 26 0 2006 DC 1 1 45 0 2006 DC 1 0 26 0 2007 DC 1 1 45 0 2006 DC 3 1 136 0 2007 DC 1 1 90 0 20		GE, B	RAND	ON	N 41N1	CL C						
BOSKOVIC, BRANKO YEAR TEAM GP I GS I MIN I GLS I OBSCOVIC I BOSKOVIC I I IS I IS I 2005 DC 2 2 165 0 200 DC 2 1 165 1 2006 DC 2 2 165 0 2006 DC 2 1 0 0 26 0 2007 DC 1 1 45 0 2006 DC 3 1 136 0 2009 DC 1 1 120 0 2008 DC 4 2 26 0 200	2009	DC	4	4	299	2						
BOSKOVIC, BRANKO- YEAR TEAM GP I GS MIN 67 GLS DOE, FRANCIS 2010 DC 1 1 67 1 YEAR TEAM GP 2008 GS MIN 2008 GS MIN 2006 GS MIN 2008 GS MIN 2006 GS MIN 2008 GS MIN 2009 GS MIN 2008 GS	2010	DC	1	1	63	0						
2010 DC 1 1 67 1 1 207 1 165 1 BOSWELL BOBSY YEAR TEAM GP GS MIN GLS 2008 DC 2 1 165 1 2005 DC 2 2 165 0 2006 DC 1 0 26 0 2006 DC 3 3 300 0 2006 DC 1 0 26 0 2007 DC 1 1 45 0 7 0 26 0 2007 DC 1 1 90 0 2006 DC 3 1 136 0 2007 DC 1 1 90 0 2008 DC 4 2 226 0 2009 DC 4 3 288 2 2008 DC 4 2 226 0 2010 DC 1 1 10 0 2008 DC 1 </th <th></th> <th></th> <th></th> <th></th> <th>MIN</th> <th>CLS</th> <th></th> <th></th>					MIN	CLS						
BOSWELL BOBBY VEAR TEAM GP GS MIN GLS 2005 DC 2 2 165 0 YEAR TEAM GP GS MIN GLS 2006 DC 1 1 45 0 2006 DC 1 0 DANNET, RAW DEV PLAR TEAM GP GS MIN GLS BURCH, MARC DYACHENCK ROL 2007 DC 1 1 45 0 DYACHENCK ROL DUACHENCK DUACHENC VEAR TEAM GP GS MIN GLS 0 2006 DC 3 1 136 0 2007 DC 1 1 90 0 2008 DC 4 2 226 0 2009 DC 1 1 120 0 WEAR TEAM GP GS MIN GLS 2010 DC 1 1							YEAR TEAM GP GS I					
YEAR TEAM GP GS MIN GLS DONNET, MATLAS 2005 DC 2 165 0 YEAR TEAM GP GS MIN GLS 2006 DC 3 3 300 0 2006 DC 1 0 26 0 2007 DC 1 1 45 0 7 0 26 0 BURCH, MARC YEAR TEAM GP GS MIN GLS 2007 DC 1 1 60 0 2009 DC 1 1 90 0 2007 DC 1 165 0 2009 DC 4 3 280 0 2008 DC 4 2 226 0 2009 DC 4 3 280 0 2008 DC 4 2 226 0 2009 DC 1 1 20 0 2008 DC 4 2 216 3 2001 DC	BOSWE	LL. BO	BBY				2008 DC 2 1	65 1				
2006 DC 3 3 300 0 2007 DC 1 1 45 0 BURCH, MARC VEAR TEAM GP GS MIN GLS 2006 DC 1 0 26 0 2007 DC 1 1 90 0 2007 DC 1 1 60 0 2007 DC 1 1 90 0 2007 DC 1 1 65 0 2008 DC 3 288 2 2007 DC 1 1 65 0 2010 DC 1 1 10 0 0 2008 DC 4 4 20 0 2008 DC 3 37 0 2008 DC 2 2 1 9 0 2004 DC 3 3 107 0 2008 DC 2 2 <th>YEAR</th> <th>TEAN</th> <th>1 GP</th> <th></th> <th></th> <th></th> <th></th> <th>MIN GIS</th>	YEAR	TEAN	1 GP					MIN GIS				
DYACHENKO, ROD VEAR TEAM GP GS MIN GL YEAR TEAM GP GS MIN GLS 2006 DC 3 1 136 0 2007 DC 1 1 90 0 2007 DC 1 1 65 0 2008 DC 4 3 280 0 2007 DC 1 1 65 0 2010 DC 4 3 280 0 2008 DC 4 2 226 0 VEAR TEAM GP GS MIN GLS 2008 DC 4 4 2010 DC 1 1 90 0 VEAR TEAM GP GS MIN GLS 2010 DC 2 2 130 1 VEAR TEAM GP GS MIN GLS 2005	2006	DC	3	3	300	0						
YEAR TEAM GP GS MIN GLS 2006 DC 3 1 136 0 2007 DC 1 1 90 0 2007 DC 1 1 65 0 2009 DC 4 3 288 2 2008 DC 4 2 226 0 2010 DC 1 1 120 0 EMILIO, LUCIANU VEAR TEAM GP GS MIN GLS 2009 DC 1 1 90 0 YEAR TEAM GP GS MIN GLS 2010 DC 2 2 130 1 2003 DC 3 3 197 0 2010 DC 2 2 130 0 2004 DC 1 1 90 0 YEAR TEAM GP GS MIN GLS 2006 DC 1 1 200 0 2006 DC 1 1 200 0 2006 DC 1 1 </th <th>2007</th> <th>DC</th> <th>1</th> <th>1</th> <th>45</th> <th>0</th> <th>DYACHENKO, ROD</th> <th></th>	2007	DC	1	1	45	0	DYACHENKO, ROD					
2007 DC 1 1 90 0 2007 DC 1 1 65 0 2008 DC 3 288 2 2008 DC 4 2 226 0 2019 DC 4 3 280 0 2008 DC 4 2 226 0 2010 DC 1 1 120 0 YEAR TEAM GP GS MIN GLS 2008 DC 3 3 197 0 2010 DC 2 2 130 1 2004 DC 1 1 90 0 2010 DC 2 2 130 1 2004 DC 1 1 90 0 2010 DC 2 2 130 1 2006 DC 3 3 246 0 2006 DC 1 1 120 0 <t< th=""><th></th><th>MAR</th><th>C I GP</th><th>GS</th><th>MIN</th><th>GLS</th><th></th><th></th></t<>		MAR	C I GP	GS	MIN	GLS						
2009 DC 4 3 280 0 2010 DC 1 1 120 0 YEAR TEAM GP GS MIN GLS CARROLL, BRIAN TEAM GP GS MIN GLS 2008 DC 4 4 261 3 2008 DC 3 3 197 0 2010 DC 2 2 130 1 2004 DC 1 1 90 0 2005 DC 2 2 130 1 2004 DC 1 1 90 0 205 DC 1 1 120 0 2005 DC 3 3 246 0 2006 DC 3 3 286 0 2007 DC 1 1 45 0 2006 DC 3 3 286 0 2007 DC 1 1	2007	DC	1	1	90	0	2007 DC 1 1 6	65 0				
YEAR TEAM GP GS MIN GLS 2008 DC 4 4 261 3 2004 DC 3 197 0 2000 DC 1 1 90 0 2004 DC 3 3 197 0 2010 DC 2 2 130 1 2004 DC 1 1 90 0 ERPEN, FACUNDO 1 1 1200 0 2005 DC 1 1 120 0 2005 DC 1 1 120 0 2005 DC 1 1 120 0 2006 DC 3 3 286 0 2006 DC 3 3 286 0 2007 DC 1 1 45 0 2006 DC 3 3 286 0 2007 DC 1 1 45 0 2003 DC							2008 DC 4 2 2	26 0				
CARROLL, BRIAN 2008 DCC 4 4 201 3 YEAR TEAM GP GS MIN GLS 2009 DC 1 1 90 0 2003 DC 3 3 197 0 2010 DC 2 2 130 1 2004 DC 1 1 90 0 ERPEN, FACUNDC 7 200 DC 1 1 0 0 0 2000 DC 1 1 0 0 0 2004 DC 1 1 0 0 0 2005 DC 1 1 120 0 2006 DC 1 1 120 0 2006 DC 3 3 286 0 2007 DC 1 1 45 0 2006 DC 3 3 286 0 2007 DC 1 1 90 0 <	2010	DC	1	1	120	0		MIN GIS				
YEAR TEAM GP GS MIN GLS 2010 D.C 2 2 130 1 2003 DC 3 3 197 0 ERPEN, FACUNDO 3 286 0 <	04000						2008 DC 4 4 2	261 3				
2003 DC 3 3 197 0 2004 DC 1 1 90 0 ERPEN, FACUNDO 2005 DC 2 2 165 0 YEAR TEAM GP GS MIN GLS 2006 DC 3 3 246 0 2006 DC 1 1 120 0 2007 DC 1 1 246 0 2006 DC 3 3 286 0 2007 DC 1 1 45 0 2006 DC 3 3 286 0 CARROLL, JEFF FEXAM GP GS MIN GLS 2007 DC 1 1 90 0 2003 DC 4 4 322 0 2007 DC 1 1 90 0 2004 DC 1 1 90 0 2006 DC	YEAR	TEAN	1 GP									
2005 DC 2 2 165 0 YEAR TEAM GP GS MIN GLS 2006 DC 3 3 246 0 2006 DC 1 1 120 0 2007 DC 1 1 45 0 2006 DC 3 286 0 CARROLL, JEFF YEAR TEAM GP GS MIN GLS YEAR TEAM GP GS MIN GLS 2007 DC 1 1 90 0 2003 DC 4 4 322 0 2007 DC 1 1 90 0 2003 DC 4 4 322 0 2007 DC 1 1 90 0 2004 DC 1 1 90 0 2006 DC 2 2 145 0 206 DC 2 2 145 <th></th> <th></th> <th></th> <th></th> <th></th> <th></th> <th></th> <th></th>												
2007 DC 1 1 45 0 2006 DC 3 3 286 0 CARROLL, JEFF YEAR TEAM GP GS MIN GLS ESKANDARIAN, ALECKO 2007 DC 1 1 90 0 2003 DC 4 4.322 0 2004 DC 1 1 90 0 2006 DC 2 2 145 0	2005	DC	2	2	165	0	YEAR TEAM GP GS I					
CARROLL, JEFF ESKANDARIAN, ALECKO YEAR TEAM GP GS MIN GLS YEAR TEAM GP GS MIN GLS 2007 DC 1 1 90 0 2004 DC 1 1 90 0 2004 DC 1 1 90 0 2006 DC 2 2 145 0												
YEAR TEAM GP GS MIN GLS YEAR TEAM GP GS MIN GLS 2007 DC 1 1 90 0 2003 DC 4 4 322 0 2004 DC 1 1 90 0 2006 DC 2 2 145 0	CARRO	LL, JEF	Ŧ				ESKANDARIAN, ALECKO					
2004 DC 1 1 90 0 2006 DC 2 2 145 0	YEAR	TEAN	1 GP				YEAR TEAM GP GS 1					
	2007	UC	1	I	90	U	2004 DC 1 1 9	90 0				
	_						2006 DC 2 2	45 0				

ETCHEN YEAR	/ERRY,	MARC			01.0
1996 1997 2000 2001	TEAN DC DC DC DC DC	2 2 3 4	GS 2 2 3 4	MIN 176 210 282 245	GLS 0 0 1
FRED YEAR 2008 2009	TEAN DC DC	1 GP 4 5	GS 2 5	MIN 303 322	GLS 1 2
GALLAI YEAR 2008	TEAN DC	IARCE I GP 1	GS 0	MIN 10	GLS 0
GARLIC YEAR 1997	TEAN DC	0 TT 1 GP 4	GS 4	MIN 418	GLS 0
GEDDE YEAR 2003	S, JOR TEAN DC	GE I GP 1	GS 0	MIN 29	GLS 0
GEORG YEAR 1998 1999 2000	E, SAN TEAM TB TB CHI	1 GP	GS 1 1 0	MIN 90 90 35	GLS 0 0 0
GEORG YEAR 1997 1999 2000	E, SET TEAN NE LA LA	H 1 GP 1 2	GS 1 0 1	MIN 108 20 72	GLS 0 0 0
GERMA YEAR 2008	NESE, TEAM NE	JOE I GP 3	GS 2	MIN 233	GLS 2
GOME2 YEAR 2005 2006 2009	TEAN DC DC DC DC	STIAN 1 GP 2 2 5	GS 1 2 3	MIN 122 210 166	GLS 3 0 1
GORI, N YEAR 1996 1997	TEAN DC DC	1 GP 3 3	GS 3 3	MIN 265 330	GLS 0 0
GRAYE, YEAR 2010	JORD TEAN DC	AN 1 GP 4	GS 2	MIN 259	GLS 0
GROS , YEAR 2004 2005 2006 2007	JOSH TEAN DC DC DC DC DC	1 GP 1 2 3 1	GS 1 2 3 0	MIN 90 210 300 45	GLS 0 0 1 0
GUERR YEAR 2008	TEAN DC	/AN 1 GP 2	GS 2	MIN 176	GLS 0
HAMID , YEAR 2010	BILL TEAN DC	I GP 3	GS 3	MIN 300	GLS 0
HARKE YEAR 1996 1997	TEAN DC DC	N 1 GP 2 2	GS 2 2	MIN 156 180	GLS 0 0
HERNA YEAR 2010	NDEZ, TEAN DC	PABLC I GP 2	GS 2	MIN 126	GLS 1
IROHA, YEAR 1997	BEN TEAN DC	I GP 3	GS 1	MIN 218	GLS 1
IVANOV YEAR 2003	/, GALI TEAN DC	N 1 GP 2	GS 2	MIN 151	GLS 1
JACOB YEAR 2009	SON, A TEAN DC	NDRE I GP 5	GS 4	MIN 415	GLS 1
JAKOV YEAR 2009 2010	IC, DEJ TEAN DC DC	AN 1 GP 2 2	GS 1 2	MIN 118 210	GLS 0 0

JAMES, YEAR 2010	TEAM	I S I GP 2	GS 2	MIN 210	GLS 0
JANICK YEAR 2009	I, GREC TEAM DC	IGP	GS 5	MIN 450	GLS 0
JOHN, A YEAR 2009	AVERY TEAM DC	I GP 3	GS 3	MIN 270	GLS 0
KAMLE YEAR 1996 1997	R, BRIA TEAM DC DC	N I GP 3 3	GS 1 0	MIN 74 89	GLS 0 0
KELDEF YEAR 1996 1997	TEAM DC DC	KRIS I GP 1 2	GS 1 2	MIN 64 140	GLS 0 0
KHUMA YEAR 2009 2010	TEAM DC DC	IABISC I GP 5 4	GS 5 4	MIN 450 375	GLS 3 1
KING, S YEAR 2010	TEAM	N I GP 4	GS 4	MIN 412	GLS 0
KIRK, Q YEAR 2008	UAVAS TEAM DC	GP 2	GS 1	MIN 94	GLS 0
KOCIC, YEAR 2009	MILOS TEAM DC	I GP 5	GS 4	MIN 381	GLS 0
KOVALI YEAR 2003 2004 2005	ENKO, I TEAM DC DC DC DC	DEMA I GP 4 1 2	GS 3 1 2	MIN 306 90 148	GLS 1 0 0
KUFFOI YEAR 2004	JR, NA TEAM DC	NA I GP 1	GS 0	MIN 13	GLS 1
KUYKEI YEAR 2005	NDALL, TEAM DC	, SHAV I GP 1	GS 0	MIN 14	GLS 0
LASSIT YEAR 1999	ER, RO TEAM DC		GS 1	MIN 100	GLS 0
LISI, MA YEAR 2001	ARK TEAM DC	I GP 3	GS 2	MIN 191	GLS 0
LLAMO YEAR 1997 2000	SA, CA TEAM DC DC		GS 3 2	MIN 300 247	GLS 0 0
MAESS YEAR 1996 1997	NER, J TEAM DC DC	I GP	GS 1 3	MIN 116 287	GLS 0 0
MARSC YEAR 1997	H, JES TEAM DC	SE I GP 2	GS 2	MIN 153	GLS 0
MARTIN YEAR 2008	TEAM DC	ONZAL I GP 4	.0 GS 4	MIN 345	GLS 0
MCTAV YEAR 2007 2008 2009 2010	ISH, DE TEAM DC DC DC DC DC	VON 1 GP 1 4 5 5	GS 0 4 5 5	MIN 45 390 450 489	GLS 0 0 0 0
MEDIAT YEAR 2006 2007 2008	TEAM DC DC DC DC	MENIC I GP 1 1 1	GS 1 1 0	MIN 60 90 12	GLS 0 0 0
MEDVE YEAR 1996	D, SHA TEAM DC		GS 2	MIN 148	GLS 0

MOORE YEAR	, JASO	N			
YEAR 1999	TEAM DC	GP 1	GS 1	MIN 100	GLS 0
MOORE YEAR 2007	, JUST TEAM DC	GP 1	GS 0	MIN 25	GLS 0
MOREN	O, JAII	ME	GS		01.0
YEAR 1996	TEAM DC	GР 2	2	MIN 174	GLS 3
1997	DC DC	3	3	311	1
1999	DC	1	1	100	1
2000 2001	DC DC	3 4	3 3	292 261	4 1
2004	DC	1	1	77	0
2005	DC	1	1	45	0
2006 2008	DC DC	2 3	1 2	150 218	1 0
2009	DC	3	2	165	1
2010	DC	5	2	189	1
MORSIP YEAR	NK, KU	RT			
YEAR 2010	TEAM DC	GP 4	GS 4	MIN 356	GLS 0
MUPIER Year	TEAM	GP	GS	MIN	GLS
2007	DC	1	0	32	0
NAMOF	F, BRY	AN			
YEAR 2001	IEAM	GP 4	GS 3	MIN 281	GLS 0
2003	DC DC	4	1	154	0
2004	DC	1	1	90	0
2005 2006	DC DC	2 3	0 3	88 300	0
2008	DC	3	3	300	1
2009	DC	5	5	380	0
NAJAR,	ANDY				
YEAR 2010	TEAM DC		GS 3	MIN 315	GLS 2
			5	515	2
NELSEN YEAR	I, RYAN	GP	GS	MIN	GLS
2001	DC DC	4	4	270	0
2003	DC	4	3	301	0
NICKEL	L, MAT	т			
YEAR 2006	TEAM DC	GP 2	GS 0	MIN 27	GLS 0
		-	0	27	0
NOLLY, YEAR	JAY TEAM	GP	GS	MIN	GLS
2007	DC	1	1	90	0
NORTH,	BRAD				
YEAR	TEAM DC	GP 1	GS 1	MIN 58	GLS 0
2007		1	1	58	0
N'SILU, YEAR	ANGE TEAM	CP	GS	MIN	GLS
2009		4	4	349	1
OLSEN,	BEN				
YEAR	TEAM		GS	MIN	GLS
2000 2003	DC DC	2 2	1 1	194 121	0
2003	DC	2	1	132	0
2006	DC	3	1	149	0
2009	DC	2	2	127	0
OTERO,	ANTO	NIO	~~	MIN	CL C
YEAR 1999	TEAM DC	GP 1	GS 1	55	GLS 0
PEAY, C	LINT				
YEAR	TEAM	GP	GS	MIN	GLS
1996 1997	DC DC	3 2	3 2	225 210	0
1997	DC	1	1	100	0
PERALT	A, GON	IZALO	,		
YEAR	TEAM	GP	GS	MIN	GLS
2008	DC	2	1	109	0
PERKIN	S, TRO	Y	00	N 412 -	01.0
YEAR 2005	TEAM DC	GP 2	GS 2	MIN 210	GLS 0
2006	DC	1	1	90	0
2010	DC	2	2	210	0

PETERS, YEAR	TEAM	GP	GS	MIN	GLS
2009	DC	1	0	8	0
PETKE, I YEAR	NIKE TEAM	GP	GS	MIN	GLS
2003	DC	3	3	256	1
2004	DC	1	1	90	0
PONTIU: YEAR	S, CHR Team	GP GP	GS	MIN	GLS
2009	DC	5	3	320	2
2010	DC	2	0	80	0
POPE, EI YEAR	DDIE TEAM	GP	GS	MIN	GLS
1996	DC	2	2	180	1
1997 1999	DC DC	2 1	2 1	210 100	0
2000 2001	DC DC	2 3	2 3	114 270	0
			5	270	
	TEAM	GP	GS	MIN	GLS
1997 1999	DC DC	2	0 1	2 100	0
2000	DC	2	2	202	0
PRIDEAU	JX, BR	ANDO	N		
YEAR 2003	TEAM	GP 4	GS 4	MIN 367	GLS 0
2004	DC DC	1	1	45	Ō
2005 2006	DC DC	2 1	2 1	210 64	0
QUARAI	NTA S	ΔΝΤΙΝ	0		
YEAR	TEAM DC	GP	GS	MIN 206	GLS 1
2001 2003	DC	3 1	3 1	206 90	0
2005 2008	DC DC	2 2	2 2	180 169	0 1
2008	DC	2	1	127	0
2010	DC	5	2	333	1
OUINTA YEAR	NILLA, TEAM			MIN	GLS
2003	DC	3	3	219	0
	L, STE TEAM		GS	MINI	GLS
YEAR 1996	DC	3	1	MIN 110	2
RICE, BA					
YEAR 2010	TEAM DC	GP 3	GS 3	MIN 300	GLS 0
RIMAND YEAR			GS	MIN	GLS
2004 2006	DC DC	1 2	1 2	90 210	0
SANNEH					
YEAR	TEAM	GP	GS	MIN	GLS
1996 1997	DC DC	3 4	2 4	225 344	0
SHIPILA	NE, TI	'n			
YEAR 2010	TEAM DC	GP 1	GS 0	MIN 4	GLS 0
			0	-	0
SIMMS, YEAR	TEAM	GP	GS	MIN	GLS
2005 2006	DC DC	2 3	1 2	123 204	0
2000	DC	1	1	90	0
2008 2009	DC DC	4 2	3 1	345 105	0 1
2003	DC	4	1	185	0
SIMPSO	N, MA	RK			o
YEAR 1996	TEAM DC	GP 2	GS 2	MIN 180	GLS 0
2000	DC	1	1	90	0
2001	DC	2	2	180	0/
SLIVINS YEAR	KI, MIC TEAM		GS	MIN	GLS
1999		0	0	45	0
SONOR	A, DIEC	30	~~	N 41N	010
YEAR 1999	TEAM DC	GP 1	GS 1	MIN 51	GLS 0

STEWA YEAR	RT, EA	RNIE 1 GP	GS	MIN	GLS
2003	DC	3	3	277	0
STOITC YEAR 2003	TEAN DC	HRIST 1 GP 3	GS 0	MIN 67	GLS 0
STOKE YEAR 2003 2004 2006	S, DAV TEAN DC DC DC	ID 1 GP 3 1 1	GS 3 0 0	MIN 277 45 12	GLS 0 0 0
STRATI YEAR 2008	FORD, I TEAN DC	DAN 1 GP 1	GS 1	MIN 45	GLS 0
TALLEY YEAR 1999 2000 2001 2010	, CARE TEAN DC DC DC DC DC		GS 1 3 2	MIN 100 292 284 210	GLS 0 0 0 0
THOMF YEAR 2008	TEAN DC	CRAIG 1 GP 2	GS 0	MIN 120	GLS 0
VAUDR YEAR 1997 1996	TEAN DC DC	DAVID 1 GP 3 3	GS 3 1	MIN 300 141	GLS 0 0
VIDE, J YEAR 2008	DE TEAN DC	1 GP 2	GS 1	MIN 51	GLS 0
WALKE YEAR 2005 2006	R, JAN TEAN DC DC	11L 1 GP 1 3	GS 1 2	MIN 65 183	GLS 0 3
WALLA YEAR 2009 2010	TEAN DC DC	DNEY 1 GP 6 1	GS 2 1	MIN 287 90	GLS 0 0
WARRE YEAR 2003	TEAN DC	UG 1 GP 4	GS 4	MIN 335	GLS 0
WATSC YEAR 2001	DN, MA TEAN DC	RK 1 GP 1	GS 1	MIN 90	GLS 0
WEGEF YEAR 1997	TEAN DC	9 Y 1 GP 3	GS 2	MIN 229	GLS 1
WELLS YEAR 2008	, ZACH TEAN DC	1 GP 3	GS 3	MIN 300	GLS 0
WICKS, YEAR 2009	TEAN DC	1 GP 2	GS 1	MIN 159	GLS 0
WILLIA YEAR 1996 1997 2000	DC DC DC	2 3 3	GS 2 2 3	MIN 180 262 282	GLS 0 0 0
WILSO YEAR 2005	N, JOH TEAN DC	N 1 GP 2	GS 1	MIN 120	GLS 0
WOOD, YEAR 1999 2000 2001	A.J. TEAN DC DC DC	1 GP 1 2 2	GS 1 0 0	MIN 100 69 49	GLS 1 0 0
ZAHER YEAR 2008	, MICH. TEAN DC	AEL 1 GP 1	GS 0	MIN 2	GLS 0

ALL-TIME INTERNATIONAL COMPETITION STATISTICS

Games in official international competitions played while a member of D.C. United

p) = =					
ADDLERY YEAR 2007	TEAM DC		GS 0	MIN 23	GLS 0
ADU, FRE YEAR 2005	DDY TEAM DC	GP 5	GS 1	MIN 163	GLS 0
AGOOS, J YEAR 1997 1998 1999 2000	JEFF TEAM DC DC DC DC DC	GP 3 5 2 3	GS 3 5 2 3	MIN 270 450 180 270	GLS 0 0 0 0
ALAVANJ YEAR 2002	A, LAZO TEAM DC	GP 2	GS 2	MIN 159	GLS 0
ALBRIGH [*] YEAR 1999 2000 2001	TEAM DC DC DC DC DC	GP 2 2 3	GS 1 2 1	MIN 111 180 100	GLS 0 0 0
ALEGRIA, YEAR 2000 2001 2002	JOSE TEAM DC DC DC DC	GP 1 3 2	GS 1 1 1	MIN 90 118 66	GLS 0 0 0
AMMANN YEAR 2001	TEAM DC	GP 2	GS 2	MIN 180	GLS 0
ARMSTRO YEAR 2001	TEAM DC	GP GP 1	GS 0	MIN 90	GLS 0
AUNGER, YEAR 1998 1999	GEOFF TEAM DC DC	GP 1 1	GS 0 1	MIN 2 90	GLS 0 0
BOSWELL YEAR 2005 2007	TEAM DC DC	GP 2 10	GS 2 9	MIN 180 768	GLS 0 0
BURCH, N YEAR 2007 2008 2009	TEAM DC DC DC DC	GP 4 11 3	GS 4 8 2	MIN 333 870 210	GLS 0 0 0
BURKE, N YEAR 2002	TEAM DC	GP 1	GS 0	MIN 21	GLS 0
CARROLL YEAR 2005 2007	, BRIAN TEAM DC DC	GP 6 9	GS 6 7	MIN 540 594	GLS 0 0
CARROLL YEAR 2008	, PAT TEAM DC	GP 3	GS 3	MIN 270	GLS 0
CONTEH, YEAR 2001 2002	ABDUL TEAM DC DC	GP 3 2	GS 3 2	MIN 242 107	GLS 0 0
CONVEY, YEAR 2000 2001 2002	BOBBY TEAM DC DC DC DC	GP 3 2 1	GS 3 2 1	MIN 270 130 90	GLS 0 0 0

COOKS, YEAR 1999 2000 2001	JUDAH TEAM DC DC DC DC	GP 1 1 1	GS 1 0 1	MIN 90 10 90	GLS 0 0 0
CORDEIR YEAR 2008	O, RYAN TEAM DC	GP 6	GS 3	MIN 256	GLS 0
CRAYTON YEAR 2008	I, LOUIS TEAM DC	GP 2	GS 1	MIN 147	GLS 0
CRONIN, YEAR 2009	STEVE TEAM DC	GP 1	GS 1	MIN 90	GLS 0
CURTIS, A YEAR 2002	ALI TEAM DC	GP 1	GS 0	MIN 28	GLS 0
DEROUX YEAR 2007	, STEPH TEAM DC	GP 3	GS 0	MIN 78	GLS 0
DENTON YEAR 2000 2001	TEAM DC DC	GP 1 2	GS 1 2	MIN 90 170	GLS 0 0
DIAZ ARC YEAR 1997 2001	TEAM DC DC	GP 3 1	GS 3 0	MIN 269 90	GLS 1 2
DIRAIMO YEAR 2009	NDO, JO TEAM DC	GP 3	GS 2	MIN 153	GLS 0
DOE, FRA YEAR 2008	TEAM DC	GP 7	GS 5	MIN 483	GLS 4
DYACHEN YEAR 2007 2008	TEAM DC DC	GP 4 10	GS 3 7	MIN 182 434	GLS 1 2
EMILIO, L YEAR 2007 2008 2009	TEAM DC DC DC DC	GP 10 10 6	GS 10 9 5	MIN 886 388 438	GLS 4 4 3
ERPEN, F YEAR 2005 2007	TEAM DC DC	GP 2 4	GS 2 4	MIN 180 360	GLS 0 1
ESKANDA YEAR 2005	ARIAN, A TEAM DC	GP 4	GS 4	MIN 308	GLS 1
ETCHEVE YEAR 1997 1998 1999 2000 2001 2002	TEAM DC DC DC DC DC DC DC DC DC DC	GP 3 5 2 2 3 1	GS 2 5 2 2 3 1	MIN 225 410 180 180 258 90	GLS 1 0 1 0 0
FRED YEAR 2007 2008 2009	TEAM DC DC DC	GP 6 10 4	GS 5 9 3	MIN 459 828 298	GLS 0 1 1
GALLARE YEAR 2008	DO, MAR TEAM DC	GP 4	GS 4	MIN 331	GLS 0

GARLICK, YEAR 1997 1998	TEAM DC DC	GP 2 3	GS 2 3	MIN 180 270	GLS 0 0
GOMEZ, O	CHRISTI	AN			
YEAR	TEAM	GP	GS	MIN	GLS
2005	DC	6	6	466	2
2007	DC	10	9	815	4
2009	DC	5	3	299	4
GOODLET YEAR 2001	TEAM DC	GP 1	GS 0	MIN 10	GLS 0
GORI, MA YEAR 1997	TEAM DC	GP 2	GS 2	MIN 147	GLS 0
GROS, JO	SH				
YEAR	TEAM	GP	GS	MIN	GLS
2005	DC DC	6	5	473	1
2007	DC	10	9	773	0
GUERRER YEAR 2008	TEAM DC	GP 2	GS 2	MIN 180	GLS 0
GUPPY, S	TEVE				
YEAR 2005	TEAM DC	GP 2	GS 1	MIN 94	GLS 0
HABURU	GIRA, D	AVID			
YEAR 2009	TEAM DC	GP 3	GS 3	MIN 229	GLS 0
HARKES,					
YEAR	TEAM	GP	GS	MIN	GLS
1997	DC	2	2	180	0
1998	DC	5	5	450	0
IROHA, BI					
YEAR	TEAM	GP	GS	MIN	GLS
1997	DC	2	1	116	1
1007	DC	2		110	
JACOBSC	N, AND	REW			
YEAR	TEAM	GP	GS	MIN	GLS
2009	DC	6	5	429	0
JAKOVIC,			~ ~		
YEAR	TEAM	GP	GS	MIN	GLS
2009	DC	4	2	165	0
JAMES, J	uuus				
YEAR	TEAM	GP	GS	MIN	GLS
2009	DC	6	6	528	0
JANICKI,	GREG				
YEAR	TEAM	GP	GS	MIN	GLS
2008	DC	4	4	338	1
2009	DC	2	2	180	0
JOHN, AV	CDV				
YEAR	TEAM	GP	GS	MIN	GLS
2009	DC	6	6	540	0
		-	-		-
KAMLER,	BRIAN				
YEAR	TEAM	GP	GS	MIN	GLS
1997	DC	2	0	16	0
1998	DC	3	3	270	0
2001	DC	4	4	315	0
KELDERM					
YEAR	TEAM	GP	GS	MIN	GLS
1997	DC	GP 1	1	45	GLS 0
	20	1	•		5
KHUMAL	О, ТНАВ	ISO			
YEAR	TEAM	GP	GS	MIN	GLS
2008	DC	5	3	279	0
2009	DC	2	2	135	2
KIRK, QU			~~		0.5
YEAR	TEAM	GP	GS	MIN	GLS
		GP 5	GS 3	MIN 276	0
YEAR 2008	TEAM DC			MIN 276	0
YEAR 2008 KOCIC, M	DC	5	3	276	0
YEAR 2008	TEAM DC			MIN 276 MIN 270	GLS 0 GLS 0
YEAR 2008 KOCIC, M YEAR 2009	TEAM DC ILOS TEAM DC	5 GP 3	3 GS	276 MIN	0 GLS
YEAR 2008 KOCIC, M YEAR 2009 KOVALEN	TEAM DC ILOS TEAM DC IKO, DE	5 GP 3 MA	3 GS 3	276 MIN 270	0 GLS 0
YEAR 2008 KOCIC, M YEAR 2009 KOVALEN YEAR	TEAM DC ILOS TEAM DC IKO, DEI TEAM	GP 3 MA GP	3 GS 3 GS	276 MIN 270 MIN	0 GLS 0 GLS
YEAR 2008 KOCIC, M YEAR 2009 KOVALEN	TEAM DC ILOS TEAM DC IKO, DE	5 GP 3 MA	3 GS 3	276 MIN 270	0 GLS 0

KPENE, O YEAR 2007	TEAM	GP 3	GS 0	MIN 93	GLS 0
LASSITEI YEAR 1998 1999	R, ROY TEAM DC DC	GP 5 2	GS 5 2	MIN 448 109	GLS 6 0
LISI, MAF YEAR 2001 2002	TEAM DC DC	GP 2 2	GS 1 2	MIN 113 180	GLS 2 1
LLAMOS YEAR 1997 1998 1999 2000	A, CARL TEAM DC DC DC DC DC	GP 2 5 2 3	GS 1 3 2 3	MIN 105 284 180 270	GLS 0 0 0 0
MAESSN YEAR 1997 1999	TEAM DC DC	GP 2 2	GS 2 2	MIN 109 148	GLS 0 0
MARSCH YEAR 1997	, JESSE TEAM DC	GP 1	GS 0	MIN 1	GLS 0
MARTINE YEAR 2008	TEAM DC	GP 12	GS 11	MIN 986	GLS 0
MCKINLE YEAR 2002	TEAM	GP 2	GS 2	MIN 147	GLS 0
MCTAVIS YEAR 2007 2008 2009	TEAM DC DC DC DC	GP 8 12 7	GS 7 11 6	MIN 631 904 518	GLS 0 3 0
MEDIATE YEAR 2007 2008	TEAM DC DC	GP 1 2	GS 0 0	MIN 2 16	GLS 0 0
MILLER, YEAR 2008	RYAN TEAM DC	GP 3	GS 2	MIN 187	GLS 0
MOORE, YEAR 1999	JASON TEAM DC	GP 1	GS 1	MIN 90	GLS 0
MOOSE, YEAR 2007	TEAM DC	GP 2	GS 0	MIN 16	GLS 0
MORENC YEAR 1997 1998 1999 2000 2001 2005 2007 2008 2009	D, JAIME TEAM DC DC DC DC DC DC DC DC DC DC DC	GP 2 5 2 1 2 6 8 5 5	GS 1 5 2 1 2 6 7 5 4	MIN 135 391 180 62 179 538 512 366 233	GLS 0 1 1 1 1 2
NAMOFF YEAR 2001 2002 2005 2007 2008 2009	BRYAN DC DC DC DC DC DC DC DC DC	GP 4 2 4 9 10 2	GS 2 0 4 7 10 1	MIN 216 78 360 647 841 120	GLS 0 0 0 0 0 0
NELSEN, YEAR 2001 2002	RYAN TEAM DC DC	GP 4 1	GS 3 1	MIN 315 90	GLS 0 0
NIELL, FF YEAR 2008	TEAM DC	GP 4	GS 2	MIN 252	GLS 1
NOLLY, J YEAR 2007	AY TEAM DC	GP 1	GS 0	MIN 23	GLS 0

N'SILU, A YEAR 2009	NGE TEAM DC	GP 1	GS 1	MIN 40	GLS 0
OLSEN, B YEAR 1998 2000 2005 2007 2009	EN TEAM DC DC DC DC DC DC DC DC	GP 5 3 6 10 3	GS 5 2 6 9 3	MIN 450 225 225 488 852 285	GLS 2 0 0 1 0
ONALFO , YEAR 1999 OTERO, A	TEAM DC	GP 1	GS 1	MIN 90	GLS 0
YEAR 1999	TEAM DC	GP 1	GS 1	MIN 90	GLS 1
PEAY, CLII YEAR 1997	NT TEAM DC	GP 1	GS 1	MIN 75	GLS 0
PERALTA, YEAR 2008	GONZA TEAM DC	GP 5	GS 4	MIN 389	GLS 0
PERKINS, YEAR 2007	TEAM DC	GP 10	GS 10	MIN 877	GLS 0
PETKE, M YEAR 2005	DC	GP 4	GS 4	MIN 338	GLS 0
PONTIUS, YEAR 2009	TEAM DC	GP 7	GS 5	MIN 426	GLS 2
POPE, EDI YEAR 1997 1998 1999 2000 2001 2001 2002	DIE TEAM DC DC DC DC DC DC DC DC	GP 2 5 2 2 2 2 2	GS 1 5 2 2 2 2 2	MIN 121 450 159 135 180 180	GLS 0 2 0 0 0 1
PRESTHU YEAR 1997 1998 1999 2000	TEAM DC DC DC DC DC DC	GP 1 2 2 1	GS 1 2 2 1	MIN 90 180 180 90	GLS 0 0 0 0
PRIDEAU YEAR 2002 2005	X, BRAN TEAM DC DC	GP 2 4	GS 2 3	MIN 180 273	GLS 0 0
OUARAN YEAR 2001 2002 2005 2008 2009	TA, SAN TEAM DC DC DC DC DC DC	GP 4 2 4 6 4	GS 3 2 2 3 2	MIN 269 159 186 316 178	GLS 0 0 0 0 0
REYES, M YEAR 2002	TEAM DC	GP 1	GS 1	MIN 90	GLS 0
RIMANDO YEAR 2002 2005	D, NICK TEAM DC DC	GP 2 6	GS 2 6	MIN 180 540	GLS 0 0
SANNEH, YEAR 1997 1998	TEAM DC DC	GP 3 2	GS 3 2	MIN 270 171	GLS 0 1
SHIPALAN YEAR 2009	NE, TIYIS TEAM DC	GP 3	GS 0	MIN 43	GLS 0
SIMMONI YEAR 2000	DS, GRE TEAM DC	GORY GP 2	GS 1	MIN 73	GLS 0

SIMMS, O YEAR	TEAM	GP	GS	MIN	GLS					
2005	DC	3	0	34	0					
2007 2008	DC DC	8 11	6 10	578 834	1					
2009	DC	5	4	326	Ō					
SIMPSON	SIMPSON, MARK									
YEAR	TEAM	GP	GS	MIN	GLS					
1999 2000	DC DC	1 2	1 2	90 180	0 0					
2001	DC	2	2	180	0					
SLIVINSKI, MIKE										
YEAR	TEAM	GP	GS	MIN	GLS					
1998 1999	DC DC	1 1	0 1	40 90	0					
CONORA	DIFCO									
SONORA YEAR	TEAM	GP	GS	MIN	GLS					
1999	DC	2	2	180	0					
STOKES,	DAVID									
YEAR 2005	TEAM DC	GP 3	GS 3	MIN 270	GLS 0					
		-	0	270	0					
STRATFC YEAR	TEAM	M GP	GS	MIN	GLS					
2008	DC	1	0	9	0					
SZETELA	, DANN	Y								
YEAR	TEAM	GP	GS	MIN	GLS					
2009	DC	5	3	270	0					
TALLEY,		00	<u> </u>	MAINI	010					
YEAR 1998	TEAM DC	GP 3	GS 2	MIN 200	GLS 0					
1999 2000	DC	3 3	2 3	212	1					
2000	DC DC	3	3	270 270	1 2					
THOMPS		NG								
YEAR	TEAM	GP	GS	MIN	GLS					
2008	DC	8	8	699	0					
THORPE,			~~							
YEAR 2008	TEAM DC	GP 1	GS 1	MIN 31	GLS 0					
VAN SICI YEAR	TEAM	GP	GS	MIN	GLS					
2005	DC	2	2	122	0					
VANNEY,	GREG									
YEAR 2007	TEAM DC	GP 3	GS 3	MIN 225	GLS 0					
			0	220	0					
VAUDRE YEAR	TEAM	GP	GS	MIN	GLS					
1997	DC	3	3	256	0					
VAUGHN	I, LAWS	ON								
YEAR	TEAM	GP	GS	MIN	GLS					
2009	DC	2	2	160	0					
VERMILL YEAR	ION, SC TEAM	OTT GP	GS	MIN	GLS					
2001	DC	2	2	158	0					
VIDE, JO	F									
YEAR	TEAM	GP	GS	MIN	GLS					
2008	DC	3	2	138	0					
WALKER										
YEAR 2005	TEAM DC	GP 5	GS 1	MIN 149	GLS 2					
2007	DC	4	0	93	ō					
WALLAC	E, RODN	IEY								
YEAR	TEAM	GP 7	GS 5	MIN	GLS 0					
2009	DC		C	480	U					
WATSON YEAR	I, MARK TEAM	GP	GS	MIN	GLS					
2000	DC	2	1	135	0					
2001	DC	2	2	180	0					
WEGERLE, ROY										
YEAR 1997	TEAM DC	GP 1	GS 1	MIN 90	GLS 0					
					0					
WELLS, 2 YEAR	TEAM	GP	GS	MIN	GLS					
	DC	11	11	990	0					
2008	DC									

WILLIAMS, RICHIE YEAR TEAM GP GS MIN GLS

1997 1998 1999 2000 2002	DC DC DC DC DC DC DC	3 5 2 3 1	3 5 2 3 1	270 450 180 270 90	0 0 0 0 0
WILSON, YEAR 2005	JOHN TEAM DC	GP 2	GS 0	MIN 37	GLS 0
WOOD, A YEAR 1998 1999 2000 2001	.J. TEAM DC DC DC DC DC	GP 2 2 2 1	GS 0 1 2 0	MIN 34 116 170 1	GLS 2 1 0 0
ZAHER, N YEAR 2008	TEAM DC	GP 4	GS 3	MIN 284	GLS 0
ZIADIE, CI YEAR 2001 2002	RAIG TEAM DC DC	GP 2 1	GS 1 0	MIN 112 45	GLS 0 0

ALL-TIME PLAYER REGISTER

ADAMS, LYLE | D; #20

Acquired: March 17, 2010 signed Departed: April 30, 2010 waived

ADDLERY, NICHOLAS | F; #33

Acquired: April 24, 2007 signed Departed: Dec. 31, 2007, contract option not exercised

ADU, FREDDY | M; #9

Acquired: Selected in the first round (1st overall) in 2004 MLS SuperDraft on 1/16/04 Departed: Dec. 11, 2006 Traded to Real Salt Lake for Jay Nolly and player allocation

AGOOS, JEFF | D: #12

Acquired: Allocated as second marguee player, Dec. 8, 1995 Departed: Feb. 4, 2001 traded to San Jose for Abdul Con-teh and number 8 & 10 picks in 2001 SuperDraft

ALAVANJA, LAZO | M; #6

Acquired: Selected in the first round of the 2002 MLS Dispersal Draft (3rd overall) Departed: Nov. 4, 2002 waived

ALBRIGHT, CHRIS | F; #17, 11

Acquired: July 17, 1999 from Miami Fusion for Brian Kamler and future considerations Departed: Jan. 11, 2002 traded to LA Galaxy for 1st and 2nd round picks in 2002 SuperDraft

ALEGRIA, JOSE | M; #13

Acquired: Oct. 2000 Allocated as a Junior international Departed: March 1, 2004 waived

ALLEN, ELY | M; #20

Acquired: July 24, 2009 signed Departed: Nov. 30, 2009 waived

ALLSOPP, DANNY | F; #9

Acquired: Jan. 18, 2010 from Al-Rayyan Departed: Nov. 15, 2010 released

AMMANN, MIKE | GK; #1

Acquired: Feb. 4, 2001 from NY/NJ along with 15th overall pick in 2001 SuperDraft for Richie Williams and an allocation

Departed: Dec. 3, 2002 retired

ARA, KEVIN | M; #6

Acquired: Jan. 16, 2004 Selected in the third round (24th overall) of the 2004 MLS SuperDraft Departed: Nov. 19, 2004 Selected by Real Salt Lake in the 2004 MLS Expansion Draft

ARENA, KENNY | D; #15

Acquired: Feb. 4, 2005 from MetroStars in exchange for future considerations Departed: Nov. 15, 2005 waived

ARGUEZ, BRYAN | M; #3

Acquired: Jan. 12, 2007 selected in the 1st round (11th overall) of the 2007 MLS SuperDraft Departed: Jan. 29, 2008 transferred to Hertha Berlin of the German Bundesliga

ARMSTRONG, STEPHEN | D/M; #29

Acquired: Second round pick in 2000 MLS SuperDraft (13th overall) Departed: Jan. 11, 2002 traded to KC Wizards for defender Brandon Prideaux

AUNGER, GEOFF | D; #5

Acquired: Selected in the first round of the 1998 Supplemental Draft (6th overall) Departed: Feb. 5, 2001 traded to Colorado Rapids for 18th pick in 2001 SuperDraft

BARCLAY, DEVIN | M; #19

Acquired: Feb. 11, 2003 from San Jose in exchange for a conditional pick in the 2005 MLS SuperDraft Departed: Jan. 30, 2004 traded to Columbus Crew for future considerations

BARKLAGE, BRANDON | M; #24

Acquired: Selected in the third round (36th overall) of the 2009 MLS SuperDraft on Jan. 15, 2009 Departed: Dec. 2, 2010 released

BARLOW, JEREMY | M; #13

Acquired: March 17, 2008 from Houston in exchange for a third round pick in the 2009 MLS Supplemental Draft Departed: Aug. 1, 2008 waived

BATES, BRIAN | D; #17

Acquired: Jan. 16, 1999 from Dallas Burn for 2nd round pick in 1999 College Draft Departed: May 26, 2000 waived

BAUMSTARK, CLINT | G; #28

Acquired: Nov. 1, 2003 acquired for the 2003 post-season Departed: Nov. 20 2003 waived

BOSWELL, BOBBY | D, #32

Acquired: March 8, 2005 signed to a developmental contract Departed: Dec. 12, 2007 traded to Houston Dynamo for goalkeeper Zach Wells and a conditional pick in the 2009 MLS SuperDraft

BURKE, MIKE | F; #27

Acquired: Selected in the fourth round of the 2000 Super-Draft (41st overall) Departed: May 26, 2000 waived Re-Acquired: March 4, 2002 called up from Richmond Kick-ers (A-League) for CONCACAF Champions Cup Departed: March 8, 2002 waived

CANNON, G.R. | D; #31

Acquired: Called up from Northern Virginia Royals on July 24, 2004

Departed: Aug. 2, 2005 waived

CARE, DANNY | D: #25

Acquired: Selected in the first round of the 1998 Supplemental Draft (9th overall) Departed: Oct. 30, 1998 waived

CARROLL, BRIAN | M; #16

Acquired: Selected in the second round of 2003 MLS SuperDraft (11th overall) Departed: Nov. 21, 2007 taken in 2007 MLS Expansion Draft by San Jose Earthquakes

CARROLL, JEFF | D/M; #24

Acquired: Selected in the fourth round of the 2006 MLS Superdraft (39th overall) Departed: Dec. 1, 2008 waived

CARROLL, PAT | D; #21

Acquired: March 3, 2008 signed to developmental roster Departed: Dec. 31, 2008 contract option not exercised

CARVALLO, JOSE | GK; #12

Acquired: Jan. 28, 2008 from Universitario de Deportes (Peru) Departed: July 17, 2008 waived

CASAL, KASALI YINKA | M; #6

Acquired: Feb. 2, 2007 Signed via discovery Departed: July 2, 2007 released

CASTILLO, CHRISTIAN | M; #12

Acquired: Dec. 18, 2009 Departed: June 29, 2010 released

CAUSEY, JEFF | GK; #26

Acquired: Feb. 6,1996 acquired from Kansas City for Garth Lagerway Departed: June 27,1997 waived

CERRITOS, RONALD | F; #20

Acquired: Aug. 19, 2003 from Dallas Burn in exchange for Ali Curtis and first and sixth round draft picks in the 2004 Major League Soccer SuperDraft. Departed: June 21, 2004 released from his contract.

CONTEH, ABDUL THOMPSON | M; #20

Acquired: Feb 4, 2001 Traded Jeff Agoos to San Jose for Conteh and the number 8 and number 10 picks in the 2001 SuperDraft Departed: May 8, 2002 waived

CONVEY, BOBBY | F; #30,15

Acquired: Selected in the first round of the 2000 Super-Draft (12th overall) Departed: July 22, 2004 signed with Reading (England)

COOKS, JUDAH | D; #6, 33

Acquired: Jan. 26, 1998 allocated as developmental player from University of Maryland Departed: May 4, 2001 waived

COOKS, MICAH | M; #33

Acquired: Selected in the fifth round of the 2000 Super-Draft (60th overall) Departed: Nov. 15, 2001 waived

CORDEIRO, RYAN | M; #22

Acquired: Selected in the third round of the 2008 Super-Draft (33rd overall) Departed: Dec. 31, 2008 contract option not exercised

CRAWLEY, BEN | F; #22

Acquired: Selected in the tenth round of the 1996 MLS Draft (100th overall) Departed: June 30, 1996 waived

CRAYTON, LOUIS | GK; #27

Acquired: Aug. 15, 2008 signed from FC Basel (Switzerland) Departed: June 25, 2009 released

CRISTMAN, ADAM | F; #7

Acquired: Feb. 3, 2010 from Kansas City Wizards in exchange for an international roster spot (2010-11) Departed: Jan. 11, 2011 traded to LA Galaxy in exchange for 2011 first round Supplemental Draft selection

CRONIN, STEVE | GK; #29

Acquired: Oct. 12, 2009 acquired on loan Departed: Oct. 25, 2009 loan ended

CROWE, SHAWN | GK; #40

Acquired: Selected in the first round of the 2007 MLS Supplemental Draft (11th overall) Departed: Nov. 28, 2007 waived

CRUZ, ARNOLD | D; #3

Acquired: April 11, 1997 allocated from Atletico Morelia (Mexico)

Departed: May 15, 1997 traded to San Jose for Ben Iroha

CURTIN, JEFF | D;

170

Acquired: April 17, 2008 signed to developmental roster Departed: May, 28, 2008 retired

CURTIS, ALI | F; #28, 17

Acquired: March 12, 2002 from Dallas in exchange for a third round pick in the 2003 MLS SuperDraft. Departed: Aug. 19, 2003 traded to Dallas with United's first and sixth round selections in the 2004 MLS SuperDraft in exchange for Ronald Cerritos and salary budget considerations

DENTON, ERIC | D; #31, 27

Acquired: Selected in the second round of the 2000 MLS SuperDraft (19th overall) Departed: July 28, 2001 traded to Tampa Bay in exchange for defender Scott Vermillion

DEROUX, STEPHEN | D; #21

Acquired: March 15, 2006 signed to developmental roster Departed: Dec. 31, 2007 contract option not exercised

DIAZ ARCE, RAUL | F; #21

Acquired: Selected in the first round of the 1996 MLS Draft (10th overall)

Departed: Feb. 4, 1998 traded to New England with third round pick in 1999 College Draft for 1st round pick in 1999 supplemental draft and 1st & 2nd round picks in 1999 College Draft

Re-Acquired: May 26, 2000 acquired from Tampa Bay for John Maessner, two 2001 first-round draft picks and a second-round 2002 draft pick

Departed: June 8, 2001 traded to Colorado for conditional draft pick

DIRAIMONDO, JOHN | M; #6

Acquired: Mar. 27, 2009 via waiver draft Departed: Mar. 22, 2010 waived

DOE, FRANCIS | F; #30

Acquired: April 22, 2008 aquired off of waivers from New York

Departed: April 23, 2009 waived

DONNET, MATIAS | M; #7

Acquired: Aug. 26, 2006 signed MLS contract Departed: Dec. 31, 2006 contract option not exercised

DYACHENKO, ROD | M; #15

Acquired: Selected in the third round of the 2006 MLS Draft (31st overall) Departed: Nov. 17, 2006 selected by Toronto FC in 2006 MLS Expansion Draft Re-Acquired: Feb. 1, 2007 acquired from Toronto FC for a first round selection in 2008 MLS SuperDraft Departed: Dec. 31, 2008 contract option not exercised

EMILIO, LUCIANO | F; #11

Acquired: Jan. 16, 2007 signed from C.D. Olimpia (Honduras) Departed: Dec. 31, 2009 contract option not exercised Re-Acquired: Apr. 28, 2010 signed Departed: July 16, 2010 contract option not exercised

ERPEN, FACUNDO | D; #5

Acquired: Aug. 10, 2005 signed as youth international Departed: June 29, 2007 traded to the Colorado Rapids in exchange for defender Greg Vanney

ESKANDARIAN, ALECKO | F; #11

Acquired: Selected in the first round of the 2003 MLS SuperDraft (1st overall) Departed: Dec. 22, 2006 traded to Toronto F.C. for a partial allocation

ETCHEVERRY, MARCO | M; #10

Acquired: Feb. 2, 1996 allocated (acquired from America Cali - Colombia/first division) Departed: Jan. 21, 2004 retired from Major League Soccer

FAZLAGIC, SAID | D; #3

Acquired: Selected in the eleventh round of the 1996 MLS Draft (110th overall) Departed: April, 1996 waived

FILOMENO, LUCIO | F; #7

Acquired: Oct. 15, 2005 as a senior developmental player Departed: June 29, 2006 released in order to join Argentina First Division club Nueva Chicago

FRED | M; #7

Acquired: Mar. 29, 2007 signed from Melbourne Victory (Australia)

Departed: Jan. 13, 2010 traded with a 2010 first round SuperDraft selection (seventh) and allocation money traded to Philadelphia in exchange for Union selection in the allocation order

GALLARDO, MARCELO | M; #10

Acquired: Jan. 28, 2008 signed as Designated Player Departed: Jan. 30, 2009 released

GARLICK, SCOTT | GK: #1

Acquired: March 28,1997 on loan from Carolina Dynamo Departed: Jan. 19, 1999 traded to Tampa Bay Mutiny

GEDDES, JORGE | GK: #1

Acquired: June 20, 2003 goalkeeper Jorge Geddes signed to developmental contract Departed: Nov. 1, 2003 waived

GELNOVATCH, GEORGE | D: #25

Acquired: June 19,1996 on loan from Hampton Roads Mariners

Departed: June 30, 1996 returned

GOMEZ, CHRISTIAN | M; #10

Acquired: Aug. 14, 2004 signed from Arsenal de Sarandi of the Argentine First Division

Departed: Feb. 8, 2008 rights traded to Colorado Rapids for 2009 MLS SuperDraft first round pick and future considerations

Re-Acquired: Feb. 9, 2009 Re-acquired from the Colorado Rapids, along with Mike Graczyk and a international roster in exchange for a Ivan Guerrero, a Designated Player roster spot and a first round pick in the 2010 MLS SuperDraft. Departed: Dec. 31, 2009 contract option not exercised

GOODLETT, RAY I D; #24 Acquired: July 12, 2000 from Hershey Wildcats Departed: May 4, 2001 waived

GORI, MARIO | D; #11

Acquired: Selected in the first round of the 1996 Supplemental Draft (8th overall) Departed: Dec. 5, 1998 traded to Miami Fusion for 2nd round pick in 1999 and 1st in 2000 college draft

GRAYE, JORDAN | D; #16

Acquired: Drafted 55th overall in the 2010 MLS SuperDraft and signed on April 4, 2010 Departed: Nov. 24, 2010 selected by Portland Timbers in 2010 MLS Expansion Draft

GROS, JOSH | M; #17

Acquired: Selected in the 4th round (34th overall) of the 2004 MLS SuperDraft on 1/16/04 Departed: Dec. 31, 2007, contract option not exercised

GUERRERO, IVAN | M: #12

Acquired: July 31, 2008 acquired from San Jose Earthquakes for partial allocation Departed: Feb. 9, 2009 traded to Colorado Rapids, along with a Designated Player roster spot and a first round pick in the 2010 MLS SuperDraft, in exchange for Christian Gomez, Mike Graczyk and a international roster spot

GUPPY, STEVE | M; #7

Acquired: March 6, 2005 as a senior international player Departed: Aug. 1, 2005 released

HABARUGIRA, DAVID | D; #23

Acquired: Aug. 14, 2009 signed Departed: Dec. 31, 2009 contract option not exercised

HARKES, JOHN | M; #6

Acquired: Oct. 17, 1995 allocated from Derby County (England)

Departed: Feb. 2, 1999 traded to New England Revolution for 1st and 2nd round pick in 2000 College Draft

HAYES, DAVID | F; #21, 20

Acquired: Selected in the third round of the1999 College Draft (35th overall) Departed: Nov. 1, 2000 waived

HENDRICKSON, EZRA | D; #5

Acquired: June 23, 2004 signed Departed: Nov. 19, 2004 selected by Chivas USA in the 2004 MLS Expansion Draft (5th overall)

HUWILER, MIKE | M; #18

Acquired: March 8, 1995 first of D.C. United "Discovery Players Departed: Nov. 7, 1996 waived

IMLER, ERIK | D: #5

Acquired: Selected in the third round of the1996 MLS Player Draft (30th overall) Departed: April 15, 1997 waived

IROHA, BEN I D; #5, 3 Acquired: May 15,1997 in trade with San Jose for Arnold Cruz and 1st round pick in 1998 college draft Departed: Dec. 31, 1997 not re-signed to MLS

IVANOV, GALIN I D;#3 Acquired: Jan. 28, 2003 allocated (acquired from CSKA Sofia - Bulgaria/1) Departed: Jan. 30, 2004 United declined to renew contract

JACOBSON, ANDREW | M; #8

Acquired: Jan. 18, 2008 selected in the second round of the 2008 MLS SuperDraft (24th overall) Departed: Nov. 25, 2009 selected by the Philadelphia Union in the MLS Expansion Draft

JAMES, JULIUS | D; #2

Acquired: Aug. 14, 2009 from Houston Dynamo in exchange for third round pick in 2012 SuperDraft Departed: Feb. 17, 2011 waived

JANICKI, GREG | D; #16

Acquired: Sept. 12, 2008 acquired on loan from Pittsburgh Riverhounds (USL-2) Departed: Nov. 30, 2009 waived

JOHN, AVERY | D; #3

Acquired: April 23, 2009 signed after his rights were acquired from the New England Revolution in exchange for a conditional pick in the MLS SuperDraft Departed: Dec, 31, 2009 contract option not exercised

KAMLER, BRIAN | M; #8

Acquired: Selected in the sixth round of the 1996 MLS Draft (60th overall) Departed: July 19, 1999 traded to Miami Fusion for John Maessner Re-Acquired: acquired Kamler and the number 4 pick in the 2001 SuperDraft from Miami for Carlos Llamosa Departed: Feb. 10, 2002 traded to MetroStars for Richie Williams

KELDERMAN, KRIS | M; #7

Acquired: Selected in the eighth round of the 1996 MLS Draft (80th overall) Departed: Nov. 9, 1997 selected by Miami Fusion in Expansion Draft

KIRK, QUAVAS | M; #5

Acquired: Feb. 15, 2008 Acquired from Los Angeles Galaxy in exchange for Greg Vanney Departed: Dec. 31, 2008 contract option not exercised

KOCIC, MILOS | GK; #1

Acquired: Jan. 15, 2009 selected in the second round of the 2009 MLS SuperDraft (21st overall) Departed: Feb. 18, 2010 waived

KOROMA, IBRAHIM | D; #8

Acquired: Sept. 12, 2008 signed to developmental contract Departed: Dec. 31, 2008 contract option not exercised

KOVALENKO, DEMA | M; #6, 21

Acquired: Dec. 26, 2002 from Chicago in exchange for Justin Mapp Departed: Aug. 10, 2006 traded to New York along with Shawn Kuykendall for partial allocation

KPENE, GUY-ROLAND | F: #20

Acquired: Selected in the third round of the 2007 MLS Supplemental Draft (37th overall) Departed: March 28, 2008 waived

KUFFOUR, NANA | F: #24

Acquired: July 13, 2004 signed to developmental contract Departed: Nov. 15, 2005 waived

KHUMALO, BOYZZZ | F: #17

Acquired: Sept. 12, 2008 Departed: July 27, 2010 released

KUYKENDALL, SHAWN | M, #28

Acquired: Selected in the fourth round of the 2005 Supplemental Draft (48th overall) Departed: March 3, 2006 waived

LASSITER, ROY | F; #15, 27

Acquired: April 27, 1998 from Tampa Bay in trade for Roy Wegerle Departed: Nov. 26, 1999 traded to Miami Fusion to complete Maessner acquisition Re-Acquired: June 18, 2002 claimed off of waivers from the Kansas City Wizards Departed: Nov. 4, 2002 waived

LAWSON, TIM | M; #27

Acquired: Signed in Aug. 18, 2004 Departed: April 4, 2005 waived

LEE, THOR | D: #20

Acquired: Selected in the fifth round of the 1996 MLS Draft (50th overall) Departed: April 16, 1996 waived

LISI, MARK | M; #17, 11

Acquired: Selected in the first round of the 2001 Super-Draft (3rd overall) Departed: May 9, 2002 Lisi and Craig Ziadie traded to the MetroStars for Petter Villegas and Orlando Perez

LLAMOSA, CARLOS | D; #18

Acquired: Selected in the first round of the 1997 Supplemental Draft (8th overall) Departed: Feb. 3, 2001 traded to Miami Fusion for Brian Kalmer and the 4th overall pick in the 2001 MLS SuperDraft

LUDWIG, DENNIS | F; #24

Acquired: Fourth round pick in 2002 SuperDraft (40th overall) Departed: Aug. 8, 2002 waived

MAESSNER, JOHN | M; #19, 20

Acquired: May 13, 1996 from F.C. Saarbruecken (Germany) Departed: May 26, 2000 traded to Tampa Bay for Raul Diaz Arce

MAPP, JUSTIN M; #21

Acquired: Selected in the first round of the 2002 Super-Draft (4th overall) Departed: Dec. 26, 2002 traded to the Chicago Fire for All-Star midfielder Dema Kovalenko

MARCOULLIER, PAUL | GK: #26

Acquired: Aug. 29, 2000 called up from Northern Virginia Rovals

Departed: Aug. 31, 2000 returned to Northern Virginia Royals

MARINO, PETE | F; #11 Acquired: Signed May 26, 2000 Departed: Nov. 1, 2001 waived

MARSCH, JESSE | M; #15

Acquired: Selected in the third round of the 1996 College Draft (21st overall) Departed: Jan. 6,1998 traded to Chicago Fire for A.J. Wood and 2nd pick in 1998 College Draft

MARTINEZ, GONZALO | D: #23

Acquired: Jan. 23, 2008 acquired from CD Los Millonarios Departed: Dec. 31, 2008 contract option not exercised

MARTINS, THIAGO | F; #19

Acquired: Sept. 11, 2003 from Pittsburgh Riverhounds Departed: Nov. 19, 2004 drafted by CD Chivas USA in Expansion Draft (17th overall)

MCGINTY MIKE | GK: #22

Acquired: Second round pick in 2002 SuperDraft (24th overall) Departed: Nov. 4, 2002 waived

MCINTOSH, RYAN | GK; #30

Acquired: March, 29, 2006 signed Departed: Dec. 31, 2006 contract option not exercised

MCKINLEY, IVAN | D; #8

Acquired: Selected in the 2002 MLS Waiver Draft Departed: Jan. 29, 2003 released

MEDIATE, DOMENIC | M; #6, #12

Acquired: March 14, 2006 acquired from Columbus Crew of for a 2007 natural fourth round supplemental draft pick Departed: March 1, 2007 waived Re-acquired: June 28, 2007 re-signed

MEDVED, SHAWN | M; #13

Acquired: Selected in the second round of the 1996 MLS Draft (20th overall) Departed: Jan. 15, 1997 traded to San Jose Clash for 2nd round pick in Supplemental Draft (14th overall)

MERRITT, TIM | D; #13 Acquired: Selected in fourth round of the 2005 MLS Super-Draft (48th overall)

Departed: Nov. 15, 2005 waived

METCALF, ANDY | M; #27

Acquired: Selected in the second round of the 2006 Supplemental Draft (19th overall) Departed: Nov. 21, 2006 waived

MONTEIRO, JERSON | F; #27

Acquired: Sept. 14, 2007 from the Chicago Fire in exchange for a conditional pick in the 2008 SuperDraft Departed: March 1, 2008 wavied

MOORE, JASON | M; #11

Acquired: Selected in the first round of the 1999 College Draft (1st overall) Departed: Feb. 18, 2000 traded to Colorado Rapids for first round pick in 2001 SuperDraft

MORENO, JAIME | F; # 99

Acquired: March 2, 2004 after rights were acquired from MetroStars in exchange for future considerations Departed: Oct. 23, 2010 released

MOOSE, JUSTIN | M; #8

Acquired: Selected in the first round of the 2006 MLS SuperDraft (7th overall) Departed: April 15, 2008 waived

MUPIER, MIRA | F; #25

Acquired: June 20, 2007 signed as a discovery player Departed: Nov. 28, 2007 waived

MURPHY, DANE | M; #17

Acquired: March 28, 2008 signed to developmental contract Departed: Sept. 12, 2008 waived

NAMOFF, BRYAN | D; #26

Acquired: Selected in the second round (15th overall) of the 2001 MLS SuperDraft on Feb. 5, 2001 Departed: July 15, 2010 retired

NELSEN, RYAN | D; #7

Acquired: Selected in the first round of the 2001 Super-Draft (4th overall) Departed: Jan. 6, 2005 signed with Blackburn Rovers (England)

N'GALULA, FLORIBERT | D/M; #3

Acquired: Jan. 1, 2010 signed from Dutch club Sparta Rotterdam Departed: March 5, 2010 released

NICKELL, MATT | F; #20

Acquired: Selected in the first round of the 2005 Supplemental Draft (12th overall) Departed: Nov. 21, 2006 waived

NIELL, FRANCO | F; #34

Acquired: Jan. 22, 2008 via Ioan from Argentinos Juniors (ARG-1) Departed: June 26, 2008 waived

NOLLY, JAY | GK; #22

Acquired: Dec. 11, 2006 traded in exchange for midfielder Freddy Adu and goalkeeper Nick Rimando to Real Salt Lake, cash, and a major player allocation Departed: Dec. 31, 2007, contract option not exercised

NORTH, BRAD | F; #14

Acquired: Selected in the second round of the 2007 MLS SuperDraft (24th overall) Departed: Nov. 28, 2007 waived

N'SILU, ANGE | F; #9

Acquired: Feb. 24, 2009 signed Departed: Dec. 31, 2009 contract option not exercised

OLSEN, BEN | M; #14

Acquired: Dec. 27, 1997 allocated as Project-40 player (signed from University of Virginia) Departed: Nov. 24, 2009 announced retirement

ONALFO, CURT | D; #24

Acquired: March 10, 1998 signed MLS contract Departed: Nov. 24, 1999 announced retirement

OTERO, ANTONIO | M; #34, 8

Acquired: Feb. 7, 1999 allocated as developmental player Departed: Feb. 5, 2001, traded to Miami for the number 28 overall pick in the 2001 SuperDraft

PEAY, CLINT | D; #4, 25

Acquired: Selected in the ninth round of the 1996 MLS Draft (90th overall) Departed: June 30, 1998 waived Re-Acquired: May 13, 1999 from Maryland Mania (A-League) Departed: Nov. 8, 2000 retired

PERALTA, GONZALO | D; #2

Acquired: Jan. 28, 2008 from Club Almirante Brown (ARG-2) Departed: Jan. 16, 2009 loaned to Union Sante Fe (ARG-2)

PEREA, TREVOR | M; #24

Acquired: Aug. 23, 2003 claimed off of waivers from the Columbus Crew Departed: Jan. 19, 2004 waived

PEREZ, ORLANDO | D; #2

Acquired: May 9, 2002 from the MetroStars, along with Peter Villegas, for Mark Lisi and Craig Ziadie Departed: July 8, 2002 traded to Chicago Fire for second round pick in 2003 MLS SuperDraft (14th overall)

PERKINS, TROY | G; #23

Acquired: Joined United as an undrafted rookie in 2004 Departed: Jan. 13, 2008 transferred to Valerenga of the Norwegian First Division Re-Acquired: Via allocation on Jan. 13, 2010 Departed: Dec. 17, 2010 traded to Portland in exchange for Steve Cronin and allocation money

PEÑA, JUAN MANUEL | D; #3

Acquired: signed on March 25, 2010 Departed: Dec. 2, 2010 released

PETKE, MIKE | D; #12

Acquired: Dec. 23, 2002 from MetroStars, along with a 2003 major allocation pick and a first round pick in the 2003 MLS SuperDraft, in exchange for forward Jamie Moreno, defender Eddie Pope, and midfielder Richie Williams Departed: May. 23, 2005 traded to Colorado Rapids for midfielder Chris Henderson

POPE, EDDIE | D; #23

Acquired: Selected in the first round of the 1996 College Draft (2nd overall) Departed: Dec. 23, 2002 traded, along with forward Jaime Moreno and midfielder Richie Williams, to the MetroStars in exchange for All-Star defender Mike Petke, a 2003 major allocation pick and a first round pick (5th overall) in the 2003 MLS SuperDraft

PRESTHUS, TOM | GK; #26, 22

Acquired: Selected in the second round of the 1997 College Draft (20th overall) Departed: Feb. 5, 2001 traded to Columbus Crew for 3rd pick overall in 2001 SuperDraft

PRIDEAUX, BRANDON | D; #4

Acquired: Jan. 11, 2002 from the Kansas City Wizards in exchange for Stephen Armstrong Departed: Dec. 12, 2006 traded to the Colorado Rapids for third-round picks in the 2007 and 2008 MLS SuperDrafts

QUARANTA, SANTINO | M; #25

Acquired: Selected in the first round of the 2001 MLS SuperDraft (8th overall) Departed: Aug. 8, 2006 traded to Los Angeles Galaxy in exchange for partial allocation and a conditional 2008 MLS SuperDraft pick Re-Acquired: March 6, 2008 off waivers

QUINTANILLA, ELISEO | M/F; #20, 23

Acquired: July 22, 2002 signed as a Discovery player Departed: May 31, 2005 released

QUINN, ANDREW | G: #48

Acquired: Signed on April 2, 2010 Departed: Sept. 10, 2010 waived

RAMMEL, STEVE | F; #14

Acquired: April 19, 1996 on loan from Washington Mustangs (third division USISL Pro League) Departed: July 3, 1997 traded to Colorado Rapids in exchange for Roy Wegerle

REYES, MILTON | D; #5

Acquired: March 7, 2002 signed as a Discovery Player Departed: April 29, 2004 traded to FC Dallas for future considerations

RICE, BARRY | D; #15

Acquired: Signed on March 26, 2010 Departed: Dec. 2, 2010 released

RIMANDO, NICK | G; #18

Acquired: Jan. 11, 2002 Selected in the first round of the 2002 MLS Allocation Draft (3rd overall) Departed: Dec. 11, 2006 Traded to Real Salt Lake along with midfielder Freddy Adu for Jay Nolly and major player allocation

RODRIGUES, J.P. | D; #3

Acquired: Signed Oct. 7, 2010 on short-term loan from Miami FC Departed: October 13, 2010 released

SALAS, SERGIO | F; #28

Acquired: Selected in the third round of the 2000 Super-Draft (27th overall) Departed: Dec. 31, 2001 MLS contract not renewed

SANNEH, TONY | M; #20

Acquired: May 8, 1996 acquired from Minnesota Thunder Departed: Dec. 31, 1998 did not re-sign with MLS

SHIPALANE, TIYISELANI | M; #24

Acquired: Signed on Aug. 25, 2009 on loan from the Harrisburg City Islanders Departed: Apr. 3, 2010 waived

SIMMONDS, GREG | F; #37

Acquired: Jan. 9, 2001 called up from Hershey Wildcats Departed: Jan. 22, 2001 returned to Hershey Wildcats

SIMPSON, MARK | GK; #2

Acquired: April 19, 1996 on Ioan from Cincinnati Silverbacks Departed: Jan. 8, 2002 retired

SLIVINSKI, MIKE | M; #19

Acquired: March 14, 1998 as Discovery player Departed: June 30, 2000 waived

SONORA, DIEGO | D; #4

Acquired: Jan. 28, 1999 from MetroStars as part of a 3-way trade Departed: Dec. 1, 1999 not re-signed to MLS

SSEJJEMBA, ROBERT | F; #31

Acquired: Sep. 15, 2006 signed on loan from Richmond Kickers (USL-2) Departed: Nov. 21, 2006 waived

STAFFORD, BEN | F

Acquired: March 29, 2001 selected in MLS waiver draft Departed: June 4, 2001 waived

STEWART, EARNIE | M; #9, 8

Acquired: Jan., 2003 allocated from NAC Breda (Holland) Departed: Dec. 16, 2004 signed with Venlose Voetbal Verniging (Holland)

STOITCHKOV, HRISTO | F; #8

Acquired: Jan. 27, 2003 from Chicago in exchange for the second round pick of the 2004 MLS Super Draft Departed: Dec. 15, 2003 retired

STOKES, DAVID | D; #2

Acquired: Selected in the first round of the 2003 MLS SuperDraft (5th overall) Departed: Dec. 31, 2006 contract option not exercised

STRATFORD, DAN | M; #16, 30

Acquired: Selected in the second round of the 2007 MLS Supplemental draft (24th overall) Departed: Aug. 15, 2008 waived

SUAREZ, JUAN BERTHY | F; #9

Acquired: Feb. 5, 1996 allocated from Guavira (Bolivia - 1st division) Departed: June 30, 2000 waived

SZETELA, DANNY | M; #8

Acquired: Signed via allocation on July 15, 2009 Departed: Mar. 20, 2010 released

TALLEY, CAREY | D; #3

Acquired: Selected in the second round of the 1998 College Draft (14th overall) Departed: Feb. 10, 2002 traded to Kansas City Wizards for future considerations Re-Acquired: Signed March, 26 2010 Departed: Sept. 16, 2010 traded to New York Red Bulls in exchange for a conditional second round pick in the 2011 MLS SuperDraft

TERRIS, ANDREW | GK; #30

Acquired: Selected in the third round of the 2005 Supplemental Draft (36th overall) Departed: May 25, 2005 released

THIEMAN, JOEY | M; #22

Acquired: Selected in the third round of the 1997 Supplemental Draft (30th overall) Departed: June 27, 1997 waived

THOMPSON, CRAIG | M; #28

Acquired: June 30, 2008 acquired from Houston in exchange for fourth round selection in 2010 MLS Supplemental Draft Departed: Dec. 31, 2008 contract option not exercised

THOMPSON, JASON | D; #22

Acquired: July 23, 2004 from Dallas in exchange for fourth round selection in 2006 MLS SuperDraft and future considerations Departed: Nov. 15, 2005 waived

VANNEY, GREG | D; #6

Acquired: June 29, 2007 from the Colorado Rapids in exchange for Facundo Erpen Departed: Dec. 31, 2007 option not exercised

VAN SICKLEN, NICK | M; #6

Acquired: Jan. 14, 2005 Selected in the second round of the 2005 MLS SuperDraft (19th overall) Departed: Feb. 25, 2006 waived

VARELA, CARLOS | M; #11

Acquired: Signed on Sept. 14, 2010 Departed: Dec. 2, 2010 released

VAUDREUIL, DAVID | D; #24

Acquired: May 16, 1996 on loan from Hampton Roads Mariners Departed: Nov. 9, 1997 selected by Miami Fusion in expansion draft

VAUGHN, LAWSON | D; #15

Acquired: Sept. 11, 2009 claimed off waivers from Chivas USA Departed: Dec. 31, 2009 contract option not exercised

VERMILLION, SCOTT | M/F; #5

Acquired: June 28, 2001 from Tampa Bay in exchange for Eric Denton Departed: Jan. 22, 2002 waived

VIDE, JOE | M; #3

Acquired: July 16, 2008 claimed off waivers from San Jose Earthquakes Departed: Feb. 24, 2009 waived

VILLEGAS, PETTER | M; #11

Acquired: May 9, 2002 from the MetroStars, along with Orlando Perez, for Mark Lisi and Craig Ziadie Departed: Nov. 4, 2002 waived

WALKER, JAMIL | F; #23

Acquired: March 8, 2005 signed to a developmental contract

Departed: Dec. 31, 2007 contract option not exercised

WALLACE, RODNEY | D/M; #22

Acquired: Selected in the first round (6th overall) of the 2009 MLS SuperDraft on Jan. 15, 2009 Departed: Nov.24, 2010 traded to Portland Timbers along with two fourth round selections in the 2011 MLS Super-Draft in exchange for Dax McCarty and allocation money

WARREN, DOUG | GK; #1

Acquired: Jan. 17, 2003 Second round pick in the 2003 MLS SuperDraft (14th Overall) Departed: Jan. 20, 2005 Traded to the New England Revolution for a fourth round pick in the 2006 MLS SuperDraft

WATSON, MARK | D; #4

Acquired: Jan. 14, 2001 signed as Discovery player Departed: Nov. 15, 2001 waived

WEBER, ANDREW | GK; #30

Acquired: Jun. 3, 2005 signed to a developmental contract Departed: Feb. 25, 2006 waived

WEGERLE, ROY | F; #17

Acquired: July 3, 1997 in trade with Colorado for Steve Rammel Departed: April 27, 1998 traded to Tampa Bay Mutiny for

Roy Lassiter

WELLS, ZACH | GK; #1

Acquired: Dec. 12, 2008 Acquired from Houston Dynamo, along with a conditional pick in the 2009 MLS SuperDraft, for Bobby Boswell Departed: Feb. 17, 2009 retired

WESCOTT, STERLING | M; #19

Acquired: Selected in the fourteenth round of the 1996 MLS Draft (140th overall) Departed: May 3, 1996 waived

WICKS, JOSH | G; #31

Acquired: March 10, 2009 from Los Angeles Galaxy in exchange for a conditional pick in the 2010 MLS SuperDraft Departed: April 16, 2010 released

WILLIAMS, RICHIE | M; #16

Acquired: Selected in the fourth round of the 1996 MLS Draft (40th overall)

Departed: Feb. 4, 2001 traded to NY/NJ, along with an allocation, for Mike Ammann and the No. 15 pick in the 2001 SuperDraft

Re-Acquired: Feb. 10, 2002 trade with the MetroStars, along with future considerations, for Brian Kamler and future considerations

Departed: Dec. 23, 2002 traded, along with Eddie Pope and Jaime Moreno to the MetroStars in exchange for Mike Petke, a 2003 major allocation pick and a first round pick (5th overall) in the 2003 MLS SuperDraft

WILLIS, KIKI | M; #25

Acquired: March 13, 2007 via waivers and signed to developmental contract Departed: Nov. 28, 2007 waived

WILSON, JOHN | D; #27/ #12

Acquired: May 27, 2005 signed from Rochester Raging Rhinos Departed: June 26, 2007 released

WOOD, A.J. | F; #6, 7

Acquired: Jan. 5, 1998 trade with Chicago for Jesse Marsch Departed: Feb. 5, 2001 traded to Kansas City for No. 36 overall pick in the 2001 SuperDraft Re-Acquired: May 9, 2001 claimed off waivers Departed: Jan. 15, 2002 retired

YORKS, LYLE | M; #26

Acquired: March 10, 1998 signed MLS contract Departed: May 11, 1998 waived

ZAMBRANO, HENRY | F; #17

Acquired: Jan. 11, 2002 from Los Angeles Galaxy, forgoing remaining 'future considerations' from the Chris Albright trade

Departed: Nov. 4, 2002 waived

ZIADIE, CRAIG | D; #19

Acquired: Selected in the third round of the 2001 Super-Draft (28th overall) Departed: May 9, 2002 traded to the MetroStars, along with Mark Lisi, for Petter Villegas and Orlando Perez

ALL-TIME TRANSACTIONS

1996

10/17: John Harkes allocated (acquired from Derby County - England/first division)

12/8: Jeff Agoos allocated (acquired from U.S. Soccer Federation)

2/2: Marco Etcheverry allocated (acquired from America Cali - Colombia/first division)

2/5: Juan Berthy Suarez allocated (acquired from Guavira -Bolivia/first division)

2/6-7: INAUGURAL MLS DRAFT

2/6-7: INAOGUMAL MISS DHAFT Raul Diaz Arce (1st round/10th pick), Shawn Medved (2/20), Erik Imler (3/30), Richie Williams (4/40), Thor Lee (5/50), Brian Kamler (6/60), Mile Milovac (7/70), Kris Kelder-man (8/80), Clint Peay (9/90), Ben Crawley (10/100), Said Fazlagic (11/110), Daniel De Oliveira (12/120), Matthew Olson (13/130), Sterling Wescott (14/140), Garth Lagerwey (15/150), Carlos Garcia (16/160) 2/6; Eirst round (1at ourcell) and cocond round (11th ourcell)

2/6: First round (1st overall) and second round (11th overall) and third round (21st overall) supplemental draft picks traded to New York/New Jersey MetroStars for second round (12th overall) supplemental draft pick and first round (second overall) draft pick

2/6: Matthew Olson, second round (12th overall) supple-mental draft pick and second round (11th overall) college draft pick traded to New York/New Jersey MetroStars for first round (eighth overall) supplemental draft pick

2/6: Garth Lagerwey and first round (1st overall) college draft pick traded to Kansas City Wizards for Jeff Causey

3/4: SUPPLEMENTAL DRAFT Mario Gori (1st round/8th pick)

3/4: COLLEGE DRAFT

Eddie Pope (1st round/2nd pick), Jesse Marsch (3/21) 4/16: Said Fazlagic, Thor Lee, Daniel De Oliveira, Carlos Garcia and Mile Milovac waived

4/19: Mark Simpson acquired on loan from Cincinnati Silverbacks (NPSL/indoor). Steve Rammel acquired on loan from Washington Mustangs (third division USISL Pro League)

5/3: Sterling Wescott waived. Steve Rammel and Mark Simpson sign MLS contracts

5/8: Tony Sanneh acquired from Minnesota Thunder (third division USISL Select League)

5/13: John Maessner acquired from FC Saarbruecken (Germany/third division)

5/16: David Vaudreuil acquired on loan from Hampton

Roads Mariners (third division USISL Select League) 6/19: George Gelnovatch acquired on loan from Hampton

Roads Mariners (third division USISL Select League) 6/28: David Vaudreuil signs MLS contract

6/30: Ben Crawley waived. George Gelnovatch returned to Hampton Roads Mariners

7/19: Juan Berthy Suarez loaned to The Strongest (Bolivia/ first division)

7/29: Jaime Moreno acquired from Middlesbrough (England/Premier League)

8/19: Mike Huwiler loaned to Richmond Kickers (third division USISL Select League)

11/7: Mike Huwiler waived

1997

1/15: Shawn Medved and second round (20th overall) supplemental draft pick traded to San Jose Clash for second round (14th overall) pick in supplemental draft

2/2: SUPPLEMENTAL DRAFT

Carlos Llamosa (1st round/8th overall), Gerson Echeverry (2/14), Joey Thieman (3/30)

2/2: COLLEGE DRAFT

Danny Care (1st round/10th overall), Tom Presthus (2/20), Brandon Leib (3/30)

3/28: Gerson Echeverry waived. Scott Garlick acquired on loan from Carolina Dynamo (USISL D3 Pro League)

3/29: Brian Kamler and Mario Gori placed on injured reserve 4/11: Arnold Cruz allocated (acquired from Atletico Morelia - Mexico/first division)

4/15: Erik Imler waived

5/15: Arnold Cruz and 1998 first round college draft pick traded to San Jose Clash for Ben Iroha

5/20: Scott Garlick waived

6/1: Danny Care and Brandon Leib released

6/17: Scott Garlick acquired on Ioan from Carolina Dynamo (USISL D3 Pro League)

6/27: Jeff Causey and Joey Thieman waived

7/2: Scott Garlick signs MLS contract. Tom Presthus and Joey Thieman sign 30-day contracts

7/3: Steve Rammel traded to Colorado Rapids for Roy Wegerle

8/7: Mario Gori returns from injured reserve. Joey Thieman released

11/9: John Maessner, David Vaudreuil and Kris Kelderman selected by Miami Fusion in 1997 MLS Expansion Draft 12/27: Ben Olsen allocated as Project-40 player (signed from University of Virginia)

12/31: Ben Iroha not re-signed to MLS contract

1998

1/6: Jesse Marsch and future considerations (becomes first round pick (11th overall) and second round pick (22nd overall) in 1999 college draft) traded to Chicago Fire for A.J. Wood and second round pick (14th overall) in 1998 college draft

1/26: Judah Cooks allocated as Project-40 player (signed from University of Maryland)

2/4: Raul Diaz Arce and third round pick in 1999 college draft traded to New England Revolution for first round pick in 1999 supplemental draft, and first round and second round picks in 1999 college draft

2/1: 1998 COLLEGE DRAFT

Carey Talley (2nd round/14th overall)

2/1: 1998 SUPPLEMENTAL DRAFT

Geoff Aunger (1st round/6th overall), Danny Care (1/9) 3/10: Curt Onalfo and Lyle Yorks signed to MLS contracts

- 3/14: Mike Slivinski acquired as discovery player
- 4/27: Roy Wegerle traded to Tampa Bay Mutiny for Roy Lassiter

5/11: Lyle Yorks waived

6/30: Clint Peay waived

10/30: Danny Care and Mark Simpson waived

12/5: Mario Gori and second round pick in 1999 college draft (19th overall) traded to Miami Fusion for second round pick in 1999 college draft (17th overall) and first round pick in 2000 college draft

12/31: Tony Sanneh not re-signed to MLS contract

1999

1/16: Second round pick in 1999 college draft (21st overall) traded to Dallas Burn for Brian Bates

1/19: Scott Garlick traded to Tampa Bay Mutiny for first round pick in 1999 supplemental draft (4th overall) and third round pick in 1999 college draft (28th overall)

1/28: Second round and third round picks in 2000 college draft traded to New York/New Jersey MetroStars for Diego Sonora. First round pick in 1999 Supplemental Draft (11th overall) and second round pick in 1999 College Draft (21st overall) traded to San Jose Clash for financial considerations

2/2: John Harkes traded to New England Revolution for first round and second round pick in 2000 college draft 2/7: 1999 COLLEGE DRAFT

Jason Moore (1st round/1st overall), Keith Beach (2/17), David Hayes (3/35)

2/7: Antonio Otero allocated as Project-40 player (signed from American University)

5/13: Clint Peay acquired from Maryland Mania (A-League). Brian Bates waived

7/17: Chris Albright acquired from Miami Fusion for first round pick in 2000 College Draft (originally acquired from New England)

7/19: John Maessner acquired from Miami Fusion for Brian Kamler and future considerations (Roy Lassister)

11/24: Curt Onalfo announced retirement as active player 11/26: Roy Lassiter traded to Miami Fusion to complete deal for Maessner

2000

2/6: 2000 MLS SUPERDRAFT

Bobby Convey (1st round/12th overall), Stephen Armstrong (2/13), Eric Denton (2/19), Sergio Salas (3/27), Michael Burke (4/41), Micah Cooks (5/60)

2/18: Jason Moore traded to Colorado Rapids for first round pick in 2001 SuperDraft

5/26: John Maessner, two 2001 firstround draft picks and a secondround 2002 draft pick traded to Tampa Bay Mutiny for Raul Diaz Arce and Pete Marino. Michael Burke waived 6/30: Mike Slivinski waived

7/12: Ray Goodlett acquired from Hershey Wildcats (A-League)

11/1: David Hayes and Pete Marino waived

11/8: Clint Peay retired

2001

1/14: Mark Watson acquired as discovery player

2/3: Carlos Llamosa traded to Miami for Brian Kamler and 4th overall pick in 2001 SuperDraft

2/4: Richie Williams and an allocation traded to New York/ New Jersey MetroStars for Mike Ammann and the 15th overall pick in 2001 SuperDraft

2/4: Jeff Agoos traded to San Jose Clash for Abdul Thompson Conteh and 8th and 10th overall picks in 2001 SuperDraft

2/5: Tom Presthus and the 10th overall pick in 2001

SuperDraft traded to Columbus for the 3rd overall pick in the 2001 SuperDraft

2/5: A.J. Wood traded to Kansas City for 36th overall pick in the 2001 SuperDraft

2/5: 36th overall pick in 2001 SuperDraft and Geoff Aunger traded to Colorado Rapids for 18th pick in 2001 SuperDraft 2/5: 18th overall pick in 2001 SuperDraft traded to Miami Fusion for secondround pick in the 2002 SuperDraft

2/5: Antonio Otero and future considerations traded to Miami Fusion for 28th overall pick in the 2001 SuperDraft 2/6: 2001 MLS SUPERDRAFT

Mark Lisi (1st round/3rd overall), Ryan Nelsen (1/4), Santino Quaranta (1/8), Bryan Namoff (2/15), Craig Ziadie (3/28), Caleb Norkus (5/50), T.J. Hannig (6/62)

5/4: Judah Cooks and Ray Goodlett waived

5/9: A.J. Wood acquired from Kansas City Wizards

6/4: Ben Stafford waived

6/13: Stephen Armstrong acquired from Watford (England/ first division)

6/13: Raul Diaz Arce traded to Colorado Rapids for conditional draft pick

7/28: Eric Denton traded to Tampa Bay Mutiny for Scott Vermillion

8/24: Alex Deegan acquired from Richmond Kickers 11/15: Mark Watson and Micah Cooks waived

2002

1/11: MLS ALLOCATION DRAFT

Nick Rimando (1st round/3rd overall)

1/11: MLS DISPERSAL DRAFT

Lazo Alavanja (1st round/3rd overall)

1/11: Chris Albright and second round pick in 2002 MLS SuperDraft traded to Los Angeles Galaxy for first and second round picks in the 2002 MLS SuperDraft

1/11: Stephen Armstrong traded to Kansas City Wizards for Brandon Prideaux

1/14: Marco Etcheverry re-signs contract with MLS

1/22: Scott Vermillion waived

2/10: 2002 MLS SUPERDRAFT

Justin Mapp (1st round/4th overall), Daouda Kante (1/11), Mike McGinty (2/24), Mohamed Fahim (3/31), Dennis Ludwig (4/40), Bob Brennan (4/42)

2/10: Brian Kamler and future considerations traded to New York/New Jersey MetroStars for Richie Williams and future considerations

2/10: Carey Talley traded to Kansas City for future considerations

2/14: Ivan McKinley acquired in the MLS Waiver Draft 3/4: Mike Burke acquired from Richmond Kickers (A-League)

3/7: Milton Reyes acquired as a Discovery player

3/12: Third round pick in 2003 MLS SuperDraft traded to the Dallas Burn for Ali Curtis

3/15: Mohamed Fahim waived

5/8: Abdul Thompson Conteh waived

5/9: Mark Lisi and Craig Ziadie traded to New York/New Jersey MetroStars for Petter Villegas and Orlando Perez 6/3: Daouda Kante and Bob Brennan waived

6/18: Roy Lassiter acquired from Kansas City Wizards 7/8: Orlando Perez traded to Chicago Fire for second round pick in 2003 MLS SuperDraft (14th overall)

7/22: Eliseo Quintanilla acquired as Discovery player 8/8: Dennis Ludwig waived

8/15: Henry Zambrano acquired from Los Angeles Galaxy. Remaining future considerations from the Chris Albright trade (1/11/02) forgone

12/23: Jaime Moreno, Eddie Pope and Richie Williams traded to New York/New Jersey MetroStars for Mike Petke, a 2003 major allocation pick and a first round pick (5th overall) in 2003 MLS SuperDraft

12/26: Justin Mapp traded to Chicago Fire for Dema Kovalenko

2003

1/15: Earnie Stewart allocated (acquired from NAC Breda -Holland/first division)

1/27: Hristo Stoitchkov aquired from Chicago for second round pick in the 2004 SuperDraft

1/28: Galin Ivanov allocated (acquired from CSKA Sofia -Bulgaria/first division)

1/29: Ivan McKinlev released

1/17: 2003 MLS SUPERDRAFT

Alecko Eskandarian (1st round/1st overall), David Stokes (1/5), Brian Carroll (2/11), Doug Warren (2/14), Hayden Woodworth (4/31), John Swann (5/41), Mike Behonick (6/51)

2/11: First pick in 2003 Supplemental Draft and a conditional pick in 2005 MLS SuperDraft traded to San Jose Clash for Devin Barclay and fifth overall pick in 2003 MLS Supplemental Draft

6/20: Jorge Geddes signed to developmental contract 8/19: Ali Curtis and first and sixth round picks in 2004 MLS SuperDraft traded to Dallas Burn for Ronald Cerritos and future considerations

8/23: Trevor Perea claimed off waivers from Columbus Crew

9/11: Thiago Martins acquired from Pittsburgh Riverhounds (A-League)

10/4: Clint Baumstark called up for match vs. Columbus Crew

10/24: Clint Baumstark called up for match vs. Kansas City Wizards

11/1: Acquired Clint Baumstar. Jorge Geddes waived 11/10: Clint Baumstark not re-signed to MLS contract 12/15: Hristo Stoitchkov retired

2004

1/16: 2004 SUPERDRAFT

Freddy Adu (1st round/1st overall), Kevin Ara (3/24), Josh Gros (4/34), Kevin Hudson (5/44)

1/21: Marco Etcheverry retired

1/30: Devin Barclay traded to Columbus Crew for future considerations. Galin Ivanov not re-signed to MLS contract 4/2: Jaime Moreno acquired from New York/New Jersey MetroStars

4/29: Milton Reves traded to FC Dallas for future considerations

6/21: Ronald Cerritos released

6/23: Ezra Hendrickson acquired from Charleston Battery (A-League)

6/30: Doug Warren waived

7/2: Troy Perkins upgraded from developmental to 18 man roster

7/13: Nana Kuffour signed to developmental contract

7/22: Bobby Convey transferred to Reading Football Club (England/League Championship)

7/23: 2006 4th Round SuperDraft pick and future consider-ations traded to FC Dallas for Jason Thompson 7/24: G.R. Cannon called up from Northern Virginia Royals

(PDL) for match vs. Dallas

8/7: Andrew Terris called up from Major League Soccer

goalkeeper pool for match vs. San Jose 8/11: Andrew Terris called up from Major League Soccer

goalkeeper pool for matches vs. Colorado rapids and New England Revolution

8/14: Christian Gomez acquired from Arsenal de Sarandi (Argentina/first division)

8/18: Midfielder Tim Lawson joins United from SV Elversburg (Germany/fourth division)

2005

1/3: Bryan Namoff re-signed to MLS contract

1/7: Brandon Prideaux re-signed to MLS contract

1/14: 2005 SUPERDRAFT

Nick Van Sicklen (2nd round/19th overall), Tim Merritt (4/48) 1/20: Doug Warren traded to New England Revolution for fourth round pick in the 2006 SuperDraft

1/28: Mike Petke re-signed to MLS contract

2/4: Future considerations traded to New York/New Jersey MetroStars for Kenny Arena

2/4: 2005 SUPPLEMENTAL DRAFT

Matt Nickell (1st round/12th overall), Andrew Terris (3/36), Shawn Kuykendall (4/48)

2/21: Clyde Simms acquired from Richmond Kickers (USL First Division)

3/8: Jamil Walker, Andrew Terris, Matt Nickell and Bobby Boswell signed to developmental contracts

3/8: Nick Van Sicklen signed to 18-man roster

3/9: Tim Merritt and Bobby Boswell signed to developmental contracts

3/10: Shawn Kuykendall signed to developmental contract 3/15: Steve Guppy acquired from Wycombe Wanderers

(England/League Two) 4/4: Tim Lawson waived

4/20: Bobby Boswell upgraded from developmental to 18-man roster

4/26: Matt Nickell signed to developmental contract 5/23: Mike Petke traded to Colorado Rapids for Chris Henderson

5/24: Chris Henderson traded to Columbus Crew for partial allocation

5/24: John Wilson acquired from Rochester Rhinos (USL First Division)

5/24: Andrew Terris released

5/31: Eliseo Quintanilla released

6/3: Andrew Weber signed to developmental contract 8/1: Steve Guppy released

8/5: Facundo Erpen acquired from Talleres de Cordoba (Argentina/second division)

8/15: Lucio Filomeno acquired from Busan l'Park (Korea/ first division)

11/15: Kenny Arena, Nana Kuffour, Tim Merritt and Jason Thompson waived

2006

1/9: Re-signs midfielders Josh Gros and Ben Olsen 1/17: Dema Kovalenko released (MLS rights retained) 1/20: 2006 MLS SUPERDRAFT

Justin Moose (1st round/7th overall), Rod Dyachenko (3/31), Jeff Carroll (4/39), Kenney Bertz (4/47)

1/26: SUPPLEMENTAL DRAFT

Andy Metcalf (2nd round/19th overall), Devon McTavish (4/43)

2/2: Lucio Filomeno re-signed to MLS contract 2/25: Shawn Kuykendall, Nick Van Sicklen and Andrew Weber waived

3/14: 2007 fourth round supplemental draft pick traded to the Columbus Crew for Domenic Mediate

3/15: Rod Dyachenko, Justin Moose and Matt Nickell signed to senior developmental contracts. Jeff Carroll, Stephen deRoux, Devon McTavish, Domenic Mediate and Andy Metcalf signed to developmental contracts 3/29: Ryan McIntosh acquired from Central Florida Kraze

3/29: Ryan Micintosh acquired from Central Fiorida Kraze (PDL) 6/29: Lucio Eilomeno released

6/29: Lucio Filomeno released

8/08: Santino Quaranta traded to Los Angeles Galaxy for partial allocation and conditional 2008 MLS SuperDraft pick 8/10: Rights to former players Dema Kovalenko and Shawn Kuykendall traded to New York Red Bulls for partial allocation 8/26: Matias Donnet acquired from Boca Juniors (Argentina/first division)

9/15: Robert Ssejjemba acquired on loan from the Richmond Kickers (USL-2)

11/17: Rod Dyachenko selected by Toronto FC in 2006 MLS Expansion Draft

11/21: Andy Metcalf, Matt Nickell and Robert Ssejjemba waived

12/11: Freddy Adu and Nick Rimando traded to Real Salt Lake for Jay Nolly, cash, and a major player allocation 12/12: Brandon Prideaux traded to Colorado Rapids for third round picks in 2007 and 2008 MLS SuperDrafts 12/22: Alecko Eskandarian traded to Toronto F.C. for a partial allocation

2007

1/12: 2007 MLS SUPERDRAFT

Bryan Arguez (1st round/11th overall), Brad North (2/24), Jay Needham (3/32), Ricky Schramm (3/37), Luis Robles (4/50)

(1)(0) 1/16: Luciano Emilio acquired from C.D. Olimpia (Honduras/ first division)

1/18: 2007 MLS SUPPLEMENTAL DRAFT

Shawn Crowe (1st round/11th overall), Guy-Roland Kpene (3/37)

1/23: Brian Carroll re-signed to MLS contract

2/01: First round pick in 2008 MLS SuperDraft traded to

Toronto FC for Rod Dyachenko 2/15: Troy Perkins re-signed to MLS contract

2/16: Jay Nolly signed

3/01: Domenic Mediate waived

3/12: KiKi Willis signed to developmental contract

2/14: Kasali Yinka Casal acquired from Fulham FC (England/ Premier League)

3/15: Shawn Crowe and Brad North signed to developmental contracts

3/29: Fred acquired from Melbourne Victory (Australia/first division)

4/04: Marc Burch acquired from Columbus Crew for third round pick in 2008 Supplemental Draft

4/24: Nicholas Addlery signed

5/26: Guy-Roland Kpene signed. Jamil Walker placed on season ending injured reserve

6/20: Mira Mupier signed as discovery player

6/26: John Wilson waived

6/28: Domenic Mediate upgraded to senior roster

6/29: Facundo Erpen traded to Colorado Rapids for Greg Vanney

7/02: Kasali Yinka Casal released

9/14: Jerson Monteiro acquired from Chicago Fire in

exchange for conditional pick in 2008 MLS SuperDraft 11/21: Brian Carroll selected by San Jose Earthquakes in 2007 MLS Expansion Draft

11/28: Shawn Crowe, Mira Mupier, Brad North and Kiki Willis waived

12/12: Bobby Boswell traded to Houston Dynamo for Zach Wells and a conditional pick in the 2009 MLS SuperDraft

2008

1/03: Troy Perkins transferred to Valerenga (Norway/first division)

1/18: 2008 MLS SUPERDRAFT

Andrew Jacobson (2nd round/24th overall), Ryan Cordiero (3/33), Tony Schmitz (4/52)

1/22: Franco Niell acquired on loan from Argentinos Juniors (Argentina/first division)

1/23: Gonzalo Martinez acquired from CD Los Millonarios (Colombia/first division)

1/24: 2008 MLS SUPPLEMENTAL DRAFT

Brandon Owens (1st round/10th overall), Dan Stratford (2/24) James Thorpe (4/38)

1/24: Jamie Moreno re-signed

1/28: Marcelo Gallardo acquired as Designated Player. José Carvallo acquired from Universitario de Deportes (Peru/ first division). Gonzalo Peralta acquired from Club Almirante Brown (Argentina/second division)

1/29: Bryan Arguez transferred to Hertha Berlin (Germany/ Bundesliga)

2/08: Christian Gomez traded to Colorado rapids for first

HISTORY

round pick in 2009 SuperDraft and future considerations 2/15: Greg Vanney traded to Los Angeles Galaxy for Ouavas Kirk

3/01: Pat Carroll, Ryan Cordeiro and Dan Stratford signed to developmental contracts. Justin Moose signed to senior developmental contract. Jay Nolly and Jerson Monteiro waived

3/04: Jeff Curtin acquired in 2008 Waiver Draft.

3/06: Santino Quaranta signed

3/07: Dan Stratford signed to senior developmental contract

3/17: Third round pick in 2009 MLS Supplemental Draft traded to Houston Dynamo for Jeremy Barlow

3/20: Jeremy Barlow signed to developmental contract 3/28: James Thorpe and Dane Murphy signed to develop-

mental contracts. Guy-Roland Kpene waived

4/03: First round pick in 2009 MLS Supplemental Draft traded to Toronto FC for Mike Zaher

4/15: Justin Moose waived

4/17: Mike Zaher and Jeff Curtin signed to developmental contracts

4/22: Francis Doe acquired off waivers from New York Red Bulls

5/28: Jeff Curtin retires

6/26: Franco Niell waived

6/30: Craig Thompson acquired from Houson Dynamo in exchange for Fourth round pick in 2010 MLS Supplemental Draft. Thompson signed to developmental contract

7/16: Joe Vide claimed off waivers from San Jose Earthauakes

7/17: Jose Carvallo waived 7/31: Partial allocation traded to San Jose Earthquakes for Ivan Guerrero. Craig Thompson upgraded to senior devel-opmental contract, Mike Zaher moved to developmental roster

8/11: Jeremy Barlow waived

8/15: Louis Crayton acquired from FC Basel (Switzerland/ first division). Dan Stratford waived

9/12: Thabiso Khumalo and Greg Janicki acquired on loan from Pittsburgh Riverhounds (USL-2).

9/12: Ibrahim Koroma signed to developmental contract, after international roster spot is acquired from the Colorado Rapids in exchange for a 2009 fourth round SuperDraft pick 9/12: Domenic Mediate and Jeff Carol placed on seasonending injury

9/12: Dane Murphy waived.

9/15: Ryan Miller claimed off waivers from Columbus Crew 11/14: Fred loaned to Wellington Pheonix (Australia/A-League)

12/1: Jeff Carroll waived

12/8: Clyde Simms re-signed

12/31: Pat Carroll, Ryan Cordeiro, Quavas Kirk, Ibrahim Koroma, Gonzalo Martinez, Craig Thompson contract options not exercised.

2009

1/6: Santino Quaranta re-signed

1/7: Marc Burch re-signed

1/13: Bryan Namoff re-signed

1/15: 2009 MLS SUPERDRAFT

Rodney Wallace (1st round/6th overall), Chris Pontius (1/7) Milos Kocic (2/21), Lyle Adams (2/26), Brandon Barklage (3/36)

1/22: Francis Doe re-signed

1/22: Gonzalo Peralta loaned to Union Santa Fe (Argentina/ second division)

1/28: Devon McTavish re-signed

1/30: Marcelo Gallardo released

2/9: Christian Gomez, Mike Graczyk, a international roster spot and salary considerations acquired in exchange for Ivan Guerrero, a Designated Player roster spot and a first round pick in the 2010 MLS SuperDraft.

2/10: Andrew Jacobson signed

2/17: Zach Wells retires

2/24: Mawete Ange N'Silu signed, Joe Vide waived

2/27: Signed defender Dejan Jakovic

3/03: Signed midfielder Brandon Barklage and defender Anthony Peters

3/10: Acquired goalkeeper Josh Wicks from the LA Galaxy for a conditional pick in the 2010 MLS SuperDraft

3/12: Signed goalkeeper Milos Kocic

3/25: Waived midfielder Ryan Miller

3/27: Acquired midfielder John DiRaimondo via waiver draft 4/23: Waived forward Francis Doe

4/23: Signed defender Avery John after his rights were

acquired from the New England Revolution in exchange for a conditional pick in the MLS SuperDraft

6/25: Released goalkeeper Louis Crayton

6/29: Released defender Anthony Peters

7/15: Acquired midfielder Danny Szetela via allocation 7/24: Acquired midfielder Ely Allen

8/14: Acquired defender Julius James from the Houston Dynamo in exchange for a conditional pick in the 2012 SuperDraft

8/14: Signed defender David Habarugira

8/25: Acquired midfielder Tiyiselani Shipalane on loan from Harrisburg City Islanders (USL-2)

9/02: Signed goalkeeper Bill Hamid from the D.C. United Academy

9/11: Acquired defender Lawson Vaughn off waivers 10/12: Acquired goalkeeper Steve Cronin on loan from Portland Timbers (USL-1)

11/24: Midfielder Ben Olsen retires from Major League Soccer

11/25: Midfielder Andrew Jacobson selected by Philadelphia in the MLS Expansion Draft

11/30: Waived defender Greg Janicki and midfielder Ely Allen

12/15: Signed midfielder Tiyi Shipalane

12/18: Signed midfielder Cristian Castillo on Ioan

12/31: Luciano Emilio, Christian Gomez, Ange N'Silu, Avery John, Lawson Vaughn and David Habarugira contract options not exercised

2010

1/13: Fred, 2010 first round SuperDraft selection (seventh) and allocation money traded to Philadelphia in exchange for Union selection in the allocation order

1/13: Aquired goalkeeper Troy Perkins via allocation

1/14: 2010 MLS SUPERDRAFT

Jordan Graye (4/55)

1/18: Signed forward Danny Allsopp

- 1/21: Signed midfielder Floribert N'Galula
- 2/01: Re-signed forward Jaime Moreno

2/03: Aguired forward Adam Cristman from Kansas City in

exchange for an international roster spot

2/04: Re-signed forward Chris Pontius

2/18: Waived goalkeeper Milos Kocic

3/5: Signed midfielder Kurt Morsink

3/5: Released midfielder Flo N'Galula

3/17: Signed defender Lyle Adams

3/21: Waived midfielder Danny Sztella

3/22: Waived midfielder John DiRaimondo 3/23: Signed midfielder Andy Najar 3/26: Signed defender Carey Talley

3/26: Signed defender Barry Rice

4/2: Signed goalkeeper Andrew Quinn

4/14: Signed defender Jordan Graye

4/28: Signed forward Luciano Emilio

4/30: Released midfielder Tiyi Shipalane

4/30: Released defender Lyle Adams

4/30: Acquired midfielder Stephen King from Seattle Sounders FC in exchange for 2011 SuperDraft second

round selection

6/16: Acquired attacking midfielder Branko Boskovic as a Designated Player

6/28: Acquired forward Pablo Hernandez

7/16: Declined to pick up option on forward Luciano Emilio 7/27: Waived forward Thabiso Khumalo

8/6: Acquired defender Jed Zayner and 2011 SuperDraft fourth round selection from Columbus in exchange for

9/15: Traded defender Carey Talley to New York Red Bulls for 2011 MLS SuperDraft conditional second round

179

2012 SuperDraft second round selection. 8/17: Signed midfielder Conor Shanosky.

9/8: Released goalkeeper Andrew Quinn 9/8: Called-up goalkeeper Chase Harrison 9/14: Signed midfielder Carlos Varela

9/15: Signed midfielder Junior Carreiro

selection.

2011 D.C. UNITED MEDIA GUIDE

11/15: Released forward Danny Allsopp

11/24: Acquired midfielder Dax McCarty from Portland Timbers in exchange for defender Rodney Wallace and 2011 SuperDraft fourth round selection

11/24: Lost Jordan Graye in 2010 MLS Expansion Draft

12/2: Released defender Barry Rice

12/2: Released defender Juan Manuel Peña

12/2: Released midfielder Brandon Barklage

12/2: Released midfielder Carlos Varela

12/8: 2010 MLS Re-Entry Draft: Joseph Ngwenya (Stage 1) 12/14: Signed Ethan White

12/15: 2010 MLS Re-Entry Draft: Josh Wolff (Stage 2)

12/17: Acquired goalkeeper Steve Cronin from Portland Timbers in exchange for goalkeeper Troy Perkins and allocation money

12/21: Re-signed midfielder Andy Najar

2011

1/7: Re-signed midfielder Kurt Morinsk 1/7: Acquired defender Daniel Woolard 1/7: Released forward Pablo Hernandez

1/10: Signed defender Rodrigo Brasesco

1/10: Traded forward Adam Cristman to L.A. Galaxy in exchange for a first round Supplemental Draft selection (16th overall)

1/13: 2011 MLS SUPERDRAFT

Perry Kitchen (1/3) Chris Korb (2/31)

Joe Willis (3/50)

1/18: 2011 MLS SUPPLEMENTAL DRAFT Blake Brettschneider (2/21)

2/16: Acquired forward Charlie Davies on Ioan from FC Sochaux (French Ligue 1)

2/17: Released defender Julius James

2/18: Re-acquired midfielder Fred from the New England Revolution in exchange for natural 2013 MLS SuperDraft second round selection

3/1: Signed defender Chris Korb

MLS AWARD WINNERS

1996

MLS Cup Most Valuable Player: Marco Etcheverry MLS Best XI: Midfielder Marco Etcheverry

1997

Goal of the Year: Marco Etcheverry MLS Coach of the Year: Bruce Arena Defender of the Year: Eddie Pope MLS Cup Most Valuable Player: Jaime Moreno MLS Best XI: Defender Eddie Pope Defender Jeff Agoos Midfielder Marco Etcheverry Forward Jaime Moreno

1998

Honda Most Valuable Player: Marco Etcheverry Rockie of the Year: Ben Olsen MLS Best XI: Defender Eddie Pope Midfielder Marco Etcheverry

1999

Goal of the Year: Marco Etcheverry MLS Cup Most Valuable Player: Ben Olsen MLS Best XI: Defender Jeff Agoos Midfielder Marco Etcheverry Forward Jaime Moreno

2003

USSF Humanitarian of the Year: Ben Olsen MLS Best XI: Defender Ryan Nelsen

2004

MLS Cup Most Valuable Player: Alecko Eskandarian GAS Play of the Year: Freddy Adu

RadioShack MLS Best XI: Defender Ryan Nelsen Forward Jaime Moreno

2005

RadioShack MLS Best XI: Midfielder Christian Gomez Forward Jaime Moreno

10TH SEASON

RadioShack MLS All-Time Best XI: Forward Jaime Moreno Midfielder Marco Etcheverry Defender Eddie Pope

2006

Honda MLS Most Valuable Player: Christian Gomez Panasonic Goalkeeper of the Year: Troy Perkins MLS Defender of the Year: Bobby Boswell RadioShack MLS Best XI: Goalkeeper Troy Perkins Defender Bobby Boswell Midfielder Christian Gomez Forward Jaime Moreno

2007

Honda MLS Most Valuable Player: Luciano Emilio MLS Newcomer of the Year: Luciano Emilio Budweiser Golden Boot: Luciano Emilio MLS Best XI: Forward Luciano Emilio Midfielder Christian Gomez Midfielder Ben Olsen

2010

MLS Rookie of the Year: Andy Najar

ALL-STAR HISTORY

FREDI YEAR 2004 2006	TEAM East MLS	GP/GS 1/0 1/0	MIN 45 45	G 0 0	A 0 0
JEFF / YEAR 1996 1997 1998 1999 2000	TEAM East East USA East East East	GP/GS 1/1 1/1 1/0 1/1 1/1	MIN 90 90 45 45 34	G 0 0 0 0	A 0 1 0
GEOF YEAR 1998	F AUN TEAM World	GER GP/GS 1/1	MIN 60	G 0	A 0
BOBB YEAR 2006	Y BOS TEAM MLS	WELL GP/GS 1/1	MIN 90	G 0	A 0
BOBB YEAR 2001	Y CON TEAM East	GP/GS	MIN 0	G 0	A 0
RAUL YEAR 1997	DIAZ A TEAM East	ARCE GP/GS 1/1	MIN 56	G 0	A 0
ALECH YEAR 2004 2006	CO ESH TEAM East MLS	GP/GS 1/0 1/0	MIN 45 45	G 1 0	A 0 0
MARC YEAR 1996 1997 1998 1999 2000 2001 2001 2002	TEAM East East World East East East MLS	HEVER GP/GS 1/0 1/1 1/1 1/1 1/0 1/1 1/0	RY 55 45 45 90 27 72 45	G 0 0 0 0 0 1	A 0 0 0 1 2 0
CHRIS YEAR 2005 2006 2007	TIAN (TEAM MLS MLS MLS	GP/GS 1/0 1/1 1/1	MIN 26 45 65	G 0 0	A 1 0
JOSH YEAR 2006	GROS TEAM MLS	GP/GS 1/1	MIN 90	G 0	A 0
JOHN YEAR 1996 1997 1998	HARK TEAM East East USA	GP/GS DNP DUI 1/1 1/1	MIN E TO INJU 45 69	G JRY 0 0	A 0 1
DEMA YEAR 2004	TEAM East	GP/GS 1/1	MIN 90	G 0	A 0
ROY L YEAR 1998 1999	ASSIT TEAM USA East	ER GP/GS 1/0 1/1	MIN 45 45	G 1 1	A 0 0
CARLO YEAR 1999	DS LLA TEAM East	GP/GS 1/0	MIN 45	G 0	A 0

JAIME MORENO					
YEAR 1997 1998 1999 2000 2004 2006 2010	TEAM East World East East East MLS MLS	GP/GS 1/1 1/1 1/0 1/1 1/1 1/1 1/1	MIN 45 69 45 45 45 45 45	G 0 0 1 0 0	A 0 1 1 0 0
RYAN YEAR 2003	NELSE TEAM MLS	GP/GS 1/1	MIN 45	G 0	A 0
BEN C YEAR 2006 2004 2001 1998 1999	TEAM USA USA USA USA East	GP/GS 0/0 0/0 0/0 1/0 1/1	MIN 0 0 45 45	G 0 0 0 0	A 0 0 0 0
TROY YEAR 2006	PERKII TEAM MLS	NS GP/GS 1/1	MIN 45	GA 0	SV 2
EDDIE YEAR 1997 1998 1999 2000 2001 2001 2002	POPE TEAM East USA East East USA USA	GP/GS 1/1 1/1 1/1 1/1 0/0 1/1	MIN 45 90 45 32 0 30	G 0 0 0 0 0	A 0 0 0 0 0 0
TOM YEAR 1999	PREST TEAM East	HUS GP/GS 1/1	MIN 45	GA 4	SV 2
SANT YEAR 2001	TEAM East	JARAN GP/GS 1/1	MIN 90	G 0	A 2
STEVI YEAR 1996	E RAMI TEAM East	VEL GP/GS 1/0	MIN 23	G 0	A 0
RICHII YEAR 1997 1999	E WILLI TEAM East East	AMS GP/GS 1/0 1/1	MIN 45 45	G 1 0	A 1 0

ALL-TIME COACHING REGISTER

BRUCE ARENA

YEAR	TEAM	W-L-T
1997	East	1-0-0
1998	USA	1-0-0

PETER NOWAK

PEIE		AK
YEAR	TEAM	W-L-T
2004	East	1-0-0
2006	MLS	1-0-0

THOMAS RONGEN

YEAR	TEAM	W-L-T
1999	East	0-1-0

INTERNATIONAL APPEARANCES

Full international appearances made while a member of D.C. United (updated Mark 1, 2011)

FREDDY ADU, USA (1)

2006 (1): Canada (Jan. 22)

JEFF AGOOS, USA (58)

1996 (13): Trinidad & Tobago (Jan. 13), El Salvador (Jan. 16), Brazil (Jan. 18), Guatemala (Jan. 21, 1 goal), Scotland (May 26), Ireland (June 9), Bolivia (June 12), El Salvador (Aug. 30), Guatemala (Nov. 3), Trinidad & Tobago (Nov. 10), Trinidad & Tobago (Nov. 24), Costa Rica (Dec. 14), Guatemala (Dec. 21)

1997 (14): Peru (Jan. 17), Mexico (Jan. 19), Denmark (Jan. 22), Jamaica (March 2), Canada (March 16), Costa Rica (March 23), Mexico (April 20), Paraguay (June 4), Israel (June 17), El Salvador (June 29), Costa Rica (Sept. 7), Jamaica (Oct. 3), Mexico (Nov. 2), El Salvador (Nov. 16) 1998 (12): Sweden (Jan. 24), Cuba (Feb. 1), Costa Rica (Feb. 7), Brazil (Feb. 10), Mexico (Feb. 14), Netherlands (Feb. 21), Belgium (Feb. 25), Austria (April 22), Macedonia (May 16). Kuwait (May 24), Scotland (May 30), Australia (Nov. 6) 1999 (9): Bolivia (Jan. 24), Germany (Feb. 6), Gua-

1999 (9): Bolivia (Jan. 24), Germany (Feb. 6), Guatemala (March 11), Mexico (March 13), Argentina (June 13), New Zealand (July 24), Brazil (July 28), Germany (July 30), Mexico (Aug. 1) 2000 (8): Iran (Jan. 16), Haiti (Feb. 12), Colombia

2000 (c): fran (Jan. 16), Halt (Feb. 12), Colombia (Feb. 19), South Africa (June 3), Mexico (June 11), Costa Rica (Oct. 11), Mexico (Oct. 25), Barbados (Nov. 15) 2001 (c), Chica (June 27), Colorabia (Cab. 2)

2001 (2): China (Jan. 27), Colombia (Feb. 3)

CHRIS ALBRIGHT, USA (7)

1999 (1): Jamaica (Sept. 8, 1 goal) 2000 (3): Tunisia (March 12), Costa Rica (Oct. 11), Mexico (Oct. 25) 2001 (3): China (Jan. 27), Colombia (Feb. 3), Honduras (March 28)

RAUL DIAZ ARCE, EL SALVADOR (22)

1996 (8): Trinidad & Tobago (Jan. 10, 2 goals), USA (Jan. 16), Cuba (Sept. 8, 2 goals), Panama (Oct. 6, 1 goal), Canada (Nov. 3), Panama (Nov. 10, 1 goal), Cuba (Dec. 1, 1 goal), Canada (Dec. 15). 1997 (10): Canada (April 6), Costa Rica (May 4, 1 goal), Jamaica (May 18), Mexico (June 8), USA (June 29, 1 goal), Costa Rica (Aug. 10), Canada (Sept. 14, 1 goal), Mexico (Oct. 5), Jamaica (Nov. 9), USA (Nov. 16, 1 goal)

2000 (4): Honduras (July 16), St. Vincent/Grenadines (July 23, 3 goals), Jamaica (Aug. 16), Honduras (Sept. 2)

BOBBY BOSWELL, USA (2)

2006 (1): Guatemala (Feb. 19) 2007 (1): Denmark (Jan. 20), Colombia (July 5)

BRANKO BOSKOVIC – MONTENEGRO (4)

2010 (4): Wales (September 3), Bulgaria (September 7), Switzerland (October 8), England(October 12)

BRIAN CARROLL, USA (5)

2005 (2): Panama (Oct. 12), Scotland (Nov. 12) 2006 (2): Japan (Feb. 10), Guatemala (Feb. 19) 2007 (1): Mexico (Feb. 7)

RONALD CERRITOS, EL SALVADOR (1)

2004 (1): Colombia (April 28)

BOBBY CONVEY, USA (26)

2000 (1): Mexico (Oct. 25) 2001 (1): Brazil (March 3) 2002 (1): Honduras (March 2) 2003 (15): Canada (Jan 19), Argentina (Feb 8), Jamaica (Feb 12), Venezuela (March 29), Mexico (May 8), Wales (May 26), New Zealand (June 8), Turkey (June 19), Brazil (June 21), Cameroon (June 23), Paraguay (July 6), El Salvador (July 12), Martinique (July 14), Brazil (July 23), Costa Rica (July 26) 2004 (8): Denmark (Jan 18), Holland (Feb 18), Haiti (March 13), Poland (March 31), Mexico (April 28), Honduras (June 2), Grenada (June 20), Poland (July 11)

FRANCIS DOE, LIBERIA (3)

2008 (3): Gambia, (June 4), Senegal (June 15), Senegal (June 21)

ALECKO ESKANDARIAN, USA (1)

2003 (1): Wales (May 26)

MARCO ETCHEVERRY, BOLIVIA (40)

1996 (11): Slovakia (Jan. 30), Paraguay (Feb. 14), Peru (March 7), Argentina (April 24), Mexico (June 8), USA (June 12), Ireland (June 15), Venezuela (July 7, 1 goal), Peru (Aug. 1), Colombia (Nov. 10), Paraguay (Dec. 15)

1997 (14): Ecuador (Jan. 12, 1 goal), Chile (Feb. 12), Venezuela (June 8), Peru (June 15, 1 goal), Uruguay (June 18), Colombia (June 21, 1 goal), Mexico (June 25, 1 goal), Brazil (June 29), Peru (July 6), Uruguay (July 20, 1 goal), Colombia (Aug. 20), Paraguay (Sept. 10), Ecuador (Oct. 13), Chile (Nov. 16)

1999 (12): Jamaica (March 3), Guatemala (March 5), Paraguay (March 7), Mexico (March 11), Guatemala (March 13), Chile (June 20), Paraguay (June 29), Peru (July 2), Japan (July 5), Egypt (July 25), Saudi Arabia (July 27), Mexico (July 29) 2000 (3): Argentina (June 4), Venezuela (June 28), Brazil (Sept. 3) 2002 (1): Venezuela (Aug. 21) 2003 (1): Argentina (Nov. 15)

JOSH GROS, USA (1)

2007 (1): Mexico (Feb. 7)

IVAN GUERRERO, HONDURAS (2)

2008 (2): Mexico (Aug. 20), Mexico (Nov. 19)

JOHN HARKES, USA (31)

1996 (14): El Salvador (Jan. 16), Brazil (Jan. 18), Guatemala (Jan. 21), Scotland (May 26), Ireland (June 9), Bolivia (June 12), Mexico (June 16), El Salvador (Aug. 30), Guatemala (Nov. 3), Trinidad & Tobago (Nov. 10), Trinidad & Tobago (Nov. 24), Costa Rica (Dec. 1), Costa Rica (Dec. 14), Guatemala (Dec. 21)

1997 (10): Jamaica (March 2), Canada (March 16), Costa Rica (March 23), Mexico (April 20), Paraguay (June 4), Israel (June 17), El Salvador (June 29), Jamaica (Oct. 3), Mexico (Nov. 2), El Salvador (Nov. 16) 1998 (7): Sweden (Jan. 24), Cuba (Feb. 1), Costa Rica (Feb. 7), Brazil (Feb. 10), Mexico (Feb. 14), Netherlands (Feb. 21), Belgium (Feb. 25)

EZRA HENDRICKSON, ST. VINCENT/ GRENADINES (4)

2004 (4): Trinidad & Tobago (Aug 18), St. Kitts and Nevis (Sep 8), Mexico (Oct 6), Trinidad & Tobago (Nov 17)

BEN IROHA, NIGERIA (1)

1997 (1): Guinea (Aug. 17)

DEJAN JAKOVIC, CANADA (9)

2009 (4): Jamaica (July 3), El Salvador (July 7), Honduras (July 18), Poland (November 18) 2010 (4): Jamaica (January 31), Peru (September 4), Honduras (September 7), Ukraine (October 8) 2011 (1): Greece (February 9)

JULIUS JAMES, TRINIDAD & TOBAGO (5)

2009 (1): Costa Rica (October 10) 2010 (4): Jamaica (October 10), Cuba (November 26), Grenada (November 28), Martinique (November 30)

AVERY JOHN, TRINIDAD & TOBAGO (1)

2009 (1): Costa Rica (June 6)

ROY LASSITER, USA (5)

1998 (1): Australia (Nov. 6) 1999 (4): Bolivia (Jan. 24), Germany (Feb. 6), Chile (Feb. 21), Argentina (June 13)

CARLOS LLAMOSA, USA (15)

1998 (1): Australia (Nov. 6) 1999 (4): Chile (Feb. 21), Guatemala (March 11), New Zealand (July 24), Brazil (July 28) 2000 (9): Iran (Jan. 16), Peru (Feb. 16), Tunisia (March 12), South Africa (June 3), Mexico (June 11), Guatemala (Sept. 3), Costa Rica (Oct. 11), Mexico (Oct. 25), Barbados (Nov. 15) 2001 (1): China (Jan. 27)

DAX MCCARTY – USA (1)

2011: Honduras (January 23)

JAIME MORENO, BOLIVIA (48)

1996 (8): Chile (May 26), USA (June 12, 1 goal), Ireland (June 15), Venezuela (July 7), Peru (Sept. 1), Uruguay (Oct. 8), Colombia (Nov. 10, 1 goal), Paraguay (Dec. 15) 1997 (14): Ecuador (Jan. 12, 1 goal), Slovakia (Feb.

(14): Ectuado (Jahr 12, Tgoal), Stokata (Feb. 2), Chile (Feb. 12), Argentina (April 2), Venezuela (June 8), Venezuela (June 12), Uruguay (June 18), Colombia (June 21), Mexico (June 25, 1 goal), Brazil (June 29), Peru (July 6), Bolivia (July 20), Colombia (Aug. 10), Chile (Nov. 16) 1999 (9): Jamaica (March 3), Guatemala (March 5),

Jese (9): Jamaica (Warch 3), Guatemaia (Warch 5), Paraguay (March 7), Mexico (March 11), Paraguay (June 29), Peru (July 2), Japan (July 5), Saudi Arabia (July 27), Mexico (July 29)

2000 (5): Úruguay (March 29), Colombia (April 26), Venezuela (June 28, 1 goal), Brazil (Sept. 3), Peru (Oct. 8)

2007 (9): Ireland (May 16), Paraguay (June 19), Venezuela (June 26, one goal), Uruguay (June 30), Peru (July 3, 1 goal), Peru (Sept. 12), Uruguay (Oct. 13), Argentina (Nov. 17), Venezuela (Nov. 20) 2008 (3): Guatemala (Aug. 6), Brazil (Sept. 10), El Salvador (Oct. 22)

BRYAN NAMOFF, USA (1)

2007 (1): Denmark (Jan. 20)

RYAN NELSEN, NEW ZEALAND (18)

2001 (6): Tahiti (June 6), Cooks Island (June 8), Solomon Island (June 11), Vanuatu (June 13), Australia (June 20), Australia (June 24) 2002 (5): Tahiti (July 5), Papua New Guinea (July 7), Solomon Islands (July 9), Vanuatu (July 12), Australia (July 14) 2003 (4): USA (June 8), Japan (June 18), Columbia (June 20), France (June 22) 2004 (3): Vanuatu (June 2), Tahiti (June 4), Fiji (June 6)

BEN OLSEN, USA (36)

1998 (1): Australia (Nov. 6) 1999 (7): Chile (Feb. 21, 1 goal), Guatemala (March 11), Mexico (March 13), New Zealand (July 24), Germany (July 30, 1 goal), Saudi Arabia (Aug. 3), Jamaica (Sept. 8) 2000 (10): Iran (Jan. 16), Chile (Jan. 29), Haiti (Feb. 12), Peru (Feb. 16), Colombia (Feb. 19), Tunisia (March 12, 1 goal), South Africa (June 3), Ireland (June 6), Mexico (June 11), Costa Rica (Oct. 11) 2001 (1): China (Jan. 27) 2002 (1): El Salvador (Nov 17) 2003 (1): Canada (Jan 18), Argentina (Feb 8) 2005 (5): Cuba (July 7), Costa Rica (July 12), Jamaica (July 16), Panama (July 4), Scotland (Nov. 12) 2006 (8): Canada (Jan. 22), Norway (Jan. 29), Japan (Feb. 10), Guatemala (Feb. 19, 1 goal), Germany (March 22), Jamaica (April 11, 1 goal), Venezuela (May 26), Ghana (June 22) 2007 (2): Argentina (June 28), Paraguay (July 2)

TROY PERKINS, USA (1)

2009 (1): Honduras (Jan 23)

MIKE PETKE, USA (1)

2003 (1): Wales (May 26)

EDDIE POPE, USA (53)

1996 (4): Trinidad & Tobago (Nov. 10), Trinidad & Tobago (Nov. 24), Costa Rica (Dec. 1), Costa Rica (Dec. 14) 1997 (9): Canada (March 16, 1 goal), Costa Rica (March 23), Mexico (April 20, 1 goal), Israel (June 17), El Salvador (June 29), Costa Rica (Sept. 7), Jamaica (Oct. 3), Mexico (Nov. 2), Canada (Nov. 9) 1998 (12): Sweden (Jan. 24), Cuba (Feb. 1), Costa Rica (Feb. 7), Brazil (Feb. 10), Mexico (Feb. 14), Austria (April 22), Macedonia (May 16), Kuwait (May 24), Scotland (May 30), Germany (June 15), Iran (June 21), Australia (Nov. 14) 1999 (3): Bolivia (Jan. 24), Mexico (March 13), Jamaica (Sept. 8) 2000 (6): Chile (Jan. 29), Peru (Feb. 16), Colombia (Feb. 19), Guatemala (July 16), Barbados (Aug. 16, 1 goal), Guatemala (Sept. 3) 2001 (8): China (Jan. 27), Mexico (Feb. 28), Brazil (March 3), Trinidad & Tobago (June 20), Honduras (Sept. 1), Costa Rico (Sept. 5), Jamaica (Oct.7), Trinidad & Tobago (Nov. 11) 2002 (11): Honduras (March 2), Germany (March 27), Mexico (April 13), Ireland (April 17, 1 goal), Uruguay (May 12), Netherlands (May 19), Portugal (June 5), Korea (June 10), Poland (June 14), Mexico (June 17), Germany (June 21)

TOM PRESTHUS, USA (1)

1999 (1): Chile (Feb. 21)

SANTINO QUARANTA, USA (15)

2005 (9): Cuba (July 7), Jamaica (July 16), Panama (July 24), Trinidad & Tobago (Aug. 17), Mexico (Sept. 3), Guatemala (Sept. 7), Costa Rica (Oct. 8), Panama (Oct. 12), Scotland (Nov. 12) 2006 (2): Norway (Jan. 29), Guatemala (Feb. 19) 2009 (4): Honduras (July 8, 1 goal), Hait (July 11), Honduras (July 23), Mexico (July 26)

MILTON REYES, USA (1)

2004 (1): Colombia (Feb. 18)

NICK RIMANDO, USA (3)

2002 (1): El Salvador (Nov. 17) 2003 (1): Canada (Jan 19), Wales (May 26)

TONY SANNEH, USA (3)

1997 (3): China (Jan. 29), China (Feb. 1), Costa Rica (March 23)

CLYDE SIMMS. USA (1)

2005 (1): England (May 28)

ROBERT SSEJJEMBA, UGANDA (1)

2006 (1): Niger (Oct. 7)

EARNIE STEWART, USA (9)

2003 (5): Venezuela (March 29), Wales (May 26), Turkey (June 19), Cameroon (June 21), Brazil (June 23) 2004 (4): Honduras (June 2), Grenada (June 13), Grenada (June 20), Jamaica (Aug. 18)

MARK WATSON, CANADA (5)

2001 (5): Egypt (April 24), Iran (April 26), Japan (May 31), Brazil (June 2), Malta (Nov. 14)

ROY WEGERLE, USA (3)

1997 (3): Costa Rica (Sept. 7), Mexico (Nov. 2), Canada (Nov. 9, 2 goals)

RICHIE WILLIAMS, USA (16)

1998 (1): Australia (Nov. 6) 1999 (7): Chile (Feb. 21), Guatemala (March 11), New Zealand (July 24), Germany (July 30), Mexico (Aug. 1), Saudi Arabia (Aug. 3), Jamaica (Sept. 8) 2000 (5): Chile (Jan. 29), Haiti (Feb. 12), Colombia (Feb. 19), Mexico (Oct. 25), Barbados (Nov. 15) 2001 (1): Colombia (Feb. 3) 2002 (2): Cuba (Jan 21), Costa Rica (Feb 2)

MLS

EASTERN CONFERENCE

CHICAGO FIRE

7000 South Harlem Ave. Bridgeview, IL 60455 Phone: (708) 594-7200 Fax: (708) 496-6050

PR DIRECTORY

Brendan Hannan O: (708) 496-6725, bhannan@chicago-fire.com Scott Sandalow O: (708) 496-6796, ssandalow@chicago-fire.com Jeff Crandall O: (708) 496-6753, jcrandall@chicago-fire.com

STADIUM INFORMATION

TOYOTA PARK 7000 South Harlem Ave. Bridgeview, IL 60455 Capacity: 20,000 Field Size: 75 x 120 yards

VISITING TEAM HOTEL Embassy Suites Chicago 600 North State Street Chicago, IL 60654 Phone (312) 943-3800

COLUMBUS CREW

One Black & Gold Blvd. Columbus, Ohio 43211 Phone: (614) 447-2739 Fax: (614) 447-4109

PR DIRECTORY

Dave Stephany O: (614) 447-4190, dstephany@thecrew.com Marco Rosa O: (614) 447-4176, mrosa@thecrew.com

STADIUM INFORMATION

Columbus Crew Stadium One Black & Gold Blvd. Columbus, Ohio 43211 Capacity: 20,145 Field Size: 75 x 115 yards

VISITING TEAM HOTEL Hyatt on Capitol Square

75 E. State Street Columbus, Ohio 43215 Phone: (614) 228-1234

D.C. UNITED -

RFK Stadium 2400 East Capitol Street, SE Washington, DC 20003 Main: (202) 587-5000 dcucustomerservice@dcunited.com

PR DIRECTORY

Kyle Sheldon O: 202-587-5450, ksheldon@dcunited.com Alex Caulfield O: 202-587-5429, acaulfield@dcunited.com

STADIUM INFORMATION

RFK Stadium 2400 East Capitol Street, SE Washington, DC 20003 Capacity: 46,686 Field Size: 72 yards x 110 yards

VISITING TEAM HOTEL Renaissance M Street Hotel 1143 New Hampshire Avenue, NW Washington, DC 20037 Phone: (202) 775-0800

TORONTO FC

BMO Field, Exhibition Place 170 Princes' Blvd Toronto, ON M6K 3C3 Phone: (416) 815-5400

PR DIRECTORY

Luke Wileman O: (416) 815-5375, lwileman@torontofc.ca Mike Masaro O: (416) 815-6172 mmasaro@torontofc.ca

STADIUM INFORMATION

BMO Field Exhibition Place 170 Princes' Blvd Toronto ON, M6K 3C3 Capacity: 22,325 Field Size: 105 metres x 69 metres

VISITING TEAM HOTEL

Renaissance Toronto Hotel 1 Blue Jays Way Toronto, ON Phone: (416) 341-7100

NEW YORK RED BULLS

Red Bull Arena 600 Cape May Street Harrison, NJ 07029 Phone: (877) 727-6223

PR DIRECTORY

Jurgen Mainka O: (973) 268-7247 jurgen.mainka@newyorkredbulls.com Ernesto Motta O: (973) 268-7244 ernesto.motta@newyorkredbulls.com Robert Sierra O: (973) 268-7242 robert.sierra@newyorkredbulls.com Brian Tsao O: (973) 268-7246 brian.tsao@newyorkredbulls.com Michael Antonaccio O: (927) 268-7243 michael.antonaccio@newyorkredbulls.com

NEW ENGLAND REVOLUTION

Gillette Stadium One Patriots Place Foxborough, MA 02035 Phone: (508) 543-8200

PR DIRECTORY

Lizz Summers O: (508) 549-0496, lizzs@revolutionsoccer.net Alex Kantor O: (508) 549-0468, alexk@revolutionsoccer.net Missy Wade O: (508) 384-4372, missyw@revolutionsoccer.net Jeff Lemieux O: (508) 549-0185, jlemieux@revolutionsoccer.net

STADIUM INFORMATION

Red Bull Arena 600 Cape May Street Harrison, NJ 07029 MLS Capacity: 25,000 Field Size: 75 x 120 yards

VISITING TEAM HOTEL

W Hotel Hoboken 225 River Street Hoboken, NJ 07030 Phone: (201) 253-2400

STADIUM INFORMATION

Gillette Stadium One Patriots Place Foxborough, MA 02035 MLS Capacity: 20,000 Field Size: 75 x 106 yards

VISITING TEAM HOTEL

Renaissance Hotel & Spa at Patriot Place 28 Patriot Place Foxborough, MA 02035 Phone: (508) 543-5500

PHILADELPHIA UNION

2501 Seaport Drive Switch House Suite 500 Chester, PA 19013 Phone: (610) 497-1657

PR DIRECTORY

Aimee Cicero O: (610) 497-8186, acicero@philadelphiaunion.com Cristina Maillo-Belda, O: (610) 497-8187, cmaillo-belda@philadelphiaunion.com

STADIUM INFORMATION

PPL Park 1 Stadium Drive Chester, PA 19013 Capacity: 18,500 Field size: 75 yards x 120 yards

VISITING TEAM HOTEL

Hyatt Regency Philadelphia at Penn's Landing 201 South Columbus Blvd Philadelphia, PA 19106 Phone: (215) 928 1234

2011 D.C. UNITED MEDIA GUIDE

HOUSTON DYNAMO

1001 Avenida de las Americas Ste. 200 Houston, TX 77010 info@houstondynamo.com Phone: (713) 276-7500

PR DIRECTORY

Lester Gretsch O: (713) 276-7522, lgretsch@HoustonDynamo.com Jonathan Yardley O: (713) 276-7520, jyardley@HoustonDynamo.com Jonathan Kaplan O: (713) 276-7588, jkaplan@HoustonDynamo.com

STADIUM INFORMATION

Robertson Stadium University of Houston 3875 Holman St. Houston, TX 77004 Capacity: 30,000 Field size: 115 x 75 yards

VISITING TEAM HOTEL

Hyatt Regency Houston 1200 Louisiana St. Houston, TX 77002 Phone: (713) 654-1234

SPORTING KANSAS CITY-

210 W. 19th Terrace Kansas City, MO 64108 Main: (913) 387-3400 Toll Free: 888-4KC-GOAL Fax: (913) 387-3401 www.sportingkc.com

PR DIRECTORY

Rob Thomson O: (913) 387-3405, rthomson@sportingkc.com Dave Borchardt O: (913) 387-3423, dborchardt@sportingkc.com Kurt Austin O: (913) 387-951-3554, kaustin@sportingkc.com Jake Yadrich O: (913) 387-3883, E: jyadrich@sportingkc.com Kyle Rogers O: (913) 387-3443, E: krogers@sportingkc.com

STADIUM INFORMATION

Sporting Park (Opening June 2011) Village West, Kansas Čity, KS 66111 MLS Capacity: 18,467 Surface: Natural Grass Field Dimensions: 75 yards x 120 yards

VISITING TEAM HOTEL

Kansas City Marriott Downtown 200 West 12th Street Kansas City, MO 64105 Main: 816-421-6800 Fax: 816-855-4418

WESTERN CONFERENCE

CD CHIVAS USA

18400 Avalon Blvd., Suite 500 Carson, CA 90746 Phone: (310) 630-4550

PR DIRECTORY

Eduard Cauich O: (310) 630-4554, ecauich@cdchivasusa.com David Lindholm O: (310) 630-4552, dlindholm@cdchivasusa.com

STADIUM INFORMATION

The Home Depot Center 18400 Avalon Blvd., Suite 500 Carson, CA 90746 Capacity: 27,000 Field Size: 75 yards x 120 yards

VISITING TEAM HOTEL

Torrance Marriott South Bay 3635 Fashion Way Torrance, CA, 90503 Phone: (310) 316-3636

188

COLORADO RAPIDS

6000 Victory Way Commerce City, CO 80022 Phone: (303) 727-3500

PR DIRECTORY

Jason Gilham O: (303) 727-3508, jgilham@dsgpark.com

STADIUM INFORMATION

Dick's Sporting Goods Park 6000 Victory Way Commerce City, CO 80022 Phone: (303) 727-3500 Capacity: 18,086 Field Size: 75 x 120 yards

VISITING TEAM HOTEL

Denver Marriott City Center 1701 California Street Denver, CO 80202 Phone: (800) 228-9290

FC DALLAS

9200 World Cup Way, Suite 202 Frisco, TX 75034 Phone: (469) 365-0000

PR DIRECTORY

Leigh Anne Gullett O: (469) 365-0054, lgullett@fcdallas.net

STADIUM INFORMATION

Pizza Hut Park 9200 World Cup Way, Suite 202 Frisco, TX 75034 Capacity: 20,500 Field Size: 74 x 117 yards

VISITING TEAM HOTEL

Embassy Suites 7600 John Q. Hammons Drive Frisco, TX 75034 Phone: (972) 712-7200

LA GALAXY

18400 Avalon Blvd. Suite 200 Carson, CA 90746 customerservice@lagalaxy.com Phone: 310-630-2200

PR DIRECTORY

Patrick Donnelly O: 310-630-2214, pdonnelly@lagalaxy.com Justin Pearson O: 310-630-2216, jpearson@lagalaxy.com Jaime Cárdenas O: 310-630-2215, jcardenas@lagalaxy.com

STADIUM INFORMATION

The Home Depot Center 18400 Avalon Blvd. Carson, CA 90746 Capacity: 27,000 Field size: 75 x 120 yards

VISITING TEAM HOTEL

Torrance Marriott South Bay 3635 Fashion Way Torrance, CA 90503 Phone: (310) 316-3636

REAL SALT LAKE

9256 State Street Sandy, UT 84070 Phone: (801) 727-2701

PR DIRECTORY

Trey Fitz-Gerald O: (801) 727-2717, tfitz@RealSaltLake.com John Koluder O: (801) 727-2716, jkoluder@RealSaltLake.com PR E-mail: RSLcommunications@RealSaltLake.com

STADIUM INFORMATION

Rio Tinto Stadium 9256 State Street Sandy, Utah 84070 Phone: (801) 727-2701 MLS Capacity: 20,189 Field Dimensions: 75 x 120 yards

VISITING TEAM HOTEL

Sheraton Salt Lake City 150 West 500 South Salt Lake City, UT 84101 Phone: (801) 401-2000 Fax: (801) 531-0705

2011 D.C. UNITED MEDIA GUIDE

SAN JOSE EARTHQUAKES

451 El Camino Real Suite 220 Santa Clara, CA 95050 Phone: (408) 556-7700 Fax: (408) 260-6802

PR DIRECTORY

Jed Mettee O: 408-556-7723, jmettee@sjearthquakes.com Frank Stanzi O: 408-556-7774, fstranzi@sjearthquakes.com

STADIUM INFORMATION

Buck Shaw Stadium 500 El Camino Real Santa Clara, CA 95053 Capacity:10,500 Field Size: unlisted

VISITING TEAM HOTEL

The Fairmont San Jose 170 S. Market Street San Jose, CA 95113

SEATTLE SOUNDERS FC

Virginia Mason Athletic Center 12 Seahawks Way Renton, WA 98056 Phone: (425) 203-8000

PR DIRECTORY

Frank MacDonald O: (425) 203-8310, frankm@soundersfc.com Suzanne Lavender O: (425.) 203-8024, suzannel@seahawkssoundersfc.com Mike Ferris O: (425) 203-8313, mikefe@soundersfc.com Jeff Garza O: (425) 203-8021, jeffga@seahwkssoundersfc.com

STADIUM INFORMATION

Qwest Field 800 Occidental Ave. S. Seattle, WA 98134 Phone: 206.381.7236/7237 Capacity: 35,500 Field Size: 117 x 73 yards

VISITING TEAM HOTEL

Hyatt at Olive 8 1635 8th Ave. Seattle, Wash. 98101 (206) 695-1234

PORTLAND TIMBERS

1844 SW Morrison St. Portland, OR 97205 Phone: (503) 553-5400 info@pgepark.com

PR DIRECTORY

Chris Metz O: (503) 553-5433, cmetz@portlandtimbers.com Marc Kostic O: (503) 553-5415, mkostic@portlandtimbers.com Rob Morse O: (503) 553-5529, rmorse@portlandtimbers.com

STADIUM INFORMATION

PGE Park 1844 SW Morrison St. Portland, OR 97205 Capacity: TBD Field Size: 70 x 110 yards Press Box Phone Number: (503) 960-4113

VISITING TEAM HOTEL

The Nines 525 SW Morrison Portland, OR 97204 Phone: (503) 222-9996

VANCOUVER WHITECAPS FC

550 – 375 Water Street Vancouver, BC V6B 5C6 Phone: (604) 669-9283

PR DIRECTORY

Nathan Vanstone O: 604.629.2251, nvanstone@whitecapsfc.com

STADIUM INFORMATION

Temporary Stadium at Empire Field 3311 East Hastings Street Vancouver, BC V5K 5J3 Capacity: 21,000 Field Size: 115 x 75 yards Press Box Number: TBD

VISITING TEAM HOTEL

Accent Inns 3777 Henning Drive Burnaby, BC V5C 6N5

190

MLS RULES AND REGULATIONS

I. MLS ROSTER COMPOSITION

A Major League Soccer club's first team roster is comprised of up to 30 players. All 30 players are eligible for selection to each 18-player game-day squad during the regular season and playoffs.

Salary & Budget:

Players occupying roster spots 1-20 count against the club's 2011 salary budget of\$2,675,000, and are referred to collectively as the club's Salary Budget Players.

Roster spots 19 and 20 are not required to be filled, and teams may spread their salary budget across only 18 Salary Budget Players. A minimum salary budget charge will be imputed against a team's salary budget for each unfilled senior roster slot below 18.

The maximum budget charge for a single player is \$335,000.*

A Designated Player counts \$335,000 against the club's salary budget, unless the player joins his club in the middle of the season, in which case his budget charge will be \$167,500.

See section entitled Allocation Money below, under Player Acquisition Mechanisms, for details on buying down a player's budget charge.

Players occupying roster spots 21-30 do not count against the club's salary budget, and are referred to collectively as the club's Off-Budget Players (maximum of 10 per team).

All Generation adidas players are Off-Budget players.

Players occupying roster spots 1-24 will earn at least \$42,000 in 2011.

Players occupying roster spots 25-30 will earn at least \$32,600 in 2011.

Clubs may elect to leave up to two of these roster spots (25-30) vacant and use \$35,000 for each empty spot as allocation money.

Clubs may sign up to two Home Grown Players to Generation adidas contracts.

Age Designations:

Any player making \$32,600 must be under the age 25 (does not turn 25 or older in 2011).

Domestic/International:

In 2011, a total of 144 international slots are divided among the 18 clubs. Each club began with eight international slots, which are tradable. There is no limit on the number of international slots on each club's roster.

The remaining roster slots must belong to domestic players. For clubs based in the United States, a domestic player is either a U.S. citizen, a permanent resident (green card holder) or the holder of other special status (e.g., refugee or asylum status).

The two MLS clubs based in Canada – Toronto FC and Vancouver Whitecaps FC – began with eight international slots, but their domestic slots may be filled with either Canadian or U.S. domestic players.

MLS clubs based in Canada are required to have a minimum of three Canadian domestic players on their rosters.

Players with the legal right to work in Canada are considered Canadian domestic players (i.e., Canadian citizen, permanent resident, part of a protected class).

NOTE: The terms Home Grown and Generation adidas are used to describe mechanisms by which players are acquired. They are not roster designations. All players' roster slots are determined by their compensation and/or age as outlined above.

II. PLAYER ACQUISITION MECHANISMS

MLS teams may acquire players and add them to their rosters via the following mechanisms:

(A) ALLOCATION RANKING

The allocation ranking is the mechanism used to determine which MLS club has first priority to acquire a U.S. National Team player who signs with MLS after playing abroad, or a former MLS player who returns to the League after having gone to a club abroad for a transfer fee. The allocation rankings may also be used in the event two or more clubs file a request for the same player on the same day. The allocations will be ranked in reverse order of finish for the 2010 season, taking playoff performance into account.

Once the club uses its allocation ranking to acquire a player, it drops to the bottom of the list. A ranking can be traded, provided that part of the compensation received in return is another club's ranking. At all times, each club is assigned one ranking. The rankings reset at the end of each MLS League season.

Allocation Money

Allocation money is a resource available to clubs in addition to their respective salary budgets.

A club may receive allocation money for:

(1) failure to qualify for the MLS Cup Playoffs;

(2) the transfer of a player to a club outside of MLS for value;

(3) expansion status;

(4) qualification for the CONCACAF Champions League;

Each year the MLS Competition Committee determines the allocation amount to be made available to each club. Allocation money can be traded by clubs. Allocation money does not count against a club's salary budget and can be used:

To sign players new to MLS (that is, a player who did not play in MLS during the previous season).

To re-sign an existing MLS player, subject to League approval.

To "buy-down" a player's salary budget charge below the League maximum of \$335,000.

In connection with the exercise of an option to purchase a player's rights or the extension of a player's contract for the second year provided the player was new to MLS in the immediately prior year. NOTE: To protect the interests of MLS and its clubs during discussions with prospective players or clubs in other leagues, amounts of allocation money held by each club will not be shared publicly. (Similarly, most clubs in other countries do not announce the amount of money they plan to spend during a given transfer window.)

(B) DESIGNATED PLAYER

The Designated Player Rule allows clubs to acquire up to three players whose salaries exceed their budget charges, with the club bearing financial responsibility for the amount of compensation above each player's budget charge. Designated Player slots may be used to acquire players new to MLS or to retain current MLS players, subject to League approval.

In 2011, a Designated Player's salary budget charge will be \$335,000, unless the player joins his club in the middle of the season, in which case his budget charge will be \$167,500.

Each club has two Designated Player slots, and clubs are allowed to "purchase" a third Designated Player slot for a one-time fee of \$250,000 that will be dispersed in the form of allocation money to all clubs that do not have three Designated Players.

Designated Player slots are not tradable.

Clubs have the option of "buying down" the budget charge of a Designated Player with allocation money. The reduced charge may not be less than \$150,000.

(C) SUPERDRAFT

The 2011 MLS SuperDraft, held Jan. 13 in Baltimore, Md., consisted of three rounds of 18 picks for a total of 54 player selections. A supplemental draft was held Jan. 18 via teleconference and consisted of three rounds.

The majority of draft prospects are NCAA college seniors who have exhausted their college eligibility. Generation adidas players and non-collegiate international players are also eligible for selection in the SuperDraft and supplemental draft. Clubs may nominate players for the League's draft-eligible list, and only players from that list may be selected.

Generation adidas is a joint program between MLS and adidas that is dedicated to developing exceptional domestic talent in a professional environment. Each year, a handful of top domestic underclassmen and youth national team players are signed to the league and placed in the SuperDraft through this program. Generation adidas players also receive an educational stipend.

Draft Order: Through the Expansion Priority Draft, Vancouver Whitecaps FC earned the first selection in the 2011 MLS SuperDraft while the Portland Timbers selected second. The next six selections went to clubs that did not qualify for the 2010 MLS Cup Playoffs beginning with the club with fewest regular season points (3 points per win, one point per tie). The remaining eight positions were ranked by fewest regular season points among the teams that were eliminated in the same round of the MLS Cup Playoffs.

Unless claimed on waivers, a player who was drafted by a particular team through the Super-Draft or supplemental draft and did not sign with the League, is placed on that team's "College Protected List" until the second December 31 following the draft in question, after which the team loses the rights to the player.

(D) TRADES

Players, SuperDraft and supplemental draft picks, allocation money, allocation rankings, and international player slots may all be exchanged in trades approved by the MLS League Office, provided all of the necessary rules regarding roster and salary budget compliance are met and the trade is completed during a valid trading period. No trades may occur after the Roster Freeze Deadline of September 15, 2011 at 5 p.m. ET.

(E) DISCOVERY SIGNINGS

Clubs may make discovery claims on players not yet under MLS contract who are not subject to the allocation ranking or lottery mechanisms.

Each club has the opportunity to make six discovery signings per season (expansion teams may make 10 discovery signings in their inaugural season). A club may have up to 10 discovery claims on unsigned players at any time and may remove or add players at any time. The last day for discovery player signings is September 15, 2011 – coinciding with the roster freeze date and trade deadline.

The six discovery signings can be used to fill senior roster spots only. If multiple clubs claim the same player using a discovery, the club that filed the claim first will have first rights to the player. Discovery claims expire following each season. If the League and player are unable to reach an agreement during the season, the club that first filed the discovery retains the right of first refusal in the event the player is later signed by the League.

Note: To protect interests of MLS clubs in scouting and negotiations with prospective players, the League office will not publicize the names of players on club discovery lists, nor specify if a discovery claim has been filed on a particular player.

(F) HOME GROWN PLAYER SIGNINGS

A club may sign a player to his first professional contract without subjecting him to the MLS Super-Draft if the player has trained for at least one year in the club's youth development program and has met League criteria. Players joining MLS through this mechanism are known as Home Grown Players.

There is no limit to the number of Home Grown Players a club may sign in a given year.

(G) RE-ENTRY PROCESS

The 2011 Re-Entry Process will commence after MLS Cup. The priority order for the Re-Entry Draft is reverse order of finish in 2011, taking into account playoff performance.

Available to all teams in Stage 1 of the Re-Entry draft will be:

1. Players who are at least 23 years old and have a minimum of three years experience in MLS whose options were not exercised by their clubs (available at option salary for 2012).

2. Players who are at least 25 years old with a minimum of four years of MLS experience who are out of contract and whose club does not wish to re-sign them at their previous salary (available for at least their 2011 salary).

3. Players who are at least 30 years old with a minimum of eight years of MLS experience who are out of contract and whose club does not wish

to re-sign them (available for at least 105% of their 2011 salary).

Players who are not selected in Stage 1 of the Re-Entry Draft will be made available in Stage 2. Clubs selecting players in Stage 2 will negotiate a new salary with the player.

Players who remain unselected after Stage 2 will be available to any MLS club on a first come, first serve basis.

(H) WAIVERS

A team may place a player on waivers at any time during the regular season at which point he is made available to all other teams. The waiver claiming period shall commence on the first business day after the League delivers notice to teams and shall expire at 5 p.m. EST on the second business day after the Waiver Period Commencement Date. The claiming period is 48 hours.

The Waiver Draft order is determined via points per game once all teams have played at least three MLS League games. If the waiver takes place prior to all teams playing in at least three League games, priority shall be granted based upon the prior year's performance, taking playoff performance first, with teams eliminated from playoff contention at the same stage separated according to their point totals through the end of the regular season. New expansion teams shall be at the bottom of the waiver order.

Once a team selects a player off waivers, that club is automatically moved to the bottom of the priority list for subsequent waiver selections in a given season, regardless of its points-per-game total. Players who may be placed on the MLS waiver wire are as follows:

(i) A player waived by an MLS team in the current season;

(ii) A player who completed his college eligibility within the past season, who was not made available in the SuperDraft or supplemental draft;

(iii) A player who has remaining college eligibility (and was not made available in the SuperDraft or supplemental draft), but the League at its discretion and after taking into account exceptional circumstances determines the player may be offered an MLS contract;

(iv) A player who has played in MLS previously where his last MLS team does not wish to exercise their right of first refusal, except in the case of returning U.S. National Team players as stated above.

(v) A player who was drafted in the SuperDraft or supplemental draft, and who after a trial with the club is not offered a contract by the first Monday of June.

(I) LOTTERY

Some players shall be assigned to MLS teams via the weighted Lottery process. Any team assigned a player through the lottery in any particular season shall not be assigned another lottery player that season unless and until all teams have received a lottery player or have agreed to waive their option to participate in a Lottery. The players made available through lotteries include:

(i) Generation adidas players signed after the MLS SuperDraft;

(ii) Draft eligible players to whom an MLS contract was offered but who failed to sign with the League prior to the Draft.

The weighted lottery takes into consideration each team's performance over its last 30 regular season games and the most recent postseason. The team with the worst record over its last 30 regular season games (dating back to previous season if necessary and taking playoff performance into account) will have the greatest probability of winning the lottery. Teams are not required to participate in a lottery. Players are assigned via the lottery system in order to prevent a player from potentially influencing his destination club with a strategic holdout.

(J) EXTREME HARDSHIP CALL-UPS

Teams may add players to their roster in cases of "extreme hardship" as follows: (1) a club with three goalkeepers on its 30-man roster, but has less than two available goalkeepers or (2) a team has less than 15 available players. Extreme hardship call-ups are made on a game-by-game basis.

(K) SEASON-ENDING INJURY REPLACEMENTS

A team with a player lost to a season-ending injury can replace that player on its roster, while remaining responsible for the full amount of the injured player's salary. A player can be placed on the season-ending injury list once another player has been signed as a replacement (provided the team has budget space). International player limits still apply at the time a season-ending replacement is made (with the player being replaced not counting against those limits).

(L) SHORT-TERM INJURY REPLACEMENTS

A team with a player who has a short-term injury can replace that player on its roster, while remaining responsible for the full amount of the injured player's salary. A player can be placed on the short-term injured reserve list once another player has been signed as a replacement (provided the team has budget space). Note that the injured player will have to sit out a minimum of six MLS League matches before he can rejoin the team's roster. International player limits still apply at the time a short-term replacement is made (with the player being replaced not counting against those limits).

NOTE: No changes may be made to a team's active full roster during the period beginning on September 16, 2011 (day after Roster Freeze Date) through the day after MLS Cup. Nevertheless, a team may obtain players in accordance with the extreme hardship rules and procedures to replace players who are injured or otherwise legitimately unavailable after the Roster Freeze Date. Any other replacements after the Roster Freeze Date may only be made in exceptional circumstances in the League's sole and absolute discretion.

(III.) METHODS OF RELEASING PLAYERS

(A) WAIVERS

Teams may waive players based on performance at any time during the MLS season. Players with guaranteed contracts will continue to have their salary budget charge applied to the team salary budget, subject to any settlement. Players on semi-guaranteed contracts can be waived prior to July 1 of any year and free up the corresponding budget space. If a player on a semi-guaranteed contract is waived after July 1, his salary budget charge will count against the team's salary budget and the team waiving the player will not receive a replacement except under the normal player acquisition mechanisms. Any settlement amount will be charged to the team's salary budget.

(B) TRANSFERS AND LOANS

An MLS player may be transferred or loaned at any time to a team outside the League (subject to that team's Federation's transfer window), subject to the consent of the player.

The registration windows – the dates between which MLS may request the transfer certificate of a player under contract in another country – are as follows:

January 21 - April 15 (Primary Window)

July 15 - August 14 (Secondary Window)

(C) CONTRACT EXPIRATION

When a player's contract expires, the player does not count against the roster or budget of the team in question. Subject to the Re-Entry Draft rules, a team retains the rights to the player indefinitely following the expiration of a contract only if attempts were made to re-sign the player.

(D) BUYOUT OF GUARANTEED CONTRACT

Teams may have the ability to buyout one guaranteed player as follows:

 A Team may buy out one (1) guaranteed player (including a DP's) contract during the off-season and free up the corresponding budget space. Such a buyout is at the particular MLS Team's own expense.

 A Team may not free up budget space with a buyout of a player's salary budget charge during the season. Such a buyout will be conducted by the League and count on a Club's budget in a manner consistent with current MLS guidelines.

(IV.) RIGHT OF FIRST REFUSAL

Right of first refusal grants one MLS club the first opportunity to add a player to its roster in the event that the player signs with MLS. Holding a right of first refusal applies only within MLS and does not indicate holding of the player's International Transfer Certificate.

OUT OF CONTRACT PLAYERS / OPTIONS NOT PICKED UP: Subject to the Re-Entry Draft rules, a team retains the right of first refusal to the player indefinitely only if attempts were made to re-sign the player.

DRAFTED BUT NOT SIGNED: A player who was drafted by a particular team through the Super-Draft or supplemental draft and did not sign, or who as of the first Monday in June is not offered a contract after a trial and clears waivers, is placed on that team's "College Protected List" until the second December 31 immediately following the draft in question, after which the team loses the rights to sign the player.

PLAYER TRANSFERRED OUTSIDE MLS: If a team receives allocation money as a result of a player's transfer, the team does not retain a right of first refusal.

MEDIA INFORMATION

MEDIA INFORMATION

CREDENTIALS

Single-game credentials should be requested up to 48 hours prior to kickoff, by calling the D.C. United communications office. Requests for season credentials must be made via the online link provided by D.C. United prior to the season. All credentials can be picked up at Media Will Call at RFK Stadium's Gate A, beginning two hours prior kickoff on game days.

PARKING

D.C. United will distribute a limited number of full-season parking passes. Please note, the club will not be able to accommodate all requests. Paid parking is available in Lot 5 and other stadium lots.

PRESS BOX

The D.C. United communications department will maintain the club's press box on the mezzanine level at midfield in RFK Stadium. Admission to the press box is limited to those who have either D.C. United or Major League Soccer credentials. Professional behavior is required at all times in the press box, while abuse of team or League credentials will lead to forfeiture of all credentials.

LOCKER ROOM ACCESS

Following the match's conclusion, a post-game news conference will be held in the media room opposite the D.C. United locker room. At the conclusion of the news conference, the locker rooms will be open to media.

PHOTOGRAPHERS

ENG crews and still photographers holding proper credentials may position themselves along either endline at field level. Movement down the near touchline will not be permitted at any time during the match. Still photographers do not have access to the locker rooms post game.

GAME NOTES AND STATISTICS

Game notes, media guides and other information will be made available in both the media hospitality room and the press box prior to each game. During the game, statistics will be distributed to working media at both the half and the game's conclusion, as soon as they are compiled. Periodic game-related announcements will also be made during the game.

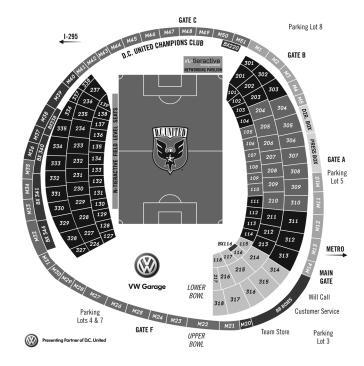
MEALS

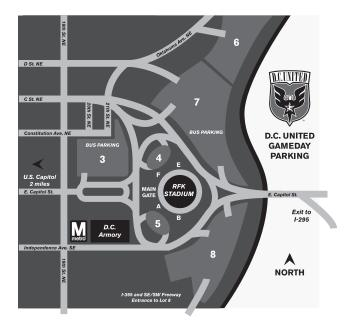
Food and beverages are available to working members of the media in the media hospitality room, on the fourth floor of RFK, one hour prior to kickoff. A \$5 donation to the club's non-profit arm, United for D.C., is required for the full meal.

TRAINING SESSIONS

During the regular season, training sessions typically run 90 minutes and usually begin at 10:30 a.m. during the week. Practice times can and frequently do vary. Members of the media who intend to cover practice sessions on a regular basis should call the D.C. United communications office to obtain the latest training schedule information. Training sessions will, in general, be open to the media, but they may be closed at the discretion of the head coach. All training sessions are closed to the public.

RFK STADIUM





RFK STADIUM

RFK STADIUM DIAGRAMS

Diagrams of RFK Stadium and Stadium Services are located at Main, A, B, and F Gates and throughout the concourse.

D.C. UNITED CUSTOMER SERVICE WINDOWS

D.C. United Customer Service window are located in two places: directly behind section 315 and directly behind Section 308. The offices deal with any matters regarding the stadium, D.C. United ticketing and seating issues, the club's programs and any other customer services questions. D.C. United Customer Service can also be reached during normal business hours (9 a.m.-5:30 p.m., Mon.-Fri.) by calling (202) 587-5000.

ATM MACHINES

ATM machines are provided at various locations around the 200 and 300 level concourses. They can be found closest to sections 207, 219, and at Main Gate, outside of the Team Store.

ADVANCE SALES - RFK STADIUM

Advance sales windows for upcoming D.C. United games or other soccer related events are located at the Team Store at Main Gate. Advance sales windows open at half-time and remain open throughout the remainder of the game. Outside windows may also be open at the Main Box Office after games due to demand.

ADVANCE SALES - INDIVIDUAL

Advance individual ticket sales for all D.C. United home games are available at all TicketMaster outlets and by phone. Call TicketMaster at: (202) 397-SEAT (7328) [Metro Washington D.C.]; (703) 573-SEAT [Northern Virginia]; (410) 547-SEAT [Baltimore metro area]; (800) 551-SEAT [Outside metro areas]

For group sales and season ticket information, contact D.C. United directly at (202) 587-5000.

YOU MAY NOT BRING INTO THE STADIUM:

Metal, plastic or glass containers of any kind; Backpacks and large bags; Large flags and banners (without prior approval); Poles and staffs (metal, plastic or wooden); Weapons and illegal substances; Food and beverages; Professional cameras with detachable zoom lenses and/or tripods; Commercial video cameras or recording devices (without prior approval); Pets; Fireworks; Whistles; Any item deemed by management to be dangerous.

PARKING

Parking lots will be open approximately four (4) hours prior to the game. Please take note of what lot you park in, or if you need assistance, contact a D.C. United representative. Handicap parking is available in Lots 4, 5, 7 and 8.

ENTRANCE GATES

For D.C. United games, fans can enter the stadium through the Main Gate, Gate A, Gate B and Gate F.

PURCHASING TICKETS - DAY OF GAME

Tickets can be purchased at trailers located just outside Gate A and Gate F on day of game beginning two hours prior to game time. No tickets are sold at the Main Gate.

WILL CALL WINDOWS - TICKETMASTER & D.C. UNITED

Both located at the Main Gate - follow signs to the appropriate Will Call window.

MEDIA WILL CALL

Located at Gate A for press/media credentials only.

VIP WILL CALL

Tickets are held at VIP Will Call only when prearranged through D.C. United's front office.

SPECIAL SEATING AREAS

Birthday Section: D.C. United offers a Birthday Section located in sections 103 and 104. For full details on the Birthday Party Package, or to reserve space in the Birthday section, please call D.C. United at 202-587-5000. Availability of seating is determined by demand on each game date.

Kicks for Kids: United for D.C. provides the "gameday experience" to thousands of youth throughout the Greater Washington, D.C. community through the provision of game tickets, meal vouchers and promotional items free-of-charge. The Kicks for Kids section is located in sections 101, 102, 201 and 202. For more information contact D.C. United's Community Relations Department at 202-587-5000.

GUEST SERVICES

The D.C. United Guest Services office is located behind Section 307, above the Gate A entrance. For assistance, please notify the nearest Guest Services representative, distinguishable by their green uniforms and/or Text DCU [your message] to 78247.

FIRST AID

The First Aid office is located behind Sections 233 and 307. Please notify the nearest event management personnel in case of emergency.

RFK STADIUM

Field Dimensions: 72 yards x 110 yards I Playing Surface: Grass I Ticket Prices: \$16-\$40 I Standard Seating Capacity: 46,686 I Year Opened: 1961 I Field Size: 72 yards x 110 yds.

DIRECTIONS

RFK Stadium From National Airport: Exit out of National Airport, follow signs for I-395 North. Stay on I-395 North for approximately three miles. Exit 395 at6th Street Southeast and Navy Yard. At the bottom of the ramp go left at traffic light onto 6th Street. Stay on 6th Street for 1/2 mile until Independence Ave. Go right on Independence Ave. and drive for 1.1 miles until 19th Street. Go left on 19th Street and travel one block to East Capitol Street. Turn right on East Capitol Street to the Stadium.

RFK From Union Station: Drive East from Union Station along Massachusetts Avenue. Continue past Stanton Square on Massachusetts to Lincoln Park (at 12th Street). Go around Lincoln Park to East Capitol Street and turn right onto East Capitol. Follow East Capitol to stadium. RFK From I-66 and Constitution Avenue: Follow Constitution East past the Capitol Building to Maryland Avenue. Turn left on Maryland and go two blocks to Stanton Square. At Stanton Square, turn right onto Massachusetts Avenue. Follow Massachusetts Avenue to Lincoln Park (at 12th Street). Go around Lincoln Park to East Capitol Street and turn right onto East Capitol. Follow East Capitol to stadium.

TO RFK STADIUM VIA METRORAIL

To make your visit to RFK easier, consider taking Metro's Blue/Orange Line to the Stadium-Armory Station.

From Union Station: Take the Red line toward Shady Grove. Travel three stops to Metro Center. At Metro Center, switch to the Blue/Orange line headed towards Addison Road/New Carrollton. Travel eight stops to the Stadium Armory stop at 19th and East Capitol St. Exit the Metro and Follow East Capitol St. to the Stadium. From National Airport: Take the Yellow line towards Mt. Vernon Square/UDC. Travel four stops to L'Enfant Plaza, transfer to the Blue/Orange line headed towards Addison Road/ New Carrollton. Travel five stops to the Stadium-Armory stop and exit the Metro. Follow East Capitol St. to the stadium.

MetroRail hours of operation are Mon-Fri 5:30am -Midnight; Sat-Sun 8am - 2:00am

MetroRail: 202-637-7000 (TDD 202/638-3780

TAXI COMPANIES

Yellow Cab 202-544-1212; Red Top Cab 202-328-3333; Diamond Cab 202-387-6200

ALL-TIME SOCCER ATTENDANCE AT RFK STADIUM

$\begin{array}{c} 58,012\\ 57,431\\ 54,282\\ 54,118\\ 53,351\\ 53,121\\ 53,121\\ 53,121\\ 52,959\\ 52,395\\ 51,528\\ 50,768\\ 50,535\\ 50,108\\ 46,686\\ 46,037\\ 45,946\\ 40,819\\ 39,859\\ 39,159\\ 38,615\\ \end{array}$	07/24/96 10/26/97 09/01/01 06/13/93 06/01/80 07/02/94 06/29/94 06/29/94 06/19/94 09/03/00 10/03/97 09/21/80 06/20/94 06/12/83 08/09/07 05/30/98 07/21/96 07/30/03 06/13/99 11/18/07 10/15/00 6/18/95	U.S. v. Portugal D.C. United v. Colorado Rapids D.C. United v. Tampa Bay Mutiny England v. Brazil Washington Diplomats v. Cosmos Italy vs. Mexico Spain vs. Switzerland Belgium vs. Saudi Arabia Norway vs. Mexico D.C. United vs. New England U.S. vs. Jamaica NY Cosmos vs. Ft. Lauderdale Strikers Netherlands vs. Saudi Arabia Team America vs. Ft. Lauderdale D.C. United vs. LA Galaxy U.S. vs. Scotland Ghana vs. South Korea (men); FC Barcelona vs. AC Milan U.S. vs. Argentina Houston Dynamo vs. New England Kansas City Wizards vs. Chicago Fire U.S. vs. Mexico
---	---	---

1996 Olympic Games MLS Cup '97 Doubleheader w/ U.S.-Honduras 1993 U.S. Cup NASL 1994 World Cup 1994 World Cup 1994 World Cup 1994 World Cup Doubleheader w/ U.S. - Gautemala World Cup Qualifier 1980 Soccer Bowl 1994 World Cup NASL game MLS Debut of David Beckham International Friendly 1996 Olympic Games (Ronaldinho FCB debut) International Friendly MLS Cup 2007 MLS Cup 2000 Nike U.S. Cup

ALL-TIME MLS ATTENDANCE AT RFK STADIUM

57,431 54,282 51,996 46,686 39,859 39,159 36,528	10/26/97 09/01/01 09/03/00 08/09/07 11/18/07 10/15/00 05/12/01	D.C. United v. Colorado Rapids D.C. United v. Tampa Bay Mutiny D.C. United v. New England D.C. United v. LA Galaxy Houston v. New England Kansas City v. Chicago D.C. United v. San Jose Earthquakes	MLS Cup 1997 Doubleheader with U.S. Debut of David Beckham MLS Cup 2007 MLS Cup 2000 Doubleheader w/ Freedom
35,979 35,167	06/29/08 04/17/99	D.C. United v. LA Galaxy D.C. United v. San Jose Clash	 1999 Opening Match
35,032	04/20/96	D.C. United v. LA Galaxy	Inaugural Home Match
30,413 30,271	05/12/02 06/30/01	D.C. United v. Columbus Crew D.C. United v. Colorado Rapids	Doubleheader with USA Doubleheader w/Freedom
28,749	04/05/97	D.C. United v. MetroStars	Opening Match
28,145	10/04/08	D.C. United v. Chivas USA	-
26,403	04/03/04	D.C. United v. San Jose Earthquakes	Freddy Adu Debut
26,213	11/14/98	D.C. United v. Vasco da Gama	InterAmerican Cup
25,404	10/13/07	D.C. United v. Chicago	
25,174	10/09/07	D.C. United v. Toronto FC	Toronto's first-ever visit
24,775	04/26/97	D.C. United v. San Jose Clash	
24,536	08/18/96	D.C. United v. LA Galaxy D.C. United v. New England	 Doubleheader w/ Freedom
24,240 24,159	07/27/02 08/26/06	D.C. United v. LA Galaxy	Doublefleader wy Fleedolli
24,159	10/03/09	D.C. United v. Chivas USA	
24,170	10/03/03	D.C. Onited V. Chivas USA	

MEDIA DIRECTORY

PRINT

Associated Press 2021 K St., NW, Room #600, Washington, D.C. 20006 phone: 202.776.9410 Sports Editor: Joseph White www.ap.org

El Comercio 8647 Mathis Ave, Manassas, VA 20110 phone: 703.393.0598 Sports Editor: Farid Deantonio www.elcomercionewspaper.com

El Pregonero 145 Taylor St., NE, Washington, D.C. 20017 phone: 202.281.2440 Sports Editor: Rafael Crisostomo www.elpregonero.org

El Tiempo Latino 1916 Wilson Blvd. Suite#204, Arlington, VA 22201 phone: 703.527.7860 Sports Editor: Miguel Guilarte www.eltiempolatino.com

Washington Examiner 6408 Edsall Road, Alexandria, VA 22312 phone: 703.846.8335 Sports Editor: Dan Rubin www.examiner.com

Washington Hispanic 2701 Ontario Rd., NW, 2nd Floor, Washington, D.C. 20009 phone: 202.667.8881 Editor: Nelly Carrion www.washingtonhispanic.com

Washington Informer 3117 M.L.K. Ave., SE, Washington, D.C. 20002 phone: 202.561.4100

Washington Post 1150 15th St., NW, Washington, D.C. 20071 phone: 202.334.7350 Sports Editor: Emilio Garcia-Ruiz www.washingtonpost.com

Washington Post Express 1515 W. Courthouse Rd, Arlington, VA 22216 phone: 703-469-2857 Sports Editor: Matt Swenson www.readexpress.com

RADIO

La Nueva 120 Waterfront Street Suite #500B National Harbor, MD 20745 Sports Director: Herbert Baires www.lanueva877.com

Radio America 1540 AM 11141 Georgia Ave. Suite #310, Silver Spring, MD 20902 phone: 301.942.3500 Sports Director: Carlos Osorio www.radoamerica.net Radio Continental 1390 AM 606 Longwood Drive, Rockville, MD 20850 phone: (301) 879-9089 Reporter: Alejandro Bravo

WTEM Radio 980 AM 8750 Brookville Rd., Silver Spring, MD 20910 phone: 301.770.5701 Senior Anchor : Scott Linn www.wtem.com

WTOP Radio 107.3 FM 3400 Idaho Ave., NW, Washington, D.C. 20016 phone: 202.895.5060 Sports Director: Dave Johnson www.wtopnews.com

TELEVISION

Comcast SportsNet 7700 Wisconsin Ave., Suite 200, Bethesda, MD 20814 phone: 301.718.3200 Assignment Manager: Joe Yasharoff www.csnwashington.com

Newschannel 8 1100 Wilson Blvd., Arlington, VA 22209 phone: 703.236.9499

Telemundo 64 2775 S. Quincy St., Suite 100, Arlington, VA 22206 phone: 703.820.8333 Sports Director: Gustavo Cherquis www.zgsgroup.com

Univision Washington 962 Wayne Ave. Suite #900, Silver Spring, MD 20910 phone: 301.589.0030 Sports Director: Oscar Burgos

WJLA-TV 7 (ABC) 1100 Wilson Blvd., Arlington, VA 22209 phone: 703.236.9499 Producer : Alex Parker www.wjla.com

WRC-TV 4 (NBC) 4001 Nebraska Ave., NW, Washington, D.C. 20016 phone: 202.885.4451 Producer: Jeff Greenberg www.nbc4.com

WTTG-TV 5 (FOX) 5151 Wisconsin Ave., NW, Washington, D.C. 20016 phone: 202.895.3026 Sports Director: Dave Feldman www.myfoxdc.com

WUSA-TV 9 (CBS) 4100 Wisconsin Ave., NW, Washington, D.C. 20016 phone: 202.895.5600 Executive Producer : Matt King www.wusa9.com



WE ARE PART OF THE GAME.



American Airlines. Official sponsor of MLS and D.C. United.

AmericanAirlines[®]

AA.com

AmericanAirlines and AA.com are registered marks of American Airlines, Inc. **one**world is a mark of **one**world Alliance, LLC. All rights reserved. ©2011. ©2011 MLS. All Major League Soccer trademarks and copyrights used by permission. All rights reserved.

NOTES

NOTES

2011 D.C. UNITED MEDIA GUIDE

D.C. UNITED COMMUNICATIONS



DOUG HICKS SENIOR VICE PRESIDENT, MARKETING COMMUNICATIONS

202-587-5448 dhicks@dcunited.com



KYLE SHELDON DIRECTOR, MARKETING COMMUNICATIONS

202-587-5450 ksheldon@dcunited.com



BORIS FLORES DIRECTOR, MULTICULTURAL MARKETING COMMUNICATIONS

202-587-5442 bflores@dcunited.com



ALEX CAULFIELD MANAGER, MEDIA RELATIONS

202-587-5429 acaulfield@dcunited.com

Safety first. Second. Third. Fourth. Fifth. And Sixth.

Six Volkswagen models were named 2011 IIHS Top Safety Picks.

©2011 Volkswagen of America, Inc



Volkswagen is proud to announce that the 2011 Jetta, Jetta SportWagen, Golf 4-door, GTI 4-door, Tiguan and Touareg were named Top Safety Picks by the Insurance Institute for Highway Safety.





adidassoccer.com

Official athletic sponsor & licensed product supplier to Major League Soccer