# Photosynthesis in Relation to Reproductive Success of Cypripedium flavum

SHIBAO ZHANG<sup>1,2</sup>, HONG HU<sup>1,\*</sup>, ZHEKUN ZHOU<sup>1</sup>, KUN XU<sup>1</sup>, NING YAN<sup>1</sup> and SHUYUN LI<sup>1</sup>

<sup>1</sup>*Kunming Institute of Botany, the Chinese Academy of Sciences, Kunming 650204, China and* <sup>2</sup>*Graduate School of the Chinese Academy of Sciences, Beijing 100039, China* 

Received: 6 November 2004 Returned for revision: 1 February 2005 Accepted: 28 February 2005 Published electronically: 13 April 2005

• *Background and Aims Cypripedium flavum* is a rare, endemic alpine slipper orchid of China, which is under threat from excessive collection and habitat changes. Conservation and re-introduction of *C. flavum* is restricted by lack of knowledge of the plant's photosynthesis and how that affects reproductive success. The hypothesis is tested that reproductive success is determined by photosynthetic production.

• *Methods* To understand the photosynthetic characteristics and adaptation of *C. flavum* to alpine environments, and the relation to reproductive success, measurements were made at four field sites with varying degrees of forest cover in the Hengduan Mountains, south-west China.

• *Key Results* Both photosynthetic capacity and reproductive traits of *C. flavum* are affected by light availability. Photosynthetic rate (*A*) is greatest around noon, following the pattern of photosynthetically active radiation (*PAR*) at all sites. *Cypripedium flavum* has highest daily mean photosynthetic rate ( $A_{daily}$ ) and light-saturated photosynthetic rate ( $A_{max}$ ) under a half to a third of full sunlight. High radiation decreased *A*. However, the optimum temperature for photosynthesis was similar (18–20 °C) at all sites.

• Conclusions The quotient of daily mean photosynthetic rate to light saturated photosynthesis  $(A_{daily}/A_{max})$  is positively correlated with the ramet number m<sup>-2</sup> and percentage of fruiting of *C. flavum*. The  $A_{daily}/A_{max}$  ratio is a useful proxy for evaluating reproductive success of *C. flavum*.

Key words: Cypripedium flavum, photosynthesis, light availability, plant reproductive success.

# INTRODUCTION

The genus Cypripedium comprises 49 species, which are widely distributed throughout Northern America, Eastern Asia and Europe. One of the most important distribution regions of the genus is the Hengduan Mountains of south-western China, where 14 species occur, mainly found at altitudes above 2700 m (Lang, 1990). Many Cypripedium species have ornamental and medical value. Because large-scale cultivation of these plants under artificial conditions is not economically feasible, wild populations of C. flavum are the major source of material for horticulture. In recent years, ecological disturbance, unscientific and uncontrolled collection, tourism and increasing grazing pressure has resulted in considerable decline of Cypripedium populations in the Hengduan Mountains (Cribb and Sandison, 1998; Kull, 1999). In order to conserve and cultivate Cypripedium species, knowledge of the optimal growth conditions is required. Such information may help to develop effective ways to restore the natural habitat of Cypripedium or to introduce these species into new environments. Although there are data regarding the general ecological preferences of several species (Primack and Hall, 1990; Primack and Stacy, 1998), there is still lack of detailed physiological information for most (Kull, 1999; Weng et al., 2002). Better understanding of the physiology of Cypripedium species may aid their cultivation, which is still difficult.

Plants of *Cypripedium* species are long-lived (many survive more than 30 years) and generally flower in 6–10 years from seeds (Kull, 1999). In natural populations, the overall mean percentage of fruiting of *Cypripedium* species is very

low (Kull, 1998; Primack and Stacy, 1998). This may depend on the environment, as flower numbers and fruit set vary greatly in different habitats. In addition, large flowering populations may improve the reproductive success, as appears to be the case for *C. acaule* (Davis, 1986). Most *Cypripedium* species grow in the forest understory; therefore they may suffer from inadequate light due to competition with tall plants (Kull, 1999). Open vegetation, with greater light penetration, enables *Cypripedium* species to intercept more light, which is beneficial for growth and reproduction (Kull, 1998).

It is commonly assumed that plant physiological adaptations to particular environments confer a reproductive advantage (Arntz, 1999). Photosynthetic activity relates to plant productivity and species success (Nagel and Griffin, 2004). By examining the way in which the photosynthetic processes of a species are adapted to diverse environments, the links between growth, production, reproduction and climate can be assessed (Luoma, 1997), and the effect of demand by developing seeds and fruits on the photosynthetic activity of adjacent leaves analysed (Lehtilä and Syrjänen, 1995; Obeso, 2002). Instantaneous photosynthetic rate is not always a reliable predictor of plant growth as it is very variable, responding to seasonal and diurnal changes in environmental conditions. However, plant growth can be more accurately predicted when photosynthesis is considered together with patterns of dry matter allocation (Dijkstra and Lambers, 1989), although the direct and indirect effects of photosynthesis on growth and reproduction remain to be evaluated for particular species (Arntz et al., 1998).

We hypothesize that higher photosynthetic rate is beneficial to reproductive success of *Cypripedium*. In order to evaluate the effect of environment on photosynthesis of *Cypripedium* species and to examine the relationships between photosynthesis and reproductive success, *C. flavum* plants growing in four different habitats were studied, including photosynthetic characteristics as well as reproductive traits. The long-term aim of this study is to provide information about the mechanisms and physiological parameters that may be important for successful reproduction of *C. flavum* and its cultivation and management.

# MATERIALS AND METHODS

# Species description and habitat

Cypripedium flavum grows in rocky and grassy places in sparse woods, alpine meadows or margins of forests at altitudes of 1800-3700 m in the west of China, including Yunnan, Sichuan, Gansu, Hubei and Xizang (Chen, 1999). In the Hengduan Mountains, annual mean temperature and precipitation are 5.4 °C and 624.8 mm (30-year mean), respectively. The climate is seasonal, with 87 % of annual rainfall occurring from May to October, while the dry season lasts from November to April. Cypripedium flavum grows on brown soil with abundant humic matter, and pH  $6 \cdot 1 - 6 \cdot 8$ . It grows to 35–45 cm high, with 6–10 leaves produced from a rhizome. The growing period is about 140 d in a year. The seedling emerges above ground in mid-May and flowers appear in June. A single flower is borne on a scape arising between the basal leaves and subtended by a large, leaf-like bract. The plant sets fruit between July and September and it becomes dormant in early October. The capsule contains abundant dust-like seeds (about 6000-17 000 seeds).

# Study sites

Plants were studied at four sites; the number of flowers and fruit set were significantly different in these habitats, where the largest environmental difference was light in the understorey due to differences in the density of the forest canopy. Sites were A (99°43·097′E, 28°11·399′N), B (99°33·463′E, 27°55·276′N), C (99°50·101′E, 27°47·760′N) and D (99°57·752′E, 27°36·568′N) at altitudes of 2910 m, 3260 m, 3450 m and 3360 m, respectively. Soil type, air temperature and water availability are very similar at the four sites.

# Measurements of gas exchange in the field

Gas exchange of *C. flavum* was measured at the four sites in June 2003 (the flowering time). For each site, ten seedlings were selected and labelled for measurement.

Diurnal photosynthetic time-courses were measured at the sites on June 3–16 in 2003. Eight fully expanded leaves at each site were randomly selected from previously labelled seedlings; they were measured from 0800 h to 1800 h on a clear day. After steady-state of gas exchange had been achieved, photosynthetic rate (*A*), intercellular  $CO_2$  concentration ( $C_i$ ), leaf temperature ( $T_1$ ) and photosynthetically active radiation (*PAR*) were measured using a portable infra-red gas exchange system with a leaf chamber type PLC-B (CIRAS-1, PP Systems, UK) in an open-system configuration. In addition, a Li-188 quantum sensor, thermometer and hygrometer recorded, respectively, irradiance, air temperature and relative air humidity hourly. The defuse radiation transmission coefficient and solar beam transmission coefficient were measured using a digital plant canopy imager (CI-110, CID, USA) at midday.

Light-saturated photosynthetic rates  $(A_{\text{max}})$  were measured between 0900 h and 1200 h at ambient CO<sub>2</sub> partial pressure, air temperature 20 °C and *PAR* 800 µmol m<sup>-2</sup> s<sup>-1</sup>, which was above the light-saturation point for *C. flavum*. Eight fully expanded leaves were measured at each site.

The photosynthetic response to light,  $CO_2$  and temperature at sites A, B, C and D were measured on 11, 16, 17 and 20 June 2003, respectively. Photosynthetic responses of mature leaves to light were measured at 14 light intensities at each study site. The  $CO_2$  concentration in the leaf chamber was 350 µmol mol<sup>-1</sup> and temperature 20 °C. Leaves were acclimated to PAR of 800  $\mu$ mol m<sup>-2</sup> s<sup>-1</sup> before measurements. After the initial measurement at  $0 \ \mu mol \ m^{-2} \ s^{-1}$ , light intensity was increased in 13 steps and photosynthetic rates were recorded. The CO<sub>2</sub> response curves of photosynthesis were determined with a range of  $CO_2$  concentrations (0–2000 µmol mol<sup>-1</sup>) at a light intensity of 500 µmol m<sup>-2</sup> s<sup>-1</sup> and temperature of 20 °C. After the initial measurements at 2000  $\mu$ mol mol<sup>-1</sup>, CO<sub>2</sub> concentration was reduced in steps and photosynthesis recorded after 2-3 min acclimation at each concentration. Three leaves were measured at each study site. Curve-fitting software (Sigmaplot for Windows 8.0) was used to analyse both the  $A-C_i$  and A-PAR responses using a three-component exponential function (Watling et al., 2000):

$$A = a(1 - e^{-bx}) + C$$
 (1)

where *A* is photosynthetic rate, *x* is *C*<sub>i</sub> or *PAR*, and *a*, *b* and *C* are constants. Using this equation, the carboxylation efficiency (*CE*) was estimated as the initial gradient of the  $A-C_i$  curves (0–200 µmol mol<sup>-1</sup>), and the apparent quantum yield (AQY) was calculated as the initial slope of the *A–PAR* curves in the range 0–400 µmol mol<sup>-1</sup>, following Swanborough *et al.* (1997).

The dependence of net photosynthetic rate on temperature was measured between 0900 h and 1100 h to avoid high temperatures at midday, and provided a temperature range of 10–35 °C. During measurements, the CO<sub>2</sub> concentration and light intensity were 350 µmol mol<sup>-1</sup> and 500 µmol m<sup>-2</sup> s<sup>-1</sup>, respectively. Three leaves were randomly selected and measured at each site. A second-degree polynomial equation was fitted to obtain the optimal temperature for photosynthesis.

Chlorophyll fluorescence of mature *C. flavum* leaves was determined using a pulse amplitude modulated fluorometer (FMS 2, Hanstech, UK). After adaptation for 25–30 min in the dark, the  $F_v/F_m$  ratio  $(F_v/F_m = 1 - F_o/F_m)$  was used to estimate photoinhibition of PSII. A second-degree polynomial equation was used to describe the relationships between  $F_v/F_m$  and temperature, and *PAR*.

In each population at each site, counts were made in six  $5 \times 5$  m plots of the number of ramets and flowers during the

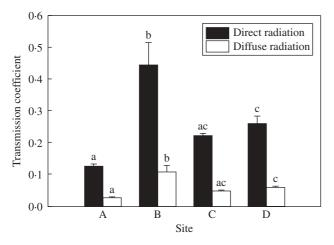


FIG. 1. The diffuse radiation transmission coefficient and solar beam transmission coefficient in the understorey at the four experimental sites. Error bars are the 95 % confidence interval of the mean, n = 10. Different letters indicate significant differences between means (P < 0.05).

flowering period (June 2003), and the number of ramets and fruits during the fruiting period (September 2003). Because each ramet only had a single flower, the percentages of flowering and fruiting were calculated as the ratio of number of flowering ramets and fruiting ramets to total ramets in each plot.

#### Statistical analyses

Statistical analysis was conducted using SPSS for Windows version 10.0 (SPSS, USA). Differences between physiological variables were determined using analysis of variance (ANOVA) and LSD tests for multiple comparisons. The relationships between photosynthetic parameters and reproductive traits were assessed using regression analysis.

# RESULTS

# Environmental conditions in the understorey

The transmission coefficients for diffuse radiation show the differences between the canopies at the four sites (Fig. 1) and are related to the quantity of light reaching the herb layer. Site B had the greatest direct and diffuse radiation (P < 0.01, n = 10), while site A had the lowest. Canopies create complex light dynamics (sun flecks) in the understorey due to the distribution and movement of foliage. Diurnal changes of *PAR* in the understorey at the four sites were not uniform. The daily *PAR* averaged  $423 \pm 71$ ,  $785 \pm 70$ ,  $497 \pm 53$  and  $482 \pm 59 \,\mu\text{mol m}^{-2} \,\text{s}^{-1}$  between 0800 h and 1800 h at site A, B, C and D, respectively. Minimum mean *PAR* was at site A, while maximal mean *PAR* was at site B. However, humidity and air temperature did not vary significantly between the four sites (Fig. 2).

#### Diurnal variation of photosynthesis

The average A of leaves at all sites increased rapidly with the increasing of *PAR* after 0800 h (Fig. 2), reaching maximum values around noon for sites B and C, and at 1400 h

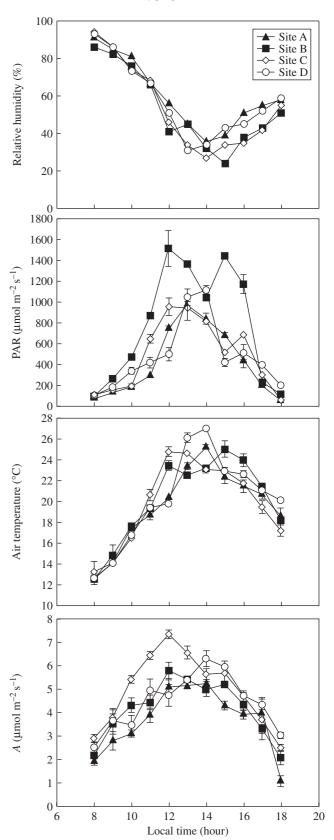


FIG. 2. Diurnal course of relative humidity, PAR, air temperature and photosynthesis for *C. flavum* at the study sites. Each point is the mean of five measurements. Error bars represent  $\pm 1$  s.e.

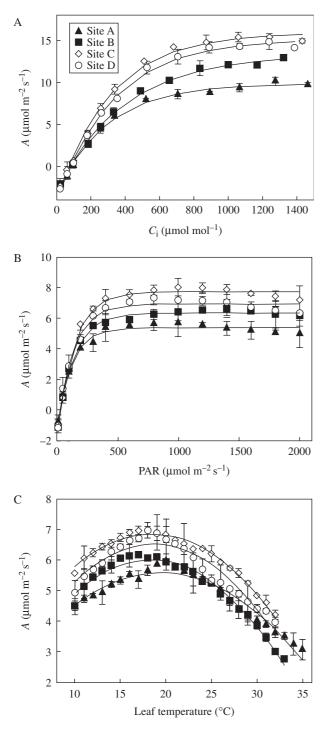


FIG. 3. Photosynthetic responses of *C. flavum* to (A) CO<sub>2</sub>; (B) light; and (C) temperature at the study sites. Vertical bars s.e. of means (n = 3).

for sites A and D. There was no midday depression of photosynthesis at any site. The plants at site C had the highest A and  $A_{\text{max}}$ , while those at site A had the lowest (P < 0.05).

# Effects of CO<sub>2</sub>, light and temperature on photosynthesis

The patterns of the  $A-C_i$  curves were similar for plants from all four sites (Fig. 3A). The photosynthetic CO<sub>2</sub>

compensation points of the four populations varied from 72.9 to 83.5  $\mu$ mol mol<sup>-1</sup> and were not significantly different (*P* > 0.05). According to the slopes of *A*–*C*<sub>i</sub> curves in Fig. 3, carboxylation efficiencies (*CE*) of *C. flavum* in the four populations were significantly different (*P* > 0.05), being were 0.0278, 0.0237, 0.0362 and 0.0309 mol mol<sup>-1</sup> for sites A–D, respectively.

The photosynthetic responses to light at the four sites are shown in Fig. 3B. The apparent quantum yield (AQY) of *C. flavum* was 0.0202, 0.0227, 0.0282 and 0.0257 mol CO<sub>2</sub> mol photon<sup>-1</sup> at sites A–D, respectively. The plants at site C had the highest AQY, and it was lowest at site A (P < 0.05). There were no significant differences in photosynthetic light compensation points between populations (range 25.5–32.6 µmol m<sup>-2</sup> s<sup>-1</sup>), but the photosynthetic light saturation points (LSP; PAR to achieve 99 % of  $A_{max}$ ) were significantly different. *Cypripedium flavum* at site B had the highest LSP (700 µmol m<sup>-2</sup> s<sup>-1</sup>), while the lowest value (594 µmol m<sup>-2</sup> s<sup>-1</sup>) was at site A. At values of PAR above 1200 µmol m<sup>-2</sup> s<sup>-1</sup> the photosynthetic rate of *C. flavum* decreased gradually.

Photoinhibition of photosynthesis of *C. flavum*, indicated by smaller values of  $F_v/F_m$ , decreased linearly with increasing PAR ( $R^2 = 0.58$ , P < 0.01, n = 120) and  $F_v/F_m$  was curvilinearly related to temperature ( $R^2 = 0.61$ , P < 0.01, n = 120), as shown in Fig. 4. High temperature and high PAR inhibited the photosynthesis of *C. flavum*. When the leaf temperature was above 25 °C, the photosynthetic rate decreased sharply. There were no significant differences in optimum temperature for photosynthesis ( $T_{opt}$ ) between plants from the four sites (Fig. 3C).

# Reproductive traits of different populations

The number of ramets, flowers and fruit per m<sup>2</sup> at the four sites are given in Fig. 5. The flowering percentage at sites A–D was  $36.9 \pm 8.7$ ,  $47.0 \pm 7.5$ ,  $53.3 \pm 6.7$  and  $42.6 \pm 3.0$  %, and the ratio of fruit-set was  $2.9 \pm 0.6$ ,  $4.7 \pm 1.1$ ,  $9.2 \pm 1.1$  and  $4.2 \pm 0.8$  %, respectively. The flowering percentage was not significantly different, but the population at site C had the highest percentage of fruiting among the sites (P < 0.01, n = 6).

The relationships between photosynthetic parameters and reproductive traits were described by second-order polynomial equations (Fig. 6). There is linearly relationship between daily mean A and the number of ramet per m<sup>2</sup>  $(R^2 = 0.68, P < 0.01, n = 24)$  and percentage of fruiting  $(R^2 = 0.56, P < 0.01, n = 24)$ . The ratio of daily mean photosynthetic rate to light-saturated photosynthesis  $(A_{daily}/A_{max})$  was 64.0, 67.9, 72.1 and 65.9 % at sites A– D, respectively. The ratio was closely correlated with the ramet number per m<sup>2</sup>  $(R^2 = 0.81, P < 0.01, n = 24)$  and percentage of fruiting  $(R^2 = 0.60, P < 0.01, n = 24)$ ; Fig. 6).

#### DISCUSSION

# Light availability under different forest understoreys

Light intensity at the ground surface is affected by the forest canopy cover, which creates complex light dynamics for

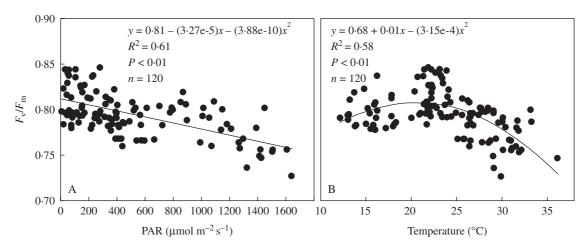


FIG. 4. The effects of (A) light and (B) temperature on the  $F_v/F_m$  ratio of C. flavum in the Hengduan mountains.

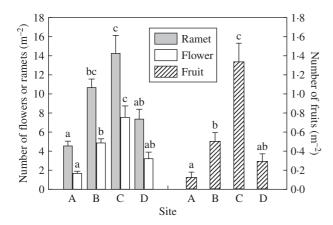


FIG. 5. The number of ramets, flowers and fruits per m<sup>2</sup> for *C. flavum* grown at the different study sites. Values are means of six replicates and vertical bars represent the s.e. Different letters indicate significant differences between sites at P < 0.05.

*C. flavum* due to the distribution and movement of foliage. Effective acquisition and use of light are critical, especially for plants inhabiting in the forest understorey, as shading may not be favourable to growth and reproduction (Hughes *et al.*, 1988). Seedlings of *C. flavum* under the sparsest forest (site B) received most direct and diffuse irradiation, followed by D, C and A.

#### Leaf photosynthetic traits in understorey environments

Light conditions affect the morphological and physiological characteristics of understorey plants. Plants of *C. flavum* at site C had the highest values for  $A_{max}$ , apparent quantum yield and carboxylation efficiency. Those at site A had the least. The photosynthetic light compensation points of *C. flavum* at the four sites were very low (ranging from 25.5 µmol m<sup>-2</sup> s<sup>-1</sup> at site A to 32.6 µmol m<sup>-2</sup> s<sup>-1</sup> at site B); this is an important feature of the carbon balance as low LCP improves carbon gain in shade environments (Muraoza *et al.*, 2003).

Light is a limiting factor for the establishment of seedlings in populations of *C. calceolus* in Europe (Kull, 1998). Sites suitable for seedling establishment have more

extensive moss cover, more moisture, but less vascular plant cover and more intense light (Kull, 1998). The proportion of reproductive ramets is larger in more intense light, and in shady localities small clones dominate (Kull, 1999). A fraction of 1/14-1/20 of full light is optimal for C. calceolus in the taiga zone of Europe (Kull, 1995). The poor growth for C. calceolus in shade conditions may be due to this limited resource. In our study, the photosynthetic light-saturated points (LSP) of C. flavum were from 593 to 700  $\mu$ mol m<sup>-2</sup> s<sup>-1</sup>, which are equal to one-quarter to one-third of full sunlight. The seedlings at site B had the highest LSP due to the higher light intensity. Cypripedium flavum at site C had the highest photosynthetic potential due to suitable light. Because C. flavum is adapted to lower light conditions in the understorey, exposure to strong light (above 1200  $\mu$ mol m<sup>-2</sup> s<sup>-1</sup> PAR) resulted in photoinhibition of photosynthesis. The value of A for the populations is depressed by the excess sunlight at site B and by shade condition at site A.

# *Relationship between photosynthetic capacity and reproduction*

The growing season for *C. flavum* is short (about 140 d) in the Hengduan Mountains. In order to reproduce, *C. flavum* must complete the process from emergence, through flowering to fruiting in a short period, allowing sufficient time to store adequate energy for the next year. Shading may reduce the photosynthetic capacity and the ability of perennial species to store resources for subsequent growth and reproduction (Vallius, 2001). So the light availability under different forest canopy coverage would explain the differences in reproductive success of *C. flavum* at the different sites.

It is commonly assumed that instantaneous photosynthetic rates of leaves are the consequence of environmental factors, but they may also be affected by plant demand for assimilates from growth and seed production (Burton and Bazzaz, 1995; Tissue *et al.*, 1995; McAllister *et al.*, 1998). When growth is limited by light, water or nutrient availability, the morphological and physiological traits involved in the acquisition and allocation of limiting

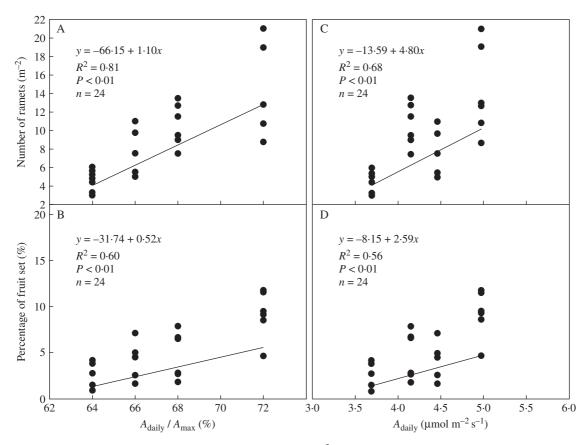


FIG. 6. The relationships between  $A_{\text{daily}}/A_{\text{max}}$  and (A) the number of ramets per m<sup>2</sup> and (B) percentage of fruiting; and the relationships between daily mean A and (C) the number of ramet/m<sup>2</sup> and (D) percentage of fruiting.

resources are expected to influence growth and production (Arntz, 1999), and thus affect populations and their reproduction. A higher photosynthetic rate should increase carbon gain and in turn increase accumulation of biomass, leading to an increase in fitness (Arntz *et al.*, 2000). Within a season, fruit production may be limited by pollinators, but the availability of resources ultimately limits fruit production and reproductive success (Snow and Whigham, 1989; Zimmerman and Aide, 1989; Sugiura *et al.*, 2001). In our study, the ratio of daily mean photosynthetic rate to lightsaturated photosynthesis ( $A_{daily}/A_{max}$ ) for *C. flavum* at sites A–D was 64·0, 67·9, 72·1 and 65·9 %, respectively. The daily mean photosynthetic rate ( $A_{daily}$ ) and  $A_{daily}/A_{max}$  are closely correlated with the number of ramets per m<sup>2</sup> and percentage of fruiting (Fig. 6).

It is concluded that photosynthesis and thus reproduction of *C. flavum* are affected by light availability in the understorey, supporting the hypothesis that higher photosynthetic rate increases reproductive success and fitness of *C. flavum*. The ratio  $A_{daily}/A_{max}$  expresses the effect of the currently prevailing environment on photosynthesis, and because of the relationship with fruiting it can also be regarded as a proxy of reproductive success.

# ACKNOWLEDGEMENTS

We thank Professor Cunxin Li and Mr Hua Wang for their assistance with the experiments, and we also thank Dr Hazel

Wilkinson, Dr David Melick and Dr Shaotian Chen for improving the English. In addition, the comments and suggestions of anonymous two referees significantly improved the manuscript. We are grateful to the National Natural Science Foundation of China (grants 30270151, 30170077), the National Key Basic Research Program (grant 2003CB415102) and Natural Science Foundation of Yunnan Province (grant 2002C0062M).

# LITERATURE CITED

- Arntz AM. 1999. Variation in photosynthesis and its consequences for fitness. PhD Thesis, University of Illinois, Urbana, Illinois.
- Arntz AM, Delucia EH, Jordan N. 1998. Contribution of photosynthetic rate to growth and reproduction in *Amaranthus hybridus*. *Oecologia* 117: 323–330.
- Arntz AM, Delucia EH, Jordan N. 2000. From fluorescence to fitness: variation in photosynthetic rate affects fecundity and survivorship. *Ecology* 81: 2567–2576.
- Burton PJ, Bazzaz FA. 1995. Ecophysiological responses of tree seedlings invading different patches of old-field vegetation. *Journal of Ecology* 83: 99–112.
- Chen SC, Tsi ZH, Luo YB. 1999. Native orchids of China in colour. Beijing: Science Press.
- Cribb P, Sandison MS. 1998. A preliminary assessment of the conservation status of *Cypripedium* species in the wild. *Botanical Journal of the Linnean Society* 126: 183–190.
- Davis RW. 1986. The pollination biology of *Cypripedium acaule* (Orchidaceae). *Rhodora* 88: 445–450.
- Dijkstra P, Lambers H. 1989. A physiological analysis of genetic variation in relative growth rate within *Plantago major L. Functional Ecology* 3: 577–587.

49

- Hughes JW, Fahey TJ, Borman FH. 1988. Population persistence and reproductive ecology of a forest herb: Aster acuminatus. American Journal of Botany 75: 1057–1064.
- Kull T. 1995. Genet and ramet dynamics of *Cypripedium calceolus* in different habitats. *Abstracta Botanica* 19: 95–104.
- Kull T. 1998. Fruit-set and recruitment in populations of Cypripedium calceolus L. in Estonia. Botanical Journal of the Linnean Society 126: 27–38.

Kull T. 1999. Cypripedium calceolus L. Journal of Ecology 87: 913-924.

- Lang KY. 1990. Notes on the orchid flora in the Hengduan Mountain region, China. Acta Phytotaxonomica Sinica 28: 356–371.
- Lehtilä KL, Syrjänen K. 1995. Positive effects of pollination on subsequent size, reproduction, and survival of *Primula veris*. *Ecology* 76: 1084–1098.
- Luoma S. 1997. Geographical pattern in photosynthetic light response of *Pinus sylvestris* in Europe. *Founctional Ecology* **11**: 273–281.
- McAllister CA, Knapp AK, Maragni LA. 1998. Is leaf-level photosynthesis related to plant success in a highly productive grass land? *Oecologia* 117: 40–46.
- Muraoka H, Koizumi H, Pearcy RW. 2003. Leaf display and photosynthesis of tree seedlings in a cool-temperate deciduous broadleaf forest understory. *Oecologia* 135: 500–509.
- Nagel JM, Griffin KL. 2004. Can gas-exchange characteristics help explain the invasive success of *Lythrum salicaria? Biological Invasions* 6: 101–111.
- **Obeso JR. 2002.** The cost of reproduction in plants. *New Phytologist* **155**: 321–348.
- Primack R, Stacy E. 1998. Costs of reproduction in the pink lady's slipper orchid (*Cypripedium acaule*, Orchidaceae): an eleven-year

experimental study of three populations. *American Journal of Botany* **85**: 1672–1679.

- Primack RB, Hall P. 1990. Costs of reproduction in the pink lady's slipper orchid: a four-year experimental study. *The American Naturalist* 136: 638–656.
- Snow AA, Whigham DF. 1989. Costs of flower and fruit production in *Tipularia discolor* (Orchidaceae). *Ecology* 70: 1286–1293.
- Sugiura N, Fujie T, Inoue K, Kitamura K. 2001. Flowering phenology, pollination, and fruit set of *Cypripedium macranthos* var. *rebunense*, a threatened lady's slipper (Orchidaceae). *Journal of Plant Research* 114: 171–178.
- Swanborough PW, Doley D, Keenan RJ, Yates DJ. 1997. Photosynthetic characteristics of *Flindersia brayleyana* and *Castanopermum australe* from tropical lowland and upland sites. *Tree Physiology* 18: 341–347.
- Tissue DT, Skillman JB, McDonald EP, Strain BR. 1995. Photosynthesis and carbon allocation in *Tipularla discolor* (Orchidaceae), a wintergreen understory herb. *American Journal of Botany* 82: 1249–1256.
- Vallius E. 2001. Factors affecting fruit and seed production in *Dactylorhiza* maculate (Orchidaceae). Botanical Journal of the Linnean Society 135: 89–95.
- Watling JR, Press MC, Quick WP. 2000. Elevated CO<sub>2</sub> induces biochemical and ultrastructural changes in leaves of C<sub>4</sub> cereal sorghum. *Plant Physiology* 123: 1143–1152.
- Weng ES, Hu H, Li SY, Huang JL. 2002. Differentiation of flower bud of Cypripedium flavum. Acta Botanica Yunnanica 24: 222–228.
- Zimmerman JK, Aide TM. 1989. Patterns of four production in a neotropical orchid: pollination vs. resource limitation. *American Journal of Botany* 76: 67–73.