Review

Sea Buckthorn (*Hippophae rhamnoides* L.): A Multipurpose Plant

Thomas S.C. Li¹ and W.R. Schroeder²

ADDITIONAL INDEX WORDS. Soil erosion, land reclamation, farmstead protection, nutritional and medicinal values

SUMMARY. Sea buckthorn (*Hippophae rhamnoides* L.) is a multipurpose, hardy, deciduous shrub, an ideal plant for soil erosion control, land reclamation, wildlife habitat enhancement, and farmstead protection. It has high nutritional and medicinal values for humans. The majority of sea buckthorn research has been conducted in Asia and Europe. It is a promising new crop for North America, and recently it has attracted considerable attention by researchers, producers, and industry.

S ea buckthorn (*Hippophae rhamnoides*) is a hardy, deciduous shrub with yellow or orange berries (Fig. 1) (Bailey and Bailey, 1978), which has been used for centuries in Europe and Asia. In ancient Greece, leaves of sea buckthorn added to horse fodder was well reputed to result in weight gain and shiny hair; thus, the Latin name '*Hippophae*' meaning shining horse (Lu, 1992). Sea buckthorn occurs as a native plant distributed widely through-

out temperate zones between 27° and 69° N latitude and 7° W and 122° E longitude (Pan et al., 1989; Rousi, 1971) including China, Mongolia, Russia, Great Britain, France, Denmark, Netherlands, Germany, Poland, Finland, Sweden, and Norway (Fig. 2) (Wahlberg and Jeppsson, 1990; Yao and Tigerstedt, 1995). During the last decade, it has attracted considerable attention from researchers around the world, and recently in North America, mainly for its nutritional and medicinal value.

Sea buckthorn can be cultivated, but fails to set fruit, at an altitude of 3900 m (Rousi, 1971). In Russia, large, native populations grow at altitudes of 1200 to 2000 m above sea level (Eliseev and Fefelov, 1977). It can withstand temperatures from -43 to 40 °C (Lu, 1992). Sea buckthorn is considered to be drought resistant (Heinze and

Fiedler, 1981; Kondrashov and Sokolova, 1990); however, most natural populations grow in areas receiving 400 to 600 mm of annual precipitation. Myakushko et al. (1986) recommended that sea buckthorn not be grown on dry soils, and Lu (1992) noted the need for irrigation in regions receiving <400 mm of rainfall per year. Some species or subspecies of sea buckthorn can endure inundation but cannot be grown on heavy, waterlogged soils (Myakushko et al., 1986), although they take up water rapidly (Heinze and Fiedler, 1981). Sea buckthorn develops an extensive root system rapidly and is therefore an ideal plant for preventing soil erosion (Cireasa, 1986; Yao and Tigerstedt, 1994). It also has been used in land reclamation (Egyed-Balint and Terpo, 1983; Kluczynski, 1979; Schroeder and Yao, 1995) for its ability to fix nitrogen and conserve other essential nutrients (Akkermans et al., 1983; Andreeva et al., 1982; Dobritsa and Novik, 1992)

Sea buckthorn was imported originally into Canada from Russia to the Morden Research Station, Agriculture and Agri-Food Canada, Morden, Manitoba, in 1938 (Davidson et al., 1994). Plantings were limited to ornamental landscapes, except in the provinces of Saskatchewan and Manitoba. The Shelterbelt Centre of the Prairie Farm Rehabilitation Administration (PFRA) of Agriculture and Agri-Food Canada (Indian Head, Saskatchewan) have been growing sea buckthorn for 30 years. It is one of the hardiest and most adaptable woody plants used in prairie conservation programs (Schroeder, 1988). More than one million seedlings have been distributed, and more than 250,000 mature fruit-producing plants grow on the prairies for enhancement of wildlife habitat, farmstead protection (Pearson and Rogers, 1962), erosion control (Cireasa, 1986), and marginal land reclamation (Balint et al., 1989; Kluchzynski, 1989; Schroeder, 1990).

Sea buckthorn can be used for many purposes (Fig. 3) and, thus, has considerable economic potential. A natural sea buckthorn habitat can yield 750 to 1500 kg·ha⁻¹ of berries (Lu, 1992), shelterbelt plantings 4 to 5 t·ha⁻¹ (Schroeder and Yao, 1995), and orchard plantings, up to 10 t·ha⁻¹ (C. McLoughlin, personal communication). The vitamin C and E contents

¹Agriculture and Agri-Food Canada, Research Centre, Summerland, B.C., Canada VOH 1ZO.

²Agriculture and Agri-Food Canada, P.F.R.A., Shelterbelt Centre, Indian Head, Saskatchewan, Canada SOG 2K2.

Contribution no. 971.

The cost of publishing this paper was defrayed in part by the payment of page charges. Under postal regulations, this paper therefore must be hereby marked advertisement solely to indicate this fact.



Fig. 1. Sea buckthorn berries.

are as high as 600 and 160 mg/100 g of fruit, respectively (Bernath and Foldesi, 1992). Its pulp and seeds contain essential oil important for its medicinal value, such as superoxide dismutase activity in mice, and it has enhanced the activity of NK cells in tumor-bearing mice (Chen, 1991; Dai et al., 1987; Degtyareva et al., 1991).

Taxonomy

Hippophae belongs to the family Elaeagnaceae. Arne Rousi (1971) classified *Hippophae* (2n = 24) into three species based on morphological variations: H. rhamnoides L., H. salicifolia D. Don, and H. tibetana Schlecht. Hippophae rhamnoides was divided further into nine subspecies: carpatica, caucasica, gyantsensis, mongolica, sinensis, turkestanica, yunnanensis, rhamnoides, and fluviatilis Rousi. Liu and He (1978) described a fourth species, H. neurocarpa Liu & He, found on the Qinghai-Xizang plateau of China. These classifications were accepted generally by Lian (1988), but taxonomists still disagree on the precise classification of the genus.

Natural distribution

Sea buckthorn is native to Europe and Asia (Fig. 2). The total area of sea buckthorn in China, Mongolia, and Russia is about 810,000 ha of natural stands and 300,000 to 500,000 ha planted (Sun, 1995). Natural sea buckthorn stands are also widespread in Eu-

HortTechnology • Oct. / Dec. 1996 6(4)

rope—on river banks and coastal dunes along the Baltic Coast of Finland, Poland, and Germany (Biswas and Biswas, 1980; Kluczynski, 1989; Rousi, 1971) and on the western coast and along the Gulf of Bothnia in Sweden. In Asia, sea buckthorn is distributed widely throughout the Himalayan regions including India, Nepal, and Bhutan and in the northern parts of Pakistan and Afghanistan (Lu, 1992).

Description

Sea buckthorn is a deciduous, dioecious shrub, usually spinescent, reaching 2 to 4 m in height. It has brown or black rough bark and a thick gravishgreen crown. Leaves are alternate, narrow, and lanceolate with a silver-gray color on the upper side (Synge, 1974). This calcicolous species tolerates low temperatures, high soil pH of 8.0, and salt spray (Bond, 1983). The plant's extensive root system is capable of holding the soil on fragile slopes. Sea buckthorn can be planted in marginal soils due to its symbiotic association with nitrogen-fixing actinomycetes (Akkermans et al., 1983; Dobritsa and Novik, 1992). Roots of sea buckthorn also are able to transform insoluble organic and mineral matter in the soil into more soluble states (Lu, 1992). The plant rapidly spreads by rhizomatous roots, and will quickly colonize adjacent areas.

The sex of seedlings cannot be ascertained until they start to flower (Synge, 1974). Flower buds are formed mostly on 3-year-old wood, differentiated during the previous growing season (Bernath and Foldesi, 1992). The male inflorescence consists of four to six apetalous flowers. Pollen is released in large quantities when the air temperature reaches 6 to 10 $^{\circ}$ C. The female inflorescence usually consists of one single apetalous flower with one ovary and one ovule. The plant depends entirely on the wind for pollination: neither the male nor the female flowers have nectaries and do not attract insects.

Cultural management

Sea buckthorn normally is transplanted or directly seeded in the spring. Best growth occurs in deep, well drained, sandy loam soil with ample organic matter (Wolf and Wegert, 1993). In arid or semiarid areas, water must be supplied for establishment.

Information in the literature regarding the cultivation of sea buckthorn is limited. In Saskatchewan, Canada, seedlings planted in shelterbelts are often under stress due to lack of proper management. For commercial production in orchard-like plantations, cultural management is clearly important. Good growing conditions produce higher yield and goodquality fruit (Walhberg and Jeppsson, 1990; Wolfe and Wegert, 1993). Crop management of sea buckthorn should include fertilization and cultural practices such as spacing, pruning, irrigation, and weed control.

SOIL TEXTURE AND PH. In its natural environment, sea buckthorn plants are found on slopes, riverbanks, and seashores. Soil acidity and alkalinity, except at extreme levels ,are not limiting factors. In China, plants have been found in soils ranging from pH 5.5 to 8.3, although Lu (1992) reported that sea buckthorn thrives best at pH 6 to 7. Wolf and Wegert (1993) reported actinomycetes, which have a low tolerance for acid soil, living in symbiosis with sea buckthorn, which has a favorable range of pH 5.4 to 7.0.

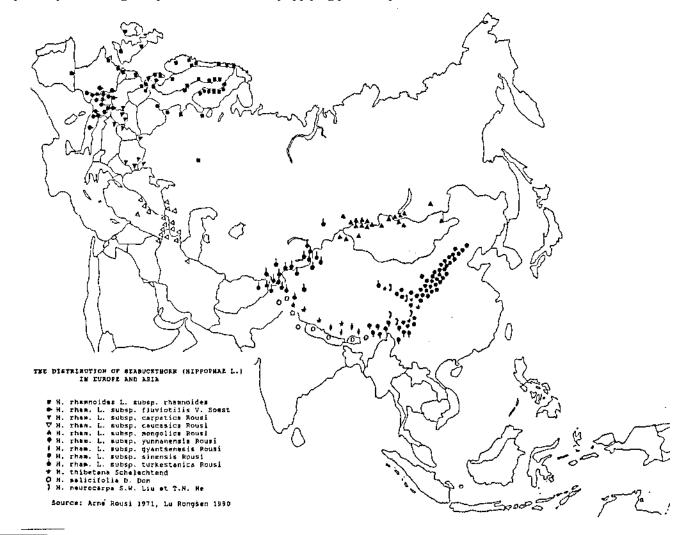
Sea buckthorn is salt tolerant. An unconfirmed report indicated that 0.15% NaCl added to the growing media increased the growth of some varieties of sea buckthorn in the laboratory (Lu, 1992). Furthermore, soaking seeds for 24 h in 0.15% NaCl before sowing increased the number of vigorous seedlings.

PRECIPITATION AND SOIL MOIS-TURE. Most natural populations of sea buckthorn grow in areas receiving annual precipitation of 400 to 600 mm. For economic reasons, sea buckthorn orchards should be restricted to areas receiving a minimum of 400 mm of annual precipitation. Sea buckthorn is sensitive to severe soil moisture deficits, especially in spring when plants are flowering and young fruit are beginning to develop. Under extended drought situations (i.e., >30 centibars), young fruit may dehydrate or abscise (Lu, 1992). Buglova (1978) reported that weather conditions, especially precipitation, could affect fruit weight. In Belarus Academy of Science, Russia, Garanovich (1995) reported that irrigation was necessary during dry growing seasons. In an unconfirmed report, Lu (1992) indicated that the minimum soil moisture levels needed to cultivate sea buckthorn in medium clay loam, heavy clay, slightly sandy soil, and sandy loam were 70%, 80%, 60%, and 65% to 70%, respectively. Li (1990) reported that crown diameter and fruit yield increased 56% and 47%, respectively, in an irrigated plot with

>70% soil moisture compared with a nonirrigated plot with soil moisture of 50% to 60%. These reports suggest that irrigation may be beneficial during periods of extended drought, especially during flowering and fruit development stages.

SOIL FERTILITY. Most of the soil fertility research on sea buckthorn was conducted in Russia and indicates that sea buckthorn, like any other crop, requires adequate soil nutrients for a high yield of good-quality fruit. Sea buckthorn responds well to phosphorus fertilizer, especially in soils low in phosphorus. Application of 600 to 800 kg·ha⁻¹ of calcium superphosphate plowed deeply into the soil has been recommended (A. Bruvelis, personal communication). Garanovich (1995) reported that, in Belarus, a single winter top dressing with mineral fertilizers $100N-200P_2O_5-100K_2O$ (kg·ha⁻¹) improved fruit size, yield, and quality. Martemyanov and Khromova (1985) indicated that best growth was obtained by applying peat compost at 60 t·ha⁻¹ and 50 kg·ha⁻¹ each of N, P₂O₅, and K₂O. In Siberia, 5-year total fruit yield increased by 23% when N, P₂O₅, and K₂O at 60 kg·ha⁻¹ each were applied to a black calcareous soil (Predeina, 1987). Montpetit and Lalonde (1988) cautioned that nitrogen fertilization can adversely affect root nodulation and it delays the development of nodules after inoculation with Frankia. Similar results have been shown for other nitrogen-fixing woody plants (Mackay et al., 1987). Mishulina (1976) reported that foliar sprays with micronutrients—Cu, Mo, Mn, I, B, Co, and Zn-increased fruit weight by up to 34.5%. In China, application of 100 to 150 t ha-1 of compost or 400 to 500 t ha-1 of green manure is recommended before planting (Lu, 1992). Wolf and Wegert (1993) noted that precise fertilizer recommendations should be determined by soil sampling and analysis.

Fig. 2. The distribution of sea buckthorn in Europe and Asia.



TEMPERATURE. Sea buckthorn can endure the extreme minimum air temperature of -43 °C without sustaining long-term damage (Lu, 1992). Conversely, it can survive summer temperatures up to 40 °C, although Lu (1992) reported that temperatures above 30 °C burned leaves on newly planted seedlings. The latter observation may be the reason why efforts to introduce sea buckthorn from mountain areas to the plains of Asia often have failed.

SPACING. The largest sea buckthorn population in North America is in the Canadian prairies, where about 1000 km of field shelter belts are planted annually (Schroeder and Yao, 1995). Two-year-old seedlings are planted for shelterbelts normally in one to three rows, 1 to 2 m apart within rows and 5 m between rows. Wolf and Wegert (1993) recommended a spacing of 1 mwithin the row and 4 to 4.5 m between rows to allow equipment access, with rows oriented in a north-south direction to provide maximum light. Beldean and Leahu (1985) reported that fruit yields are greatly influenced by exposure to sunlight, as sea buckthorn will not tolerate shade. High density orchards $(1 \times 1 \text{ m})$ are being considered in Europe to facilitate overthe-row harvesting equipment (Olander, 1995).

Pruning. The purpose of pruning sea buckthorn is to train branches, promote growth, and facilitate harvesting (Albrecht et al., 1984). Savkin and Mukhamadiev (1983) reported that moderate pruning will increase the yield and fruiting life of the plants. Sea buckthorn grows up to 2 to 3 m in 4 years and forms its crown at the base of the main trunk. The crown should be pruned annually to remove overlapping branches, and long branches should be headed to encourage development of lateral shoots. In about the fifth year, the main trunk stops growing, and branches begin to grow from lateral buds. Mature, fruiting plants should be pruned to allow more light penetration if the bush is dense. To prevent sea buckthorn from premature senescence, 3-year-old branches should be pruned for rejuvenation (Lu, 1992). In Russia, pruning trials were carried out with sea buckthorn with the goal of creating a hedge to allow efficient mechanical harvesting (Savkin and Mukhamadiev, 1983). Similar work is underway in Germany (Gaetke

and Triquart, 1992) and Sweden (S. Olander, personal communication).

WEED CONTROL. Weed control or vegetation management is very important in sea buckthorn plantings. Proper weed control promotes growth of newly planted seedlings. Cultivation in new plantings should not disturb the soil 8 to 10 cm below the surface so that shallow roots are not damaged (Gonchar and Saban, 1986). Herbicides for sea buckthorn plantations currently are being evaluated by the PFRA Shelterbelt Centre. Several chemicals are registered in Canada for weed control in sea buckthorn shelterbelts (Schroeder and Alspach, 1995). Albrecht et al. (1984) cautioned that only low concentrations of herbicides should be used. Low rates of simazine and lenacil applied to cuttings of sea buckthorn 10 days after planting and again 2 months later gave effective weed control and increased survival rate and growth (Shlyapnikova, 1985).

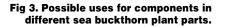
MALE : FEMALE PLANT RATIO IN THE PLANTING. For economical reasons, the ratio of male to female plants is important, as the number of fruitbearing trees should be maximized. In Canada, sea buckthorn plants for shelterbelts are grown from seeds. Consequently, seedlings of unknown sex are planted, which results in an uneven distribution of male and female plants within each planting. This practice has long-term effects on total yield. To avoid this problem, the easiest approach would be vegetative propagation from promising mature plants of known sex. Recommendations for male : female ratio vary. Gakov (1980) considered that 6% to 7% male trees is adequate for pollination, whereas Albrecht et al. (1984) and Wolf and Wegert (1993) recommended 8% to 12%. The Siberian Institute of Horticulture in Russia recommended one male : female mixed row for every two rows of female plants. In the mixed row, every fifth plant is a male. Goncharov (1995) reported that this design gave significantly higher fruit yields compared to other designs. For effective pollination, the male variety should be cold resistant and have a long flowering period, an adequate amount of pollen, long-lived, and good vigor (Garanovich, 1995), since a pollinator had an appreciable effect on fruit weight, flavor, and ripening (Buglova, 1981).

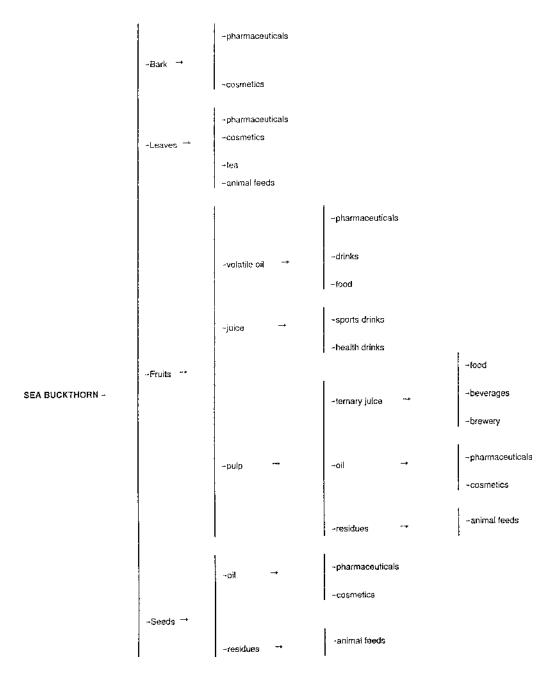
HARVESTING. Berries persist on

the branches all winter, perhaps due to the absence of an abscission layer. This results in an attractive ornamental plant in winter, but it is undesirable for harvesting. In Saskatchewan, Canada, the total labor cost for harvesting an orchard of 4 ha was estimated to be 58% of the total cumulative production cost over 10 years. In Asia, harvesting is still done by hand or with picking tools. This difficult and laborintensive process requires about 1500 h·ha⁻¹ (Gaetke and Triquart, 1993). Wolf and Wegert (1993) and Olander (1995) reported that difficulties associated with harvesting are major barriers to orchard production of sea buckthorn in Europe. Therefore, one of the most important factors for the success of sea buckthorn as a viable cash crop is a better and more economical harvesting method.

Koch (1981) harvested entire fruiting shoots with pneumatic shears. Botenkov and Kuchukov (1984) developed a device for hand-picking that consists of two hinged jaws with teeth and brushes. The development of mechanical harvesting techniques for sea buckthorn has attracted considerable attention. Savkin and Mukhamadiev (1983) designed a pruning machine to trim sea buckthorn into a hedge suitable for mechanical harvesting. Mechanical harvesters have been developed in Sweden, Germany, and Russia (Olander, 1995). However, most have disadvantages, such as fruit and bark damage and low efficiency. Harvesting equipment tested include shakers (Äffeldt et al., 1988; Gaetke et al., 1991), vacuum suction (Varlamov and Gabuniya, 1990), and quick freezing (Gaetke and Triquart, 1993). Many harvesters are based on the principle of cutting off fruit-bearing branches (Gaetke and Triquart, 1992; Olander, 1995). Olander (1995) reported development of an over-therow mechanical harvester that removes fruit-laden branches and extracts the fruit by shaking the branches in an axial direction.

In Germany, considerable work on mechanical harvesting of sea buckthorn has been completed. Wolf and Wegert (1993) reported techniques in which fruiting branches were removed and frozen overnight at -36 °C. Frozen fruit were removed by beating the branches. This method provided berries with excellent quality, but it was labor intensive (about 450 h·ha⁻¹). Gaetke and Triquart (1993) developed a harvester that works on the riddle principle. In this system, pruned branches are hand fed into the harvester, and the fruit is separated from branches and leaves by screen conveyors and fans. The use of hormone treatments to facilitate fruit release is promising. Trushechkin et al., (1973) reported that Ethrel (ethephon) at 2000 mg·L⁻¹ of water decreased fruit detachment force by 30%. Demenko et al. (1986a) suggested that the inability of ripe fruit to





abscise is caused by compartmentation of internal ethylene in seeds. Ethylene treatment induced the formation of an abscission layer, which could make harvesting more efficient (Demenko et al., 1986b; Demenko and Korzinnikov, 1990).

YIELD. Like any other crop, yield of sea buckthorn is affected by various factors such as genotype, soil conditions, annual precipitation, temperature, crop management, numbers of fruit-bearing branches, and time and methods of harvesting (Kondrashov, 1981). Yield data of sea buckthorn are scarce, since most fruit collection is from natural habitats, plantations for controlling soil and water erosion, and field shelterbelts. Wolf and Wegert (1993) reported yield of 5 t \cdot ha⁻¹ from an orchard plantation in Germany. Total yields reported in the literature from various regions were mostly estimates from experimental plots, cultivated under ideal conditions and management (I.M. Garanovich, personal communication). In Saskatchewan, Canada, fruit production in shelterbelts ranges from good to excellent, some selected plants producing 5 to 7 kg annually. This equates to yields of 4 to 5 t ha-1. Canada Sea Buckthorn Ltd. (British Columbia) estimated an average of 3.25 kg/tree (6-year-old) collected from shelterbelt plantings (C. McLoughlin,, personal communication). Orchards with 4000 trees/ha and a 1:6 male and female ratio should yield about 11 t-ha-1. Detailed study is underway in Canada on the effects of crop management on yield.

Breeding and selection

There is a wide range of morphological diversity among sea buckthorn seedlings and mature plants within each subspecies, which is a good indication that there are excellent opportunities for plant improvement by breeding or selection for desired characteristics. Phenological observations have shown a clear gradient of growth rhythm and plant size corresponding to geographical distribution (Yao and Tigerstedt, 1994), which indicates that selection based on responses of plants to a specific growing region is important. This selection procedure is important in any country before sea buckthorn can be developed into a new viable crop.

Breeding sea buckthorn has been

conducted for decades in Russia (Goncharov, 1995), Ukraine (Gladon et al., 1994), China (Huang, 1995), and Finland (Hirrsalmi, 1993). The first breeding programs began with mass selection from natural populations. This method is still common practice (Wahlberg and Jeppsson, 1990) but is gradually being replaced by hybridization (Huang, 1995; Yao and Tigerstedt, 1994). Polyploid breeding was reported in Russia where autotetraploids were induced by colchicine (Shchapov and Kreimer, 1988). There have been no reports of genetic engineering in sea buckthorn breeding

Breeding programs exist in Sweden (Wahlberg and Jeppsson, 1990, 1992), Finland (Hirrsalmi, 1993; Yao and Tigerstedt, 1994), and Germany (Albrecht, 1993; Muller, 1993). Finnish and Swedish programs have concentrated on mass selection and hybridization. In Germany, the objective was to establish a collection of sea buckthorn representing the genetic spectrum of the species (Muller, 1993). A sea buckthorn breeding program has been initiated recently in Canada (Schroeder, 1995). It includes a longterm breeding population made up of progeny from diverse foreign wild collections and a short-term breeding population of superior individual plants selected from local plantations.

Important characters that need improvement in sea buckthorn are yield (Kondrashov, 1986a; Huang, 1995), fruit size (Buglova, 1978), winter hardiness (Kalinina, 1987), thornlessness (Hirrsalmi, 1993; Albrecht, 1993), fruit quality and early maturity (Yao and Tigerstedt, 1994), growth habit and long pedicel for mechanical harvest (Wahlberg and Jeppsson, 1990), and nitrogen-fixing ability (Huang, 1995). Kondrashov (1986a, 1986b) reported that average fruit weight and number of flower buds per unit length of branch are the most reliable traits for yield selection in the Altai region of Siberia. P.L. Goncharov of Russia (personal communication) pointed out that thornlessness could be selected in young seedlings; however, yield of each breeding line cannot be determined until at least the fourth year. Fruit size, thorniness, and hardiness reportedly are controlled by quantitative genes, and selection for one of these characters will not adversely affect others (Huang, 1995).

Propagation

The most common methods for propagating sea buckthorn are by seed, softwood or hardwood cuttings, and layering and suckers. Micropropagation using meristem culture has been investigated (Burdasov and Sviridenko, 1988; Montpetit and Lalonde, 1988) but is not commonly used.

SEEDS. Propagation from seed is relatively simple and produces a large number of seedlings at fairly low cost compared with other propagation methods. Storage affects seed viability. Smirnova and Tikhomirova (1980) reported that seeds of *Hippophae rhamnoides* lost 60% of viability after 4 to 5 years of storage.

Internal seed dormancy can be broken by stratification in moist sand for 90 d at 5 °C (Siabaugh, 1974). Seeds of sea buckthorn need high temperature to germinate. At 10 to 12 °C, Lu (1992) reported 13.2% germination after 47 d compared to 95% in 6 d for seeds at 24 to 26 °C. Vernik and Zhapakova (1986) also reported more rapid germination at 25 to 27 °C than at 20 °C. Good results also can be obtained by soaking seeds in hot water (70 °C) for 24 to 48 h, stirring frequently, then letting the water cool to room temperature (Lu, 1992). After soaking, seeds should be air dried before sowing. This technique is useful when sowing outdoors in spring or indoors in a greenhouse. At the PFRA Shelterbelt Centre, Saskatchewan, nonstratified seeds sown in late September at a depth of 1 cm and a rate of 100 seeds/m in rows 60 cm apart emerged the following spring with a 90% germination rate.

CUTTINGS. Cuttings produce rooted plants with the same genotype as the parent plant. The cuttings will bear fruit 1 to 2 years earlier than seedpropagated trees. Sea buckthorn can be propagated using either hardwood or softwood cuttings.

HARDWOOD CUTTINGS. The percentage of successful rooting from hardwood cuttings varies. Avdeev (1984) reported 86% to 100% success. Garanovich (1984) reported that, in the greenhouse under artificial mist, rooting success was 20% lower with hardwood cuttings than with softwood cuttings, but plants from hardwood cuttings attained heights of 90 cm by the end of the first growing season and could be planted out the next spring,

whereas plants from softwood cuttings needed 1 to 2 years before transplanting to the field. Kondrashov and Kuimov (1987) reported that hardwood cuttings with apices removed were rooted successfully outdoors under plastic in pure sand or a sand and peat (1:1) mixture. In a separate experiment, they showed that 2-year-old wood, cut before budbreak and stored for 10 d in sawdust at 10 to 15 °C, gave 100% rooting in the field. Kuznetsov (1985) recommended taking cuttings before bud break, soaking in water (18 to 20 °C) for 7 days, and planting in the field with dark polyethylene mulch. In British Columbia, we obtained 90% rooting of cuttings taken in mid-March, stored in plastic bags at 0 °C until May, and placed in pots filled with peat in a heated propagation box (18 to 22 °C) indoors under fluorescent light. Lu (1992) reported that hardwood cuttings have not been used widely in nurseries.

Softwood cuttings. Avdeev (1976) reported that softwood cuttings collected from an 8-year-old tree in early spring, treated with IBA (50 $mg \cdot L^{-1}$) solution and planted in a peat and sand (2:1) mixture under mist, had 96% to 100% rooting in 9 to 11 d. Balabushka (1990) compared the effects of IAA, IBA, and chlorophenoxyacetic acid on rooting of sea buckthorn and found that IAA root dips were superior to the other hormone treatments. Ivanicka (1988) reported that, with or without IBA (0.1% to 0.3%) treatment, semi-lignified Hippophae rhamnoidescuttings rooted readily in a peat, polystyrene granules and sand (1-2:1:0.5) mixture under mist in a plastic house. Timing of cutting collection is important. Kniga (1989) reported that, in the Kiev region of Ukraine, the optimum time was late May. Kondrashov and Kuimov (1987) reported that cuttings taken in late June from severely pruned branches (pruning was conducted in early spring before budbreak) successfully rooted (95% to 98%) in the greenhouse under mist.

LAYERING AND SUCKERS. Root cuttings also can be an effective propagation method for sea buckthorn (A. Bruvlis of Latvia, personal communication). Root cuttings were planted in pots and placed in a greenhouse for 6 weeks before being transplanted to the field at a spacing of 8×20 cm. Cuttings need to be acclimated to field

conditions before planting by placing pots in a shady area for 1 week. The best results were obtained in sandy loam at pH 6 to 6.5 with medium humus content. Sea buckthorn easily produces suckers within a few years of planting, which is a good source for propagation (Kondrashov and Kuimov, 1987). The possibility of invasiveness by suckers to surrounding areas is high; routing cultivation and herbicide application are the best control measures for this potential weediness characteristics of sea buckthorn.

Multipurpose use

Environmental value. The wide adaptation, fast growth, strong coppicing, and suckering habits, coupled with efficient nitrogen fixation, make sea buckthorn particularly suitable for planting in degraded soils. In China, sea buckthorn has controlled soil erosion and water loss effectively and increased land reclamation. In addition, the harvest of sea buckthorn fruit has provided value-added industries to support the economy of rural regions of Asian countries. In Canada, sea buckthorn has proved highly beneficial for enhancement of wildlife habitat, farmstead shelterbelts, erosion control, and mineland reclamation.

CHEMICAL COMPONENTS. Sea buckthorn fruit is rich in carbohydrates, protein, organic acids, amino acids, and vitamins (Bernath and Foldesi, 1992). Fruit contain 16 to 28 mg carotenoids/100 g fruit, which can be used as food additives (Kudritskaya et al., 1989). Flavonoid content in leaves and fruit ranges from 310 to 2100 mg/100 g air-dried leaf and 120 to 1000 mg / 100 g fresh fruit, respectively (Chen et al., 1991; Glazunova et al., 1984, 1985). Total volatile oil from the fruit is 36 mg·kg⁻¹ (Hirvi and Honkanen, 1984), dry matter is 24.6% to 33.8% (Igoshina et al., 1987), and essential oil extracted from seeds ranged from 8% to 12% (w/w) (Lu, 1992).

Bounous and Zanini (1988) found that fruit maturity affects N, Ca, K, Na, Mg, Cu, Fe, Zn, Mn, titratable acidity, pH, moisture, glucose, fructose, and ascorbic acid content. Harju and Ronkainen (1984) reported that the trace elements found in liqueurs prepared from sea buckthorn included Al, As, Ca, Cd, Cr, Cu, Fe, K, Mg, Mn, Na, Ni, Pb, Rb, and Zn. Differences in chemical composition, carbohydrates, moisture, lipids, acids ,and vitamins A and C were found among the large and small fruit (Chen et al., 1991) and among subspecies (Lu, 1993) and geographic locations (Wang, 1990). Eliseev (1976) indicated that the levels of the biologically active substances such as ascorbic acid and carotene were higher in tree-like forms than in bush forms. Franke and Muller (1983) analyzed the fat of fruit and seeds and found 47%, 21% saturated fatty acids and 53%, 39% unsaturated fatty acids respectively.

NUTRITIONAL VALUES. The value of sea buckthorn is often based on the nutritional value of its fruit (Magherini, 1986). Sea buckthorn berries are among the most nutritious and vitamin-rich fruit known. The fruit, including seeds, contain a large amount of essential oils and vitamin C (Centenaro et al., 1977; Novruzov and Aslanov, 1983). The vitamin C concentration in berries varies depending on species, geographical location, and physiological maturity (Bernath and foldesi, 1992; Zhou et al., 1991) from 360 mg/100 g of berries for theEuropean subspecies rhamnoides (Rousi and Aulin, 1977; Yao et al., 1992) to 2500 mg/100 g of berries for the Chinese subspecies sinensis (Yao and Tiherstedt, 1994), which is higher than strawberries (205 mg vs. 64 mg/ 100 g; Gontea and Barduta, 1974), kiwi fruit (300 to 1800 mg vs. 100 to 470 mg/100 g, orange (50 mg/100 g), and tomato (12 mg/100 g) (Lu, 1992). Sea buckthorn is also high in protein, especially globulins and albumins (Solonenko and Shishkina, 1983), carotene (Kostyrko, 1990), fatty acids (Loskutovaet al., 1989), and vitamin E (Bernath and Foldesi, 1992). Fatty acids and vitamin E content are higher than in wheat, safflower, maize, or soybean (Lu, 1992). The leaves of sea buckthorn contain many nutrients and bioactive substances, such as urtica dioica, vaccinium myrtilis, and berberis vulgaris, which are suitable for animal feed (Morar et al., 1990).

MEDICINAL VALUE. Medicinal uses of sea buckthorn are well documented in Asia and Europe. Clinical investigations on medicinal uses were initiated in Russia during the 1950s (Gurevich, 1956). Sea buckthorn oil is approved for clinical use in hospitals in Russia and in China, where it was formally listed in the Pharmacopoeia in 1977 (Xu, 1994). More than 10 different drugs have been developed from sea buckthorn in these countries and are available in different forms (e.g., liquids, powders, plasters, films, pastes, pills, liniments, suppositories, aerosols, etc.) and can be used for treating oral mucositis, rectum mucositis, vaginal mucositis, cervical erosion, radiation damage, burns, scalds, duodenal ulcers, gastric ulcers, chilblains, skin ulcers caused by malnutrition, and other (Abartene damage and skin Malakhovskis, 1975; Buhatel et al., 1991; Chen, 1991; Cheng et al., 1990; Dai et al., 1987; Kukenov et al., 1982). The most important pharmacological functions of sea buckthorn oil can be summarized as diminishing inflammation, disinfecting bacteria, relieving pain, and promoting regeneration of tissues. It also can be used for skin grafting, cosmetology, and treatment of corneal wounds. In an unconfirmed report from China, 350 patients treated with beauty cream made from sea buckthorn oil had positive therapeutic effects on xanthopsis, melanosis, senile skin wrinkles, and freckles (Zhong et al., 1989). Russian research reported that 5-hydroxytryptamine (hippophan) isolated from sea buckthorn bark inhibited tumor growth (Sokoloff et al., 1961). More recently, studies on the anti-tumor effects of sea buckthorn oil have shown positive results in China (Zhong et al., 1989).

Conclusion

Sea buckthorn is a unique and valuable plant species currently being domesticated in various parts of the world. The species has been used to a limited extent in North America for conservation plantings, but the use of food and nonfood sea buckthorn products has not been pursued. The plants are easily propagated and yields are relatively high, and production is reliable, with the potential market mainly in Europe. The main constraint to large-scale fruit production in North America is harvesting. This problem is being addressed through breeding programs and equipment development. Most sea buckthorn research has been conducted in Asia and Europe, specifically China, Russia, and Germany. Recently interest in western Europe and Canada has increased, and active research programs are underway.

Unique plant products, especially those with proven nutritional quality, are gaining popularity in North America. Development of a North American sea buckthorn industry presents a unique opportunity for agricultural production of a value-added crop on marginal land.

Literature Cited

Abartene, D.Y. and A.I. Malakhovskis. 1975. Combined action of a cytostatic preparation and sea buckthorn oil on biochemical indices. part 2 hisphen. Lietuvos TSR Mokslu Akademijos Darbai Serija C Biologijos Mokslai 1:167–171.

Affeldt, H.A., D.E. Marshall, and G.K. Brown. 1987. Relative dynamic displacements within a trunk shaker clamp. Trans. ASAE 31:331–336.

Akkermans, A.D.L., W. Roelofsen, J. Blom, K. Hussdanell, and R. Harkink. 1983. Utilization of carbon and nitrogen compounds by Frankia in synthetic media and in root nodules of Alnus glutinosa, Hippophae rhamnoides, and Datisca cannabina. Can. J. Bot. 61:2793–2800.

Albrecht, H.J. 1993. New demands faced by buckthorn breeding, p. 57–60. In: Cultivation and utilization of wildfruit crops. Bernhard Thalacker Verlag Gmbh & Co. (in German).

Albrecht, H.J., J. Gerber, H.J. Koch, and D. Wolf. 1984. Experience in growing sea buckthorn. Gartenbau 31:242–244. (Hort. Abstr. 54:9033).

Andreeva, I.N., E.E. Fedorova, V.B. Il'yasova, and A.A. Tibilov. 1982. Ultrastructure of nitrogen-fixing and wintering nodules in one-year seedlings of sea buckthorn and oleaster *Hippophae rhamnoides*, *Elaeagnus argentea*. Soviet Plant Physiol. (USA) 29:109–116.

Avdeev, V.I. 1976. Propagation of *Hippophae rhamnoides* by softwood cuttings under mist. Kratkie Tezisy Dokl 2-i Vses. Konf. Molodykh Uchenykh po Sadovodstvu (1976) 72–74. (Hort. Abstr. 48:318).

Avdeev, V.I. 1984. Propagation of fruit crops by cuttings in upper Tadjikistan. Intensivnye Sposoby Vyrashchivaniya Posadochnogo Materiala Sadovykh Kultur (1984):51–56. (Hort. Abstr. 55:40).

Bailey, L.H. and E.Z. Bailey. 1978. Hortus Third, A concise dictionary of plants cultivated in the United States and Canada. MacMillan Pub. Co.

Balabushka, V.K. 1990. Results of the trials of growth regulators on summer cuttings of introduced woody plants. Byulleten Glavnogo Botanicheskogo Sada 156:65–67. (Hort. Abstr. 61:5083).

Balint, K., A. Terpo, and L. Zsoldos. 1989.

Sea buckthorn as suitable plant for reclamation of red mud impoundments in Hungary, p. 268–274. In: Proc. Intl. Symp. Sea Buckthorn (*H. rhamnoides*L.). Xian, China. The Secretariat of Intl. Symp. on Sea Buckthorn. Oct. 1989.

Beldean, E.C. and I. Leahu. 1985. Hippophae rhamnoides—A valuable berryproducing pioneer species. Forstarchiv 56:249–253.

Bernath, J. and D. Foldesi. 1992. Sea buckthorn (*Hippophae rhamnoides*L.): A promising new medicinal and food crop. J. Herbs, Spices Medicinal Plants 1:27–35.

Biswas, M.R. and A.K. Biswas. 1980. In desertification, control the deserts and create pastures. Environ. Sci. Applications 12:145–162.

Bond, G. 1983. Taxonomy and distribution of non-legume nitrogen-fixing systems, p. 55–87. In: J.C. Gordon and C.I. Wheeler (eds.). Biological nitrogen fixation in forest ecosystems: Foundations and applications. Martinus Nijhoff, Dr. W. Junk Publishers, The Hague.

Botenkov, V.P. and N.M. Kuchukov. 1984. Device for collecting fruits of *Hippophae rhamnoides*. Lesnoe Khozyaistvo 2:46–47.

Bounous, G. and E. Zanini. 1988. The variability of some components and biometric characteristics of the fruits of six tree and shrub species, p. 189–197. In: Lampone, mirtillo ed altri piccoli frutti Atti, convegno, trento, 1987. Rome, Ministero agricoltura e foreste, 1988. (Hort. Abstr. 60:4153).

Buglova, T.L. 1978. Fruit size in some ecological and geographical groups of *Hippophae rhamnoides* and the inheritance of large-fruitedness in the hybrid progeny. Nuach. tr. Omsk. s.-kh. in-t 175:26–29. (Plant Breeding Abstr. 50:4357).

Buglova, T.L. 1981. Effect of male plants of *Hippophae rhamnoides* on the yield of a plantation. Lesnoe Khozyaistvo 11:39–40.

Buhatel, T., S. Vesa, and R. Morar. 1991. Data on the action of sea buckthorn oil extract in the cicatrization of wounds in animals. Buletinul Institutului Agronomic Cluj-Napoca Seria Zootehnie si Medicina Veterinara 45:129–133.

Burdasov, V.M. and E.I. Sviridenko. 1988. Production of regenerates of sea buckthorn from apical meristems in in-vitro culture. Sibirskii Vestnik Sel'skokhozyaistvennoi Nauki 3:106–110.

Centenaro, G., G.P. Capietti, F. Pizzocaro, and A. Marchesini. 1977. The fruit of the sea buckthorn *Hippophae rhamnoides* as a source of vitamin C. Atti della Societa Italiana di scienze Naturali del Museo civico di storia Naturale di Milano 118:371–378.

Chen, J.H. 1991. Effect of the immunomodulating agents (BCG) and the juice of HRL on the activity of splenic NK cells and LAK cells from tumour bearing mice. Chinese J. Microbiol. and Immunol. 11:105–108.

Chen, T.G., M.K. Ni, R. Li, F. Ji, T. Chen, M.K. Ni, R. Li , and F. Ji. 1991. Investigation of the biological properties of Central Asian Sea Buckthorn growing in the province of Kansu, China. Chemistry of Natural Compounds 27:119–121.

Cheng, T., T. Li, Z. Duan, Z. Cao, Z. Ma, and P. Zhang. 1990. Acute toxicity of flesh oil of *Hippophae rhamnoides* L. and its protection against experimental hepatic injury. Chung Kuo Chung Yao Tsa Chih 15:45–47.

Cireasa, V. 1986. Hippophae rhamnoides L. extension on Rufeni Hill, Iasi district. Lucrari Stiintifice, Institutul Agronomic "Ion Ionescu de la Brad", Horticultura 30:75–77. (Hort. Abstr. 58:6535).

Dai, Y.R., C.M. Gao, Q.L. Tian, and Y. Yin. 1987. Effect of extracts of some medicinal plants on superoxide dismutase activity in mice. Planta Medica 53:309–310.

Davidson, C.D., R.J. Enns, and S. Gobin. 1994. Landscape plants at Morden Arboretum. Agriculture & Agri-Food Canada, Morden, Manitoba, Canada.

Degtyareva, I.I., E.T. Toteva, E.V. Litinskaya, A.V. Matvienko, N.H. Yurzhenko, L.N. Leonov, E.V. Khomenko, and V.P. Nevstruev. 1991. Lipid peroxidation level and vitamin E concentrations in the treatments of ulcer patients. Klinicheskaya Meditsina 69:38–42.

Demenko, V.I. and Y.S. Korzinnikov. 1990. Effect of surface-activity compounds and copper ions on ethylene producers inducing fruit abscission in the sea buckthorn. Fiziologiya Rastenii 37:596–601.

Demenko, V.I., M.B. Levinsky, and O.D. Mikityuk. 1986a. Abscisic acid, ethylene, growth and abscission of sea buckthorn fruits (*Hippophae rhamnoides* L.). Acta Hort. 179:639–644.

Demenko, V.I., O.D. Mikityuk, and M.B. Levinskii. 1986. Abscisic acid, ethylene, growth and fruit drop in sea buckthorn. Fiziologiya Rastenii 33:188–194. (Hort. Abstr. 56:7655).

Dobritsa, S.V. and S.N. Novik. 1992. Feedback regulation of nodule formation in *Hippophae rhamnoides.* Plant and Soil 144:45–50.

Egyed-Balint, K. and A. Terpo. 1983. Effect of red mud on growth and element accumulation in some plant species. Kerteszeti Egyetem Kozlemenyei 47:127–136.

Eliseev, I.P. 1976. Biologically active substances in the fruits of *Hippophae rhamnoides* in Central Asia and the Caucasus. Biol. aktiv. veshchestva plodov i yagod. (1976) 161–163. (Plant Breeding Abstr. 48:5917).

Eliseev, I.P. and V.A. Fefelov. 1977. Material for studying *Hippophae rhamnoides* in Kabardino-Balkaria. Trudy Gor?kovskogo Selskokhozyaistvennogo Instituta 105:3–7.

Franke, W. and H. Muller. 1983. A contribution to the biology of useful plants. 2. Quantity and composition of fatty acids in the fat of the fruit flesh and seed of sea buckthorn. Angewandte Botanik 57:77–83.

Gaetke, R. and E.Triquart. 1992. Pruning machine for mechanized harvest of sea buckthorn. Gartenbau Magazin 1:57–58.

Gaetke, R. and E. Triquart. 1993. First results with an improved sea buckthorn harvesting technology, p. 37–41. In: Cultivation and utilization of wild fruit crops. Bernhard Thalacker Verlag Gmbh & Co. (in German).

Gaetke, R., G.Klein, and D. Wolf. 1990. Composition of sea buckthorn and its development during maturation. Erwerbsobstbau 32:224–226.

Gaetke, R., M. Schmidt, E. Triquart, and F. Wegert. 1991. Ernteverfahren sanddorn. Erwerbsobstbau 2:49–51.

Gakov, M.A. 1980. Prospects for the development of *Hippophae rhamnoides* in the Tuva, USSR. Lesnoe Khozyaistvo 2:51–52.

Garanovich, I.M. 1984. Features of the vegetative propagation of *Hippophae rhamnoides* for introduction in Belorussia. Lesnoe Khozyaistvo 2:27–29.

Garanovich, I.M. 1995. Introduction and selection of *Hippophae*in Belarus. In: Proc. Intl. Sea Buckthorn. Dec., 1995. Beijing, China.

Gladon, R.J., D.J. Hannapel and M.V. Kolomiets. 1994. Small-fruit and tree-fruit research centres in Ukraine. HortScience 29:1214, 1393–1395.

Glazunova, E.M., N.D. Gachechiladze, V.V. Bondar, Y.S. Korzinnikov, I.M. Potapova, and A.F. Gur'yanov. 1984. Biochemical fruit characteisitics of Hippophae rhamnoides L. growing in the Western Pamirs. Rastitel'nye Resursy 20:232–235. (Hort. Abstr. 54:6135).

Glazunova, E.M., N.D. Gachechiladze, V.I. Litvinenko, and T.P. Popova. 1985. Flavonoids in leaves of sea buckthorn growing in the Western Pamir mountains. Fiziologiya i Biokhimiya Kul'turnykh Rastenii (1985) 107–109. (Hort. Abstr.

57:3263).

Gonchar, M.T. and B.A. Saban. 1986. Choice of tree and shrub species for afforestation of sites after opencast mining of sulphur. Lesnoe Khozyaistvo 9:47–49.

Goncharov, P.L. 1995. Sea Buckthorn in Siberia: Problems and solutions. In: Proc. Intl. Sea Buckthorn Workshop, Beijing, China. Dec., 1995.

Gontea, I. and Z. Barduta. 1974. The nutrient value of fruits from *Hippophae rhamnoides.* Igiena 23:13–20. (Nutr. Abstr. and Rev. 45:8559).

Gurevich, S.K. 1956. The application of sea buckthorn oil on ophthamology. Vesttn. Ottamologu 2:30–33.

Harju, K. and P. Ronkainen. 1984. Metals in Finnish liqueurs. Zeitschrift fur Lebensmittel Untersuchung und Forschung 178:393–396.

Heinze, M. and H.J. Fiedler 1981. Experimental planting of potash waste dumps. I. Communication: Pot experiments with trees and shrubs under various water and nutrient conditions. Archiv fur Acker- und Pflanzenbau und Bodenkunde 25:315–322.

Hiirsalmi, H. 1993. The role of natural small fruits in Finnish plant breeding. Aquilo. Ser. botanica 31:59–67.

Hirvi, T. and E. Honkanen. 1984. The aroma of the fruit of sea buckthorn, *Hippophae rhamnoides* L. Zeitschrift fur Lebensmittel-Untersuchung und-Forschung 179:387–388. (Hort. Abstr. 55:2548).

Huang, Q. 1995. A review on Hippophae breeding in China. Proc. Intl. Sea Buckthorn Workshop Dec. 1995. Beijing, China.

Igoshina, V.G., M.A. Korovina, V.E. Lobzhanidze, and I.P. Eliseev. 1987. Diversity of forms of *Hippophae rhamnoidesL.* in Georgia. Rastitelnye Resursy 23:190–196. (Plant Breeding Abstr. 57:11129).

Ivanicka J. 1988. Propagation of unusual fruit crops from softwood cuttings under mist. Vedecke Prace Vyskumneho Ustavu Ovocnych a Okrasnych Drevin v Bojniciach 7:163–170. (Hort. Abstr. 59:3687).

Kalinina, I.P. 1987. Breeding of sea buckthorn in the Altai, p. 76–87. In: A.B. Kryukov (ed.). Advances in agricultural science. Moscow, Russia. (Plant Breeding Abstr. 58:6090).

Kluczynski, B. 1979. Suitability of selected tree and shrub species for the reclamation of ash wastes from power stations. Arboretum Kornickie 24:217–282.

Kluczynski, B. 1989. Effects of sea buckthorn (*Hippophae rhamnoides* L.) cultivation on post-industrial wastelands in Poland, p. 275–287. In: Proc. Intl. Symp. Sea Buckthorn. Xian, China. Oct. 1989.

Kniga, N.M. 1989. Characteristics of rooting softwood cuttings of top and small fruit species in relation to natural photoperiod. Fiziologiya i Biokhimiya Kulturnykh Rastenii 21:403–409.

Koch, H.J. 1981. Cultivation of sea buckthorn for fruit production for the fruit processing industry. Gartenbau 28:175– 177.

Kondrashov, V.T. 1981. Structural elements of sea buckthorn productivity. Biologicheskie Nauki 7:81–85.

Kondrashov, V.T. 1986a. Study of yield in *Hippophae rhamnoides* in relation to breeding. Sostoyanie i perspektivy razvitiya kul'tury oblepikhi v Nechernozemnoi zone RSFSR. Materialy Soveshch., Moskva, 19 fevr., 1982. 23–27. (Plant Breeding Abstr. 57:11133).

Kondrashov, V.T. 1986b. The productivity of sea buckthorn varieties in relation to breeding. Sbornik Nauchnykh Trudov, Vsesoyuznyi Nauchno-i Issledovatelskii Institut Sadovodstva imeni I. V. Michurina 46:86–89. (Plant Breeding Abstr. 58:838).

Kondrashov, V.T. and V.N. Kuimov. 1987. Vegetative propagation of *Hippophae rhamnoides*. Sadovodstvo 6:13–16. (Hort. Abstr. 58:2047).

Kondrashov, V.T. and E.P. Sokolova. 1990. New wilt-resistant forms of *Hippophae rhamnoides*. Byulleten Moskovskogo Obshchestva Ispytatelei Prirody, Biologicheskii 96:146–153. (Plant Breeding Abstr. 62:733).

Kostyrko, D.R. 1990. Introduction of useful food plants into the Donetsk Botanic Garden of the Ukrainian Academy of Sciences. Introduktsiya i Akklimatizatsiya Rastenii 14:31–34. (Hort. Abstr. 61:3368).

Kudritskaya, S.E., L.M. Zagorodskaya, and E.E. Shishkina. 1989. Chemistry of Natural Compounds 25:724–725.

Kukenov, M.K., F.D. Dzhumagalieva, N.G. Tatimova, and S.B. Bespaev. 1982. Study of medicinal plant reserves and distribution atlas compilation in the Kazakh-SSR USSR and prospects of their use in public health service. Izvestiya Akademii Nauk Kazakhskoi Ser Seriya Biologicheskaya 1:3– 6.

Kuznetsov, P.A. 1985. Effect of pre-planting treatment and plastic mulch on rooting of sea buckthorn hardwood cuttings and transplant quality. Biologicheskie Aspekty Introduktsii, Selektsii i Agrotekhniki Oblepikhi 1985:159–163. (Hort. Abstr. 56:8687).

Li, R. 1990. A brief introduction to the techniques of raising sea buckthorn seed-

lings. Hippophae 1:18–19. (in Chinese).

Lian, Y. 1988. New discoveries of the genus *Hippophae.* Acta Phytotaxonomica Sinica 26:235–237.

Liu, S.W. and T.N. He. 1978. The genus *Hippophae* from the Quin-Zang Plateau. Acta Phytotaxonomica 16:106–108 (in Chinese).

Loskutova, G.A., V.G. Baikov, A.V. Starkov, and F.A. Medvedev. 1989. The composition of fatty acids from the lipids of *Hippophae rhamnoides*L. fruits. Rastitelnye Resursy 25:97–103. (Hort. Abstr. 59:7303).

Lu, R. 1992. Sea buckthorn: A multipurpose plant species for fragile mountains. Intl. Centre for Integrated Mountain Development, Katmandu, Nepal.

Lu, S. 1993. The chemical compositions of *Hippophae* fruits in China. Proc. 2nd Intl. Sea Buckthorn Symp. 338–412.

Mackay, J., L. Simon, and M. Laionde. 1987. Effect of substrate on the performance of in vitro propagated *Alnus glutinosa* clones inoculated with Sp+ and Sp-*Frankia*strains. Plant and Soil 103:21– 31.

Magherini, R. 1986. Considerations on the biological potential of *Hippophae rhamnoides* L., p. 397–410. In: Atti. Convegno sulla Coltivazione delle Piante Officinali, Trento, 9–10 Oct. 1986. (Hort. Abstr. 58:6533).

Martemyanov, P.B. and T.V. Khromova. 1985. Agrotechnical measures for advancing woody plant growth. Byulleten' Glavnogo Botanicheskogo Sada 138:45– 48. (Hort. Abstr. 56:8066).

Mishulina, I.A. 1976. The effect of foliar nutrition with minor elements of *Hippophae rhamnoides* on the fruit content of biologically active substances. Biol. Aktiv. Veshchestva Plodov i Yagod (1976) 97–99. (Hort. Abstr. 48:320).

Montpetit, D. and M. Lalonde. 1988. In vitro propagation and subsequent nodulation of the actinorhizal *Hippophae rhamnoides* L. Plant Cell, Tissue and Organ Culture (Netherlands) 15:189–200.

Morar, R., S. Cimpeanu, E. Morar, L. Marghitas, and Z. Rozalia. 1990. Results of the use of certain phytotherapeutic preparations in the feeding of weaned piglets. Buletinul Institutului Agronomic Cluj-Napoca. Seria Zootehnie si Medicina Veterinara 44:101–108.

Muller, K.D. 1993. Variability of selected characters of buckthorn clones and its importance, p. 51–56. In: Cultivation and utilization of wild fruit crops. Bernhard Thalacker Veriag Gmbh & Co. (in German).

Myakushko, V.E., V.M. Kosenko, and A.S. Bedritskii. 1986. Hippophae rhamnoides in stands of gulley and ravine systems. Lesnoe Khozyaistvo 10:30–34.

Novruzov, E.N. and S.M. Aslanov. 1983. Studies on the dynamics of ascorbic acid accumulation in sea buckthorn fruits. Doklady Akademii Nauk Azerbaidzhanskoi SSR 39:59–63. (Hort. Abstr. 54:8057).

Olander, S. 1995. Mechanical harvesting of Sea Buckthorn. Proc. Intl. Sea Buckthorn Workshop 1995. Beijing, China.

Pan, R.Z., Z. Zhang, Y. Ma, Z. Sun, and B. Deng. 1989. The distribution characters of sea buckthorn (*H. rhamnoides* L.) and its research progress in China. Proc. Intl. Symp. Sea Buckthorn, Xian, China. The Secretariat of Intl. Symp. Sea Buckthorn. p. 1–16.

Pearson, M.C. and J.A. Rogers. 1962. Biological flora of the British Isles. No. 85. *Hippophae rhamnoides*L. J. Ecol. 50:501–513.

Predeina, R.V. 1987. Fertilization of *Hippophae rhamnoides* in the Altai region. Sadovodstvo 6:13–18. (Hort. Abstr. 58:2046).

Rousi, A. 1971. The genus *Hippophae* L. A taxonomic study. Ann. Bot. Fennici 8:177–227.

Rousi, A. and H. Aulin. 1977. Ascorbic acid content in relation to ripeness in fruit of six *Hippophae rhamnoides* clones from Pyharanta, SW Finland. Ann. Agr. Fenn. 16:80–87.

Savkin, V.A. and S.M. Mukhamadiev. 1983. Effect of branch detachment from sea buckthorn bushes on their regeneration and fruiting. Ekologiya Rastenii i Zhivotnykh Zapovednikov Uzbekistana (1983) 29– 32. (Hort. Abstr. 54:8055).

Schroeder, W.R. 1988. Planting and establishment of shelterbelts in humid severewinter regions. Agr. Ecosystems Environ. 22/23:441–463.

Schroeder, W.R. 1990. Shelterbelt planting in the Canadian prairies, p. 35–43. In: Protective plantation technology. Publishing House of Northeast Forestry Univ., Harbin, China.

Schroeder, W.R. 1995. Improvement of conservation trees and shrubs. PFRA Shelterbelt Centre, Indian Head, Sask., Canada. Supp. Rpt. 95–1.

Schroeder, W.R. and L.A. Alspach. 1995. Herbicide program at the PFRA Shelterbelt Centre. In: Proc. Western Forest Cons. Nursery Assn. Kearney, Nebraska.

Schroeder, W.R. and Y. Yao. 1995. Sea buckthorn: A promising multipurpose crop for Saskatchewan. Prairie Farm Rehabilitation Administration, Agriculture and Agri-Food Canada.

Shchapov, N.S. and V.K. Kreimer. 1988. Experimental polyploids of sea buckthorn (*Hippophae rhamnoides* L.) I. Producing and identifying polyploids. Investiya Sibirskogo Otdeleniya Akademu Nauk SSR Biologichesk Ikh Nauk 6:111–117.

Shlyapnikova, A.S. 1985. Herbicides for the cultivation of black currants and sea buckthorn. Khimiya v Sel'skom Khozyaistve 23:32–33. (Hort. Abstr. 56:7594).

Siabaugh, P.E. 1974. *Hippophae rhamnoides*—Common sea buckthorn. In: Seeds of woody plants in the United States. C.S. Schopmeyer Tech. Co-ord. USDA-FS Agric. Hdbk no. 450:446–447.

Smirnova, N.G. and N.I. Tikhomirova. 1980. Combined use of X-ray photography and the tetrazolium method for assessing seed viability. Byulleten' Glavnogo Botanicheskogo Sada 117:81–85. (Hort. Abstr. 51:6430).

Sokoloff, B.K., M. Funaoka, C.C. Fujisawa, E. Saelhof, D.B. Raniguchi, and C. Miller. 1961. An oncostatic factor present in the bark of *Hippophae rhamnoides*. Growth 25:401–409.

Solonenko, L.P. and E.E. Shishkina. 1983. Proteins and amino acids in sea buckthorn fruits. Biologiya, Khimiya i Farmakologiya Oblepikhi 1983, 67–82.

Sun, Z. 1995. Exploitation and utilization of Sea Buckthorn (*H. rhamnoides* L.) in China. NorthWest Univ.Publication, ShiAn, China.

Synge, P.M. 1974. Dictionary of gardening: A practical and scientific encyclopaedia of horticulture. 2nd ed. Clarendon Press, Oxford.

Trushechkin, V.G., G.V. Lobanova, S.A. Ostreiko, I.P. Kalinina, V.D. Bartenev, and V.M. Burdasov. 1973. The use of betachloroethylphosphonic acid for facilitating the detachment of *Hippophae rhamnoides* and Aronia melanocarpa fruit in relation to mechanized harvesting. Sbornik Nauchnykh Rabot, Nauchno-Issledovatel'skii Zonalnyi Institut Sadovodstva Nechernozemnoi Polosy 6:168–173. (Hort. Abstr. 45:3902).

Varlamov, G.P. and V.G. Gabuniya. 1990. Picking sea buckthorn fruit by suction air stream. Traktory i sel'skokhozyaistvennye Mashiny 1:29–30

Vernik, R.S. and U.N. Zhapakova. 1986. Biology of seed germination in *Hippophae rhamnoides*. Uzbekskii Biologicheskii Zhurnal 5:38-40.

Wahlberg, K. and N. Jeppsson. 1990. Development of cultivars and growing techniques for sea buckthorn, black chokeberry, Lonicera, and Sorbus. Sveriges Lantb bruksuniversitet. Verksamhetsberattelse Balsgaard (Sweden) 1990; 1988–1989:80–93.

Wahlberg, K. and N. Jeppsson. 1992. Development of cultivars and growing techniques for sea buckthorn, black chokeberry, honeysuckle and rowan. Verksamhetsberaettelse Balsgaard (Sweden) 1992:86–100.

Wang, S. 1990. Studies on the chemical

components in fruits of *Hippophae rham-noides*. Forest Res. 3:98–102.

Wolf, D. and F. Wegert. 1993. Experience gained in the harvesting and utilization of sea buckthorn, p. 23–29. In: Cultivation and utilization of wild fruit crops. Bernhard Thalacker Veriag Gmbh & Co. (in German).

Xu, M. 1994. The medical research and exploitation of sea buckthorn. Hippophae 7:32–84 (in Chinese).

Yao, Y. and P.M.A. Tigerstedt. 1994. Genetic diversity in *Hippophae* L. and its use in plant breeding. Euphytica 77:165–169.

Yao, Y. and P.M.A. Tigerstedt. 1995. Geographical variation of growth rhythm, height, and hardiness and their relations in *Hippophae rhamnoides* J. Amer. Soc. Hort. Sci. 120:691–698.

Yao, Y., P.M.A. Tigerstedt, and P.Joy. 1992. Variation of vitamin C concentration and character correlation between and within natural sea buckthorn (*Hippophae rhamnoides L.*) populations. Acta Agr. Scand. 42:12–17.

Zhong, C., X. Zhang, and R. Shu. 1989. Clinical effects of cosmetics with sea buckthorn extracts, p. 322–324. In: Proc. Intl. Symp. Sea Buckthorn, Xian, China, Oct. 1989. The Secretariat of Intl. Symp. on Sea Buckthorn.

Zhou, Y., D. Ruan, B. Yang, and S. Wang. 1991. A study on vitamin C content of *Hippophae rhamnoides* fruit and its changing roles. Forest Res. 4:345–349.

