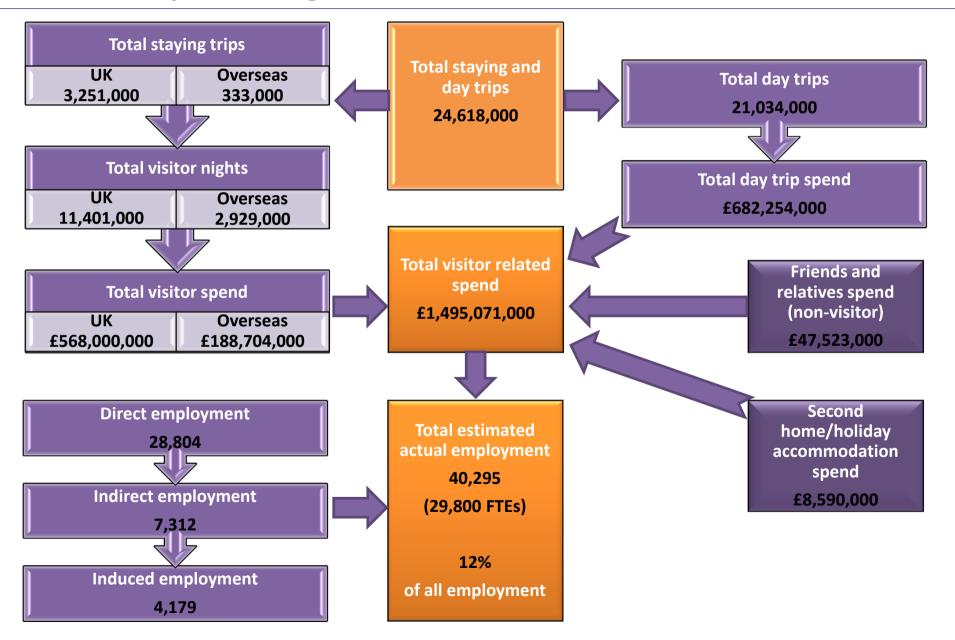
Value of Tourism 2011

Dorset

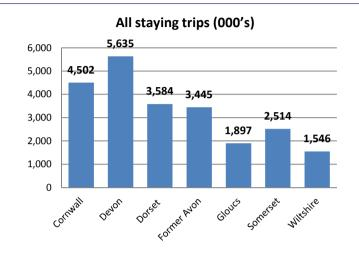


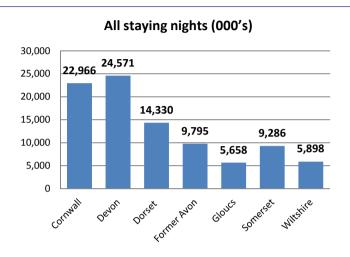


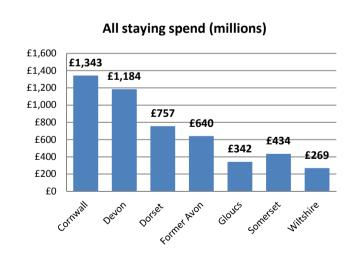
Dorset - Key facts at a glance



Dorset - Staying visits in the regional context







Area	Domestic trips (000's)	Overseas trips (000's)	Domestic nights (000's)	Overseas nights (000's)	Domestic spend (millions)	Overseas spend (millions)
Cornwall	4,200	302	20,730	2,236	£1,213	£130
Devon	5,210	425	20,850	3,721	£1,001	£183
Dorset	3,251	333	11,401	2,929	£568	£189
Former Avon	2,770	675	6,068	3,727	£423	£217
Gloucestershire	1,640	257	4,149	1,509	£252	£90
Somerset	2,300	214	7,970	1,316	£369	£65
Wiltshire	1,320	226	3,841	2,057	£197	£72

Dorset - Staying visits by accommodation type

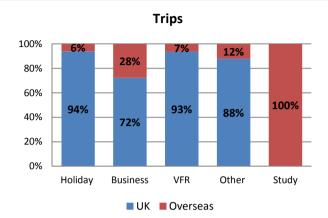
Domestic tourists	Trips	Nights	Spend
Serviced	1,258,000	3,184,000	£274,527,000
Self catering	268,000	1,536,000	£86,479,000
Touring caravans /tents	330,000	1,602,000	£45,576,000
Static vans/holiday centres	389,000	1,810,000	£70,512,000
Group/campus	11,000	21,000	£1,407,000
Paying guest in private homes	0	0	£0
Second homes	58,000	272,000	£8,701,000
Boat moorings	13,000	31,000	£2,416,000
Other	26,000	95,000	£1,736,000
Staying with friends and relatives	898,000	2,850,000	£76,646,000
Total	3,251,000	11,401,000	£568,000,000

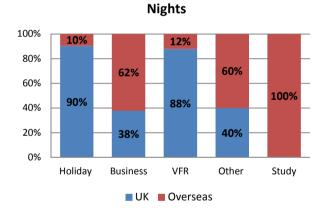
Overseas tourists	Trips	Nights	Spend
Serviced	152,000	636,000	£63,192,000
Self catering	15,000	191,000	£11,241,000
Touring caravans /tents	24,000	166,000	£6,338,000
Static vans/holiday centres	1,000	8,000	£612,000
Group/campus	2,000	37,000	£2,817,000
Paying guest in private homes	33,000	593,000	£50,658,000
Second homes	3,000	66,000	£5,119,000
Boat moorings	0	0	£0
Other	6,000	100,000	£5,581,000
Staying with friends and relatives	97,000	1,132,000	£43,146,000
Total	333,000	2,929,000	£188,704,000

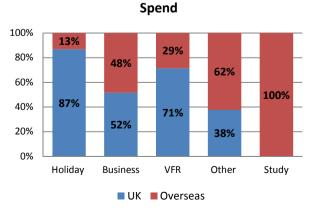
Dorset - Staying visits by purpose

Domestic tourists	Trips	Nights	Spend	
Holiday	2,449,000	9,558,000	£482,038,000	
Business	286,000	610,000	£41,915,000	
Visits to friends and relatives	445,000	1,066,000	£37,030,000	
Other	72,000	166,000	£7,017,000	
Study	0	0	£0	
Total	3,251,000	11,401,000	£568,000,000	

Overseas tourists	Trips	Nights	Spend	
Holiday	163,000	1,019,000	£72,799,000	
Business	110,000	1,006,000	£39,457,000	
Visits to friends and relatives	31,000	147,000	£14,820,000	
Other	10,000	249,000	£11,618,000	
Study	20,000	508,000	£50,010,000	
Total	333,000	2,929,000	£188,704,000	

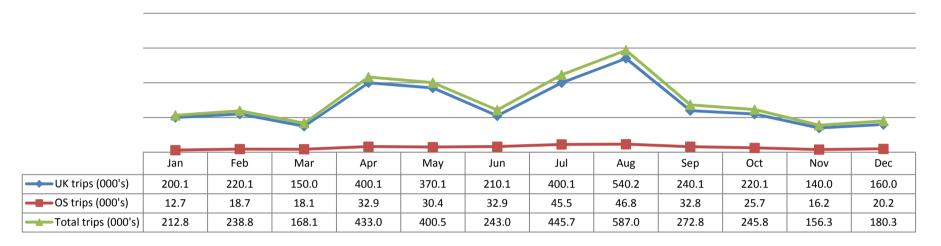




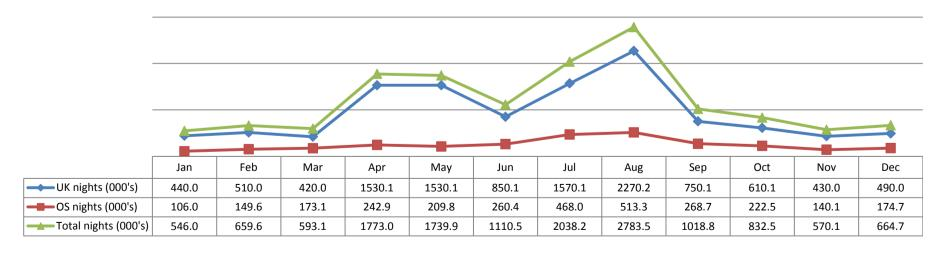


Dorset - Estimated seasonality of staying visits

Seasonality - trips



Seasonality - nights

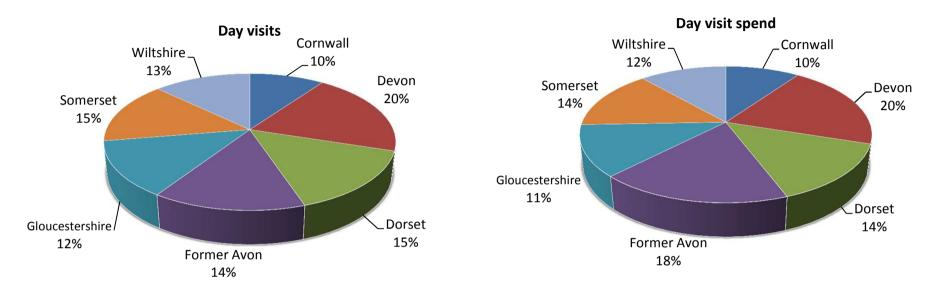


Dorset - Estimated seasonality of staying visits

Seasonality - spend



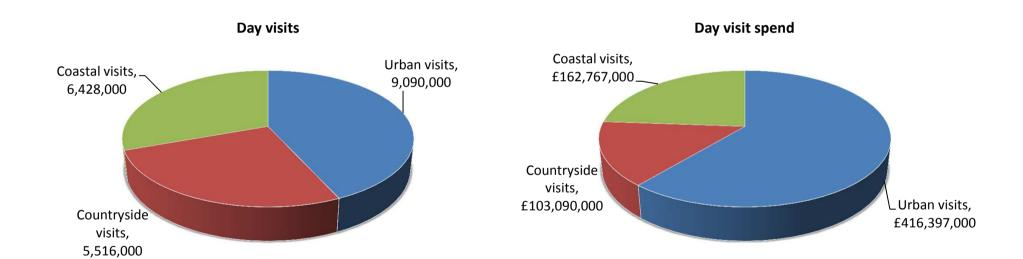
Dorset - Day visits in the regional context



Area	Day visits (millions)	Day visit spend (millions)
Cornwall	13.8	£468.3
Devon	28.4	£975.1
Dorset	21.0	£682.3
Former Avon	20.3	£867.0
Gloucestershire	18.5	£583.0
Somerset	20.9	£680.1
Wiltshire	18.1	£549.3

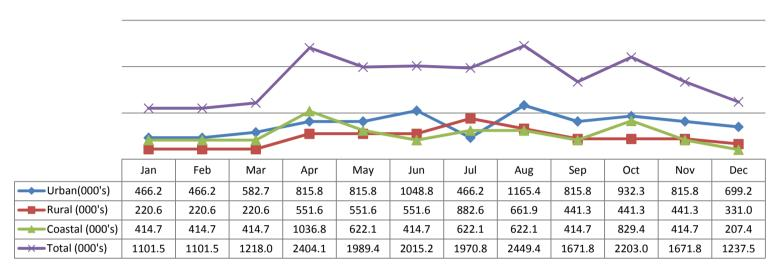
Dorset - Day visits by location

Total day visits	Total day visit spend
21,034,000	£682,254,000



Dorset - Estimated seasonality of day visits

Seasonality - day visits

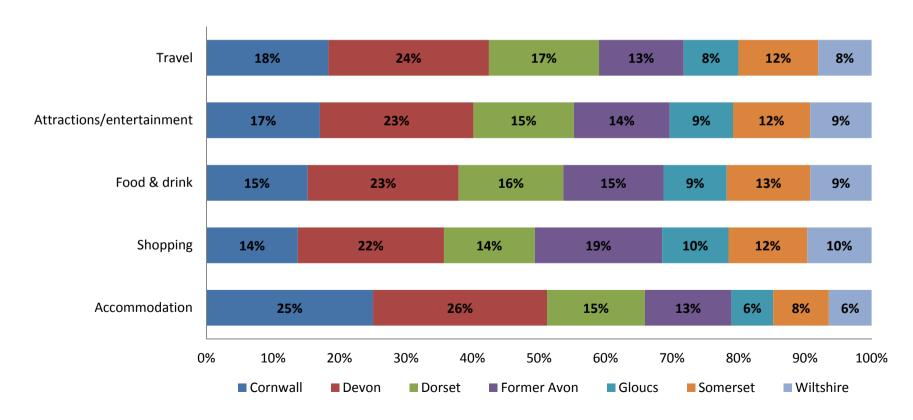


Seasonality - day visit spend



Dorset – Direct visitor expenditure by category in the regional context

South West	Accommodation	Shopping	Food & drink	Attractions/ entertainment	Travel	TOTAL
Spend	£1,646,962,000	£2,339,775,000	£2,847,358,000	£984,184,000	£1,284,980,000	£9,103,257,000
%	18%	26%	31%	11%	14%	100%



Dorset – Direct visitor expenditure by category



Accommodation

UK staying visitors
 Overseas staying visitors
 £210,521,000
 £61,540,000



Shopping

UK staying visitors
 Overseas staying visitors
 Day visitors
 £72,115,000
 £51,429,000
 £219,112,000



Food & drink

UK staying visitors
 Overseas staying visitors
 Day visitors
 £126,917,000
 £36,542,000
 £287,042,000



Attractions/entertainment

UK staying visitors
 Overseas staying visitors
 Day visitors
 £61,577,000
 £23,218,000
 £75,899,000



Travel

UK staying visitors
 Overseas staying visitors
 Day visitors
 £16,065,000
 £100,201,000

Dorset – Other visitor related expenditure by category



Second Homes £3,266,000



Boats £5,324,000

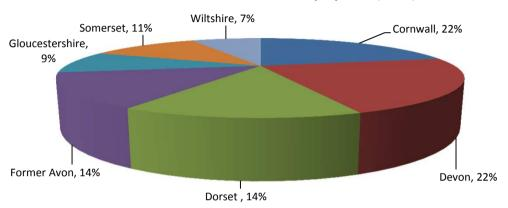


Visiting friends and relatives (non-visitor spend) £47,523,000

- Spend on second homes estimates cover rates, maintenance, and replacement of furniture and fittings.
- Spend on boats estimates cover berthing charges, servicing and maintenance and upgrading of equipment.
- Additional spending is incurred by friends and relatives as a result of people coming to stay with them.

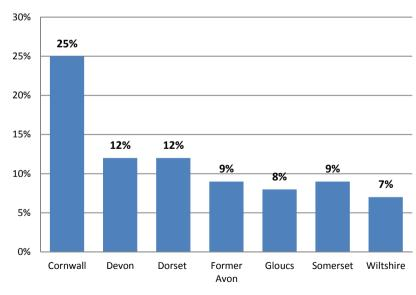
Dorset – Tourism related employment in the regional context

Distribution of tourism related employment (FTE's)



Area	Number of FTE's
Cornwall	45,017
Devon	46,452
Dorset	29,800
Former Avon	28,849
Gloucestershire	18,827
Somerset	23,444
Wiltshire	15,454

% of all employment



Dorset – Tourism related employment

Estimated actual employment

Direct 28,804 Indirect 7,312 Induced 4,179 Total 40,295

Full time equivalent employment (FTE's)

Direct 19,719 Indirect 6,414 Induced 3,666 Total 29,800

Direct employment in businesses in receipt of visitor expenditure (FTE's)	Staying visitor related	Day visitor related	Total
Accommodation	4,714	98	4,812
Retailing	1,163	2,063	3,227
Catering	2,469	4,337	6,806
Attractions/entertainment	1,603	1,480	3,083
Transport	478	424	901
Arising from non trip spend	891	0	891
Total Direct	11,317	8,403	19,719

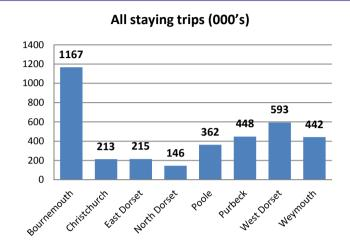
Value of Tourism 2011

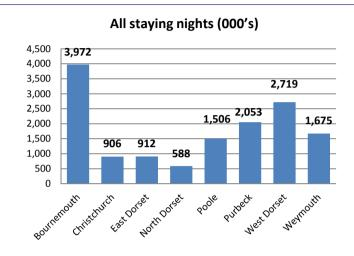
Bournemouth

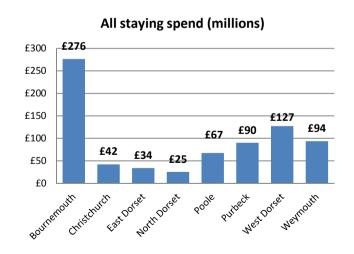
Key Facts					
1,167,000	Staying visitor trips				
3,972,000	Staying visitor nights				
£276,261,000	Staying visitor spend				
4,448,000	Day visits				
£171,100,000	Day visitor spend				
£447,361,000	Direct visitor spend				
£14,293,000	Other related spend				
£461,654,000	TOTAL VISITOR RELATED SPEND				
11,696	Estimated actual employment				
8,531	FTE employment				
15%	Proportion of all employment				



Bournemouth - Staying visits in the county context







Area	Domestic trips (000's)	Overseas trips (000's)	Domestic nights (000's)	Overseas nights (000's)	Domestic spend (millions)	Overseas spend (millions)
Bournemouth	1,051	116	2,940	1,032	£198	£78
Christchurch	197	16	740	166	£32	£10
East Dorset	195	20	707	205	£24	£10
North Dorset	132	14	447	141	£19	£7
Poole	328	34	1,145	361	£48	£19
Purbeck	419	29	1,790	263	£75	£15
West Dorset	522	71	2,213	506	£95	£33
Weymouth	408	34	1,420	255	£77	£17

Bournemouth - Staying visits by accommodation type

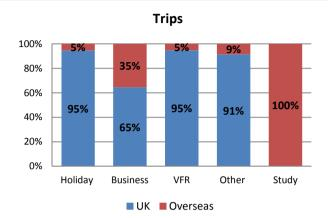
Domestic tourists	Trips	Nights	Spend
Serviced	763,000	1,930,000	£166,410,000
Self catering	26,000	149,000	£8,414,000
Touring caravans /tents	0	0	£0
Static vans/holiday centres	0	0	£0
Group/campus	0	1,000	£45,000
Paying guest in private homes	0	0	£0
Second homes	17,000	79,000	£2,513,000
Boat moorings	0	0	£0
Other	7,000	25,000	£461,000
Staying with friends and relatives	238,000	757,000	£20,345,000
Total	1,051,000	2,940,000	£198,187,000

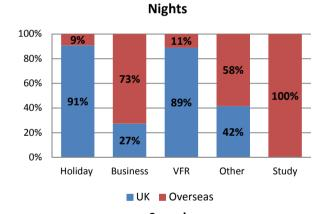
Overseas tourists	Trips	Nights	Spend
Serviced	65,000	274,000	£27,192,000
Self catering	1,000	16,000	£969,000
Touring caravans /tents	0	0	£0
Static vans/holiday centres	0	0	£0
Group/campus	0	1,000	£79,000
Paying guest in private homes	24,000	434,000	£37,067,000
Second homes	1,000	17,000	£1,309,000
Boat moorings	0	0	£0
Other	1,000	24,000	£1,312,000
Staying with friends and relatives	23,000	266,000	£10,145,000
Total	116,000	1,032,000	£78,074,000

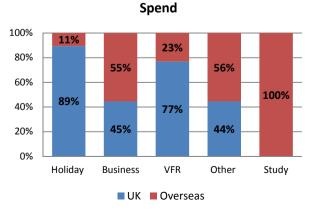
Bournemouth - Staying visits by purpose

Domestic tourists	Trips	Nights	Spend
Holiday	821,000	2,525,000	£171,987,000
Business	82,000	138,000	£12,775,000
Visits to friends and relatives	127,000	241,000	£11,286,000
Other	21,000	37,000	£2,139,000
Study	0	0	£0
Total	1,051,000	2,940,000	£198,187,000

Overseas tourists	Trips	Nights	Spend
Holiday	47,000	257,000	£20,328,000
Business	45,000	365,000	£15,889,000
Visits to friends and relatives	7,000	30,000	£3,407,000
Other	2,000	52,000	£2,671,000
Study	15,000	328,000	£35,779,000
Total	116,000	1,032,000	£78,074,000

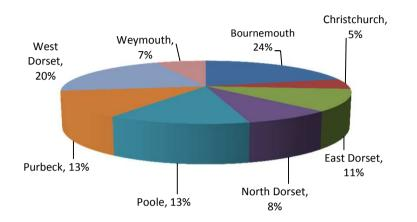




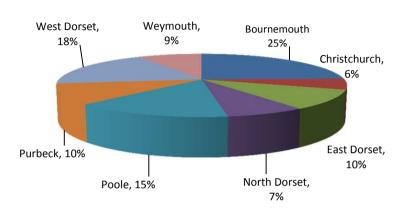


Bournemouth - Day visits in the county context

All day visits



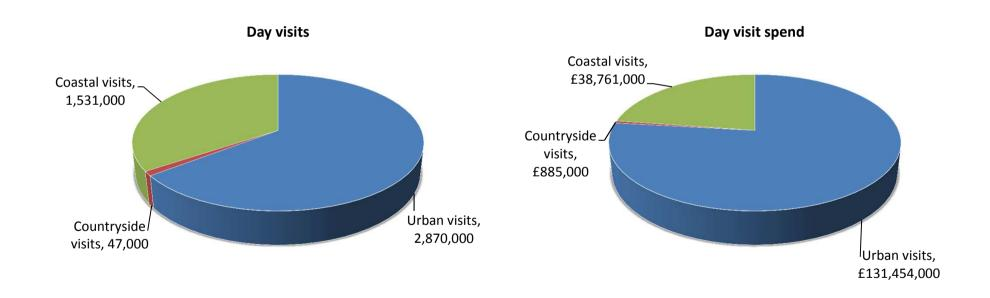
All day visit spend



Area	Day visits (millions)	Day visit spend (millions)
Bournemouth	4.4	£171.1
Christchurch	1.1	£38.7
East Dorset	2.4	£69.2
North Dorset	1.8	£51.9
Poole	2.8	£102.9
Purbeck	2.8	£72.6
West Dorset	4.3	£128.4
Weymouth	1.4	£60.2

Bournemouth - Day visits by location

Total day visits	Total day visit spend
4,448,000	£171,100,000



Bournemouth – Direct visitor expenditure by category



Accommodation

UK staying visitors £73,792,000Overseas staying visitors £24,915,000



Shopping

UK staying visitors
Overseas staying visitors
Day visitors
£25,390,000
£21,867,000
£61,887,000



Food & drink

UK staying visitors
Overseas staying visitors
Day visitors
£44,115,000
£13,847,000
£69,337,000



Attractions/entertainment

UK staying visitors
 Overseas staying visitors
 Day visitors
 £21,562,000
 £11,371,000
 £16,922,000



Travel

UK staying visitors
 Overseas staying visitors
 Day visitors
 £33,478,000
 £6,073,000
 £22,953,000

Bournemouth – Other visitor related expenditure by category



Second Homes £836,000



Boats £0



Visiting friends and relatives (non-visitor spend) £13,457,000

- Spend on second homes estimates cover rates, maintenance, and replacement of furniture and fittings.
- Spend on boats estimates cover berthing charges, servicing and maintenance and upgrading of equipment.
- Additional spending is incurred by friends and relatives as a result of people coming to stay with them.

Bournemouth – Tourism related employment

Estimated actual employment

Direct 8,926 Indirect 2,087 Induced 683 Total 11,696

Full time equivalent employment (FTE's)

Direct 6,101

Indirect 1,830 Induced 599 Total 8,531

Direct employment in businesses in receipt of visitor expenditure (FTE's)	Staying visitor related	Day visitor related	Total
Accommodation	1,702	24	1,725
Retailing	442	580	1,022
Catering	872	1,043	1,914
Attractions/entertainment	618	332	950
Transport	166	97	263
Arising from non trip spend	227	0	227
Total Direct	4,026	2,075	6,101

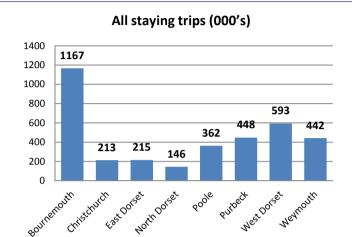
Value of Tourism 2011

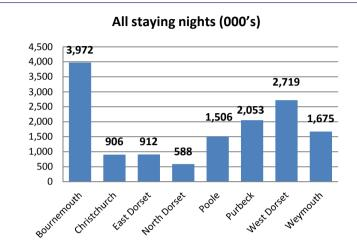
Christchurch


Key Facts				
213,000	Staying visitor trips			
906,000	Staying visitor nights			
£42,265,000	Staying visitor spend			
1,098,000	Day visits			
£38,666,000	Day visitor spend			
£80,931,000	Direct visitor spend			
£3,390,000	Other related spend			
£84,321,000	TOTAL VISITOR RELATED SPEND			
2,020	Estimated actual employment			
1,478	FTE employment			
11%	Proportion of all employment			



Christchurch - Staying visits in the county context







Area	Domestic trips (000's)	Overseas trips (000's)	Domestic nights (000's)	Overseas nights (000's)	Domestic spend (millions)	Overseas spend (millions)
Bournemouth	1,051	116	2,940	1,032	£198	£78
Christchurch	197	16	740	166	£32	£10
East Dorset	195	20	707	205	£24	£10
North Dorset	132	14	447	141	£19	£7
Poole	328	34	1,145	361	£48	£19
Purbeck	419	29	1,790	263	£75	£15
West Dorset	522	71	2,213	506	£95	£33
Weymouth	408	34	1,420	255	£77	£17

Christchurch - Staying visits by accommodation type

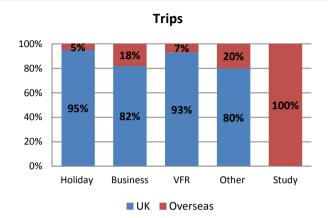
Domestic tourists	Trips	Nights	Spend
Serviced	47,000	120,000	£10,326,000
Self catering	6,000	33,000	£1,858,000
Touring caravans /tents	12,000	59,000	£1,671,000
Static vans/holiday centres	67,000	313,000	£12,191,000
Group/campus	0	0	£0
Paying guest in private homes	0	0	£0
Second homes	6,000	27,000	£850,000
Boat moorings	1,000	1,000	£113,000
Other	2,000	6,000	£110,000
Staying with friends and relatives	57,000	181,000	£4,870,000
Total	197,000	740,000	£31,989,000

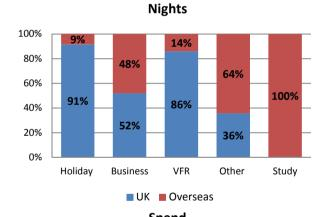
Overseas tourists	Trips	Nights	Spend
Serviced	5,000	23,000	£2,239,000
Self catering	0	4,000	£244,000
Touring caravans /tents	1,000	6,000	£232,000
Static vans/holiday centres	0	1,000	£106,000
Group/campus	0	0	£0
Paying guest in private homes	2,000	43,000	£3,707,000
Second homes	0	7,000	£523,000
Boat moorings	0	0	£0
Other	0	7,000	£369,000
Staying with friends and relatives	6,000	75,000	£2,855,000
Total	16,000	166,000	£10,276,000

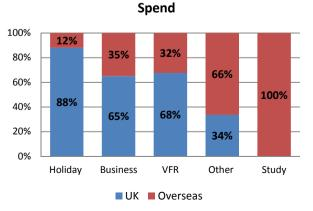
Christchurch - Staying visits by purpose

Domestic tourists	Trips	Nights	Spend
Holiday	149,000	622,000	£27,168,000
Business	18,000	41,000	£2,436,000
Visits to friends and relatives	26,000	67,000	£2,006,000
Other	4,000	10,000	£380,000
Study	0	0	£0
Total	197,000	740,000	£31,989,000

Overseas tourists	Trips	Nights	Spend
Holiday	8,000	58,000	£3,686,000
Business	4,000	38,000	£1,307,000
Visits to friends and relatives	2,000	11,000	£958,000
Other	1,000	18,000	£751,000
Study	1,000	41,000	£3,574,000
Total	16,000	166,000	£10,276,000

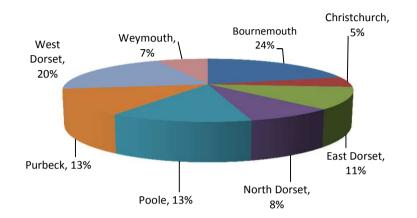




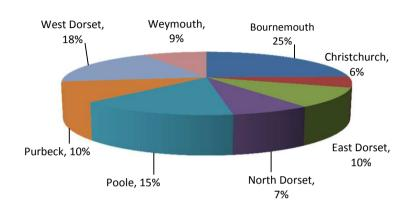


Christchurch - Day visits in the county context

All day visits



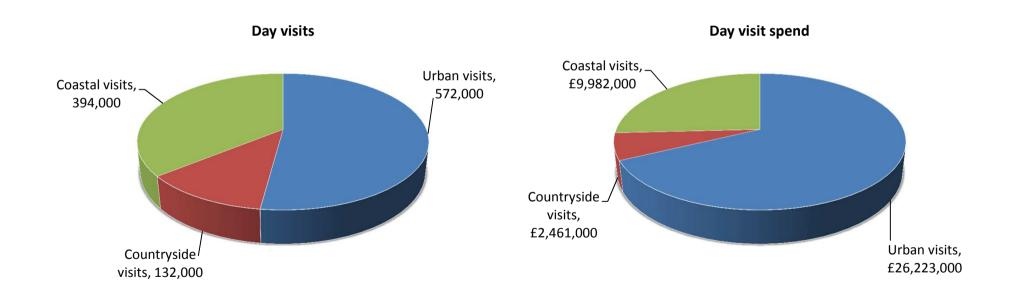
All day visit spend



Area	Day visits (millions)	Day visit spend (millions)
Bournemouth	4.4	£171.1
Christchurch	1.1	£38.7
East Dorset	2.4	£69.2
North Dorset	1.8	£51.9
Poole	2.8	£102.9
Purbeck	2.8	£72.6
West Dorset	4.3	£128.4
Weymouth	1.4	£60.2

Christchurch - Day visits by location

Total day visits	Total day visit spend
1,098,000	£38,666,000



Christchurch – Direct visitor expenditure by category



Accommodation

UK staying visitors
 Overseas staying visitors
 £11,879,000
 £3,150,000



Shopping

UK staying visitors
 Overseas staying visitors
 Day visitors
 £4,055,000
 £2,961,000
 £13,006,000



Food & drink

UK staying visitors
 Overseas staying visitors
 Day visitors
 £7,142,000
 £1,926,000
 £16,063,000



Attractions/entertainment

UK staying visitors
 Overseas staying visitors
 Day visitors
 £3,461,000
 £1,402,000
 £4,026,000



Travel

UK staying visitors
 Overseas staying visitors
 Day visitors
 £5,452,000
 £837,000
 £5,572,000

Christchurch – Other visitor related expenditure by category



Second Homes £334,000



Boats £250,000



Visiting friends and relatives (non-visitor spend) £2,806,000

- Spend on second homes estimates cover rates, maintenance, and replacement of furniture and fittings.
- Spend on boats estimates cover berthing charges, servicing and maintenance and upgrading of equipment.
- Additional spending is incurred by friends and relatives as a result of people coming to stay with them.

Christchurch – Tourism related employment

Estimated actual employment

Direct 1,533 Indirect 352 Induced 135 Total 2,020

Full time equivalent employment (FTE's)

Direct 1,051 Indirect 309 Induced 118 Total 1,478

Direct employment in businesses in receipt of visitor expenditure (FTE's)	Staying visitor related	Day visitor related	Total
Accommodation	246	5	251
Retailing	62	116	178
Catering	129	229	359
Attractions/entertainment	87	75	161
Transport	25	22	47
Arising from non trip spend	54	0	54
Total Direct	604	447	1,051

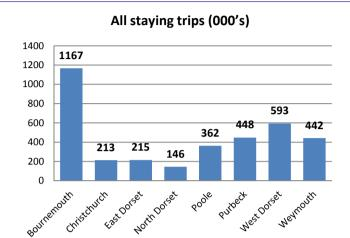
Value of Tourism 2011

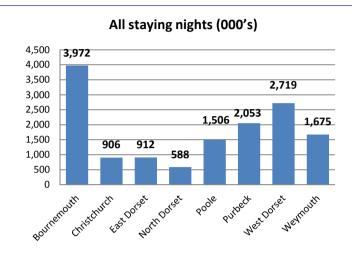
East Dorset

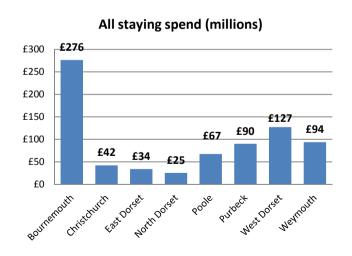
Key Facts				
215,000	Staying visitor trips			
912,000	Staying visitor nights			
£34,080,000	Staying visitor spend			
2,369,000	Day visits			
£69,159,000	Day visitor spend			
£103,239,000	Direct visitor spend			
£5,305,000	Other related spend			
£108,544,000	TOTAL VISITOR RELATED SPEND			
2,445	Estimated actual employment			
1,743	FTE employment			
6%	Proportion of all employment			



East Dorset - Staying visits in the county context







Area	Domestic trips (000's)	Overseas trips (000's)	Domestic nights (000's)	Overseas nights (000's)	Domestic spend (millions)	Overseas spend (millions)
Bournemouth	1,051	116	2,940	1,032	£198	£78
Christchurch	197	16	740	166	£32	£10
East Dorset	195	20	707	205	£24	£10
North Dorset	132	14	447	141	£19	£7
Poole	328	34	1,145	361	£48	£19
Purbeck	419	29	1,790	263	£75	£15
West Dorset	522	71	2,213	506	£95	£33
Weymouth	408	34	1,420	255	£77	£17

East Dorset - Staying visits by accommodation type

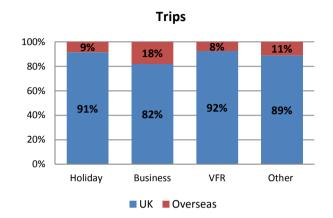
Domestic tourists	Trips	Nights	Spend
Serviced	25,000	63,000	£5,412,000
Self catering	5,000	29,000	£1,611,000
Touring caravans /tents	42,000	206,000	£5,854,000
Static vans/holiday centres	12,000	55,000	£2,125,000
Group/campus	0	0	£0
Paying guest in private homes	0	0	£0
Second homes	2,000	8,000	£244,000
Boat moorings	0	0	£0
Other	3,000	11,000	£205,000
Staying with friends and relatives	106,000	336,000	£9,040,000
Total	195,000	707,000	£24,491,000

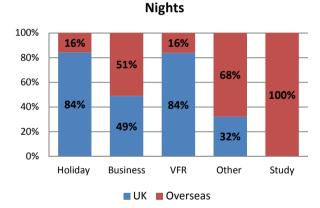
Overseas tourists	Trips	Nights	Spend
Serviced	3,000	12,000	£1,174,000
Self catering	0	4,000	£212,000
Touring caravans /tents	3,000	21,000	£814,000
Static vans/holiday centres	0	0	£18,000
Group/campus	0	0	£0
Paying guest in private homes	1,000	14,000	£1,236,000
Second homes	0	2,000	£150,000
Boat moorings	0	0	£0
Other	1,000	12,000	£685,000
Staying with friends and relatives	12,000	139,000	£5,299,000
Total	20,000	205,000	£9,589,000

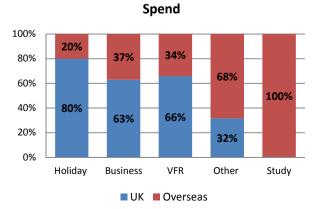
East Dorset - Staying visits by purpose

Domestic tourists	Trips	Nights	Spend
Holiday	129,000	541,000	£19,705,000
Business	9,000	22,000	£1,071,000
Visits to friends and relatives	48,000	125,000	£3,124,000
Other	8,000	19,000	£592,000
Study	0	0	£0
Total	195,000	707,000	£24,491,000

Overseas tourists	Trips	Nights	Spend
Holiday	12,000	101,000	£4,956,000
Business	2,000	23,000	£629,000
Visits to friends and relatives	4,000	24,000	£1,631,000
Other	1,000	40,000	£1,279,000
Study	0	16,000	£1,093,000
Total	20,000	205,000	£9,589,000

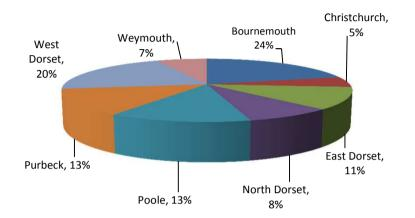




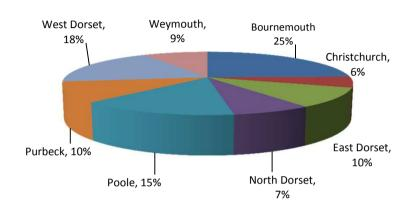


East Dorset - Day visits in the county context

All day visits



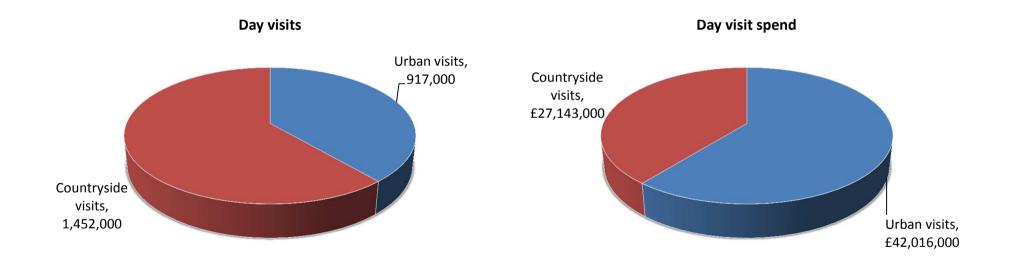
All day visit spend



Area	Day visits (millions)	Day visit spend (millions)
Bournemouth	4.4	£171.1
Christchurch	1.1	£38.7
East Dorset	2.4	£69.2
North Dorset	1.8	£51.9
Poole	2.8	£102.9
Purbeck	2.8	£72.6
West Dorset	4.3	£128.4
Weymouth	1.4	£60.2

East Dorset - Day visits by location

Total day visits	Total day visit spend
2,369,000	£69,159,000



East Dorset – Direct visitor expenditure by category



Accommodation

UK staying visitors £8,675,000Overseas staying visitors £2,864,000



Shopping

UK staying visitors
Overseas staying visitors
Day visitors
£3,187,000
£2,786,000
£23,638,000



Food & drink

UK staying visitors
 Overseas staying visitors
 Day visitors
 £5,591,000
 £1,985,000
 £28,215,000



Attractions/entertainment

UK staying visitors
 Overseas staying visitors
 Day visitors
 £2,748,000
 £1,093,000
 £8,928,000



Travel

UK staying visitors
 Overseas staying visitors
 Day visitors
 £4,291,000
 £860,000
 £8,377,000

East Dorset – Other visitor related expenditure by category



Second Homes £96,000



Boats £0



Visiting friends and relatives (non-visitor spend) £5,209,000

- Spend on second homes estimates cover rates, maintenance, and replacement of furniture and fittings.
- Spend on boats estimates cover berthing charges, servicing and maintenance and upgrading of equipment.
- Additional spending is incurred by friends and relatives as a result of people coming to stay with them.

East Dorset – Tourism related employment

Estimated actual employment

Direct 2,106 Indirect 290 Induced 49 Total 2,445

Full time equivalent employment (FTE's)

Direct 1,445 Indirect 255 Induced 43 Total 1,743

Direct employment in businesses in receipt of visitor expenditure (FTE's)	Staying visitor related	Day visitor related	Total
Accommodation	205	10	214
Retailing	57	227	285
Catering	117	436	553
Attractions/entertainment	74	176	251
Transport	22	36	58
Arising from non trip spend	84	0	84
Total Direct	560	886	1,445

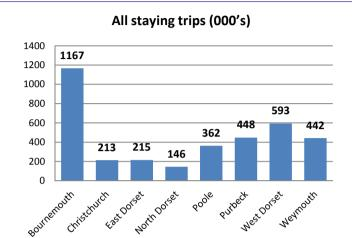
Value of Tourism 2011

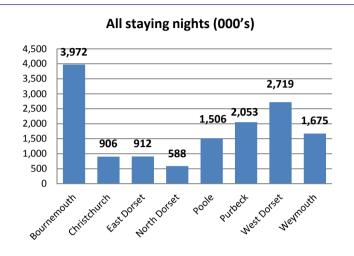
North Dorset

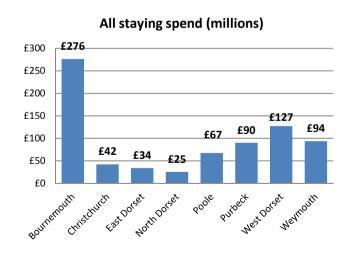
Key Facts			
146,000	Staying visitor trips		
588,000	Staying visitor nights		
£25,287,000	Staying visitor spend		
1,757,000	Day visits		
£51,915,000	Day visitor spend		
£77,202,000	Direct visitor spend		
£4,054,000	Other related spend		
£81,256,000	TOTAL VISITOR RELATED SPEND		
2,086	Estimated actual employment		
1,479	FTE employment		
7%	Proportion of all employment		



North Dorset - Staying visits in the county context







Area	Domestic trips (000's)	Overseas trips (000's)	Domestic nights (000's)	Overseas nights (000's)	Domestic spend (millions)	Overseas spend (millions)
Bournemouth	1,051	116	2,940	1,032	£198	£78
Christchurch	197	16	740	166	£32	£10
East Dorset	195	20	707	205	£24	£10
North Dorset	132	14	447	141	£19	£7
Poole	328	34	1,145	361	£48	£19
Purbeck	419	29	1,790	263	£75	£15
West Dorset	522	71	2,213	506	£95	£33
Weymouth	408	34	1,420	255	£77	£17

North Dorset - Staying visits by accommodation type

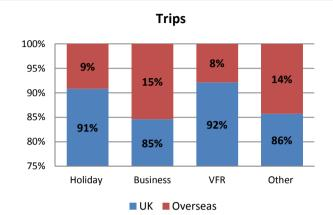
Domestic tourists	Trips	Nights	Spend
Serviced	30,000	75,000	£6,465,000
Self catering	12,000	67,000	£3,760,000
Touring caravans /tents	7,000	32,000	£899,000
Static vans/holiday centres	0	0	£0
Group/campus	0	0	£0
Paying guest in private homes	0	0	£0
Second homes	4,000	19,000	£622,000
Boat moorings	0	0	£0
Other	2,000	8,000	£150,000
Staying with friends and relatives	77,000	246,000	£6,610,000
Total	132,000	447,000	£18,506,000

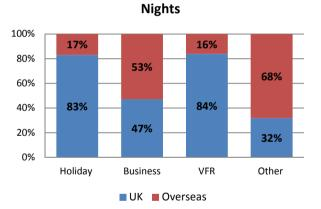
Overseas tourists	Trips	Nights	Spend
Serviced	3,000	14,000	£1,402,000
Self catering	1,000	8,000	£495,000
Touring caravans /tents	0	3,000	£125,000
Static vans/holiday centres	0	0	£0
Group/campus	0	0	£0
Paying guest in private homes	0	0	£0
Second homes	0	5,000	£383,000
Boat moorings	0	0	£0
Other	1,000	9,000	£501,000
Staying with friends and relatives	9,000	102,000	£3,875,000
Total	14,000	141,000	£6,781,000

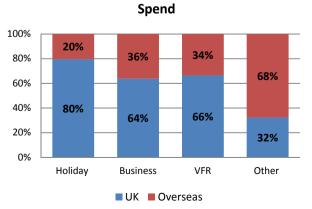
North Dorset - Staying visits by purpose

Domestic tourists	Trips	Nights	Spend
Holiday	79,000	321,000	£13,918,000
Business	11,000	25,000	£1,469,000
Visits to friends and relatives	35,000	88,000	£2,622,000
Other	6,000	14,000	£497,000
Study	0	0	£0
Total	132,000	447,000	£18,506,000

Overseas tourists	Trips	Nights	Spend
Holiday	8,000	66,000	£3,579,000
Business	2,000	28,000	£835,000
Visits to friends and relatives	3,000	17,000	£1,327,000
Other	1,000	30,000	£1,040,000
Study	0	0	£0
Total	14,000	141,000	£6,781,000

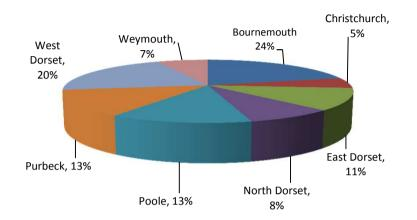




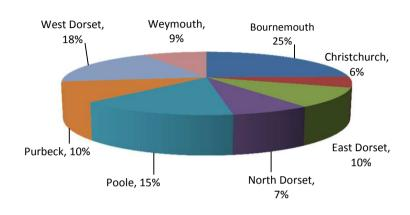


North Dorset - Day visits in the county context

All day visits



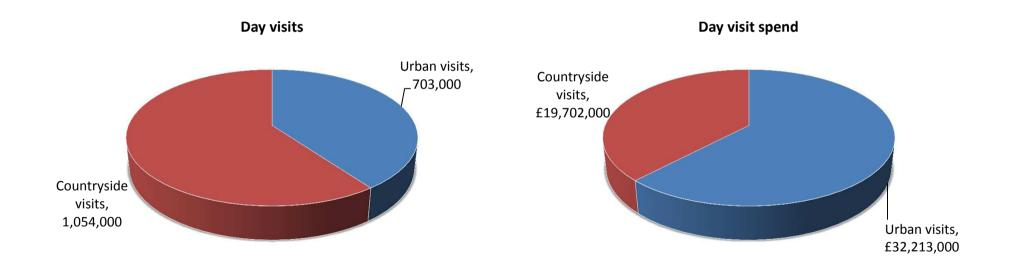
All day visit spend



Area	Day visits (millions)	Day visit spend (millions)
Bournemouth	4.4	£171.1
Christchurch	1.1	£38.7
East Dorset	2.4	£69.2
North Dorset	1.8	£51.9
Poole	2.8	£102.9
Purbeck	2.8	£72.6
West Dorset	4.3	£128.4
Weymouth	1.4	£60.2

North Dorset - Day visits by location

Total day visits	Total day visit spend
1,757,000	£51,915,000



North Dorset – Direct visitor expenditure by category



Accommodation

UK staying visitors £6,514,000Overseas staying visitors £2,091,000



Shopping

UK staying visitors
 Overseas staying visitors
 Day visitors
 £2,374,000
 £1,899,000
 £17,913,000



Food & drink

UK staying visitors
 Overseas staying visitors
 Day visitors
 £4,257,000
 £1,457,000
 £21,117,000



Attractions/entertainment

UK staying visitors
 Overseas staying visitors
 Day visitors
 £2,040,000
 £696,000
 £6,646,000



Travel

UK staying visitors
 Overseas staying visitors
 Day visitors
 £638,000
 £6,240,000

North Dorset – Other visitor related expenditure by category



Second Homes £245,000



Boats £0



Visiting friends and relatives (non-visitor spend) £3,809,000

- Spend on second homes estimates cover rates, maintenance, and replacement of furniture and fittings.
- Spend on boats estimates cover berthing charges, servicing and maintenance and upgrading of equipment.
- Additional spending is incurred by friends and relatives as a result of people coming to stay with them.

North Dorset – Tourism related employment

Estimated actual employment

Direct 1,829 Indirect 217 Induced 41 Total 2,086

Full time equivalent employment (FTE's)

Direct 1,253 Indirect 190 Induced 36 Total 1,479

Direct employment in businesses in receipt of visitor expenditure (FTE's)	ses in receipt of Staying visitor related Day visitor related		Total
Accommodation	178	9	187
Retailing	48	202	250
Catering	103	381	485
Attractions/entertainment	62	154	216
Transport	20	32	52
Arising from non trip spend	64	0	64
Total Direct	476	777	1,253


Value of Tourism 2011

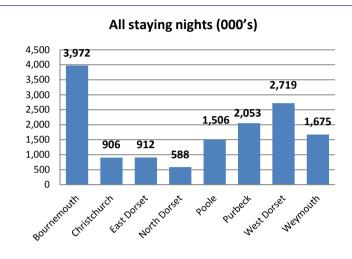
Poole


Key Facts				
362,000	Staying visitor trips			
1,506,000	Staying visitor nights			
£67,452,000	Staying visitor spend			
2,783,000	Day visits			
£102,870,000	Day visitor spend			
£170,322,000	Direct visitor spend			
£11,900,000	Other related spend			
£182,222,000	TOTAL VISITOR RELATED SPEND			
3,979	Estimated actual employment			
2,924	FTE employment			
6%	Proportion of all employment			



Poole - Staying visits in the county context







Area	Domestic trips (000's)	Overseas trips (000's)	Domestic nights (000's)	Overseas nights (000's)	Domestic spend (millions)	Overseas spend (millions)
Bournemouth	1,051	116	2,940	1,032	£198	£78
Christchurch	197	16	740	166	£32	£10
East Dorset	195	20	707	205	£24	£10
North Dorset	132	14	447	141	£19	£7
Poole	328	34	1,145	361	£48	£19
Purbeck	419	29	1,790	263	£75	£15
West Dorset	522	71	2,213	506	£95	£33
Weymouth	408	34	1,420	255	£77	£17

Poole - Staying visits by accommodation type

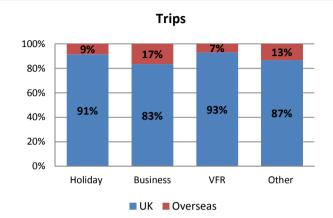
Domestic tourists	Trips	Nights	Spend
Serviced	65,000	166,000	£14,276,000
Self catering	31,000	175,000	£9,870,000
Touring caravans /tents	12,000	58,000	£1,661,000
Static vans/holiday centres	27,000	126,000	£4,926,000
Group/campus	1,000	2,000	£139,000
Paying guest in private homes	0	0	£0
Second homes	8,000	37,000	£1,186,000
Boat moorings	7,000	17,000	£1,363,000
Other	5,000	18,000	£331,000
Staying with friends and relatives	171,000	544,000	£14,631,000
Total	328,000	1,145,000	£48,383,000

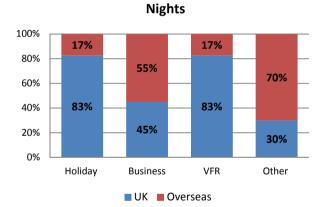
Overseas tourists	Trips	Nights	Spend
Serviced	7,000	31,000	£3,096,000
Self catering	2,000	22,000	£1,299,000
Touring caravans /tents	1,000	6,000	£231,000
Static vans/holiday centres	0	1,000	£43,000
Group/campus	0	4,000	£278,000
Paying guest in private homes	2,000	43,000	£3,707,000
Second homes	0	9,000	£730,000
Boat moorings	0	0	£0
Other	1,000	20,000	£1,109,000
Staying with friends and relatives	19,000	225,000	£8,576,000
Total	34,000	361,000	£19,069,000

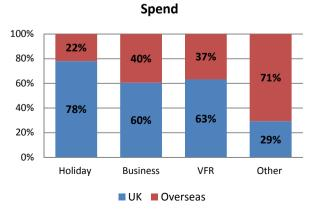
Poole - Staying visits by purpose

Domestic tourists	Trips	Nights	Spend
Holiday	212,000	863,000	£38,019,000
Business	25,000	55,000	£3,313,000
Visits to friends and relatives	78,000	195,000	£5,927,000
Other	13,000	30,000	£1,123,000
Study	0	0	£0
Total	328,000	1,145,000	£48,383,000

Overseas tourists	Trips	Nights	Spend
Holiday	20,000	182,000	£10,736,000
Business	5,000	67,000	£2,170,000
Visits to friends and relatives	6,000	41,000	£3,455,000
Other	2,000	70,000	£2,708,000
Study	0	0	£0
Total	34,000	361,000	£19,069,000

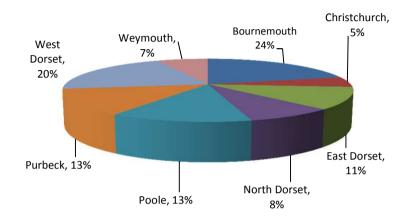




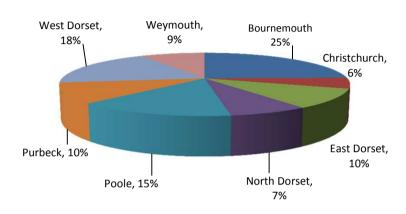


Poole - Day visits in the county context

All day visits



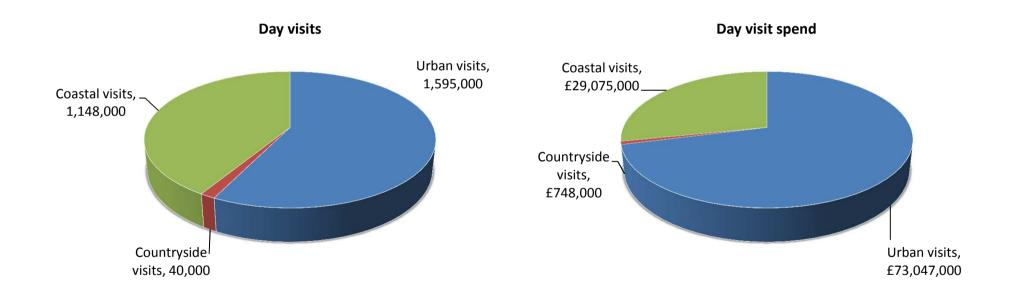
All day visit spend



Area	Day visits (millions)	Day visit spend (millions)
Bournemouth	4.4	£171.1
Christchurch	1.1	£38.7
East Dorset	2.4	£69.2
North Dorset	1.8	£51.9
Poole	2.8	£102.9
Purbeck	2.8	£72.6
West Dorset	4.3	£128.4
Weymouth	1.4	£60.2

Poole - Day visits by location

Total day visits	Total day visit spend
2,783,000	£102,870,000



Poole – Direct visitor expenditure by category



Accommodation

UK staying visitors
 Overseas staying visitors
 £17,241,000
 £5,921,000



Shopping

UK staying visitors
 Overseas staying visitors
 Day visitors
 £6,218,000
 £5,336,000
 £35,197,000



Food & drink

UK staying visitors
 Overseas staying visitors
 Day visitors
 £11,043,000
 £4,111,000
 £42,564,000



Attractions/entertainment

UK staying visitors
 Overseas staying visitors
 Day visitors
 £5,341,000
 £1,903,000
 £10,249,000



Travel

UK staying visitors
 Overseas staying visitors
 Day visitors
 £8,541,000
 £1,798,000
 £14,860,000

Poole – Other visitor related expenditure by category



Second Homes £466,000



Boats £3,004,000



Visiting friends and relatives (non-visitor spend) £8,430,000

- Spend on second homes estimates cover rates, maintenance, and replacement of furniture and fittings.
- Spend on boats estimates cover berthing charges, servicing and maintenance and upgrading of equipment.
- Additional spending is incurred by friends and relatives as a result of people coming to stay with them.

Poole – Tourism related employment

Estimated actual employment

Direct 3,040 Indirect 741 Induced 197 Total 3,979

Full time equivalent employment (FTE's)

Direct 2,101

Indirect 650 Induced 173 Total 2,924

Direct employment in businesses in receipt of Staying visitor related Day visitor related Total visitor expenditure (FTE's) Accommodation 353 13 366 Retailing 96 291 387 Catering 201 566 767 Attractions/entertainment 298 121 177 Transport 38 55 94 Arising from non trip spend 189 189 0 **Total Direct** 998 1,102 2,101

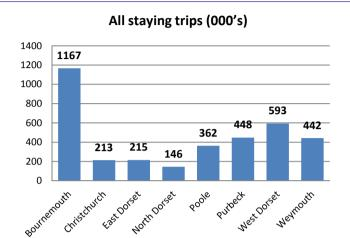
Value of Tourism 2011

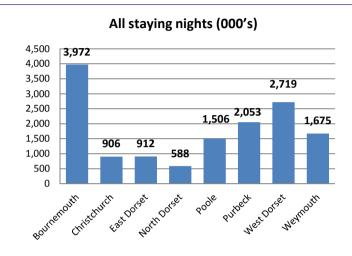
Purbeck


Key Facts				
448,000	Staying visitor trips			
2,053,000	Staying visitor nights			
£90,075,000	Staying visitor spend			
2,832,000	Day visits			
£72,647,000	Day visitor spend			
£162,722,000	Direct visitor spend			
£3,502,000	Other related spend			
£166,224,000	TOTAL VISITOR RELATED SPEND			
3,562	Estimated actual employment			
2,545	FTE employment			
17%	Proportion of all employment			



Purbeck - Staying visits in the county context







Area	Domestic trips (000's)	Overseas trips (000's)	Domestic nights (000's)	Overseas nights (000's)	Domestic spend (millions)	Overseas spend (millions)
Bournemouth	1,051	116	2,940	1,032	£198	£78
Christchurch	197	16	740	166	£32	£10
East Dorset	195	20	707	205	£24	£10
North Dorset	132	14	447	141	£19	£7
Poole	328	34	1,145	361	£48	£19
Purbeck	419	29	1,790	263	£75	£15
West Dorset	522	71	2,213	506	£95	£33
Weymouth	408	34	1,420	255	£77	£17

Purbeck - Staying visits by accommodation type

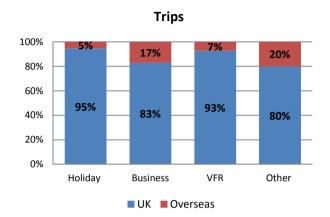
Domestic tourists	Trips	Nights	Spend
Serviced	64,000	162,000	£13,998,000
Self catering	56,000	322,000	£18,129,000
Touring caravans /tents	118,000	575,000	£16,353,000
Static vans/holiday centres	107,000	496,000	£19,308,000
Group/campus	8,000	16,000	£1,056,000
Paying guest in private homes	0	0	£0
Second homes	8,000	39,000	£1,251,000
Boat moorings	1,000	2,000	£150,000
Other	2,000	6,000	£105,000
Staying with friends and relatives	55,000	173,000	£4,654,000
Total	419,000	1,790,000	£75,003,000

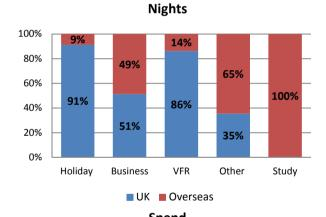
Overseas tourists	Trips	Nights	Spend
Serviced	7,000	31,000	£3,036,000
Self catering	3,000	41,000	£2,385,000
Touring caravans /tents	9,000	60,000	£2,274,000
Static vans/holiday centres	0	2,000	£168,000
Group/campus	2,000	28,000	£2,123,000
Paying guest in private homes	1,000	14,000	£1,236,000
Second homes	0	10,000	£770,000
Boat moorings	0	0	£0
Other	0	6,000	£353,000
Staying with friends and relatives	6,000	72,000	£2,728,000
Total	29,000	263,000	£15,072,000

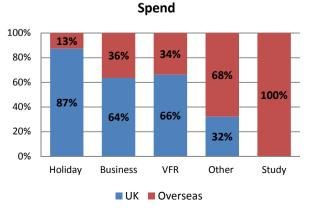
Purbeck - Staying visits by purpose

Domestic tourists	Trips	Nights	Spend
Holiday	366,000	1,650,000	£69,199,000
Business	24,000	60,000	£3,434,000
Visits to friends and relatives	25,000	69,000	£1,993,000
Other	4,000	11,000	£378,000
Study	0	0	£0
Total	419,000	1,790,000	£75,003,000

Overseas tourists	Trips	Nights	Spend
Holiday	21,000	159,000	£9,968,000
Business	5,000	57,000	£1,968,000
Visits to friends and relatives	2,000	11,000	£1,016,000
Other	1,000	20,000	£797,000
Study	0	15,000	£1,323,000
Total	29,000	263,000	£15,072,000

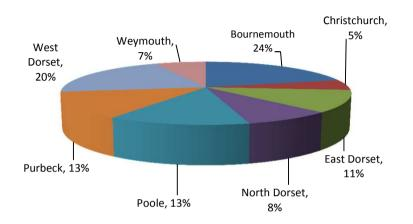







Purbeck - Day visits in the county context

All day visits



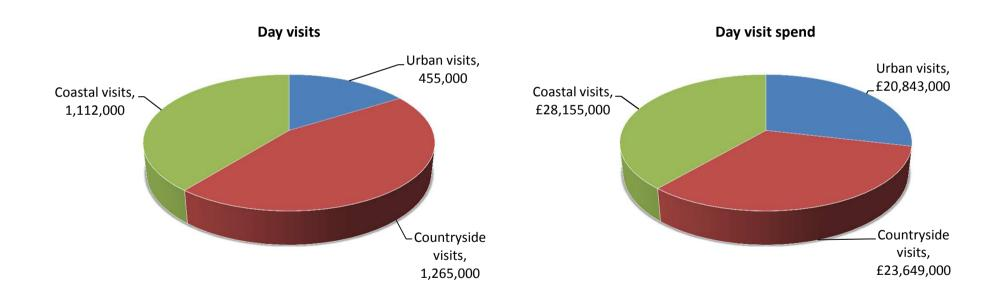
All day visit spend



Area	Day visits (millions)	Day visit spend (millions)
Bournemouth	4.4	£171.1
Christchurch	1.1	£38.7
East Dorset	2.4	£69.2
North Dorset	1.8	£51.9
Poole	2.8	£102.9
Purbeck	2.8	£72.6
West Dorset	4.3	£128.4
Weymouth	1.4	£60.2

Purbeck - Day visits by location

Total day visits	Total day visit spend
2,832,000	£72,647,000



Purbeck – Direct visitor expenditure by category



Accommodation

UK staying visitors
 Overseas staying visitors
 £28,438,000
 £5,006,000



Shopping

UK staying visitors
 Overseas staying visitors
 Day visitors
 £9,588,000
 £4,092,000
 £16,492,000



Food & drink

UK staying visitors
Overseas staying visitors
Day visitors
£16,479,000
£3,186,000
£33,360,000



Attractions/entertainment

UK staying visitors
 Overseas staying visitors
 Day visitors
 £8,188,000
 £1,400,000
 £9,251,000



Travel

UK staying visitors
 Overseas staying visitors
 Day visitors
 £12,310,000
 £1,388,000
 £13,543,000

Purbeck – Other visitor related expenditure by category



Second Homes £491,000



Boats £330,000



Visiting friends and relatives (non-visitor spend) £2,681,000

- Spend on second homes estimates cover rates, maintenance, and replacement of furniture and fittings.
- Spend on boats estimates cover berthing charges, servicing and maintenance and upgrading of equipment.
- Additional spending is incurred by friends and relatives as a result of people coming to stay with them.

Purbeck- Tourism related employment

Estimated actual employment

Direct 2,973 Indirect 492 Induced 97 Total 3,562

Full time equivalent employment (FTE's)

Direct 2,029 Indirect 492 Induced 85 Total 2,545

Direct employment in businesses in receipt of visitor expenditure (FTE's)	Staying visitor related	Day visitor related	Total
Accommodation	531	10	542
Retailing	118	142	261
Catering	273	462	735
Attractions/entertainment	166	164	330
Transport	53	53	106
Arising from non trip spend	56	0	56
Total Direct	1,197	831	2,029

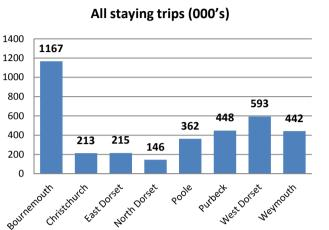
Value of Tourism 2011

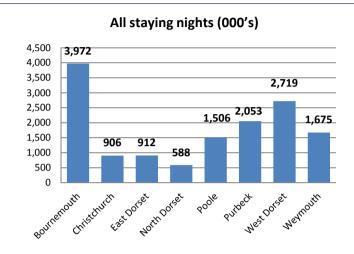
West Dorset

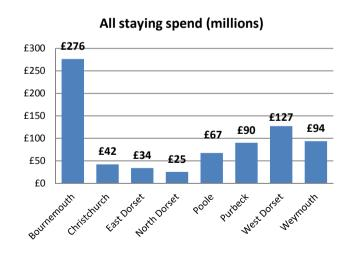
Key Facts				
592,900	Staying visitor trips			
2,719,400	Staying visitor nights			
£127,374,000	Staying visitor spend			
4,309,000	Day visits			
£128,402,000	Day visitor spend			
£255,776,000	Direct visitor spend			
£6,393,000	Other related spend			
£262,169,000	TOTAL VISITOR RELATED SPEND			
5,787	Estimated actual employment			
4,123	FTE employment			
13%	Proportion of all employment			



West Dorset - Staying visits in the county context







Area	Domestic trips (000's)	Overseas trips (000's)	Domestic nights (000's)	Overseas nights (000's)	Domestic spend (millions)	Overseas spend (millions)
Bournemouth	1,051	116	2,940	1,032	£198	£78
Christchurch	197	16	740	166	£32	£10
East Dorset	195	20	707	205	£24	£10
North Dorset	132	14	447	141	£19	£7
Poole	328	34	1,145	361	£48	£19
Purbeck	419	29	1,790	263	£75	£15
West Dorset	522	71	2,213	506	£95	£33
Weymouth	408	34	1,420	255	£77	£17

West Dorset - Staying visits by accommodation type

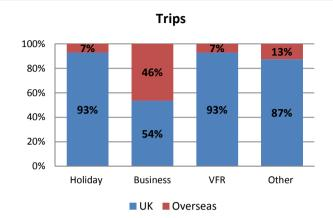
Domestic tourists	Trips	Nights	Spend
Serviced	83,000	211,000	£18,202,000
Self catering	104,000	596,000	£33,571,000
Touring caravans /tents	132,000	642,000	£18,275,000
Static vans/holiday centres	70,000	326,000	£12,719,000
Group/campus	1,000	2,000	£110,000
Paying guest in private homes	0	0	£0
Second homes	11,000	52,000	£1,671,000
Boat moorings	0	0	£0
Other	3,000	12,000	£226,000
Staying with friends and relatives	117,000	370,000	£9,957,000
Total	522,000	2,213,000	£94,730,000

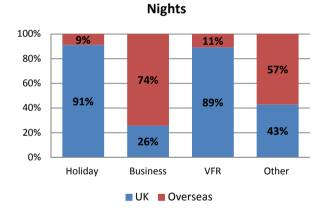
Overseas tourists	Trips	Nights	Spend
Serviced	39,700	166,100	£16,499,000
Self catering	5,900	75,100	£4,417,000
Touring caravans /tents	9,600	66,600	£2,541,000
Static vans/holiday centres	200	1,400	£110,000
Group/campus	200	2,900	£220,000
Paying guest in private homes	800	14,500	£1,236,000
Second homes	600	13,300	£1,029,000
Boat moorings	0	0	£0
Other	800	13,500	£755,000
Staying with friends and relatives	13,100	153,100	£5,836,000
Total	70,900	506,400	£32,644,000

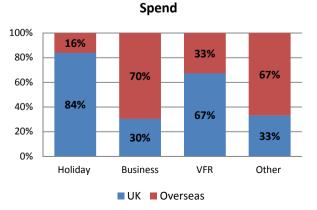
West Dorset - Staying visits by purpose

Domestic tourists	Trips	Nights	Spend
Holiday	423,000	1,946,000	£83,932,000
Business	37,000	93,000	£5,483,000
Visits to friends and relatives	53,000	150,000	£4,468,000
Other	9,000	23,000	£847,000
Study	0	0	£0
Total	522,000	2,213,000	£94,730,000

Overseas tourists	Trips	Nights	Spend
Holiday	33,300	189,600	£16,190,000
Business	32,100	268,000	£12,565,000
Visits to friends and relatives	4,100	18,100	£2,180,000
Other	1,300	30,700	£1,709,000
Study	0	0	£0
Total	70,900	506,400	£32,644,000

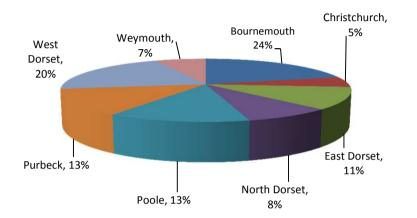




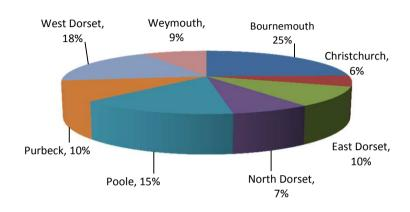


West Dorset - Day visits in the county context

All day visits



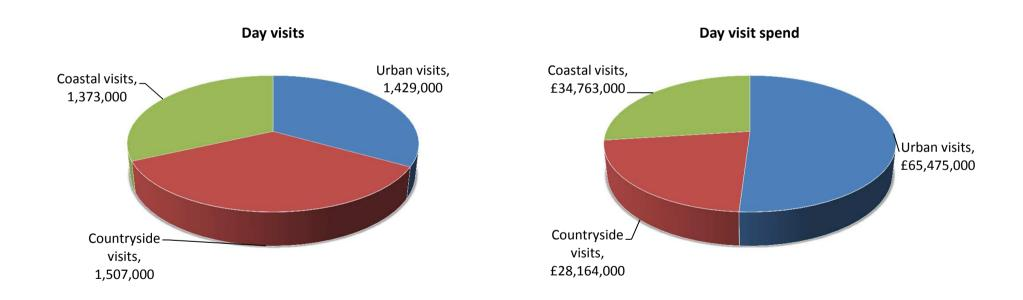
All day visit spend



Area	Day visits (millions)	Day visit spend (millions)
Bournemouth	4.4	£171.1
Christchurch	1.1	£38.7
East Dorset	2.4	£69.2
North Dorset	1.8	£51.9
Poole	2.8	£102.9
Purbeck	2.8	£72.6
West Dorset	4.3	£128.4
Weymouth	1.4	£60.2

West Dorset - Day visits by location

Total day visits	Total day visit spend
4,309,000	£128,402,000



West Dorset – Direct visitor expenditure by category



Accommodation

UK staying visitors
 Overseas staying visitors
 £35,477,000
 £12,080,000



Shopping

UK staying visitors
 Overseas staying visitors
 Day visitors
 £12,082,000
 £7,712,000
 £37,647,000



Food & drink

UK staying visitors
 Overseas staying visitors
 Day visitors
 £20,997,000
 £6,940,000
 £55,457,000



Attractions/entertainment

UK staying visitors
 Overseas staying visitors
 Day visitors
 £10,231,000
 £2,765,000
 £15,059,000



Travel

UK staying visitors
Overseas staying visitors
£3,147,000
Day visitors
£20,238,000

West Dorset – Other visitor related expenditure by category



Second Homes £656,000



Boats £0



Visiting friends and relatives (non-visitor spend) £5,737,000

- Spend on second homes estimates cover rates, maintenance, and replacement of furniture and fittings.
- Spend on boats estimates cover berthing charges, servicing and maintenance and upgrading of equipment.
- Additional spending is incurred by friends and relatives as a result of people coming to stay with them.

West Dorset – Tourism related employment

Estimated actual employment

Direct 4,888 Indirect 752 Induced 147 Total 5,787

Full time equivalent employment (FTE's)

Direct 3,335 Indirect 660 Induced 129 Total 4,123

Direct employment in businesses in receipt of visitor expenditure (FTE's)	Staying visitor related	Day visitor related	Total
Accommodation	795	18	813
Retailing	180	342	522
Catering	407	809	1,216
Attractions/entertainment	239	282	521
Transport	78	83	160
Arising from non trip spend	101	0	101
Total Direct	1,801	1,534	3,335

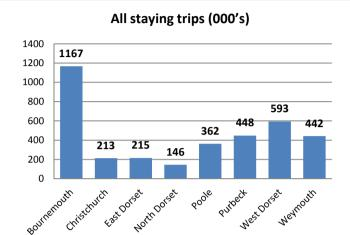
Value of Tourism 2011

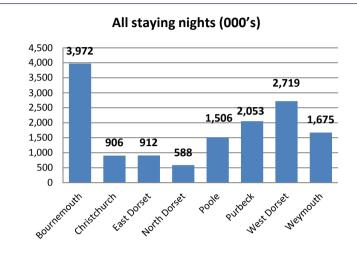
Weymouth

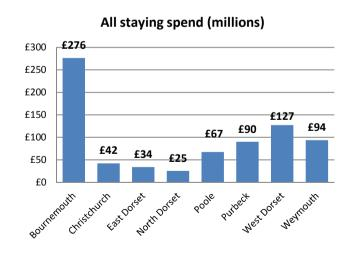
Key Facts			
441,900	Staying visitor trips		
1,674,900	Staying visitor nights		
£93,910,000	Staying visitor spend		
1,436,000	Day visits		
£60,227,000	Day visitor spend		
£154,137,000	Direct visitor spend		
£5,650,000	Other related spend		
£159,787,000	TOTAL VISITOR RELATED SPEND		
4,026	Estimated actual employment		
2,935	FTE employment		
14%	Proportion of all employment		



Weymouth - Staying visits in the county context







Area	Domestic trips (000's)	Overseas trips (000's)	Domestic nights (000's)	Overseas nights (000's)	Domestic spend (millions)	Overseas spend (millions)
Bournemouth	1,051	116	2,940	1,032	£198	£78
Christchurch	197	16	740	166	£32	£10
East Dorset	195	20	707	205	£24	£10
North Dorset	132	14	447	141	£19	£7
Poole	328	34	1,145	361	£48	£19
Purbeck	419	29	1,790	263	£75	£15
West Dorset	522	71	2,213	506	£95	£33
Weymouth	408	34	1,420	255	£77	£17

Weymouth - Staying visits by accommodation type

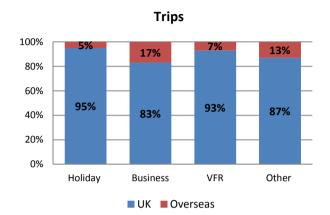
Domestic tourists	Trips	Nights	Spend
Serviced	181,000	457,000	£39,439,000
Self catering	29,000	165,000	£9,266,000
Touring caravans /tents	6,000	30,000	£864,000
Static vans/holiday centres	106,000	494,000	£19,243,000
Group/campus	0	1,000	£58,000
Paying guest in private homes	0	0	£0
Second homes	2,000	11,000	£365,000
Boat moorings	4,000	10,000	£790,000
Other	2,000	8,000	£148,000
Staying with friends and relatives	77,000	243,000	£6,538,000
Total	408,000	1,420,000	£76,710,000

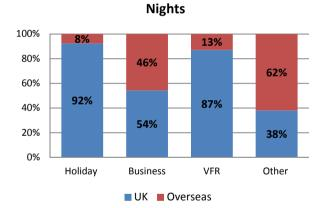
Overseas tourists	Trips	Nights	Spend
Serviced	20,600	86,100	£8,553,000
Self catering	1,600	20,700	£1,219,000
Touring caravans /tents	500	3,100	£120,000
Static vans/holiday centres	300	2,200	£167,000
Group/campus	100	1,500	£116,000
Paying guest in private homes	1,600	28,900	£2,471,000
Second homes	100	2,900	£225,000
Boat moorings	0	0	£0
Other	500	8,900	£496,000
Staying with friends and relatives	8,600	100,500	£3,832,000
Total	33,900	254,900	£17,200,000

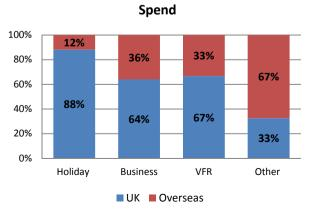
Weymouth - Staying visits by purpose

Domestic tourists	Trips	Nights	Spend
Holiday	299,000	1,175,000	£62,364,000
Business	69,000	148,000	£10,672,000
Visits to friends and relatives	35,000	84,000	£3,088,000
Other	6,000	13,000	£585,000
Study	0	0	£0
Total	408,000	1,420,000	£76,710,000

Overseas tourists	Trips	Nights	Spend
Holiday	16,100	96,500	£8,448,000
Business	14,200	124,700	£5,997,000
Visits to friends and relatives	2,700	12,500	£1,544,000
Other	900	21,200	£1,211,000
Study	0	0	£0
Total	33,900	254,900	£17,200,000

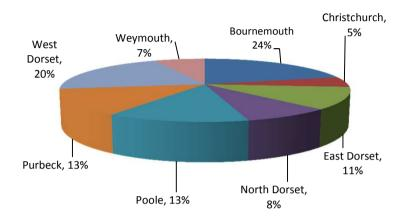




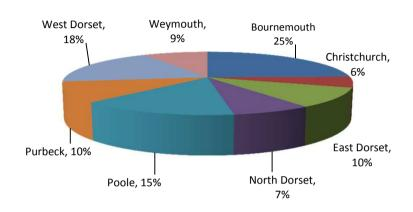


Weymouth - Day visits in the county context

All day visits



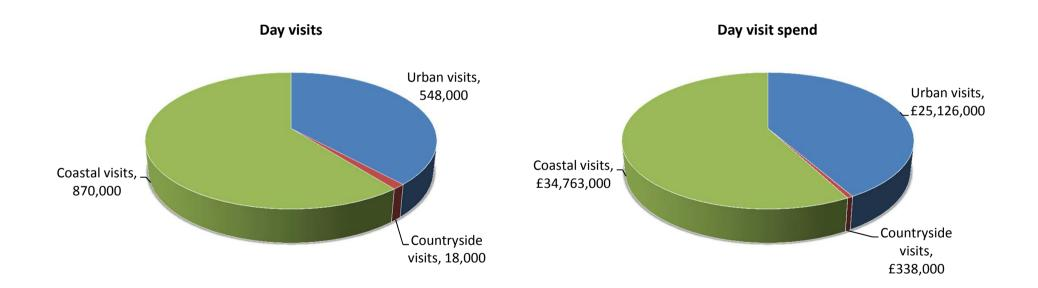
All day visit spend



Area	Day visits (millions)	Day visit spend (millions)
Bournemouth	4.4	£171.1
Christchurch	1.1	£38.7
East Dorset	2.4	£69.2
North Dorset	1.8	£51.9
Poole	2.8	£102.9
Purbeck	2.8	£72.6
West Dorset	4.3	£128.4
Weymouth	1.4	£60.2

Weymouth - Day visits by location

Total day visits	Total day visit spend	
1,436,000	£60,227,000	



Weymouth – Direct visitor expenditure by category



Accommodation

UK staying visitors
 E29,079,000
 Overseas staying visitors
 £6,197,000



Shopping

UK staying visitors
 Overseas staying visitors
 Day visitors
 £9,396,000
 £4,177,000
 £13,332,000



Food & drink

UK staying visitors
 Overseas staying visitors
 Day visitors
 £17,058,000
 £3,659,000
 £20,929,000



Attractions/entertainment

UK staying visitors
 Overseas staying visitors
 Day visitors
 £1,515,000
 £4,817,000



Travel

UK staying visitors £13,248,000
Overseas staying visitors £1,652,000
Day visitors £8,418,000

Weymouth – Other visitor related expenditure by category



Second Homes £143,000



Boats £1,740,000



Visiting friends and relatives (non-visitor spend) £3,767,000

- Spend on second homes estimates cover rates, maintenance, and replacement of furniture and fittings.
- Spend on boats estimates cover berthing charges, servicing and maintenance and upgrading of equipment.
- Additional spending is incurred by friends and relatives as a result of people coming to stay with them.

Weymouth – Tourism related employment

Estimated actual employment

Direct 3,092 Indirect 689 Induced 245 Total 4,026

Full time equivalent employment (FTE's)

Direct 2,116

Indirect 604 Induced 215 Total 2,935

Direct employment in businesses in receipt of visitor expenditure (FTE's)	Staying visitor related	Day visitor related	Total
Accommodation	661	8	669
Retailing	138	136	274
Catering	339	342	681
Attractions/entertainment	194	102	296
Transport	68	39	107
Arising from non trip spend	90	0	90
Total Direct	1,490	626	2,116