

sion.

The floating point reciprocal square root estimate instruction provides and estimate to a higher precision.

On the PPC750CXe the floating reciprocal estimate single instruction provides an estimate to a higher preci-

The PPC750CXe has lower power dissipation at the same frequency.

The PPC750CXe has an additional FPU reservation station.

- Higher maximum system bus speed is also available on the PPC750CXe.

PowerPC Embedded Processors

Performance Comparisons of the IBM

PowerPC750L vs IBM PowerPC750CXe

- The higher core speed of the PPC750CXe allow for higher performance levels than the PPC 750L.

core speeds along with other differences in features will be discussed as follows.

PPC750L with several external cache sizes at half the processor speed. The PPC750CXe has a wider L1 cache data bus reload path width.

comparing the features of the IBMTM PowerPCTM 750 PID-8p (PPC750LTM) Microprocessor and the IBM PowerPC PPC750CXeTM Microprocessor (PPC750CXe). To illustrate performance differences, comparisons of PPC750CXe with PPC750L using various external cache sizes are explained.

The IBM PowerPC PPC750CXe is an implementation of the PowerPC750 that includes an internal 256KB L2 cache. On chip cache can be accessed at full processor speed as compared to off chip cache that is accessed at 50% processor speed. This is a major performance advantage for many applications. The PowerPC PPC750CXe also operates at significantly higher core speeds than the PPC 750L. The advantages of on chip cache and higher

The PPC750CXe with a smaller internal cache at processor speed performs very competitivel with the

Abstract- This application note describes the effects of certain characteristics on the processor performance when

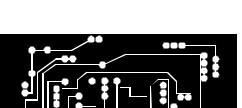
Version 1.1

October 3.2001

Overview

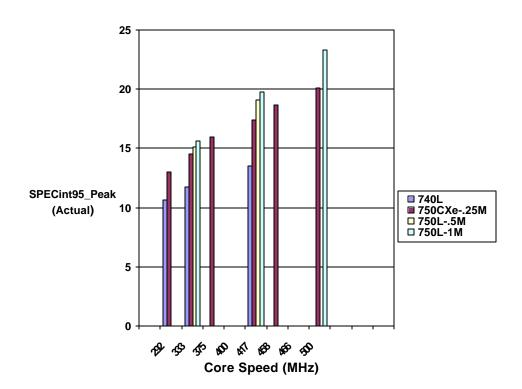
Application Note

PowerPC Applications **IBM Microelectronics** Research Triangle Park, NC ppcsupp@us.ibm.com http://www.chips.ibm.com



1. Internal Cache

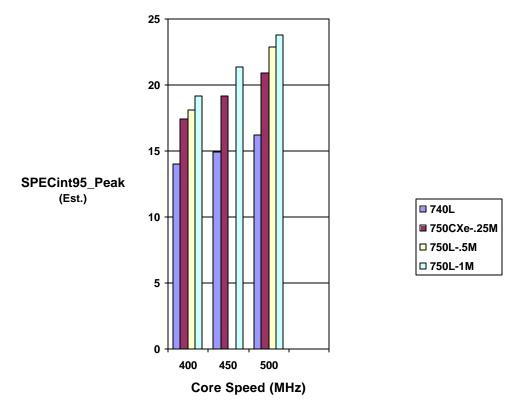
The performance advantage of the PPC750CXe that is derived from having the L2 cache accessible at the same speed as the processor is clearly evident in the chart below. Its performance is compared to that of the PPC750L with various cache sizes. In the following charts, the 740 represents the 750 with no external L2 cache.



SPECint95_Peak - 83.3MHz Bus





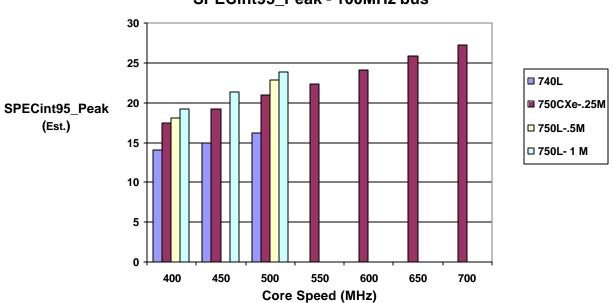


The chart data shows that the PPC750CXe running at 400MHz with a 0.25 MB internal L2 cache performs similarly to the PPC750L with significantly larger external L2 caches. As the core speed increases the differential in performance between the PPC750CXe and the PPC750L with larger caches at the same speed reflect that the PPC750L has a slight performance advantage. This aspect is compensated for in the PPC750CXe in that it can run at higher core and bus speeds. These characteristics are discussed in the next sections.



2. Core Speed

The PPC750CXe processor can run at speeds up to 700MHz. This larger range of speed increases the performance as expected. The following chart describes performance characteristic of the PPC750L with various cache sizes in comparison to the PPC750CXe running with higher core speeds.

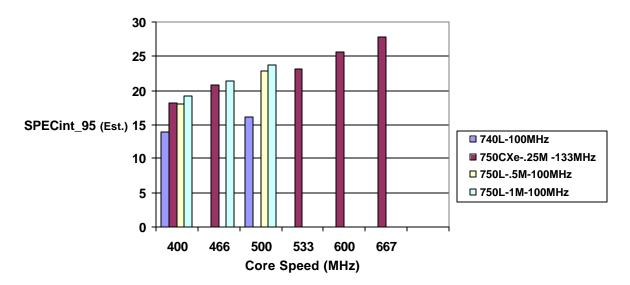


SPECint95_Peak - 100MHz bus



3. Bus Speed

The maximum bus speed of the PPC750CXe is 133MHz while the maximum bus speed for the PPC750L is 100MHz. This next chart compares the performance of the PPC750CXe running with a 133MHz bus speed in relation to the PPC750L running with a 100MHz bus speed.



SPECint_95 at 100MHz and 133MHz Bus Speeds

At 400MHz the PPC750CXe with its 1/4M cache and the 133MHz bus slightly outperforms the PPC750L with a larger 1/2M cache and 100MHz bus speed. The faster core speeds combined with the faster bus allow the PPC750CXe to advance into a range of performance that is well beyond that of the PPC750L.

Additional Features

The addition of another FPU reservation station in the PPC750CXe results in a higher throughput for applications that extensively use the floating point functionality.

Higher precision in the floating reciprocal square root estimate instruction and the floating reciprocal estimate single instruction allows for fewer iterations and enhances performance in applications that require these features. The PPC750CXe also has lower power dissipation than the PPC750L.



The following table summarizes some of the discussed features of the PPC750L and PPC750CXe.

Performance Features	PPC750L	PPC750CXe
L1 data bus reload path width	64 Bits	256 Bits
L2 cache size	L2 cache controller for external cache (256KB,512KB,1MB)	Internal 256 KB
FPU reservation stations	1	2
Fres precision	8 bits	12 bits
Frsqrte precision	5 bits	12 bits
Silicon Technology	0.22u copper	0.18u copper
Core Speed Range	300-500 MHz	366-700MHz
Maximum Bus Speed	100 MHz	133 MHz
Power Dissipation (typical) at 500Mhz, 1.89 V 65C	6.0 W	4.3 W
L2 Cache Speed	Off-chip cache is accessed over external bus that is generally up to ¹ / ₂ the speed of the processor.	Internal cache is accessed at same speed as processor.
ECC error detection		Uses ECC to correct and detect single bit errors. 8 bit ECC foe every 64 bit double word in memory.

In conclusion these enhancements and their combined effects on the performance show the strength of the PPC750CXe in comparison to the PPC750L.



© Copyright International Business Machines Corporation 2001

All Rights Reserved

Printed in the United States of America October 2001

The following are trademarks of International Business Machines Corporation in the United States, or other countries, or both: IBM PowerPC 750CXe IBM PowerPC 750 IBM IBM logo PowerPC

Other company, product and service names may be trademarks or service marks of others.

All information contained in this document is subject to change without notice. The products described in this document are NOT intended for use in implantation or other life support applications where malfunction may result in injury or death to persons. The information contained in this document does not affect or change IBM product specifications or warranties. Nothing in this document shall operate as an express or implied license or indemnity under the intellectual property rights of IBM or third parties. All information contained in this document was obtained in specific environments, and is presented as an illustration. The results obtained in other operating environments may vary.

THE INFORMATION CONTAINED IN THIS DOCUMENT IS PROVIDED ON AN "AS IS" BASIS. In no event will IBM be liable for damages arising directly or indirectly from any use of the information contained in this document.

