

BIG 12 CONFERENCE CHAMPIONS

2013 FOOTBALL MEDIA GUIDE



WEST STADIUM CENTER DEDICATION CELEBRATION

UGUST 30. 2013 • BILL SNYDER FAMILY STADIUM

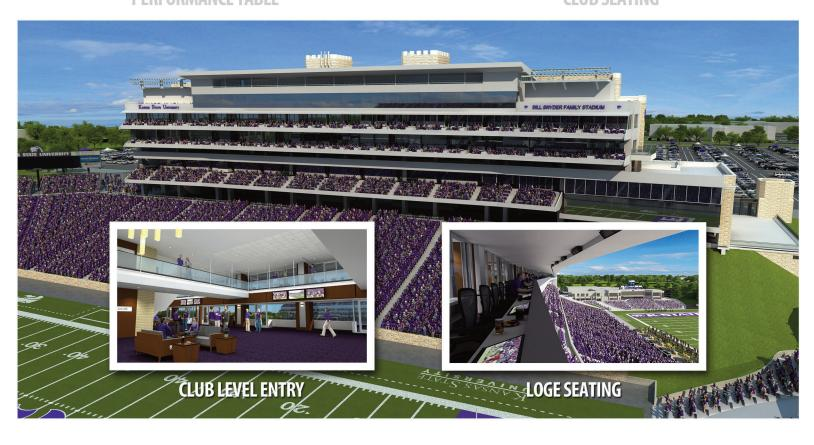






PERFORMANCE TABLE

CLUB SEATING







K-STATE FOOTBALL

| Winning Tradition | 2 |
|---------------------------|----|
| Bowl Tradition | 4 |
| Year of the Wildcat | 6 |
| Big 12 Conference | 8 |
| National Exposure | 10 |
| Wildcat All-Americans | 14 |
| Ring of Honor | 16 |
| Community College Success | |
| Home-Grown Heroes | 20 |
| Walk-On Tradition | 22 |
| Wildcats in the NFL | |
| Strength and Conditioning | 26 |
| Academic Support | 28 |
| Academic Excellence | 30 |
| Special Special Teams | 32 |
| Top-Notch Facilities | |
| Gameday in Manhattan | 36 |
| Cats in the Community | 38 |
| The Classic College Town | 40 |
| | |
| SEASON PREVIEW | |

| COACHING STAFF | |
|------------------------------------|----|
| Opponents | 52 |
| All-Time Series Records | 49 |
| Personnel Picture | 48 |
| Pronunciation Guide | 47 |
| Numerical and Alphabetical Rosters | 40 |

COACIIING STALL

Preview Story: Family ...

| Head Coach Bill Snyder | 54 |
|---------------------------------------|----|
| Assistant Coaches | 58 |
| Football Administration/Support Staff | 69 |
| Football Administration/Support Staff | 69 |

PLAYER PROFILES

| Wildcat Veterans | .7 |
|-------------------|----|
| Wildcat Newcomers | 9 |

2012 SEASON REVIEW

| Final Results and Statistics | 100 |
|---------------------------------------|-----|
| Scoring Drives | 106 |
| Red Zone Stats and Drive Superlatives | 107 |
| Long Plays | 108 |
| Game-By-Game Summaries | 110 |
| Big 12 Standings and Statistics | 123 |
| | |

RECORDS AND HISTORY

| Kushing | 128 |
|---------------------------------|-----|
| Passing | 132 |
| Receiving | |
| Total Offense | 139 |
| All-Purpose Yardage | 140 |
| Scoring | |
| Punting | 144 |
| Defense | 145 |
| Punt Return | 150 |
| Kickoff Return | 151 |
| Miscellaneous | |
| Year-By-Year Team Statistics | 154 |
| Year-By-Year Final Team Records | 156 |
| Year-By-Year Results | 158 |
| Bowl Games | 164 |
| All-Americans | 169 |
| National Awards | 170 |
| All-Star Games | 171 |
| All-Conference | 172 |
| Academic Honors | 174 |
| Retired Number | 175 |
| College Football Hall of Fame | 175 |
| Wildcats in the Pros | 176 |
| Wildcats in the NFL Draft | 178 |
| Lettermen | 179 |
| Team Captains | 184 |
| All-Time Head Coaches | 185 |
| All-Time Assistant Coaches | 185 |
| Bill Snyder Family Stadium | 186 |
| Traditions | 188 |
| | |

KANSAS STATE UNIVERSITY

| Kansas State University | 19 |
|---------------------------|----|
| University Administration | 19 |
| Athletics Administration | 19 |
| Head Coaches | 19 |

MEDIA INFORMATION

| Athletics Communications Staff | 201 |
|-----------------------------------|-----|
| Quick Facts and Road Headquarters | 202 |
| Visiting Manhattan | 203 |
| Media Information | 204 |
| Media Directory | 206 |
| K-State Sports Network | 207 |
| Rig 12 Composite Schedule | 208 |

MEDIA GUIDE CREDITS

EDITORIAL: The 2013 K-State Football Media Guide is a product of the K-State Athletics Department and was written, edited and designed by Kenny Lannou, Ryan Lackey and Ron Cook. Contributions by Tom Gilbert, Larry Little, Randy Peterson and Mary Gorman.

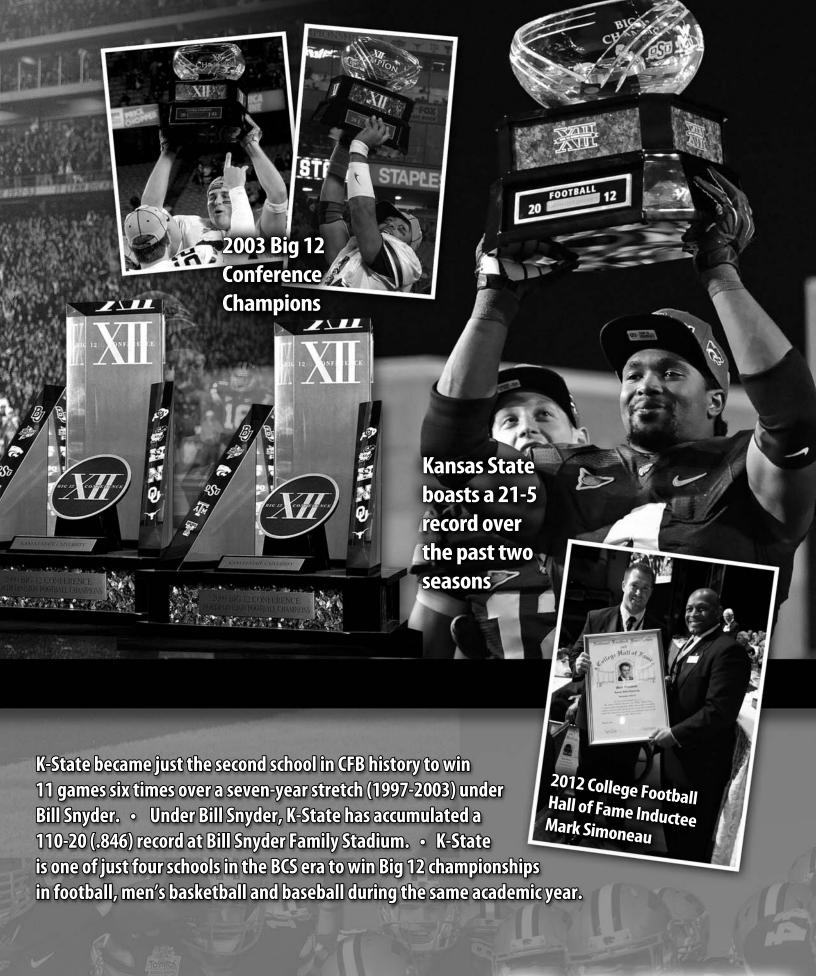
 $\textbf{COVERS:} \ \textbf{Cover design by Ron Cook}, \ \textbf{K-State Athletics}.$

PHOTOGRAPHY: Scott Weaver, Pete Aiken, Steve Adelson, Kenny Lannou, Cincinnati Bengals, Green Bay Packers, Miami Dolphins, New Orleans Saints, San Diego Chargers, Tampa Bay Buccaneers and Washington Redskins.

PRINTING: Sun Graphics, Parsons, Kan.



- **34** ALL-TIME BIG 12 ROAD WINS
- 141 ALL-TIME BIG 12/BIG 8 ALL-CONFERENCE PERFORMERS
- **55** ALL-AMERICA SELECTIONS SINCE 1993
- 49 WILDCATS DRAFTED UNDER BILL SNYDER
- 20 CONSECUTIVE YEARS A WILDCAT TAKEN IN NFL DRAFT
- 9 SEASONS WITH 10-PLUS WINS UNDER BILL SNYDER





BOWL APPEARANCES UNDER BILL SNYDER (Number of K-State fans in attendance)

2013 Tostitos Fiesta Bowl (40,000)

2012 AT&T Cotton Bowl (35,000)

2010 New Era Pinstripe Bowl (10,000)

2004 Tostitos Fiesta Bowl (37,000)

2002 Holiday Bowl Champions (10,000)

2001 Insight.com Bowl (11,000)

2001 Cotton Bowl Champions (35,000)

1999 Holiday Bowl Champions (12,000)

1998 Alamo Bowl (35,000)


1997 Tostitos Fiesta Bowl Champions (45,000)

1997 Cotton Bowl (40,000)

1995 Holiday Bowl Champions (12,000)

1994 Aloha Bowl (3,000)

1993 Copper Bowl Champions (15,000)

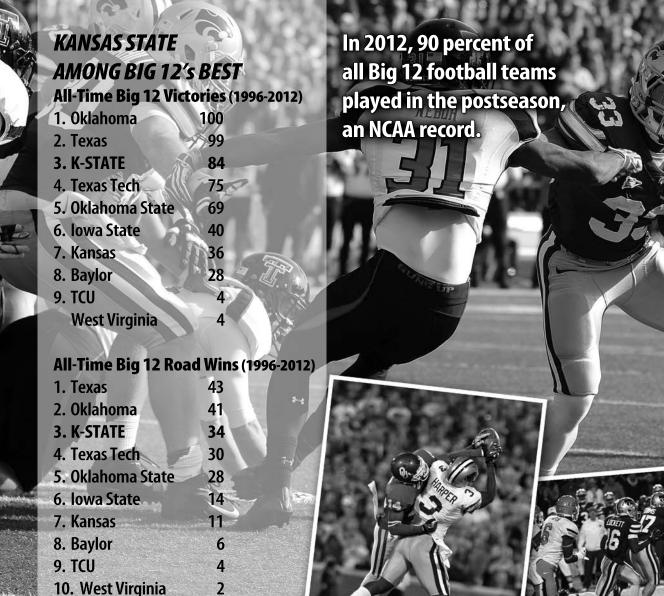




K-State is one of only two Big 12 schools and four BCS programs since 1998 to win league titles in football, men's basketball and baseball in the same year. K-State is the first school in Big 12 history to have coach of the year winners in football, men's basketball and baseball in the same season.



Big 12 Conference Champions: Football, Men's Basketball, Baseball • Football played in program's second BCS Bowl Game • Volleyball advanced to second-straight NCAA Tournament following Sweet 16 in 2011 • Laura Galvan advanced to the NCAA Women's Cross Country Championships where she set a K-State 6K record • Baseball hosted and won regional for first time program history • All programs are well above the required NCAA APR standard • Nearly 50 percent of all Wildcat student-athletes earned a 3.0 or higher GPA • Operated at 100 percent capacity for football and men's basketball • Fundraising is at all-time high as annual cash giving has nearly tripled since 2009





K-State ranks near the top of the Big 12 in league games won and conference road wins. K-State has seen 141 players earn All-Big 12 honors since the league's inception.








K-State student-athletes have regularly been among the most decorated and publicized in all of college football with frequent national television and national publication features. The 2012 season was no different as quarterback Collin Klein was a Heisman Trophy finalist and winner of the prestigious Johnny Unitas Golden Arm Award, while Arthur Brown was a finalist for the Lott IMPACT Trophy and former Wildcat great Mark Simoneau was inducted into the College Football Hall of Fame.









OFFENSE

LINEMEN: Barrett Brooks, 1994* • Ray Hahn, 1922 • Nick Leckey, 2002-03 • George Maddox, 1934 • Zerlindon Pearson, 1925* • Todd Weiner, 1997*

QUARTERBACKS: Chad May, 1994 • Michael Bishop, 1998 • Collin Klein, 2012*

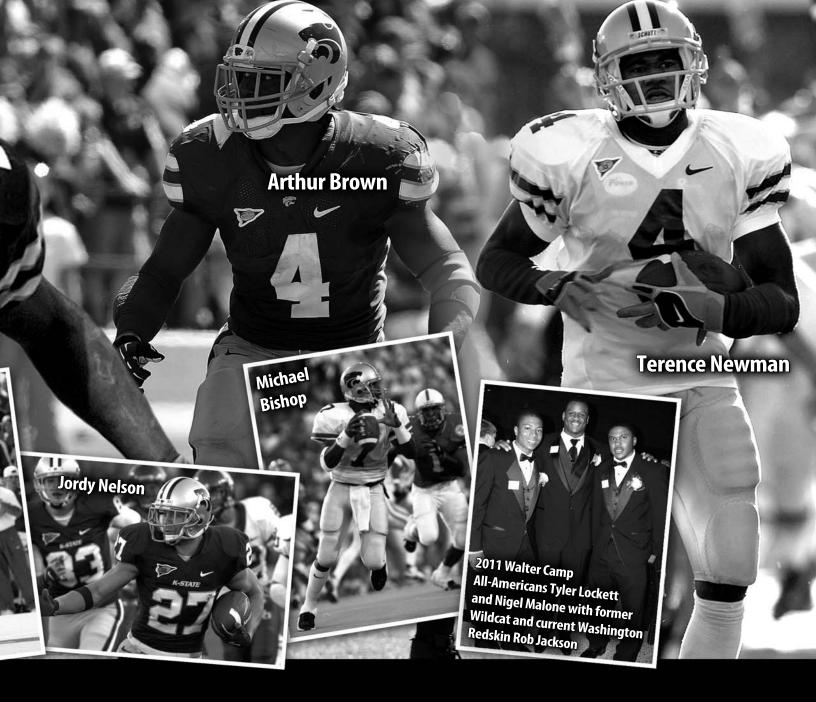
RUNNING BACKS: Ralph Graham, 1933* • Veryl Switzer, 1951*-1952* • Darren Sproles, 2003

WIDE RECEIVERS: Henry Cronkite, 1931 • H. Randels, 1925* • Quincy Morgan, 2000 • Jordy Nelson, 2007

SPECIALISTS

Corey Adams (LS), 2010 · David Allen (PR), 1998-99 · Andre Coleman (KR), 1993* · Martin Gramatica (PK), 1997-1998

Aaron Lockett (PR), 2000 · Tyler Lockett (KR), 2011 · William Powell (KR), 2010* · Jamie Rheem (PK), 2000 · Sean Snyder (P), 1992



DEFENSE

LINEMEN: Tim Colston, 1995 • Mario Fatafehi, 2000

LINEBACKERS: Percell Gaskins, 1995* • Jeff Kelly, 1998 • Mark Simoneau, 1998*-99 • Gary Spani, 1976-77 •

Josh Buhl, 2003 • Arthur Brown, 2012

DEFENSIVE BACKS: Chris Canty, 1995-96 · Lamar Chapman, 1999* · Jarrod Cooper, 1998* · Nigel Malone, 2011* · Jaime Mendez, 1993 · Terence Newman, 2002 · Thomas Randolph, 1993 · Clarence Scott, 1970

A total of 22 Wildcats have earned first- or second-team All-America honors since 1996. Under Bill Snyder, K-State has had 33 different players earn All-America honors.

*-second-team selections





K-State started a new tradition in 2002 as the football program announced the inaugural Ring of Honor Class. The distinction is designed to recognize those in the football program who have distinguished themselves on and off the field. Among the criteria considered is graduation from K-State with a student-athlete having been out of school for at least five years, quality of character, whether the person is an excellent representative of K-State and whether a person has achieved consensus All-America status at K-State. The inaugural 2002 class included Lynn Dickey, Steve Grogan, Jaime Mendez, Sean Snyder, Gary Spani and Veryl Switzer. The Class of 2008 included David Allen, Martin Gramatica, Terence Newman and Mark Simoneau, bringing the total number in the elite fraternity to 10.



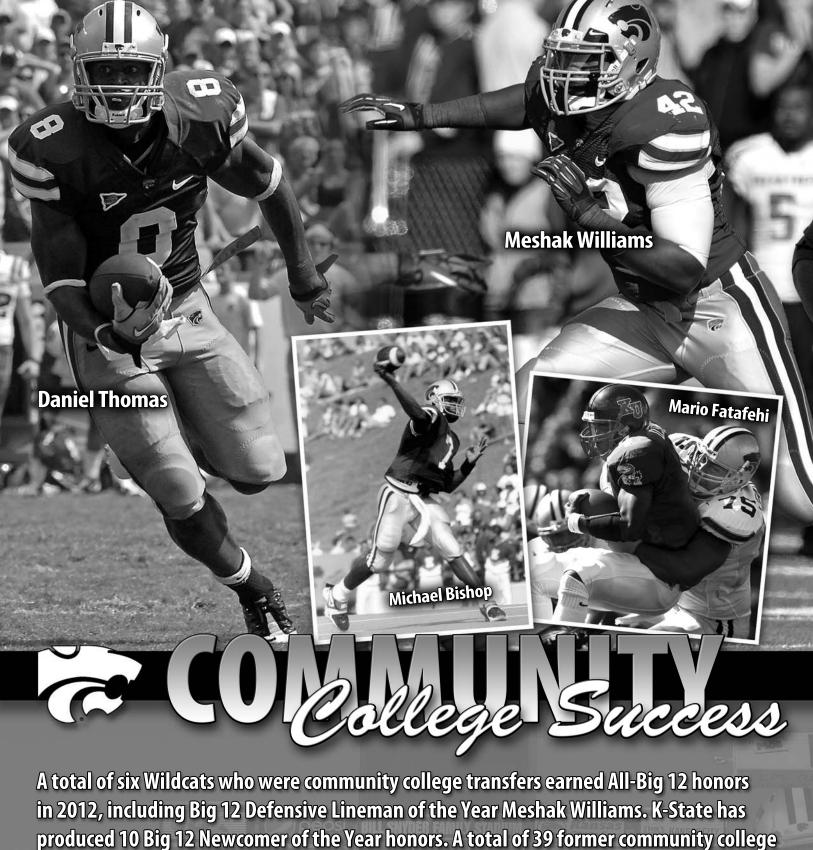
CLASS OF 2002

Lynn Dickey, QB Steve Grogan, QB Jaime Mendez, S Sean Snyder, P Gary Spani*, LB Veryl Switzer, RB CLASS OF 2008
David Allen, RB/PR
Martin Gramatica, K
Terence Newman, DB
Mark Simoneau*, LB

*- College Football Hall of Fame Inductee







produced 10 Big 12 Newcomer of the Year honors. A total of 39 former community college players have earned All-Big 12 honors as Wildcats.



Michael Bishop

1997 Offensive Newcomer of the Year

Jeff Kelly

1997 Defensive Newcomer of the Year

Mario Fatafehi

1999 Defensive Newcomer of the Year

Derrick Yates

2000 Defensive Newcomer of the Year

Tank Reese

2001 Defensive Newcomer of the Year

Deon Murphy

2007 Offensive Newcomer of the Year

Gary Chandler

2007 Defensive Newcomer of the Year

Brandon Banks

2008 Offensive Newcomer of the Year

Daniel Thomas

2009 Offensive Newcomer of the Year

Arthur Brown*

2011 Defensive Newcomer of the Year

*Four-year transfer





K-State has seen several Sunflower State products go on to play in the NFL, including Terence Newman, Darren Sproles, Ryan Lilja, Jordy Nelson, Jon McGraw, Mark Simoneau, Tysyn Hartman, Arthur Brown, Chris Harper and Braden Wilson. A total of 20 Cats from the State of Kansas have earned All-American honors. K-State has seen 76 players from the state of Kansas go on to play professionally.

Brooks Barta, LB (Smith Center) 1991 First Team All-Big 8

Monty Beisel, DL (Douglass) 2000 First Team All-Big 12

Arthur Brown, LB (Wichita)
2011 First Team All-Big 12
2012 Big 12 Defensive Player of the Year

Travis Brown, P (Overland Park) 2002 Third Team All-Big 12

lan Campbell, DE (Cimarron) .2006, 2007 First Team All-Big 12 2008 Second Team All-Big 12 Anthony Cantele, PK (Wichita) 2012 Second Team All-Big 12

Lamar Chapman, DB (Liberal) 1997 Second Team All-Big 12 1998, 1999 First Team All-Big 12

B.J. Finney, DB (Andale) 2011 Second Team All-Big 12 2012 First Team All-Big 12

Chris Harper, WR (Wichita) 2012 Second Team All-Big 12

Tysyn Hartman, DB (Wichita) 2011 Second Team All-Big 12



Ryan Lilja, OL (Lake Quivira) 2003 Second Team All-Big 12

Jon McGraw, DB (Manhattan) 2001 Third Team All-Big 12

Justin Montgomery, DL (Smith Center) 2003 Second Team All-Big 12

Jordy Nelson, WR (Riley) 2007 First Team All-Big 12

Terence Newman, DB (Salina) 2001 Second Team All-Big 12 2002 First Team All-Big 12 Travis Ochs, LB (Overland Park) 1996 Third Team All-Big 12 1997, 1998 Second Team All-Big 12

Tim Reyer, P (Wamego) 2007 First Team All-Big 12

Jamie Rheem, PK (Wichita) 1999, 2000 First Team All-Big 12

Joe Rheem, PK (Wichita) 2003 Third Team All-Big 12

Mark Simoneau, LB (Smith Center) 1997, 1999 First Team All-Big 12 1998 Second Team All-Big 12 Darren Sproles, RB (Olathe) 2002 Second Team All-Big 12 2003, 2004 First Team All-Big 12

Nick Stringer, OL (Topeka) 2009 First Team All-Big 12

Travis Tannahill, TE (Overland Park) 2012 First Team All-Big 12

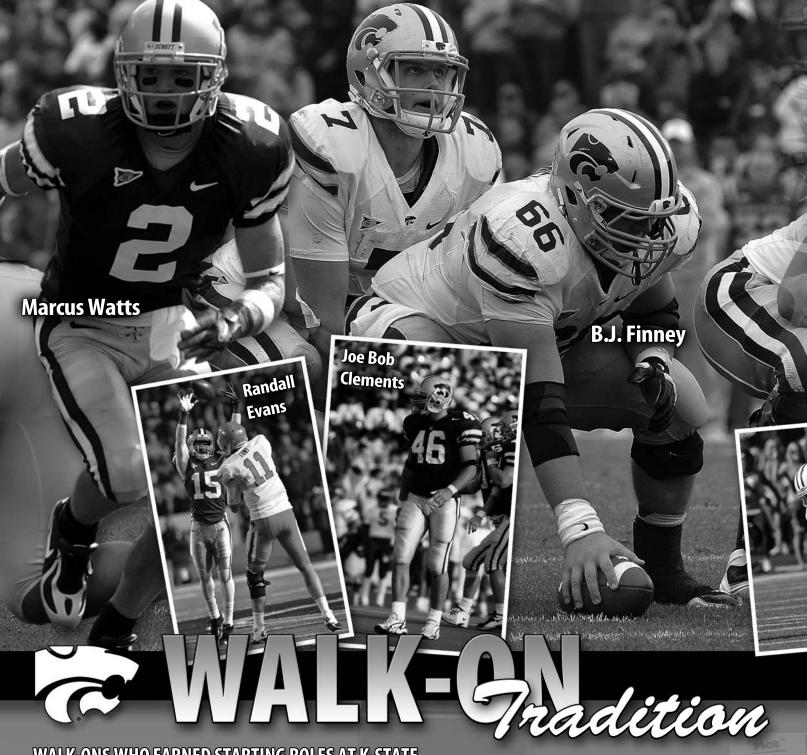
Rashad Washington, DB (Wichita) 2003 Second Team All-Big 12

Marcus Watts, DB (Hays) 2006 Second Team All-Big 12 Wade Weibert, OL (Hillsboro) 2010 Second Team All-Big 12

Nyle Wiren, DE (Wichita) 1994 First Team All-Big 8 1996 First Team All-Big 12

Ty Zimmerman, DB (Junction City) 2010 Second Team All-Big 12 2012 First Team All-Big 12





WALK-ONS WHO EARNED STARTING ROLES AT K-STATE

lan Campbell, DE Three-time All-Big 12

Rock Cartwright, RB Washington Redskins

Joe Bob Clements, DE Two-year starter

Daniel Gonzalez, WR

Andrew Erker, DB

Randall Evans, DB

B.J. Finney, OL 2011 Freshman All-American 2012 First Team All-Big 12

D.J. Fulhage, P

Rashad Harrell, DB

Stephen Harrison, DB

Alex Hrebec, LB 2008 Freshman All-American Jon McGraw, DB 2001 All-Big 12 **Kansas City Chiefs**

Jarard Milo, DB

Jordy Nelson, WR 2007 All-Big 12, All-American **Green Bay Packers**

Marcus Perry, LB 2004-08 Academic All-Big 12 William Powell, KR 2010 All-American

Tim Reyer, P 2007 All-Big 12

Logan Robinson, OL 2005-07 Academic All-Big 12

Blake Seiler, DE 2004-06 Academic All-Big 12



Jeff Snodgrass, K 2006 All-Big 12

Sean Snyder, P 1992 Consensus All-American Current Associate Head Coach

Marcus Watts, DB Two-time All-Big 12 (2005-06)

Keithen Valentine, RB Jordan Voelker, DE Former walk-on B.J. Finney was a Freshman All-American in 2011 and was a candidate for the Rimington Trophy in 2012. • Current K-State Associate Head Coach Sean Snyder was a walk-on success story. • Super Bowl champion wide receiver Jordy Nelson began his career as a walk-on defensive back in 2003.





Arthur Brown, LB Baltimore Ravens

Bryce Brown, RB Philadelphia Eagles

Allen Chapman, CB Indianapolis Colts

Jeromey Clary, OL San Diego Chargers Zac Diles, LB Kansas City Chiefs

Ryan Doerr, P Denver Broncos

Josh Freeman, QB
Tampa Bay Buccaneers

Chris Harper, WR Seattle Seahawks Tysyn Hartman, DB Kansas City Chiefs

Rob Jackson, LB Washington Redskins

Emmanuel Lamur, LB Cincinnati Bengals

Nigel Malone, CB Pittsburgh Steelers Jeron Mastrud, TE Oakland Raiders

Jordy Nelson, WR Green Bay Packers

Terence Newman, CB Cincinnati Bengals

Angelo Pease, RB Green Bay Packers



William Powell, RB **Arizona Cardinals**

Darren Sproles, RB New Orleans Saints

Travis Tannahill, TE **Cleveland Browns**

Daniel Thomas, RB Miami Dolphins

Justin Tuggle, LB **Houston Texans**

Reggie Walker, LB **Arizona Cardinals**

Meshak Williams, LB **Baltimore Ravens**


Braden Wilson, FB **Kansas City Chiefs**

K-State has had one player taken in the NFL Draft in each of the last 20 seasons. K-State's consecutive draft pick streak is the second-longest among all Big 12 schools.





Under the direction of head strength and conditioning coach Chris Dawson and assistant strength coaches Joe Cronn, Darren Honeycutt, Corey Meredith and Kevin Schadt, the K-State strength and conditioning program is committed to maximizing the on-field performance of every student-athlete. The program, designed by Dawson, combines weight training, plyometrics, stretching and flexibility exercises, running and proper nutrition to enhance each student-athlete's ability to compete. Dawson is an 18-year veteran of the strength training and conditioning field and in 2007 was named the National Collegiate Strength and Conditioning Coach of the Year Award by the Professional Football Strength and Conditioning Coaches Society.





on the field or on the court. It is about providing student-athletes a world-class experience which includes being a champion in the classroom, and most importantly, becoming a champion in life. K-State's program of Academic Student Services for Athletics assists, directs, supports and promotes student development, academic achievement, academic athletic eligibility and progress toward graduation. The unit assists student-athletes through its student orientation program, offers academic counseling and academic skills training, assists with developing class schedules and graduation timelines, tracks academic progress and provides tutoring and mentoring services through its superior academic facility for student-athletes - the Academic Learning Center. K-State's Second Wind program also accommodates former student-athletes so that they have the opportunity to earn a degree.





ACADEMIC ALL-AMERICANS

Brooks Barta, LB (1992) · Jason Johnson, OL (1995, 1996) · Kevin Lockett, WR (1995, 1996) · Jon McGraw, DB (2000, 2001) · Andy Eby, OL (2001) · Ryan Lilja, OL (2003) · Jeron Mastrud, TE (2009) · Tysyn Hartman, DB (2011)

NFF NATIONAL SCHOLAR SCHOLARSHIP

Russ Campbell, TE (1991) · Brooks Barta, LB (1992) · Jason Johnson, OL (1996) · Tysyn Hartman, DB (2011)

CFA NATIONAL SCHOLAR-ATHLETE

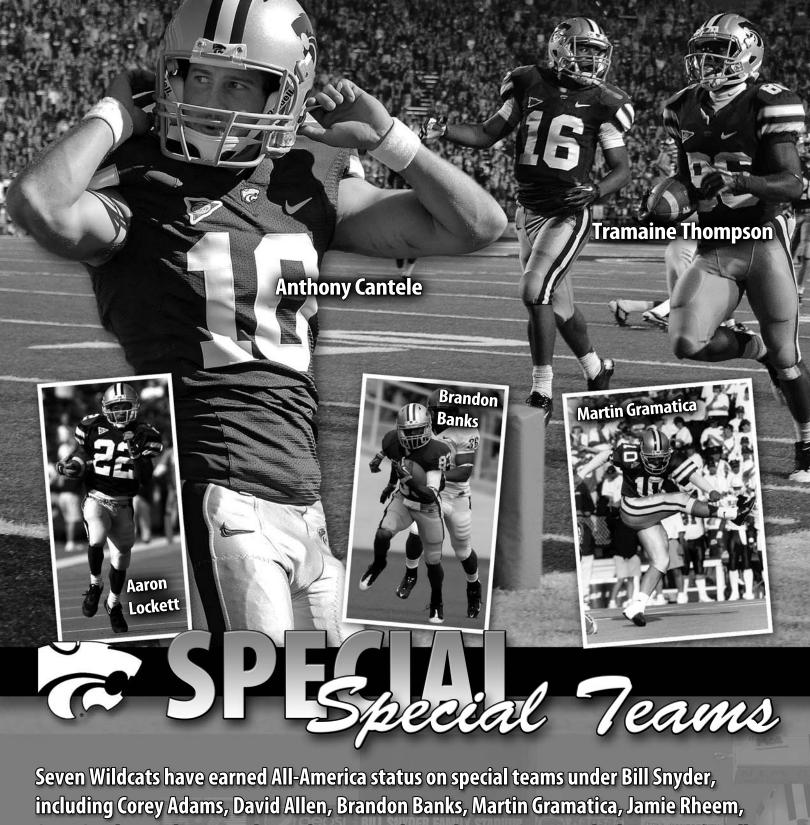
Brooks Barta, LB (1992) • Quentin Neujahr, OL (1993) • Jaird Veatch, LB (1994) • Matt McEwen, DE (1994) • Kevin Lockett, WR (1995, 1996) • Dirk Ochs, DE (1995) • Jason Johnson, OL (1996)




Under head coach Bill Snyder, K-State has had 11 Academic All-America selections. • According to *Diverse* magazine, K-State ranks 10th nationally in graduating African-American student-athletes. • K-State Football has led the Big 12 in graduation rate four of the last six years.

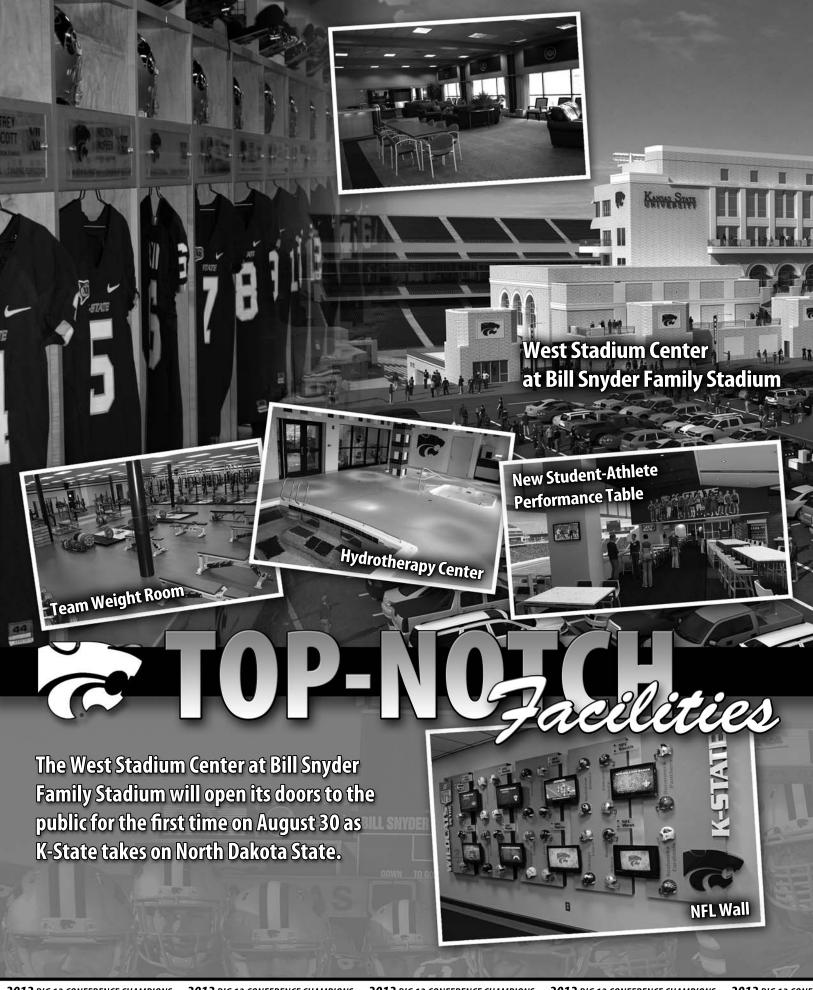


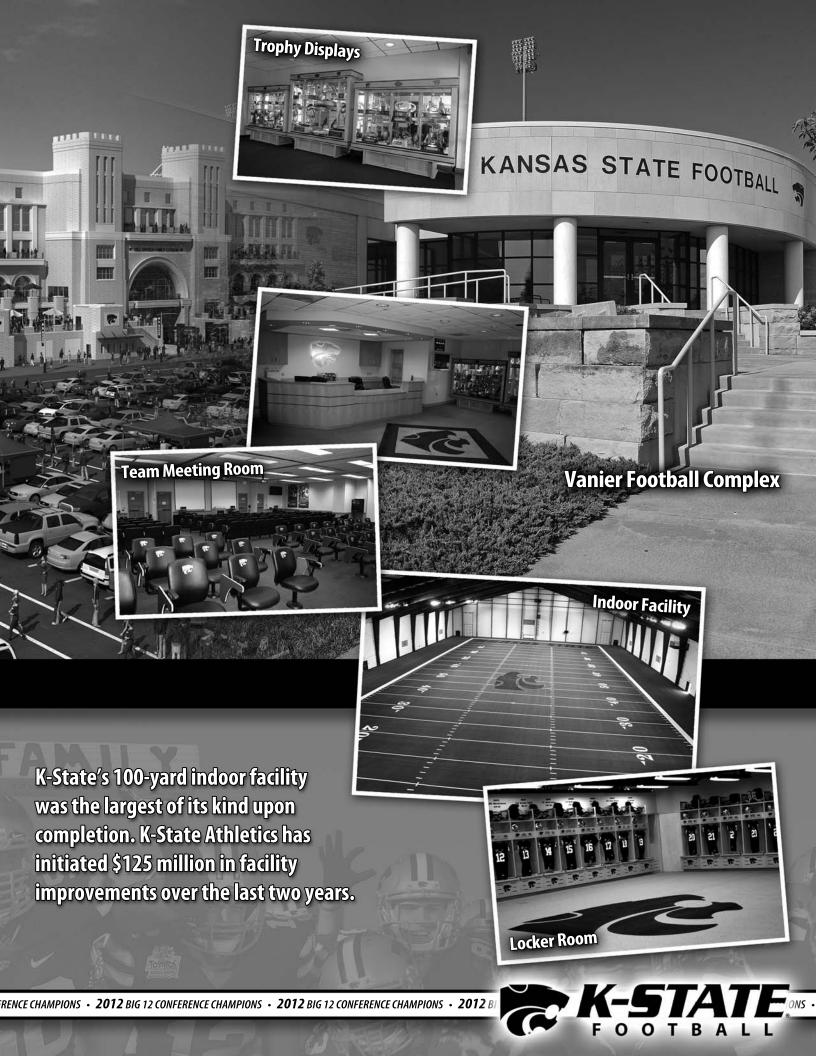






Seven Wildcats have earned All-America status on special teams under Bill Snyder, including Corey Adams, David Allen, Brandon Banks, Martin Gramatica, Jamie Rheem, Sean Snyder, and 2011 and 2012 honoree Tyler Lockett. K-State ranked No. 1 nationally in Phil Steele's 2012 Special Teams Ratings.











K-State fans have sold out Bill Snyder Family 14 times over the last four seasons, including six times in 2012. K-State ranked among the national leaders in 2012 in percent capacity at 100.6 percent.







A lot more goes into being a student-athlete at Kansas State than just working out and going to class. K-State's Life Skills program focuses on encouraging student-athletes to become strong leaders and positive role models. K-State players are also encouraged to get involved in their community and annually participate in a number of service projects throughout the region. The goal of these programs is not only to enhance the student-athlete experience but also to expand character and provide leadership opportunities. By getting involved, K-State players gain a strong sense of self-worth, while experiencing the personal satisfaction that comes from volunteering.



K-State football players serve a number of different programs, many of which focus on the Manhattan region's youth population. From the Read-2-Achieve program to Kats for Kids and Jr. Wildcats and Walkin' With A Wildcat, K-State football players are a consistent presence in the lives of the region's youth. K-State players also take part in the annual Special Olympics, ban with other K-State student-athletes to fight hunger through Cats for Cans, and make a difference in the lives of the region's older population through Senior Cats, a program that is devoted to visiting the area's retirement homes and senior centers.





When it comes to classic college towns, the Little Apple ranks among the best. Although considerably smaller than its New York namesake, Manhattan (est. MSA population of nearly 125,000 in 2011) has blossomed into a diversified city with urban amenities while retaining its small-town appeal. CNNMoney.com rates the area as one of the 10 best places in America to retire young. *Men's Journal* selected Manhattan as one of the 50 best places to live in America, while Manhattan also checked in at No. 74 in *Sporting News'* annual Best Sports Cities rankings. American Airlines now offers daily round-trip flights between Dallas/Fort Worth International Airport, Chicago O'Hare International Airport and Manhattan Regional Airport, so flights out of and to Manhattan now connect to





Konza Prairie and Flint Hills at dusk

The city of Manhattan rests in the middle of the rolling Flint Hills and Konza Prairie region of Kansas. • Visitors to Manhattan from the north and south enter MHK via Coach Bill Snyder Highway. • The city of Manhattan ranks among the nation's Top 50 places to live and Top 100 sports cities.



anywhere in the world. Manhattan also has many appealing places to shop, eat and socialize. An award-winning shopping mall is located in the heart of the downtown region, and Aggieville continues to be particularly popular with students. Around the holidays, Manhattan bustles with activity as approximately 15,000 revelers each year take to the streets of Aggieville to celebrate the Little Apple at the annual New Year's Eve ball drop.





After bringing home a Big 12 Championship in 2012, the 2013 Wildcats will have a target on their back but will continue to work together as one

FAMILY

erhaps more than any other year, Kansas State will need to play as one family in 2013 as the hunter becomes the hunted. After winning the 2012 Big 12 Championship with an 8-1 record in league play, the Wildcats, who finished with an 11-2 record and a berth into the Tostitos Fiesta Bowl, will not be able to play the role of underdog this year as nine other teams look to take the title of "Big 12 Champion" away from Kansas State.

The role of the hunted may not be all that new, however, as K-State continued to turn away teams' best shots throughout the second half of the 2012 season. After starting the year

5-0, the Wildcats won a six-point game at lowa State, had big wins at West Virginia - one of the Big 12 preseason favorites - and No. 15 Texas Tech before edging Oklahoma State and TCU in nationally-televised games.

Even though Kansas State fell to Baylor to see its National Championship hopes take a severe hit, the Wildcats regrouped and claimed the conference title with a convincing 42-24 victory against Texas to mark the Wildcats' fifth-straight win over the Longhorns.

Although it is usually difficult to repeat as champions in any level of sports, Kansas State seems to have the arsenal yet again to compete in the ever-fierce Big 12. The Wildcats return an abundance of starting experience on offense, plenty of players with meaningful playing time on defense and boast one of the nation's top special teams units on a consistent basis.

The mastermind behind it all is also back roaming the sidelines as head coach Bill Snyder, a five-time national coach of the year, returns for his 22nd season in Manhattan touting a stellar 170-85-1 record, including a 34-17 mark since returning from a three-year hiatus in 2009. Teamed with an experienced coaching staff and leaders to set an example for younger players, the K-State family may be celebrating again in 2013.



OFFENSE

Even though the Wildcats lose the services of Heisman Trophy finalist quarterback Collin Klein, K-State returns 61.5 percent of its total starts on the offensive side of the ball, including 96.9 percent of starts along the offensive line. Running back John Hubert, who has accumulated 900-yard rushing seasons in back-to-back years, returns for his senior campaign, while the Wildcats bring back four wide receivers that saw significant playing time in 2012.

QUARTERBACKS

As is the case with most Snyder-coached teams, the 2013 season will open with a quarterback battle as sophomore Daniel Sams, who shined in late-game duty last year, and community-college transfer Jake Waters will battle before a starter is established.

Sams played in eight games in 2012 and was electrifying as he set the K-State freshman record for rushing yards by a quarterback. The Slidell, La., product rushed three times for 61 yards and a score in the season opener against Missouri State before scoring twice and rushing for 47 yards on three carries the next week against Miami. He was able to later show off his arm by completing a 10-yard pass at West Virginia and throwing for 45 yards on 5-for-6 passing against Oklahoma State. With two full years in the system, Sams has the knowledge necessary to run the offense.

The 2012 National Junior College Athletic Association (NJCAA) Offensive Player of the Year, Waters serves as a formidable challenge to Sams as he is coming off a season in which he led lowa Western Community College to a 12-0 record and a National Championship. Waters set the NJCAA national record for completion percentage by connecting on 73.3 percent (244-for-333) while throwing for 3,501 yards,

39 touchdowns and just three interceptions in his two seasons. Waters enrolled in time for spring practices, which was crucial for the Council Bluffs, lowa, native in his hopes to make an impact early in his career.

A Look at the Quarterbacks

Daniel Sams (6-2, 207, So.) Jake Waters (6-1, 210, Jr.) Kody Cook (6-1, 196, Jr.) Joe Hubener (6-4, 205, RFr.) Jesse Ertz (6-4, 199, Fr.)

RUNNING BACKS

A position that seems to not have a competition is at running back as K-State returns a two-year starter in Hubert. A career 1,945-yard rusher with 18 touchdowns, Hubert is coming off his best season in 2012 in which he was named an All-Big 12 First Team performer from the league's coaches and was a candidate for the Doak Walker Award. The Waco, Texas, product led the Wildcats last year with 947 yards and scored 15 touchdowns while also catching 18 passes for 98 yards and one score.

Hubert, who is 15 yards shy of entering the school's top-10 list for career rushing yardage, may be called upon for a bulk of the carries as he has by far the most experience on the team. Senior Robert Rose, who had four carries for nine yards in 2012, is back, as is DeMarcus Robinson, who rushed six times for 25 yards last year.

However, two young playmakers who redshirted last year - Charles Jones and Jarvis Leverett - are looking to make an impact for the first time in their careers. Leverett impressed the K-State coaches last season as he picked up the team's Red Raider Award as the top contributor on the scout team.

The Wildcats must replace four-year starting full-back Braden Wilson, one of the unsung heroes on the team last year. Early candidates to replace Wilson and help pave the way are junior Zach Nemechek and redshirt freshman Glenn Gronkowski.

A Look at the Running Backs

John Hubert (5-7, 191, Sr.) Robert Rose (5-4, 176, Sr.) DeMarcus Robinson (5-7, 209, Jr.) Charles Jones (5-10, 197, RFr.) Jarvis Leverett (5-11, 203, RFr.) Zach Nemechek [FB] (6-3, 243, Jr.) Glenn Gronkowski [FB] (6-3, 234, RFr.)

RECEIVERS


Despite losing its top receiver in Chris Harper, Kansas State can view the receiving corp as an area of strength in 2013 as three of the top five players in terms of receptions are back. Leading the charge is dynamic playmaker Tyler Lockett, who was second on the team with 44 catches for 687 yards and four touchdowns. Lockett, who has been one of the nation's top kickoff returners in his first two seasons, was third nationally with a 32.8-yard average in kickoff returns but improved on offense as a sophomore.

The No. 3 wide receiver last season, Tramaine Thompson, is a senior in 2013 and is coming off a year in which he hauled in 37 passes for 526 yards and tied Lockett for team-high honors with four receiving touchdowns. Also a playmaker on special teams, Thompson led the nation last year with a 19.8-yard average on punt returns.

Two wide receivers, Curry Sexton and Torell Miller, are looking to take another step forward in 2013 to give K-State multiple options in the passing game. Sexton, a junior, caught seven passes for 75 yards



DANIEL SAMS




JOHN HUBERT



TYLER LOCKETT





TRAMAINE THOMPSON



B.J. FINNEY



CORNELIUS LUCAS

and a touchdown while being a major contributor on special teams, while Miller, who came to K-State as a defensive back, has improved as a receiver over the last two years.

Also adding depth will be sophomores Kyle Klein and Stanton Weber, as well as redshirt freshman Deante Burton.

K-State's top tight end, Travis Tannahill, also graduated, but two individuals have played the position over the last several years as senior Andre McDonald and junior Zach Trujillo will both see significant playing time. Both are big and strong to help in the running game as McDonald is 6-foot-8 and 278 pounds, while Trujillo is 6-foot-5 and 256 pounds, yet both are agile enough to be effective receivers.

A Look at the Receivers

Tyler Lockett (5-11, 175, Jr.)
Tramaine Thompson (5-8, 167, Sr.)
Curry Sexton (5-11, 183, Jr.)
Torell Miller (6-2, 216, Sr.)
Kyle Klein (6-4, 210, So.)
Stanton Weber (6-0, 182, So.)
Deante Burton (6-2, 205, RFr.)
Andre McDonald [TE] (6-8, 278, Sr.)
Zach Trujillo [TE] (6-5, 256, Jr.)

OFFENSIVE LINE

The biggest strength in 2013 resides on the offensive line as six players that earned starts return, including three that started every game in 2012. Anchoring the line is two-year starting center B.J. Finney. A 2011 Freshman All-American and 2012 All-Big 12 First Team performer, Finney has started all 26 career games. The Andale, Kan., product was a candidate for the Rimington Trophy in 2012 and will likely be a candidate again as a junior.

Seniors Cornelius Lucas and Keenan Taylor are back after starting 13 games at left tackle and right guard, respectively, as Lucas is coming off an All-Big 12 season. A former community-college transfer, Tavon Rooks enters his senior season after starting 10 games at right tackle, while 12-game starter Cody Whitehair and two-game starter Boston Stiverson round out the group.

Also adding depth on the line will be senior William Cooper, junior Drew Liddle and sophomores Kason Hostrup and Matt Kleinsorge.

A Look at the Offensive Line

B.J. Finney (6-4, 303, Jr.)
Cornelius Lucas (6-9, 328, Sr.)
Keenan Taylor (6-4, 290, Sr.)
Tavon Rooks (6-5, 280, Sr.)
Boston Stiverson (6-4, 312, So.)
Cody Whitehair (6-4, 309, So.)
William Cooper (6-4, 307, Sr.)
Drew Liddle (6-3, 288, Jr.)
Kason Hostrup (6-4, 295, So.)
Matt Kleinsorge (6-5, 306, So.)

DEFENSE

Kansas State, which led the Big 12 in scoring defense in 2012, must replace starters at nine of the 11 positions, seven of which earned All-Big 12 honors. However, the Wildcats do bring back an abundance of players that saw significant action last year and are ready to step up and fill starting roles.

DEFENSIVE LINE

Four seniors - Meshak Williams, Vai Lutui, John Sua and Adam Davis - started every game along the defensive front in 2012, causing the need for four new faces to fill those voids in 2013. True freshman Travis

Britz saw time in 11 games last year, playing significant snaps as a regular in the rotation at tackle. The Harrisonville, Mo., product came away with six tackles, including two for a loss, and continually occupied offensive linemen to allow linebackers to make stops. Other options at tackle are Chaquil Reed, who played in four games, redshirt freshman Demonte Hood and community-college transfers Valentino Coleman and DeAndre Roberts.

K-State might be better off at the end positions as regular performers Alauna Finau and Ryan Mueller, along with reserves Marquel Bryant and Laton Dowling, return, and the Wildcats welcome community-college All-American Devon Nash. Finau, a former community-college transfer himself, played in nine games and recorded seven tackles. Mueller has seen action in passing situations each of the last two years and came away with 14 tackles, including three for loss, and two sacks as a sophomore in 2012.

Nash, a product of Iowa Western CC, earned First Team NJCAA All-America honors last year after tallying 36 tackles and 4.5 sacks, and he returned an interception for a touchdown.

A Look at the Defensive Line

Travis Britz [DT] (6-4, 293, So.)
Alauna Finau [DE] (6-1, 258, Sr.)
Ryan Mueller [DE] (6-2, 245, Jr.)
Devon Nash [DE] (6-5, 264, Jr.)
Marquel Bryant [DE] (6-3, 241, So.)
Laton Dowling [DE] (6-3, 254, Jr.)
Chaquil Reed [DT] (6-3, 309, Sr.)
Demonte Hood [DT] (6-0, 303, RFr.)
Valentino Coleman [DT] (6-2, 285, Jr.)
Andre Roberts [DT] (6-5, 280, Jr.)



LINEBACKERS

Three starting linebackers departed following the 2012 campaign, but two players with starting experience in Tre Walker and Blake Slaughter, and another who has been a standout on special teams in Jonathan Truman, are slated to begin the season on the starting unit. Slaughter used a redshirt season in 2012 to develop and give K-State a solid option in 2013 as he played behind Big 12 Defensive Player of the Year Arthur Brown last year. Slaughter has 52 career tackles, including the 2010 season in which he made five starts and came away with 47 stops.

Also returning from time off is Walker, who suffered a season-ending injury in the middle of 2012. The senior has 118 career tackles, including eight for a loss, and is a high-energy player that ignites the unit.

A former walk-on, Truman has worked his way to a starting role and is one of the strongest players on the team. The Kechi, Kan., product was a stalwart on special teams last season as he came away with 25 tackles, including a team-high 12 on either kickoff or punt coverage.

Also pushing for playing time and a possible starting assignment are redshirt freshman Will Davis, sophomore Mike Moore and junior Cody Marley along with community-college transfer Dakorey Johnson.

A Look at the Linebackers


Blake Slaughter (5-10, 227, Sr.) Tre Walker (6-3, 225, Sr.) Jonathan Truman (5-11, 219, Jr.) Cody Marley (5-11, 243, Jr.) Dakorey Johnson (6-3, 200, Jr.) Mike Moore (6-0, 217, So.) Will Davis (6-0, 223, RFr.)

DEFENSIVE BACKS

Much like the other two units, the Wildcat secondary loses three full-time starters, but a three-year starter at one of the safety positions, a nickelback that was one of the team's leading tacklers and other quality players litter the defensive backfield in 2013.

Ty Zimmerman, who has proven over his career to be one of the best at his position in the nation, is coming off a season in which he was an All-American and All-Big 12 First Team performer after carding 50 tackles and a team-high tying five interceptions. The Junction City, Kan., product hauled in an interception in four-straight games, while his five picks tied for 10th nationally. Zimmerman has 36 career starts under his belt and is looking to leave K-State as one of the best in school history.

A replacement must be found opposite of Zimmerman at the other safety spot as the Wildcats lost the services of 13-game starter and second-leading tackler Jarard Milo. One player with starting experience for that position is Dante Barnett, a sophomore that



played in 13 games last season with a pair of starts. In addition, the Wildcats brought in community-college transfer Travis Green, a standout at Iowa Western CC.

Randall Evans, a former walk-on, started seven games in 2012 as the nickleback and finished the year third on the team in tackles with 76, including three for a loss, one interception and six pass break ups. The Palmetto, Fla., native is looking to become the full-time starter at one of the cornerback positions after playing behind seniors Nigel Malone and Allen Chapman.

Kip Daily, who is in his third year in the program, is poised to break out as a senior and possibly grab the other starting nod on the edge. A former community-college transfer, Daily redshirted in 2011 and played mainly on special teams last year. Other possibilities at cornerback include senior Carl Miles, Jr. - a former transfer from Georgia Tech - community-college transfer Nate Jackson and underclassmen Morgan Burns and Donnie Starks.

A Look at the Defensive Backs

Ty Zimmerman (6-1, 204, Sr.)
Dante Barnett (6-1, 186, So.)
Travis Green (6-1, 207, Jr.)
Randall Evans (6-0, 190, Jr.)
Kip Daily (5-11, 180, Sr.)
Carl Miles, Jr. (5-11, 190, Sr.)
Nate Jackson (5-11, 185, Jr.)
Morgan Burns (5-11, 195, So.)
Donnie Starks (5-11, 180, RFr.)

SPECIAL TEAMS

One constant with any Snyder-led team is solid special teams, and with the likes of Lockett and Thompson in the return game, those units should flourish again in 2013 as both have established themselves as one of the best in the nation in their discipline.

In addition to the return game, the Wildcats bring back full-time long snapper Marcus Heit, who has been true on all 252 snaps in his career.

Two areas of competition this season come in the forms of kicker and punter as Anthony Cantele and Ryan Doerr graduated last year as among the best in school history at their respective positions. Cantele's brother, Jack, is vying for the full-time place kicking duties in his third year in the program, while Dillon Wilson is also in his third year and freshman Matthew McCrane graduated early to participate in spring drills.

Mark Krause is the only player on the roster with punting experience at K-State as he played in the 2012 opener against Missouri State and carded a 38.5-yard average. Ethan Hammes, a former punter for powerhouse Butler CC, redshirted last season and will compete with Krause for the punting duties, while K-State also brought in freshman Mitch Lochbihler.

A Look at the Special Teams

Jack Cantele [PK] (6-0, 193, So.)
Dillon Wilson [PK] (5-10, 187, So.)
Matthew McCrane [PK] (5-10, 165, Fr.)
Mark Krause [P] (5-11, 218, Jr.)
Ethan Hammes [P] (5-9, 197, Jr.)
Mitch Lochbihler [P] (6-6, 240, Fr.)
Marcus Heit [LS] (6-3, 244, Sr.)



NUMERICAL ROSTER

| | | | | | | | | | ALPHABETICAI | L |
|------------|--------|------------------------------------|----------|-----------------|------------|--------------|--|----------|-------------------------------------|----------|
| NO | | NAME | POS | HT | WT | YR-EX | HOMETOWN (LAST SCHOOL) | NO | NAME | POS |
| | # | Stephen Johnson Carl Miles. Jr. | WR | 5-9 | 155 | SrSQ | Fresno, Calif. (Buchanan) | 71 | Chance Allen | 0L |
| | # # | Jack Cantele | DB PK | 5-11 6-0 | 190 193 | Sr1L SoSQ | Miami, Fla. (Georgia Tech) Wichita, Kan. (Kapaun Mt. Carmel) | 70 56 | Will Ash Blake Baird | 0L |
| | # | Cody Harrison | WR | 5-6 | 160 | JrSQ | Topeka, Kan. (Topeka) | 22 | Dante Barnett | LB DB |
| | # | Dorian Roberts | DB | 5-10 | 168 | SrSQ | Wichita, Kan. (Hutchinson CC) | 18 | Brogan Barry | DB |
| | # | Daniel Sams | QB | 6-2 | 207 | So1L | Slidell, La. (Salmen) | 96 | Zach Befort | DT |
| | # | Jonathan Coleman | DB | 6-1 | 205 | So1L | Mesquite, Texas (Poteet) | 69 | Reed Bergstrom | 0L |
| | # | Robert Rose | RB | 5-4 6-2 | 176 | Sr1L | Miami, Fla. (Miami Springs) | 25 76 | Joseph Bonugli | DB |
| | # # | Deante Burton Tate Snyder | WR LB | 5-2 5-11 | 205 228 | FrRS JrSQ | Manhattan, Kan. (Manhattan) Manhattan, Kan. (Manhattan) | 95 | Ajhane Brager Travis Britz | OL DL |
| | # | Kip Daily | DB | 5-11 | 180 | Sr1L | College Station, Texas (Blinn College) | 27 | Ed Brown | DB |
| | # | Judah Jones | WR | 5-11 | 180 | FrHS | Shreveport, La. (Evangel Christian) | 45 | Marquel Bryant | DE |
| | # | Joe Hubener | QB | 6-4 | 205 | FrRS | Cheney, Kan. (Cheney) | 33 | Morgan Burns | DB |
| | # | Dillon Wilson | PK | 5-10 | 187 | SoSQ | Midlothian, Texas (Midlothian) | 6 42 | Deante Burton Austin Butterfield | WR TE |
| | # # | Mitch Lochbihler Evan Loomis | P WR | 6-6 6-2 | 240 216 | FrHS JrRS | Charlotte, N.C. (Charlotte Catholic) Macksville, Kan. (Dodge City CC) | 3 | Jack Cantele | PK |
| | # # | Vernon Vaughn | WR | 6-2 | 198 | FrHS | Kansas City, Kan. (Sumner Academy) | 5 | Jonathan Coleman | DB |
| | # | Lucas Munds | WR | 6-2 | 199 | FrRS | Hutchinson, Kan. (Hutchinson) | 99 | Valentino Coleman | DT |
| | # | Donnie Starks | DB | 5-11 | 180 | FrRS | Crosby, Texas (Crosby) | 46 | Dalton Converse | LS |
| | # | Stanton Weber | WR | 6-0 | 182 | So1L | Overland Park, Kan. (Bishop Miege) | 19 68 | Kody Cook William Cooper | QB OL |
| | # | Ty Zimmerman | DB | 6-1 | 204 | Sr3L | Junction City, Kan. (Junction City) | 47 | Myles Copeland | LB |
| | | Steven West Travis Green | WR DB | 6-0 6-1 | 196 207 | FrRS JrTR | Keller, Texas (Fossil Ridge) Omaha, Neb. (lowa Western CC) | 57 | Colborn Couchman | LB |
| | # | Curry Sexton | WR | 5-11 | 183 | Jr2L | Abilene, Kan. (Abilene) | 7 | Kip Daily | DB |
| | # | Nick Walsh | P | 5-10 | 198 | FrHS | Lyndon, Kan. (Lyndon) | 35 | Will Davis | LB |
| | # | Jake Waters | QB | 6-1 | 210 | JrTR | Council Bluffs, Iowa (Iowa Western CC) | 90 21 | Laton Dowling Kyle Echols | DE WR |
| | # | Randall Evans | DB | 6-0 | 190 | Jr2L | Miami, Fla. (Palmetto) | 72 | Aderius Epps | 0L |
| | # | Tyler Lockett | WR | 5-11 | 175 | Jr2L | Tulsa, Okla. (Booker T. Washington) | 17 | Jesse Ertz | QB |
| | # # | Matthew McCrane Jesse Ertz | PK QB | 5-10 6-4 | 165 199 | FrHS FrHS | Brownwood, Texas (Brownwood) Burlington, Iowa (Mediapolis) | 15 | Randall Evans | DB |
| | # | Weston Hiebert | DB | 6-0 | 193 | Jr1L | Canton, Kan. (Goessel) | 94 | Alauna Finau | DE |
| | # | Brogan Barry | DB | 6-2 | 195 | FrHS | Topeka, Kan. (Hayden) | 66 73 | B.J. Finney Randy Friesen | OL DE |
| 18 = | # | Andre McDonald | TE | 6-8 | 278 | Sr3L | Choctaw, Okla. (Choctaw) | 19 | Riley Galyon | DB |
| | # | Kody Cook | QB | 6-1 | 196 | JrTR | Louisburg, Kan. (Hutchinson CC) | 62 | Xavier Gates | DT |
| | # # | Riley Galyon DeMarcus Robinson | DB RB | 5-11 5-7 | 185 209 | FrHS JrSQ | Sterling, Kan. (Sterling) | 60 | Will Geary | DL |
| | # # | Dylan Schellenberg | DB | 6-0 | 189 | JrSQ JrRS | Wichita, Kan. (Northwest) Wichita, Kan. (Butler CC) | 54 27 | Taylor Godinet | DE |
| | # | Jonathan Truman | LB | 5-11 | 219 | Jr2L | Kechi, Kan. (Kapaun Mt. Carmel) | 13 | LeAndrew Gordon Travis Green | WR DB |
| 21 = | # | Kyle Echols | WR | 6-0 | 180 | FrHS | O'Fallon, Mo. (Fort Zumwalt West) | 48 | Glenn Gronkowski | FB |
| | # | Dante Barnett | DB | 6-1 | 186 | So1L | Tulsa, Okla. (Booker T. Washington) | 40 | Nate Guidry | DB |
| | # | TJ Roberts Cre Moore | RB | 5-10 | 197 | JrTR | Wamego, Kan. (MidAmerica Nazarene) | 48 | Ethan Hammes | Р |
| | # # | Collin Sexton | DB WR | 6-0 5-10 | 175 181 | FrHS FrRS | Broken Arrow, Okla. (Broken Arrow) Abilene, Kan. (Abilene) | 3 41 | Cody Harrison Logan Haug | WR DE |
| | # | Nate Jackson | DB | 5-11 | 185 | JrTR | Daly City, Calif. (College of San Mateo) | 84 | Zach Heiman | TE |
| 24 = | # | Charles Jones | RB | 5-10 | 197 | FrRS | Mandeville, La. (Mandeville) | 63 | Marcus Heit | ĹŠ |
| | | Joseph Bonugli | DB | 6-0 | 188 | Jr1L | San Antonio, Texas (Warren) | 17 | Weston Hiebert | DB |
| | | Dylan Veatch | WR | 5-11 | 191 | SoRS | Shawnee, Kan. (Indiana) | 31 97 | Taylor Hilgers | WR |
| 26 ± | # # | Nick Ramirez Ty Wendland | LB WR | 6-1 5-11 | 228 188 | FrHS FrHS | Lee's Summit, Mo. (Lee's Summit West) Leonardville, Kan. (Riley County) | 74 | Demonte Hood Kason Hostrup | DT OL |
| | # | Ed Brown | DB | 6-0 | 192 | JrSQ | Bradenton, Fla. (Bradenton Prep) | 8 | Joe Hubener | QB |
| | | LeAndrew Gordon | WR | 5-7 | 160 | FrHS | Arlington, Texas (Pantego Christian Academy) | 33 | John Hubert | RB |
| | | Jarvis Leverett | RB | 5-11 | 203 | FrRS | Katy, Texas (Cypress Lake) | 87 | Andre Jackson | TE |
| | # | Chance Pitcock | DB | 5-9 | 165 | FrHS | Russell, Kan. (Russell) Prairie View, Kan. (Phillipsburg HS) | 30 24 | Corey Jackson Nate Jackson | DB DB |
| 29 30 | | Sean Newlan Corey Jackson | DB DB | 6-2 5-9 | 200 155 | FrHS FrHS | St. Joseph, Mo. (Central) | 32 | Dakorey Johnson | LB |
| | # | Taylor Hilgers | WR | 5-9 | 175 | FrHS | Manhattan, Kan. (Manhattan) | 2 | Stephen Johnson | WR |
| 31 = | | Isaiah Williams | LB | 6-1 | 223 | FrHS | Dallas, Texas (Skyline) | 24 | Charles Jones | RB |
| 32 | | Dakorey Johnson | LB | 6-3 | 200 | JrTR | Mesquite, Texas (Trinity Valley CC) | 7 | Judah Jones | WR |
| | # | Morgan Burns | DB | 5-11 | 195 | So1L | Wichita, Kan. (Trinity Academy) | 39 49 | Austin Katsorelos Kip Keeley | FB LB |
| | # | John Hubert | RB FB | 5-7 | 191 | Sr3L | Waco, Texas (Midway) Colby, Kan. (Garden City CC) | 81 | Kyle Klein | WR |
| | # # | Adam Weber Tanner Wood | DE | 5-5 6-5 | 207 235 | JrTR FrHS | Conway Springs, Kan. (Conway Springs) | 65 | Matt Kleinsorge | 0L |
| | # | Will Davis | LB | 6-0 | 223 | FrRS | Southlake, Texas (Carroll) | 38 | Mark Krause | Р |
| 35 = | # | Ryan Mack | RB | 5-9 | 167 | FrHS | Buford, Ga. (Buford) | 28 61 | Jarvis Leverett Drew Liddle | RB OL |
| | # | Cade True | LB | 6-3 | 230 | FrHS | Salina, Kan. (Central) | 9 | Mitch Lochbihler | UL P |
| | # | Dayton Valentine | TE | 6-4 5.11 | 240 | FrHS | Baldwin, Kan. (Baldwin) | 16 | Tyler Lockett | WR |
| 37 38 | | Cody Marley Mark Krause | LB P | 5-11 5-11 | 243 218 | JrSQ JrSQ | Denton, Texas (Guyer) Kearney, Mo. (Missouri Southern) | 9 | Évan Loomis | WR |
| | # | Austin Katsorelos | r FB | 6-1 | 229 | FrRS | Leawood, Kan. (Blue Valley) | 78 | Cornelius Lucas | 0L |
| 39 ÷ | # | Cameron Morgan | DB | 5-9 | 194 | FrRS | Omaha, Neb. (Westside) | 35 82 | Ryan Mack Michael Mann | RB WR |
| 40 = | # | lan Patterson | PK | 5-11 | 233 | FrRS | Columbia, Mo. (Rock Bridge) | 62 37 | Cody Marley | LB |
| | # | Nate Guidry | DB | 6-0 | 183 | FrHS | Fort Worth, Texas (Arlington Heights) | 16 | Matthew McCrane | PK |
| 41 42 ± | # | Logan Haug Austin Butterfield | DE TE | 6-5 6-4 | 236 207 | SoSQ FrHS | Seneca, Kan. (B&B) Auroa, Colo. (Grandview) | 18 | Andre McDonald | TE |
| 44 7 | IT" | MUSUII DULLGI IIGIU | 1L | U= 1 | 407 | 11.7110 | העוסמ, סטוט. (עומוועיופייי) | | | |



| NO | | NAME | POS | HT | WT | YR-EX | HOMETOWN (LAST SCHOOL) |
|----|---|-------------------|-----|------|-----|-------|---------------------------------------|
| | # | Devon Nash | DE | 6-5 | 264 | JrTR | Omaha, Neb. (Iowa Western CC) |
| 43 | | Drew Scott | LS | 6-2 | 205 | FrHS | Cedar Rapids, Iowa (Xavier) |
| 44 | | Ryan Mueller | DE | 6-2 | 245 | Jr2L | Leawood, Kan. (St. Thomas Aquinas) |
| 45 | | Marquel Bryant | DE | 6-3 | 241 | So1L | Dallas, Texas (Skyline) |
| 46 | | Dalton Converse | LS | 5-11 | 221 | JrSQ | Clay Center, Kan. (Clay Center) |
| 47 | | Myles Copeland | LB | 6-0 | 217 | FrRS | Wichita, Kan. (Collegiate) |
| 48 | # | Glenn Gronkowski | FB | 6-3 | 234 | FrRS | Amherst, N.Y. (Williamsville North) |
| 48 | # | Ethan Hammes | Р | 5-9 | 197 | JrRS | Seneca, Kan. (Butler CC) |
| 49 | | Kip Keeley | LB | 6-2 | 205 | FrHS | LaCrosse, Kan. (LaCrosse) |
| 50 | | Tre Walker | LB | 6-3 | 225 | Sr3L | Olathe, Kan. (North) |
| 51 | | David Smith | LB | 6-0 | 230 | JrSQ | Argyle, Texas (Liberty Christian) |
| 52 | | Mike Moore | LB | 6-0 | 217 | So1L | Dallas, Texas (Skyline) |
| 53 | | Blake Slaughter | LB | 5-10 | 227 | Sr3L | Missouri City, Texas (Elkins) |
| 54 | | Taylor Godinet | DE | 6-3 | 243 | JrSQ | Wamego, Kan. (Wamego) |
| 55 | # | Logan Thompson | LB | 6-3 | 225 | FrHS | Sedwick, Kan. (Sedwick) |
| | # | Cody Whitehair | 0L | 6-4 | 309 | So1L | Abilene, Kan. (Abilene) |
| 56 | | Blake Baird | LB | 6-1 | 225 | FrHS | Silver Lake, Kan. (Silver Lake) |
| 57 | | Colborn Couchman | LB | 6-2 | 203 | FrRS | Scott City, Kan. (Scott Community) |
| 58 | | Trent Tanking | LB | 6-2 | 220 | FrHS | Holton, Kan. (Holton) |
| 59 | | Tyrone Ward | LB | 6-2 | 225 | JrTR | Oakland, Calif. (CC of San Francisco) |
| 60 | | Will Geary | DL | 6-0 | 290 | FrHS | Topeka, Kan. (Topeka) |
| 61 | | Drew Liddle | 0L | 6-3 | 288 | Jr1L | Oak Grove, Mo. (Grain Valley) |
| 62 | | Xavier Gates | DT | 6-3 | 316 | SoSQ | Harrisburg, Pa. (Harrisburg) |
| 63 | | Marcus Heit | LS | 6-3 | 244 | Sr2L | Derby, Kan. (Derby) |
| 65 | | Matt Kleinsorge | 0L | 6-5 | 306 | So1L | Olathe, Kan. (Olathe South) |
| | # | B.J. Finney | ÔL | 6-4 | 303 | Jr2L | Andale, Kan. (Andale) |
| | # | | DL | 5-10 | 260 | FrRS | Wellsville, Kan. (Wellsville) |
| 67 | | Reid Najvar | 0L | 6-4 | 290 | FrHS | Spring, Texas (Klein Oak) |
| 68 | | William Cooper | 0L | 6-4 | 307 | Sr1L | Hayti, Mo. (Hayti) |
| 69 | | Reed Bergstrom | ÔL | 6-2 | 305 | JrTR | Clyde, Kan. (Butler CC) |
| 70 | | Will Ash | 0L | 6-2 | 338 | FrRS | Indianapolis, Ind. (Cathedral) |
| 71 | | Chance Allen | 0L | 6-5 | 295 | FrHS | Klein, Texas (Collins) |
| 72 | | Aderius Epps | 0L | 6-1 | 311 | FrRS | Cedar Hill, Texas (Cedar Hill) |
| | # | Randy Friesen | DE | 6-8 | 229 | FrHS | Meade, Kan. (Meade) |
| | # | Tavon Rooks | 0L | 6-5 | 280 | Sr1L | Randallstown, Md. (Navarro JC) |
| 74 | | Kason Hostrup | 0L | 6-4 | 295 | SoSQ | Sachse, Texas (Sachse) |
| 75 | | Jordan Willis | DE | 6-5 | 250 | FrHS | Kansas City, Mo. (Rockhurst) |
| 76 | | Ajhane Brager | 0L | 6-4 | 280 | FrHS | Magnolia, Texas (Magnolia) |
| 77 | | Boston Stiverson | 0L | 6-4 | 312 | So1L | Andover, Kan. (Andover Central) |
| 78 | | Cornelius Lucas | 0L | 6-9 | 328 | Sr3L | New Orleans, La. (Edna Karr) |
| 79 | | Keenan Taylor | 0L | 6-4 | 290 | Sr3L | Tulsa, Okla. (Booker T. Washington) |
| 80 | | Cody Small | TE | 6-4 | 237 | FrHS | Cypress, Texas (Cypress Woods) |
| 81 | | Kyle Klein | WR | 6-4 | 210 | So1L | Loveland, Colo. (Loveland) |
| 82 | | Michael Mann | WR | 5-10 | 168 | FrRS | Aledo, Texas (Aledo) |
| 83 | | Logan Stephens | WR | 6-0 | 200 | Sr1L | Grinnell, Kan. (Dodge City CC) |
| 84 | | Zach Heiman | TE | 6-6 | 230 | FrHS | Chapman, Kan. (Chapman) |
| 85 | | Zach Trujillo | TE | 6-5 | 256 | Jr2L | Edmond, Okla. (Deer Creek) |
| 86 | | Tramaine Thompson | WR | 5-8 | 167 | Sr3L | Jenks, Okla. (Jenks) |
| 87 | | Andre Jackson | TE | 6-5 | 225 | JrRS | Miami, Fla. (West Hills CC) |
| 88 | | Torell Miller | WR | 6-2 | 216 | Sr3L | New Orleans, La. (O. Perry Walker) |
| 89 | | Zach Nemechek | FB | 6-3 | 243 | Jr2L | Quinter, Kan. (Quinter) |
| 90 | | Laton Dowling | DE | 6-3 | 254 | Jr2L | Dodge City, Kan. (Dodge City) |
| 91 | | DeAndre Roberts | DT | 6-5 | 280 | JrTR | Sylmar, Calif. (Ventura CC) |
| 92 | | Matt Seiwert | DL | 6-3 | 289 | FrHS | Conway Springs, Kan. (Conway Springs) |
| 94 | | Alauna Finau | DE | 6-1 | 258 | Sr1L | Compton, Calif. (Cerritos College) |
| 95 | | Travis Britz | DL | 6-4 | 293 | So1L | Harrisonville, Mo. (Harrisonville) |
| 96 | | Zach Befort | DT | 6-3 | 265 | FrHS | Wichita, Kan (Bishop Carroll) |
| 97 | | Demonte Hood | DL | 6-0 | 303 | FrRS | Arlington, Texas (Bowie) |
| 98 | | Chaquil Reed | DL | 6-3 | 309 | Sr1L | Wichita, Kan. (Butler CC) |
| 99 | | Valentino Coleman | DT | 6-2 | 285 | JrTR | Seattle, Wash. (College of San Mateo) |
| | | | | | | | |

ALPHABETICAL

| | ALPHABETICAL | • |
|----------|-----------------------------------|----------|
| NO | NAME | POS |
| 2 | Carl Miles, Jr. | DB |
| 88 | Torell Miller | WR |
| 23 | Cre Moore | DB |
| 52 | Mike Moore | LB |
| 39 44 | Cameron Morgan Ryan Mueller | DB DE |
| 10 | Lucas Munds | WR |
| 67 | Reid Najvar | 0L |
| 42 | Devon Nash | DE |
| 89 | Zach Nemechek | FB |
| 29 | Sean Newland | DB |
| 69 | Logan O'Dea | DL |
| 40 | lan Patterson | PK DB |
| 28 26 | Chance Pitcock Nick Ramirez | LB |
| 98 | Chaguil Reed | DL |
| 91 | DeAndre Roberts | DT |
| 4 | Dorian Roberts | DB |
| 22 | TJ Roberts | RB |
| 20 | DeMarcus Robinson | RB |
| 73 | Tavon Rooks | 0L |
| 5 4 | Robert Rose Daniel Sams | RB QB |
| 20 | Dylan Schellenberg | DB |
| 43 | Drew Scott | LS |
| 92 | Matt Seiwert | DL |
| 23 | Collin Sexton | WR |
| 14 | Curry Sexton | WR |
| 53 | Blake Slaughter | LB |
| 80 51 | Cody Small | TE LB |
| 51 | Davis Smith Tate Snyder | LB |
| 10 | Donnie Starks | DB |
| 83 | Logan Stephens | WR |
| 77 | Boston Stiverson | 0L |
| 58 | Trent Tanking | LB |
| 79 | Keenan Taylor | 0L |
| 55 | Logan Thompson | LB |
| 86 36 | Tramaine Thompson Cade True | WR LB |
| 85 | Zach Trujillo | TE |
| 21 | Jonathan Truman | LB |
| 36 | Dayton Valentine | TE |
| 9 | Vernon Vaughn | WR |
| 25 | Dylan Veatch | WR |
| 50 | Tre Walker Nick Walsh | LB P |
| 14 59 | Tyrone Ward | LB |
| 15 | Jake Waters | QB |
| 34 | Adam Weber | FB |
| 12 | Stanton Weber | WR |
| 26 | Ty Wendland | WR |
| 13 | Steven West | WR |
| 55 31 | Cody Whitehair Isaiah Williams | OL LB |
| 75 | Jordan Willis | DE |
| 8 | Dillon Wilson | PK |
| 34 | Tanner Wood | DE |
| 12 | Ty Zimmerman | DB |
| | | |

As of July 1, 2013

PRONUNCIATION GUIDE

| PLAYERS | |
|------------------|----------------------|
| Joseph BONUGLI | buh-NOOG-lee |
| AJHANE BRAGER | uh-ZHAWN-ee BRAY-gur |
| DEANTE Burton | dee-0N-tay |
| Jack CANTELE | can-TELL-ie |
| LATON Dowling | LAY-ton |
| ADERIUS Epps | uh-DARE-ee-us |
| ALAUNA FINAU | uh-LAH-nuh FEE-now |
| Taylor GODINET | GODE-uh-nay |
| Glenn GRONKOWSKI | gron-COW-ski |
| Ethan HAMMES | HAH-mess |
| | |

| Logan HAUG | howg |
|-----------------|---------------|
| Marcus HEIT | hite |
| Weston HIEBERT | HE-bert |
| DEMONTE Hood | duh-MON-tay |
| Kason HOSTRUP | HOSS-strup |
| Joe HUBENER | HUEB-ner |
| Matt KLEINSORGE | KLEIN-sor-gee |
| Jarvis LEVERETT | LEV-ret |
| Drew LIDDLE | LID-ull |
| TORELL Miller | tore-RELL |
| Ryan MUELLER | MULE-er |
| • | |

| NYE-vuhr | Reid NAJVAR | howg |
|---------------|------------------|----------|
| NEEM-uh-check | Zach NEMECHEK | hite |
| shuh-KEEL | CHAQUIL Reed | HE-bert |
| SYE-wert | Matt SEIWERT | 10N-tay |
| STYE-ver-son | Boston STIVERSON | S-strup |
| true-HEE-low | Zach TRUJILLO | JEB-ner |
| | | sor-gee |
| | COACHES | .LEV-ret |
| DIM-ul | Dana DIMEL | .LID-ull |
| CY-lur | Blake SEILER | e-RELL |



| SQUAD BREAKDOWN | | SPECIALISTS (1 Marcus Heit |
|------------------------|-----|--------------------------------|
| True Freshmen | | Marcus Heit |
| Redshirt Freshmen | | LETTED |
| Sophomores | | LETTER |
| Juniors | | OFFENSE (9) |
| Seniors | 20 | Ethan Douglas |
| , | • | Chris Harper |
| LETTERMEN RETURNING (| 41) | Ben Kall |
| OFFENSE (21) | | Collin Klein |
| William Cooper | 0L | Tomasi Mariner |
| BJ Finney | 0L | Zach McFall Angelo Pease |
| John Hubert | RB | Nick Puetz |
| Kyle Klein | WR | Travis Tannhaill |
| Matt Kleinsorge | 0L | II avis iaililliaili |
| Drew Liddle | | DEFENSE (16) |
| Tyler Lockett | | Javonta Boyd |
| Cornelius Lucas | | Nick Briney |
| Andre McDonald | | Arthur Brown |
| Torell Miller | | Allen Chapman . |
| Zach Nemechek | | Jarell Childs |
| Tavon Rooks | | Adam Davis |
| Robert Rose | | Thomas Ferguso |
| Daniel Sams | | Roman Fields |
| Curry Sexton | | Jared Loomis |
| Boston Stiverson | | Vai Lutui |
| Keenan Taylor | | Nigel Malone |
| Tramaine Thompson | | Jarard Milo |
| Zach Trujillo | | John Sua |
| Stanton Weber | | Justin Tuggle |
| Cody Willelian | UL | Meshak Williams |
| DEFENSE (19) | | Braden Wilson |
| Dante Barnett | DB | |
| Joseph Bonugli | | SPECIALISTS (3 |
| Travis Britz | | Anthony Cantele |
| Marquel Bryant | | Ryan Doerr |
| Morgan Burns | | Brandon Klimek. |
| Jonathan Coleman | | |
| Kip Daily | DB | STARTE |
| Laton Dowling | DE | OFFENSE (4) |
| Randall Evans | DB | Chris Harper |
| Alauna Finau | DE | Collin Klein |
| Weston Hiebert | DB | Travis Tannahill |
| Carl Miles | DB | Braden Wilson |
| Mike Moore | LB | |
| Ryan Mueller | | DEFENSE (8) |
| Chaquil Reed | | Arthur Brown |
| Blake Slaughter | | Allen Chapman . |
| Johnathan Truman | | Jarell Childs |
| Tre Walker | | Adam Davis |
| Ty Zimmerman | DB | Vai Luitui |
| | | Nigel Malone |
| SPECIALISTS (1) | 10 | John Sua |
| Marcus Heit | L3 | Meshak Williams |
| STARTERS RETURNING (11 | ١ | SPECIALISTS (2 |
| • | , | Anthony Cantele |
| OFFENSE (7) | 0.1 | Ryan Doerr |
| B.J. Finney | | |
| John Hubert | | REDSHI |
| Tyler Lockett | | |
| Cornelius Lucas | | OFFENSE (15) |
| Tavon Rooks | | William Ash |
| Keenan Taylor | | Deante Burton |
| Cody Whitehair | UL | Aderius Epps Glenn Gronkows |
| DECENCE (2) | | |
| DEFENSE (3) | DD. | Joe Hubener Andre Jackson |
| Randall Evans | | Charles Jones |
| Tre WalkerTy Zimmerman | | Austin Katsorelo |
| ıy zınınıcıman | | larvis Lavaratt |

| PECIALISTS (1) arcus HeitLS | |
|---|--|
| ETTERMENT OCT (20) | |
| .ETTERMEN LOST (28) FFENSE (9) | |
| than DouglasOL | |
| hris HarperWR | |
| en KallFB | |
| ollin KleinQB omasi MarinerOL | |
| ach McFallWR | |
| ngelo PeaseRB | |
| ick PuetzOL | |
| avis TannhaillTE | |
| EFENSE (16) | |
| vonta BoydDL | |
| ick BrineyLB rthur BrownLB | |
| llen Chapman | |
| rell ChildsLB | |
| dam DavisDE | |
| nomas Ferguson | |
| oman FieldsLB ared LoomisLB | |
| ai LutuiDL | |
| igel MaloneDB | |
| rard MiloDB | |
| hn SuaDL | |
| ıstin TuggleLB eshak WilliamsDE | |
| raden Wilson FB | |
| PECIALISTS (3) | |
| nthony CantelePK | |
| yan DoerrP | |
| randon KlimekPK | |
| STARTERS LOST (14) | |
| FFENSE (4) | |
| hris HarperWR | |
| ollin KleinWR | |
| avis TannahillTE | |
| raden WilsonFB | |
| EFENSE (8) | |
| rthur BrownLB | |
| llen ChapmanDB irell ChildsLB | |
| dam DavisDE | |
| ai LuituiDL | |
| igel MaloneDB | |
| | |
| hn Sua | |
| ıhn SuaDL eshak WilliamsDE | |
| eshak WilliamsDE PECIALISTS (2) | |
| eshak WilliamsDE PECIALISTS (2) nthony Cantele | |
| eshak WilliamsDE PECIALISTS (2) | |
| eshak WilliamsDE PECIALISTS (2) nthony Cantele | |
| eshak Williams | |
| PECIALISTS (2) htthony Cantele | |
| PECIALISTS (2) nthony Cantele | |
| PECIALISTS (2) nthony Cantele | |
| PECIALISTS (2) nthony Cantele PK yan Doerr P REDSHIRTS (25) FFENSE (15) iilliam Ash OL eante Burton WR derius Epps OL lenn Gronkowski FB | |
| PECIALISTS (2) nthony Cantele PK yan Doerr P REDSHIRTS (25) P FFENSE (15) F illiam Ash OL eante Burton WR derius Epps OL lenn Gronkowski FB ne Hubener QB ndre Jackson TE | |
| PECIALISTS (2) nthony Cantele PK yan Doerr P REDSHIRTS (25) FFENSE (15) iilliam Ash OL eante Burton WR derius Epps OL lenn Gronkowski FB ie Hubener QB | |

| Collin Sexton W Dylan Veatch W Steven West W DEFENSE (8) Myles Copeland L Colborn Couchman L Will Davis L Demonte Hood D Cameron Morgan D Logan O'Dea D Donnie Starks D Dylan Schellenberg D SPECIALISTS (2) Ethan Hammes lan Patterson P SPRING SIGNEES (34) |
|---|
| Lucas Munds W Collin Sexton W Dylan Veatch W Steven West W DEFENSE (8) W Myles Copeland L Colborn Couchman L Will Davis L Demonte Hood D Cameron Morgan D Logan O'Dea D Donnie Starks D Dylan Schellenberg D SPECIALISTS (2) Ethan Hammes lan Patterson P SPRING SIGNEES (34) |
| Collin Sexton |
| Dylan Veatch W Steven West W DEFENSE (8) Myles Copeland L Colborn Couchman L Will Davis L Demonte Hood D Cameron Morgan D Logan O'Dea D Donnie Starks D Dylan Schellenberg D SPECIALISTS (2) Ethan Hammes lan Patterson P SPRING SIGNEES (34) |
| Defense (8) Myles Copeland |
| DEFENSE (8) Myles Copeland |
| Myles Copeland L Colborn Couchman L Will Davis L Demonte Hood D Cameron Morgan D Logan O'Dea D Donnie Starks D Dylan Schellenberg D SPECIALISTS (2) Ethan Hammes Ian Patterson P SPRING SIGNEES (34) |
| Colborn Couchman L Will Davis L Demonte Hood D Cameron Morgan D Logan O'Dea D Donnie Starks D Dylan Schellenberg D SPECIALISTS (2) Ethan Hammes Ian Patterson P SPRING SIGNEES (34) |
| Will Davis L Demonte Hood D Cameron Morgan D Logan O'Dea D Donnie Starks D Dylan Schellenberg D SPECIALISTS (2) Ethan Hammes Ian Patterson P SPRING SIGNEES (34) |
| Demonte Hood D Cameron Morgan D Logan O'Dea D Donnie Starks D Dylan Schellenberg D SPECIALISTS (2) Ethan Hammes Ian Patterson P SPRING SIGNEES (34) |
| Cameron Morgan D Logan O'Dea D Donnie Starks D Dylan Schellenberg D SPECIALISTS (2) Ethan Hammes Ian Patterson P SPRING SIGNEES (34) |
| Logan O'Dea D Donnie Starks D Dylan Schellenberg D SPECIALISTS (2) Ethan Hammes Ian Patterson P SPRING SIGNEES (34) |
| Donnie Starks D Dylan Schellenberg D SPECIALISTS (2) Ethan Hammes Ian Patterson P SPRING SIGNEES (34) |
| Dylan Schellenberg D SPECIALISTS (2) Ethan Hammes Ian Patterson P SPRING SIGNEES (34) |
| SPECIALISTS (2) Ethan Hammes lan Patterson |
| Ethan Hammes |
| Ethan Hammes |
| SPRING SIGNEES (34) |
| SPRING SIGNEES (34) |
| ` ' |
| ` ' |
| OLLENGE (11) |
| Chance Allen |
| Ajahne Brager |
| Austin Butterfield |
| Jesse ErtzQ |
| LeAndrew Gordon |
| Judah JonesW |
| Reid Najvar0 |
| Cody Small |
| Dayton ValentineT |
| Vernon VaughnW |
| Jake WatersQ |
| Jano Hators |
| DEFENSE (20) |
| Blake BairdL |
| Brogan BarryD |
| Valentino ColemanD |
| Randy FriesenD |
| Will GearyD |
| Travis GreenD |
| Nate JacksonD |
| Dakorey JohnsonL |
| Kip KeeleyL |
| Cre MooreD |
| Devon NashDevon Nash |
| Sean NewlanD |
| Nick RamirezL |
| DeAndre RobertsD |
| Matt SeiwertAT |
| Tren TankingL |
| |
| |
| Isaiah WilliamsL |
| Isaiah WilliamsL Jordan WillisD |
| Logan Thompson |
| Isaiah Williams L Jordan Willis D Tanner Wood D |
| Isaiah Williams L Jordan Willis D Tanner Wood D SPECIALISTS (3) |
| Isaiah Williams L Jordan Willis D Tanner Wood D SPECIALISTS (3) Mitch Lochbihler |
| Isaiah Williams L Jordan Willis D Tanner Wood D SPECIALISTS (3) |



| OPPONENT | TOTAL | Н | A | N | LAST | OPPONENT TOTAL | Н | A | N | LAST | ПОМЕС | OMING GA | MEC 12: | 1 61 51 |
|---|---------|---------|------------|-------------------|--------------|------------------------------------|------------|------------|-----|------|--------------------------|------------------------------|-------------|----------------|
| Air Force | | 1-0 | 1-0 | 1-0 | 1979 | McNeese State (La.)1-0 | 1-0 | 0-0 | 0-0 | 2003 | DATE | OPPONENT | W/L | SCORE |
| Akron | 1-0 | 1-0 | 0-0 | 0-0 | 1995 | Memphis2-1 | 1-0 | 1-1 | 0-0 | 1973 | 10/23/15 | Kansas | Ĺ | 7-19 |
| Arizona | 1-5-1 | 0-0 | 1-5-1 | 0-0 | 1978 | Miami2-0 | 1-0 | 1-0 | 0-0 | 2012 | 11/11/16 11/3/17 | Missouri Kansas | W L | 7-6 0-9 |
| Arizona State | | 0-0 | 0-5 | 1-0 | 2002 | Michigan State0-5-1 | 0-0 | 0-5-1 | 0-0 | 1958 | 1918 | No Game | - | 0-3 |
| Arkansas | | 1-0 | 1-0 | 1-2 | 2011 | Minnesota2-1 | 1-0 | 1-1 | 0-0 | 1994 | 11/22/19 | Oklahoma | L | 3-14 |
| Arkansas State | | 2-0 | 0-0 | 0-0 | 1980 | Mississippi State0-2 | 0-1 | 0-1 | 0-0 | 1977 | 11/12/20 11/19/21 | lowa State Oklahoma | L W | 0-17 14-7 |
| Army | | 0-1 | 0-1 | 0-0 | 1987 | Missouri32-60-5 | 16-29-3 | 16-31-2 | 0-0 | 2011 | 10/28/22 | Kansas | T | 7-7 |
| Auburn | | 0-1 | 0-2 | 0-0 | 2007 | Missouri State3-0 | 3-0 | 0-0 | 0-0 | 2012 | 11/3/23 11/22/24 | Missouri Nebraska | L L | 2-4 0-24 |
| Austin Peay (Tenn.) | | 0-1 | 0-0 | 0-0 | 1987 | Mo. School of Mines1-0 | 1-0 | 0-0 | 0-0 | 1910 | 11/14/25 | Nebraska | Ť | 0-0 |
| Baker (Kan.) | 6-1 | 6-0 | 0-1 | 0-0 | 1950 | Montana1-0 | 1-0 | 0-0 | 0-0 | 1992 | 10/16/26 | Kansas | W | 27-0 |
| Ball State | | 1-0 | 0-0 | 0-0 | 2000 | Montana State1-0 | 1-0 | 0-0 | 0-0 | 2008 | 11/19/27 10/20/28 | Nebraska Kansas | Ĺ | 0-33 0-7 |
| BAYLOR | | 4-0 | 3-3 | 0-0 | 2012 | Nebraska15-78-2 | 7-35-2 | 8-42 | 0-1 | 2010 | 10/26/29 | Oklahoma | Ļ | 13-14 |
| Bethany (Kan.) | | 1-3 | 1-1 | 0-0 | 1928 | Nevada-Las Vegas2-0 | 1-0 | 1-0 | 0-0 | 1994 | 10/18/30 11/14/31 | Kansas Nebraska | L L | 0-14 3-6 |
| Boston College | | 0-0 | 0-3 | 0-1 | 1994 | New Mexico1-4 | 1-2 | 0-2 | 0-0 | 1990 | 11/19/32 | Kansas | Ĺ | 0-19 |
| Bowling Green | | 1-0 | 0-0 | 0-0 | 1952 | New Mexico State4-0 | 4-0 | 0-0 | 0-0 | 2001 | 10/21/33 10/20/34 | Nebraska Kansas | L W | 0-9 13-0 |
| Brigham Young | | 4-0 | 0-3 | 0-1 | 1997 | NORTH DAKOTA STATE1-0 | 1-0 | 0-0 | 0-0 | 1931 | 10/20/34 | Nebraska | T | 0-0 |
| California | | 0-0 | 0-0 | 1-0 | 2003 | North Texas6-1 | 5-1 | 1-0 | 0-0 | 2012 | 10/24/36 | Kansas | W | 26-6 |
| Camp Funston | | 2-0 | 0-0 | 0-0 | 1920 | Northern Illinois4-2 | 3-1 | 1-1 | 0-0 | 1998 | 10/30/37 10/29/38 | Oklahoma Kansas | L L | 0-19 7-27 |
| Central Florida | | 1-0 | 0-0 | 0-0 | 2010 | Northern Iowa0-3 | 0-3 | 0-0 | 0-0 | 1989 | 10/28/39 | Nebraska | L | 9-25 |
| Centre College (Ky.) | | 1-0 | 0-0 | 0-0 | 1930 | Ohio1-0 | 1-0 | 0-0 | 0-0 | 1997 | 10/26/40 11/1/41 | Kansas Nobraska | W | 20-0 12-6 |
| Chapman HS | | 2-0-2 | 0-0-1 | 0-0 | 1902 | Ohio State0-1 | 0-0 | 0-0 | 0-1 | 2003 | 10/24/42 | Nebraska Kansas | Ľ | 7-19 |
| Cincinnati | | 1-2 | 1-2 | 0-0 | 1996 | OKLAHOMA18-71-4 | 10-35-1 | 7-35-3 | 1-1 | 2012 | 11/6/43 | Nebraska | L | 7-13 |
| Clyde HS | 1-0 | 1-0 | 0-0 | 0-0 | 1903 | OKLAHOMA STATE23-36 | 15-17 | 8-19 | 0-0 | 2012 | 11/11/44 11/10/45 | Kansas Nebraska | W | 18-14 0-24 |
| Colorado | 20-45-1 | 15-17-1 | 5-28 | 0-0 | 2010 | Olathe N.A.S0-1-1 | 0-1-1 | 0-0 | 0-0 | 1945 | 11/16/46 | Kansas | Ĺ | 0-34 |
| Colorado College | 0-1 | 0-0 | 0-1 | 0-0 | 1910 | Oregon0-1 | 0-0 | 0-0 | 0-1 | 2012 | 10/25/47 | Nebraska Missouri | L | 7-14 |
| Colorado State | 5-1 | 3-0 | 1-1 | 1-0 | 1995 | Oregon State1-0 | 1-0 | 0-0 | 0-0 | 1979 | 10/30/48 11/5/49 | Missouri Oklahoma | L L | 7-49 39-0 |
| Creighton (Neb.) | 8-1 | 3-0 | 5-1 | 0-0 | 1937 | Ottawa (Kan.)3-3 | 3-3 | 0-0 | 0-0 | 1907 | 11/4/50 | Iowa State | L | 7-13 |
| Drake (lowa) | 2-3 | 1-2 | 1-1 | 0-0 | 1981 | Pacific (Calif.)1-0-1 | 1-0 | 0-0-1 | 0-0 | 1974 | 10/20/51 10/4/52 | Colorado Missouri | L L | 7-20 0-26 |
| Drury (Mo.) | 1-0 | 0-0 | 1-0 | 0-0 | 1910 | Penn State0-2 | 0-1 | 0-1 | 0-0 | 1969 | 10/4/32 | Oklahoma | Ĺ | 0-20 |
| Duquesne (Pa.) | 1-1 | 0-0 | 1-0 | 0-1 | 1942 | Purdue0-3 | 0-0 | 0-2 | 0-1 | 1998 | 11/13/54 | Iowa State | W | 12-7 |
| Eastern Illinois | 1-0 | 1-0 | 0-0 | 0-0 | 2002 | Rice2-0 | 1-0 | 1-0 | 0-0 | 1996 | 10/29/55 11/17/56 | Oklahoma Iowa State | L W | 7-40 32-6 |
| Eastern Kentucky | 1-0 | 1-0 | 0-0 | 0-0 | 2011 | St. Mary's (Kan.)1-3 | 1-0 | 0-3 | 0-0 | 1905 | 10/19/57 | Colorado | Ë | 14-42 |
| Emporia College (Kan.) | | 5-1 | 0-1 | 0-0 | 1921 | Saint Louis0-1 | 0-0 | 0-1 | 0-0 | 1948 | 10/18/58 | Missouri | L | 8-32 |
| Florida | | 0-0 | 0-2 | 0-0 | 1973 | San Francisco0-1 | 0-0 | 0-1 | 0-0 | 1946 | 11/7/59 11/5/60 | Oklahoma Oklahoma State | L L | 0-36 7-28 |
| Florida Atlantic | | 1-0 | 0-0 | 0-0 | 2006 | San Jose State1-1 | 1-0 | 0-1 | 0-0 | 2007 | 10/21/61 | Colorado | L | 0-13 |
| Florida International | | 1-0 | 0-0 | 0-0 | 2005 | South Carolina1-2 | 1-0 | 0-2 | 0-0 | 1984 | 11/17/62 10/26/63 | lowa State Oklahoma | L L | 14-28 9-34 |
| Florida State | | 0-1 | 0-2 | 0-0 | 1977 | South Dakota3-0 | 3-0 | 0-0 | 0-0 | 1982 | 10/20/03 | Kansas | Ĺ | 0-7 |
| Fort Hays State (Kan.) | | 8-2-1 | 0-0 | 0-0 | 1949 | South Dakota State2-0 | 1-0 | 1-0 | 0-0 | 1960 | 10/23/65 | Oklahoma | L T | 0-27 |
| Fort Riley (Kan.) | | 3-2-1 | 0-1 | 0-0 | 1942 | Southern California2-0 | 1-0 | 1-0 | 0-0 | 2002 | 10/29/66 10/21/67 | Kansas Oklahoma | Ĺ | 3-3 7-46 |
| Fresno State | | 0-1 | 0-1 | 0-0 | 2007 | Southwestern (Kan.)6-1-1 | 6-1-1 | 0-0 | 0-0 | 1916 | 11/16/68 | Kansas | L | 29-38 |
| Friends (Kan.) | | 1-0 | 0-0 | 0-0 | 1915 | Syracuse1-1 | 0-0 | 0-0 | 1-1 | 2001 | 10/25/69 11/7/70 | Oklahoma Oklahoma State | W | 59-21 28-15 |
| Grinnell (lowa) | | 1-0 | 1-0 | 0-0 | 1923 | Tampa2-0 | 1-0 | 1-0 | 0-0 | 1973 | 10/16/71 | Iowa State | ï | 0-24 |
| Hardin-Simmons (Texas) | | 0-0 | 0-1 | 0-0 | 1946 | TCU3-3 | 2-1 | 1-2 | 0-0 | 2012 | 11/11/72 | Oklahoma State | | 14-45 |
| Haskell Institute (Kan.) | | 6-3 | 0-0 | 0-0 | 1919 | Temple3-0 | 3-0 | 0-0 | 0-0 | 1999 | 10/27/73 11/9/74 | Oklahoma Oklahoma State | L L | 14-56 5-29 |
| Idaho State | | 1-0 | 0-0 | 0-0 | 1991 | Tennessee1-0 | 0-0 | 0-0 | 1-0 | 2001 | 10/18/75 | Oklahoma | L | 3-25 |
| Illinois | | 0-0 | 0-1 | 0-0 | 1948 | Tennessee Tech2-0 | 2-0 | 0-0 | 0-0 | 2009 | 11/13/76 11/12/77 | Oklahoma State Iowa State | L L | 21-45 15-22 |
| Illinois State | | 1-0 | 0-0 | 0-0 | 2006 | TEXAS8-5 | 5-1 | 3-4 | 0-0 | 2012 | 10/21/78 | Missouri | Ĺ | 14-56 |
| Indiana | | 1-0 | 1-3 | 0-0 | 1965 | Texas A&M7-8 | 4-3 | 3-3 | 0-2 | 2012 | 10/13/79 | Iowa State | L | 3-7 |
| Indiana State | | 3-0 | 0-0 | 0-0 | 1998 | Texas-El Paso1-1 | 1-0 | 0-1 | 0-0 | 1999 | 10/25/80 10/31/81 | Missouri Iowa State | L W | 3-13 10-7 |
| lowa | | 0-1 | 0-4 | 1-0 | 2000 | TEXAS TECH5-8 | 3-2 | 2-6 | 0-0 | 2012 | 10/9/82 | Missouri | T | 7-7 |
| IOWA STATE | | 25-21-1 | 16-28-3 | 2-0 | 2012 | Troy State (Ala.)1-0 | 1-0 | 0-0 | 0-0 | 2012 | 11/12/83 10/20/84 | Iowa State Missouri | L L | 27-49 21-61 |
| Junction City HS | | 1-0 | 0-0 | 0-0 | 1898 | Tulane0-1 | 0-0 | 0-0 | 0-0 | 1988 | 10/20/84 | Oklahoma | L | 6-41 |
| KANSAS | | 23-28-3 | | 0-0 0-0 | 2012 | Tulsa6-11-1 | 0-0 3-2 | 3-9-1 | 0-0 | 1988 | 10/25/86 | Missouri | L | 6-17 |
| Kansas City Medical | | 0-1 | 0-0 | 0-0 | 1901 | UCLA1-1 | 3-2 1-0 | 0-1 | 0-0 | 2010 | 10/17/87 10/1/88 | Oklahoma Louisiana Tech | L L | 10-59 28-31 |
| Kansas City Vets | | 1-0 | 0-0 | 0-0 | 1901 | Utah State2-3 | 1-0 2-2 | 0-1 0-1 | 0-0 | 1999 | 10/28/89 | Kansas | L | 16-21 |
| KSTC-Emporia State | | | | 0-0 | | Vanderbilt0-1 | | | | | 11/3/90 | Iowa State | W | 28-14 |
| | | 10-2-3 | 3-6 0.0 | | 1940 1931 | Virginia Tech1-1 | 0-0 0 1 | 0-1 | 0-0 | 1984 | 10/12/91 11/5/92 | Kansas Iowa State | W | 16-12 22-13 |
| KSTC-Pittsburg | | 1-0 | 0-0 | 0-0 | | • | 0-1 0-1 | 1-0 | 0-0 | 1968 | 10/30/93 | Oklahoma | W | 21-7 |
| Kansas Wesleyan | | 4-0 | 0-0 | 3-0 | 1942 | Wake Forest1-1 | 0-1 | 1-0 | 0-0 | 1976 | 11/5/94 | lowa State Oklahoma | W | 38-20 49-10 |
| Kent State | | 1-0 | 0-0 | 0-0 | 2011 | Washburn (Kan.)18-10-2 | 8-4-1 | 10-6-1 | 0-0 | 1943 | 11/4/95 11/23/96 | lowa State | W | 35-20 |
| Kentucky | | 1-0 | 0-3 | 0-0 | 1983 | Washington1-4 | 0-0 | 0-4 | 1-0 | 1999 | 10/18/97 | Texas A&M | W | 36-17 |
| Long Beach State | | 0-1 | 0-0 | 0-0 | 1983 | Washington (Mo.)4-1 | 2-1 | 2-0 | 0-0 | 1933 | 10/24/98 10/30/99 | lowa State Baylor | W | 52-7 48-7 |
| LOUISIANA | | 3-0 | 0-1 | 0-0 | 2009 | Washington HS0-0-1 | 0-0 | 0-0-1 | 0-0 | 1901 | 10/21/2000 | Texas Tech | W | 28-23 |
| Louisiana-Monroe | | 2-0 | 0-0 | 0-0 | 2002 | WEST VIRGINIA2-1 | 0-0 | 2-1 | 0-0 | 2012 | 10/27/2001 | Kansas Iowa Stata | W | 40-6 |
| Louisiana State | | 0-0 | 0-1 | 0-0 | 1980 | Western Illinois2-0 | 2-0 | 0-0 | 0-0 | 1990 | 11/9/2002 11/1/2003 | lowa State Baylor | W | 58-7 38-10 |
| Louisiana Tech | | 2-1 | 0-0 | 0-0 | 2001 | Western Kentucky3-0 | 3-0 | 0-0 | 0-0 | 2004 | 10/30/2004 | Texas Tech | L | 25-35 |
| Louisville | | 0-1 | 0-1 | 0-0 | 2008 | Wichita State17-4-2 | 12-3-1 | 5-1-1 | 0-0 | 1985 | 10/29/2005 | Colorado | L W | 20-23 |
| Manhattan HS | | 1-0 | 0-0 | 0-0 | 1901 | William Jewell (Mo.)1-1 | 1-1 | 0-0 | 0-0 | 1943 | 10/28/2006 10/27/2007 | lowa State Baylor | W | 31-10 51-14 |
| Manhattan (N.Y.) | | 0-0 | 0-0-1 | 0-0 | 1934 | Wisconsin0-2 | 0-0 | 0-1 | 0-1 | 1982 | 10/25/2008 | Oklahoma | L | 35-58 |
| | 6.7 | 1-0 | 5-7 | 0-0 | 1956 | Wyoming4-4 | 2-2 | 1-2 | 1-0 | 1993 | 10/24/2009 | Colorado | W | 20-6 |
| Marquette (Wis.) | | 1-0 | | 0-0 | | wyummg4-4 | 2-2 | 1-2 | 1-0 | 1333 | 10/30/2010 | | 1 | 14-24 |
| Marquette (Wis.) Marshall (W.Va.) MASSACHUSETTS | 2-1 | 1-1 | 1-0 | 0-0 | 2006 | 2013 opponents in BOLD CAPS | 2-2 | 1-2 | 1-0 | 1333 | 10/30/2010 10/29/2011 | Oklahoma State Oklahoma | L L W | 14-24 17-58 |



| BAYLOR [7-3-0] | | 10/21/72L | 22-55 A | 10/15/27W | 13-2 A | 10/14/2010 |
|--|--|---|--------------------------------------|---|--|--|
| DATLUK [/-3-U] | | 10/20/73W | 21-19 H | 10/20/28 L | 0-7 H | 10/22/2011W 59-21 A |
| 9/20/69W | 45-15 A | 10/19/74 L | 18-23 A | 10/19/29W | 6-0 A | 10/6/2012W 56-16 H |
| 11/7/98W | 49-6 A | 10/11/75 L | 7-17 H | 10/18/30 L | 0-14 H | *KU forfeited its 20-18 win over K-State in 1980. |
| 10/30/99W | 48-7 H | | | | | No forficed his 20 10 mill of a fi diale in 1500. |
| 10/26/2002W | 44-10 A | 10/30/76 L | 14-45 A | 10/17/31W | 13-0 A | Kansas Series Notes |
| 11/1/2003W | | 11/12/77 L | 15-22 H | 11/19/32 L | 0-19 H | |
| | | 11/4/78L | 0-24 A | 10/28/33W | 6-0 A | , |
| 9/30/2006L | 3-17 A | 10/13/79 L | 3-7 H | 10/20/34W | 13-0 H | KU points2,001 |
| 10/27/2007W | 51-13 H | 10/11/80 L | 7-31 A | 10/26/35 L | 2-9 A | Record at home23-28-3 |
| 10/23/2010 L | 42-47 A | 10/31/81W | 0-7 H | 10/24/36W | 26-6 H | Record at KU17-37-2 |
| 10/1/2011W | 36-35 H | 10/30/82W | 9-3 A | 11/13/37W | 7-0 A | Games decided by 3 pts or less4-5-4 |
| 11/17/2012 L | 24-52 A | | | | | Games decided by 7 pts or less14-17-4 |
| 11/ 17/ 2012 | 2.02 | 11/12/83 L | 27-49 H | 10/29/38 L | 7-27 H | Longest winning streak11 (1993-2003) |
| Baylor Series Notes | | 11/10/84 T | 7-7 A | 11/4/39W | 27-6 A | |
| • | 000 | 11/16/85 L | 14-21 H | 10/26/40W | 20-0 H | Longest losing streak |
| K-State points | | 11/15/86 L | 19-48 A | 11/15/41 L | 16-20 A | Current streakWon 4 |
| Baylor points | | 11/14/87 L | 14-16 A | 10/24/42 L | 7-19 H | Last 10 games6-4 |
| Record at home | 4-0-0 | 11/12/88L | 7-16 H | 10/30/43 L | 2-25 A | Biggest win64-0 (2002) |
| Record at Baylor | 3-3-0 | 11/4/89 L | 11-36 A | 11/11/44W | 18-14 H | Biggest loss0-55 (1947) |
| Games decided by 3 pts. or less | | | | | 10 11 | |
| Games decided by 7 pts. or less | | 11/3/90W | | 11/17/45 L | 0-27 A | |
| | | 11/9/91W | 37-7 A | 11/16/46 L | 0-34 H | |
| Longest winning streak | | 11/5/92W | 22-13 H | 11/1/47 L | 0-55 A | |
| Current streak | | 11/6/93 L | 23-27 A | 11/2/48L | 14-20 H | LOUISIANA [3-1-0] |
| Biggest win | | 11/5/94W | 38-20 H | 10/29/49 L | 0-38 A | |
| Biggest loss | 24-52 (2012) | 11/11/95W | 49-7 A | 11/18/50 L | 7-47 H | |
| | | 11/23/96W | 35-20 H | 10/27/51 L | 14-33 A | 9/18/2004W 40-20 H |
| | | | | 11/1/52 L | 6-26 H | 9/27/2008W 45-37 A |
| | | 11/22/97W | | | | 9/12/2009 L 15-17 A |
| IOWA CTATE | | 10/24/98W | 52-7 H | 11/7/53W | 7-0 A | |
| <u> 10WA STATE [43-49-4]</u> | | 9/25/99W | 35-28 A | 10/30/54W | 28-6 H | Louisiana Series Notes |
| 11/10/17 L | 7-10 A | 11/4/2000W | 56-10 H | 11/5/55W | 46-0 A | K-State points |
| | | 11/3/2001W | 42-3 A | 11/3/56L | 15-20 H | • |
| 11/23/18W | 11-0 H | 11/9/2002W | 58-7 H | 11/9/57 L | 7-13 A | Louisiana points80 |
| 11/15/19 L | 0-46 A | 11/8/2003W | 45-0 A | 11/1/58 L | 12-21 H | Record at home3-0-0 |
| 11/12/20 L | 0-17 H | 11/20/2004 L | 23-37 H | 10/17/59 L | 14-33 A | Record at Louisiana1-2-0 |
| 11/11/21 L | 0-7 A | | | | | Games decided by 3 pts. or less0-1-0 |
| 11/11/22W | 12-2 H | 11/5/2005 L | 17-45 A | 9/24/60 L | 0-41 H | Games decided by 7 pts. or less0-1-0 |
| 10/20/23 T | 7-7 A | 10/28/2006W | 31-10 H | 11/11/61 L | 0-34 A | Longest winning streak |
| 11/1/24 L | 0-21 H | 11/3/2007 L | 20-31 A | 11/3/62 L | 0-38 H | Current streakLost 1 |
| 11/19/25W | | 11/22/2008W | 38-30 H | 11/2/63 L | 0-34 A | |
| | 12-7 A | 10/3/2009W | 24-23 N | 10/31/64 L | 0-7 H | Biggest win |
| 11/20/26L | 2-3 H | 9/18/2010W | 27-20 N | 10/30/65 L | 0-34 A | Biggest loss15-17 (2009) |
| 10/29/27 L | 7-12 A | 11/26/2011W | 30-23 H | 10/29/66 T | 3-3 H | |
| 11/17/28 L | 0-7 A | | | 10/23/00 | | |
| 11/9/29W | 3-2 H | 10/13/2012W | 27-21 A | 11/4/67 L | 16-17 A | |
| 11/15/30W | 13-0 A | | | 11/16/68 L | 29-38 H | MASSACHUSETTS [2-0-0] |
| | 10 0 11 | | | 10/11/C0 W/ | 26-22 A | IVIAJJAUNUJEI I J [2-U-U] |
| 11/7/31 I | 6-7 A | Iowa State Series Notes | | 10/11/69W | 20-22 A | |
| 11/7/31 L | 6-7 A | K-State points | 1,535 | 10/3/70 L | 15-21 H | |
| 11/5/32W | 31-0 H | K-State points | | 10/3/70L | 15-21 H | 9/13/2003W 38-7 H |
| 11/5/32W 11/11/33W | 31-0 H 7-0 A | K-State pointsISU points | 1,620 | 10/3/70 L 10/9/71 L | 15-21 H 13-39 A | |
| 11/5/32W 11/11/33W 11/24/34W | 31-0 H | K-State pointsISU pointsRecord at home | 1,620 25-21-1 | 10/3/70 L 10/9/71 L 10/14/72W | 15-21 H 13-39 A 20-19 H | 9/13/2003 W 38-7 H 9/5/2009 W 21-17 H |
| 11/5/32W 11/11/33W | 31-0 H 7-0 A | K-State points ISU points Record at home Record at lowa State | 1,620 25-21-1 16-28-3 | 10/3/70 L 10/9/71 L 10/14/72W 10/13/73 | 15-21 H 13-39 A 20-19 H 18-25 A | 9/13/2003 |
| 11/5/32W 11/11/33W 11/24/34W | 31-0 H 7-0 A 20-0 H | K-State points ISU points Record at home Record at lowa State Games decided by 3 pts or less | 1,620 25-21-1 16-28-3 7-4-4 | 10/3/70 L 10/9/71 L 10/14/72 W 10/13/73 L 10/12/74 L | 15-21 H 13-39 A 20-19 H 18-25 A 13-20 H | 9/13/2003 W 38-7 H 9/5/2009 W 21-17 H Massachusetts Series Notes K-State points 59 |
| 11/5/32W 11/11/33W 11/24/34W 11/9/35W 11/14/36W | 31-0 H 7-0 A 20-0 H 6-0 A 47-7 H | K-State points ISU points Record at home Record at lowa State Games decided by 3 pts or less Games decided by 7 pts or less | | 10/3/70 L 10/9/71 L 10/14/72 W 10/13/73 L 10/12/74 L 11/1/75 L | 15-21 H 13-39 A 20-19 H 18-25 A 13-20 H 0-28 A | 9/13/2003 |
| 11/5/32W 11/11/33W 11/24/34W 11/9/35W 11/14/36W 11/20/37L | 31-0 H 7-0 A 20-0 H 6-0 A 47-7 H 7-13 A | K-State points ISU points Record at home Record at lowa State Games decided by 3 pts or less Games decided by 7 pts or less Longest winning streak | | 10/3/70 L 10/9/71 L 10/14/72 W 10/13/73 L 10/12/74 L 11/1/75 L 10/23/76 L | 15-21 H 13-39 A 20-19 H 18-25 A 13-20 H | 9/13/2003 W 38-7 H 9/5/2009 W 21-17 H Massachusetts Series Notes K-State points 59 |
| 11/5/32 | 31-0 H 7-0 A 20-0 H 6-0 A 47-7 H 7-13 A 13-13 H | K-State points ISU points Record at home Record at lowa State Games decided by 3 pts or less Games decided by 7 pts or less Longest winning streak Longest losing streak | | 10/3/70 L 10/9/71 W 10/14/72 W 10/13/73 L 10/12/74 L 11/1/75 L 10/23/76 L 11/5/77 L | 15-21 H 13-39 A 20-19 H 18-25 A 13-20 H 0-28 A | 9/13/2003 W 38-7 H 9/5/2009 W 21-17 H Massachusetts Series Notes K-State points |
| 11/5/32 | 31-0 H 7-0 A 20-0 H 6-0 A 47-7 H 7-13 A 13-13 H 0-10 A | K-State points ISU points Record at home Record at lowa State Games decided by 3 pts or less Games decided by 7 pts or less Longest winning streak Longest losing streak | | 10/3/70 L 10/9/71 W 10/14/72 W 10/13/73 L 10/12/74 L 11/1/75 L 10/23/76 L 11/5/77 L | 15-21 H 13-39 A 20-19 H 18-25 A 13-20 H 0-28 A 14-24 H | 9/13/2003 .W 38-7 H 9/5/2009 .W 21-17 H Massachusetts Series Notes K-State points .59 Massachusetts points .27 Record at home .2-0-0 Record at Louisiana .0-0-0 |
| 11/5/32 | 31-0 H 7-0 A 20-0 H 6-0 A 47-7 H 7-13 A 13-13 H 0-10 A 0-12 H | K-State points ISU points Record at home Record at lowa State Games decided by 3 pts or less Games decided by 7 pts or less Longest winning streak Longest losing streak Current streak | | 10/3/70 L 10/9/71 L 10/14/72 W 10/13/73 L 10/12/74 L 11/1/75 L 10/23/76 L 11/5/77 L 11/18/78 W | 15-21 H 13-39 A 20-19 H 18-25 A 13-20 H 0-28 A 14-24 H 21-29 A 36-20 H | 9/13/2003 .W 38-7 H 9/5/2009 W 21-17 H Massachusetts Series Notes K-State points |
| 11/5/32 W 11/11/33 W 11/24/34 W 11/9/35 W 11/14/36 W 11/20/37 L 11/12/38 T 11/18/39 L 11/16/40 L 11/22/41 T | 31-0 H 7-0 A 20-0 H 6-0 A 47-7 H 7-13 A 13-13 H 0-10 A 0-12 H 12-12 A | K-State points ISU points Record at home Record at lowa State Games decided by 3 pts or less Longest winning streak Longest losing streak Current streak Last 10 games | | 10/3/70 L 10/9/71 L 10/14/72 W 10/13/73 L 10/12/74 L 11/1/75 L 10/23/76 L 11/5/77 L 11/18/78 W 11/3/79 L | 15-21 H 13-39 A 20-19 H 18-25 A 13-20 H 0-28 A 14-24 H 21-29 A 36-20 H 28-36 A | 9/13/2003 .W 38-7 H 9/5/2009 .W 21-17 H Massachusetts Series Notes K-State points .59 Massachusetts points .27 Record at home .2-0-0 Record at Louisiana .0-0-0 Games decided by 3 pts. or less .0-0-0 Games decided by 7 pts. or less .1-0-0 |
| 11/5/32 | 31-0 H 7-0 A 20-0 H 6-0 A 47-7 H 7-13 A 13-13 H 0-10 A 0-12 H | K-State points ISU points Record at home Record at lowa State Games decided by 3 pt sor less Cames decided by 7 pts or less Longest winning streak Longest losing streak Last 10 games Biggest win | | 10/3/70 L 10/9/71 L 10/14/72 W 10/13/73 L 10/12/74 L 11/1/75 L 10/23/76 L 11/5/77 L 11/18/78 W 11/3/79 L 11/1/80 W | 15-21 H 13-39 A 20-19 H 18-25 A 13-20 H 0-28 A 14-24 L 21-29 A 36-20 H 28-36 A 18-20* H | 9/13/2003 .W 38-7 H 9/5/2009 .W 21-17 H Massachusetts Series Notes K-State points .59 Massachusetts points .27 Record at home .2-0-0 Record at Louisiana .0-0-0 Games decided by 3 pts. or less .0-0-0 Games decided by 7 pts. or less .1-0-0 Longest winning streak .2 (2003, 2009) |
| 11/5/32 W 11/11/33 W 11/24/34 W 11/9/35 W 11/14/36 W 11/20/37 L 11/12/38 T 11/18/39 L 11/16/40 L 11/22/41 T | 31-0 H 7-0 A 20-0 H 6-0 A 47-7 H 7-13 A 13-13 H 0-10 A 0-12 H 12-12 A | K-State points ISU points Record at home Record at lowa State Games decided by 3 pts or less Longest winning streak Longest losing streak Current streak Last 10 games | | 10/3/70 L 10/9/71 L 10/14/72 W 10/13/73 L 10/12/74 L 11/1/75 L 10/23/76 L 11/5/77 L 11/18/78 W 11/3/79 L 11/1/80 W 10/24/81 L | 15-21 H 13-39 A 20-19 H 18-25 A 13-20 H 0-28 A 14-24 H 21-29 A 36-20 H 28-36 A 18-20* H 14-17 A | 9/13/2003 W 38-7 H 9/5/2009 W 21-17 H Massachusetts Series Notes K-State points |
| 11/5/32 W 11/11/33 W 11/24/34 W 11/9/35 W 11/14/36 W 11/20/37 L 11/12/38 T 11/18/39 L 11/16/40 L 11/22/41 T | 31-0 H 7-0 A 20-0 H 6-0 A 47-7 H 7-13 A 13-13 H 0-10 A 0-12 H 12-12 A 7-6 H 0-48 A | K-State points ISU points Record at home Record at lowa State Games decided by 3 pt sor less Cames decided by 7 pts or less Longest winning streak Longest losing streak Last 10 games Biggest win | | 10/3/70 L 10/9/71 L 10/14/72 W 10/13/73 L 10/12/74 L 11/1/75 L 10/23/76 L 11/5/77 L 11/18/78 W 11/3/79 L 11/1/80 W 10/24/81 L 10/23/82 W | 15-21 H 13-39 A 20-19 H 18-25 A 13-20 A 14-24 H 21-29 A 36-20 H 18-20* H 14-17 A 36-7 H | 9/13/2003 .W 38-7 H 9/5/2009 .W 21-17 H Massachusetts Series Notes K-State points .59 Massachusetts points .27 Record at home .2-0-0 Record at Louisiana .0-0-0 Games decided by 3 pts. or less .0-0-0 Games decided by 7 pts. or less .1-0-0 Longest winning streak .2 (2003, 2009) |
| 11/5/32 W 11/11/33 W 11/24/34 W 11/9/35 W 11/14/36 W 11/20/37 L 11/12/38 T 11/18/39 L 11/16/40 L 11/22/41 T 11/12/42 W 11/20/43 L | 31-0 H 7-0 A 20-0 H 6-0 A 47-7 H 7-13 A 13-13 H 0-10 A 0-12 H 12-12 A 7-6 H 0-48 A | K-State points ISU points Record at home Record at lowa State Games decided by 3 pt sor less Cames decided by 7 pts or less Longest winning streak Longest losing streak Last 10 games Biggest win | | 10/3/70 L 10/9/71 L 10/14/72 W 10/13/73 L 10/12/74 L 11/1/75 L 10/23/76 L 11/5/77 L 11/18/78 W 11/3/79 L 11/1/80 W 10/24/81 L 10/23/82 W 10/15/83 L | 15-21 H 13-39 A 20-19 H 18-25 A 13-20 A 10-28 A 14-24 H 21-29 A 36-20 H 28-36 A 18-20* H 14-17 A 36-7 H 3-3-31 A | 9/13/2003 W 38-7 H 9/5/2009 W 21-17 H Massachusetts Series Notes K-State points |
| 11/5/32 W 11/11/33 W 11/24/34 W 11/9/35 W 11/14/36 W 11/12/37 L 11/12/38 T 11/18/39 L 11/16/40 L 11/22/41 T 11/21/42 W 11/20/43 L 10/28/44 L 11/3/45 L | 31-0 H 7-0 A 20-0 H 6-0 A 47-7 H 7-13 A 13-13 H 0-10 A 0-12 H 12-12 A 7-6 H 0-48 A 0-14 H 13-40 A | K-State points ISU points Record at home Record at lowa State Games decided by 3 pts or less Longest winning streak Longest losing streak Current streak Last 10 games Biggest win Biggest loss | | 10/3/70 L 10/9/71 L 10/14/72 W 10/13/73 L 10/12/74 L 11/1/75 L 10/23/76 L 11/5/77 L 11/18/78 W 11/3/79 L 11/1/80 W 10/24/81 L 10/23/82 W 10/15/83 L 10/13/84 W | 15-21 H 13-39 A 20-19 H 18-25 A 13-20 A 0-28 A 14-24 H 21-29 A 36-20 H 28-36 A 18-20* H 14-17 H 36-7 H 3-31 A 24-7 H | 9/13/2003 W 38-7 H 9/5/2009 W 21-17 H Massachusetts Series Notes K-State points |
| 11/5/32 W 11/11/33 W 11/24/34 W 11/9/35 W 11/14/36 W 11/12/37 L 11/12/38 T 11/18/39 L 11/16/40 L 11/22/41 T 11/12/42 W 11/20/43 L 10/28/44 L 11/3/45 L 11/2/46 L | 31-0 H 7-0 A 20-0 H 6-0 A 47-7 H 7-13 A 13-13 H 0-10 A 0-12 H 12-12 A 7-6 H 0-48 A 0-14 H 13-40 A 7-13 H | K-State points ISU points Record at home Record at lowa State Games decided by 3 pts or less Longest winning streak Longest losing streak Current streak Last 10 games Biggest win Biggest loss | | 10/3/70 L 10/9/71 L 10/14/72 W 10/13/73 L 10/12/74 L 11/1/75 L 10/23/76 L 11/5/77 L 11/18/78 W 11/3/79 L 11/1/80 W 10/24/81 L 10/23/82 W 10/15/83 L 10/13/84 W 10/19/85 L | 15-21 H 13-39 A 20-19 H 18-25 A 13-20 A 10-28 A 14-24 H 21-29 A 36-20 H 28-36 A 18-20* H 14-17 A 36-7 H 3-3-31 A | 9/13/2003 W 38-7 H 9/5/2009 W 21-17 H Massachusetts Series Notes K-State points |
| 11/5/32 W 11/11/33 W 11/24/34 W 11/24/35 W 11/14/36 W 11/120/37 L 11/12/38 T 11/18/39 L 11/16/40 L 11/22/41 T 11/21/42 W 11/20/43 L 10/28/44 L 11/3/45 L 11/2/46 L 11/2/46 L | 31-0 H 7-0 A 20-0 H 6-0 A 47-7 H 7-13 A 13-13 H 0-10 A 0-12 H 12-12 A 7-6 H 0-48 A 0-14 H 13-40 A 7-13 H 0-14 A | K-State points ISU points Record at home Record at home Record at lows State Games decided by 3 pts or less Longest winning streak Longest losing streak Current streak Last 10 games Biggest win Biggest loss KANSAS [40-65-5] | | 10/3/70 L 10/9/71 L 10/14/72 W 10/13/73 L 10/12/74 L 11/1/75 L 10/23/76 L 11/5/77 L 11/18/78 W 11/3/79 L 11/1/80 W 10/24/81 L 10/23/82 W 10/15/83 L 10/13/84 W | 15-21 H 13-39 A 20-19 H 18-25 A 13-20 A 0-28 A 14-24 H 21-29 A 36-20 H 28-36 A 18-20* H 14-17 H 36-7 H 3-31 A 24-7 H | 9/13/2003 .W 38-7 H 9/5/2009 .W 21-17 H Massachusetts Series Notes K-State points .59 Massachusetts points .27 Record at home .2-0-0 Record at Louisiana .0-0-0 Games decided by 3 pts. or less .0-0-0 Games decided by 7 pts. or less .1-0-0 Longest winning streak .2 (2003, 2009) Current streak |
| 11/5/32 W 11/11/33 W 11/24/34 W 11/9/35 W 11/14/36 W 11/12/37 L 11/12/38 T 11/18/39 L 11/16/40 L 11/22/41 T 11/21/42 W 11/20/43 L 10/28/44 L 11/2/45 L 11/2/46 L 11/15/47 L 10/2/48 L | 31-0 H 7-0 A 20-0 H 6-0 A 47-7 H 7-13 A 13-13 H 0-10 A 0-12 H 12-12 A 7-6 H 0-48 A 0-14 H 13-40 A 7-13 H 0-14 A | K-State points ISU points Record at home Record at lowa State Games decided by 3 pts or less Longest winning streak Longest losing streak Current streak Last 10 games Biggest win Biggest loss KANSAS [40-65-5] 10/7/02 | | 10/3/70 L 10/9/71 L 10/14/72 W 10/13/73 L 10/12/74 L 11/1/75 L 10/23/76 L 11/5/77 L 11/18/78 W 11/3/79 L 11/1/80 W 10/24/81 L 10/23/82 W 10/15/83 L 10/13/84 W 10/19/85 L | 15-21 H 13-39 A 20-19 H 18-25 A 13-20 H 0-28 A 14-24 H 21-29 A 36-20 H 28-36 A 18-20* H 14-17 A 36-7 A 3-31 A 24-7 H 7-38 A | 9/13/2003 W 38-7 H 9/5/2009 W 21-17 H Massachusetts Series Notes K-State points |
| 11/5/32 W 11/11/33 W 11/24/34 W 11/9/35 W 11/14/36 W 11/12/37 L 11/12/38 T 11/18/39 L 11/16/40 L 11/22/41 T 11/21/42 W 11/20/43 L 10/28/44 L 11/3/45 L 11/2/46 L 11/15/47 L 10/2/48 L 10/15/49 L | 31-0 H 7-0 A 20-0 H 6-0 A 47-7 H 7-13 A 13-13 H 0-10 A 0-12 H 12-12 A 7-6 H 0-48 A 0-14 H 13-40 A 7-13 H 0-14 A 0-14 A 0-20 H 21-25 A | K-State points ISU points Record at home Record at lome Record at lows State Games decided by 3 pts or less Longest winning streak Longest losing streak Current streak Last 10 games Biggest win Biggest loss KANSAS [40-65-5] 10/7/02 L 10/3/03 L | | 10/3/70 L 10/9/71 L 10/14/72 W 10/13/73 L 10/12/74 L 11/1/75 L 11/5/77 L 11/18/78 W 11/3/79 L 11/1/80 W 10/24/81 L 10/23/82 W 10/15/83 L 10/13/84 W 10/19/85 L 10/18/86 W 11/1/87 I | 15-21 H 13-39 A 20-19 H 18-25 A 13-20 H 0-28 A 14-24 H 21-29 A 36-20 H 28-36 A 18-20* H 14-17 A 36-7 H 3-31 A 24-7 H 7-38 A 29-12 H 17-17 H | 9/13/2003 W 38-7 H 9/5/2009 W 21-17 H **Massachusetts Series Notes** K-State points |
| 11/5/32 W 11/11/33 W 11/24/34 W 11/9/35 W 11/14/36 W 11/12/37 L 11/12/38 T 11/18/39 L 11/16/40 L 11/22/41 T 11/21/42 W 11/20/43 L 10/28/44 L 11/3/45 L 11/15/47 L 10/2/48 L 10/15/49 L 11/4/50 L | 31-0 H 7-0 A 20-0 H 6-0 A 47-7 H 7-13 A 13-13 H 0-10 A 0-12 H 12-12 A 7-6 H 0-14 H 13-40 A 7-13 H 0-14 A 0-14 A 0-20 H 21-25 A 7-13 H | K-State points ISU points Record at home Record at lowa State Games decided by 3 pts or less Longest winning streak Longest losing streak Current streak Last 10 games Biggest win Biggest loss KANSAS [40-65-5] 10/7/02 | | 10/3/70 L 10/9/71 L 10/14/72 W 10/13/73 L 10/12/74 L 11/1/75 L 10/23/76 L 11/5/77 L 11/18/78 W 11/3/79 L 11/1/80 W 10/23/82 W 10/15/83 L 10/13/84 W 10/19/85 L 10/18/86 W 11/7/87 T | 15-21 H 13-39 A 20-19 H 18-25 A 13-20 H 0-28 A 14-24 H 21-29 A 36-20 H 28-36 A 18-20* H 14-17 A 36-7 H 3-31 A 24-7 H 7-38 A 29-12 H 17-17 H 12-30 A | 9/13/2003 W 38-7 H 9/5/2009 W 21-17 H **Massachusetts Series Notes** K-State points |
| 11/5/32 W 11/11/33 W 11/24/34 W 11/9/35 W 11/14/36 W 11/12/37 L 11/12/38 T 11/18/39 L 11/16/40 L 11/22/41 T 11/21/42 W 11/20/43 L 10/28/44 L 11/3/45 L 11/2/46 L 11/15/47 L 10/15/49 L 11/4/50 L 10/13/51 L | 31-0 H 7-0 A 20-0 H 6-0 A 47-7 H 7-13 A 13-13 H 0-10 A 0-12 H 12-12 A 7-6 H 0-48 A 0-14 H 13-40 A 7-13 H 0-14 A 0-20 H 21-25 A 7-13 H 6-32 A | K-State points ISU points Record at home Record at lowa State Games decided by 3 pts or less Longest winning streak Longest losing streak Current streak Last 10 games Biggest win Biggest loss KANSAS [40-65-5] 10/7/02 L 10/3/03 L 11/18/04 | | 10/3/70 L 10/9/71 L 10/14/72 W 10/13/73 L 10/12/74 L 11/1/75 L 10/23/76 L 11/5/77 L 11/18/78 W 11/3/79 L 11/1/80 W 10/24/81 L 10/23/82 W 10/15/83 L 10/13/84 W 10/19/85 L 10/18/86 W 11/7/87 T 11/5/88 L 10/28/89 L | 15-21 H 13-39 A 20-19 H 18-25 A 13-20 H 0-28 A 14-24 H 21-29 A 36-20 H 4-417 A 36-7 H 3-31 A 24-7 H 7-38 A 29-12 H 17-17 H 12-30 A 16-21 H | 9/13/2003 W 38-7 H 9/5/2009 W 21-17 H **Massachusetts Series Notes** K-State points |
| 11/5/32 W 11/11/33 W 11/24/34 W 11/9/35 W 11/14/36 W 11/12/37 L 11/12/38 T 11/18/39 L 11/16/40 L 11/22/41 T 11/21/42 W 11/20/43 L 10/28/44 L 11/3/45 L 11/15/47 L 10/2/48 L 10/15/49 L 11/4/50 L | 31-0 H 7-0 A 20-0 H 6-0 A 47-7 H 7-13 A 13-13 H 0-10 A 0-12 H 12-12 A 7-6 H 0-14 H 13-40 A 7-13 H 0-14 A 0-14 A 0-20 H 21-25 A 7-13 H | K-State points ISU points Record at home Record at home Record at lows State Games decided by 3 pts or less Longest winning streak Longest losing streak Current streak Last 10 games Biggest win Biggest loss KANSAS [40-65-5] 10/7/02 L 10/3/03 L 11/18/04 L 11/25/05 L | | 10/3/70 L 10/9/71 L 10/14/72 W 10/13/73 L 10/12/74 L 11/1/75 L 10/23/76 L 11/5/77 L 11/18/78 W 11/3/79 L 11/1/80 W 10/24/81 L 10/23/82 W 10/15/83 L 10/13/84 W 10/19/85 L 10/18/86 W 11/7/87 T 11/5/88 L 10/27/90 L | 15-21 H 13-39 A 20-19 H 18-25 A 13-20 H 0-28 A 14-24 H 21-29 A 36-20 H 28-36 A 18-20* H 14-17 A 36-7 H 3-31 A 24-7 H 7-38 A 29-12 H 17-17 H 12-30 A 16-21 H 24-27 A | 9/13/2003 W 38-7 H 9/5/2009 W 21-17 H **Massachusetts Series Notes** K-State points |
| 11/5/32 W 11/11/33 W 11/24/34 W 11/9/35 W 11/14/36 W 11/20/37 L 11/12/38 T 11/18/39 L 11/16/40 L 11/22/41 T 11/21/42 W 11/20/43 L 10/28/44 L 11/3/45 L 11/3/45 L 11/3/46 L 11/15/47 L 10/2/48 L 10/15/49 L 10/13/51 L 11/4/50 L 10/13/51 L | 31-0 H 7-0 A 20-0 H 6-0 A 47-7 H 7-13 A 13-13 H 0-10 A 0-12 H 12-12 A 7-6 H 0-48 A 0-14 H 13-40 A 7-13 H 0-14 A 0-20 H 21-25 A 7-13 H 6-32 A | K-State points ISU points Record at home Record at home Record at lows State Games decided by 3 pts or less Longest winning streak Longest losing streak Current streak Last 10 games Biggest win Biggest loss KANSAS [40-65-5] 10/7/02 L 10/3/03 L 11/18/04 L 11/25/05 L 11/23/06W | | 10/3/70 L 10/9/71 L 10/14/72 W 10/13/73 L 10/12/74 L 11/1/75 L 10/23/76 L 11/5/77 L 11/18/8. W 11/3/79 L 11/1/80 W 10/24/81 L 10/23/82 W 10/15/83 L 10/13/84 W 10/19/85 L 10/18/86 W 11/7/87 T 11/5/88 L 10/28/89 L 10/12/91 W | 15-21 H 13-39 A 20-19 H 18-25 A 13-20 H 0-28 A 14-24 H 21-29 A 36-20 H 14-17 A 36-7 H 3-31 A 24-7 H 7-38 A 29-12 H 17-17 H 12-30 A 16-21 H 24-27 A 16-12 H | 9/13/2003 W 38-7 H 9/5/2009 W 21-17 H **Massachusetts Series Notes** K-State points |
| 11/5/32 W 11/11/33 W 11/24/34 W 11/9/35 W 11/14/36 W 11/12/37 L 11/12/38 T 11/18/39 L 11/16/40 L 11/22/41 T 11/22/41 T 11/21/42 W 11/20/43 L 10/28/44 L 11/3/45 L 11/2/46 L 11/15/47 L 10/2/48 L 10/15/49 L 10/15/50 L 10/13/51 L | 31-0 H 7-0 A 20-0 H 6-0 A 47-7 H 7-13 A 13-13 H 0-10 A 0-12 H 12-12 A 7-6 H 0-48 A 0-14 H 13-40 A 7-13 H 0-14 A 0-20 H 21-25 A 7-13 H 6-32 A 0-27 H 20-12 A | K-State points ISU points Record at home Record at home Record at lows State Games decided by 3 pts or less Longest winning streak Longest losing streak Current streak Last 10 games Biggest win Biggest loss KANSAS [40-65-5] 10/7/02 L 10/3/03 L 11/18/04 L 11/25/05 L 11/23/06W 10/26/07 L | | 10/3/70 L 10/3/70 L 10/9/71 L 10/14/72 W 10/13/73 L 10/12/74 L 11/1/75 L 10/23/76 L 11/5/77 L 11/18/78 W 11/3/79 L 11/1/80 W 10/24/81 L 10/23/82 W 10/15/83 L 10/13/84 W 10/13/84 W 11/18/86 W 11/18/86 W 11/7/87 T 11/5/88 L 10/18/86 W 11/7/87 T 11/5/88 L 10/28/89 L 10/27/90 L 10/12/91 W 10/10/92 L | 15-21 H 13-39 A 20-19 H 18-25 A 13-20 H 0-28 A 14-24 H 21-29 A 36-20 H 14-17 A 36-7 H 3-31 A 24-7 H 7-38 A 29-12 H 17-17 H 12-30 A 16-21 H 24-27 A 16-12 H 7-31 A | 9/13/2003 W 38-7 H 9/5/2009 W 21-17 H **Massachusetts Series Notes** K-State points |
| 11/5/32 W 11/14/33 W 11/24/34 W 11/39/35 W 11/14/36 W 11/14/36 W 11/12/37 L 11/12/38 T 11/18/39 L 11/16/40 L 11/22/41 T 11/21/42 W 11/20/43 L 10/28/44 L 11/3/45 L 11/2/46 L 11/15/47 L 10/2/48 L 10/15/49 L 10/15/49 L 10/15/51 L 10/10/53 W 11/13/54 W | 31-0 H 7-0 A 20-0 H 6-0 A 47-7 H 7-13 A 13-13 H 0-10 A 0-12 H 12-12 A 7-6 H 0-48 A 0-14 H 13-40 A 7-13 H 0-14 A 0-20 H 21-25 A 7-13 H 6-32 A 0-27 H 20-12 A | K-State points ISU points Record at home Record at lowa State Games decided by 3 pts or less Longest winning streak Longest losing streak Current streak Last 10 games Biggest win Biggest loss KANSAS [40-65-5] 10/7/02 L 10/3/03 L 11/18/04 L 11/25/05 L 11/23/06W 10/26/07 L 10/10/08 L | | 10/3/70 L 10/9/71 L 10/14/72 W 10/13/73 L 10/12/74 L 11/1/75 L 10/23/76 L 11/5/77 L 11/18/78 W 11/3/79 L 11/18/0 W 10/24/81 L 10/23/82 W 10/15/83 L 10/13/84 W 10/13/84 W 10/18/86 W 11/1/87 T 11/5/88 L 10/28/89 L 10/27/90 L 10/12/91 W 10/12/91 W 10/19/93 W | 15-21 H 13-39 A 20-19 H 18-25 A 13-20 H 0-28 A 14-24 H 21-29 A 36-20 H 14-17 A 36-7 H 3-31 A 24-7 H 7-38 A 29-12 H 17-17 H 12-30 A 16-21 H 24-27 A 16-12 H | 9/13/2003 W 38-7 H 9/5/2009 W 21-17 H **Massachusetts Series Notes** K-State points |
| 11/5/32 W 11/11/33 W 11/24/34 W 11/3/35 W 11/14/36 W 11/14/36 W 11/12/37 L 11/12/38 T 11/18/39 L 11/16/40 L 11/22/41 T 11/22/41 T 11/22/41 U 11/22/41 U 11/22/42 W 11/20/43 L 10/28/44 L 11/3/45 L 11/246 L 11/15/47 L 10/2/48 L 10/15/49 L 10/15/49 L 11/4/50 L 10/13/51 L 11/22/52 L 10/10/53 W 11/13/54 W 10/22/55 W | 31-0 H 7-0 A 20-0 H 6-0 A 47-7 H 7-13 A 13-13 H 0-10 A 0-12 H 12-12 A 7-6 H 0-48 A 0-14 H 13-40 A 7-13 H 0-14 A 0-12 A 7-13 H 0-14 A 0-14 A 0-12 A 13-40 A 7-13 H 0-14 A 0-15 A 0-16 A 0-17 A | K-State points ISU points Record at home Record at lowa State Games decided by 3 pts or less Longest winning streak Longest losing streak Current streak Last 10 games Biggest win Biggest loss KANSAS [40-65-5] 10/7/02 L 10/3/03 L 11/18/04 L 11/25/05 L 11/23/06W 10/26/07 L 10/10/08 L 10/16/09 L | | 10/3/70 L 10/3/70 L 10/9/71 L 10/14/72 W 10/13/73 L 10/12/74 L 11/1/75 L 10/23/76 L 11/5/77 L 11/18/78 W 11/3/79 L 11/1/80 W 10/24/81 L 10/23/82 W 10/15/83 L 10/13/84 W 10/13/84 W 11/18/86 W 11/18/86 W 11/7/87 T 11/5/88 L 10/18/86 W 11/7/87 T 11/5/88 L 10/28/89 L 10/27/90 L 10/12/91 W 10/10/92 L | 15-21 H 13-39 A 20-19 H 18-25 A 13-20 H 0-28 A 14-24 H 21-29 A 36-20 H 14-17 A 36-7 H 3-31 A 24-7 H 7-38 A 29-12 H 17-17 H 12-30 A 16-21 H 24-27 A 16-12 H 7-31 A | 9/13/2003 W 38-7 H 9/5/2009 W 21-17 H **Massachusetts Series Notes** K-State points |
| 11/5/32 W 11/133 W 11/24/34 W 11/24/34 W 11/9/35 W 11/14/36 W 11/12/37 L 11/12/38 T 11/18/39 L 11/16/40 L 11/22/41 T 11/21/42 W 11/20/43 L 10/28/44 L 11/3/45 L 11/2/46 L 11/15/47 L 10/15/49 L 11/4/50 L 10/13/51 L 11/27/52 L 10/10/53 W 11/13/54 W 10/22/55 W 11/17/56 W | 31-0 H 7-0 A 20-0 H 6-0 A 47-7 H 7-13 A 13-13 H 0-10 A 0-12 H 12-12 A 7-6 H 0-14 H 13-40 A 7-13 H 0-14 A 0-14 A 0-15 A 0-17 A 0-18 A 0-19 A 0-20 B 0-20 B 0-20 B 0-20 B 0-21 B 0- | K-State points ISU points Record at home Record at lowa State Games decided by 3 pts or less Longest winning streak Longest losing streak Current streak Last 10 games Biggest win Biggest loss KANSAS [40-65-5] 10/7/02 L 10/3/03 L 11/18/04 L 11/25/05 L 11/23/06W 10/26/07 L 10/10/08 L | | 10/3/70 L 10/3/70 L 10/9/71 L 10/14/72 W 10/13/73 L 10/12/74 L 11/1/75 L 10/23/76 L 11/5/77 L 11/18/78 W 11/3/79 L 11/1/80 W 10/24/81 L 10/23/82 W 10/15/83 L 10/13/84 W 10/19/85 L 10/18/86 W 11/7/87 T 11/5/88 L 10/28/89 L 10/27/90 L 10/12/91 W 10/10/92 L 10/19/93 W | 15-21 H 13-39 A 20-19 H 18-25 A 13-20 H 0-28 A 14-24 H 21-29 A 36-20 H 28-36 A 18-20* H 14-17 A 36-7 H 3-31 A 24-7 H 7-38 A 29-12 H 17-17 H 12-30 A 16-21 H 24-27 A 16-12 H 24-27 A 16-12 H 21-13 A | 9/13/2003 W 38-7 H 9/5/2009 W 21-17 H **Massachusetts Series Notes** K-State points |
| 11/5/32 W 11/11/33 W 11/12/4/34 W 11/19/35 W 11/14/36 W 11/14/36 W 11/12/37 L 11/12/38 T 11/18/39 L 11/16/40 L 11/12/41 T 11/21/42 W 11/20/43 L 10/28/44 L 11/3/45 L 11/3/45 L 11/3/46 L 11/15/47 L 10/2/48 L 10/15/49 L 11/4/50 L 10/13/51 L 11/2/52 L 10/10/53 W 11/13/54 W 10/12/55 W 10/12/55 W | 31-0 H 7-0 A 20-0 H 6-0 A 47-7 H 7-13 A 13-13 H 0-10 A 0-12 H 12-12 A 7-6 H 0-48 A 0-14 H 13-40 A 7-13 H 0-14 A 0-20 H 21-25 A 7-13 H 6-32 A 0-27 H 20-12 A 12-0 H 9-7 A 32-6 H 14-10 A | K-State points ISU points Record at home Record at lowa State Games decided by 3 pts or less Longest winning streak Longest losing streak Current streak Last 10 games Biggest win Biggest loss KANSAS [40-65-5] 10/7/02 L 10/3/03 L 11/18/04 L 11/25/05 L 11/23/06W 10/26/07 L 10/10/08 L 10/16/09 L | | 10/3/70 L 10/9/71 L 10/14/72 W 10/13/73 L 10/12/74 L 11/1/75 L 10/23/76 L 11/5/77 L 11/18/78 W 11/3/79 L 11/180 W 10/24/81 L 10/23/82 W 10/15/83 L 10/13/84 W 10/19/85 L 10/18/86 W 11/7/87 T 11/5/88 L 10/27/90 L 10/27/90 L 10/12/91 W 10/10/92 L 10/9/93 W 10/9/93 W 10/9/93 W 10/6/94 W 10/28/95 W | 15-21 H 13-39 A 20-19 H 18-25 A 13-20 H 0-28 A 14-24 H 21-29 A 36-20 H 28-36 A 18-20* H 14-17 A 36-7 H 3-31 A 24-7 H 17-38 A 29-12 H 17-17 H 12-30 A 16-21 H 24-27 A 16-12 H 7-31 A 10-9 H 21-13 A 41-7 H | 9/13/2003 W 38-7 H 9/5/2009 W 21-17 H **Massachusetts Series Notes** K-State points |
| 11/5/32 W 11/14/33 W 11/24/34 W 11/9/35 W 11/14/36 W 11/12/37 L 11/12/38 T 11/18/39 L 11/16/40 L 11/22/41 T 11/22/41 T 11/21/42 W 11/20/43 L 10/28/44 L 11/3/45 L 11/2/46 L 11/15/47 L 10/2/48 L 10/15/49 L 10/15/49 L 10/15/50 L 10/15/51 L 11/15/55 W 11/17/56 W 10/26/57 W 11/15/58 W | 31-0 H 7-0 A 20-0 H 6-0 A 47-7 H 7-13 A 13-13 H 0-10 A 0-12 H 12-12 A 7-6 H 0-48 A 0-14 H 13-40 A 7-13 H 0-14 A 0-20 H 21-25 A 7-13 H 6-32 A 0-27 H 20-12 A 12-0 H 9-7 A 32-6 H 14-10 A 14-6 H | K-State points ISU points Record at home Record at home Record at lows State Games decided by 3 pts or less Longest winning streak Longest losing streak Current streak Last 10 games Biggest win Biggest loss KANSAS [40-65-5] 10/7/02 L 10/303 L 11/18/04 L 11/25/05 L 11/23/06W 10/26/07 L 10/16/08 L 10/16/09 L 10/26/12 L | | 10/3/70 L 10/9/71 L 10/14/72 W 10/13/73 L 10/12/74 L 11/1/75 L 10/23/76 L 11/5/77 L 11/18/78 W 11/3/79 L 11/1/80 W 10/24/81 L 10/23/82 W 10/15/83 L 10/13/84 W 10/19/85 L 10/18/86 W 11/7/87 T 11/5/88 L 10/18/86 W 11/7/87 T 11/5/88 L 10/18/99 L 10/12/91 W 10/19/93 W 10/19/93 W 10/19/93 W 10/19/93 W 10/19/93 W 10/19/93 W 10/6/94 W 11/9/96 W | 15-21 H 13-39 A 20-19 H 18-25 H 13-20 H 12-29 A 36-20 H 28-36 A 18-20* H 14-17 A 36-7 H 3-31 A 24-7 H 7-38 A 29-12 H 17-17 H 12-30 A 16-21 H 24-27 A 16-12 H 7-31 A 10-9 H 21-13 A 41-7 H 38-12 A | 9/13/2003 W 38-7 H 9/5/2009 W 21-17 H **Massachusetts Series Notes** K-State points |
| 11/5/32 W 11/11/33 W 11/12/4/34 W 11/19/35 W 11/14/36 W 11/14/36 W 11/12/37 L 11/12/38 T 11/18/39 L 11/16/40 L 11/12/41 T 11/21/42 W 11/20/43 L 10/28/44 L 11/3/45 L 11/3/45 L 11/3/46 L 11/15/47 L 10/2/48 L 10/15/49 L 11/4/50 L 10/13/51 L 11/2/52 L 10/10/53 W 11/13/54 W 10/12/55 W 10/12/55 W | 31-0 H 7-0 A 20-0 H 6-0 A 47-7 H 7-13 A 13-13 H 0-10 A 0-12 H 12-12 A 7-6 H 0-48 A 0-14 H 13-40 A 7-13 H 0-14 A 0-20 H 21-25 A 7-13 H 6-32 A 0-27 H 20-12 A 12-0 H 9-7 A 32-6 H 14-10 A | K-State points ISU points Record at home Record at home Record at lows State Games decided by 3 pts or less Longest winning streak Longest losing streak Current streak Last 10 games Biggest vin Biggest loss KANSAS [40-65-5] 10/7/02 L 10/3/03 L 11/18/04 L 11/25/05 L 11/23/06W 10/26/07 L 10/10/08 L 10/16/09 L 10/12/11 L 10/26/12 L 10/25/13 L | | 10/3/70 L 10/9/71 L 10/14/72 W 10/13/73 L 10/12/74 L 11/1/75 L 10/23/76 L 11/5/77 L 11/18/78 W 11/3/79 L 11/1/80 W 10/24/81 L 10/23/82 W 10/15/83 L 10/13/84 W 10/15/83 L 10/13/84 W 11/18/7 T 11/5/88 L 10/18/86 W 11/7/87 T 11/5/88 L 10/28/89 L 10/12/91 W 10/10/92 L 10/19/93 W 10/6/94 W 10/28/95 W 11/8/96 W 11/8/97 W | 15-21 H 13-39 A 20-19 H 18-25 A 13-20 H 0-28 A 14-24 H 21-29 A 36-20 H 14-17 A 36-7 H 14-17 A 36-7 H 12-30 A 16-21 H 12-30 A 16-21 H 12-30 A 16-21 H 12-31 A 10-9 H 21-13 A 41-7 38-12 A 48-16 H | 9/13/2003 W 38-7 H 9/5/2009 W 21-17 H **Massachusetts Series Notes** K-State points |
| 11/5/32 W 11/14/33 W 11/24/34 W 11/9/35 W 11/14/36 W 11/12/37 L 11/12/38 T 11/18/39 L 11/16/40 L 11/22/41 T 11/22/41 T 11/21/42 W 11/20/43 L 10/28/44 L 11/3/45 L 11/2/46 L 11/15/47 L 10/2/48 L 10/15/49 L 10/15/49 L 10/15/50 L 10/15/51 L 11/15/55 W 11/17/56 W 10/26/57 W 11/15/58 W | 31-0 H 7-0 A 20-0 H 6-0 A 47-7 H 7-13 A 13-13 H 0-10 A 0-12 H 12-12 A 7-6 H 0-48 A 0-14 H 13-40 A 7-13 H 0-14 A 0-20 H 21-25 A 7-13 H 6-32 A 0-27 H 20-12 A 12-0 H 9-7 A 32-6 H 14-10 A 14-6 H | K-State points ISU points Record at home Record at home Record at lows State Games decided by 3 pts or less Longest winning streak Longest losing streak Current streak Last 10 games Biggest win Biggest loss KANSAS [40-65-5] 10/7/02 | | 10/3/70 L 10/3/71 L 10/14/72 W 10/13/73 L 10/12/74 L 11/1/75 L 10/23/76 L 11/5/77 L 11/18/78 W 11/3/79 L 11/1/80 W 10/24/81 L 10/23/82 W 10/15/83 L 10/13/84 W 10/13/84 W 10/13/84 W 10/13/85 L 10/18/86 W 11/7/87 T 11/5/88 L 10/28/89 L 10/27/90 L 10/12/91 W 10/10/92 L 10/10/92 L 10/9/93 W 10/6/94 W 10/28/95 W 11/9/96 W 11/8/97 W | 15-21 H 13-39 A 20-19 H 18-25 A 13-20 H 0-28 A 14-24 H 21-29 A 36-20 H 14-17 A 36-7 H 3-31 A 24-7 H 7-38 A 29-12 H 17-17 H 12-30 A 16-21 H 24-27 A 16-12 H 7-31 A 10-9 H 21-13 A 41-7 H 38-12 A 48-16 H 54-6 A | 9/13/2003 W 38-7 H 9/5/2009 W 21-17 H **Massachusetts Series Notes** K-State points |
| 11/5/32 W 11/11/33 W 11/24/34 W 11/3/35 W 11/14/36 W 11/14/36 W 11/12/37 L 11/12/38 T 11/18/39 L 11/16/40 L 11/22/41 T 11/22/41 T 11/21/42 W 11/20/43 L 10/28/44 L 11/3/45 L 11/2/46 L 11/15/47 L 10/2/48 L 10/15/49 L 10/13/51 L 11/12/50 L 10/13/51 L 11/12/52 L 10/10/53 W 11/13/54 W 10/22/55 W 11/17/56 W 10/26/57 W 11/15/49 L 10/26/57 W 11/15/58 W 10/24/59 L | 31-0 H 7-0 A 20-0 H 6-0 A 47-7 H 7-13 A 13-13 H 0-10 A 0-12 H 12-12 A 7-6 H 0-48 A 0-14 H 13-40 A 7-13 H 0-14 A 0-12 A 7-13 H 0-14 A 0-12 H 13-40 A 7-13 H 0-14 A | K-State points ISU points Record at home Record at lowa State Games decided by 3 pts or less Longest winning streak Longest losing streak Current streak Last 10 games Biggest win Biggest loss KANSAS [40-65-5] 10/7/02 L 10/3/03 L 11/18/04 L 11/25/05 L 11/23/06W 10/26/07 L 10/10/08 L 10/16/09 L 10/21/11 L 10/26/12 L 10/25/13 L 10/24/14 L 10/27/15 L | | 10/3/70 L 10/3/71 L 10/3/71 L 10/14/72 W 10/13/73 L 10/12/74 L 11/1/75 L 10/23/76 L 11/5/77 L 11/18/78 W 11/3/79 L 11/1/80 W 10/24/81 L 10/23/82 W 10/15/83 L 10/13/84 W 10/18/86 W 11/7/87 T 11/5/88 L 10/18/86 W 11/7/87 T 11/5/88 L 10/28/89 L 10/27/90 L 10/12/91 W | 15-21 H 13-39 A 20-19 H 18-25 A 13-20 H 0-28 A 14-24 H 21-29 A 36-20 H 28-36 A 18-20* H 14-17 A 36-7 H 3-31 A 24-7 H 7-38 A 29-12 H 17-17 H 12-30 A 16-21 H 24-27 A 16-12 H 24-27 A 16-12 H 24-27 A 16-12 H 24-13 A 41-7 H 38-12 A 48-16 A 50-9 H | 9/13/2003 W 38-7 H 9/5/2009 W 21-17 H **Massachusetts Series Notes** K-State points |
| 11/5/32 W 11/133 W 11/24/34 W 11/3/35 W 11/14/36 W 11/14/36 W 11/12/37 L 11/12/38 T 11/18/39 L 11/16/40 L 11/22/41 T 11/22/41 T 11/22/41 T 11/21/42 W 11/20/43 L 10/28/44 L 11/3/45 L 11/246 L 11/15/47 L 10/13/49 L 10/13/51 L 11/22/52 L 10/10/53 W 11/13/54 W 10/22/55 W 11/17/56 W 10/26/57 W 11/15/58 W 10/24/59 L 11/12/50 L 11/15/50 U 10/12/59 L 11/12/50 L | 31-0 H 7-0 A 20-0 H 6-0 A 47-7 H 7-13 A 13-13 H 0-10 A 0-12 H 12-12 A 7-6 H 0-48 A 0-14 H 13-40 A 7-13 H 0-14 A 0-12 B 12-12-5 A 7-13 H 0-20 H 21-25 A 7-13 H 6-32 A 0-27 H 20-12 A 11-0 H 9-7 A 32-6 H 14-10 A 14-6 H 0-26 A 7-20 H 7-31 A | K-State points ISU points Record at home Record at lowa State Games decided by 3 pts or less Longest winning streak Longest losing streak Current streak Last 10 games Biggest win Biggest loss KANSAS [40-65-5] 10/702 L 11/3/03 L 11/18/04 L 11/25/05 L 11/23/06W 10/26/07 L 10/10/08 L 10/16/09 L 10/21/11 L 10/26/12 L 10/25/13 L 10/24/14 L 10/27/15 L 10/28/16 T | | 10/3/70 L 10/3/71 L 10/14/72 W 10/13/73 L 10/12/74 L 11/1/75 L 10/23/76 L 11/5/77 L 11/18/78 W 11/3/79 L 11/1/80 W 10/24/81 L 10/23/82 W 10/15/83 L 10/13/84 W 10/13/84 W 10/13/84 W 10/13/85 L 10/18/86 W 11/7/87 T 11/5/88 L 10/28/89 L 10/27/90 L 10/12/91 W 10/10/92 L 10/10/92 L 10/9/93 W 10/6/94 W 10/28/95 W 11/9/96 W 11/8/97 W | 15-21 H 13-39 A 20-19 H 18-25 A 13-20 H 0-28 A 14-24 H 21-29 A 36-20 H 14-17 A 36-7 H 3-31 A 24-7 H 7-38 A 29-12 H 17-17 H 12-30 A 16-21 H 24-27 A 16-12 H 7-31 A 10-9 H 21-13 A 41-7 H 38-12 A 48-16 H 54-6 A | 9/13/2003 W 38-7 H 9/5/2009 W 21-17 H **Massachusetts Series Notes** K-State points |
| 11/5/32 W 11/11/33 W 11/24/34 W 11/3/35 W 11/14/36 W 11/20/37 L 11/12/38 T 11/18/39 L 11/16/40 L 11/12/41 T 11/21/42 W 11/20/43 L 10/28/44 L 11/3/45 L 11/3/45 L 11/3/46 L 11/3/47 L 10/2/48 L 10/15/49 L 10/13/51 L 11/22/52 L 10/10/53 W 11/13/54 W 10/22/55 W 11/15/56 W 10/24/59 L 10/2/49 L 10/2/57 W 11/15/58 W 10/2/59 L 11/12/60 L 10/2/861 L 11/162 L | 31-0 H 7-0 A 20-0 H 6-0 A 47-7 H 7-13 A 13-13 H 0-10 A 0-12 H 12-12 A 7-6 H 0-48 A 0-14 H 13-40 A 7-13 H 0-14 A 0-20 H 21-25 A 7-13 H 6-32 A 0-27 H 20-12 A 12-0 H 9-7 A 32-6 H 14-10 A 14-6 H 0-26 A 7-20 H 7-31 A 14-28 H | K-State points ISU points Record at home Record at home Record at lows State Games decided by 3 pts or less Longest winning streak Longest losing streak Current streak Last 10 games Biggest win Biggest loss KANSAS [40-65-5] 10/7/02 L 10/3/03 L 11/18/04 L 11/25/05 L 11/23/06W 10/26/07 L 10/10/08 L 10/16/09 L 10/21/11 L 10/26/12 L 10/25/13 L 10/24/14 L 10/27/15 L 10/28/16 T | | 10/3/70 L 10/3/70 L 10/9/71 L 10/14/72 W 10/13/73 L 10/12/74 L 11/1/75 L 10/23/76 L 11/5/77 L 11/18/78 W 11/3/79 L 11/1/80 W 10/24/81 L 10/23/82 W 10/15/83 L 10/13/84 W 10/19/85 L 10/18/86 W 11/7/87 T 11/5/88 L 10/28/89 L 10/27/90 L 10/27/90 L 10/12/91 W | 15-21 H 13-39 A 20-19 H 18-25 A 13-20 H 0-28 A 14-24 H 21-29 A 36-20 H 28-36 A 18-20* H 14-17 A 36-7 H 3-31 A 24-7 H 7-38 A 29-12 H 17-17 H 12-30 A 16-21 H 24-27 A 16-12 H 7-31 A 10-9 H 21-13 A 41-7 H 38-12 A 48-16 A 50-9 H 52-13 A | 9/13/2003 W 38-7 H 9/5/2009 W 21-17 H **Massachusetts Series Notes** K-State points 27 Record at home 2-0-0 Record at Louisiana 0-0-0 Games decided by 3 pts. or less 0-0-0 Longest winning streak 2 (2003, 2009) Current streak Won 2 Biggest win 38-7 (2003) **NORTH DAKOTA STATE [1-3-0]** 11/21/31 W 19-6 H **OKLAHOMA [18-71-4]** **Introduction of the stream of t |
| 11/5/32 W 11/14/33 W 11/24/34 W 11/9/35 W 11/14/36 W 11/12/37 L 11/12/38 T 11/18/39 L 11/16/40 L 11/22/41 T 11/21/42 W 11/20/43 L 10/28/44 L 11/3/45 L 11/2/46 L 11/3/45 L 11/2/48 L 10/15/49 L 10/15/49 L 10/15/49 L 10/15/51 L 10/15/51 L 10/15/51 L 10/15/51 W 10/26/57 W 11/17/56 W 10/26/57 W 11/15/58 W 10/24/59 L 11/12/60 L 10/12/60 L 10/12/60 L 10/28/61 L 11/16/62 L | 31-0 H 7-0 A 20-0 H 6-0 A 47-7 H 7-13 A 13-13 H 0-10 A 12-12 H 12-12 A 7-6 H 0-48 A 0-14 H 13-40 A 7-13 H 0-14 A 0-20 H 21-25 A 7-13 H 6-32 A 0-27 H 20-12 A 12-0 H 9-7 A 32-6 H 14-10 A 14-6 H 0-26 A 7-20 H 7-31 A 14-28 H 21-10 A | K-State points ISU points Record at home Record at lowa State Games decided by 3 pts or less Longest winning streak Longest losing streak Current streak Last 10 games Biggest win Biggest loss KANSAS [40-65-5] 10/702 L 11/3/03 L 11/18/04 L 11/25/05 L 11/23/06W 10/26/07 L 10/10/08 L 10/16/09 L 10/21/11 L 10/26/12 L 10/25/13 L 10/24/14 L 10/27/15 L 10/28/16 T | | 10/3/70 L 10/3/70 L 10/3/71 L 10/14/72 W 10/13/73 L 10/12/74 L 11/1/75 L 10/23/76 L 11/5/77 L 11/18/8. W 11/3/79 L 11/1/80 W 10/24/81 L 10/23/82 W 10/15/83 L 10/13/84 W 10/19/85 L 10/18/86 W 11/7/87 T 11/5/88 L 10/12/91 W 10/27/90 L 10/12/91 W 10/19/93 W 10/19/93 W 10/6/94 W 11/8/97 W 11/8/97 W 10/31/98 W 11/8/97 W 10/31/98 W 10/31/99 W | 15-21 H 13-39 A 20-19 H 18-25 A 13-20 H 0-28 A 14-24 H 21-29 A 36-20 H 14-17 A 36-7 H 3-31 A 24-7 H 7-38 A 29-12 H 17-17 H 12-30 A 16-21 H 24-27 A 16-12 H 7-31 A 10-9 H 21-13 A 41-7 H 38-12 A 48-16 H 50-9 H | 9/13/2003 W 38-7 H 9/5/2009 W 21-17 H **Massachusetts Series Notes** K-State points |
| 11/5/32 W 11/14/33 W 11/24/34 W 11/9/35 W 11/14/36 W 11/12/37 L 11/12/38 T 11/18/39 L 11/16/40 L 11/22/41 T 11/22/41 T 11/22/41 T 11/24/4 L 10/28/44 L 11/3/45 L 11/2/46 L 11/3/45 L 11/2/48 L 10/15/49 L 10/15/49 L 10/15/51 L 11/2/52 L 10/10/53 W 11/13/54 W 10/22/55 W 11/17/56 W 10/26/57 W 11/15/58 W 10/24/59 L 11/16/61 L 11/162 L 11/1663 W 11/1663 W 11/14/64 W | 31-0 H 7-0 A 20-0 H 6-0 A 47-7 7-13 A 13-13 H 0-10 A 0-12 H 12-12 A 7-6 H 0-48 A 0-14 H 13-40 A 7-13 H 0-20 H 21-25 A 7-13 H 0-20 H 21-25 A 7-13 C 12-0 H 9-7 A 32-6 H 14-10 A 14-6 H 0-26 A 7-20 H 7-31 A 14-28 H 21-10 A 7-6 H | K-State points ISU points Record at home Record at home Record at lows State Games decided by 3 pts or less Longest winning streak Longest losing streak Current streak Last 10 games Biggest win Biggest loss KANSAS [40-65-5] 10/7/02 L 10/3/03 L 11/18/04 L 11/25/05 L 11/23/06W 10/26/07 L 10/10/08 L 10/16/09 L 10/21/11 L 10/26/12 L 10/25/13 L 10/24/14 L 10/27/15 L 10/28/16 T | | 10/3/70 L 10/9/71 L 10/14/72 W 10/13/73 L 10/12/74 L 11/1/75 L 10/23/76 L 11/5/77 L 11/18/78 W 11/3/79 L 11/1/80 W 10/24/81 L 10/23/82 W 10/15/83 L 10/13/84 W 10/15/83 L 10/13/84 W 11/18/7 T 11/5/88 L 10/18/86 W 11/7/87 T 11/5/88 L 10/28/89 L 10/12/91 W 10/12/91 W 10/16/94 W 10/28/95 W 11/8/96 W 11/8/97 W 10/3/98 W 10/3/98 W 10/3/99 W 10/3/99 W 10/7/2000 W 10/7/2000 W 11/2/2002 W | 15-21 H 13-39 A 20-19 H 18-25 A 13-20 H 0-28 A 14-24 H 21-29 A 36-20 H 14-17 A 36-7 H 3-31 A 24-7 H 7-38 A 29-12 H 17-17 H 12-30 A 16-21 H 24-27 A 16-12 H 7-31 A 10-9 H 21-13 A 41-7 A 38-12 A 48-16 H 54-6 A 50-9 H 52-13 A 40-6 H 64-0 A | 9/13/2003 W 38-7 H 9/5/2009 W 21-17 H **Massachusetts Series Notes** K-State points 27 Record at home 2-0-0 Record at Louisiana 0-0-0 Games decided by 3 pts. or less 0-0-0 Longest winning streak 2 (2003, 2009) Current streak Won 2 Biggest win 38-7 (2003) **NORTH DAKOTA STATE [1-3-0]** 11/21/31 W 19-6 H **OKLAHOMA [18-71-4]** **Introduction of the stream of t |
| 11/5/32 W 11/11/33 W 11/24/34 W 11/9/35 W 11/14/36 W 11/14/36 W 11/12/37 L 11/12/38 T 11/18/39 L 11/16/40 L 11/22/41 T 11/22/41 T 11/22/41 T 11/22/42 W 11/20/43 L 10/28/44 L 11/3/45 L 11/2/46 L 11/15/47 L 10/2/48 L 10/15/49 L 10/13/51 L 11/12/52 L 10/10/53 W 11/13/54 W 10/22/55 W 11/17/56 W 10/26/57 W 11/17/58 W 10/28/61 L 11/16/63 W 11/16/64 W 11/16/64 W 11/16/64 W 11/16/65 L | 31-0 H 7-0 A 20-0 H 6-0 A 47-7 H 7-13 A 13-13 H 0-10 A 12-12 H 12-12 A 7-6 H 0-48 A 0-14 H 13-40 A 7-13 H 0-14 A 0-20 H 21-25 A 7-13 H 6-32 A 0-27 H 20-12 A 12-0 H 9-7 A 32-6 H 14-10 A 14-6 H 0-26 A 7-20 H 7-31 A 14-28 H 21-10 A | K-State points ISU points Record at home Record at home Record at lows State Games decided by 3 pts or less Longest winning streak Longest losing streak Current streak Last 10 games Biggest win Biggest loss KANSAS [40-65-5] 10/7/02 L 10/3/03 L 11/18/04 L 11/25/05 L 11/23/06W 10/26/07 L 10/10/08 L 10/16/09 L 10/21/11 L 10/26/12 L 10/25/13 L 10/24/14 L 10/27/15 L 10/28/16 T 11/3/17 L 11/38/18 L 11/129/18 | | 10/3/70 L 10/3/71 L 10/14/72 W 10/13/73 L 10/12/74 L 11/1/75 L 10/23/76 L 11/5/77 L 11/18/78 W 11/3/79 L 11/1/80 W 10/24/81 L 10/23/82 W 10/15/83 L 10/13/84 W 10/13/84 W 10/13/84 W 10/13/84 W 10/13/85 L 10/18/86 W 11/7/87 T 11/5/88 L 10/18/86 W 11/7/87 T 11/5/88 L 10/28/89 L 10/27/90 L 10/12/91 W 10/10/92 L 10/10/92 L 10/10/93 W 10/6/94 W 10/28/95 W 11/8/97 W 10/3/96 W 11/8/97 W 10/3/99 W 10/7/2000 W 10/27/2001 W 10/27/2001 W 10/27/2000 W 10/27/2000 W | 15-21 H 13-39 A 20-19 H 18-25 A 13-20 H 0-28 A 14-24 H 21-29 A 36-20 H 14-17 A 36-7 H 3-31 A 24-7 H 7-38 A 29-12 H 17-17 H 12-30 A 16-21 H 24-27 A 16-12 H 7-31 A 10-9 H 21-13 A 41-7 38-12 A 41-7 48-16 H 54-6 A 50-9 H 52-13 A 40-6 H 64-0 A 42-6 H | 9/13/2003 W 38-7 H 9/5/2009 W 21-17 H **Massachusetts Series Notes** K-State points |
| 11/5/32 W 11/14/33 W 11/24/34 W 11/9/35 W 11/14/36 W 11/12/37 L 11/12/38 T 11/18/39 L 11/16/40 L 11/22/41 T 11/22/41 T 11/22/41 T 11/24/4 L 10/28/44 L 11/3/45 L 11/2/46 L 11/3/45 L 11/2/48 L 10/15/49 L 10/15/49 L 10/15/51 L 11/2/52 L 10/10/53 W 11/13/54 W 10/22/55 W 11/17/56 W 10/26/57 W 11/15/58 W 10/24/59 L 11/16/61 L 11/162 L 11/1663 W 11/1663 W 11/14/64 W | 31-0 H 7-0 A 20-0 H 6-0 A 47-7 7-13 A 13-13 H 0-10 A 0-12 H 12-12 A 7-6 H 0-48 A 0-14 H 13-40 A 7-13 H 0-20 H 21-25 A 7-13 H 0-20 H 21-25 A 7-13 C 12-0 H 9-7 A 32-6 H 14-10 A 14-6 H 0-26 A 7-20 H 7-31 A 14-28 H 21-10 A 7-6 H | K-State points ISU points Record at home Record at lowa State Games decided by 3 pts or less Longest winning streak Longest losing streak Current streak Last 10 games Biggest win Biggest loss KANSAS [40-65-5] 10/7/02 L 10/3/03 L 11/18/04 L 11/25/05 L 11/23/06. W 10/26/07 L 10/10/08 L 10/16/09 L 10/12/11 L 10/26/12 L 10/25/13 L 10/24/14 L 10/27/15 L 10/28/16 T 11/3/17 L 11/28/18 L 11/1/19 L 10/30/20 L | | 10/3/70 L 10/3/71 L 10/3/71 L 10/14/72 W 10/13/73 L 10/12/74 L 11/1/75 L 10/23/76 L 11/5/77 L 11/18/78 W 11/3/79 L 11/1/80 W 10/24/81 L 10/23/82 W 10/15/83 L 10/13/84 W 10/13/84 W 10/13/84 W 10/18/86 W 11/7/87 T 11/5/88 L 10/28/89 L 10/27/90 L 10/12/91 W 10/10/92 L 10/12/91 W 10/10/92 U 10/19/93 W 10/28/95 W 11/8/97 W 10/3/98 W 10/3/99 W 10/3/98 W 10/27/2001 W 11/2/2002 W 10/2/2003 W 10/9/2004 L | 15-21 H 13-39 A 20-19 H 18-25 A 13-20 H 0-28 A 14-24 H 21-29 A 36-20 H 28-36 A 18-20* H 14-17 A 36-7 H 3-31 A 24-7 H 7-38 A 29-12 H 17-17 H 12-30 A 16-21 H 24-27 A 16-12 H 24-27 A 16-12 H 24-27 H 38-12 A 41-7 H 38-12 A 41-6 H 54-6 A 50-9 H 52-13 A 40-6 H 64-0 A 42-6 H 28-31 A | 9/13/2003 W 38-7 H 9/5/2009 W 21-17 H Massachusetts Series Notes K-State points |
| 11/5/32 W 11/14/34 W 11/24/34 W 11/3/35 W 11/14/36 W 11/14/36 W 11/12/37 L 11/12/38 T 11/18/39 L 11/16/40 L 11/22/41 T 11/22/41 T 11/22/42 W 11/20/43 L 10/28/44 L 11/3/45 L 11/2/46 L 11/15/47 L 10/2/48 L 10/15/49 L 11/4/50 L 10/13/51 L 11/12/52 L 10/10/53 W 11/13/54 W 10/22/55 W 11/17/56 W 10/24/59 L 10/28/61 L 11/16/63 W 11/16/63 W 11/11/64 W 11/13/65 L 11/12/66 L | 31-0 H 7-0 A 20-0 H 6-0 A 47-7 H 7-13 A 13-13 H 0-10 A 0-12 H 12-12 A 7-6 H 0-48 A 0-14 H 13-40 A 7-13 H 0-14 A 0-12 B 12-12 A 7-13 H 0-14 A 0-12 H 13-40 A 7-13 H 0-14 A 0-14 A 0-15 A 13-40 A 7-13 A 14-25 A 7-13 A 14-20 H 9-7 A 32-6 H 14-10 A 14-6 H 0-26 A 7-20 H 7-31 A 14-28 H 21-10 A 7-6 H 6-38 A 13-30 H | K-State points ISU points Record at home Record at lowa State Games decided by 3 pts or less Longest winning streak Longest losing streak Current streak Last 10 games Biggest win Biggest loss KANSAS [40-65-5] 10/7/02 L 10/3/03 L 11/18/04 L 11/25/05 L 11/23/06W 10/26/07 L 10/10/08 L 10/16/09 L 10/21/11 L 10/26/12 L 10/25/13 L 10/24/14 L 10/27/15 L 10/28/16 T 11/3/17 L 11/28/18 L 11/1/19 L 10/30/20 L 10/29/21 L | | 10/3/70 L 10/3/71 L 10/14/72 W 10/13/73 L 10/12/74 L 11/1/75 L 10/23/76 L 11/5/77 L 11/18/78 W 11/3/79 L 11/1/80 W 10/24/81 L 10/23/82 W 10/15/83 L 10/13/84 W 10/19/85 L 10/18/86 W 11/7/87 T 11/5/88 L 10/27/90 L 10/27/90 L 10/29/93 W 10/12/91 W 10/19/93 W 10/28/95 W 11/8/97 W 10/3/98 W 11/8/97 W 10/3/99 W 10/3/99 W 10/7/2000 W 10/27/2001 W 11/2/2002 W 10/25/2003 W 10/25/2003 W 10/27/2001 U 10/29/2004 L 10/28/2005 W | 15-21 H 13-39 A 20-19 H 18-25 A 13-20 H 0-28 A 14-24 H 21-29 A 36-20 H 28-36-20 H 14-17 A 36-7 H 3-31 A 24-7 H 7-38 A 29-12 H 17-17 H 12-30 A 16-21 H 24-27 A 16-12 H 7-31 A 10-9 H 21-13 A 41-7 H 38-12 A 48-16 H 54-6 A 50-9 H 52-13 A 40-6 H 64-0 A 42-6 H 28-31 A 11-3 H | 9/13/2003 W 38-7 H 9/5/2009 W 21-17 H **Massachusetts Series Notes** K-State points |
| 11/5/32 W 11/14/33 W 11/12/4/34 W 11/19/35 W 11/14/36 W 11/14/36 W 11/12/37 L 11/12/38 T 11/18/39 L 11/16/40 L 11/12/41 T 11/21/42 W 11/20/43 L 10/28/44 L 11/3/45 L 11/3/45 L 11/3/46 L 11/15/47 L 10/2/48 L 10/15/49 L 11/4/50 L 10/13/51 L 11/12/52 L 10/10/53 W 11/13/54 W 10/12/55 W 11/15/58 W 10/22/57 W 11/15/58 W 10/24/59 L 11/12/60 L 10/28/61 L 11/16/63 W 11/13/65 L 11/16/66 L 11/16/66 L 11/16/66 L | 31-0 H 7-0 A 20-0 H 6-0 A 47-7 H 7-13 A 13-13 H 0-10 A 0-12 H 12-12 A 7-6 H 0-48 A 0-14 H 13-40 A 7-13 H 0-14 A 0-12 B 13-40 A 7-13 H 0-14 A 0-20 H 21-25 A 7-13 H 6-32 A 0-27 H 20-12 A 14-10 A 14-6 H 0-26 A 7-20 H 7-31 A 14-28 H 21-10 A 7-638 A 13-30 H 0-17 A | K-State points ISU points Record at home Record at home Record at lows State Games decided by 3 pts or less Longest winning streak Longest losing streak Current streak Last 10 games Biggest win Biggest loss KANSAS [40-65-5] 10/7/02 L 10/3/03 L 11/18/04 L 11/25/05 L 11/23/06W 10/26/07 L 10/10/08 L 10/16/09 L 10/21/11 L 10/26/12 L 10/25/13 L 10/24/14 L 10/27/15 L 10/28/16 T 11/3/17 L 11/28/18 L 11/1/19 L 10/30/20 L 10/29/21 L 10/28/22 T | | 10/3/70 L 10/3/71 L 10/3/71 L 10/14/72 W 10/13/73 L 10/12/74 L 11/1/75 L 10/23/76 L 11/5/77 L 11/18/78 W 11/3/79 L 11/1/80 W 10/24/81 L 10/23/82 W 10/15/83 L 10/13/84 W 10/13/84 W 10/13/84 W 10/18/86 W 11/7/87 T 11/5/88 L 10/28/89 L 10/27/90 L 10/12/91 W 10/10/92 L 10/12/91 W 10/10/92 U 10/19/93 W 10/28/95 W 11/8/97 W 10/3/98 W 10/3/99 W 10/3/98 W 10/27/2001 W 11/2/2002 W 10/2/2003 W 10/9/2004 L | 15-21 H 13-39 A 20-19 H 18-25 A 13-20 H 0-28 A 14-24 H 21-29 A 36-20 H 28-36 A 18-20* H 14-17 A 36-7 H 3-31 A 24-7 H 7-38 A 29-12 H 17-17 H 12-30 A 16-21 H 24-27 A 16-12 H 24-27 A 16-12 H 24-27 H 38-12 A 41-7 H 38-12 A 41-6 H 54-6 A 50-9 H 52-13 A 40-6 H 64-0 A 42-6 H 28-31 A | 9/13/2003 W 38-7 H 9/5/2009 W 21-17 H **Massachusetts Series Notes** K-State points |
| 11/5/32 W 11/14/33 W 11/24/34 W 11/3/35 W 11/14/36 W 11/14/36 W 11/12/37 L 11/12/38 T 11/18/39 L 11/16/40 L 11/2/41 T 11/21/42 W 11/20/43 L 10/28/44 L 11/3/45 L 11/2/46 L 11/3/47 L 10/2/48 L 10/15/49 L 10/15/49 L 10/15/49 L 11/15/50 L 10/13/51 L 11/12/50 L 10/13/51 L 11/12/50 L 10/13/51 L 11/12/50 L 10/13/51 L 11/12/50 L 10/16/51 W 10/26/57 W 11/17/56 W 10/26/57 W 11/17/56 W 10/26/51 L 11/12/60 L 10/18/61 L 11/16/63 W 11/13/65 L 11/12/66 L | 31-0 H 7-0 A 20-0 H 6-0 A 47-7 H 7-13 A 13-13 H 0-10 A 0-12 H 12-12 A 7-6 H 0-48 A 0-14 H 13-40 A 7-13 H 0-14 A 0-20 H 21-25 A 7-13 H 0-14 A 0-20 H 21-25 A 7-13 A 13-30 H 0-26 A 7-31 A 14-28 H 21-10 A 7-6 H 0-26 A 7-31 A 14-28 H 21-10 A 7-6 H 0-26 A 7-31 A 14-28 H 21-10 A 7-6 H 0-38 A 13-30 H 0-17 A 14-23 H | K-State points ISU points Record at home Record at home Record at lows State Games decided by 3 pts or less Longest winning streak Longest losing streak Current streak Last 10 games Biggest win Biggest loss KANSAS [40-65-5] 10/7/02 L 10/3/03 L 11/18/04 L 11/25/05 L 11/23/06W 10/26/07 L 10/10/08 L 10/16/09 L 10/26/12 L 10/25/13 L 10/24/14 L 10/27/15 L 10/28/16 T 11/3/17 L 11/28/18 L 11/1/19 L 10/30/20 L | | 10/3/70 L 10/3/71 L 10/14/72 W 10/13/73 L 10/12/74 L 11/1/75 L 10/23/76 L 11/5/77 L 11/18/78 W 11/3/79 L 11/1/80 W 10/24/81 L 10/23/82 W 10/15/83 L 10/13/84 W 10/19/85 L 10/18/86 W 11/7/87 T 11/5/88 L 10/27/90 L 10/27/90 L 10/29/93 W 10/12/91 W 10/19/93 W 10/28/95 W 11/8/97 W 10/3/98 W 11/8/97 W 10/3/99 W 10/3/99 W 10/7/2000 W 10/27/2001 W 11/2/2002 W 10/25/2003 W 10/25/2003 W 10/27/2001 U 10/29/2004 L 10/28/2005 W | 15-21 H 13-39 A 20-19 H 18-25 A 13-20 H 0-28 A 14-24 H 21-29 A 36-20 H 28-36-20 H 14-17 A 36-7 H 3-31 A 24-7 H 7-38 A 29-12 H 17-17 H 12-30 A 16-21 H 24-27 A 16-12 H 7-31 A 10-9 H 21-13 A 41-7 H 38-12 A 48-16 H 54-6 A 50-9 H 52-13 A 40-6 H 64-0 A 42-6 H 28-31 A 11-3 H | 9/13/2003 W 38-7 H 9/5/2009 W 21-17 H Massachusetts Series Notes K-State points |
| 11/5/32 W 11/14/33 W 11/24/34 W 11/9/35 W 11/14/36 W 11/12/37 L 11/12/38 T 11/18/39 L 11/16/40 L 11/12/41 T 11/22/41 T 11/22/41 T 11/22/41 T 11/24/4 U 11/20/43 L 10/28/44 L 11/3/45 L 11/2/46 L 11/15/47 L 10/248 L 10/15/49 L 10/15/3 W 11/13/54 W 10/22/55 W 11/13/54 W 10/22/55 W 11/13/56 W 10/26/57 W 11/15/58 W 10/24/59 L 11/16/63 W 11/14/64 W 11/13/65 L 11/12/66 L 11/12/66 L 11/12/66 L 10/14/67 L 10/16/68 L 10/16/68 L 10/16/68 U 10/16/69 W | 31-0 H 7-0 A 20-0 H 6-0 A 47-7 7-13 A 13-13 H 0-10 A 0-12 H 12-12 A 7-6 H 0-48 A 0-14 H 13-40 A 7-13 H 0-12 C 12-25 A 7-13 H 0-20 H 21-25 A 7-13 H 0-20 H 21-26 A 7-11 H 0-20 H 21-26 A 7-13 C 12-0 H 9-7 A 32-6 H 14-10 A 14-6 H 0-26 A 7-20 H 14-10 A 14-6 H 0-26 A 7-20 H 14-10 A 14-28 H 21-10 A 7-6 H 6-38 A 13-30 H 0-17 A 14-23 H 34-7 H | K-State points ISU points Record at home Record at home Record at lows State Games decided by 3 pts or less Longest winning streak Longest losing streak Current streak Last 10 games Biggest win Biggest loss KANSAS [40-65-5] 10/7/02 L 10/3/03 L 11/18/04 L 11/25/05 L 11/23/06W 10/26/07 L 10/10/08 L 10/16/09 L 10/16/09 L 10/16/09 L 10/27/11 L 10/26/12 L 10/27/15 L 10/28/16 T 11/28/18 L 11/1/19 L 10/30/20 L 10/28/22 T 10/27/23 T 10/18/24W | | 10/3/70 L 10/9/71 L 10/14/72 W 10/13/73 L 10/12/74 L 11/1/75 L 10/23/76 L 11/5/77 L 11/18/78 W 11/3/79 L 11/1/80 W 10/24/81 L 10/23/82 W 10/15/83 L 10/13/84 W 10/15/83 L 10/13/84 W 11/18/86 W 11/7/87 T 11/5/88 L 10/18/86 W 11/7/87 T 10/28/89 L 10/12/91 W 10/10/92 L 10/19/93 W 10/6/94 W 11/8/95 W 11/9/96 W 11/8/97 W 10/31/98 W 10/27/2001 W 10/27/2001 W 10/25/2003 W 10/9/2004 L 10/8/2005 W 11/8/2006 L 10/6/2007 L | 15-21 H 13-39 A 20-19 H 18-25 A 13-20 H 0-28 A 14-24 H 21-29 A 36-20 H 14-17 A 36-7 H 3-31 A 24-7 H 7-38 A 29-12 H 17-17 H 12-30 A 16-21 H 24-27 A 16-12 H 7-31 A 10-9 H 21-13 A 41-7 A 38-12 A 48-16 H 54-6 A 50-9 H 52-13 A 40-6 H 64-0 A 42-6 H 28-31 A 12-3 A 12- | 9/13/2003 W 38-7 H 9/5/2009 W 21-17 H **Massachusetts Series Notes** K-State points |
| 11/5/32 W 11/14/33 W 11/24/34 W 11/9/35 W 11/14/36 W 11/14/36 W 11/12/37 L 11/12/38 T 11/18/39 L 11/16/40 L 11/22/41 T 11/22/41 T 11/21/42 W 11/20/43 L 10/28/44 L 11/2/45 L 11/2/46 L 11/15/47 L 10/2/48 L 10/15/49 L 10/15/49 L 11/12/50 L 11/12/50 L 11/12/50 W 11/13/54 W 10/22/55 W 11/13/54 W 10/26/57 W 11/11/56 W 11/11/60 L 10/28/61 L 11/16/63 W 11/13/65 L 11/16/63 W 11/13/65 L 11/12/66 L 10/14/67 L 10/18/69 W 10/17/70 W | 31-0 H 7-0 A 20-0 H 6-0 A 47-7 H 7-13 A 13-13 H 0-10 A 0-12 H 12-12 A 7-6 H 0-48 A 0-14 H 13-40 A 7-13 H 0-14 A 0-20 H 21-25 A 7-13 H 0-20 H 14-20 H 9-7 A 32-6 H 14-10 A 14-20 H 14-10 A 14-20 H | K-State points ISU points Record at home Record at home Record at lows State Games decided by 3 pts or less Longest winning streak Longest losing streak Current streak Last 10 games Biggest win Biggest loss KANSAS [40-65-5] 10/7/02 L 10/3/03 L 11/18/04 L 11/25/05 L 11/23/06W 10/26/07 L 10/10/08 L 10/16/09 L 10/16/09 L 10/16/09 L 10/27/11 L 10/26/12 L 10/27/15 L 10/28/16 T 11/28/18 L 11/1/19 L 10/30/20 L 10/28/22 T 10/27/23 T 10/18/24W | | 10/3/70 | 15-21 H 13-39 A 20-19 H 18-25 A 13-20 H 0-28 A 14-24 H 21-29 A 36-20 H 14-17 A 36-7 H 3-31 A 24-7 H 7-38 A 29-12 H 17-17 H 12-30 A 16-21 H 24-27 A 16-12 H 7-31 A 10-9 H 21-13 A 41-7 A 38-12 A 48-16 H 54-6 A 50-9 H 52-13 A 40-6 H 64-0 A 42-6 H 28-31 A 12-3 H 20-39 A 24-30 H 21-52 A | 9/13/2003 W 38-7 H 9/5/2009 W 21-17 H Massachusetts Series Notes K-State points |
| 11/5/32 W 11/14/33 W 11/24/34 W 11/9/35 W 11/14/36 W 11/12/37 L 11/12/38 T 11/18/39 L 11/16/40 L 11/12/41 T 11/22/41 T 11/22/41 T 11/22/41 T 11/24/4 U 11/20/43 L 10/28/44 L 11/3/45 L 11/2/46 L 11/15/47 L 10/248 L 10/15/49 L 10/15/3 W 11/13/54 W 10/22/55 W 11/13/54 W 10/22/55 W 11/13/56 W 10/26/57 W 11/15/58 W 10/24/59 L 11/16/63 W 11/14/64 W 11/13/65 L 11/12/66 L 11/12/66 L 11/12/66 L 10/14/67 L 10/16/68 L 10/16/68 L 10/16/68 U 10/16/69 W | 31-0 H 7-0 A 20-0 H 6-0 A 47-7 7-13 A 13-13 H 0-10 A 0-12 H 12-12 A 7-6 H 0-48 A 0-14 H 13-40 A 7-13 H 0-12 C 12-25 A 7-13 H 0-20 H 21-25 A 7-13 H 0-20 H 21-26 A 7-11 H 0-20 H 21-26 A 7-13 C 12-0 H 9-7 A 32-6 H 14-10 A 14-6 H 0-26 A 7-20 H 14-10 A 14-6 H 0-26 A 7-20 H 14-10 A 14-28 H 21-10 A 7-6 H 6-38 A 13-30 H 0-17 A 14-23 H 34-7 H | K-State points ISU points Record at home Record at home Record at lows State Games decided by 3 pts or less Longest winning streak Longest losing streak Current streak Last 10 games Biggest win Biggest loss KANSAS [40-65-5] 10/7/02 L 10/3/03 L 11/18/04 L 11/25/05 L 11/23/06W 10/26/07 L 10/10/08 L 10/16/09 L 10/26/12 L 10/25/13 L 10/24/14 L 10/27/15 L 10/28/16 T 11/3/17 L 11/28/18 L 11/1/19 L 10/30/20 L | | 10/3/70 L 10/9/71 L 10/14/72 W 10/13/73 L 10/12/74 L 11/1/75 L 10/23/76 L 11/5/77 L 11/18/78 W 11/3/79 L 11/1/80 W 10/24/81 L 10/23/82 W 10/15/83 L 10/13/84 W 10/15/83 L 10/13/84 W 11/18/86 W 11/7/87 T 11/5/88 L 10/18/86 W 11/7/87 T 10/28/89 L 10/12/91 W 10/10/92 L 10/19/93 W 10/6/94 W 11/8/95 W 11/9/96 W 11/8/97 W 10/31/98 W 10/27/2001 W 10/27/2001 W 10/25/2003 W 10/9/2004 L 10/8/2005 W 11/8/2006 L 10/6/2007 L | 15-21 H 13-39 A 20-19 H 18-25 A 13-20 H 0-28 A 14-24 H 21-29 A 36-20 H 14-17 A 36-7 H 3-31 A 24-7 H 7-38 A 29-12 H 17-17 H 12-30 A 16-21 H 24-27 A 16-12 H 7-31 A 10-9 H 21-13 A 41-7 A 38-12 A 48-16 H 54-6 A 50-9 H 52-13 A 40-6 H 64-0 A 42-6 H 28-31 A 12-3 A 12- | 9/13/2003 W 38-7 H 9/5/2009 W 21-17 H **Massachusetts Series Notes** K-State points |



| 10/22/32 L | 13-20 | A | Oklahoma Series Notes | 1141 | Oklahoma State Series Notes | 1.040 | Texas Tech Series Notes | 204 |
|------------------------------------|---------------|--------|--------------------------------|-------------------|---------------------------------|------------------|---------------------------------|----------------|
| 11/18/33W | 14-0 | Н | K-State points | | K-State points | , | K-State points | |
| 11/17/34W 11/16/35L | 8-7 0-3 | A H | OU points Record at home | | OSU points Record at home | | TTU points Record at home | |
| 11/7/36 | T 6-6 | A | Record at OU | | Record at OSU | | Record at TTU | |
| 10/30/37 L | 0-19 | Ĥ | Games decided by 3 pts or less | | Games decided by 3 pts. or less | | Games decided by 3 pts. or less | |
| 11/5/38 L | 0-26 | A | Games decided by 7 pts or less | | Games decided by 7 pts. or less | | Games decided by 7 pts. or less | |
| 11/11/39 L | 10-13 | H | Longest winning streak | | Longest winning streak | | Longest winning streak | |
| 10/19/40 L | 0-14 | A | Longest losing streak | | Longest losing streak | | Longest losing streak | |
| 10/18/41 L | 0-16 | Н | Current streak | | Current streak | | Current streak | |
| 11/7/42 L | 0-76 | Α | Last 10 games | 2-8 | Last 10 games | 6-4 | Last 10 games | |
| 10/23/43 L | 0-37 | Н | Biggest win | 49-10 (1995) | Biggest win | 44-9 (2002) | Biggest win | 55-24 (2012) |
| 10/21/44 L | 0-68 | Α | Biggest loss | 0-76 (1942) | Biggest loss | 3-56 (1975) | Biggest loss | 14-66 (2009) |
| 10/27/45 L | 13-41 | Н | | | | | | |
| 10/19/46 L | 7-28 | Α | | | | | | |
| 11/8/47 L | 13-27 | Н | OKLAHOMA STATE [23 | -36-0] | TCU [3-3-0] | | WEST VIRGINIA [2-1-0] | |
| 10/16/48 L | 0-42 | A | 11/14/1908W | 40-10 H | 11/30/22W | 45-0 H | 11/8/30 L | 7-23 A |
| 11/5/49 L | 0-39 | Н | 11/13/09W | 9-0 H | 9/17/83W | 20-3 H | 10/31/31W | 19-0 A |
| 10/21/50 L | 0-58 | A | 11/24/11W | 11-0 H | 9/22/84 L | 10-42 A | 10/20/2012W | 55-14 A |
| 11/3/51 L 10/25/52 L | 0-33 6-49 | Н | 10/6/17W | 23-0 H | 9/21/85 L | 22-24 H | 10/ 20/ 2012 | 00 IT N |
| 10/31/53 L | 0-49 | A H | 11/24/27 L | 18-25 H | 9/20/86 L | 22-35 A | West Virginia Series Notes | |
| 10/23/54 L | 0-34 | A | 10/6/28W | 13-6 A | 11/10/2012W | 23-10 A | K-State points | 81 |
| 10/29/55 L | 7-40 | Н | 10/3/36W | 31-0 A | | | Baylor points | |
| 10/6/56 L | 0-66 | A | 9/20/47 L | 0-12 H | TCU Series Notes | | Record at home | 0-0-0 |
| 11/2/57 L | 0-13 | Ĥ | 11/20/48 L | 6-42 A | K-State points | 140 | Record at West Virginia | 2-1-0 |
| 10/25/58 L | 6-40 | A | 11/12/49 L | 14-26 H | TCU points | 114 | Games decided by 3 pts. or less | 0-0-0 |
| 11/7/59 L | 0-36 | H | 11/25/50 L | 0-41 A | Record at home | 2-1-0 | Games decided by 7 pts. or less | 0-0-0 |
| 10/22/60 L | 7-49 | A | 11/19/55 L | 0-28 A | Record at TCU | 1-2-0 | Longest winning streak | 2 (1931, 2012) |
| 11/4/61 L | 6-17 | H | 9/22/56 L | 7-27 H | Games decided by 3 pts. or less | 0-1-0 | Current streak | Won 2 |
| 10/27/62 L | 0-47 | A | 11/8/58 L | 7-14 A | Games decided by 7 pts. or less | | Biggest win | 55-14 (2012) |
| 10/26/63 L | 9-34 | H | 10/3/59 L | 21-27 H | Longest winning streak | 2 (1922, 1983) | Biggest loss | 23-7 (1930) |
| 10/24/64 L | 0-44 | A | 11/5/60 L | 7-28 H | Current streak | Won 1 | | |
| 10/23/65 L | 0-27 | Н | 11/25/61 L | 0-45 A | Biggest win | 45-0 (1922) | | |
| 11/5/66 L | 6-37 | A | 11/24/62 L | 6-30 H | Biggest loss | 10-42 (1984) | | |
| 10/21/67 L | 7-46 | Н | 11/21/64W | 17-14 H | | | | |
| 11/2/68 L | 20-35 | Α | 11/20/65 L | 7-31 A | | | | |
| 10/25/69W | 59-21 | Н | 11/19/66 L | 6-21 H | TEXAS [8-5-0] | | | |
| 10/24/70W | 19-14 | Α | 11/25/67 L | 14-49 A | 11/18/13 L | 0-46 A | | |
| 10/23/71 L | 28-75 | Н | 11/23/68W | 21-14 H | 10/2/26W | | | |
| 10/28/72 L | 0-52 | Α | 11/8/69 L | 19-28 A | 10/2/20W 11/11/27 L | 13-3 H 7-41 A | | |
| 10/27/73 L | 14-56 | Н | 11/7/70W | 28-15 H | 9/26/42 L | 0-64 A | | |
| 10/26/74 L | 0-63 | Α | 11/6/71W | 35-23 A | 9/19/98W | 48-7 H | | |
| 10/18/75 L | 3-25 | Н | 11/11/72 L | 14-45 H | 10/2/99W | 35-17 A | | |
| 11/6/76 L | 20-49 | Α | 11/10/73 L | 9-28 A | 10/19/2002 L | 14-17 H | | |
| 10/29/77 L | 7-42 | Н | 11/9/74 L | 5-29 H | 10/4/2003 L | 20-24 A | | |
| 10/28/78 L | 19-56 | Α | 11/15/75 L | 3-56 A | 11/11/2006W | 45-42 H | | |
| 10/20/79 L | 6-38 | Н | 11/13/76 L 10/15/77 L | 21-45 H | 9/29/2007W | 41-21 A | | |
| 10/18/80 L | 21-35 | Α | 10/15/77 L 10/7/78W | 14-21 A 18-7 H | 11/6/2010W | 39-14 H | | |
| 11/7/81 L | 21-28 | Н | 11/17/79 L | 18-7 H 15-42 A | 11/19/2011W | 17-13 A | | |
| 11/6/82 L | 10-24 | Α | 11/15/80 L | 0-10 H | 12/18/2012W | 42-24 H | | |
| 10/1/83 L | 10-29 | Н | 11/14/81 L | 10-31 A | | | | |
| 9/29/84 L | 6-24 | A | 11/13/82 L | 16-24 H | Texas Series Notes | | | |
| 10/5/85 L | 6-41 | Н | 11/5/83W | 21-20 A | K-State points | 321 | | |
| 10/4/86 L | 10-56 | A | 11/3/84 L | 6-34 H | UT points | 333 | | |
| 10/17/87 L | 10-59 | Н | 11/9/85 L | 3-35 A | Record at home | 5-1-0 | | |
| 10/15/88 L | 24-70 | A A | 11/8/86 L | 3-23 H | Record at UT | 3-4-0 | | |
| 11/11/89 L 11/10/90 L | 19-42 | | 10/31/87 L | 7-56 A | Games decided by 3 pts. or less | 1-1-0 | | |
| 11/10/90 L 11/2/91 L | 7-34 7-28 | A A | 10/29/88 L | 27-45 H | Games decided by 7 pts. or less | | | |
| 10/31/92 L | 14-16 | A | 10/14/89 L | 13-17 A | Longest winning streak | | | |
| 10/30/93W | 21-7 | H | 10/13/90W | 23-17 H | Longest losing streak2 | | | |
| 10/29/94W | 37-20 | A | 11/23/91W | 36-26 A | Current streak | | | |
| 11/4/95W | 49-10 | H | 11/21/92W | 10-0 H | Biggest win | | | |
| 10/26/96W | 42-35 | H | 11/20/93W | 21-17 A | Biggest loss | 0-64 (1942) | | |
| 10/25/97W | 26-7 | A | 11/19/94W | 23-6 H | | | | |
| 10/14/2000 L | 31-41 | Н | 10/14/95W | 23-17 A | | | | |
| 12/2/2000 L | 24-27 | 1 | 10/17/98W | 52-20 H | TEXAS TECH [5-8] | | | |
| 9/29/2001 L | 37-38 | A | 10/23/99W | 44-21 A | 11/30/33 L | 0-6 A | | |
| 12/6/2003W | 35-7 | 2 | 10/12/2002W | 44-9 H | 11/9/63 L | 13-51 A | | |
| 10/16/2004 L | 21-31 | H | 10/11/2003 L | 34-38 A | 9/6/86 L | 7-41 A | | |
| 10/1/2005 L | 21-43 | Α | 10/7/2006W | 31-27 H | 8/31/96W | 21-14 H | | |
| 10/25/2008 L | 35-58 | Н | 10/20/2007 L | 39-41 A | 11/1/97W | 13-2 A | | |
| 10/31/2009 L | 30-42 | Α | 10/30/2010 L | 14-24 H | 10/21/2000W | 28-23 H | | |
| 10/29/2011 L | 17-58 | Н | 11/5/2011 L | 45-52 A | 10/13/2001 L | 19-38 A | | |
| 9/22/2012W | 24-19 | Α | 11/3/2012W | 44-30 H | 10/30/2004 L | 25-35 H | | |
| 1- Kansas City, Mo. (2000 Big 12 C | Championship) | | | | 10/15/2005 L | 20-59 A | | |
| 2- Kansas City, Mo. (2003 Big 12 C | Championship) | | | | 10/4/2008 L | 28-58 H | | |
| | | | | | 10/10/2009 L | 14-66 A | | |
| | | | | | 10/15/2011W | 41-34 A | | |
| | | | | | 10/27/2012W | 55-24 H | | |
| | | | | | | | | |



NORTH DAKOTA STATE



August 30 at Bill Snyder Family Stadium Manhattan, Kan. Fox Sports 1



CRAIG BOHL Head Coach



JEFF SCHWARTZ

Quick Facts

Location: Fargo, N.D.
Enrollment: 14,443
Nickname: Bison
Colors: Yellow and Green
Conference: Missouri Valley (FCS)
Athletics Director: Lynn Dorn
Stadium: Gate City Bank Field (18,700)
2012 Record: 14-1 (7-1 Missouri Valley)
Head Coach: Craig Bohl (Nebraska '82)
Record at North Dakota State (Years): 89-32 (10)

Career Record (Years): Same vs. KState: 0-0 Media Contact: Jeff Schwartz Office Phone: 701.733.0538 E-Mail: Jeff.Schwartz@ndsu.edu Press Box Phone: 701.298.2600 Website: www.gobison.com Twitter Handle: @NISSUAthletics

Series Record: K-State leads, 1-0

LOUISIANA



September 7 at Bill Snyder Family Stadium Manhattan, Kan. Fox Sports 1



MARK HUDSPETH Head Coach



BRIAN McCANN

Quick Facts

Location: Lafayette, La.
Enrollment: 16,687
Nickname: Ragin' Cajuns
Colors: Vermilion and White
Conference: Sun Belt
Athletics Director: Scott Farmer
Stadium: Cajun Field (31,000)
2012 Record: 9-4 (6-2 Sun Belt)
Head Coach: Mark Hudspeth (Delta State, '92)
Record at Louisiana (Years): 18-8 (2)

Career Record (Years): 84-29 (10) vs. K-State: 0-0 Media Contact: Brian McCann Office Phone: 337.482.6331 Cell Phone: 216.798.6376 E-Mail: brian.mccann@louisiana.edu Press Box Phone: 337.851.2255 Website: www.ragincajuns.com Twitter Handle: @UlRaginCajuns

Series Record: K-State leads, 3-1

MASSACHUSETTS



September 14 at Bill Snyder Family Stadium Manhattan, Kan. K-StateHD.TV



CHARLEY MOLNAR
Head Coach



JOHN SINNETT Media Contact

Quick Facts

Location: Amherst, Mass.
Enrollment: 19,422
Nickname: Minutemen
Colors: Maroon, White, Cool Grey, Black
Conference: Mid-American (East Division)
Athletics Director: John McCutcheon
Stadium: Gillette Stadium (68,756)
2012 Record: 1-11 (1-7 MAC)
Head Coach: Charley Molnar (Lock Haven, '84)
Record at UMass (Years): 1-11 (1)

Career Record (Years): Same vs. K-State: 0-0 Media Contact: John Sinnett Office Phone: 413.545.1744 Cell Phone: 413.687.2237 E-Mail: jsinnett@admin.umass.edu Press Box Phone: 508.698.1960 Website: www.umassfootball Series Record: K-State leads, 2-0

Schedule

| oonouulo | | |
|----------|---------------------|--|
| 8.31 | at Wisconsin | |
| 9.07 | MAINE | |
| 9.14 | at Kansas State | |
| 9.21 | VANDERBILT | |
| 10.05 | at Bowling Green | |
| 10.12 | MIAMI | |
| 10.19 | at Buffalo | |
| 10.26 | WESTERN MICHIGAN | |
| 11.02 | NORTHERN ILLINOIS | |
| 11.16 | AKRON | |
| 11.23 | at Central Michigan | |
| 11.29 | at Ohio | |

TEXAS



September 21 at Darrell K. Royal - Texas Memorial Stadium Austin, Texas



MACK BROWN Head Coach



JOHN BIANCO Media Contact

Quick Facts Location: Austin, Texas

Enrollment: 52,213
Nickname: Longhorns
Colors: Burnt Orange and White
Conference: Big 12
Athletics Director: DeLoss Dodds
Stadium: Darrell K Royal - Texas Memorial (100,119)
2012 Record: 94 (5-4 Big 12)
Head Coach: Mack Borrow (Florida State '74)
Record at Texas (Years): 150-43 (14)

Career Record (Years): 236-117-1 (27) vs. K-State: 3-6 Media Contact: John Bianco Office Phone: 512.471.1346 Cell Phone: 512.748.9315 E-Mail: john.bianco@athletics.texas.edu Press Box Phone: 512.471.1641 Website: www.texassports.com Twitter Handle: @MBTexasFootball

Series Record: K-State leads, 8-5

Schedule

| 8.31 | NEW MEXICO STATE | |
|-------|------------------------------|--|
| 9.07 | at BYU | |
| 9.14 | OLE MISS | |
| 9.21 | KANSAS STATE | |
| 10.03 | at Iowa State | |
| 10.12 | vs. Oklahoma (Dallas, Texas) | |
| 10.26 | at TCU | |
| 11.02 | KANSAS | |
| 11.09 | at West Virginia | |
| 11.16 | OKLAHOMA STATE | |
| 11.28 | TEXAS TECH | |
| 12.07 | ot Doulor | |

OKLAHOMA STATE



October 5 at Boone Pickens Stadium Stillwater, Okla.



MIKE GUNDY



KEVIN KLINTWORTH Media Contact

Quick Facts

Location: Stillwater, Okla.
Enrollment: 36,097
Nickname: Cowboys
Colors: Orange and White
Conference: Big 12
Athletics Director: Mike Holder
Stadium: Boone Pickens Stadium (60,218)
2012 Record: 8-5 (5-4 Big 12)
Head Coach: Mike Gundy (Oklahoma State '90)
Record at Oklahoma State (Years): 67-35 (8)

Career Record (Years): Same vs. K-State: 3-2

Nedia Contact: Kevin Klintworth
Office Phone: 405.744.6832
Cell Phone: 405.334.3826
E-Mail: kevin klintworth@okstate.edu
Press Box Phone: 405.744.5757
Website: www.okstate.com
Twitter Handle: @CowboyfB

Series Record: Oklahoma State leads, 36-23

Schedule

| 2cueanie | | |
|----------|--|--|
| 8.31 | vs. Mississippi State (Houston, Texas) | |
| 9.07 | at UTSA | |
| 9.14 | LAMAR | |
| 9.28 | at West Virginia | |
| 10.05 | KANSAS STATE | |
| 10.19 | TCU | |
| 10.26 | at Iowa State | |
| 11.02 | at Texas Tech | |
| 11.09 | KANSAS | |
| 11.16 | at Texas | |
| 11.23 | BAYLOR | |
| 12.07 | OKLAHOMA | |
| | | |

BAYLOR



October 12 at Bill Snyder Family Stadium Manhattan, Kan.



ART BRILES Head Coach



HEATH NIELSEN Media Contact

Quick Facts

Location: Waco, Texas Enrollment: 15,029 Nickname: Bears Colors: Green and Gold Conference: Big 12 Athletics Director: Ian McGraw Stadium: Floyd Casey Stadium (50,000) 2012 Record: 8-5 (4-5 Bg 12) Head Coach: Art Briles (Texas Tech '79) Record at Baylor (Years): 33-30 (5)

Career Record (Years): 67-58 (10) vs. K-State: 2-1 Media Contact: Heath Nielsen Office Phone: 254.710.3538 Cell Phone: 254.709.4237

E-Mail: Heath_Nielsen@baylor.edu Press Box Phone: 254.753.2961 Website: www.baylorbears.com Twitter Handle: @BUFootball Series Record: K-State leads, 7-3

Schedule

| 8.31 | WOFFORD | |
|-------|-----------------------------------|--|
| 9.07 | BUFFALO | |
| 9.21 | ULM | |
| 10.05 | WEST VIRGINIA | |
| 10.12 | at Kansas State | |
| 10.19 | IOWA STATE | |
| 10.26 | at Kansas | |
| 11.07 | OKLAHOMA | |
| 11.16 | vs. Texas Tech (Arlington, Texas) | |
| 11.23 | at Oklahoma State | |
| 11.30 | at TCU | |
| 12.07 | TEVAC | |



WEST VIRGINIA



October 26 at Bill Snyder Family Stadium Manhattan, Kan.



DANA HOLGORSEN



MIKE MONTORO

Quick Facts

Location: Morgantown, W.Va.
Enrollment: 29,617
Nickaname: Mountaineers
Colors: Gold and Blue
Conference: Big 12
Athletics Director: Oliver Luck
Stadium: Puskar Stadium (60,000)
2012 Record: 7-6 (4-5 Big 12)
Head Coach: Dana Holgorsen (lowa Wesleyan '93)
Record at West Virginia (Years): 17-9 (2)

Career Record (Years): Same vs. K-State. 0-1 Media Contact: Mike Montoro Office Phone: 304.293.2821 Cell Phone: 304.276.2605 E-Mail: mike.montoro @mail.wu.edu Press Box Phone: 304.293.3799 Website: www.msnsportsnet.com Twitter Handle: @WVUfootball

Series Record: K-State leads, 2-1

IOWA STATE



November 2 at Bill Snyder Family Stadium Manhattan, Kan.



PAUL RHOADS



MIKE GREEN Media Contact

Quick Facts

Location: Ames, Iowa
Enrollment: 24,343
Nickname: Cytolones
Colors: Cardinal and Gold
Conference: Big 12
Athletics Director: Jamie Pollard
Stadium: Jack Trice Stadium (55,000)
2012 Record: 6-7 (3-6 Big 12)
Head Coach: Paul Rhoads (Missouri Western, '89)
Record at Iowa State (Years): 24-27 (4)

Career Record (Years): Same
vs. K-State: 0-4
Media Contact: Mike Green
Office Phone: 515.294.7019
Cell Phone: 515.460.5804
E-Mail: mgreen@iastate.edu
Press Box Phone: 515.294.8443
Website: www.cyclones.com
Twitter Handle: @CyclonefB
Series Record: lowa State leads, 49-42-4

TEXAS TECH



November 9 at Jones AT&T Stadium Lubbock, Texas



KLIFF KINGSBURY



BLAYNE BEAL Media Contact

Quick Facts

Location: Lubbock, Texas
Enrollment: 32,000
Nickname: Red Raiders
Colors: Scarlet and Black
Conference: Big 12
Athletics Director: Kirby Hocutt
Stadium: Jones AT&T Stadium (60,454)
2012 Record: 8-5 (4-5 Big 12)
Head Coach: Kirlf Kingbury (Texas Tech '01)
Record at Texas Tech (Years): First Year

Career Record (Years): Same vs. K-State: 0-0 Media Contact: Blayne Beal Office Phone: 806.834.3345 Cell Phone: 806.790.7924 E-Mail: blayne.beal@ttu.edu Press Box Phone: 806.742.3688 Website: www.texastech.com Twitter Handle: @TechAtthetics Series Record: Texas Tech leads, 8-5

Schedule

| ı | 001101 | иито | |
|---|--------|-------------------------------|--|
| | 8.30 | at SMU | |
| | 9.07 | STEPHEN F. AUSTIN | |
| | 9.12 | TCU | |
| | 9.21 | TEXAS STATE | |
| | 10.05 | at Kansas | |
| | 10.12 | IOWA STATE | |
| | 10.19 | at West Virginia | |
| | 10.26 | at Oklahoma | |
| | 11.02 | OKLAHOMA STATE | |
| | 11.09 | KANSAS STATE | |
| | 11.16 | vs. Baylor (Arlington, Texas) | |
| ı | 11.28 | at Texas | |

TCU



November 16 at Bill Snyder Family Stadium Manhattan, Kan.



GARY PATTERSON Head Coach



MARK COHEN Media Contact

Quick Facts

Location: Fort Worth, Texas
Enrollment: 9,518
Nickname: Horned Frogs
Colors: Purple and White
Conference: Big 12
Athletics Director: Chris Del Conte
Stadium: Amon 6. Carter Stadium (45,000)
2012 Record: 7-6 (4-5 Big 12)
Head Coach: Gary Patterson (Kansas State '83)
Record at TQU (Years): 116-36 (12)

Career Record (Years): Same vs. K-State: 0-1 Media Contact: Mark Cohen Office Phone: 817.257.5394 Cell Phone: 817.343-2017 E-Mail: m.cohen@tcu.edu Press Box Phone: 817.257.7981 Website: www.gofrogs.com Twitter Handle: @TQUFootball

Series Record: Series tied, 3-3

Schedule

| | Schoule | | |
|---|---------|----------------------------|--|
| | 8.31 | vs. LSU (Arlington, Texas) | |
| | 9.07 | SOUTHEASTERN LOUISIANA | |
| | 9.12 | at Texas Tech | |
| | 9.28 | SMU | |
| | 10.05 | at Oklahoma | |
| | 10.12 | KANSAS | |
| | 10.19 | at Oklahoma State | |
| | 10.26 | TEXAS | |
| | 11.02 | WEST VIRGINIA | |
| | 11.09 | at Iowa State | |
| | 11.16 | at Kansas State | |
| l | 11.30 | BAYLOR | |

OKLAHOMA



November 23 at Bill Snyder Family Stadium Manhattan, Kan.



BOB STOOPS



Media Contact

Quick Facts

Location: Norman, Okla.
Enrollment: 31,097
Nickname: Sooners
Colors: Crimson and Cream
Conference: Big 12
Athletics Director: Joe Castiglione
Stadium: Memorial Stadium (82,112)
2012 Record: 10-3 (8-1 Big 12)
Head Coach: Bob Stopps (lowa '83)
Record at Oklahoma (Years): 149-37 (14)

Career Record (Years): Same
vs. K-State: 8-2
Media Contact: Pete Moris
Office Phone: 405.325.8231
Cell Phone: 816.213.5411
E-Mail: pmoris@ou.edu
Press Box Phone: 405.325.3116
Website: www.soonersports.com
Twitter Handle: @OU Football

Series Record: Oklahoma leads, 71-18-4

Schedule

| Schennie | | |
|----------|---------------------------|--|
| 8.31 | ULM | |
| 9.07 | WEST VIRGINIA | |
| 9.14 | TULSA | |
| 9.28 | at Notre Dame | |
| 10.05 | TCU | |
| 10.12 | vs. Texas (Dallas, Texas) | |
| 10.19 | at Kansas | |
| 10.26 | TEXAS TECH | |
| 11.07 | at Baylor | |
| 11.16 | IOWA STATE | |
| 11.23 | at Kansas State | |
| 12.07 | at Oklahoma State | |
| | | |

KANSAS



November 30 at Memorial Stadium Lawrence, Kan.



CHARLIE WEIS Head Coach



KATY LONERGAN Media Contact

Quick Facts

Location: Lawrence, Kan.
Enrollment: 28,718
Nickname: Jayhawks
Colors: Crimson and Blue
Conference: Big 12
Athletics Director: Sheahon Zenger
Stadium: Memorial Stadium (50,071)
2012 Record: 1-11 (0-9 Big 12)
Head Coach: Charlie Weis (Notre Dame '78)
Record at Kansas (Years): 1-11 (1)

Career Record (Years): 36-38 (6) vs. K-State: 0-1 Media Contact: Katy Lonergan Office Phone: 785.864.7314 Cell Phone: 785.691.7026 E-Mail: katy|@ku.edu Press Box Phone: 785.864.5593

Press Box Phone: 785.864.5593
Website: www.kuathletics.com
Twitter Handle: @KU_Football
Series Record: Kansas leads, 65-40-5

Schedule

| 9.07 | SOUTH DAKOTA STATE | |
|-------|--------------------|--|
| 9.14 | at Rice | |
| 9.21 | LOUISIANA TECH | |
| 10.05 | TEXAS TECH | |
| 10.12 | at TCU | |
| 10.19 | OKLAHOMA | |
| 10.26 | BAYLOR | |
| 11.02 | at Texas | |
| 11.09 | at Oklahoma State | |
| 11.16 | WEST VIRGINIA | |
| 11.23 | at Iowa State | |
| 11.30 | KANSAS STATE | |
| | | |





Head Coach

BILL SNYDER

22nd Season at **K-State**

currently ranked 9th Nationally in Wins among active FBS coaches



Five-Time National Coach of the Year

The 2009 season saw one of the greatest legends in college football return to the sidelines in hopes of revitalizing a program that he once built, piece by piece, into a national force. And, after four seasons back in charge, Bill Snyder has done just that — and then some.

The architect of the "greatest turnaround in the history of college football" Bill Snyder returned to lead the Kansas State football program in 2009 after 17 ultra-successful seasons as the head coach from 1989-2005. And, following a 7-5 campaign in 2010 and a berth in the inaugural Pinstripe Bowl, the Wildcats climbed to heights only previously seen under Snyder as the Wildcats went 10-3 in 2011, finished No. 8 in the final BCS standings and earned their first Cotton Bowl invitation since 2001.

The bar was raised again in 2012 as Snyder led the Wildcats to their third conference championship in school history and first since 2003. Kansas State, which won its first 10 games of the season and finished 11-1 with an 8-1 mark in Big 12 play, tied the school record for overall wins and conference victories while also ascending to No. 1 in the BCS rankings following its 10-0 start. Snyder went on to win the Bobby Dodd Coach of the Year Award as well as top Big 12 coach honors for the second straight season following the Cats' memorable 2012 season that culminated with a berth in the Tostitos Fiesta Bowl.

Quarterback Collin Klein became just the second player in school history to be named a Heisman Trophy finalist, while a school-record 20 Wildcats earned All-Big 12 honors including Klein (Big 12 Offensive Player of the Year), Arthur Brown (Big 12 Defensive Player of the Year) and Meshak Williams (Big 12 Defensive Lineman of the Year).

In 2011, Snyder's Wildcats jumped out to a 7-0 start — the best in 12 years — which included big wins at Miami, against 15th-ranked Baylor and at Texas Tech. Following a two-game skid to a pair of nationally-ranked teams, the Wildcats got back into the win column with a thrilling four-

overtime victory over Texas A&M before ending the year with wins at Texas and against lowa State.

For his efforts in 2011, Snyder was named the Woody Hayes National Coach of the Year, as well as picking up national coaching honors from Sporting News, Rivals.com and CBSSports.com, and the Big 12 Coach of the Year by the AP and Big 12 Coaches. He also tutored 11 players to All-Big 12 honors, including Defensive Newcomer of the Year Arthur Brown and Offensive Freshman of the Year and Walter Camp All-Americans Tyler Lockett and Nigel Malone.

Named the 32nd head football coach at K-State on Nov. 30, 1988, and again as the 34th on Nov. 24, 2008, Snyder has amassed a 170-85-1 (.662) record during his tenure with the Wildcats, including a 97-65-1 (.581) mark in Big 8/12 games. His 170 victories are the ninth-most among active FBS coaches and are more than triple the man in second place on K-State's all-time coaching victories list.

In 2010, Snyder's Wildcats jumped out to a 5-1 start, which included big wins over UCLA, Conference USA Champion UCF and Iowa State, behind All-Big 12 running back Daniel Thomas, who became the fastest Wildcat in school history (in terms of games) to rush for 1,000 yards.

In his first season back as the head man of the Wildcat program, Snyder led the Wildcats to a 6-6 record in 2009 and a second place finish in the Big 12 North. In fact, K-State was just one win away from advancing to the Big 12 Championship game as the Wildcats played at Nebraska in the season finale with a championship game berth on the line. Not bad for a program that was picked by most preseason publications to finish fifth or even sixth in the 2009 Big 12 North race.

K-State claimed more First Team All-Big 12 selections on offense than any other school with four. Big 12 Newcomer of the Year Daniel Thomas led the league in rushing, while Nick Stringer, Jeron Mastrud and Brandon Banks also garnered first team All-Big 12 accolades.

SNYDER AT KANSAS STATE (1989-2012)

| Year | Overall | Big 8/12 | Finish |
|--------|----------|----------|--------|
| 1989 | 1-10-0 | 0-7-0 | 8th |
| 1990 | 5-6-0 | 2-5-0 | T6th |
| 1991 | 7-4-0 | 4-3-0 | 4th |
| 1992 | 5-6-0 | 2-5-0 | T6th |
| 1993 | 9-2-1 | 4-2-1 | 3rd |
| 1994 | 9-3-0 | 5-2-0 | 3rd |
| 1995 | 10-2-0 | 5-2-0 | T2nd |
| 1996 | 9-3-0 | 6-2-0 | 3rd-N |
| 1997 | 11-1-0 | 7-1-0 | 2nd-N |
| 1998 | 11-2-0 | 8-0-0 | 1st-N |
| 1999 | 11-1-0 | 7-1-0 | T1st-N |
| 2000 | 11-3-0 | 6-2-0 | 1st-N |
| 2001 | 6-6-0 | 3-5-0 | T4th-N |
| 2002 | 11-2-0 | 6-2-0 | 2nd-N |
| 2003 | 11-4-0 | 6-2-0 | 1st |
| 2004 | 4-7-0 | 2-6-0 | T5th-N |
| 2005 | 5-6-0 | 2-6-0 | 6th-N |
| 2009 | 6-6-0 | 4-4-0 | T2nd-N |
| 2010 | 7-6-0 | 3-5-0 | 3rd-N |
| 2011 | 10-3-0 | 7-2-0 | 2nd |
| 2012 | 11-2-0 | 8-1-0 | 1st_ |
| Totals | 170-85-1 | 97-65-1 | |



But to fully understand the turnaround ushered in by Snyder at Kansas State one must only consider that the Wildcats were in the midst of an 0-26-1 run when he was hired. It also took K-State 51 seasons (1938-1988) to total just 130 wins, while the 12 head coaches prior to Snyder's arrival in Manhattan combined to win just 116 games from 1945-1988.

Snyder led Kansas State to 11 straight bowl berths between the 1993 and 2003 seasons, making K-State one of only seven programs in the nation to appear in the postseason every year during that stretch. During that span, Snyder's Wildcats won nearly 80 percent of their games, chalking up 109 victories - a staggering average of nearly 10 wins per season - and making Kansas State the nation's second-winningest program over that period.

And Snyder continued to break new ground with the Wildcats. Kansas State's 35-7 victory over top-ranked Oklahoma in the 2003 Big 12 Championship game lifted K-State to its first conference championship since Pappy Waldorf's 1934 squad and secured the school's first BCS bowl berth in the Tostitos Fiesta Bowl.

With an 11-4 record in 2003, K-State was the only team in the country to win 11 games in six of the previous seven years and just the second program in the history of college football to win 11 games six times in a seven-year stretch.

Snyder's unprecedented success in 21 years at Kansas State has not gone unnoticed. He has been named the National Coach of the Year on five occasions (1991, 1994, 1998, 2011 and 2012). He has been a finalist for the prestigious Bear Bryant/FWAA National Coach of the Year Award in 1993, 1995, 2011 and 2012 before winning in 1998; a finalist for the Football News National Coach of the Year Award in 1995 and 1998; and a finalist for the AFCA National Coach of the Year Award in 1993 and 1998.

In 1993, he joined legendary Nebraska head coach Bob Devaney as the only head coaches in Big Eight history to be named Associated Press Big Eight Coach of the Year three times in a four-year period (1990, 1991 and 1993).

Since the inception of the Big 12 Conference, Snyder's Wildcats truly have been a dominant force in the league, ranking in the top three in overall Big 12 wins. Kansas State also won more Big 12 road games than any team in the league during Snyder's first tenure and advanced to the championship game three times.

Those facts alone demonstrate the continuing evolution of a power in the Big 12 Conference and with it the recognition that Snyder is truly one of the finest coaches in college football today.

The list of accomplishments Snyder has amassed in his 21 years is as endless as the time most people thought it would take for the Wildcats to be a consistent threat in the Big Eight, and now, Big 12 Conference.

Like so many in recent history, the 2003 campaign was a dramatically successful one for K-State, which ended the regular season with seven straight wins, a fourth Big 12 North title, its first Big 12 Championship and another top-20 finish.

But the 2003 season was not without its bumps in the road as the Wildcats overcame their share of adversity to produce perhaps the greatest season in school history. Ranked as high as No. 6 nationally in the early going, a key injury to quarterback Ell Roberson precipitated a three-game slide that threatened to wipe out a promising season.

The three losses all but erased K-State from the national consciousness, as the Wildcats slipped out of the both polls for the first time since the second game of the 2002 season. But Snyder was not about to allow the year to spiral out of control. He constantly reminded his players that they still controlled their own destiny, and if they could just go 1-0 each

week the season would take care of itself and the team would ultimately achieve its goals.

And like everything Snyder seems to touch, this strategy too worked, as the Wildcats rode their 1-0 mantra week after week all the way to a berth in the Tostitos Fiesta Bowl.

Along the way, five different Wildcats were lauded for their efforts with All-America honors, including K-State's first Associated Press first team All-American running back, Darren Sproles, who finished fifth in voting for the Heisman Trophy, was the Doak Walker Award runner-up and finished third on the AP's Player of the Year ballot.

But Sproles was the lone player with star power that returned for the 2004 campaign. And though the little tank produced yet another record-breaking season capped by his third-straight selection to an All-Big 12 team, the lack of experience was one reason K-State struggled through a 4-7 rebuilding campaign.

The 2002 season was one of the best in Kansas State history, witnessed by the Wildcats' five-victory turnaround from the previous year's 6-6 team to a win in the Pacific Life Holiday Bowl and an 11-2 overall record.

In addition, the 2002 Wildcats set or tied 45 school records, including tying the mark for wins in a season.

Snyder's Wildcats finished the season with six consecutive victories, including the biggest wins in the history of the series in each of a three-week span against Kansas, Iowa State and Nebraska.

The Wildcats' dominant play down the stretch of the 2002 season earned Snyder the recognition of his peers as the Big

12 Conference Coach of the Year.


In 2001, Snyder directed one of the best in-season turnarounds in school history. Despite losing four straight in the middle of the year and facing the fourth-toughest schedule in the nation, the Wildcats recovered to win four of their last five games to end the regular season with a 6-5 record and a berth in the Insight.com Bowl.

Despite the record, the quality of players produced by the Snyder-led coaching staff continued to attract national attention from those who best know the game.

Six K-State players were selected in the 2002 NFL Draft, the most of any team in the Big 12 Conference, with only six schools in the country having more players picked in the draft.

The Wildcats started the 2000 season ranked in the Top 10 for just the second time in school history and made a fourweek run into the Top 5 that saw K-State climb as high as No. 2 in the nation. K-State won the Big 12 North Division for the second time in three years and earned at least a share of the title for the third consecutive season. K-State had six players named first team All-Big 12 by the coaches, and PK Jamie Rheem, DT Mario Fatafehi and WR Quincy Morgan were All-Americans.

The 1999 season saw the Wildcats climb from No. 20 in the preseason poll to finish at No. 6, after starting the season with nine straight victories, and win 11 games for the third straight year. K-State tied Nebraska for the Wildcats' second consecutive Big 12 North Division Championship. All this came in what many thought would be a rebuilding season. K-State led the conference in first team picks with seven.







In 1998, Snyder led K-State to its second straight 11-win season and a No. 4 ranking in the final regular season polls. In November, K-State occupied a No. 1 ranking in a national poll for the first time in school history. The Wildcats won the Big 12 Conference North Division and advanced to a bowl game for the sixth year in a row. K-State won its first 11 games of the season and ran its winning streak to a school-record 20 games before falling to Texas A&M in the Big 12 Championship game.Quarterback Michael Bishop became the first Wildcat to be a finalist for the Heisman Trophy, and a total of six K-Staters earned All-America honors.

Snyder earned National Coach of the Year honors from the Walter Camp Foundation, the Bobby Dodd Coach of the Year Foundation, the Associated Press, the Paul "Bear" Bryant Award and the Schutt Sports Group.

In 1997, Snyder led the Wildcats to their first 11-win season in school history, a No. 7 final ranking and the first 10-win regular season since 1910. It was just the third 10-win season in 102 years of K-State football. Kansas State won a school-record seven conference games, finishing second in the North to undefeated and national champion Nebraska.

The Wildcats defeated South Division champion Texas A&M, 36-17. The season ended with a 35-18 win over Big East Conference champion Syracuse in the Tostitos Fiesta Bowl, with an estimated 50,000 K-State fans attending K-State's first-ever Alliance Bowl.

The 1996 season saw K-State finish with a 9-3 record, while more than 45,000 Wildcat fans painted Dallas purple for the Southwestern Bell Cotton Bowl, K-State's first-ever New Year's Day Bowl. Despite a 19-15 loss to No. 5 BYU, the support and respect for the K-State program grew to unprecedented heights.

In 1995, Snyder guided K-State to a 10-2 record, including a 5-2 Big Eight mark to tie for second place behind national champion Nebraska. Following a 54-21 blitzing of WAC champion Colorado State in the 1995 Holiday Bowl, the Wildcats finished the season ranked sixth in the USA Today/CNN coaches poll and seventh in the Associated Press poll. Both rankings were the highest ever attained by a Kansas State football team to that point.

In 1995, the Wildcats finished tied for second in the Big Eight and their 5-2 league mark gave K-State two consecutive 5-2 Big Eight seasons. In the last three years of the Big Eight, the Wildcats defeated or tied every team in the league except

Nebraska. Since the inception of the Big 12 in 1996, K-State is 53-27 in league games under Snyder (10 seasons).

In 1993, Snyder guided K-State to its first bowl win in school history and, in 1994, the Wildcats cracked the Top 10 for the first time in school history. In 1998, the K-State achieved a No. 1 national ranking in one of the major polls for the first time in the program's history.

Individually, Snyder has produced 51 different All-Americans during his 21 years as head coach, including nine consensus first-team All-Americans: in 1992 (P Sean Snyder), 1993 (FS Jaime Mendez), 1995 (CB Chris Canty), 1996 (Canty), 1997 (PK Martin Gramatica), 1998 (PR David Allen), 1999 (LB Mark Simoneau) and 2002 (CB Terence Newman).

Newman became the third Wildcat to win a national award when he was voted the 2002 Thorpe Award, given to the top collegiate defensive back. Gramatica was the 1997 Lou Groza Award winner, the first major award winner in Kansas State history. Quarterback Michael Bishop became the first K-State player to be named a finalist for the Heisman Trophy (finishing as runner-up) while winning the Davey O'Brien Award.

The foundation for K-State's turnaround was laid in 1989 during Snyder's first season in Manhattan. Although the season yielded just a 1-10 record, it became evident to everyone involved in the program that something special was happening. Most important, Snyder instilled a winning attitude and a healthy dose of self-respect and enthusiasm to a program that had been given up for dead.

In 1990, K-State was one of just four teams in the country to improve its record by four games with a 5-6 mark, including its first Big Eight Conference wins in four seasons with victories over Oklahoma State and Iowa State. Snyder again beat those two schools in 1991, while adding Kansas and Missouri to the list of his Big Eight victims to finish at 7-4 for K-State's first winning season since the Independence Bowl season of 1982. Heavy graduation losses on the offensive side of the ball resulted in a 5-6 mark in 1992, but the Cats were still able to hang their hats on their first perfect home season since 1934.

Of course, it should come as no surprise that Snyder would be this kind of architect for a building program. At lowa, he played a key role in the renaissance of a Hawkeye program that went from 17 consecutive losing seasons to eight straight bowls. Snyder was the mind behind lowa's potent offensive attack. The Hawkeye offense ranked first in passing efficiency and third in passing yardage nationally in Snyder's last five

years of direction. In his final lowa season, the Peach Bowl team led the Big Ten, and ranked seventh nationally, with 277 passing yards per game. That team was second in the Big Ten with 416 yards of offense per game. Snyder also served as quarterback coach at lowa and helped develop some of the best quarterbacks in NCAA history, including NFL players Chuck Long (second in Heisman voting), Mark Vlasic and Chuck Hartlieb, who wrapped up his career as the first Hawkeye to throw for 3,000 yards in back-to-back seasons.

Snyder began his full-time coaching career in 1964 as an assistant at Indio High School in California. In 1966 he served as a GA at USC under John McKay before returning to become head coach at Indio High School in 1967. He accepted the same position at Santa Ana Foothill High School in 1969, where he stayed until 1973.

In 1974, Snyder became the offensive coordinator and head swimming coach at Austin College in Sherman, Texas. He joined the North Texas staff in 1976 and helped author an impressive turnaround with a three-year record of 26-7. He left UNT for lowa in 1979.

During his three-year hiatus, Snyder remained involved with the university and is currently a member of the Missouri and Kansas Halls of Fame, the K-State and Austin College Athletics Halls of Fame while also being inducted into the Holiday Bowl Hall of Fame. The long-time mentor also is the Chairman of the Kansas Mentors Council and the Kansas Leadership Council, a member of the Board of Directors for Kansas Leadership Center, the Board of Trustees for the Kansas Sports Hall of Fame, the KSU Leadership Studies Advancement Council, the Terry C. Johnson Cancer Research Center Advisory Council, the Manhattan Community Foundation Board of Trustees, the KSU Foundation Board of Trustees and is the Honorary Co-Chairman of the Kansas Masonic Partnership for Life.

Snyder, 73, received his B.A. from William Jewell in 1963. He earned his M.A. from Eastern New Mexico in 1965. As a player, he was a three-year letterwinner as a defensive back at William Jewell. Snyder and his wife, Sharon, have two sons (Sean and Ross) and three daughters (Shannon, Meredith and Whitney). They also have eight grandchildren, Sydney, Katherine, Tate, Matthew, Alexis, Gavin, Kadin and Tylin, and one great-grandson, D.J.



Career Highlights

- 2012 Big 12 Champions
- 2013 Tostitos Fiesta Bowl Participants
- 2012 Cotton Bowl Participants
- 2010 Pinstripe Bowl Participants
- 2004 Tostitos Fiesta Bowl Participants
- 2003 Big 12 Champions
- 2002 Holiday Bowl Champions
- 2001 Insight.com Bowl Participants
- 2001 Cotton Bowl Champions
- 1999 Holiday Bowl Champions
- 1998 Alamo Bowl Participants
- 1997 Tostitos Fiesta Bowl Champions
- 1997 Cotton Bowl Participants
- 1995 Holiday Bowl Champions
- 1994 Aloha Bowl Participants
- 1334 Mona Bown Fartiorpants
- 1993 Copper Bowl Champions
- 2012 Bobby Dodd National Coach of the Year
- 2012 Bear Bryant National Coach of the Year Finalist
- 2012 Bobby Bowden National Coach of the Year Finalist
- 2012 Liberty Mutual National Coach of the Year Finalist
- 2012 FWAA Eddie Robinson National Coach of the Year Finalist
- · 2012 Maxwell National Coach of the Year Semifinalist
- · 2011 Woody Hayes National Coach of the Year
- 2011 National Coach of the Year by Rivals.com/CBSSports.com/Sporting News
- 2011 Liberty Mutual National Coach of the Year Finalist
- · 2011 FWAA Eddie Robinson National Coach of the Year Finalist
- 1998 Associated Press National Coach of the Year
- 1998 Walter Camp National Coach of the Year
- 1998 Bear Bryant National Coach of the Year
- · 1998 Bobby Dodd National Coach of the Year
- 1994 CNN National Coach of the Year
- 1991 ESPN National Coach of the Year
- Finalist for ESPN's Coach of the Decade for the 1990s
- Five-time Bear Bryant National Coach of the Year finalist
- Three-time Big Eight Coach of the Year (1990-91-93)
- Four-Time Big 12 Coach of the Year (1998, 2002, 2011, 2012)
- 2009 Honorable Mention Big 12 Coach of the Year
- 2003 Big 12 Coach of the Year by Fort Worth Star-Telegram/ESPN.com
- 59 All-America selections
- 8 Consensus First Team All-Americans
- 96 First Team All-Big Eight/Big 12 selections, including a record 20 in 2012
- 10 Academic All-Americans
- 9 CFA National Scholar-Athletes
- 4 National Football Foundation Postgraduate Scholars
- 115 First Team Academic All-Big Eight/Big 12 selections, including a school-record 11 in 2011
- School-record 170 wins. Adding all the victories from 1937 to 1988 totals 131 wins at K-State
- School-record 11 wins in 1997, 1998, 1999, 2000, 2002, 2003, 2012
- Guided K-State to its first Big 12 Championship in 2003, the school's first league title since 1934
- One of two schools in college football history to win 11 games in six of seven years from 1997-2003
- Owns a 75-39 record in Big 12 play
- After the 2005 season, K-State ranked third in number of Big 12 wins since the league began in 1996
- Big 12 Conference-record 22 straight league wins from 1997 to 1999
- Fifth-winningest home record in college football during the 1990s
- After posting a 1-36-1 record in 1980s, Kansas State tallied a 135-58-1 mark from 1990 through 2005
- K-State completed its first-ever undefeated regular season with an 11-0 mark in 1998
- Currently ranked ninth nationally in wins among active FBS head coaches







The **Snyder** File

PERSONAL

Year at K-State: 19th

Date of Birth: September 21, 1969 **Hometown:** Greenville, Texas

Spouse: Wanda

Children: Katherine, Tate and Matthew

Grandchildren: D.J.

EDUCATION

Kansas State (1994) B.A. Money and Banking

PLAYING EXPERIENCE

Iowa, Punter (1988-89) Kansas State, Punter (1991-92)

PROFESSIONAL EXPERIENCE

| 1994-96 | Kansas State, part-time assistant coach |
|----------|--|
| 1996-99 | Kansas State, director of football operations |
| 1999-200 | 01Kansas State, assistant AD/football operations |
| 2001-08 | Kansas State, assoc. AD/football operations |
| 2009-10 | Kansas State, sr. assoc. AD/football operations |
| 2011-13 | Kansas State, assoc. HC/special teams coord. |

BOWL EXPERIENCE

| 1988 Peace Bowl | lowa |
|-----------------------|--------------|
| 1995 Holiday Bowl | Kansas State |
| 1997 Cotton Bowl | Kansas State |
| 1997 Fiesta Bowl | Kansas State |
| 1998 Alamo Bowl | Kansas State |
| 1999 Holiday Bowl | Kansas State |
| 2001 Cotton Bowl | Kansas State |
| 2001 Insight.com Bowl | Kansas State |
| 2002 Holiday Bowl | Kansas State |
| 2004 Fiesta Bowl | Kansas State |
| 2006 Texas Bowl | Kansas State |
| 2010 Pinstripe Bowl | Kansas State |
| 2012 Cotton Bowl | Kansas State |
| 2013 Fiesta Bowl | Kansas State |
| | |

SEAN **SNYDER**

Associate Head Coach/Special Teams Coordinator/Director of Football Operations 19th Year - Kansas State '94

Former All-American punter and long-time staff member Sean Snyder is in his third season as the Wildcats' Associate Head Coach/Special Teams Coordinator and Director of Football Operations.

The former Consensus All-American enters his 19th year as a member of the Kansas State staff and his third as a full-time assistant coach. Snyder will also continue his role as Director of Football Operations, a position he has held the past 17 years.

In his second season as the special teams coordinator in 2012, K-State enjoyed unprecedented success in both the return game and kick coverage as Snyder was named a finalist for the Special Teams Coordinator of the Year by FootballScoop. The Wildcats led the nation in kickoff-return average at 29.24 yards per return as they shattered both the school and Big 12 records. Additionally, the average was the best mark in NCAA history among teams with 35 or more returns in a season. K-State also ranked second in the NCAA with an 18.95 punt-return average, while its punt return defense average of two yards tied for fourth.

Individually, sophomore Tyler Lockett, who earned All-America and All-Big 12 honors as a kick returner as well as receiving votes for Big 12 Special Teams Player of the Year, ranked third nationally in kickoff return average at 32.76 yards per return and enters the 2013 season as the nation's top active career leader at 33.81 yards per return. Junior Tramaine Thompson claimed the top spot in punt-return average at 19.75, which ranked third in school and Big 12 history.

In 2011, K-State was among the nation's best in kickoff returns as Lockett, a true freshman, earned Walter Camp All-America honors after leading the nation with his 35.2-yard average. Punter Ryan Doerr was also a candidate for the Ray Guy Award, while place-kicker Anthony Cantele returns for his senior season in 2012 as a potential All-Big 12 and Lou Groza candidate.

Snyder received his start as a part-time assistant coach with the Wildcats in 1994 and served in that capacity until 1996, when he began focusing his efforts on the administrative side of the program as the Director of Football Operations.

In 1999, Snyder was promoted to Assistant Athletics Director for Football Operations. He was named Associate Athletics Director in 2001 and Senior Associate Athletics Director in 2010.

A member of Kansas State's inaugural Ring of Honor Class in 2002, Snyder was one of the program's most prolific punters during his playing days at K-State from 1991-92.

As a senior, Snyder earned first team All-America honors from The Associated Press, Kodak and Athlon's after averaging a school-record 44.7 yards per punt. In 1991 he was tapped as the Big Eight Defensive Newcomer of the Year after averaging 40.5 yards in his junior season.

A first team All-Big Eight selection in 1992 after earning honorable-mention honors in 1991, Snyder was also selected to play in the 1992 Blue-Gray Game.

K-State's Special Teams MVP in 1991 and 1992, Snyder held K-State's record for punting average in a career (43.0) before having it broken by James Garcia in 1998, while his 3,572 punting yardage in 1992 still remains a school record.

Following his collegiate career, Snyder signed a free agent contract with the Phoenix Cardinals in 1993 and the following year with the San Diego Chargers.

Sean earned his bachelor's degree from K-State in money and banking in 1994. Married to the former Wanda Boyett, the couple has three children, daughter Katherine, and sons Tate and Matthew, and one grandchild, D.J. Tate is a junior linebacker for K-State.







The **Dimel** File

PERSONAL

Year at K-State: 16th Date of Birth: October 9, 1962 Hometown: Columbus, Ohio

Spouse: Julie

Children: Josey and Winston

EDUCATION

Kansas State (1986) B.A. Marketing

PLAYING EXPERIENCE

Hutchinson CC, Offensive Line (1983-84) Kansas State, Offensive Line (1985-86)

COACHING EXPERIENCE

| 1987-88 | Kansas State, graduate assistant |
|---------|---|
| 1989-92 | Kansas State, assistant coach (OL) |
| 1993-94 | Kansas State, run game coord. (OL) |
| 1995-96 | Kansas State, offensive coordinator |
| 1997-99 | Wyoming, head coach |
| 2000-02 | Houston, head coach |
| 2006 | Arizona, assistant coach (TE) |
| 2007-08 | Arizona, associate head coach (TE/RB) |
| 2009-10 | Kansas State, co-offensive coord. (RB) |
| 2011-13 | Kansas State, co-offensive coord. (RB/TE) |

BOWL EXPERIENCE

| 1992 Cod | ca-Cola Bowl | Kansas State |
|----------|--------------|--------------|
| 1993 Cop | pper Bowl | Kansas State |
| 1994 Alo | ha Bowl | Kansas State |
| 1995 Hol | iday Bowl | Kansas State |
| 1997 Cot | ton Bowl | Kansas State |
| 2008 Las | Vegas Bowl | Arizona |
| 2010 Pin | stripe Bowl | Kansas State |
| 2012 Cot | ton Bowl | Kansas State |
| 2013 Fie | sta Bowl | Kansas State |

DANA **DIMEL**

Co-Offensive Coordinator/Running Backs/Tight Ends 16th Year - Kansas State '86

Dana Dimel, a 1986 Kansas State graduate, serves as the co-offensive coordinator and running backs/tight ends coach for head coach Bill Snyder. Dimel began his third tour of duty with the Wildcats in 2009 after serving three seasons on Mike Stoops' staff at Arizona.

Last season, Dimel co-coordinated an offense that finished 11th nationally in scoring offense, ninth in yards per attempt and 13th in yards per completion. The offense was fourth nationally in fewest turnovers, 15th in number of loss yardage plays and fewest sacks allowed. K-State also ranked among the nation's best in third down efficiency (7th) and red zone efficiency (23rd).

K-State was led on the ground in 2012 by running back and All-Big 12 selection John Hubert as the second-year starter finished fourth in the Big 12 at 72.8 yards per game and placed second in the league with 15 rushing touchdowns. Quarterback Collin Klein, a Heisman Trophy finalist, also placed in the top 10 as he finished sixth at 70.88 yards per game.

In 2011, Dimel led a rushing offense that saw quarterback Klein set a new Big 12 record and NCAA record by a quarterback with 27 rushing touchdowns. Klein surpassed the 1,000-yard rushing mark on the season as well, while Hubert, a first-year starter, just missed the 1,000-yard barrier on the season. K-State maintained one of the top rushing offenses in the Big 12 in 2011 en route to a 10-3 record and a berth in the 2012 ATAT Cotton Rowl

In 2010, the Wildcat offense ranked third in the Big 12 and among the top 25 nationally at 33.6 points per game. K-State was also ranked among the top 10 teams in the country in total red zone efficiency and No. 1 nationally in TD percentage in the red zone. The Cats' 47-percent conversion rating on third down ranked second in the league, while they were also the least penalized offense in the Big 12.

In 2009 and 2010, Dimel had the charge of grooming a former junior college quarterback and molding him into a physical running back in the always tough Big 12 Conference. That player was Daniel Thomas and 2,850 yards and 30 touchdowns later, Thomas left Kansas State as a two-time Big 12 rushing champion, an All-American and one of the most decorated running backs in school history. Thomas ranks second in K-State history for career rushing yards, a feat he accomplished in just two seasons, fourth in rushing touchdowns and also finished second in single-season school history with 1,585 rushing yards and 19 touchdowns in 2010. Thomas burst onto the scene in 2009 as he eclipsed the 100-yard mark five times in a game and finished the year with 1,265 rushing yards and 11 touchdowns en route to Big 12 Newcomer of the Year honors.

Dimel joined Stoops' staff in early 2006 in his previous post to coach tight ends and then took on bigger responsibilities calling plays as the running game coordinator and H-backs coach. In 2008, he worked primarily with tight ends and later became running backs coach as well as the associate head coach for the Wildcats. Arizona finished 8-5 in 2008, which included its first bowl win in 10 years after a 31-21 triumph over No. 17 BYU in the Las Vegas Bowl. The Wildcats' top scoring threat in 2008 was Rob Gronkowski, a tight end tutored by Dimel. Gronkowski, despite missing the first three games of the season due to illness, was a unanimous First Team All-PAC-10 selection at tight end after collecting 47 receptions for 672 yards and 10 touchdowns. Gronkowski was drafted by New England in the second round of the 2010 NFL Draft and has become one of the top tight ends in the NFL.

A K-State alumnus who lettered for the Wildcats in 1985 and 1986 as an offensive lineman, Dimel spent 10 years on the K-State staff from 1987 to 1996. Kansas State's offensive line coach for much of his tenure, Dimel also served as offensive coordinator during the 1995 and 1996 campaigns. In 1995, his first at the controls of the Wildcat offense, Kansas State set school records for both touchdowns and total points as well as total offense. He mentored 11 offensive linemen who went on to sign NFL contracts. He was also instrumental in developing All-Americans Barrett Brooks, Jim Hmielewski and Quentin Neujahr along with all-conference selections Jason Johnson, Todd Weiner and Ryan Young.

In 1997, Dimel became the youngest head coach in NCAA Division I when he was named head coach at the University of Wyoming at the age of 35. Dimel spent three years at Wyoming, guiding the Cowboys to an impressive 23-12 overall record, and left Laramie as one of only 10 head


coaches at the time to win no fewer than seven games in every year as a head coach.

Considered one of the nation's most successful young head coaches at the time, Dimel led the Cowboys to eight-win seasons in both 1997 and 1998 before being named head coach at the University of Houston, where he guided the Cougars' football program from 2000-2002. While at Houston, his 2001 and 2002 recruiting classes were ranked No. 1 in Conference USA by Rivals.com. In his final season at Houston, Dimel's team finished 5-7, including a final-game win over conference champion Louisville. Also, running back Joffrey Reynolds set the Conference USA rushing mark of 1.545 vards. Dimel also had three players earn Academic All-America distinction at Wyoming, including linebacker Brian Lee, who was also a Consensus All-American linebacker.

During his career as a head or assistant coach, Dimel has coached 34 players who have gone on to play in the NFL. A native of Columbus, Ohio, Dimel and his wife, Julie, have a son, Winston, and a daughter, Josey.







The **Hayes** File

PERSONAL

Year at K-State: Third Date of Birth: March 26, 1949 Hometown: Keokuk, Iowa

Spouse: Cindy

Children: Andy, Lindsay, Sarah

EDUCATION

lowa (1971)

B.A. Finance/Insurance

PLAYING EXPERIENCE

Iowa, Defensive Back (1967-71)

COACHING EXPERIENCE

| 1977-78 | lowa, assistant coach (DB) |
|---------|---|
| 1979 | Cal State Fullerton, defensive coord. |
| 1980-81 | UCLA, assistant coach (DB) |
| 1982-88 | UCLA, defensive coord. |
| 1989-90 | Texas A&M, assistant head coach (DB) |
| 1991-94 | Oklahoma, defensive coord. (DB) |
| 1995-99 | Washington Redskins, assistant coach (DB) |
| 2001 | Kansas, defensive coord. (DB); interim head coach |
| 2005 | Stanford, defensive coord. |
| 2006-07 | New Orleans Saints, assistant coach (DB) |
| 2010 | Tulane, assistant coach (DB) |
| 2011 | Kansas State, defensive pass game coord. (DB) |
| 2012-13 | Kansas State, defensive coord. (DB) |
| | |

BOWL EXPERIENCE

| 1981 Bluebonnet Bowl | UCLA |
|----------------------|-----------|
| 1982 Rose Bowl | UCLA |
| 1983 Rose Bowl | UCLA |
| 1984 Fiesta Bowl | UCLA |
| 1985 Rose Bowl | UCLA |
| 1986 Freedom Bowl | UCLA |
| 1987 Aloha Bowl | UCLA |
| 1988 Cotton Bowl | UCLA |
| 1989 Hancock Bowl | Texas A&M |
| 1990 Holiday Bowl | Texas A&M |
| 1991 Gator Bowl | Oklahoma |
| 1993 Hancock Bowl | Oklahoma |
| 1994 Copper Bowl | Oklahoma |
| 2012 Cotton Bowl | |
| 2013 Fiesta Bowl | K-State |
| | |

TOM HAYES

Defensive Coordinator/Secondary Third Year - Iowa '71

Tom Haves, a 30-year coaching veteran with previous coordinator experience at three BCS institutions, enters his second season as the Wildcats' defensive coordinator and his third year at Kansas State. Haves was instrumental in the Wildcats' resurgence on defense in 2011, while he directed a defense that helped the Wildcats produce a Big 12 Championship in 2012.

A University of lowa graduate with extensive Big 8 and Big 12 coaching ties, Hayes just completed his 24th year of coaching experience at the collegiate level and participated in his 15th career bowl game when the Wildcats earned a BCS bowl berth to the 2013 Tostitos Fiesta Bowl.

Hayes directed the Wildcats to the top mark in the Big 12 in scoring defense in his first year as the coordinator in 2012. Kansas State yielded only 22.1 points per game - a six-point improvement from the year before - thanks to a stout rush defense that placed second in the league by yielding only 128.0 rushing yards per game.

Hayes helped tutor a pair of All-Americans in linebacker Arthur Brown and defensive back Ty Zimmerman, while Brown was the Big 12 Player of the Year by the league's coaches and Meshak Williams picked up Big 12 Defensive Lineman of the Year honors. The Wildcat defenders totaled 11 All-Big 12 selections under Hayes' guidance.

Tutoring the K-State secondary and serving as the pass game coordinator. Haves helped Nigel Malone become an instant playmaker at cornerback as the junior was named a Walter Camp All-American after leading the Big 12 with seven interceptions. David Garrett, Tysyn Hartman and Ty Zimmerman all earned All-Big 12 honors in 2011 from their positions in the defensive backfield, while the Wildcat defense overall ranked fifth in the Big 12 in total defense, second in interceptions (18) and second in turnover margin (+12) in 2011.

Prior to arriving at K-State, Hayes spent the 2010 season on Bob Toledo's staff at Tulane where he coached the defensive secondary and tutored First Team All-Conference USA cornerback Phillip Davis. Davis, who became Tulane's first all-conference first team selection on defense since 2005, ranked eighth nationally in 2010 and tops in Conference USA with 15 passes defended.

Hayes also served on the New Orleans Saints staff as a defensive backs coach for two seasons in 2006 and 2007. Hayes molded a group of young players and veterans into key contributors in New Orleans as the Saints possessed the NFC's top-ranked pass defense in 2006.

In New Orleans, the Saints gave up just 178.4 passing yards per game in 2006, leading the conference and ranking third in the NFL. The Saints held eight different offenses to under 160 yards passing that season - including two under 100 yards.

During his career, Hayes has served as defensive coordinator at BCS institutions Stanford, UCLA, Oklahoma and Kansas and also coached the defensive backs for the Washington Redskins for five vears.

Hayes has been a part of teams that have compiled a 10-5 record in bowl games throughout his career - including three Rose Bowl victories - and has coached 26 defensive backs who moved on to NFL rosters, including five first-round draft picks.

Prior to arriving at Stanford in 2005, Haves spent the 2001 season at Kansas. He was the Jayhawks' defensive coordinator and secondary coach and was interim head coach for the final three games of the season.

Hayes spent the 1995-1999 seasons coaching the secondary for the Redskins under Nory Turner. A list of the NFL standouts Haves has worked with includes CBs Darrell Green, Cris Dishman and Champ Bailey while with the Redskins. At UCLA, Hayes was a key part of establishing the school's history of NFL-bound safeties by tutoring Kenny Easley, Don Rogers, James Washington, Eric Turner and Carnell Lake. In his stint at Texas A&M, Hayes coached CB Kevin Smith.

Hayes coached under Gary Gibbs at the University of Oklahoma for four years (1991-94), under R.C. Slocum at Texas A&M for two years

At Oklahoma, Hayes was the defensive coordinator and secondary coach. He helped the Sooners to a pair of nine-win seasons and three bowl games, including a win over Virginia in the 1991 Gator Bowl and a victory over Texas Tech in the '93 Hancock Bowl.


He was the Assistant Head Coach and secondary coach for two seasons at Texas A&M. He helped direct the Aggies to a combined 17-7-1 record and trips to the Hancock Bowl in '89 (lost to Pittsburgh) and the Holiday Bowl in 1990 (victory over BYU).

Hayes worked for nine years as an assistant coach under Donahue at UCLA (1980-88). He was the secondary coach in 1980-81, then was promoted to co-defensive coordinator/secondary coach from '82-88. In nine seasons in Westwood, Hayes was part of a Bruin program that won four Pac-10 Championships, appeared in three Rose Bowls and eight bowl games overall, went 7-1 in bowl competition and finished among the top-5 nationally five times and among the top-20 eight times. The Bruins never won less than seven games during Hayes' nine-year tenure.

The Bruins went 10-1-1 in 1982 and finished ranked fifth in the nation after beating Michigan in the Rose Bowl. In 1983, UCLA again won the Pac-10 title and beat Illinois in the Rose Bowl. A few years later, in 1985, UCLA went 9-2-1, beat lowa in the Rose Bowl and finished as the nation's No. 7 ranked team.

Haves was the defensive coordinator and secondary coach at Cal State Fullerton in 1979 and was the secondary coach at his alma mater. lowa, in 1977-78. He coached for five years on the high school level and one year at Coe College in lowa before getting his first collegiate job at Iowa in 1977

Hayes was a three-year letter-winner as a defensive back for the Hawkeyes from 1967-71. He earned a degree in Finance/Insurance in 1971. Born in Keokuk, Iowa, he and his wife Cindy have three children: Andy, Lindsay, and Sarah.







The Miller File

PERSONAL

Year at K-State: 17th

Date of Birth: November 6, 1950 **Hometown:** Marengo, Iowa

Spouse: Jan

Children: Todd, Tad, Troy

EDUCATION

Central College (1972) B.A. Physical Education Northern Iowa (1976) M.A. Physical Education

PLAYING EXPERIENCE

Central College (1969-71)

COACHING EXPERIENCE

| 1972-75 | Plainfield High School, head coach |
|-----------|---|
| 1977-78 | Eagle Grove High School, head coach |
| 1978-88 . | lowa, assistant coach |
| 1989-90 | Kansas State, offensive coord. |
| 1991-94 | Kansas State, assist. HC/offensive coord. |
| 1995-98 . | Missouri State, head coach |
| 1999 | Kansas State, graduate assistant |
| 2000 | Oklahoma State, offensive coord. |
| 2001Ka | nsas State, assist. director of football operations |
| 2002 | Kansas State, assistant coach |
| 2003-05 | Kansas State, co-offensive coord. |
| 2006-08 | San Diego State, offensive coord. |
| 2009-13 | Kansas State, co-offensive coord. |
| | |

BOWL EXPERIENCE

| 1982 | Rose Bowl | lowa |
|------|------------------|--------------|
| 1982 | Peach Bowl | lowa |
| 1983 | Gator Bowl | lowa |
| 1984 | Freedom Bowl | lowa |
| 1986 | Rose Bowl | lowa |
| 1986 | Holiday Bowl | lowa |
| 1987 | Holiday Bowl | lowa |
| 1988 | Peach Bowl | lowa |
| 1993 | Copper Bowl | Kansas State |
| | Aloha Bowl | |
| 2001 | Insight.com Bowl | Kansas State |
| | Holiday Bowl | |
| 2004 | Fiesta Bowl | Kansas State |
| | Pinstripe Bowl | |
| | Cotton Bowl | Kansas State |
| | Fiesta Bowl | Kansas State |
| | | |

DEL MILLER

Co-Offensive Coordinator/Quarterbacks 17th Year - Central College '72

Del Miller, who has worked with some of the most prolific offenses in K-State history, will be entering his 17th season overall at Kansas State in 2013 which includes four different stops in Manhattan under head coach Bill Snyder. Miller serves as the Wildcats' co-offensive coordinator while also tutoring the quarterbacks.

In 2012, Miller tutored Heisman Trophy finalist Collin Klein as the signal caller guided K-State to an 11-2 record and the school's second BCS Bowl berth. Klein was also the 2013 Johnny Unitas Golden Arm Award winner, a finalist for the Maxwell and Manning awards and Walter Camp Player of the Year, while he was named an All-American by numerous organizations. Under Miller's guidance, Klein improved upon or established 34 career, season or single-game top-10 marks in K-State history, including eight school records. He also became the only quarterback from a BCS automatic qualifying school in the BCS era to rush for at least 20 touchdowns and pass for at least 10 scores in multiple seasons, while he broke the FBS record for rushing touchdowns by a quarterback in consecutive seasons.

Miller led a 2012 offense that saw Klein set a new Big 12 record and NCAA record by a quarterback with 27 rushing touchdowns. Klein surpassed the 1,000-yard rushing mark on the season as well, and became one of the nation's top players in 2011 under Miller's guidance. K-State maintained one of the top offenses in the Big 12 in 2011 en route to a 10-3 record and a berth in the 2012 AT&T Cotton Bowl.

In 2010, Miller helped the Wildcat offense average 33.6 points per game en route to the program's first bowl appearance since 2006. K-State was also ranked among the top 10 teams in the country in total red zone efficiency and No. 1 nationally in TD percentage in the red zone. The Cats' 47-percent conversion rating on third down ranked second in the league, while they were also the least penalized offense in the Big 12. Quarterback Carson Coffman recorded the fifth-highest efficiency rating in school history in 2010 after completing 65-percent of his passes for a passing efficiency rating of 143.1.

In 2009, Miller ushered in a new quarterback as Grant Gregory took over the offense and led the Cats to a 6-6 mark and a second-place finish in the North. Behind Gregory's leadership, the Cats were one win away in the final game from advancing to the Big 12 Championship.

Prior to coming back to K-State in 2009, Miller was the offensive coordinator at San Diego State from 2006-08. In his final season there, the Aztecs were led by two redshirt freshmen in quarterback Ryan Lindley and wide receiver Vincent Brown. Lindley threw for 2,653 yards and ranked 40th nationally in total offense, while Brown, an All-Mountain West selection by Phil Steele, ranked 44th nationally with 5.33 receptions per game and hauled in 64 catches for 631 yards and five touchdowns in 2008.

In 2007, the Aztecs ranked 28th nationally in passing offense, throwing for over 3,000 yards, while SDSU also led the Mountain West Conference in red zone offense, scoring nearly 90-percent of the time.

One of the first hires made by Snyder when he first came to K-State in 1989, Miller returned to Manhattan in 2001 as offensive coordinator for his third stint on the staff after serving as offensive coordinator and quarterbacks coach at Oklahoma State for the 2000 season.

Miller has played a major role in the building of two major college programs, first at Iowa under the legendary Hayden Fry from 1978-88 before becoming a member of Snyder's original Kansas State coaching staff. He has coached in 14 bowl games in his 30 years as a Division I assistant, including six at Kansas State.

Miller returned to Kansas State in 1999 to serve as a graduate assistant, helping the Wildcats to a third consecutive 11-win season and a Big 12 North Division co-Championship. After a year at Oklahoma State, he returned to Manhattan in 2001 to serve as the assistant director of football operations before being elevated to defensive ends coach in 2002.

Miller began his second stint as the school's offensive coordinator and quarterbacks coach in 2003. He helped the Wildcats rank ninth nationally in both scoring and rushing offense and 17th in total offense en route to capturing their first conference championship in nearly 70 years. The offense was one of just seven in the country to average over 200 yards per game in both rushing and passing. Miller was instrumental in developing quarterback Ell Roberson, who at one time was the school's all-time leader in total offense and passing touchdowns.

With the opportunity to run his own program, Miller left Kansas State in 1995 to take over as head coach at Southwest Missouri State. He guided the Bears to a 21-23 record in four seasons, including their first winning mark in three years in 1996 at 7-4.

Miller followed Snyder to K-State in 1989, serving as the program's offensive coordinator as well as quarterbacks and wide receivers coach. After two seasons, he was elevated to assistant head coach/recruiting coordinator for the 1991 season. Later that year, Miller helped the Wildcats post their first winning season in nine years at 7-4. Miller coached six all-league players from 1989 to 1994, including two-time picks Chad May and Michael Smith.

Miller began his coaching career in 1972 when he became head coach at Plainfield High School in Plainfield. lowa. In 1975, he left to become the defensive coordinator at Eagle Grove High School in Eagle Grove, Iowa. He then served as head coach at Eagle Grove from 1977-78. A native of Marengo, Iowa, Miller played and graduated from Central College in Pella, Iowa. He earned his bachelor's degree in physical education in 1972 and received his master's degree in physical education in 1976. Miller is married to the former Jan Schafbuch. The couple has three sons, Troy, Todd and Tad and a daughter-in-law, Maria (Tad's wife).







The **Coleman** File

PERSONAL

Year at K-State: First

Date of Birth: September 19, 1972

Hometown: Hermitage, Pa.

Spouse: Brandi

Children: Shyla, Kyla and Brielle

EDUCATION

Kansas State (2011) B.S. Social Sciences

PLAYING EXPERIENCE

Kansas State, Wide Receiver (1990-93)
San Diego Chargers, Wide Receiver (1994-1996)
Seattle Seahawks, Wide Receiver (1997)
Pittsburgh Steelers, Wide Receiver (1997-98)

COACHING EXPERIENCE

| 2010 | .Youngstown State | , assistant coach (TE) | |
|---------|-------------------|------------------------|--|
| 2011-12 | Youngstown State, | assistant coach (WR) | |

BOWL EXPERIENCE

| 1993 Copper Bowl | Kansas State |
|----------------------|--------------------|
| 1994 Super Bowl XXIX | San Diego Chargers |

ANDRE COLEMAN

Wide Receivers First Year - Kansas State '11

Former Kansas State standout Andre Coleman returned to his alma mater prior to the 2013 season to tutor the Wildcat wide receivers. A four-year letterwinner at wide receiver under Bill Snyder from 1990-93, Coleman spent the last three seasons on head coach and former K-State offensive lineman Eric Wolford's staff at Youngstown State. Coleman, who went on to have a successful five-year career in the NFL as a player, also became the first Wildcat football player to score a touchdown in a Super Bowl.

In 2011 and 2012 at Youngstown State, Coleman worked with no seniors and only one junior as he coached multiple freshmen and sophomores who were called into action early in their careers to the tune of 109 total receptions by underclassmen. He helped YSU post a 7-4 record, including a 31-17 victory at Pittsburgh, which served as the school's first-ever victory over a BCS opponent.

During his first season as the receivers coach in 2011, Coleman guided a group that caught 22 of a school-record 27 touchdown passes, while the Penguins' 227.5 passing yards per game were the second most in school history and the highest since 1972. Christian Bryan set school freshman records under Coleman's watch in receptions (46) and yards (722), while his yardage total was the most by a freshman at the FCS level that season. Coaching the tight ends in his first season on the staff in 2010, Coleman's group hauled in 17 receptions and two touchdowns, helping YSU's offense set a then-school record at 412 offensive yards per game.

A 1993 All-America and All-Big Eight performer, Coleman left his mark at K-State during his four years by accumulating 3,443 all-purpose yards, including 1,556 receiving yards and 12 touchdowns on 95 receptions and 1,458 kickoff-return yards on 60 returns. He still sits in K-State's top 10 in 13 offensive or return categories, including top marks in both single-game all-purpose yards per play (27.0 vs. Missouri in 1993) and career all-purpose yards per play (18.2), and a second-place ranking in both career kickoff-return attempt and yards.

The Hermitage, Pa., product was drafted in the third round of the 1994 NFL Draft by San Diego and put together a solid five-year professional career playing for the Chargers, Seattle Seahawks and Pittsburgh Steelers. A two-time Pro Bowler and 1994 NFL All-Rookie squad honoree, Coleman helped the Chargers win the 1994 AFC Championship and earn a trip to Super Bowl XXIX in which he established eight Super Bowl records at the time, including a then-record 98-yard kickoff return touchdown.

Coleman completed his degree in social sciences from Kansas State in the summer of 2011. He and his wife, Brandi, have three daughters, Shyla, Kyla and Brielle.







The Cox File

PERSONAL

Year at K-State: Second
Date of Birth: March 12, 1965
Hometown: Coeur d'Alene, Idaho

Spouse: Jill

Children: Zac, Jake and Addison

EDUCATION

Idaho (1989) B.A. General Studies

PLAYING EXPERIENCE

Idaho, Linebacker (1983-86)

COACHING EXPERIENCE

| 1987-94 | Idaho, assistant coach (LB/DL) |
|-----------|---|
| 1995-97 | Utah State, assistant coach (LB) |
| 1998-2002 | Louisville, assistant coach (LB) |
| 2003-06 | Michigan State, assistant coach (LB) |
| 2007-08 | St. Louis Rams, defensive assistant (DB/LB) |
| 2009-11 | Washington, assistant coach (LB) |
| 2012-13 | Kansas State, assistant coach (LB) |

BOWL EXPERIENCE

| 1997 Humanitarian Bowl | Utah State |
|------------------------|----------------|
| 1998 Motor City Bowl | Louisville |
| 1999 Humanitarian Bowl | Louisville |
| 2000 Liberty Bowl | Louisville |
| 2001 Liberty Bowl | Louisville |
| 2002 GMAC Bowl | Louisville |
| 2003 Alamo Bowl | Michigan State |
| 2010 Holiday Bowl | Washington |
| 2011 Alamo Bowl | Washington |
| 2013 Fiesta Bowl | Kansas State |
| | |

MIKE COX

Linebackers Second Year - Idaho '89

A 25-year coaching veteran who has been influential in preparing many players for the NFL, Mike Cox is in his second season as the Wildcats' linebacker coach. A 1989 graduate of the University of Idaho, Cox spent the previous three seasons as Washington's linebackers coach and, prior to joining the Huskies, worked two seasons (2007-08) for the St. Louis Rams, coaching the secondary and linebackers.

Cox made an instant impact on the Wildcat linebackers in 2012 as he tutored three All-Big 12 performers, including All-American and Big 12 Defensive Player of the Year Arthur Brown. Under Cox's tutelage, Brown was named a finalist for the Lott IMPACT Trophy and a semifinalist for the Bednarik Award. He also helped K-State finish first in the Big 12 in scoring defense as the Wildcats yielded 22.1 points per game and finish second in the conference and 10th in school history in fewest rushing yards allowed per game. In addition, Kansas State's 376.5 yards allowed per game were the third-fewest in the conference.

Cox was vital to the success at Washington in his three years as he tutored Cort Dennison to All-Pac-12 honors in 2011 before coaching one of the conference's top linebacker groups in 2010. Senior Mason Foster led the league and finished second in the nation with 163 total tackles, most by a Pac-10 player since 1989. Foster earned first team All-Pac-10 and first team All-America. Meanwhile, Victor Aiyewa finished first the conference and seventh in the nation in tackles per loss, while Dennison was seventh in the league in total tackles.

In his first season as the UW linebackers coach in 2009, Cox helped oversee one of the Huskies' strongest units. Washington's 2009 linebackers corps was led by veterans Donald Butler, and Foster. Those two combined for 193 tackles, including 94 from Butler, who was a second-team All-Pac-10 selection. Cox also helped coach a defense that made vast improvements over the previous season as opponents' total offense was reduced by an average of 62 yards per game and opponents scored 12 fewer points per game than in 2008.

Cox, a native of Coeur d'Alene, Idaho, joined the UW staff from the St. Louis Rams, where he worked for two seasons. In 2007, he was a defensive quality control/defensive line coach before moving to assistant secondary coach in 2008. After a mid-season coaching change, he became linebackers coach for the Rams. Before his time in the NFL, Cox spent four seasons as linebackers coach at Michigan State, where he was also recruiting coordinator in 2006.

Much of Cox's coaching career has been spent on the various coaching staffs of John L. Smith. In all, Cox served 17 seasons on a Smith staff at Michigan State, Louisville, Utah State and Idaho.

He coached the linebackers for five seasons at Louisville (1998-2002), helping the Cardinals to consecutive Conference USA championships in 2000 and 2001. He coached three All-CUSA selections and, in 2000, was part of a defense that forced an NCAA-best 37 turnovers. The 2002 Louisville team was 17th in the nation in rushing defense and 22nd in total defense.

From 1995-97, he was on the staff at Utah State, where he coached a pair of All-Big West linebackers, David Gill and Tony D'Amato. In 1995, Gill broke Utah State's season record for tackles with 168. Utah State won back-to-back Big West Conference championships in 1996 and 1997.

As an assistant at Idaho (1987-94) coaching linebackers and defensive line, Cox helped his alma mater to a combined record of 73-26 (.733) from 1987-94, winning four Big Sky Conference championships and finishing in the top 10 five times. In 1994, the Vandals led the Big Sky in rushing defense, allowing only 65.3 yards per game.

Cox earned four letters as a linebacker at Idaho from 1983-86, starting for three seasons. He played for head coaches Dennis Erickson and Keith Gilbertson. He still ranks among the Vandals' all-time leaders with 252 career tackles.

Cox earned a bachelor's degree in general studies from Idaho in 1989. He and his wife, Jill, have three children, Zac, Jake and Addison.







The **Dickey** File

PERSONAL

Year at K-State: Fifth

Date of Birth: December 31, 1962 Hometown: Scottsdale, Ariz.

Spouse: Lisa

Children: Jazmin, Tasha, Shyanne, Charles, Jr.,

Chanel (deceased)

EDUCATION

Arizona (1987)

Bachelor's in Business Administration

PLAYING EXPERIENCE

Scottsdale CC, Offensive Line (1981-82) Arizona, Offensive Line (1983-84)

COACHING EXPERIENCE

| 1988 | Arizona, graduate assistant |
|-----------|--|
| 1989 | Scottsdale CC, assistant coach (OL) |
| 1990-91 | Northern Arizona, assistant coach (OL) |
| 1992-2002 | Arizona, assistant coach (OL) |
| 2003 | Arizona, assistant coach (OL) |
| 2004 | Washington, assistant coach (OL) |
| 2005-08 | Utah, assistant coach (OL) |
| 2009-13 | Kansas State, assistant coach (OL) |

BOWL EXPERIENCE

| 1992 | John Hancock Bowl | Arizona |
|------|-------------------|--------------|
| 1994 | Fiesta Bowl | Arizona |
| 1994 | Freedom Bowl | Arizona |
| 1997 | Insight.com Bowl | Arizona |
| 1998 | Holiday Bowl | Arizona |
| 2005 | Emerald Bowl | Utah |
| 2006 | Armed Forces Bowl | Utah |
| 2007 | Poinsettia Bowl | Utah |
| 2009 | Sugar Bowl | Utah |
| 2010 | Pinstripe Bowl | Kansas State |
| 2012 | Cotton Bowl | Kansas State |
| 2013 | Fiesta Bowl | Kansas State |
| | | |

CHARLIE DICKEY

Offensive Line Fifth Year - Arizona '87

Charlie Dickey enters his fifth season at Kansas State tutoring the Wildcat offensive line as he joined Bill Snyder's staff upon his return in 2009.

Last year, Dickey guided an offensive line that helped Kansas State finish fourth in the Big 12 in rushing offense and yield the second-fewest sacks in the league with 14. Dickey's linemen helped K-State place in the top 10 of school history in yards per carry (third; 4.89), rushing touchdowns (fourth; 41), yards per game (fifth; 411.2) and total offense (sixth; 4,935). He saw four of his five regular starters earn All-Big 12 accolades, including center B.J. Finney who was on the watch list for the Rimington Award and a semifinalist for the Burlsworth Trophy. The group pave the way for Collin Klein in both the running and passing game as they helped Klein become an All-American and a finalist for the Heisman Trophy.

In 2011, K-State remained one of the most physical offenses in the Big 12 Conference, led by an offensive line that paved the way for record-setting quarterback Collin Klein. Three Wildcat linemen led the group as seniors Clyde Aufner and Zach Hanson earned All-Big 12 honors from their tackle positions, while freshman center B.J. Finney came on strong in his first year on the field and earned both Freshman All-Big 12 and All-America honors in 2011. The Wildcats were again the least penalized team in the league, while the offensive line helped the Cats average 31 points a game and total 34 rushing touchdowns on the year.

In 2010, Dickey tutored an experienced K-State line that included three seniors in the middle, headlined by All-Big 12 guard Zach Kendall and Rimington Award candidate Wade Weibert at center. The group paved the way for running back Daniel Thomas, who led the Big 12 in rushing in each of the last two seasons. K-State averaged 33.6 points per game in 2010 en route to the program's first bowl appearance since 2006. The Cats' 47-percent conversion rating on third down ranked second in the league, while they were also the least penalized offense in the Big 12.

The 2009 group in the trenches was led by senior All-Big 12 tackle Nick Stringer, while the other four starters from last year's group all return in 2010. Last season's offensive line proved to be one of the most improved units on the team as the Wildcats' averaged 180 yards rushing per game in 2009, a figure that ranked 36th nationally and fourth in the Big 12 Conference.

Dickey came to K-State in 2009 after capping his fourth season at Utah with an undefeated 13-0 season and a win over No. 4 Alabama in the Sugar Bowl.Dickey was instrumental in the Utah's success on offense when he took charge of offensive line in 2005 and his position was regarded as a Ute stronghold from that day on. In 2006, the Utes were the last team in the country to allow a sack - going six games before anyone got to the quarterback.

In 2008, offensive tackle Zane Beadles and guard Robert Conley were First Team All-Mountain West Conference selections under Dickey and protected and paved the way for quarterback Brian Johnson, the 2008 MWC Offensive Player of the Year and Sugar Bowl Most Outstanding Player.

During his time at Utah, Dickey coached four first-team all-conference players in center Jesse Boone (2005), tackles Tavo Tupola (2006) and Beadles (2008) and guard Conley (2008). In 2007, both Beadles and Conley won second team honors for the Utes.

Dickey coached in the Pac-10 for 13 years before heading to Utah, spending 12 years at his alma mater, Arizona, and one season at Washington. At Arizona, he coached the offensive line from 1992-2002 and the tight ends in 2003. In 2004, Dickey went to Washington as the Huskies' offensive line coach.

While at Arizona, Dickey developed first-team all-conference linemen Warner Smith (1994) and Yusuf Scott (1998). Scott won the 1998 Morris Trophy award, which goes to the league's outstanding offensive lineman.

Dickey began his coaching career after playing one season for the Pittsburgh Steelers during the 1987 NFL strike. In 1988, he worked at Arizona as a graduate assistant coach before tutoring the offensive line at Scottsdale Community College in 1989 and at Northern Arizona from 1990-91.

In his playing days, Dickey started at offensive guard at Arizona from 1983-84 - compiling a streak of 1,230 consecutive offensive plays (including all 840 offensive plays of the 1983 season). He was named second-team all-Pac-10 in 1984 and was Arizona's Offensive Most Valuable Player. Before going to Arizona, he completed an all-conference junior college career at Scottsdale Community College.

Dickey, who earned his bachelor's degree in business administration from Arizona in 1987, is married to the former Lisa Bradshaw, a native of Jetmore, Kan., and a member of the Arizona women's basketball team from 1983-85. The couple has five children: daughters Jazmin Wagner, Tasha and Shyanne, son Charles Jr., and son-in-law Alan Wagner. A daughter, Chanel, passed away at the age of three. Tasha played basketball at K-State during the 2011-12 season.







The **Latimore** File

PERSONAL

Year at K-State: 30th Date of Birth: July 29, 1949 Hometown: Byron, Ga. Spouse: D'Anne Children: M.L., Mallory

EDUCATION

Kansas State (1976) B.A. Physical Education

PLAYING EXPERIENCE

Hutchinson JC, Guard (1968-69) Kansas State, Guard (1970-71)

COACHING EXPERIENCE

| 19/6-// | Kansas State, graduate assistant (offense) |
|-----------|--|
| 1978-79 | Kansas State, assistant coach (OL) |
| 1980 | Kansas State, assistant coach (DE) |
| 1981 | Kansas State, assistant coach (OLB) |
| 1982 | Kansas State, assistant coach (DE) |
| 1983-85 . | Kansas State, assistant head coach (DE) |
| 1986-88 . | Texas-El Paso, assistant coach (DL) |
| 1989-93 | Missouri, assistant coach (DL) |
| 1994-2013 | 3Kansas State, assistant coach (DL) |
| | |

BOWL EXPERIENCE

| 1982 Independence Bowl | Kansas State |
|------------------------|--------------|
| 1988 Independence Bowl | UTEP |
| 1994 Aloha Bowl | Kansas State |
| 1995 Holiday Bowl | Kansas State |
| 1997 Cotton Bowl | Kansas State |
| 1997 Fiesta Bowl | Kansas State |
| 1998 Alamo Bowl | Kansas State |
| 1999 Holiday Bowl | Kansas State |
| 2001 Cotton Bowl | Kansas State |
| 2001 Insight.com Bowl | Kansas State |
| 2002 Holiday Bowl | Kansas State |
| 2004 Fiesta Bowl | Kansas State |
| 2006 Texas Bowl | |
| 2010 Pinstripe Bowl | Kansas State |
| 2012 Cotton Bowl | Kansas State |
| 2013 Fiesta Bowl | Kansas State |
| | |

MO LATIMORE

Interior Defensive Line 30th Year - Kansas State '76

A former All-American lineman for the Wildcats in the 1970s, Mo Latimore is the longest tenured assistant coach in the Big 12 Conference and will enter his 30th season at Kansas State in 2013 as the team's interior defensive line coach.

Latimore has been a fixture at Kansas State since returning to his alma mater in 1994 following a five-year stint at Missouri. He has played an integral role in Kansas State's ascent to one of the nation's elite programs, helping the Wildcats to 11 seasons of nine or more wins and 14 bowl games. He has also been a big reason for K-State's strong presence on defense and has mentored lines that helped the Wildcats rank among the nation's top 10 in total defense several times, including top-5 rankings in 1995, 1997, 1998, 1999, 2000, 2001 and 2002.

During the last 18 seasons, Latimore has helped coach four All-Americans, including first-team honorees Tim Colston (1995) and Mario Fatafehi (2000), two conference Defensive Newcomers of the Year (Fatafehi in 1999 and Tank Reese in 2001) and one conference Defensive Player of the Year (Colston; 1995). Over the past five seasons, six Wildcat defenders have earned all-conference honors, including Vai Lutui, Ray Kibble, Jeffrey Fitzgerald, lan Campbell, Eric Childs and Brandon Harold. Lutui was a 13-game starter that helped K-State rank first in the Big 12 in scoring defense, second in rushing defense and win the Big 12 title for the second time in school history. Kibble was a mainstay in the middle last season and a big part of K-State's 10-win season and berth in the AT&T Cotton Bowl. Campbell earned three straight all-conference awards and left Kansas State as one of the program's best defensive ends. Harold was one of the top freshmen defenders in the country in 2008 and led the nation in sacks and tackles for loss among freshmen defensive linemen. Defensive tackle Raphael Guidry also made a lasting impact on special teams in 2011 as he set a new K-State record with five blocked kicks on the season.

In 2005, protégé Alphonso Moran received Big 12 all-freshman honors as well as honorable mention freshman All-America accolades from The Sporting News and in 2006 Campbell was selected as a consensus first team All-Big 12 performer as well as the Big 12 Defensive Player of the Year by the Houston Chronicle. Campbell again added first team honors in 2007, while defensive end Rob Jackson also garnered all-league accolades in 2008.

In his first season back at his alma mater, Latimore helped guide the Wildcats to the nation's top ranking in total defense, while also coaching Colston to third team All-America honors from The Associated Press. In 1995, Latimore helped Colston become the first defensive lineman in school history to earn first team All-America accolades and Big Eight Defensive Player of the Year honors.

Beginning in 1997, Latimore coached at least one all-conference linemen for six consecutive seasons, including three first-team honorees. Fatafehi became the first of two Latimore protégés to earn Big 12 Newcomer of the Year honors. In 2000, he coached a defensive line that saw three of its four starters (Monty Beisel, Chris Johnson and Fatafehi) earn All-Big 12 honors, while Fatafehi became Latimore's second first team All-American in six seasons. Also, the line recorded 39 sacks and helped the Cats finish fourth nationally in total defense. Latimore saw his second player, Tank Reese, earn Big 12 Defensive Newcomer of the Year honors in 2001, as well as first team all-league recognition in both 2001 and 2002


The 2006 campaign brought even more success as Latimore's unit was at the forefront of a defense that led the Big 12 in sacks and ranked sixth nationally with 40, including a school-record 11.5 by Campbell. The 2007 line ranked second in the Big 12 in sacks, again led by Campbell.

Latimore began his coaching career at K-State in 1976 under Ellis Rainsberger as a graduate assistant. After 10 years in various roles on the Kansas State staff. Latimore moved to Texas-El Paso in 1986 under Coach Bob Stull, where he coached the defensive line for three seasons. He helped the Miners to the school's first 10-win season in 1988, which cumulated in the school's first bowl game in 21 years - the 1988 Independence Bowl. In 1989, Latimore moved with Stull to Missouri, where he coached until 1993. One of the top lineman in K-State history, Latimore earned third team All-America honors and first team All-Big Eight accolades while also serving as team captain in 1971. He played in the 1971 Senior Bowl and North-South Bowl before being drafted in the seventh round by the New York Jets. He went on to play four years in the CFL with Calgary, Saskatchewan and Hamilton. He transferred to K-State prior to the 1970 season after two years at Hutchinson Junior College. In 2013. Latimore was inducted into the Hutchinson Quarterback Club Hall of

A native of Byron, Ga., Latimore, earned his bachelor's degree in physical education in 1976. He is married to the former D'Anne Mitchell. The couple has two children, M.L. and Mallory.







The Seiler File

PERSONAL

Year at K-State: Fifth
Date of Birth: March 31, 1984
Hometown: Goddard, Kan.

EDUCATION

Kansas State (2007) B.S. Mechanical Engineering Wichita State (2010) M.B.A.

PLAYING EXPERIENCE

Kansas State, Defensive End (2003-06)

COACHING EXPERIENCE

| 2009-10 | Kansas State, quality control |
|---------|----------------------------------|
| 2011-12 | Kansas State, graduate assistant |

BOWL EXPERIENCE

| 2004 Fiesta Bowl | Kansas State |
|---------------------|--------------|
| 2006 Texas Bowl | Kansas State |
| 2010 Pinstripe Bowl | Kansas State |
| 2012 Cotton Bowl | Kansas State |
| 2013 Fiesta Bowl | Kansas State |
| | |

BLAKE **SEILER**

Defensive Ends Fifth Year - Kansas State '07

A former defensive end for the Wildcats who spent the last two seasons as a graduate assistant, Blake Seiler enters his fifth season at Kansas State but the first as a full-time assistant coach tutoring the Wildcat defensive ends.

A letterman at K-State form 2004-06, Seiler returned to his alma mater in 2009 as a quality control assistant for defense. He spent the past two seasons as a defensive graduate assistant coach where he assisted with the defensive secondary, ran the scout team offense and broke down film. Prior to coaching, Seiler spent two years working as a structural engineer at Cessna Aircraft Company in Wichita, Kan.


As a player, Seiler transferred to K-State from Oklahoma State where he was a member of the Cowboys 2003 National Championship wrestling team. The Goddard, Kan., product earned First Team Academic All-Big 12 honors during his final three years in Manhattan while becoming one of the biggest contributors on defense.

As a senior in 2006, Seiler was voted team captain and named the Kansas State Male Scholar-Athlete of the Year. He made 21 tackles that season, including four sacks, as he registered at least one tackle in 11-of-13 games. He had multiple stops in six games as he helped the Wildcats earn a trip to the 2006 Texas Bowl.

During an 11-game 2005 season, Seiler carded a career-best 34 tackles, including a season-high seven against Texas A&M. That season, Seiler won honored with the program's Nancy Bennett Award, representing fight, spirit and a positive nature.

Seiler saw action in all 11 games in 2004 as a sophomore, being credited with six tackles, including 1.5 for loss. He earned the Kansas State Purple Pride Award as the walk-on that displayed quality play, leadership and work ethic.

Seiler graduated from Kansas State in 2007 with a degree in mechanical engineering. He also holds a master's degree in Business Administration from Wichita State University.







ZACH HANSON

Offensive Graduate Assistant Second Year - Kansas State '10

A former standout at Kansas State along the offensive line, Zach Hanson is in his second season on the staff but his first as an Offensive Graduate Assistant. In his role, Hanson will assist offensive line coach Charlie Dickey and will help run the scout team. Hanson served as an Offensive Quality Control coach in 2012 as he assisted in film breakdown and scouting reports among other duties.

Hanson, who played in 37 games as a Wildcat from 2009-11, earned All-Big 12 Second Team honors from the league's coaches in 2011, while he was an honorable mention pick by the Associated Press and a Second Team Academic All-Big 12 honoree. He started the final 11 games of 2011 at left tackle, helping K-State earn a 10-3 record and an appearance in the AT&T Cotton Bowl. Hanson also started four games in 2010.

A native of Linden, Calif., Hanson originally signed with Nevada out of high school but opted to attend Sacramento City College prior to K-State. He obtained a degree in social sciences from Kansas State in 2010 and is currently pursuing a master's degree in sociology.



SCOTTY OHARA

Offensive Graduate Assistant Second Year - Arizona '08

Scotty Ohara enters his third season at Kansas State and his second as the Offensive Graduate Assistant. During the 2011 season, Ohara served the position of Offensive Quality Control.

Prior to his stint at K-State, Ohara worked three years as an undergraduate at the University of Arizona, working with current Wildcat assistant coach Dana Dimel. He was a three-year student manager from 2005-07, while he was a volunteer assistant during the 2007 season in which he was in the press box on game days to chart offensive notes. During the 2008 season, he took on an increased role as he assisted Dimel with the running backs and tight ends by working on opponent film breakdown, produced weekly run game and third-down analysis, while he met with younger running backs for weekly film study, blitz recognition and playbook review.

Following his time at U of A, Ohara was the wide receivers coach at Menlo College in Atherton, Calif., as he helped develop offense schemes and create game plans while making all personnel decisions associated with the wide receiver position.

A native of San Jose, Calif., Ohara prepped at Pioneer High School before playing one year collegiately at Chapman University in Orange, Calif. He obtained his Bachelor's Degree in Molecular and Cellular Biology from Arizona in 2008.



DREW PAPUCHIS

Defensive Graduate Assistant First Year - Ohio '11

Drew Papuchis is in his first year at Kansas State and will serve as a graduate assistant working with defensive coordinator Tom Hayes and the Wildcat defenders. Prior to coming to Manhattan, Papuchis worked at Ohio University under the direction of Frank Solich. He began his coaching career as an undergraduate assistant before serving as a graduate assistant coach working with the Bobcat defense.

Papuchis earned his undergraduate degree from Ohio in 2011. He comes from a coaching family as his father was a long-time high school football coach and his brother, John, is the defensive coordinator at Nebraska.



REMINGTON REBSTOCK

Defensive Graduate Assistant Fourth Year - Kansas State '11

Remington Rebstock is in his fourth season at Kansas State and his second as a Defensive Graduate Assistant. In his role, Rebstock assists defensive coordinator Tom Hayes with the defensive backs and helps run the scout team.

Rebstock began working at K-State as a volunteer defensive office assistant in January of 2010, assisting with film breakdown and scouting reports. In the spring of 2011, he obtained the title of Defensive Student Coach. After graduating from K-State in December 2011 with a degree in economics, Rebstock was retained as a defensive quality control coach from January to August of 2012.

A product of El Dorado, Kan., Rebstock is working on his master's degree in economics. He also holds an associate's degree from Butler Community College.





The **Dawson** File

PERSONAL

Year at K-State: Fourth **Hometown:** Houston, Texas

Spouse: Dawn

Children: Madison, Meyer

EDUCATION

Oklahoma (1995) Business Management

Oklahoma (1999)

Master's in Business Management

PLAYING EXPERIENCE

Oklahoma, Linebacker (1992-94)

COACHING EXPERIENCE

| 1995 | Oklahoma, graduate assistant |
|------------|---|
| 1996-2000. | Oklahoma, asst. strength coach |
| 2000 | Las Vegas Outlaws (XFL), team administrator |
| 2001-02 | Minnesota, head strength coach |
| 2003-09 | Kansas, head strength coach |
| 2010-13 | Kansas State, head strength coach |

BOWL EXPERIENCE

| 1993 John Hancock Bowl | Oklahoma |
|------------------------|--------------|
| 1994 Copper Bowl | Oklahoma |
| 1999 Independence Bowl | Oklahoma |
| 2002 Music City Bowl | Minnesota |
| 2003 Tangerine Bowl | Kansas |
| 2005 Fort Worth Bowl | Kansas |
| 2008 Orange Bowl | Kansas |
| 2008 Insight Bowl | Kansas |
| 2010 Pinstripe Bowl | Kansas State |
| 2012 Cotton Bowl | Kansas State |
| 2013 Fiesta Bowl | Kansas State |

CHRIS DAWSON

Strength and Conditioning Fourth Year - Oklahoma '95

Chris Dawson, a veteran of more than 15 years in the field of strength training, is in his fourth season as Kansas State's Director of Strength and Conditioning.

Dawson manages the department's total strength program, overseeing five full-time assistant coaches, while providing daily leadership for the Wildcats' football strength and conditioning program. The Houston, Texas, native spent the previous seven seasons as the head strength and conditioning coach at the University of Kansas before coming to Manhattan. Under Dawson's tutelage, 33 players have been drafted by NFL teams including eight that were taken in the first two rounds of the NFL Draft.

At Kansas, Dawson was a part of four bowl teams from 2003-2008, including a 2008 BCS appearance in the Orange Bowl. Following the successful 2007 campaign, Dawson was awarded the National Collegiate Strength and Conditioning Coach of the Year Award by the Professional Football Strength and Conditioning Coaches Society.

Dawson worked the 2001 and 2002 football seasons as the head strength and conditioning coach for the University of Minnesota after serving five-year stint at Oklahoma, his alma mater. While with the Sooners, Dawson worked with the football and men's basketball teams.

Before taking the position at Minnesota, he spent three months with the Las Vegas Outlaws of the XFL and two months with the Dallas Cowboys as a strength and conditioning intern.

Dawson credits his success in the strength field to his mentors at Oklahoma. He learned under Joe Juraszek, who was the strength coach at OU during his playing days and was the head strength coach for the Dallas Cowboys for 14 years. He also received valuable guidance from Blair Prince, Pete Martinelli, and Jerry Schmidt, the current strength coach at Oklahoma.



Dawson played linebacker for the Sooners from 1992-94 and participated in a pair of postseason contests - the 1993 John Hancock Bowl and the 1994 Copper Bowl. He received his bachelor's degree in business management in 1995 and his master's degree in business administration in 1999, both from Oklahoma.

Dawson and his wife, Dawn, have three children, Macey, and twins Madison and Meyer.






CLINT **DOWDLE**

Chief of Staff/Asst. AD for Administration First Season

Clint Dowdle is in his first year at K-State as Chiefs of Staff/Assistant A.D. for Administration. In his



Dowdle spent the previous four years as the director of football operations at Bowling Green State University and his final year as an Assistant Athletics Director for Football.

At BGSU, Dowdle oversaw external and internal operations for the football program and was a member of the department's senior staff. In this role, he worked closely with the development, marketing, and external relations of the athletic department and specifically as it relates to football. He also spear-headed the Locker Room Renovation Project in 2012 and established the Gridiron Classic in 2009.

Prior to arriving at Bowling Green, Dowdle served as a Graduate Assistant at the University of Tennessee before being hired as the assistant director of football operations. The Memphis, Tenn., native earned his business management degree in 2005 from Christian Brothers University, where he was a four-year basketball starter and three year captain. He led the team in minutes, assists and steals all four years and twice was named Academic All-Gulf South Conference. Dowdle earned his master's degree in Sport Management from The University of Tennessee in 2007.

INGE JORGENSEN

Assistant Director of Football Operations Seventh Season

Inge Jorgensen is in her seventh season at Kansas State and third as the assistant director of football

operations. Jorgensen assists with much of the daily operations and travel of the Wildcat football program. In addition to coordinating several special projects, Jorgensen also oversees K-State's Golden Cats alumni program.

A 2003 graduate of the University of Virginia with a bachelor's in sociology, Jorgensen added a master's in education to her academic resume from UVA in 2005. While at Virginia, Jorgensen was a three-time All-American and four-time ACC champion in the javelin. Away from the track, Jorgensen was active on the student-athlete advisory committee, as a student-athlete mentor and participated in numerous philanthropic and honor societies. She also served internships in the athletics department, football office and in the sports department with Charlottesville, Va., NBC affiliate WVIR.



BILL BANKS

football staff at K-State in 2006.

Program Director for Football Academics Fifth Season

Bill Banks enters his fifth year at Kansas State and first as the Program Director for Football Aca-

demics. In his current role, Banks monitors student-athlete course work, degree progress and eligibility, while he is also responsible for study table supervision and tutorial development. A former college football player himself, Banks came to K-

After completing her master's, Jorgensen worked in real es-

tate and software sales and also assisted as a volunteer track

& field coach at Florida Atlantic University before joining the

State in 2009 to serve as a graduate assistant in football academics before earning a full-time job as an academic advisor for the College of Education in 2011. Last year, Banks was an academic counselor for football before being promoted.

Banks, a native of Houghton Lake, Mich., played football at Alma College in Alma, Mich., and earned his degree in exercise and health science in 2007. He obtained his master's degree in College Student Personnel from Kansas State in 2011.



Asst. Director of Recruiting/ Special Teams Quality Control Eighth Season

Taylor Braet enters his eighth year at Kansas State and his third as a quality control assistant for

special teams. Additionally, he was named an assistant director of recruiting during the 2012 season.

Braet came to K-State as a student assistant coach in 2006 working with the defense and special teams and continues to help in those areas as a quality control assistant.

Prior to his stint in Manhattan, Braet was a student assistant at Butler Community College under his father, associate head coach Steve Braet, and head coach Troy Morrell. Braet worked with the linebackers during the Grizzlies' 2003 National Championship run, while he helped with the defensive ends in 2004 and 2005 as Butler won conference championships all three seasons.

Born and raised in Wichita, Braet graduated from Wichita Heights High School in 2003 and went through spring practices at Butler until an injury ended his career and he began his coaching career.

AI **CERBE**

Football Equipment Manager Seventh Season

Al Cerbe is in his seventh season at K-State and his third as the equipment manager for the Wildcats football program.



Cerbe, who received his accreditation from the Athletic Equipment Managers Association (AEMA) in the summer of 2011, oversees all aspects of equipment and apparel distribution and maintenance. He also helps oversee the operations of K-State's student equipment managers.

Cerbe came to K-State from the University of Memphis, where he served as a student equipment manager. In addition to his work at Memphis, Cerbe has also served equipment manager internships with the Baltimore Ravens, the Las Vegas Gladiators and the Memphis Xplorers before becoming the Head Equipment Manager for the Xplorers in 2006.

A product of Horn Lake, Miss., Cerbe began his career in 2004 as the head equipment manager at Northeast Mississippi Community College and graduated from Kansas State in 2010.

SCOTT **EILERT**

Director of Video Services 22nd Season

Scott Eilert is in his 22nd season overseeing the football program's state-of-the-art video editing system as Kansas State's senior video coordinator.



Eilert coordinates and implements the use of video technology for practices and games, while he manages statistical analysis tools for the coaching staff which are both used in preparing materials to create game strategies. Eilert also produces weekly highlights and manages all content for the annual K-State Football awards ceremony.

A founding member of the Collegiate Sports Video Association (CSVA) and former executive officer of CSVA, Eilert has been named Big 12 Video Coordinator of the Year three times by the organization and in 1998 was selected as the CSVA National Video Coordinator of the Year. In 2001 and again in 2003, Eilert won Savvy Awards for best motivational video. More recently, his 2010 submission in the "highlight" category placed second.

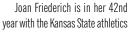
A 1991 K-State graduate, Eilert spent three years as K-State's assistant video director while an undergraduate student. He also spent one year as a video assistant with the Kansas City Chiefs as well as working for the Kansas City ABC affiliate, KMBC.

A native of Overland Park, Eilert is married to the former Meggan Luke. The couple has two daughters, MaKenna and Hailey.



JOAN **FRIEDERICH**

Head Coaches' Secretary 42nd Season



department, including her 40th with the Wildcat football program. After working with the assistant coaches for more than eight years, she has been the secretary to the head football coach since 1980.

Following the 1998 football season, the Joan Friederich Award was begun to honor the individual who, through his unselfishness, leadership and commitment to K-State football, best represents the team concept.

Friederich was presented with the Admiral U.S. Grant Sharp Trophy at the 1999 Culligan Holiday Bowl for the person who best exemplifies the spirit of unselfish dedication and teamwork which resulted in little recognition or acclaim for him or herself, but contributed significantly to an outstanding season for the team.

A native of Leonardville, Kan., Friederich has three children - Rick, Nancy and Janet - and three grandchildren.



Assistant Athletic Trainer Eighth Season

Mindy Hoffman is in her eighth year as assistant athletic trainer at Kansas State and her seventh working with the football program.

Hoffman serves as the assistant athletic trainer for football and men's and women's golf.

Prior to her arrival at K-State, Hoffman spent two years at the Texas Tech University Health Sciences Center where she received her master's of athletic training in May 2006. While at Tech, she worked primarily with the football team for two years and the women's basketball team for one season. She also spent time assisting an orthopedic surgeon while working on her master's degree.

Hoffman received her bachelor's degree in physical education from Purdue University in May 1999. She spent four years as a teacher and coach before pursuing a career in athletic training.

Hoffman, a native of Royal Center, Ind., is a certified athletic trainer, member of the National Athletic Trainers Association and resides in Manhattan.



RYAN LACKEY

Assistant Director/ Athletics Communications Seventh Season

Ryan Lackey is in his seventh year as an Assistant Director of Athletics Communications and his 11th

year overall at Kansas State. In his capacity, Lackey works primarily with the Wildcat football program, while he oversees publicity efforts for men's and women's golf and other department publications.

Lackey, who was the primary baseball contact from 2008-13, started as a student assistant in the sports information office working with the cross country team in 2004 and the men's golf team in 2005-07 before moving to his full-time position prior to the 2007 football season. His 2006-07 men's golf and 2008 and 2009 baseball media guides earned "Second in the District" honors from CoSIDA, while his 2009 baseball media guide was judged "Ninth in the Nation." Lackey is a member of CoSIDA, the Football Writers Association of America and the National Collegiate Baseball Writers Association.

A native of Overland Park, Kan., Lackey is a 2007 graduate of Kansas State. He is married to the former Natalie Robson and the couple has one daughter, Caroline.

KACEY **HARPER**

Asst. Director of Football Operations Sixth Season

Kacey Harper is entering her sixth season at Kansas State. Harper assists with the daily re-

cruiting operations for the football program including organizing campus visits, game day recruiting efforts and coaching staff travel.

Harper began working with the football program in 2005, serving three years as a student assistant and one year as a graduate assistant before being hired on full time in 2009.

A native of Emporia, Kan., Harper earned her bachelor's degree in Family Studies and Human Services from Kansas State University in 2008 and obtained a master's degree in Counseling and Student Development from Kansas State University in 2011.

DARREN **HONEYCUTT**

Assistant Strength and Conditioning Coach Seventh Season

Darren Honeycutt is in his sev-

enth season at K-State as the assistant strength coach for football and assists Chris Dawson in all aspects of the team's strength and conditioning training. Prior to arriving at K-State, Honeycutt served as the assistant strength coach at the University of Pittsburgh.

Honeycutt received his start as a strength and conditioning coach and worked as an assistant on the staff at Appalachian State from 1991-94. Honeycutt's background also includes plenty of Big 12 history. From 1994-96 he served as an assistant strength and conditioning coach at Texas Tech working with the Red Raiders' football program. Honeycutt also worked in a similar position at Baylor from 1996-2000 before eventually heading to Louisville, where he worked with the Cardinals from 2000-2003.

Honeycutt, who played collegiately at Lenoir-Rhyne College, earned his bachelor's degree in exercise science in 1991 and later added a master's degree from Appalachian State in 1994.



Assistant AD/ Communications 11th Season

Kenny Lannou is in his 11th year overall in the K-State Athletics Department and his seventh oversee-

ing the Athletics Communications Office. In 2011, Lannou was promoted to Assistant Athletics Director for Communications. As a member of the senior staff, Lannou oversees all operations of the office and assists with the overall public and media relations planning strategies of the athletics department and the Wildcat football program.

A 2001 Baylor University graduate, Lannou began his professional career in 2001 as a Media Relations Assistant at Auburn University before being named the Assistant Sports Information Director at Northwestern State University in 2002. A member of CoSIDA and the Football Writers Association of America, Lannou has earned numerous awards for his publications including the 2010 football media guide, which placed fifth nationally. Lannou came to K-State as Assistant SID in 2003 before being promoted to director in 2007.

He is married to the former Susan Haug and the couple has one son, Easton.







COREY **MEREDITH**

Assistant Strength and Conditioning Coach Fourth Season



Meredith played college football at Bethany College in Lindsborg, Kan. He was a team captain and all-conference selection in 1999 as well as a academic all-conference pick in 1998-99, while he earned academic all-America honors in 1999. He graduated Cum Laude from Bethany College in 2000.

Meredith was a Strength Assistant for the Kansas City Chiefs for the 2001-04 seasons, including a playoff appearance in 2003. Following his work with the Chiefs, Meredith worked at the University of Kansas from 2005-09 as he worked with the football and women's tennis programs. He earned his master's degree in exercise science from Kansas in 2008.

WILL RODECAP Head Equipment Manager Third Season

Will Rodecap enters his third season as the head equipment manager at Kansas State. In his role, Rodecap handles the ordering,

maintaining and distributing of all departmental Nike equipment and apparel.

Rodecap came to K-State in 2011 from Kansas, where he served for three seasons. He started as a graduate assistant at K-State for one year before serving as head equipment manager at Tulsa (1995-98) and Colorado State (1998-2005). He spent three years in the private sector before joining KU in 2008.

Rodecap, who is a member of the Athletic Equipment Managers Association (AEMA), signed to play football at Highland Community College before knee injuries shortened his career. He graduated from Kansas State in 1993 and received his master's degree from Colorado State in 2010.

KEVIN SCHADT

Assistant Strength and Conditioning Coach Second Season

Kevin Schadt is in his second year as strength and conditioning coach at Kansas State as he works

with both the football and women's basketball programs.

Schadt joined the K-State staff after working the previous three seasons at Army. Prior to his stint at West Point, he worked as a graduate assistant for the University of Delaware from 2008-09. Schadt worked primarily with the football, men's lacrosse, swimming and diving, track and field and golf teams.

A 2007 graduate of Delaware, Schadt earned his bachelor's degree in nutrition with a minor in strength and conditioning. He is a Certified Strength and Conditioning Specialist and is also a U.S.A. Weightlifting Certified Sports Performance Coach. Schadt and his wife, Michele, reside in Manhattan.

MATT THOMASON

Head Athletic Trainer 12th Season

Matt Thomason enters his 12th season working with the Kansas State football program and his ninth as K-State's Director of

Sports Medicine. Thomason works primarily with the Wildcat football team, but also oversees all administrative responsibilities of the sports medicine department.

Thomason, who received his master's in kinesiology at K-State, is a 2001 cum laude graduate of Texas Tech. While at Tech, he served as a student athletic trainer and worked closely with the football, baseball, women's soccer and track & field teams


A certified member of the National Athletic Trainers' Association, he is also licensed in the state of Kansas and Texas as an athletic trainer. Thomason is married to the former Kelly Kurtz. The couple has three children, Hayden, Reagan, and Braylen.



TERESA WILLIAMS

Executive Administrative Assistant 19th Season

Teresa Williams returned to Kansas State in 2009 and enters her 19th year overall working with the



Williams earned a degree in theater from St. Mary College in 1973. A native of Shelbina, Mo., she has three children - Molly, Kelly and T.K - two grandsons and two granddaughters.







A young defensive back that saw action mainly on special teams to begin his freshman year but was called upon to start during the final two regular season contests.

2012: Appeared in all 13 games, including starts against Baylor and Texas... Registered 24 tackles, including one for a loss, and broke up two passes... Notched a career-best 14 tackles at Baylor and followed that up with four stops against the Longhorns... Came away with two tackles against Texas Tech and had one each against Missouri State, Oklahoma, Iowa State and Oklahoma State.

HIGH SCHOOL: Recorded 100 tackles and nine interceptions on his way to earning second team all-state honors as a senior in 2010... Also hauled in 10 touchdowns as a receiver... Recorded 101 tackles as a junior and also caught 32 passes for 775 yards and six touchdowns... Led Booker T. Washington to a 13-1 record and a 2010 state championship... Also collected nine interceptions as a junior... High school teammates with Tyler Lockett and Keenan Taylor.

PERSONAL: Dante Barnett was born June 14, 1993... Son of Larry Barnett and Tiah Pankey... Majoring in kinesiology.

CAREER STATS - DEFENSE

| Year | G | UA | Α | Total | TFL | Yds | PD | FF | FR | |
|-------|----|----|---|-------|-----|-----|----|----|----|--|
| 2012 | 13 | 19 | 5 | 27 | 1.0 | 6 | 2 | 0 | 0 | |
| TOTAL | 13 | 19 | 5 | 27 | 1.0 | 6 | 2 | 0 | 0 | |

CAREER-HIGHS - Tackles: 14, at Baylor (11/17/12); Solos: 13, at Baylor (11/17/12); TFL: 1.0, at Baylor (11/17/12).



An athletic and hard-hitting defensive back who saw his playing time increase last season.

2012: Saw action in 10 games, primarily on special teams... Registered four tackles, including a career-best three against Texas Tech... Also had a stop against Missouri State.

2011: Did not see any action as a member of the squad.

2010: Redshirted.

HIGH SCHOOL: A three-star prospect and the 50th-best safety in the nation by Rivals in 2008... Finished his senior season (2008) with 115 tackles and three interceptions as Warren advanced to the second round of the Texas state playoffs... Tallied 79 tackles and four interceptions as a junior, leading the Warriors to the school's first district championship... Was a two-time first team all-area, all-district and district defensive MVP selection as a junior and senior... Also earned consecutive first-team all-state honors from the Texas Sports Writers Association... Maintained a 3.7 GPA.

PERSONAL: Born on April 4, 1991... Son of Robert and Susan Bonugli... Majoring in social sciences.



A big, physical defensive lineman who saw immediate playing time as a true freshman... Looking to earn a start spot in 2013.

2012: Played in 11 games and totaled six tackles, including two for a loss... Had a great game against Oklahoma State, making one tackle for a three yard loss, forcing a fumble and batting down a pass... Had two tackles against Texas Tech... Carded one stop against both Oklahoma and Kansas.


HIGH SCHOOL: Rated the No. 20 player in the state of Missouri by Rivals... A 2011 first team all-state pick by the Missouri Coaches Association and Missouri Sports Writers Association... A 2011 Kansas City Star All-Metro First Team pick... Recorded 70 tackles and seven sacks as a senior... Collected 99 tackles and three sacks as a junior... Totaled 214 career tackles in three seasons... A two-time All-Missouri River Valley pick... A MaxPrep Second Team All-American and Missouri Class 4 Defensive MVP in 2011... Took fourth in the state in wrestling as a heavy-weight in 2011... Accumulated a 3.3 GPA.

PERSONAL: Travis Britz was born January 26, 1994... Son of Janice and Tom Britz... Plans on majoring in construction science and management.

CAREER STATS - DEFENSE

| Year | G | UA | Α | Total | TFL | Yds | PD | FF | FR | |
|-------|----|----|---|-------|-----|-----|----|----|----|--|
| 2012 | 11 | 6 | 0 | 6 | 2.0 | 4 | 1 | 1 | 0 | |
| TOTAL | 11 | 6 | 0 | 6 | 2.0 | 4 | 1 | 1 | 0 | |

CAREER-HIGHS - Tackles: 2, vs. Texas Tech (10/27/12); Solos: 2, vs. Texas Tech (10/27/12); TFL: 1.0, twice.







A long and athletic rush end who saw his first action last season... Will compete for playing time as a sophomore.

2012: Appeared in five games, recording three tackles... Carded unassisted tackles against Missouri State and Texas Tech, while he had an assisted stop against West Virginia.

2011: Redshirted.

HIGH SCHOOL: Rated the 77th-best high school football recruit in the Dallas area by *The Dallas Morning News...* Named to the All-District 9-5A football team his senior season by TexasHS-Football.com... Led Skyline to a 9-3 overall record (7-0 league) and a District 9-5A title in 2010... Teammate of fellow Wildcat Mike Moore.

PERSONAL: Marquel Bryant was born October 29, 1992... Son of James and Dawn Bryant... Has two siblings and is the cousin of current Dallas Cowboy receiver Dez Bryant... Majoring in social sciences.



A very speedy defensive back who made a significant impact on special teams in 2012 and will look for more playing time in the secondary as a sophomore.

2012: Saw time in 12 games, leading the team with 10 special teams tackles... Also made one defensive stop to give him 11 total stops... Had two tackles against Miami, West Virginia and Texas Tech, while he carded one in five other games.

HIGH SCHOOL: Rated the No. 14 player in the state of Kansas in 2010 by Rivals.com... A three-time all-league pick at both defensive back and running back... A two-time all-metro selection... Rushed for 2,700 yards and 36 touchdowns over his final two seasons... Also a state champion in track at 100m, 200m and 400m and a member of the state-champion basketball squad.

PERSONAL: Morgan Burns was born May 19, 1993... Son of Brad and Greta Burns.



A local product who was one of the top contributors on the scout team during his redshirt season... Is looking to contribute as both a wide receiver and on special teams in 2013.

2012: Redshirted.

HIGH SCHOOL: Helped Manhattan earn an 11-1 record in 2011... Named a First Team All-Centennial League pick as a senior... Captured all-state honors as a defensive back... Had 20 receptions for 327 yards, five touchdowns and a pair of interceptions... Also collected 216 rushing yards and three scores in 2011... Returned a punt 63 yards for a touchdown in the playoffs as a senior against Dodge City... Totaled two punt return scores on the year... Had 244 yards receiving in 2010 with three touchdowns... A two-year starter at both wide receiver and defensive back... Lettered three seasons for the Indians and compiled a 30-3 record during that time.

PERSONAL: Deante Burton was born July 12, 1994... Son of Morrison and Valentina Burton.



A talented place kicker who has developed since arriving in Manhattan in 2011... Competing for full-time kicking duties as a sophomore.

2012: Did not see any game action as a member of the squad.

2011: Redshirted.

HIGH SCHOOL: Played three years at Kapaun Mt. Carmel under head coach Dan Adelhart... An all-state selection by the Kansas Football Coaches Association, *Topeka Capital-Journal* and *Wichita Eagle* as a senior... Helped the Crusaders win three-straight district championships... Booted over 50 touchbacks and made 15 field goals... Also lettered four years in golf, earning all-city accolades from 2009-11 and all-state honors in 2010 and 2011... Held the low city scoring average and the second lowest round in Kansas state high school golf history with a 5-under par 67 in 2010... Was a four-year member on the superior honor roll and graduated cum laude.

PERSONAL: Jack Gregory Cantele was born July 1, 1992, in St. Louis, Mo... Son of John and Susan Cantele... Brother, Anthony, was a three-year kicker for the Wildcats... Majoring in civil engineering.





A big offensive lineman who will continue to develop and look to work his way into the playing rotation.

2012: Saw time against both Kansas and Texas Tech.


2011: Did not see any action as a member of the squad.

2010: Did not see any action as a member of the squad.

2009: Redshirted

HIGH SCHOOL: Named to the Missouri Football Coaches Association All-State First Team in Class 1... A first team all-region selection... Earned First Team SEMO South All-Conference honors... Averaged 13.0 points and 7.0 rebounds as a senior in basketball... Played for head coach David Gilmore... Valedictorian of his 2008 high school class

PERSONAL: Born on February 7, 1990... Son of William, Sr. and Betty Cooper... Majoring in life sciences.



A talented defensive back who redshirted in 2011 before playing in six games last year... Will be looked upon to make a push for a starting role.

2012: Appeared in six games, recording a tackle against Texas Tech.

COMMUNITY COLLEGE: Played in 10 games for national champion Blinn College in 2009... Recorded 37 tackles, including one for a loss... Had five interceptions and three fumble recoveries... Named to SWJCFC second-team on defense in 2010... Helped the Buccaneers to a 20-4 combined record in two seasons... Teammates with former K-State linebacker Justin Tuggle.

HIGH SCHOOL: Selected first-team all-district and honorable mention all-state during senior season at A&M Consolidated High School.... Led squad to a district title as a senior.

PERSONAL: Kip Daily was born December 30, 1990... Son of Andrew and Brenda Daily.



A hard-hitting linebacker who benefitted from a redshirt season... Will add depth at linebacker while providing a role on special teams.

2012: Redshirted.

HIGH SCHOOL: Led Carroll to an undefeated state championship in 2011... Had 176 tackles, including 115 solos, 10 sacks, six knockdowns, two forced fumble and two fumble recoveries... Named the Texas Class 5A Defensive Player of the Year by the Texas Sports Writers Association and Padilla Poll... Team captain and Defensive MVP in 2011 and also was named the Defensive MVP of the 2011 state title game... Earned 2011 first team all-state honors from Fox Sports, Old Coach and 5A Texas Football... Named all-area by the Dallas Morning News and Old Coach... Named one of the state's top recruits by the Fort Worth Star-Telegram, Dallas Morning News, Dave Campbell's Texas Football and Lemming... Totaled 308 tackles, 25 for a loss, and 14.0 sacks in his final two seasons... Led Carroll to a combined 37-6 record in three seasons... Also an academic all-state scholar and a member of the National Honor Society.

PERSONAL: Will Davis was born November 4, 1993... Son of Barry and Leigh Davis.



Will look to make a push along the defensive front after serving a reserve role and playing on special teams each of the last two years.

2012: Played in seven games, mainly on special teams... Was the up-man on kickoff returns, gaining 19 yards on two returns.

2011: Appeared in the first eight games of the season as a reserve defensive end and also some on special teams.

2010: Redshirted.

HIGH SCHOOL: A three-star rated prospect by Rivals..com and Scout.com, and the 10th-best player in the state of Kansas by Rivals... Ranked as the 46th-best weakside defensive end prospect in the nation by Rivals... Named to *PrepStar's* All-Region team... Played tight end and middle linebacker at Dodge City... Earned 2009 All-6A honors from the *Wichita Eagle, Topeka Capital-Journal* and the Kansas Football Coaches Association... Also an honorable mention all-state selection at tight end... Was named First Team All-Western Athletic Conference at linebacker as a senior... Led Dodge City to a 9-3 record and a berth in the second round of the 6A playoffs in 2009... Coached by Justin Burke... Also played baseball for the Red Demons.

PERSONAL: Laton Casper Dowling was born June 26, 1991... Son of Kelly and Roxanne Dowling... Majoring in secondary education.






A big offensive lineman who will continue to develop while backing up at one of the offensive guard positions.

2012: Redshirted.

HIGH SCHOOL: Named to the Old Coach Texas Top 100 list... Rated the No. 87 player in the state of Texas by Old Coach... First team all-district as a senior and honorable mentioned pick as a junior... Team captain as a junior and senior... Led the team in pancakes, averaging five per game... Four-year letterman... Earned a third-place finish at the regional power lifting meet... Also a team captain on the basketball team.

PERSONAL: Aderius Epps was born May 18, 1994... Son of Oscar and Belenthia Epps.





A former walk-on who earned a scholarship prior to his sophomore campaign... Saw significant time as a fifth defensive back and will look to push for more starting duties.

2012: Saw action in 13 games, including seven starts... Ranked third on the team in total tackles with 76... Registered a career-high nine tackles at lowa State... Matched that effort at West Virginia when he also tipped a pass that led to an interception... Came away with eight tackles, a forced fumble and a fumble recovery against Texas Tech... Had seven stops and two pass breakups against Oklahoma State... Also had seven tackles, including a sack, forced a fumble and batted away one pass against Texas... Carded six tackles against Oklahoma and Oregon, while he had five against Miami and Baylor... Picked off his first career pass against the Bears at the one-yard line.

2011: Recorded 11 tackles, including seven solo stops... Five of his tackles came against Kansas, while he had two stops against lowa State.

2010: Redshirted.

HIGH SCHOOL: Lettered for the Panthers and led team to a 9-3 record and a state runner-up finish as a junior... Picked off seven passes and recorded 65 tackles as a junior... Came back with five interceptions and 50 tackles as a senior... Participated in the inaugural Miami-Dade/Broward Public vs. Private All-Star Game in January of 2010.

PERSONAL: Randall Lemont Evans was born December 26, 1991, in Miami, Fla... Son of Sheldon Evans and Melissa Doctor... Majoring in sociology.

CAREER STATS - DEFENSE

| Year | G | UA | Α | Total | TFL | Yds | PD | FF | FR | |
|-------|----|----|----|-------|-----|-----|----|----|----|--|
| 2011 | 12 | 7 | 4 | 11 | 0.0 | 0 | 0 | 0 | 0 | |
| 2012 | 13 | 49 | 27 | 76 | 3.0 | 14 | 7 | 2 | 1 | |
| TOTAL | 25 | 56 | 31 | 87 | 3.0 | 14 | 7 | 2 | 1 | |

 $\label{eq:career-highs} \textbf{CAREER-HiGHS} - \textbf{Tackles: 9, at lowa State (10/13/12); Solos: 6, vs. Texas Tech (10/27/12); TFL: 1.0, three times; PD: 2, twice; INT: 1, at Baylor (11/17/12).$





A community-college transfer that joined the program prior to 2012... Gained significant playing experience as a reserve last year and is pushing for a starting nod in 2013.

2012: Played in nine games, finishing the year with seven tackles... Had two stops against Kansas and had one in five other games... Carded a half tackle for loss at TCU.

COMMUNITY COLLEGE: Played two years at Cerritos College... Registered 21 tackles, including nine for loss and six sacks as a sophomore in 2011... Also broke up two passes and recovered a fumble... Posted 20 tackles in 2010 with four TFLs and 1.5 sacks.

HIGH SCHOOL: Prepped at Dominguez High School in Compton, Calif., where he earned all-league honors as a senior... Finished with 45 tackles, nine sacks and an 86-yard interception return for a touchdown... Added two receiving touchdown on offense... Also played on the volleyball team

PERSONAL: Alauna Finau was born July 13, 1992, in Compton, Calif... Son of Sina and Leaura Finau... Older brother, John, signed at K-State, but played collegiately at New Mexico State... Cousin David Moala played at Arizona State.

CAREER STATS - DEFENSE

| Year | G | UA | Α | Total | TFL | Yds | PD | FF | FR | |
|-------|---|----|---|-------|-----|-----|----|----|----|--|
| 2012 | 9 | 4 | 3 | 7 | 0.5 | 1 | 0 | 0 | 0 | |
| TOTAL | 9 | 4 | 3 | 7 | 0.5 | 1 | 0 | 0 | 0 | |

CAREER-HIGHS - Tackles: 2, vs. Kansas (10/6/12); Solos: 2, vs. Kansas (10/6/12); TFL: 0.5, at TCU (11/10/12).



A former walk-on offensive lineman who has turned into a team leader... A two-time Rimington Trophy watch list honoree and team captain who has started all 26 games in his career, including the last 25 at center.

2012: A First Team All-Big 12 performer by the Associated Press and Phil Steele, while he was a second-team pick by the *San Antonio Express-News* and an honorable mention selection by the league's coaches... Also earned votes from the coaches for the offensive lineman of the year award... A Midseason All-Big 12 pick by Phil Steele.

2011: Named a 2011 First Team Freshman All-American and First Team Freshman All-Big 12 performer by Rivals.com, while he earned Second Team All-Big 12 honors from the *Kansas City Star* and honorable mention All-Big 12 accolades from the Associated Press... Was also a candidate for the Burlsworth Trophy, which honors the nation's top walk-on player... Started the season at right guard before starting at center the last 12 games... Helped the Wildcats average 193.7 rushing yards, which was 29th nationally.

 ${\bf 2010}$: Redshirted... Earned the team's 2010 Red Raider Award for being the top contributor on the scout team.

HIGH SCHOOL: Rated a two-star offensive lineman by Rivals.com... Lettered three seasons for the Andale Indians under head coach Gary O'Hair... Named the Ark Valley Chisholm Trail Offensive MVP in 2009... Earned first team all-state designations in 2008 and 2009... Led team to a state championship in 2007, a sub-state appearance in 2008 and a section runner-up finish in 2009... Chose to walk on at K-State over an offer from Ohio and interest from Kansas... Also lettered four years in wrestling, finishing second in state as a junior and winning state as a senior.

PERSONAL: Benjamin J Isaac Finney II was born October 26, 1991, in Wichita, Kan... Son of Christy Finney and the late J Finney... Majoring in pre-med.







A community-college transfer that enrolled in time for spring practices and will look to contribute immediately.

COMMUNITY COLLEGE: Helped lowa Western CC win its first NCJAA National Championship in 2012... Played outside linebacker and strong safety for the Reivers during his redshirt freshman year... Named to the All-Midwest Conference first team as a defensive back in 2012... Earned back-to-back Player of the Week honors for his performances against North Dakota SCS and Ellsworth CC... Recorded 62 tackles, including seven tackles for loss... Also tallied one forced fumble, one fumble recovery and five interceptions, two of which he returned for scores... Signed and redshirted at Dodge City CC in 2010 before deciding to play closer to home at IWCC.

HIGH SCHOOL: Led Omaha North High School to back-to-back district titles in 2008 and 2009... A three-year letterwinner for coach Larry Martin... An all-state, all-district and all-metro performer in 2010... Tallied over 100 tackles and 10 interceptions during his last two prep seasons.

PERSONAL: Travis Green was born August 15, 1993... Son of Troy Tyler and Roxanne Green... Majoring in sociology.

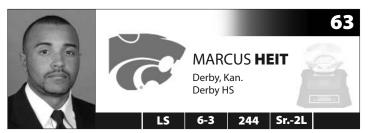


An athletic fullback from a football family who benefitted from a redshirt season... Will compete for a starting role.

2012: Redshirted.

HIGH SCHOOL: Prepped at Williamsville North, catching 53 passes for 762 yards and 11 touch-downs during his senior season of 2010... Had two passes for 90 yards... Recorded eight interceptions, returning two for touchdowns... Recovered two fumbles, returning one for an 85-yard touchdown... Recorded 43 solo tackles... Punted for a 35.8-yard average and handled all of the kicking duties... Named co-Offensive Player of the Year in Section VI Class AA North... Totaled 125 catches for 2,076 yards and 23 touchdowns during high school career.

PERSONAL: Glenn Gronkowski was born March 25, 1993... Son of Diane and Gordon Gronkowski... Brother of current NFL players Dan (Browns), Rob (Patriots), and Chris (Chargers) Gronkowski... Another brother, Gordie, played pro baseball in the Angels' organization... Majoring in business.



A Kansas product who returns after serving as the full-time long snapper each of the last two seasons.

2012: Saw action in 12 games... Was true on all 124 snaps.

2011: Played in 12 of 13 games and was perfect on all 128 snaps.

2010: Did not see any playing time as a member of the scout team.

2009: Redshirted

HIGH SCHOOL: A two-year letterwinner for Derby under coach Brandon Clark... Also lettered three years in track, participating in javelin and discuss.

PERSONAL: Marcus Woodside-Heit was born November 3, 1990, in Wichita, Kan... Son of Steven Woodside and Tracy Lynn Heit... Has one brother, Tristian... Majoring in social sciences.



A walk-on who became a major contributor on special teams in 2012.

2012: Appeared in 12 games, notching seven special teams tackles... Had two stops against Missouri State and Texas Tech and one apiece against Miami, Kansas and West Virginia.

2011: Did not see any game action.

2010: Redshirted.

HIGH SCHOOL: Lettered four years for the Goessel Bluebirds under head coach Justin Coup... A three-time all-league linebacker and tight end and a first team all-state linebacker in 2008 and 2009... Set the career tackle record at Goessel with 389 stops while forcing 18 fumbles and intercepting nine passes... Led team to four league championships, four district championships and two bi-district championships... Also lettered three years in basketball and four years in track.

PERSONAL: Weston Ross Hiebert was born May 6, 1992, in Newton, Kan... Son of Myron and Ann Hiebert... Has two brothers... Majoring in agricultural economics.







A big defensive lineman who will look to contribute in 2013 following a redshirt season.

2012: Redshirted.

HIGH SCHOOL: Had 60 tackles, including seven for loss and two sacks, in 2011 for Bowie... A first team All-District 4-5A selection.

PERSONAL: Demonte Q. Hood was born August 20, 1993... Son of Greg Perry and Shaquite Hood... Has two siblings.



A big offensive lineman who is looking to gain more playing time.

2012: Saw action against Miami.

2011: Redshirted.

HIGH SCHOOL: Named a Texas Top 20 offensive lineman by TexasFootball.com in 2009 as a senior... Named to the District 10-5A first-team as a senior... Named to *PrepStar*'s All-Region team... Also a second team academic all-state selection at Sachse High.

PERSONAL: Kason Kai Hostrup was born November 27, 1991... Son of Kris and Julie Hostrup... Majoring in entrepreneurship.

- #FAMILY





A very elusive running back who is looking to elevate his game even further after consecutive 900-plus yard rushing seasons... Enters the 2013 season 15 yards shy of 10th on K-State's career rushing yardage chart.

2012: Earned First Team All-Big 12 honors from the league's coaches, second-team accolades from Phil Steele and was an honorable mention pick by the Associated Press and ESPN.com... Ranked fourth in the Big 12 in rushing at 72.8 yards per game, while he was third in rushing touchdowns with 15... Became the school's 25th career 1,000-yard rusher in the season opener... Tied for eighth with seven career 100-yard rushing games and tied for 10th with his 15 rushing scores... Has started 23 of the team's last 25 games... Was a member of the initial Doak Walker Award watch list and was a Midseason All-Big 12 performer by Phil Steele and ESPN.com... Began the year carding 152 yards on 12 carries, including a 95-yard touchdown, against Missouri State... The 95-yard run was the second-longest in school history, the longest in stadium history and the longest in the Big 12 since 2009... Came back with another 100yard game by gaining 106 yards on 19 carries and one score against Miami... Rushed for 130 yards - including a long of 26 - and a touchdown on 17 carries at Oklahoma... Became first Wildcat with a 100-yard rushing game against the Sooners since Darren Sproles (2003)... Eclipsed the 100-yard mark against KU, rushing for 101 yards on only 10 carries with a career-high four touchdowns... His four scores were tied for the third most in a single game in school history, tied for the second most in the Big 12 and the third most nationally... Teamed with Collin Klein (116) for the first two 100-yard game since 2010... Registered two more touchdowns against Texas Tech... Rushed for three scores against Texas.

2011: Started 12 of the team's 13 games... Ranked seventh in the Big 12 in rushing with 970 yards on 200 carries with three touchdowns... Ranked third in school history in rushing yardage by a sophomore... Also caught 24 passes for 188 yards and a touchdown... Earned Midseason All-Big 12 accolades from Phil Steele... Began season by gaining 91 yards on 17 carries against

Eastern Kentucky... Tallied his first career 100-yard rushing game at Miami when he carded 166 yards on 18 carries, including his first career touchdown, which was the eventual gamewinner... Caught three passes for 47 yards and a touchdown against No. 15 Baylor... It was the first touchdown reception by a Wildcat running back in three years... Tallied his second career 100-yard game against Missouri when he totaled 126 yards... Rushed for 120 yards, including a game-winning 26-yard touchdown with less than four minutes remaining, against lowa State.

2010: Appeared in seven games... Set career highs in carries (5) and yards (19) at Kansas... Had a big day in the return game at Colorado when he returned six kicks for 111 yards, including a long of 26... That followed a three-return game for 61 yards at Missouri.

2009: Redshirted.


HIGH SCHOOL: Led a 12-2 team to the state quarterfinals his senior season... Named the 2008 Super Centex Offensive Player of the Year and first team all-state from the Associated Press and the Texas Sports Writers Association after rushing for 2,853 yards and 41 touchdowns as a senior.... A member of the *Waco Tribune Herald* Texas Top 100 list... Named Waco Midway's Most Valuable Player in 2007 and 2008... Named the 2007 and 2008 District 16-4A Offensive Player of the Year... Ranked No. 33 in the Lone Star Recruiting's Texas Top 100 and the No. 4 running back in Texas... Broke the Waco city single-season rushing record of 2,524 held by former University High and NFL Pro Bowler LaDainian Tomlinson... Rushed for 1,747 yards and 22 touchdowns as a junior in 2007 en route to Super Centex Newcomer of the Year honors... A three-star prospect by Rivals.

PERSONAL: John Hubert was born on February 24, 1991... Son of Jabbar Lindsey and Tamara Hubert... Cousin of Perrish Cox, former defensive back at Oklahoma State.


CAREER STATS - RUSHING

| Year | G | Rush | Yds | Avg. | TD | Long | |
|-------|----|------|------|------|----|------|--|
| 2010 | 7 | 12 | 30 | 2.3 | 0 | 6 | |
| 2011 | 13 | 200 | 970 | 4.8 | 3 | 47 | |
| 2012 | 13 | 189 | 947 | 5.0 | 15 | 95 | |
| TOTAL | 33 | 401 | 1945 | 4.9 | 18 | 95 | |

CAREER-HIGHS - Rushes: 26, vs. Missouri (10/8/11); Yards: 166, at Miami (9/24/11); TD: 4, vs. Kansas (10/6/12); Long Rush: 95, vs. Missouri State (9/1/12).



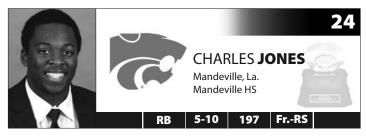




An athletic defensive back who enrolled last semester and participated in spring drills... Will compete for immediate playing time at one of the cornerback positions.

COMMUNITY COLLEGE: Helped College of San Mateo to a 7-4 finish in 2012... Registered nine interceptions during his two years at CSM... Earned all-conference honors at defensive back in 2011.

HIGH SCHOOL: Prepped at Terra Nova High School in Daly City, Calif.



A versatile athlete who redshirted during the 2012 season... Will add depth to the running back position and look to contribute on special teams.

2012: Redshirted.

HIGH SCHOOL: A three-year starter for head coach Guy Lecompte at Mandeville High School... Rushed for 1,767 yards and 22 touchdowns while hauling in 31 passes for 321 yards during his senior season... An honorable mention all-state pick by the Louisiana Sports Writers Association... Named the New Orleans Player of the Week following a 213-yard performance against Parkway... Accounted for nearly 700 yards from scrimmage and eight touchdowns as a junior.

PERSONAL: Charles Jones was born January 20, 1994... Son of Charles and Zondra Jones.



A speedy wide receiver who orignally signed with K-State out of high school in 2012 and enrolled in time for spring drills.

HIGH SCHOOL: Recorded just over 1,000 all-purpose yards and scored 16 touchdowns en route to all-district honors as a junior at Evangel Christian... Had 43 receptions for 728 receiving yards with six touchdowns as a senior... Also averaged 24.0 yards on eight kick returns in 2011... Evangel advanced to the Louisiana 2A State Semifinals in 2011.

PERSONAL: Judah Jones was born November 14, 1993... Son of Dewitt and Kim Jones... Plays the drums for the highly-successful family Christian Gospel band, forever JONES... His parents formed the band with their five children... The band was nominated for two Grammy Awards in 2011... Plans on majoring in business.



A tough young player who switched from defensive end to wide receiver prior to his redshirt freshman year... Will look to gain more playing time at receiver while contributing on special teams

2012: Saw action in nine games.

2011: Redshirted.

HIGH SCHOOL: A First Team All-State 4A selection at safety by the *Denver Post* as a senior in 2009 at Loveland... Caught 47 passes for 853 yards and 13 touchdowns as a tight end in 2009, while he collected 113 tackles and five picks on defense... Was also an all-conference tight end and a two-year team captain... Earned all-conference accolades at quarterback as a junior.

PERSONAL: Kyle Edward Klein was born October 25, 1991... Son of Doug and Kelly Klein... Older brother, Collin, played quarterback at K-State... Plans on majoring in industrial engineering.

80 — #FAMILY





A backup as a sophomore that will look to take over the full-time punting duties in 2013.

2012: Punted four times for 157 yards in the season opener against Missouri State.

2011: Redshirted.

2010 (Missouri Southern): Punted 48 times for a 37.5-yard average, including a long of 80 yards, in 2010... Saw 10 of his punts downed inside the 20 yard line... Redshirted the 2009 season.

HIGH SCHOOL: A three-sport athlete at Kearney High School... Lettered three years in both football and powerlifting, and two years in track... Set the school record for longest punt (70 yards) his senior season... A three-time first team all-conference and all-district, a two-time all-metro, All-Northland and all-state punter... Was also a two-time all-conference running back and was the starting fullback in the MO-KAN All-Star game... Helped guide the Bulldogs to a football record of 11-2 and a quarterfinal finish his junior year and a 13-1 record and state semi-finalist finish senior year... Also two-time NASA Powerlifting National Outstanding Lifter... Won two powerlifting national championships.

PERSONAL: Mark Krause II was born February 11, 1991, in Kansas City, Mo... Son of Mark Krause and Stephanie Gordon... Has six siblings, Zack, Britten, Hunter, Breanna, Buster, and Angelina... Father played football for at Central Missouri in 1989... Majoring in social sciences.



A quality athlete who shined on the scout team during his redshirt season... Will be in the mix to play at running back and on special teams.

2012: Redshirted... Earned the team's Red Raider Award as the top contributor on the scout team.

HIGH SCHOOL: Was ranked as the eighth-best running back in Texas by the *Houston Chronicle* while prepping at Cypress Lake... Also named to the newspaper's Texas Top 100 list... Rushed for 500 yards rushing and five touchdowns in a three-game stretch during the 2011 season... Was named the school's MVP as a sophomore in track... Member of the district qualifying 4x100 meter relay team as a sophomore

PERSONAL: Jarvis Leverett was born April 21, 1994... Son of Pearline Williams... A sociology major.



A hard-working offensive lineman who walked on prior to the 2010 season... Has worked his way up the depth chart along the offensive line and also played on special teams.

2012: Saw action in five games as both a reserve offensive lineman and on special teams... Recovered a fumble on a punt against Texas... Also played against Missouri State, Miami, Kansas and Texas Tech.

2011: Saw time in the lowa State game.

2010: Redshirted.

HIGH SCHOOL: Lettered three years for the Grain Valley Eagles under head coach Forrest Rovello... Earned first team all-state honors from the Associated Press and was a second team all-state pick by the Missouri Football Coaches Association... Also named all-conference as a sophomore, junior and senior... Led team to the state semifinals and a 12-1 record as a sophomore... Also lettered four years in track and two years in basketball.

PERSONAL: Drew Curry Liddle was born January 30, 1992, in Kansas City, Mo... Son of Kirk and Michelle Liddle... Majoring in political science.





A quick and athlete all-purpose player who is a dynamic kickoff returner and a threat at wide receiver... Enters his junior campaign with a 33.8-yard average and four kickoff return touchdowns to rank second in school and Big 12 history in each category... His career kickoff-return yardage of 1,096 ranks fourth in school history, while he ranks fifth in school history with 106.7 all-purpose yards per game... Voted a team captain for the 2013 season.

2012: Earned Second Team All-Big 12 honors as an all-purpose player by the Associated Press, while he was an honorable mention selection at wide receiver by both the league's coaches and the Associated Press... Also earned votes from the coaches as the Big 12 Special Teams Player of the Year... A member of the initial Walter Camp Player of the Year Award watch list who was named an honorable mention All-American as a kick returner by Sports Illustrated... A First Team All-Big 12 kick returner by ESPN.com and Phil Steele... A Midseason All-American as a kick returner by Phil Steele and All-Big 12 selection by CBSSports.com... Also a Midseason All-Big 12 kick returner by ESPN.com and a Second Team Academic All-Big 12 performer... Started 11 games at receiver, ranking second on the team with 44 receptions for 687 yards and a team-high tying four touchdowns... Ranked fifth in school history in receptions (44) and yards (687) among sophomores... Had a career night offensively at West Virginia, setting career marks in receptions (9), yards (194) and receiving touchdowns (2)... His 194 yards were the fifth-most in school history and the most by a sophomore receiver in school history... Caught five passes for 75 yards against Oklahoma State while returning two kickoffs for 127 yards, including a 100-yard touchdown return... It was his second-career 100-yard kickoff return, becoming the first player in school history to accomplish the feat... Returned two kickoffs for 119 yards against North Texas, including a 96-yard touchdown... Caught two passes against Texas for 73 yards, including a 55-yard touchdown catch... Hauled in a 34-yard touchdown pass against Kansas while returning two kickoffs for a 25-yard average... Led team with seven receptions for 62 yards against Texas Tech... Hauled in three passes for 57 yards against Miami, including a 44-yarder... Made two catches for 55 yards at lowa State... Caught four passes for 37 yards and returned a kickoff 22 yards at Oklahoma.

2011: Named a First Team Walter Camp All-American as a kickoff returner, the lone true freshman on the team... Also earned Second Team All-America accolades from Sports Illustrated and Rivals.com, while he earned honorable mention honors from CBSSports.com... Named the Big 12 Offensive Freshman of the Year, a Second Team All-Big 12 kick returner and received votes for the Big 12 Special Teams Player of the Year Award by the league's coaches... Also a Second Team All-Big 12 performer as an all-purpose player by the Associated Press... Earned First Team All-Big 12 honors from ESPN.com, the Kansas City Star and Fort Worth Star-Telegram... Named a First Team Freshman All-American by Sporting News and earned second-team honors from Rivals... Set the Big 12 and K-State single-season record for kickoff-return average at 35.2 yards per return, a mark that would have led the nation had he met the required minimum of games played... One of 10 players nationally with at least two kickoff return touchdowns and is the first player in school history to return one for a score in consecutive games as he did so at Texas Tech and Kansas... His return against the Red Raiders went 100 yards, which tied the school record, as he earned Big 12 Special Teams Player of the Week honors... Totaled 563 kickoff-return yards to rank sixth in school history... Tallied 315 allpurpose yards (84 rush, 32 rec., 6 punt ret., 193 kick ret.) at No. 3 Oklahoma State, a mark that was 15th nationally, as he earned his second Big 12 Special Teams Player of the Week accolade... Made six starts at wide receiver... Hauled in a 20-yard touchdown pass at Miami... Caught a five passes for 110 yards - both career highs - at Kansas... Also caught a touchdown pass against the Jayhawks to go along with his 97-yard touchdown on the second-half opening kickoff.

HIGH SCHOOL: Named to the *Tulsa World* All-Metro Team... Named to *PrepStar* magazine's All-Midlands Region team... Named to the All-State First-Team Football Team by the *Tulsa World*... Caught 42 passes for 765 yards and 13 touchdowns his senior season... Also had 54 tackles and six interceptions on defense... Led Booker T. Washington to a 13-1 record and a win in the 5A state title game... Had 279 receiving yards and three touchdowns as a junior... On defense, he recorded 29 tackles, two interceptions and four pass deflections on defense... Teammates with current Wildcats Dante Barnett and Kennan Taylor.

PERSONAL: Tyler Lockett was born September 28, 1992... Son of Kevin Lockett and Nicole Edwards... Father (Kevin) and uncle (Aaron) both played at Kansas State... Kevin, K-State's all-time leading receiver, caught 217 passes for 3,032 yards while playing for Bill Snyder in the mid-1990s... Aaron caught 137 passes for 2,400 yards - fourth on the all-time list - and ranks second in career punt-return yardage... Majoring in management.

CAREER STATISTICS - RECEIVING


| Year | G | Rec | Yds | TD | Lg | Avg/C | |
|-------|----|-----|-----|----|----|-------|--|
| 2011 | 9 | 18 | 246 | 3 | 48 | 13.7 | |
| 2012 | 13 | 44 | 687 | 4 | 55 | 15.6 | |
| TOTAL | 22 | 62 | 933 | 7 | 55 | 15.0 | |

CAREER-HIGHS - Catches: 9, at West Virginia (10/20/12); Yards: 194, at West Virginia (10/20/12); Long Catch: 55, vs. Texas (12/1/12); TD: 2, at West Virginia (10/20/12).

CAREER STATISTICS - KICKOFF RETURNS

| Year | G | Rec | Yds | TD | Lg | Avg/C | |
|-------|----|-----|------|----|-----|-------|--|
| 2011 | 9 | 16 | 563 | 2 | 100 | 35.2 | |
| 2012 | 13 | 21 | 688 | 2 | 100 | 32.8 | |
| TOTAL | 22 | 37 | 1251 | 4 | 100 | 33.8 | |

CAREER-HIGHS - Returns: 6, at Oklahoma State (11/5/11); Yards: 193, at Oklahoma State (11/5/11); Long Return: 100, twice; TD: 1, four times.







A big offensive lineman that was a mainstay on the line in 2012... Was a dominant performer who went on to earn All-Big 12 accolades.

2012: Started all 13 games... Earned first-team honors from the league's coaches and second-team accolades from the Associated Press and Phil Steele.

2011: Appeared in 12 games as a reserve offensive lineman both on offense and on special teams

2010: Appeared in 12 games as a reserve offensive lineman both on offense and on special teams

2009: Redshirted.

HIGH SCHOOL: A two-star prospect by Rivals.com... A three-year starter who helped the Cougars clinch consecutive district championships in 2007 and 2008... Earned first team all-district honors and was named the outstanding offensive lineman of the year... Invited to play in the Crescent City and Sportsman Paradise All-Star Games... Named second team all-district as a junior in 2007... Was named to the school's honor roll.

PERSONAL: Born on July 18, 1991... Son of the late Cornelius Lucas III and Priscilla Jones... A marketing major.



A talented place kicker who graduated high school early and enrolled in time for spring practices.

HIGH SCHOOL: Connected on 7-of-12 field goals as a senior, including a school-record 52-yarder... Selected to play on Team USA in the 2013 U19 International Bowl... Won the Dallas Kicking Camp's Golden Boot award in 2011.

PERSONAL: Matthew McCrane was born on September 8, 1994... Son of Steven and Lori McCrane.





A fearless and strong linebacker who will continue to develop and look to break into the playing rotation while contributing on special teams.

2012: Did not see any playing tim as a member of the scout team.

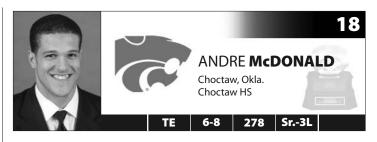
2011: Played against Oklahoma and at Oklahoma State.

2010: Redshirted.

HIGH SCHOOL: Led Guyer to the Class 4A Division I state semifinals in 2008... Named a Top-50 linebacker by the *Dallas Morning News*.

PERSONAL: William Cody Marley was born October 2, 1990... Son of Tammie and Steve Marley... Majoring in social sciences.





A big and physical tight end who is solid in run blocking and will battle for starting duties as a senior.

2012: Appeared in nine games but did not record any statistics.

2011: Played in 12 games, including starts against Missouri, Oklahoma State and Texas A&M... Began the season with a 15-yard reception against Kent State and a career-long 34-yard catch at Miami... Also hauled in one pass for 18 yard against Missouri... Recorded a 15-yard reception against both Oklahoma State and Texas A&M... Hauled in a three-yard touchdown with under a minute left before halftime in the Cotton Bowl.

2010: Saw time in all 13 games, while earning the start against UCF... Recorded the first two catches of his career against the Knights for 23 yards, including an 18-yarder... Caught a 29-yard touchdown reception at Kansas... Also had a two-reception game at Colorado for 24 yards, while also hauling in a two-point conversion.

2009: Redshirted.

HIGH SCHOOL: Lettered three seasons at tight end for the Yellow Jackets... Also lettered one season in basketball and three seasons in baseball.

PERSONAL: Born December 19, 1990... Son of Andre and Robin McDonald... Pursuing a degree in social sciences.

CAREER STATISTICS - RECEIVING

| Year | G | Rec | Yds | TD | Lg | Avg/C | |
|-------|----|-----|-----|----|----|-------|--|
| 2010 | 13 | 5 | 76 | 1 | 29 | 15.2 | |
| 2011 | 12 | 9 | 136 | 1 | 34 | 16.6 | |
| TOTAL | 25 | 14 | 212 | 2 | 34 | 16.1 | |

CAREER-HIGHS - Catches: 2, three times; Yards: 34, at Miami (9/24/11); Long Catch: 34, at Miami (9/24/11); TD: 1, twice.



A talented athlete who came to K-State has a defensive back but has transitioned to wide receiver... Made one start last year and will look to earn a starting role as a senior.

2012: Played in 12 games, including a start at Baylor... Hauled in four passes for 40 yards with one touchdown... Caught one pass for 11 yards at lowa State and one for 10 yards at West Virginia... Recorded two catches for 19 yards and his first career touchdown at Baylor.

2011: Saw an increased role as the season progressed, playing in the final four games and starting the regular-season finale... Had four catches for 54 yards on the season... Recorded one catch for 11 yards against Kent State and grabbed one pass for 21 yards against lowa State... His reception against the Cyclones helped set up a game-winning touchdown... Also hauled in two passes for 22 yards in the Cotton Bowl against Arkansas.

2010: Redshirted as he moved from defensive back to wide receiver.

2009: Saw playing time in four games as a true freshman... Totaled four tackles on the season, all of which came against Texas Tech... Tallied first career interception against Texas A&M.

HIGH SCHOOL: A three-star prospect, the 90th-best safety and the 38th-best player in Louisiana by Rivals.com... Lettered three seasons for the Chargers, playing defensive back, quarterback, wide receiver and handling the kicking duties... Totaled over 150 tackles and eight interceptions... Also played receiver where he caught 53 receptions for 840 yards and 13 touchdowns... Earned all-district honors as a junior and senior and was selected to play in the inaugural All-Louisiana Paradise Bowl All-Star Game.

PERSONAL: Born November 13, 1990... Parents are Paul and Kathy Miller... A sociology/criminology major.

CAREER STATISTICS - RECEIVING

| Year | G | Rec | Yds | TD | Lg | Avg/C | |
|-------|----|-----|-----|----|----|-------|--|
| 2011 | 6 | 4 | 54 | 0 | 21 | 13.5 | |
| 2012 | 12 | 4 | 40 | 1 | 11 | 10.0 | |
| TOTAL | 22 | 8 | 94 | 1 | 21 | 11.8 | |

CAREER-HIGHS - Catches: 2, twice; Yards: 22, at Baylor (11/17/12); Long Catch: 21, vs. lowa State (12/3/11); TD: 1, at Baylor (11/17/12).



A physical linebacker who saw time on special teams as a true freshman... Will battle for starting duties in 2013.

2012: Played in 10 games... Had four tackles, including two against Kansas when he also forced a fumble on a Jayhawk kickoff return... Also had stops against North Texas and Oregon.

HIGH SCHOOL: Helped lead Skyline to a 9-3 overall record (7-0 league) during the 2010 season... Two-time all-district pick... Named one of the Top 100 players in the state of Texas prior to senior season... Teammate of current Wildcat Marquel Bryant.

PERSONAL: Charmeachealle Moore was born January 30, 1993... Son of Mike and Shannon Moore... Majoring in family studies.





A Kansas product who walked on prior to the 2010 season... Has been used as a pass-rush defensive lineman the last two years and will continue to expand his role along the defensive front

2012: Played in all 13 games... Finished the season with 14 tackles and two sacks... Also had six pass break-ups and recovered two fumbles... Registered his first career full sack for an 11-yard loss against North Texas and came back with a career-high three tackles at Oklahoma... Made two tackles and recovered a fumble against both Miami and Kansas... Carded two tackles, including a sack, and broke up a pass against Texas Tech... Batted away two other passes against Texas.

2011: Played in all 13 games... Recorded a half-sack against Eastern Kentucky and a solo stop against lowa State... Also broke up a pass against Texas A&M and recovered a fumble in the Cotton Bowl.

2010: Redshirted.

HIGH SCHOOL: Lettered at St. Thomas Aquinas under head coach Mike Thomas... Was named the Eastern Kansas League Defensive Player of the Year, as well as the Kansas City Metro Defensive Player of the Year... Was a first team all-state honoree as he led the Saints to a 9-2 record and a state runner-up finish... Also lettered in basketball and track.

PERSONAL: Ryan K Mueller was born April 30, 1991, in Morristown, N.J... Son of Steve and Valerie Mueller... Has two siblings... Plans to major in horticulture.

CAREER STATS - DEFENSE

| Year | G | UA | Α | Total | TFL | Yds | PD | FF | FR | |
|-------|----|----|---|-------|-----|-----|----|----|----|--|
| 2011 | 13 | 2 | 1 | 3 | 0.5 | 2 | 1 | 0 | 1 | |
| 2012 | 13 | 12 | 2 | 14 | 3.0 | 14 | 6 | 0 | 2 | |
| TOTAL | 26 | 14 | 3 | 17 | 3.5 | 16 | 7 | 0 | 3 | |

 $\label{eq:career-HigHS} \textbf{CAREER-HiGHS} - \textbf{Tackles: } 3, \textbf{at Oklahoma (9/22/12); Solos: } 3, \textbf{at Oklahoma (9/22/12); TFL: } 1.0, \\ \textbf{twice; Sacks: } 1.0, \textbf{twice.}$



Former community-college transfer who was one of the top players at his position in the nation last season... Will compete immediately for a starting role.

COMMUNITY COLLEGE: Helped IWCC win its first NCJAA National Championship in 2012... Earned First Team All-American honors as a defensive lineman... Was a Midwest Football Conference (MFC) first team all-conference pick as a sophomore... Ranked as the 53rd-best community-college player in the nation by Rivals.com... Tallied 36 tackles, four and a half sacks and one interception for a touchdown during his second season at IWCC... Named an Honorable Mention Region XI honoree as a freshman in 2011... Recorded 45 tackles and six sacks as a freshman in 2011.

HIGH SCHOOL: Played linebacker at Lincoln East High School.

PERSONAL: Devon Nash was born on February 15, 1992... Has a three-year old son, August.



A hard-nosed player who has contributed on special teams each of the last two years while backing up at fullback... Will compete for a starting role in 2013.

2012: Appeared in 13 games on special teams and as a reserve fullback.

2011: Played in the final 12 games, mainly on special teams.

2010: Redshirted.

HIGH SCHOOL: Prepped at Quinter High School under head coach Greg Woolf... Was a two time all-state pick as a fullback, while he also recorded 250 career tackles and 22 sacks on defense... Led team to a 12-1 record and a state championship as a senior... Also lettered four years in basketball and track, and three years in baseball.

PERSONAL: Zach W. Nemechek was born August 20, 1992, in Quinter, Kan... Son of Victor and Pam Nemechek... Has three siblings... Is related to former football players Grant and Tracey Wistrom... An Eagle Scout who is majoring in life sciences.






A big defensive lineman who was a reserve defensive tackle in 2012... Look compete for a starting role as a senior.

2012: Played in four games, recording a tackle against Miami.

COMMUNITY COLLEGE: Helped lead Butler to a combined 22-2 record in 2010 and 2011... Collected 43 tackles and five sacks en route to 2011 all-conference honors... Also tallied 21 tackles in 2010.

HIGH SCHOOL: Combined for 216 tackles, including 83 as a senior, in three seasons at Wichita East... Collected 11 sacks as a senior and 16.5 for his career... Named an all-city performer in 2007, 2008 and 2009... Played fullback and defensive tackle... Teammate of former Wildcat Arthur Brown... Also lettered in basketball.

PERSONAL: Chaquil Reed was born December 4, 1991... Grandson of Israel and Nancy Reed... Cousin, Kamerion Wimbley, plays for the Tennessee Titans.





A shifty and elusive back that will compete for playing time as he continues to develop.

2012: Played in three games, totaling 25 yards on six carries... Rushed three times for 20 yards, including a long of nine yards, against Miami... Collected three yards at West Virginia and carried once for two yards against Texas Tech.

2011: Did not see any action as a member of the squad.

2010: Redshirted.

HIGH SCHOOL: Tabbed a four-star prospect and the 18th-best running back in the nation by Rivals.com... Rushed for a Wichita City League season-high 1,720 yards as a senior and for nearly 5,000 yards in his career at Northwest... Was an All-City League selection at running back in 2009 and was named a First Team All-6A running back by the *Topeka Capital-Journal* and *Wichita Eagle*... Also earned Top-11 honors at running back and was an All-Metro selection as a junior and senior by the *Wichita Eagle*... Named to *PrepStar*'s All-Region team... Selected to play in the 2010 Kansas Shrine Bowl... Played with former Wildcat Chris Harper.

PERSONAL: Henry DeMarcus Robinson was born October 29, 1991... Son of Roy and Linda Johnson... Majoring in sociology.



A talented offensive lineman who earned a starting nod after transferring from the community-college ranks.


2012: Played in all 13 games, earning 10 starts en route to honorable mention All-Big 12 honors by the Associated Press.

COMMUNITY COLLEGE: Rated as the No. 23 junior college player in the country by Rivals.com while playing at Navarro... Considered by many the top pass-blocker among available junior college offensive linemen... Led Navarro to a 21-3 record in two seasons, including a national title in 2010 and a No. 5 national ranking in 2011... Navarro had the No. 5 ranked passing offense with Rooks on the line in 2011.

HIGH SCHOOL: Prepped at Woodlawn High School in Randallstown, Md.

PERSONAL: Tavon Rooks was born May 10, 1990... Son of Stephanie Kees... Pursuing a degree in social sciences.







A shifty and elusive back that will compete for playing time.

2012: Saw playing time in three games, rushing four times for nine yards... Had one carry for two yards against Missouri State before rushing three times for seven yards against Miami.

2011: Appeared in four games, gaining 35 yards on nine carries... Carried five times for 29 yards, including a long of 11, against Kent State... Also rushed three times for five yards at Miami.

2010: Saw action in the Texas game, but did not record any statistics.

HIGH SCHOOL: Prepped at Miami Springs High School... A 2006 All-Dade 6A-4A honorable mention pick at running back by the *Miami Herald*.

PERSONAL: Robert Lee Rose was born February 21, 1989, in Miami, Fla... Son of Robert and Evelyn Rose... Has one sister... Majoring in social sciences.

| CARE | EFD (| 2117 | - RUSHII | AIC. |
|------|-------|------|----------|------|
| | | | | |

| Year | G | Rush | Yds | Avg. | TD | Long |
|-------|---|------|-----|------|----|------|
| 2011 | 4 | 9 | 35 | 3.0 | 0 | 11 |
| 2012 | 3 | 4 | 9 | 2.2 | 0 | 4 |
| ΤΠΤΔΙ | 8 | 13 | 44 | 3.4 | Λ | 11 |

CAREER-HIGHS - Rushes: 5, vs. Kent State (9/17/11); Yards: 29, vs. Kent State (9/17/11); Long Rush: 11, vs. Kent State (9/17/11).



An athletic quarterback who shined in late-game duty during his redshirt freshman campaign... Looking to take over starting duties as a sophomore.

2012: Saw action in eight games following a redshirt season... Rushed for 235 and three touchdowns on 32 carries, while he went 6-for-8 for 55 yards through the air... Recorded the most rushing yards by a freshman quarterback in school history, while his rushing yardage total was fourth among all freshmen in K-State history... Began his career on fire against Missouri State as he rushed three times for 61 yards, including a 46-yard touchdown... Rushed three times for 47 yards and two more scores against Miami... Teamed with Collin Klein (3) to have two quarterbacks rush for multiple touchdowns in a single game under Bill Snyder... Gained 19 yards on four rushes against North Texas... Set career-highs in carries (10) and yards (67) against Kansas... Rushed twice for four yards at West Virginia and went 1-for-2 for 10 yards passing... Saw the most extensive action of his career against Oklahoma State, rushing seven times for 20 yards and going 5-of-6 for 45 yards in the air.

2011: Redshirted.

HIGH SCHOOL: Named to the Large Schools New Orleans All-Metro football First-Team by *The Times-Picayune*... Named to *PrepStar* magazine's All-Southeast Region team... Named the Offensive Player of the Year by *The Times-Picayune*... Named Honorable Mention Class 4A All-State by 2theadvocate.com... A member of *The Times-Picayune*'s Blue Chip list... One of the New Orleans metro area's most versatile athletes... Played quarterback, running back and wide receiver, as well as punter and kick returner... Led Salmen to a No. 1 state ranking in Class 4A for eight straight weeks... Passed for 577 yards and seven touchdowns as a senior, while he also rushed for 579 yards and nine scores on 56 carries and caught 21 passes for 518 yards and nine touchdowns... Totaled over 3,000 all-purpose yards as a senior.

PERSONAL: Daniel Sams was born October 1, 1992... Son of Sherrell and John Griffin.

CAREER STATS - PASSING

| Year | G | Att | Comp | Int | Pct | Yds | TD | Long | Effic |
|-------|---|-----|------|-----|------|-----|----|------|-------|
| 2012 | 8 | 8 | 6 | 0 | 75.0 | 55 | 0 | 19 | 132.8 |
| TOTAL | 8 | 8 | 6 | 0 | 75.0 | 55 | 0 | 19 | 132.8 |

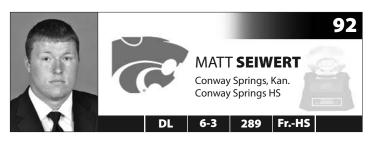
CAREER-HIGHS - Att: 6, vs. Oklahoma State (11/3/12); Comp: 5, vs. Oklahoma State (11/3/12); Yards: 45, vs. Oklahoma State (11/3/12); Long Pass: 19, vs. Oklahoma State (11/3/12).

CAREER STATS - RUSHING

| Year | G | Rush | Yds | Avg. | TD | Long |
|-------|---|------|-----|------|----|------|
| 2012 | 8 | 32 | 235 | 7.3 | 3 | 46 |
| TOTAL | 8 | 32 | 235 | 7.3 | 3 | 46 |

CAREER-HIGHS - Rushes: 10, vs. Kansas (10/6/12); Yards: 67, vs. Kansas (10/6/12); TD: 2, vs. Miami (10/6/12); Long Rush: 46, vs. Missouri State (9/1/12).






An athletic defensive lineman who played linebacker in high school... Enrolled last semester and participated in spring practices.

HIGH SCHOOL: Originally signed with K-State out of high school in 2012 out of Conway Springs... Made the *Topeka Capital Journal*'s Top 11 and was also an all-class pick... A 2011 *MaxPreps* All-American... A First Team All-Central Plains League pick on offense and defense... Named Co-Defensive MVP for the Central Plains League... Helped Conway Springs win the 2011 3A State Championship with four tackles, including one for a loss, and a fumble recovery... Led Conway Springs to a combined 38-4 record and two state titles in three seasons... Also earned all-league and all-state honors in basketball and javelin (187 feet).

PERSONAL: Matt Seiwert was born September 5, 1993... Son of David and Mary Seiwert... Brother, Darin, played football for K-State... Majoring in agribusiness.





A good athlete who has been a regular in the rotation at wide receiver over the last two years while also contributing on special teams.

2012: Saw action in 11 games as both a receiver and on special teams... Earned starts in the season opener against Missouri State and at Iowa State... Also made four special teams tackles... Made one catch for 20 yards against Missouri State before hauling in his first-career touchdown reception, a 27-yarder against Miami... Came back with two catches against North Texas... Caught one pass for nine yards against Oklahoma State and another for eight yards at TCU... Earned First Team Academic All-Big 12 honors.

2011: Played in 11 games as a true freshman... Collected four catches for 43 yards while also tallying five special teams tackles... Made two catches for 33 yards against Texas A&M, including a key 27-yarder on third down in the fourth quarter... Hauled in his first career pass against Kent State and grabbed another receptions at Oklahoma State... Earned First Team Academic All-Big 12 honors.

HIGH SCHOOL: Rated the 14th-best prospect in the state of Kansas by Rivals.com in 2009... Named a First-Team All-State 4A defensive back by the *Topeka Capital-Journal, Wichita Eagle* and Kansas Football Coaches Association as a senior... Also earned All-North Central Kansas League honors as a quarterback and defensive back in 2009... Totaled over 2,500 rushing yards, 1,500 receiving yards and 300 tackles during his high school career... Selected to play in the 2010 Kansas Shine Bowl... Led Abilene to two league championships... Teammates with current Wildcat Cody Whitehair.

PERSONAL: Curry Sexton was born August 16, 1991... Son of Ted and Jan Sexton... Younger brother, Collin, is a redshirt freshman wide receiver at K-State... Also has an older sister, Sadie... Majoring in marketing... Turned down an appointment to Harvard to play football at K-State.

CAREER STATISTICS - RECEIVING

| Year | G | Rec | Yds | TD | Lg | Avg/C | |
|-------|----|-----|-----|----|----|-------|--|
| 2011 | 11 | 4 | 43 | 0 | 27 | 10.8 | |
| 2012 | 10 | 7 | 75 | 1 | 27 | 10.7 | |
| TOTAL | 21 | 11 | 118 | 1 | 27 | 10.7 | |

CAREER-HIGHS - Catches: 2, twice; Yards: 33, vs. Texas A&M (11/12/11); TD: 1, vs. Miami (9/8/12); Long Catch: 27, twice.

88 — #FAMILY





An experienced linebacker who will provide leadership at the position and also play a crucial role on special teams... Redshirted last season to improve linebacker depth for 2013... Voted a team captain.

2012: Redshirted.

2011: Saw time in 12 games on special teams and as a backup linebacker... Registered tackles against Kent State and Kansas.

2010: Appeared in 12 games, including four starts... Totaled 47 tackles with two sacks... Was stellar against UCF as he tallied team-high 13 tackles and his first career sack... Came back with six stops and another sack against Nebraska... Had another double-digit tackle contest against Texas when he made 10 stops... Also made five tackles against both Missouri State and lowa State.

 ${\bf 2009:}$ Saw action in eight games... Tallied unassisted tackles against Louisiana, UCLA and Texas A&M.


HIGH SCHOOL: Three-star rated prospect by Rivals.com and Scout.com... Named one of the top 100 players in Texas by Rivals.com... Rated as the No. 22 middle linebacker in the nation by Scout.com... Named to the preseason Touchdown Club All-Greater Houston team... Also named to the *PrepStar* All-Region team... Missed most of senior season at Elkins High after an ACL injury in the second game of the season... Collected 25 tackles and two sacks in the first two games of the season... Set the record for tackles for the Knights when he recorded 124, including 11 for loss and five sacks during junior season... Also nabbed an interception and recovered two fumbles... Had 58 tackles and an interception during sophomore season... Also excelled in the classroom as he was named to the National Society of High School Scholars and Randy Rodgers' First Team Academic All-State team

PERSONAL: Blake Slaughter was born March 14, 1990... Parents are Ava and Steve Slaughter... Majoring in business management.

CAREER STATS - DEFENSE

| Year | G | UA | Α | Total | TFL | Yds | PD | FF | FR | |
|-------|----|----|----|-------|-----|-----|----|----|----|--|
| 2009 | 9 | 3 | 0 | 3 | 0.0 | 0 | 0 | 0 | 0 | |
| 2010 | 12 | 26 | 21 | 47 | 2.0 | 19 | 0 | 0 | 0 | |
| 2011 | 12 | 1 | 1 | 2 | 0.0 | 0 | 0 | 0 | 0 | |
| TOTAL | 33 | 30 | 22 | 52 | 2.0 | 19 | 0 | 0 | 0 | |

CAREER-HIGHS - Tackles: 13, vs. UCF (9/25/10); Solos: 6, vs. UCF (9/25/10); TFL: 1.0, twice; Sacks: 1.0, twice.





A talented young tight end who enrolled in time for spring practices.

HIGH SCHOOL: Originally signed with K-State out of high school in 2012... Helped Cypress Woods to a 9-3 record in 2011... Listed in *VYPE*'s Top 75 Football Prospects in the Northern Houston area at No. 38... An All-district performer as a junior and senior who also earned All-Houston area honors as a senior... A "Rising Star" in 2010 by 5ATexasFootball.com at defensive end... Competed on Cypress Woods' 7-on-7 team, which reached the semifinals of the Cy Falls Tournament in 2011.

PERSONAL: Cody Small was born in 1993... Son of David and Jo Small... Has one sister, Brittany... Majoring in kinesiology.





A local product who will look to contribute on special teams and at the linebacker position.

2012: Did not see any action as a member of the squad.

2011: Was injured during the season and did not see any action as a member of the squad.

2010: Redshirted.

HIGH SCHOOL: Named a First team All-State 6A selection at linebacker by the *Topeka Capital-Journal*, *Wichita Eagle* and Kansas Football Coaches Association as a senior... Also named a Top-11 player by the *Topeka Capital-Journal* and a First team All-Centennial League linebacker as a senior after earning second-team honors as a junior... Led the Manhattan Indians to a Centennial League title and a 10-1 finish in 2009... Was named the 2009 Flint Hills Player of the Year by the Manhattan Mercury and was named to the 2010 Kansas Shrine Bowl.

PERSONAL: William Tate Snyder was born November 19, 1991... Son of Sean and Wanda Snyder... Father, Sean, is Associate Head Coach/Special Teams Coordinator/Director of Football Operations... Grandson of head football coach Bill Snyder... Majoring in kinesiology.



A speedy defensive back who looked be in position for playing time as a true freshman before using a redshirt season... Will push for playing time again this season.

2012: Redshirted.

HIGH SCHOOL: Was the District 19-4A Newcomer of the Year during his sophomore season at Crosby High School... An all-district cornerback during his senior year... Accumulated 189 solo tackles, 44 assisted tackles and six interceptions with a touchdown... Also ran track two years.

PERSONAL: Donny Starks was born June 6, 1994... Son of Henry and Ann Starks... A business major.



A very talented offensive lineman who earned a starting spot towards the end of his redshirt freshman campaign... Will look to capture a starting nod at one of the tackle positions.

2012: Saw action in nine games, earning starts against Baylor and Texas.

2011: Redshirted.

HIGH SCHOOL: Selected to the All-State third team by Kansas Varsity while playing for Andover Central... Named to the All-Kansas Class 5-A first team by Kansas Varsity... Named to the Kansas Football Coaches Association All-State Class 5-A offensive team... Named to *PrepStar* magazine's All-Midlands Region team... Named all-league on both offense and defense... Named league defensive MVP... Recorded 40 tackles (11 solo, 29 assisted) with 1.5 sacks on defense... Recorded one interception, two pass deflections and one forced fumble... Selected to play in the Kansas Shrine Bowl.

PERSONAL: Boston Stiverson was born October 8, 1992... Son of Stan and Allison Stiverson... Has two siblings, Brae and Tyler... Majoring in sociology.



An athletic and strong lineman that became a fixture on the offensive line last season and will look to continue his dominant play in 2013.

2012: Started all 13 games at right guard.

2011: Saw increased playing time throughout the season... Started the season opener against Eastern Kentucky and played in 11 other games

2010: Appeared in all 13 games, mainly on special teams... Also saw some time as a reserve lineman on offense.

2009: Redshirted.

HIGH SCHOOL: A three star prospect and the 33rd-best prospect in the state of Oklahoma by Rivals.com while playing for Booker T. Washington... Was a 2008 all-state selection by *The Daily Oklahoman...* Led Booker T. Washington to its first state title since 1984 as the 2008 squad went 13-1... Earned a 3.0 GPA.

PERSONAL: Born July 16, 1991... Son of Anthony and Chequita Taylor... Brother, Anthony, Jr., was a center at Tulsa... A high school teammate of current Wildcats Dante Barnett and Tyler Lockett... A sociology major.

90 — #FAMILY





A speedy receiver that has been a playmaker both on offense and special teams... Has increased his role over the last two years and should be in the mix to start again in 2013... Holds a career punt return average of 14.8 to rank fourth in school history, while his 527 total yards rank eighth.


2012: Picked up Honorable Mention All-Big 12 honors from the league's coaches as a punt returner... Also named an All-Big 12 punt returner by Phil Steele and CBSSports.com... His puntreturn average of 23.7 led the Big 12 by 10.1 yards and would have led the nation by 9.3 yards if he met the minimum amount of total returns... Became school's 26th career 1,000-yard receiver at TCU... Was on the receiving end of 14 catches that were third-down conversions, the best mark on the team... Caught five passes for 52 yards and a touchdown against Missouri State while returning a punt 89 yards for a score... It was the longest return for a score by a Wildcat since Jordy Nelson went 92 yards vs. Baylor in 2007, while it is the second longest in the Big 12 and tied for the fourth longest nationally... Hauled in three passes for 57 yards against Miami... Tallied 102 receiving yards and touchdown catches of 38 and 21 yards, both career highs, against North Texas... Made three receptions for 49 yards at Oklahoma... Each reception was a third-down conversion, including one on the final drive to drain the clock... Pulled in three passes for 34 yards and a touchdown while returning one kickoff for 25 yards against Texas Tech... Caught four passes for 65 yards, returned one punt 39 yards and one kickoff 60 yards against Oklahoma State... Hauled in a team-high four passes for 35 yards at TCU... Also returned three punts for 60 yards, including a 33-yarder against the Horned Frogs... Totaled 208 all-purpose yards at Baylor, carding 55 receiving yards on four catches, 34 yards on two punt returns and 130 yards on four kickoff returns.

2011: Played in 12 games with five starts... Caught 21 passes for 338 yards and one touch-down... Also shined in the return game as he recorded a 19.3-yard average on 18 kickoff returns and a 12.3-yard average on 10 punt returns... Recorded at least one reception in each of the final nine games... Hauled in a career-best six receptions for a then-career-high 71 yards at No. 3 Oklahoma State... Carded 87 yards on two catches - including a 68-yard touchdown reception - against lowa State while averageing 19.4 yards on five kickoff returns... Also tallied 57 receiving yards on three catches in the Cotton Bowl and 41 yards on a pair of catches at Texas Tech... Had his best overall return game at Texas when he averaged 28.7 yards on three kickoff returns - including a long of 39 - and returned one punt 19 yards... Returned two punts for a 21-yard average vs. Kent State and set a career-long with a 26-yard return vs. Missouri.

2010: Started six of the first seven games and was the team's regular punt returner... Sat out the final five games due to injury... Ranks fifth in school history among freshmen in both single-season receptions and receiving yards with 19 catches and 258 yards... Logged a career high with five receptions at Kansas, totaling 58 yards, including a 36-yarder... Came back with four catches for 46 yards at Baylor... Hauled in three passes for 87 yards, including a 73-yarder, vs. UCF... The reception was the longest by a Wildcat since a 77-yarder in 2008... Brought in two passes for 27 yards against lowa State and also had another two catches for 41 yards vs. Missouri State... Caught three passes against UCLA... Returned three punts for a season high 38 yards, including a long of 20, vs. the Bruins... Returned 13 punts for 96 yards.

2009: Redshirted.

HIGH SCHOOL: A three-star prospect and the No. 27 all-purpose back in the nation by Rivals.com... First team all-state kick returner by *The Daily Oklahoman* and second team all-state receiver by *Tulsa World* as a senior... First team all-state receiver by Oklahoma Coaches Association... First team All-Metro kickoff returner... Named No. 2 receiver in the region by *Tulsa World*... As a senior, finished with 31 carries for 550 rushing yards and four touchdowns... Caught 47 passes for 729 yards and six touchdowns... Had one kickoff return for a touchdown and three punt returns for touchdowns... Helped lead team to 6A championship game in 2008 and played in annual Oklahoma high school All-Star game... Helped lead the Trojans to state championships in 2006 and 2007... Caught 35 passes for 625 yards and seven touchdowns as a junior... Had three rushes for 84 yards, 11 punt returns for 122 yards (11.09 avg) and four kickoff returns for 130 yards (32.5 avg) in 2007.



PERSONAL: Tramaine Thompson was born April 10, 1990 in Tulsa, Okla... Son of Demetrius Thompson and Karen White... Majoring in social sciences.

CAREER STATISTICS - RECEIVING

| Year | G | Rec | Yds | TD | Lg | Avg/C | |
|-------|----|-----|------|----|----|-------|--|
| 2010 | 7 | 19 | 258 | 0 | 73 | 13.6 | |
| 2011 | 12 | 21 | 338 | 1 | 68 | 16.1 | |
| 2012 | 13 | 37 | 526 | 4 | 32 | 14.3 | |
| TOTAL | 31 | 77 | 1122 | 5 | 73 | 14.2 | |

CAREER-HIGHS - Catches: 6, at Oklahoma State (11/5/11); Yards: 102, vs. North Texas (9/15/12); TD: 2, vs. North Texas (9/15/12); Long Catch: 73, vs. UCF (9/25/10).

CAREER STATISTICS - PUNT RETURNS

| Year | G | Rec | Yds | TD | Lg | Avg/R | |
|-------|----|-----|-----|----|----|-------|--|
| 2010 | 7 | 13 | 96 | 0 | 20 | 7.4 | |
| 2011 | 12 | 10 | 123 | 0 | 26 | 12.3 | |
| 2012 | 13 | 16 | 316 | 1 | 89 | 19.8 | |
| TOTAL | 32 | 39 | 535 | 1 | 89 | 13.7 | |

CAREER-HIGHS - Returns: 5, vs. Missouri State (9/11/10); Yards: 89, vs. Missouri State (9/1/12); TD: 1, vs. Missouri State (9/1/12); Long Return: 89, vs. Missouri State (9/1/12).

CAREER STATISTICS - KICKOFF RETURNS

| rear | և | Rec | YuS | עו | Lg | AVY/K | |
|-------|----|-----|-----|----|----|-------|--|
| 2010 | 7 | 0 | 0 | 0 | 0 | 0.0 | |
| 2011 | 12 | 18 | 348 | 0 | 40 | 19.3 | |
| 2012 | 13 | 10 | 334 | 0 | 60 | 33.4 | |
| TOTAL | 32 | 28 | 682 | 0 | 60 | 24.4 | |

CAREER-HIGHS - Returns: 5, vs. lowa State (12/3/11); Yards: 97, vs. lowa State (12/3/11); Long Return: 60, vs. Oklahoma State (11/3/12).





An athletic player who has played in two tight end sets and on special teams over the last two years... Will look to earn a starting nod in 2013.

2012: Played in all 13 games, recording two catches for 72 yards... Hauled in a 58-yarder against Miami and one reception for 14 yards at lowa State... Also returned a pair of kickoffs for 22 total yards as an up man.

2011: Earned his first career start at Oklahoma State... Saw time in two tight end sets and on special teams in 12 of 13 games.

2010: Redshirted.

HIGH SCHOOL: Played four seasons for the Deer Creek Antlers, making two state playoff appearances... Was a standout on both sides of the ball as he recorded 39 career receptions for 628 yards and 10 touchdowns, rushed 40 times for 183 yards and two touchdowns, and recorded 200 tackles — including 11 sacks — and four interceptions... Named first team all-Edmond and all-district in 2008... Also an honorable mention all-state selection by *The Daily Oklahoman* as a senior... Was selected for the Class 5A West All-Star Team by the Oklahoma Football Coaches Association.

PERSONAL: Zach Trujillo was born March 14, 1991... Son of Paul and Ann Trujillo... Majoring in marketing.

CAREER STATISTICS - RECEIVING

| Year | G | Rec | Yds | TD | Lg | Avg/C |
|-------|----|-----|-----|----|----|-------|
| 2011 | 12 | 0 | 0 | 0 | 0 | 0.0 |
| 2012 | 13 | 2 | 72 | 0 | 58 | 36.0 |
| TOTAL | 25 | 2 | 72 | 0 | 58 | 36.0 |

CAREER-HIGHS - Catches: 1, twice; Yards: 58, vs. Miami (9/8/12); Long Catch: 58, vs. Miami (9/8/12).



A former walk-on who has shined on special teams and as a reserve linebacker... Will battle for a starting nod as a junior.

2012: Played in all 13 games, finishing with 25 tackles and recovering two fumbles... Paced the squad with 12 special teams tackles, including nine on kickoffs... Carded nine tackles in the first two games as he recorded four against Missouri State and five against Miami... Also had a tackle for loss against the Hurricanes... Set a career high with six tackles against Texas Tech... Also had two stops against West Virginia, Texas and Oregon... Recovered fumbles against Kansas and at TCU.

2011: Played in all 13 games, mainly on special teams... Registered 17 tackles, including four against Kent State and three apiece against Eastern Kentucky, Oklahoma State and Texas... Also recovered a fumble on a kickoff against No. 15 Baylor.

2010: Redshirted.

HIGH SCHOOL: A three-year letterwinner at Kapaun Mt. Carmel High School under head coach Dan Adelhardt... A first team all-city and all-state linebacker as a senior, while he was also an honorable mention at fullback... An honorable mention linebacker and fullback as a junior and a second team all-city safety as a sophomore... Led the Crusaders to three-straight district championships... Totaled 312 career tackles, including 113 as a senior... Also picked off three passes and forced three fumbles during his final season... Participated in the 2010 Kansas Shrine Bowl... Also wrestled in high school, finishing fourth at state in 2008 and 2009 before winning the state title in 2010.

PERSONAL: Jonathan Michael Truman was born January 6, 1992, in Wichita Kan... Son of Tom and Jane Truman... Has three siblings... Brother, Matt, was a member of the Wichita State track and field team... A kinesiology major who wants to become a fire fighter after college.

CAREER STATS - DEFENSE

| Year | G | UA | Α | Total | TFL | Yds | PD | FF | FR | |
|-------|----|----|---|-------|-----|-----|----|----|----|--|
| 2011 | 13 | 13 | 4 | 17 | 0.0 | 0 | 0 | 0 | 1 | |
| 2012 | 13 | 21 | 4 | 25 | 2.0 | 5 | 0 | 0 | 2 | |
| TOTAL | 26 | 34 | 8 | 42 | 2.0 | 5 | 0 | 0 | 3 | |

 $\textbf{CAREER-HIGHS} - \text{Tackles: 6, vs. Texas Tech } (10/27/12); \ Solos: 5, vs. \ \text{Texas Tech } (10/27/12); \ \text{TFL: } 1.0, \ \text{twice.}$






A speedy wide receiver that enrolled last semester and went through spring practices... Will add depth at receiver and look to contribute on special teams.

HIGH SCHOOL: Originally signed with K-State out of high school in 2012... A Kansas City-Atchison League first team pick... Named First Team All-Kansas during his sophomore and junior seasons... Had 58 catches for 865 yards and 17 touchdowns as a junior... Finished career with 94 catches for 1,517 yards and 24 touchdowns... Averaged 16.1 yards per catch and one touchdown for every three catches... Led Sumner Academy's basketball team to two state championships... Was a league honorable mention selection on the court as a junior... A Kansas Honor Scholar, USD 500 Scholastic Athlete and National Honor Society member... Accumulated a 3.48 GPA in high school..

PERSONAL: Vernon Vaughn was born August 26, 1994... Son of Vernon and Debra Vaughn... Majoring in industrial engineering.





A very active playmaker and vocal team leader... Voted a team captain for the 2013 season... Recovering from a season-ending injury in the middle of 2012.

2012: Played in eight games, making four starts... Finished the season with 19 tackles before an injury cut his season short... Carded two tackles against Miami before registering six against North Texas, including one for a loss... Made four stops against Kansas, including a career high two tackles for loss... Also had three tackles against West Virginia.

2011: Played in all 13 games with 11 starts... Totaled 52 tackles, including 3.5 for loss, three pass break ups and a forced fumble... Best game of the year came at Miami when he made eight stops, including the game-winner at the goal line on fourth down... Recorded final three tackles and four of the last seven en route to Big 12 Defensive Player of the Week honors... Carded four stops, including a half TFL, and one pass breakup against Missouri... Set a season high with nine stops at Texas Tech, including eight in the first quarter alone... Tied his season-high mark with nine tackles at Texas... Carded four stops, including a half TFL and a pass breakup, against Missouri... Registered four stops against lowa State to go along with a TFL and a forced fumble... Had five stops against Kent State.

2010: True freshman who appeared in all 13 games, starting two... Totaled 47 tackles, one sack and one interception on the year... Earned freshman All-America honors from Phil Steele... Tallied 38 tackles over the final four games, the most by a Wildcat freshman since 1996... Carded 12 tackles and recorded his first career interception at Missouri... Performance against the Tigers followed and 11-tackle effort vs. Texas... Had nine tackles and one tackle for loss at Colorado... Tallied seven stops, including a sack, at Kansas, while he made six tackles at North Texas

HIGH SCHOOL: A three-star prospect, the ninth-best player in the Sunflower State and the 59th-best outside linebacker prospect by Rivals.com... Was named a First Team All-Metro linebacker by the *Kansas City Star* and was recognized by the *Topeka Capital-Journal* and *Wichita Eagle* as a First Team All-State 6A linebacker... Named to *PrepStar*'s All-Region team... Led the North Eagles to a 13-0 record and a 6A state championship as a senior.

PERSONAL: Armogen Bruer Walker was born February 22, 1992... Son of Armogen and Carmen Bruer... Majoring in agribusiness.

| CAREER | STATS - | DEFENSE |
|--------|---------|----------------|
|--------|---------|----------------|

| Year | G | UA | Α | Total | TFL | Yds | PD | FF | FR | |
|-------|----|----|----|-------|-----|-----|----|----|----|--|
| 2010 | 13 | 28 | 19 | 47 | 2.0 | 2 | 1 | 0 | 0 | |
| 2011 | 13 | 31 | 21 | 52 | 3.5 | 8 | 3 | 1 | 0 | |
| 2012 | 8 | 9 | 10 | 19 | 3.0 | 5 | 0 | 0 | 0 | |
| TOTAL | 34 | 67 | 51 | 118 | 8.0 | 14 | 4 | 1 | 0 | |

CAREER-HIGHS - Tackles: 12, at Missouri (11/13/10); Solos: 8, twice; TFL: 2.0, vs. Kansas (10/6/12); Sacks: 1.0, at Kansas (10/14/10).





A versatile athlete who was the best quarterback in the community-college ranks in 2012... Will compete for the starting nod under center in 2013.

COMMUNITY COLLEGE: Named the 2012 NJCAA Offensive Player of the Year after leading lowa Western to a 12-0 record and a National Championship... Accounted for over 300 yards of total offense in the National Championship game, a 27-7 win over second-ranked Butler CC... Named a 2012 NJCAA First Team All-American, the Midwest Football Conference Offensive Player of the Year and a MFC First Team All-Conference honoree... Set a NJCAA national record for completion percentage after connecting on 73.3 percent (244-of-333) of his passes while throwing for 3,501 yards, 39 touchdowns and just three interceptions... Threw for 307 yards and a school-record five touchdowns in the first half of a 65-21 win over No. 17 Dupage (III.)... Named a Second Team MFC All-Conference selection in 2011... Named to the 2010 Academic All-Region XI First Team as a freshman.

HIGH SCHOOL: Led St. Albert to two 1A lowa State Championships and a 37-2 mark as a threeyear starter... Threw for 5,288 yards and 70 touchdowns while running for 1,820 and 28 touchdowns during his prep career... A three-time First Team lowa Newspaper Association (INA) All-State 1A selection at quarterback... Also a standout for the Falcons on the hardwood as he was named a Second Team INA All-State 1A selection as a senior.

PERSONAL: Jake Waters was born on March 20, 1992... Son of Rick Waters and Carolyn Waters.




A walk-on wide receiver who has a high motor... Played exclusively on special teams as a redshirt freshman and will push for playing time in 2013.

2012: Saw time in eight games, mainly on special teams... Recorded a tackle on kickoff coverage against Texas.

2011: Redshirted.

HIGH SCHOOL: Lettered two years at Bishop Miege under head coach Tim Grunhard... Led team to a 12-2 record 4A state championship as a junior, while the Stags was a district championship his season year... Was an Eastern Kansas League (EKL) honorable mention performer at defensive back as a junior and season... Participated in the Kansas City Metro All-Star Game... Also lettered in basketball and baseball, earning honorable mention All-EKL honors as an outfielder as both a junior and a senior.

PERSONAL: Stanton Jay Weber was born May 7, 1993, in Overland Park, Kan... Son of Stan and Nancy Weber... Has three siblings, Brittani, McKenzi and Landry... Father, Stan, was a quarterback for K-State from 1980-84 and has served as the color commentator on the K-State Sports Network since 1987.





An athlete player that will add depth at wide receiver while contributing on special teams.

2012: Redshirted.

HIGH SCHOOL: Caught 52 passes for 1,003 yards and 12 touchdowns as a junior, and had 52 catches, 852 yards and 10 touchdowns in his senior season at Fossil Ridge... A first team All-District 7-5A selection by Rivals in 2010... A first team All-District 5-5A pick by TexasHSFootball.com

PERSONAL: Steven West was born November 13, 1992... Son of Steven and Carolyn West... Majoring in marketing.

94 — #FAMILY





A strong offensive lineman that was a regular starter in 2012 following a redshirt season.

2012: Earned Honorable Mention All-Big 12 honors from the league's coaches, while he was named a Freshman All-American by Phil Steele and to the ESPN.com All-Big 12 team... Played in all 13 games with 12 starts... Started the season opener at right tackle before starting nine-straight at left guard and finishing up the regular season at right tackle... Did not start the Baylor game but saw significant action.

2011: Redshirted.

HIGH SCHOOL: Named to the All-State Top 11 Team by Varsity Kansas... Named to the All-Kansas Class 4-A first team by Varsity Kansas... Named to the Kansas Coaches Association All-State Top 11 team... Named to the Kansas Football Coaches Association All-State Class 4-A offensive team... Named to *PrepStar* magazine's All-Midlands Region team... Had 140 pancake blocks and recorded 81 total tackles (41 solo, 40 assisted) with 15 sacks during his senior season... Helped lead Abilene to a combined 31-11 record in four seasons... Played with current Wildcats Curry and Collin Sexton.

PERSONAL: Cody Whitehair was born July 11, 1992... Son of Kevin and RaeLyn Whitehair.




A talented place kicker who will battle for regular kicking duties in 2013.

2012: Did not see any game action as a member of the scout team.

2011: Redshirted.

HIGH SCHOOL: Named one of the Top 100 overall recruits in the Dallas/Fort Worth area while playing at Midlothian... Named to *PrepStar* magazine's All-Midlands Region team... Was 6-of-8 on field goals for a field goal percentage of 67-percent with a season long field goal of 44 yards as a senior... Connected on 7-of-7 attempts as a junior with a long of 47... Went 13-of-16 on extra points... Had 26 kickoffs with seven going for touchbacks... A two-time Special Teams Player of the Week honoree and was the school's Special Teams Player of the Year in 2009... Lettered two years in football and four in wrestling where he went 37-7.

PERSONAL: Dillon Scott Wilson was born on May 21, 1993... Son of Scott and Jenni Wilson... Has two siblings, Hunter and Dakota... Majoring in communications.








A talented safety who has earned All-Big 12 accolades each of his first three seasons... Is a two-time team captain... Enters his senior campaign in a tie for seventh place in interceptions with 10, while his 146 career interception return yards rank eighth.

2012: Named a Second Team All-American by CBSSports.com and a third-team performer by the Associated Press... Earned First Team All-Big 12 honors by both the league's coaches and Associated Press in addition to ESPN.com, the San Antonio Express-News and Phil Steele... Saw a streak of 35-straight starts snapped at Baylor... Tied for third in the Big 12 and tied for 10th nationally with five interceptions... All five of his picks were in Big 12 play, which was a league best... Became first Wildcat since at least 1989 to have interceptions in four straight games as he did so against Oklahoma, Kansas, Iowa State and West Virginia... Was very active against the Sooners, making three stops, including one for a loss, and recovering a fumble to go along with his pick... Set a season high with 11 tackles against the Jayhawks... Made six stops at lowa State, while his interception was at the goal line to halt a potential Cyclone scoring drive... Carded five stops at West Virginia in addition to his interception... Tallied four tackles, including one for loss, against Texas Tech... Registered four tackles and recovered a fumble against Oklahoma State... Made four stops at TCU and picked off his fifth pass of the year towards the end of the end of the first half.



2011: Started all 13 games, earning honorable mention All-Big 12 accolades from the league's coaches... Tied for fifth on the team with 58 tackles, including one for a loss, while he picked off two basses and broke up five others... Began the season with five tackles against Eastern Kentucky, including one for a loss of 10 yards on the first play from scrimmage... Came back with seven tackles against Kent State... Made five stops against Missouri and intercepted a pass on the first play of the game, becoming the first Wildcat to open a game with an interception since 2007... Followed that up with five tackles at Texas Tech... Made three tackles and broke up two passes against Oklahoma... Totaled six tackles and recorded his second interception at Texas... Made one tackle and broke up two passes against Arkansas in the Cotton Bowl.

2010: A freshman All-American by Phil Steele, FWAA and Rivals.com who developed into one of Kansas State's most consistent defenders down the stretch of the season... Started 12 games and totaled 74 tackles, four for losses, three interceptions, three pass breakups and two fumble recoveries... Finished the season second in the Big 12 in tackles among freshmen, earning Second Team All-Big 12 honors from the league's coaches and Phil Steele... Also received votes for Defensive Freshman of the Year honors from the Big 12 coaches and honorable mention All-Big 12 accolades from the Associated Press... Was the first true freshman in school history to earn all-conference honors from the league's coaches... His 74 tackles were two shy of entering the top five list for a freshmen in school history... Started the final 12 games of the regular season and carded six or more tackles in eight of the last nine contests... Registered a career high 12 tackles against Oklahoma State, including two for a loss, while wrapping up eight ball carriers against both UCF and Baylor... Had seven stops vs. both Texas and North Texas, while picking off two Longhorn passes and one Mean Green pass... His two interceptions against UT tied for the most in a single game in the Big 12 in 2010... Also had six stops at Kansas, including one for a loss, and returned a fumble 24 yards... Carded another six tackles at Missouri and Colorado, while he returned a punt 41 yards against the Buffaloes, the longest by a Wildcat since 2008.

HIGH SCHOOL: A four-year letterwinner at quarterback and defensive back for the Blue Jays under head coach and father Randall Zimmerman... Was 144-of-221 for 1,920 yards and 25 touchdowns as a senior in 2008, while rushing 133 times for 1,046 yards and 18 scores... Led the Blue Jays to a 13-0 record and the 2008 Kansas 6A State Championship... Scored all three of the Blue Jays' touchdowns in the state championship... Named to the *Wichita Eagle* Kansas Top 11 team... Named first team all-state in 2007 and 2008, as well as a honorable mention in 2006... Also lettered two years in basketball and baseball.

PERSONAL: Ty Zimmerman was born June 23, 1990... Parents are Randall and Stefanie Zimmerman... Father, Randall, is the head football coach at Junction City High School... Majoring in social sciences.

CAREER STATS - DEFENSE

| Year | G | UA | Α | Total | TFL | Yds | PD | FF | FR | |
|-------|----|-----|----|-------|-----|-----|----|----|----|--|
| 2010 | 13 | 41 | 33 | 74 | 4.0 | 7 | 6 | 0 | 2 | |
| 2011 | 13 | 40 | 18 | 58 | 1.0 | 10 | 7 | 0 | 0 | |
| 2012 | 11 | 39 | 11 | 50 | 3.0 | 11 | 7 | 0 | 2 | |
| TOTAL | 37 | 120 | 62 | 182 | 8.0 | 28 | 20 | 0 | 4 | |

CAREER-HIGHS - Tackles: 12, vs. Oklahoma State (10/30/10); Solos: 7, vs. Oklahoma State (10/30/10); TFL: 2.0, vs. Oklahoma State (10/30/10); PD: 2, four times; INT: 2 vs. Texas (11/6/10).

96 — #FAMILY



CHANCE ALLEN

OFFENSIVE LINEMAN

6-5 / 295 / Fr.-HS Klein, Texas Klein Collins HS

HIGH SCHOOL: A two-year letterman and a two-year starter for coach Drew Svoboda at Klein Collins... Helped Collins to back-to-back district runner-up finishes... An all-state honorable mention selection as a senior.

PERSONAL: Chance Allen was born on January 16, 1995... Son of James and Wendy McClure.

AJHANE BRAGER

OFFENSIVE LINEMAN

6-4 / 280 / Fr.-HS Magnolia, Texas Magnolia HS

HIGH SCHOOL: An all-district performer as a junior in 2011 and a second-team pick in 2012 for Magnolia... Recorded 162 tackles, 14 sacks and 11 forced fumbles during his prep career.

PERSONAL: Ajahne Brager was born on November 29, 1994... Son of Paul and Rashindra Brager.

VALENTINO COLEMAN

DEFENSIVE LINEMAN

6-2 / 285 / Jr.-TR Seattle, Wash. College of San Mateo

COMMUNITY COLLEGE: Recorded 62 tackles, including 6.5 sacks, to help College of San Mateo earn a 7-4 record... Earned 2012 First Team NorCal accolades... His 6.5 sacks tied for fourth in the conference.

HIGH SCHOOL: Prepped as a fullback at Garfield High School in Seattle, Wash.

JESSE ERTZ QUARTERBACK 6-4 / 199 / Fr.-HS

Burlington, Iowa Mediapolis HS

HIGH SCHOOL: Named the lowa Gatorade Player of the Year following his senior year for Mediapolis... An All-American honorable mention selection by Parade... Broke the lowa high school state record for most touchdowns in a career (98) and ranks fifth in state history in career passing yardage (7,317)... Registered over 9,000 total yards and 130 touchdowns in his prep career... Named the 2012 Offensive Player of the Year as well as a first team all-state selection by Iowa Preps after leading Mediapolis to a state runner-up finish and a 13-1 record... Honored as the All-Hawkeye Player of the Year... A two-time Des Moines Register and Iowa Newspaper Association First Team All-State honoree... Twice named to the all-district first team as well as the district's 2012 MVP... Was named to the Iowa Sports Connection's First Team All-State squad in 2011... Named the All-Hawkeye Co-Offensive Player of the Year as a junior... An Iowa Preps Elite Second Team All-State selection as a junior... A three-year letterwinner in basketball... A first team all-conference selection and a second team all-state performer by the lowa Newspaper Association in 2012... A first team all-conference and a third team all-state performer as a sophomore... Also a three-year letterwinner in track... Won a state championship in the 4x100 in 2012.

PERSONAL: Jesse Ertz was born in 1994... Son of David and Denice Ertz.

LEANDREW GORDON

WIDE RECEIVER

5-7 / 160 / Fr.-HS Arlington, Texas Pantego Christian Academy

HIGH SCHOOL: Helped Pantego Christian Academy earn a 6-4 record and a district championship during his senior year... Listed as the fastest wide receiver in the class of 2013 according to ESPNU... Was a first-team all-district selection following his junior year... Also a standout for the Panther basketball and track teams.

PERSONAL: LeAndrew Gordon was born on December 10, 1994... Son of former K-State defensive back Joe Gordon and Zina Barrow.



DAKOREY JOHNSON

LINEBACKER

6-3 / 200 / Jr.-TR Mesquite, Texas Trinity Valley CC

32

COMMUNITY COLLEGE: Tallied 82 tackles, including seven tackles for loss, and five sacks in his two seasons at Trinity Valley CC.

HIGH SCHOOL: Named a Second Team All-District 11-5A linebacker as a senior in 2009 playing for Mesquite North.

PERSONAL: Dakorey Johnson was born January 14, 1992... Son of Glen and Kristina Johnson... Older brother, Quincy Morgan, was a star wide receiver for K-State from 1999-2001.

MITCH **LOCHBIHLER**

PUNTER

6-6 / 240 / Fr.-HS Charlotte, N.C. Charlotte Catholic HS

9

HIGH SCHOOL: Punted and handled place kicking duties for three years at Charlotte Catholic High School... Was a two-time all-conference and all-county selection... Averaged 43.8 yards on 26 punt attempts during his career, while he booted kickoffs for a 68.3-yard average and 150 touchbacks.

PERSONAL: Mitch Lochbihler was born in 1995.

CRE MOORE DEFENSIVE BACK

6-0 / 175 / Fr.-HS

Broken Arrow, Okla.

Broken Arrow HS

23

HIGH SCHOOL: Named to the Oklahoma 'Top 11' All-State team as a senior... A 2012 All-State 6A selection at cornerback by *The Oklahoman...* A three-year starter who recorded four interceptions and 100 tackles in his final two years... Helped Broken Arrow earn a runner-up finish in the 6A state championship game in 2011... A standout in track and field that helped set a school record in the 4x100 relay.

PERSONAL: Cre Moore was born on June 10, 1995... Son of Steve and Mary Moore.

REID **NAJVAR**

OFFENSIVE LINEMAN

6-4 / 290 / Fr.-HSSpring, Texas
Klein Oak HS

67

HIGH SCHOOL: A first-team all-district pick as a senior at Klein Oak... Named to the *Houston Chronicle*'s 2012 Top 100 football recruits... Voted a team captain as a senior... A 2012 Preseason First Team All-Greater Houston selection.

PERSONAL: Reid Najvar was born on July 26, 1994... Son of Don Najvar and LeeAnn Schultz... Brother, Jordan, is a senior tight end at Baylor.

SEAN **NEWLAN**

DEFENSIVE BACK

6-2 / 200 / Fr.-HS Prairie View, Kan. Phillipsburg HS 29

HIGH SCHOOL: Named an all-state honorable mention performer as a junior and senior by VarsityKansas.com and the *Topeka Capital-Journal* while playing for Phillipsburg... An all-league selection at quarterback, defensive back and punter... A four-year letterman in football and a three-year letterman in basketball and track and field... The back-to-back Kansas 3A State Champion in the 110M Hurdles... Also won the 3A crown in the 300M Hurdles and placed second in the discus in 2012.

PERSONAL: Sean Newlan was born on December 20, 1994... Son of George and Sue Newlan.

NICK **RAMIREZ**

LINEBACKER

6-1 / 228 / Fr.-HS Lee's Summit, Mo. Lee's Summit West HS

26

HIGH SCHOOL: A three-year starter for West High School... Dubbed a four-star prospect by Rivals.com and ESPN.com... Named to the MaxPreps 2012 Missouri Preseason All-State team prior to his senior season... Named to the *Kansas City Star*'s All-Metro Second Team as a line-backer following the 2012 season... Selected to play in the 2012 Offense-Defense All-American Bowl... Notched 115 tackles as a junior while leading the Titans to a 12-1 finish... Named a first team all-state linebacker by ESPNHS following his junior season in 2011... Helped Lee's Summit West win a 5A state championship as a sophomore in 2010 as he registered 130 tackles and seven sacks.

PERSONAL: Nick Ramirez was born on September 10, 1994... Son of Humberto and Tracy Ramirez.

98 — #FAMILY



DEANDRE ROBERTS

DEFENSIVE TACKLE

6-5 / 280 / Jr.-TR Sylmar, Calif. Ventura College

91

COMMUNITY COLLEGE: Helped Ventura College earn a 10-1 record, including a 6-0 mark in conference play to capture a league title... Picked up all-conference honors after posting 38 tackles, including three for a loss, a half sack and two pass break ups.

2010 (Nevada): Signed with Nevada out of high school and redshirted the 2010 season.

HIGH SCHOOL: A four-time letterwinner at Sylmar High School... Named an all-city performer and was selected as the league MVP as a senior... Combined for 213 tackles and 20 sacks as during his junior and senior seasons... Also lettered twice in basketball, twice in wrestling and three years in track and field.

PERSONAL: DeAndre Roberts was born August 16, 1991... Son of Margaret Roberts and Kendall Jones... Has an older sister, Sharrae, and two younger brothers, Jalen and Damari.

JORDAN WILLIS DEFENSIVE END

6-5 / 250 / Fr.-HS Kansas City, Mo. Rockhurst HS

75

HIGH SCHOOL: A three-year letterman for Rockhurst... A 2012 Kansas City Star All-Metro First Team performer... Recorded 58 tackles and nine sacks during his senior season... Named to the MaxPreps 2012 Missouri Preseason All-State team prior to his senior year... Amassed 60 total tackles and 13 sacks during his junior campaign... Helped the Hawklets win a Class 6 Missouri State Championship and 13-0 finish as a sophomore in 2010.

PERSONAL: Jordan Willis was born on May 5, 1995... Son of Calvin and Demetrica Willis

DAYTON **VALENTINE**

LINEBACKER

6-4 / 240 / Fr.-HS Baldwin, Kan. Baldwin HS 36

HIGH SCHOOL: Selected to play in the 2013 Kansas Shrine Bowl following a successful career for Baldwin... Named a First Team All-State 4A defensive end by the *Topeka Capital-Journal*... An honorable mention all-state selection by VarsityKansas.com... A star in track and field who won the 4A state championship in discus and shot put as a junior.

PERSONAL: Dayton Valentine was born on March 25, 1995... Son of the late Jeff Valentine and Marilee Valentine

ISAIAH **WILLIAMS**

LINEBACKER

6-1 / 223 / Fr.-HSDallas, Texas
Skyline HS

31

HIGH SCHOOL: A 2012 all-district and all-region pick by the *Dallas Morning News* while playing for Skyline... Recorded 68 tackles as a senior en route to a 14-2 record... Lettered three years and won three district championships while compiling a 28-6 combined record.

PERSONAL: Isaiah Williams was born on November 3, 1994... Son of Willie and Cecilia Williams.



2012 STATISTICS

OVERALL: 11-2 (HOME: 7-0, ROAD: 4-1, NEUTRAL: 0-1) | BIG 12 CONFERENCE: 8-1 (HOME: 4-0, ROAD: 4-1, NEUTRAL: 0-0)

| K = / | 1 010 101 |
|-------------------------|-----------|
| RESULTS 11-2 [8- | I DIU IZI |

| DATE | (AP/C/BCS) OPPONENT | RESULT | SCORE | TV | ATTEND |
|-------------|----------------------------------|--------|-------|--------------|--------|
| Sept. 1 | Missouri State | W | 51-9 | K-StateHD.TV | 50,007 |
| Sept. 8 | Miami | W | 52-13 | FX | 48,843 |
| Sept. 15 | North Texas | W | 35-21 | FSN | 50,290 |
| Sept. 29 | at 6/5 Oklahoma* | W | 24-19 | F0X | 85,276 |
| Oct. 6 | Kansas* | W | 56-16 | FX | 50,344 |
| Oct. 13 | at RV/25 Iowa State* | W | 27-21 | FX | 56,800 |
| Oct. 20 | at 17/15/13 West Virginia* | W | 55-14 | F0X | 60,101 |
| Oct. 27 | 15/17/14 Texas Tech* | W | 55-24 | F0X | 50,766 |
| Nov. 3 | RV/24/24 Oklahoma State* | W | 44-30 | ABC | 50,781 |
| Nov. 10 | at rv/rv/nr TCU* | W | 23-10 | FOX | 47,292 |
| Nov. 17 | at Baylor* | L | 24-52 | ESPN | 38,029 |
| Dec. 1 | 23/21/18 Texas* | W | 42-24 | ABC | 50,912 |
| Jan. 3 | vs. Oregon (Tostitos Fiesta Bowl |) L | 17-35 | ESPN | 70,242 |
| * Big 12 Co | nference Game | | | | |

TEAM STATISTICS

| | | KAI | NSAS STATE | | OPPONENTS | |
|--------------------------------|-----|------|------------------|-----|-------------------|--|
| SCORING | | | 505 | | 288 | |
| Points Per Game | | | 38.8 | | 22.2 | |
| FIRST DOWNS | | | 282 | | 270 | |
| Rushing | | | 138 | | 103 | |
| Passing | | | 126 | | 153 | |
| Penalty | | | 18 | | 14 | |
| RUSHING YARDAGE | | | 2522 | | 1649 | |
| Yards gained rushing | | | 2750 | | 1991 | |
| Yards lost rushing | | | 228 | | 342 | |
| Rushing Attempts | | | 526 | | 430 | |
| Average Per Rush | | | 4.8 | | 3.8 | |
| Average Per Game | | | 194.0 | | 126.8 | |
| TDs Rushing | | | 42 | | 13 | |
| PASSING YARDAGE | | | 2696 | | 3230 | |
| Comp-Att-Int | | 2 | 203-315-9 | 2 | 296-474-18 | |
| Average Per Pass | | | 8.6 | | 6.8 | |
| Average Per Catch | | | 13.3 | | 10.9 | |
| Average Per Game | | | 207.4 | | 248.5 | |
| TDs Passing | | | 16 | | 18 | |
| TOTAL OFFENSE | | | 5218 | | 4879 | |
| Total Plays | | | 841 | | 904 | |
| Average Per Play | | | 6.2 | | 5.4 | |
| Average Per Game | | | 401.4 | | 375.3 | |
| KICK RETURNS: #-Yards | | | 37-1082 | | 59-1427 | |
| PUNT RETURNS: #-Yards | | | 19-360 | | 7-14 | |
| INT RETURNS: #-Yards | | | 18-270 | | 9-51 | |
| KICK RETURN AVERAGE | | | 29.2 | | 24.2 | |
| PUNT RETURN AVERAGE | | | 18.9 | | 2.0 | |
| INT RETURN AVERAGE | | | 15.0 | | 5.7 | |
| FUMBLES-LOST | | | 10-3 | | 22-13 | |
| PENALTIES-Yards | | | 49-403 | | 59-527 | |
| Average Per Game | | | 31.0 | | 40.5 | |
| PUNTS-Yards | | | 45-1835 | | 52-2037 | |
| Average Per Punt | | | 40.8 | | 39.2 | |
| Net punt average | | | 38.2 | | 31.5 | |
| KICKOFFS-Yards | | | 96-5880 | | 61-3456 | |
| Average Per Kick | | | 61.2 | | 56.7 | |
| Net kick average | | | 52.2 | | 31.1 | |
| TIME OF POSSESSION/Game | | | 32:03 | | 27:57 | |
| 3RD-DOWN Conversions | | | 80/160 | | 71/178 | |
| 3rd-Down Pct | | | 50% | | 40% | |
| 4TH-DOWN Conversions | | | 5/8 | | 11/23 | |
| 4th-Down Pct | | | 62% | | 48% | |
| SACKS BY-Yards | | | 32-211 | | 14-89 | |
| TOUCHDOWNS SCORED | | | 64 | | 34 | |
| FIELD GOALS-ATTEMPTS | | | 19-23 | | 16-21 | |
| ON-SIDE KICKS | | | 0-0 | | 0-1 | |
| RED-ZONE SCORES | | (0) | U-U !-71) 87% | 15 | 0-1 37-47) 79% | |
| RED-ZONE TOUCHDOWNS | | | 5-71) 63% | | 23-47) 49% | |
| PAT-ATTEMPTS | | | 64) 100% | | 29-31) 94% | |
| | | (64- | | (2 | | |
| ATTENDANCE Compo (Avg Por Comp | | | 351943 | | | |
| Games/Avg Per Game | | | 7/50278 | | 5/57500 | |
| Neutral Site Games | | | | | 1/70242 | |
| SCORE BY QUARTERS | 1ST | 2ND | 3RD | 4TH | TOTAL | |
| Kansas State | 78 | 139 | 136 | 152 | 505 | |
| | 66 | 81 | | | | |

RUSHING

| PLAYER | GP | ATT. | GAIN | LOSS | NET | AVG. | TD | LONG | YPG | |
|----------------|----|------|------|------|------|------|----|------|-------|--|
| Hubert, John | 13 | 189 | 995 | 48 | 947 | 5.0 | 15 | 95 | 72.8 | |
| Klein, Collin | 13 | 207 | 1041 | 121 | 920 | 4.4 | 23 | 34 | 70.8 | |
| Pease, Angelo | 11 | 60 | 353 | 20 | 333 | 5.6 | 0 | 28 | 30.3 | |
| Sams, Daniel | 8 | 32 | 243 | 8 | 235 | 7.3 | 3 | 46 | 29.4 | |
| Lockett, Tyler | 13 | 7 | 57 | 2 | 55 | 7.9 | 0 | 17 | 4.2 | |
| Robinson, D. | 3 | 6 | 26 | 1 | 25 | 4.2 | 0 | 9 | 8.3 | |
| Wilson, Braden | 13 | 6 | 13 | 0 | 13 | 2.2 | 1 | 5 | 1.0 | |
| Rose, Robert | 3 | 4 | 9 | 0 | 9 | 2.2 | 0 | 4 | 3.0 | |
| Johnson, Sam | 1 | 2 | 6 | 0 | 6 | 3.0 | 0 | 5 | 6.0 | |
| Kall, Ben | 2 | 1 | 3 | 0 | 3 | 3.0 | 0 | 3 | 1.5 | |
| Thompson, T. | 13 | 3 | 11 | 11 | 0 | 0.0 | 0 | 6 | 0.0 | |
| Harper, Chris | 13 | 0 | -7 | 0 | -7 | 0.0 | 0 | 0 | -0.5 | |
| TEAM | 7 | 9 | 0 | 17 | -17 | -1.9 | 0 | 0 | -2.4 | |
| Total | 13 | 526 | 2750 | 228 | 2522 | 4.8 | 42 | 95 | 194.0 | |
| Opponents | 13 | 430 | 1991 | 342 | 1649 | 3.8 | 13 | 80 | 126.8 | |

PASSING

| PLAYER | G | EFFIC. | CMP-ATT-INT | PCT. | YARDS | TD | LG | AVG/G | |
|---------------|----|--------|-------------|------|-------|----|----|-------|--|
| Klein, Collin | 13 | 149.22 | 197-304-9 | 64.8 | 2641 | 16 | 62 | 203.2 | |
| Sams, Daniel | 8 | 132.75 | 6-8-0 | 75.0 | 55 | 0 | 19 | 6.9 | |
| Pease, Angelo | 11 | 0.00 | 0-2-0 | 0.0 | 0 | 0 | 0 | 0.0 | |
| TEAM | 7 | 0.00 | 0-1-0 | 0.0 | 0 | 0 | 0 | 0.0 | |
| Total | 13 | 147.39 | 203-315-9 | 64.4 | 2696 | 16 | 62 | 207.4 | |
| Opponents | 13 | 124.62 | 296-474-18 | 62.4 | 3230 | 18 | 70 | 248.5 | |

RECEIVING

| PLAYER | G | NO | YDS | AVG | TD | LONG | AVG/G |
|----------------|----|-----|------|------|----|------|-------|
| Harper, Chris | 13 | 58 | 857 | 14.8 | 3 | 62 | 65.9 |
| Lockett, Tyler | 13 | 44 | 687 | 15.6 | 4 | 55 | 52.8 |
| Thompson, T. | 13 | 37 | 526 | 14.2 | 4 | 38 | 40.5 |
| Tannahill, T. | 13 | 23 | 284 | 12.3 | 1 | 37 | 21.8 |
| Hubert, John | 13 | 18 | 98 | 5.4 | 1 | 15 | 7.5 |
| Sexton, Curry | 11 | 7 | 75 | 10.7 | 1 | 27 | 6.8 |
| Wilson, Braden | 13 | 5 | 34 | 6.8 | 0 | 23 | 2.6 |
| Pease, Angelo | 11 | 5 | 23 | 4.6 | 1 | 12 | 2.1 |
| Miller, Torell | 12 | 4 | 40 | 10.0 | 1 | 11 | 3.3 |
| Trujillo, Zach | 13 | 2 | 72 | 36.0 | 0 | 58 | 5.5 |
| Total | 13 | 203 | 2696 | 13.3 | 16 | 62 | 207.4 |
| Opponents | 13 | 296 | 3230 | 10.9 | 18 | 70 | 248.5 |

TOTAL OFFENSE

| IUIAL UIII | LITUL | | | | | |
|----------------|-------|-------|------|------|-------|-------|
| PLAYER | G | PLAYS | RUSH | PASS | TOTAL | AVG/G |
| Klein, Collin | 13 | 511 | 920 | 2641 | 3561 | 273.9 |
| Hubert, John | 13 | 189 | 947 | 0 | 947 | 72.8 |
| Pease, Angelo | 11 | 62 | 333 | 0 | 333 | 30.3 |
| Sams, Daniel | 8 | 40 | 235 | 55 | 290 | 36.2 |
| Lockett, Tyler | 13 | 7 | 55 | 0 | 55 | 4.2 |
| Robinson, D. | 3 | 6 | 25 | 0 | 25 | 8.3 |
| Wilson, Braden | 13 | 6 | 13 | 0 | 13 | 1.0 |
| Rose, Robert | 3 | 4 | 9 | 0 | 9 | 3.0 |
| Johnson, Sam | 1 | 2 | 6 | 0 | 6 | 6.0 |
| Kall, Ben | 2 | 1 | 3 | 0 | 3 | 1.5 |
| Harper, Chris | 13 | 0 | -7 | 0 | -7 | -0.5 |
| TEAM | 7 | 10 | -17 | 0 | -17 | -2.4 |
| Total | 13 | 841 | 2522 | 2696 | 5218 | 401.4 |
| Opponents | 13 | 904 | 1649 | 3230 | 4879 | 375.3 |



2012 STATISTICS

OVERALL: 11-2 (HOME: 7-0, ROAD: 4-1, NEUTRAL: 0-1) | BIG 12 CONFERENCE: 8-1 (HOME: 4-0, ROAD: 4-1, NEUTRAL: 0-0)

SCORING

| | | | | | PATs | | - | | | |
|----------------|----|-------|-------|------|------|------|-----|-----|-----|--|
| PLAYER | TD | FGS | KIĆK | RUSH | RCV | PASS | DXP | SAF | PTS | |
| Klein, Collin | 23 | 0-0 | 0-0 | 0-0 | 0 | 0-0 | 0 | 0 | 138 | |
| Cantele, A. | 0 | 19-23 | 64-64 | 0-0 | 0 | 0-0 | 0 | 0 | 121 | |
| Hubert, John | 16 | 0-0 | 0-0 | 0-0 | 0 | 0-0 | 0 | 0 | 96 | |
| Lockett, Tyler | 6 | 0-0 | 0-0 | 0-0 | 0 | 0-0 | 0 | 0 | 36 | |
| Thompson, T. | 5 | 0-0 | 0-0 | 0-0 | 0 | 0-0 | 0 | 0 | 30 | |
| Harper, Chris | 3 | 0-0 | 0-0 | 0-0 | 0 | 0-0 | 0 | 0 | 18 | |
| Sams, Daniel | 3 | 0-0 | 0-0 | 0-0 | 0 | 0-0 | 0 | 0 | 18 | |
| Wilson, Braden | 1 | 0-0 | 0-0 | 0-0 | 0 | 0-0 | 0 | 0 | 6 | |
| Sexton, Curry | 1 | 0-0 | 0-0 | 0-0 | 0 | 0-0 | 0 | 0 | 6 | |
| Pease, Angelo | 1 | 0-0 | 0-0 | 0-0 | 0 | 0-0 | 0 | 0 | 6 | |
| Miller, Torell | 1 | 0-0 | 0-0 | 0-0 | 0 | 0-0 | 0 | 0 | 6 | |
| Tannahill, T. | 1 | 0-0 | 0-0 | 0-0 | 0 | 0-0 | 0 | 0 | 6 | |
| Brown, Arthur | 1 | 0-0 | 0-0 | 0-0 | 0 | 0-0 | 0 | 0 | 6 | |
| Chapman, Allen | 1 | 0-0 | 0-0 | 0-0 | 0 | 0-0 | 0 | 0 | 6 | |
| Childs, Jarell | 1 | 0-0 | 0-0 | 0-0 | 0 | 0-0 | 0 | 0 | 6 | |
| Total | 64 | 19-23 | 64-64 | 0-0 | 0 | 0-0 | 0 | 0 | 505 | |
| Opponents | 34 | 16-21 | 29-31 | 1-1 | 1 | 1-2 | 0 | 1 | 288 | |

PUNT RETURNS

| PLAYER | NO | YDS | AVG | TD | LONG | |
|----------------|----|-----|------|----|------|--|
| Thompson, T. | 16 | 316 | 19.8 | 1 | 89 | |
| Lockett, Tyler | 3 | 44 | 14.7 | 0 | 43 | |
| Total | 19 | 360 | 18.9 | 1 | 89 | |
| Opponents | 7 | 14 | 2.0 | 0 | 13 | |

KICKOFF RETURNS

| INIONOI I IN | | | | | | |
|----------------|----|------|------|----|------|--|
| PLAYER | NO | YDS | AVG | TD | LONG | |
| Lockett, Tyler | 21 | 688 | 32.8 | 2 | 100 | |
| Thompson, T. | 10 | 334 | 33.4 | 0 | 60 | |
| Dowling, Laton | 2 | 19 | 9.5 | 0 | 16 | |
| Trujillo, Zach | 2 | 22 | 11.0 | 0 | 12 | |
| Harper, Chris | 1 | 6 | 6.0 | 0 | 6 | |
| Tannahill, T. | 1 | 13 | 13.0 | 0 | 13 | |
| Total | 37 | 1082 | 29.2 | 2 | 100 | |
| Opponents | 59 | 1427 | 24.2 | 3 | 100 | |
| | | | | | | |

INTERCEPTIONS

| | 0110 | | | | | | | | | | | | | |
|----------------|------|-----|------|----|------|--|--|--|--|--|--|--|--|--|
| PLAYER | NO | YDS | AVG | TD | LONG | | | | | | | | | |
| Malone, Nigel | 5 | 102 | 20.4 | 0 | 55 | | | | | | | | | |
| Chapman, Allen | 5 | 64 | 12.8 | 1 | 35 | | | | | | | | | |
| Zimmerman, Ty | 5 | 67 | 13.4 | 0 | 30 | | | | | | | | | |
| Brown, Arthur | 2 | 37 | 18.5 | 1 | 37 | | | | | | | | | |
| Evans, Randall | 1 | 0 | 0.0 | 0 | 0 | | | | | | | | | |
| Total | 18 | 270 | 15.0 | 2 | 55 | | | | | | | | | |
| Opponents | 9 | 51 | 5.7 | 0 | 32 | | | | | | | | | |
| | | | | | | | | | | | | | | |

FUMBLE RETURNS

| | · · · · · · · · · · · · · · · · · · · | | | | | | | | | | |
|----------------|---------------------------------------|-----|------|----|------|--|--|--|--|--|--|
| PLAYER | NO | YDS | AVG | TD | LONG | | | | | | |
| Childs, Jarell | 2 | 57 | 28.5 | 1 | 56 | | | | | | |
| Evans, Randall | 1 | 19 | 19.0 | 0 | 19 | | | | | | |
| Zimmerman, Ty | 1 | 3 | 3.0 | 0 | 3 | | | | | | |
| Total | 4 | 79 | 19.8 | 1 | 56 | | | | | | |
| Opponents | 0 | 0 | 0.0 | 0 | 0 | | | | | | |
| | | | | | | | | | | | |

ALL-PURPOSE YARDAGE

| PLAYER | G | RUSH | REC | PR | KOR | IR | TOT | AVG/G | |
|----------------|----|------|------|-----|------|-----|------|-------|--|
| Lockett, Tyler | 13 | 55 | 687 | 44 | 688 | 0 | 1474 | 113.4 | |
| Thompson, T. | 13 | 0 | 526 | 316 | 334 | 0 | 1176 | 90.5 | |
| Hubert, John | 13 | 947 | 98 | 0 | 0 | 0 | 1045 | 80.4 | |
| Klein, Collin | 13 | 920 | 0 | 0 | 0 | 0 | 920 | 70.8 | |
| Harper, Chris | 13 | -7 | 857 | 0 | 6 | 0 | 856 | 65.8 | |
| Pease, Angelo | 11 | 333 | 23 | 0 | 0 | 0 | 356 | 32.4 | |
| Tannahill, T. | 13 | 0 | 284 | 0 | 13 | 0 | 297 | 22.8 | |
| Sams, Daniel | 8 | 235 | 0 | 0 | 0 | 0 | 235 | 29.4 | |
| Malone, Nigel | 13 | 0 | 0 | 0 | 0 | 102 | 102 | 7.8 | |
| Trujillo, Zach | 13 | 0 | 72 | 0 | 22 | 0 | 94 | 7.2 | |
| Sexton, Curry | 11 | 0 | 75 | 0 | 0 | 0 | 75 | 6.8 | |
| Zimmerman, Ty | 11 | 0 | 0 | 0 | 0 | 67 | 67 | 6.1 | |
| Chapman, Allen | 13 | 0 | 0 | 0 | 0 | 64 | 64 | 4.9 | |
| Wilson, Braden | 13 | 13 | 34 | 0 | 0 | 0 | 47 | 3.6 | |
| Miller, Torell | 12 | 0 | 40 | 0 | 0 | 0 | 40 | 3.3 | |
| Brown, Arthur | 13 | 0 | 0 | 0 | 0 | 37 | 37 | 2.8 | |
| Robinson, D. | 3 | 25 | 0 | 0 | 0 | 0 | 25 | 8.3 | |
| Dowling, Laton | 7 | 0 | 0 | 0 | 19 | 0 | 19 | 2.7 | |
| Rose, Robert | 3 | 9 | 0 | 0 | 0 | 0 | 9 | 3.0 | |
| Johnson, Sam | 1 | 6 | 0 | 0 | 0 | 0 | 6 | 6.0 | |
| Kall, Ben | 2 | 3 | 0 | 0 | 0 | 0 | 3 | 1.5 | |
| TEAM | 7 | -17 | 0 | 0 | 0 | 0 | -17 | -2.4 | |
| Total | 13 | 2522 | 2696 | 360 | 1082 | 270 | 6930 | 533.1 | |
| Opponents | 13 | 1649 | 3230 | 14 | 1427 | 51 | 6371 | 490.1 | |

PUNTING

| PLAYER | NO | YDS | AVG | LONG | TB | FC | 120 | BLKD | |
|--------------|----|------|------|------|----|----|-----|------|--|
| Doerr, Ryan | 41 | 1681 | 41.0 | 54 | 5 | 19 | 15 | 0 | |
| Krause, Mark | 4 | 154 | 38.5 | 44 | 0 | 2 | 2 | 0 | |
| Total | 45 | 1835 | 40.8 | 54 | 5 | 21 | 17 | 0 | |
| Opponents | 52 | 2037 | 39.2 | 67 | 2 | 12 | 11 | 0 | |

FIELD GOALS

| PLAYER | FGM-FGA | PCT | 01-19 | 20-29 | 30-39 | 40-49 | 50+ | LG | BLK | |
|-----------|---------|------|-------|-------|-------|-------|-----|----|-----|--|
| Cantele A | 19-23 | 82 6 | 2-2 | 10-11 | 3-4 | 4-6 | 0-0 | 42 | 0 | |

FIELD GOAL SEQUENCE

| GAME | KANSAS STATE | OPPONENTS | |
|----------------|-------------------|----------------|--|
| Missouri State | (23),(19),(25) | (24),(35),(26) | |
| Miami | (21),38 | (32),(27) | |
| North Texas | - | 45 | |
| OKLAHOMA | (23) | (28),(34) | |
| Kansas | - | 24 | |
| Iowa State | (41),(25) | - | |
| West Virginia | (33),(42) | - | |
| Texas Tech | (34),(19) | (37),50 | |
| Oklahoma State | (23),(37),(40),24 | (25),(43),(28) | |
| TCU | (41),(20),48,(27) | 45,(35) | |
| Baylor | (23) | (50) | |
| Texas | - | (37),40 | |
| Oregon | (25), 40 | (33), (24) | |
| () - Made | | | |

KICKOFFS

| PLAYER | NO | YDS | AVG | TB | OB | RETN | NET | YDLN | |
|-------------|----|------|------|----|----|------|------|------|--|
| Cantele, A. | 96 | 5880 | 61.2 | 34 | 2 | | | | |
| Total | 96 | 5880 | 61.2 | 34 | 2 | 1427 | 37.5 | 27 | |
| Opponents | 61 | 3456 | 56.7 | 19 | 2 | 1082 | 31.1 | 33 | |

2012 BIG 12 CHAMPIONS



GAME-BY-GAME PASSING

| COLLIN KLEIN | Att | Comp | Int | Pct | Yards | TD | Long | Sack | Yds | Effic. |
|---------------------------|-----|------|-----|------|------------------|----|------|------|-----|--------|
| Missouri State | 28 | 19 | 0 | 67.9 | 169 | 2 | 37 | 1 | 7 | 142.13 |
| Miami | 11 | 9 | 1 | 81.8 | 210 | 1 | 58 | 1 | 1 | 254.00 |
| North Texas | 20 | 15 | 1 | 75.0 | 230 | 2 | 38 | 0 | 0 | 194.60 |
| at Oklahoma | 21 | 13 | 0 | 61.9 | 149 | 0 | 26 | 0 | 0 | 121.50 |
| Kansas | 14 | 7 | 0 | 50.0 | 129 | 2 | 37 | 0 | 0 | 174.54 |
| at Iowa State | 24 | 16 | 0 | 66.7 | 187 | 0 | 45 | 2 | 11 | 132.12 |
| at West Virginia | 21 | 19 | 0 | 90.5 | 323 | 3 | 58 | 1 | 9 | 266.82 |
| Texas Tech | 26 | 19 | 0 | 73.1 | 233 | 2 | 46 | 1 | 7 | 173.74 |
| Oklahoma State | 22 | 16 | 0 | 72.7 | 245 | 0 | 50 | 1 | 8 | 166.27 |
| at TCU | 21 | 12 | 1 | 57.7 | 145 | 0 | 62 | 3 | 20 | 105.62 |
| at Baylor | 50 | 27 | 3 | 54.0 | 286 | 2 | 36 | 2 | 15 | 103.25 |
| Texas | 14 | 8 | 1 | 57.1 | 184 | 1 | 55 | 1 | 2 | 176.83 |
| Oregon | 32 | 17 | 2 | 53.1 | 151 | 1 | 21 | 1 | 9 | 90.57 |
| TOTALS | 304 | 197 | 9 | 64.8 | 2641 | 16 | 62 | 14 | 89 | 149.22 |
| | | | | | | | | | | |
| DANIEL SAMS | Att | Comp | Int | Pct | Yards | TD | Long | Sack | Yds | Effic. |
| Missouri State | | | | | | | | | | |
| Miami | | | | | | | | | | |
| North Texas | | | | | | | | | | |
| at Oklahoma | | | | | DNP | | | | | |
| Kansas | | | | | | | | | | |
| at Iowa State | | | | | DNP | | | | | |
| at West Virginia | 2 | 1 | 0 | 50.0 | 10 | 0 | 10 | 0 | 0 | 92.00 |
| Texas Tech | | | | | | | | | | |
| Oklahoma State | 6 | 5 | 0 | 83.3 | 45 | 0 | 19 | 0 | 0 | 146.33 |
| at TCU | | | | | DNP | | | | | |
| at Baylor | | | | | | | | | | |
| | | | | | | | | | | |
| Texas | | | | | | | | | | |
| Texas Oregon TOTALS | | | 0 | 75.0 | DNP 55 | 0 | 19 | 0 | 0 | 132.75 |

GAME-BY-GAME RUSHING (NO-YDS/TDs)

| PLAYER | NO-YDS/TDs | MSU | UM | NT | OU | KU | ISU | WVU | TTU | USO | TCU | BU | UT | U0 |
|----------------|------------|----------|----------|---------|----------|----------|----------|---------|---------|---------|---------|---------|----------|---------|
| Hubert, John | 172-892/15 | 12-152/1 | 19-106/1 | 12-38/1 | 23-130/1 | 10-101/4 | 22-79/0 | 16-52/0 | 14-64/2 | 9-38/2 | 11-23/0 | 10-43/0 | 14-67/3 | 17-55/0 |
| Klein, Collin | 194-890/22 | 13-54/0 | 22-71/3 | 11-85/1 | 17-79/1 | 10-116/2 | 25-105/3 | 12-41/4 | 12-83/2 | 17-64/1 | 15-50/2 | 17-39/1 | 23-103/2 | 13-30/1 |
| Pease, Angelo | 53-286/0 | 8-39/0 | 5-18/0 | 0-0/0 | 0-0/0 | 7-62/0 | 13/0 | 7-46/0 | 5-16/0 | 9-72/0 | 6-26/0 | 2-3/0 | 3-8/0 | 7-49/0 |
| Sams, Daniel | 32-235/3 | 3-61/1 | 3-47/2 | 4-19/0 | 0-0/0 | 10-67/0 | 0-0/0 | 2-4/0 | 3-17/0 | 7-20/0 | 0-0/0 | 0-0/0 | 0-0/0 | 0-0/0 |
| Lockett, Tyler | 7-55/0 | 1-8/0 | 2-14/0 | 0-0/0 | 1-3/0 | 0-0/0 | 0-0/0 | 0-0/0 | 1-11/0 | 0-0/0 | 1-17/0 | 1-2/0 | 0-0/0 | 0-0/0 |
| Robinson, D. | 6-25/0 | 0-0/0 | 3-20/0 | 0-0/0 | 0-0/0 | 0-0/0 | 0-0/0 | 2-3/0 | 1-2/0 | 0-0/0 | 0-0/0 | 0-0/0 | 0-0/0 | 0-0/0 |
| Wilson, Braden | 6-13/1 | 2-9/1 | 0-0/0 | 1-1/0 | 0-0/0 | 0-0/0 | 1-2/0 | 0-0/0 | 0-0/0 | 0-0/0 | 0-0/0 | 0-0/0 | 2-1/0 | 0-0/0 |
| Rose, Robert | 4-9/0 | 1-2/0 | 3-7/0 | 0-0/0 | 0-0/0 | 0-0/0 | 0-0/0 | 0-0/0 | 0-0/0 | 0-0/0 | 0-0/0 | 0-0/0 | 0-0/0 | 0-0/0 |
| Johnson, Sam | 2-6/0 | 0-0/0 | 2-6/0 | 0-0/0 | 0-0/0 | 0-0/0 | 0-0/0 | 0-0/0 | 0-0/0 | 0-0/0 | 0-0/0 | 0-0/0 | 0-0/0 | 0-0/0 |
| Thompson, T. | 3-0/0 | 0-0/0 | 1-6/0 | 0-0/0 | 1-5/0 | 0-0/0 | 0-0/0 | 0-0/0 | 0-0/0 | 0-0/0 | 0-0/0 | 111/0 | 0-0/0 | 0-0/0 |

GAME-BY-GAME RECEIVING (NO-YDS/TDs)

| PLAYER | NO-YDS/TDs | MSU | UM | NT | OU | KU | ISU | WVU | TTU | OSU | TCU | BU | UT | U0 |
|-------------------|------------|--------|--------|---------|--------|--------|--------|---------|--------|--------|--------|----------|--------|--------|
| Harper, Chris | 50-786/3 | 3-28/1 | 1-9/0 | 5-78/0 | 2-23/0 | 4-69/0 | 4-51/0 | 6-96/1 | 5-99/0 | 5-89/0 | 1-62/0 | 11-123/1 | 3-59/0 | 8-71/0 |
| Lockett, Tyler | 40-652/4 | 2-6/0 | 3-59/0 | 1-6/0 | 4-37/0 | 1-34/1 | 2-55/0 | 9-194/2 | 7-62/0 | 5-75/0 | 2-28/0 | 2-23/0 | 2-73/1 | 4-35/0 |
| Thompson, T. | 36-514/4 | 5-52/1 | 3-57/0 | 5-102/2 | 3-49/0 | 0-0/0 | 1-23/0 | 2-19/0 | 3-34/1 | 4-65/0 | 4-35/0 | 4-55/0 | 2-23/0 | 1-12/0 |
| Tannahill, Travis | 22-279/1 | 1-37/0 | 0-0/0 | 1-13/0 | 2-34/0 | 2-26/1 | 3-26/0 | 1-11/0 | 0-0/0 | 5-48/0 | 0-0/0 | 6-55/0 | 1-29/0 | 1-5/0 |
| Hubert, John | 16-82/0 | 6-24/0 | | | 1-5/0 | 0-0/0 | 1-3/0 | 0-0/0 | 3-31/0 | 1-4/0 | 2-10/0 | 2-11/0 | 0-0/0 | 2-16/1 |
| Sexton, Curry | 7-75/1 | 1-20/0 | 1-27/1 | 2-8/0 | 0-0/0 | 0-0/0 | 1-3/0 | 0-0/0 | 0-0/0 | 1-9/0 | 1-8/0 | 0-0/0 | 0-0/0 | 0-0/0 |
| Wilson, Braden | 5-34/0 | 0-0/0 | 0-0/0 | 1-23/0 | 1-1/0 | 0-0/0 | 2-7/0 | 0-0/0 | 0-0/0 | 0-0/0 | 1-3/0 | 0-0/0 | 0-0/0 | 0-0/0 |
| Miller, Torrell | 4-40/1 | 0-0/0 | 0-0/0 | 0-0/0 | 0-0/0 | 0-0/0 | 1-11/0 | 1-10/0 | 0-0/0 | 0-0/0 | 0-0/0 | 2-19/1 | 0-0/0 | 0-0/0 |
| Pease, Angelo | 4-11/1 | 1-2/0 | 0-0/0 | 0-0/0 | 0-0/0 | 0-0/0 | 0-0/0 | 1-3/0 | 1-7/1 | 0-0/0 | 11/0 | 0-0/0 | 0-0/0 | 1-12/0 |
| Trujilo, Zach | 2-72/1 | 0-0/0 | 1-58/0 | 0-0/0 | 0-0/0 | 0-0/0 | 1-14/0 | 0-0/0 | 0-0/0 | 0-0/0 | 0-0/0 | 0-0/0 | 0-0/0 | 0-0/0 |













BROWN MILO EVANS DAVIS WILLIAMS

| DEE | ENIC | IVE | STAT | TOI | 29 |
|-----|------|-----|-------------|------|----|
| VEF | CI19 | IVE | SIAI | 1911 | 60 |

| PLAYER | GP | SOLO | AST | TOTAL | TFL/YDS | SACKS | INT-YDS | PBU | QBH | FR | FF | BLK | SA |
|-------------------------------|----|------|-----|-------|----------|----------|---------|----------|-----|-----------|----|-----|----|
| Brown, Arthur | 13 | 65 | 35 | 100 | 7.0-20 | 1.0-8 | 2-37 | 4 | 1 | 1-0 | | | |
| Milo, Jarard | 13 | 58 | 24 | 82 | | | | 5 | | | | | |
| Evans, Randall | 13 | 49 | 27 | 76 | 3.0-14 | 1.0-7 | 1-0 | 6 | | 1-19 | 2 | | |
| Childs, Jarell | 13 | 45 | 21 | 66 | 4.5-20 | 2.5-14 | | 2 | 1 | 2-57 | | | |
| Chapman, Allen | 13 | 44 | 13 | 57 | 2.0-3 | | 5-64 | 5 | | | | _ | _ |
| Davis, Adam | 13 | 39 | 16 | 55 | 12.0-55 | 7.5-46 | | 2 | | | 4 | | |
| Malone, Nigel | 13 | 44 | 7 | 51 | | | 5-102 | 9 | - | | 1 | - | - |
| Zimmerman, Ty | 11 | 39 | 11 | 50 | 3.0-11 | | 5-67 | 2 | • | 2-3 | | • | • |
| Williams, M. | 13 | 33 | 12 | 45 | 15.5-89 | 10.5-74 | 0 0, | 4 | 1 | | 3 | 1 | • |
| Truman, J. | 13 | 21 | 4 | 25 | 2.0-5 | 10.0 / 1 | • | <u> </u> | - | 2-0 | | - | • |
| Barnett, Dante | 13 | 19 | 5 | 24 | 1.0-6 | | · · · | 2 | • | | • | • | |
| Lutui, Vai | 13 | 21 | 2 | 23 | 5.0-11 | 1.0-5 | · · | | • | 1-0 | • | 1 | • |
| Boyd, Javonta | 13 | 15 | 7 | 22 | 6.0-24 | 2.0-18 | • | | • | | 1 | 1 | • |
| Sua, John | 13 | 11 | 9 | 20 | 2.0-7 | 1.0-6 | • | | • | | 1 | 1 | |
| Walker, Tre | 8 | 9 | 10 | 19 | 3.0-5 | 1.0-0 | | | • | | 1 | • | • |
| waiker, ire Tuggle, Justin | 13 | 13 | 6 | 19 | 4.5-22 | 3.0-21 | • | 1 | | • | 1 | • | • |
| | 13 | 13 | 2 | 19 | 3.0-14 | 2.0-12 | | 6 | 1 | 2-0 | | | |
| Mueller, Ryan | 12 | | 2 | 11 | 3.0-14 | 2.0-12 | | 0 | 1 | 2-0 | | • | • |
| Burns, Morgan | | 9 | | | | | • | | • | | | • | |
| Hiebert, Weston | 12 | 5 | 2 | 7 | | | | | | | | | |
| Finau, Alauna | 9 | 4 | 3 | 7 | 0.5-1 | 0.5-1 | | | 1 | | | | |
| Loomis, Jared | 12 | 6 | 1 | 7 | | | • | | • | | | | • |
| Britz, Travis | 11 | 6 | | 6 | 2.0-4 | | | 1 | | | 1 | | |
| Ferguson, T. | 6 | 3 | 2 | 5 | | | | | | 1-0 | | | |
| Fields, Roman | 6 | 3 | 1 | 4 | | | | | | | | | |
| Bonugli, Joseph | 10 | 1 | 3 | 4 | | | | | | | | | |
| Sexton, Curry | 11 | 2 | 2 | 4 | | | | | | | | | |
| Moore, C. | 10 | 4 | | 4 | | | | | | | 1 | | |
| Stephens, Logan | 8 | 2 | 2 | 4 | | | | | | | | | |
| Miles, Carl | 12 | 3 | | 3 | | | | | | | 1 | | |
| Bryant, Marquel | 5 | 2 | 1 | 3 | | | | | | | | | |
| Coleman, J. | 5 | 2 | 1 | 3 | | | | | | | | | |
| Cantele, A. | 13 | 2 | 1 | 3 | | | | | | | | | |
| Weber, Stanton | 8 | | 1 | 1 | | | | | | | | | |
| ucas, C. | 13 | 1 | | 1 | | | | | | | | | |
| Daily, Kip | 6 | | 1 | 1 | | | | | | | | | |
| Reed, Chaquil | 4 | 1 | | 1 | | | | | | | | | |
| Tannahill, T. | 13 | 1 | · · | 1 | • | | | · · · | · · | · · · | | · · | |
| Harper, Chris | 13 | 1 | | 1 | • | | • | | • | • | • | • | • |
| lubert, John | 13 | 1 | • | 1 | | • | | • | • | · · · · · | • | • | • |
| _ockett, Tyler | 13 | 1 | • | 1 | | | • | | • | • | • | • | • |
| Liddle, Drew | 5 | 1 | | 1 | • | | • | | • | 1-0 | | • | • |
| inano, Diov | J | • | • | • | • | • | | | • | 1-0 | • | • | • |
| Total | 13 | 597 | 234 | 831 | 76-311 | 32-211 | 18-270 | 49 | 5 | 13-79 | 16 | 3 | |
| Opponents | 13 | 584 | 210 | 794 | 59.0-208 | 14-89 | 9-51 | 32 | 12 | 3-0 | 8 | J | 1 |



| GAME-BY-G Player | UT-AT-TT | MSU | UM | NT | OU | KU | ISU | WVU | TTU | USU | TCU | BU | UT | UO |
|--|--|----------------------------------|-------------------------|-------------------------|-------------------------|-------------------------|---------------------|-------------------|------------------|------------------|-------------------|-----------------|------------------|--------------------|
| Brown, Arthur | 65-35-100 | 5-0-5 | 7-3-10 | 5-8-13 | 3-5-8 | 3-2-5 | 4-2-6 | 5-3-8 | 3-2-5 | 5-2-7 | 2-0-2 | 9-2-11 | 7-4-11 | 7-2-9 |
| Milo, Jarard | 58-24-82 | 7-3-10 | 4-2-6 | 5-1-6 | 4-2-6 | 5-3-8 | 1-1-2 | 4-3-7 | 2-2-4 | 3-3-6 | 6-1-7 | 5-1-6 | 6-2-8 | 6-0-6 |
| vans, Randall | 49-27-76 | 3-1-4 | 3-2-5 | 3-1-4 | 4-2-6 | 3-1-4 | 2-7-9 | 5-4-9 | 6-2-8 | 6-1-7 | 1-1-2 | 4-1-5 | 5-2-7 | 4-2-6 |
| Childs, Jarell | 46-21-67 | 2-1-3 | 2-1-3 | 3-3-6 | 2-3-5 | 3-2-5 | 1-0-1 | 0-0-0 | 6-3-9 | 5-3-8 | 7-0-7 | 6-4-10 | 7-0-7 | 1-1-2 |
| Chapman, Allen | 44-13-57 | 5-0-5 | 1-0-1 | 5-6-11 | 4-2-6 | 5-1-6 | 0-1-1 | 1-1-2 | 5-0-5 | 4-1-5 | 7-0-7 | 2-0-2 | 3-1-4 | 2-0-2 |
| Davis, Adam | 39-16-55 | 2-0-2 | 4-0-4 | 3-3-6 | 2-2-4 | 6-0-6 | 3-2-5 | 2-1-3 | 1-1-2 | 6-2-8 | 3-1-4 | 1-0-1 | 5-2-7 | 1-1-2 |
| immerman, Ty | 39-11-50 | 2-0-2 | 2-0-2 | 4-0-4 | 2-1-3 | 6-5-11 | 3-3-6 | 5-0-5 | 3-1-4 | 3-1-4 | 4-0-4 | 0-0-0 | 0-0-0 | 5-0-5 |
| Malone, Nigel | 37-12-49 | 4-0-4 | 4-0-4 | 5-1-6 | 3-3-6 | 1-2-3 | 4-0-4 | 5-0-5 | 4-0-4 | 2-0-2 | 5-0-5 | 2-0-2 | 2-0-2 | 3-1-4 |
| Villiams, M. | 33-12-45 | 1-0-1 | 1-1-2 | 3-1-4 | 1-1-2 | 4-1-5 | 0-2-2 | 4-1-5 | 1-1-2 | 1-1-2 | 6-1-7 | 2-0-2 | 2-0-2 | 7-2-9 |
| ruman, J. | 21-4-25 | 4-0-4 | 4-1-5 | 0-0-0 | 1-0-1 | 0-0-0 | 0-0-0 | 1-1-2 | 5-1-6 | 1-1-2 | 0-0-0 | 1-0-1 | 2-0-2 | 2-0-2 |
| Barnett, Dante | 19-5-24 | 1-0-1 | 0-0-0 | 0-0-0 | 0-1-1 | 1-0-1 | 0-1-1 | 0-0-0 | 1-1-2 | 1-0-1 | 0-0-0 | 13-1-14 | 3-1-4 | 0-0-0 |
| _utui, Vai | 21-2-23 | 1-0-1 | 1-0-1 | 2-1-3 | 2-0-2 | 1-1-2 | 2-0-2 | 2-0-2 | 1-0-1 | 0-0-0 | 1-0-1 | 4-0-4 | 3-0-3 | 1-0-1 |
| Boyd, Javonta | 15-7-22 | 2-0-2 | 1-0-1 | 1-3-4 | 2-0-2 | 2-1-3 | 0-1-1 | 1-0-1 | 1-1-2 | 0-0-0 | 1-0-1 | 3-1-4 | 0-0-0 | 1-0-1 |
| Sua, John | 11-9-20 | 0-1-1 | 1-1-2 | 0-1-1 | 0-1-1 | 1-1-2 | 3-1-4 | 0-0-0 | 0-1-1 | 1-0-1 | 2-0-2 | 2-1-3 | 3-0-3 | 1-1-2 |
| uggle, Justin | 13-6-19 | 0-1-1 | 4-0-4 | 0-1-1 | 1-1-2 | 3-1-4 | 1-0-1 | 1-0-1 | 0-1-1 | 0-0-0 | 1-0-1 | 0-0-0 | 1-1-2 | 1-0-1 |
| Valker, Tre | 9-10-19 | 1-0-1 | 0-2-2 | 3-3-6 | 1-1-2 | 2-2-4 | 1-0-1 | 1-2-3 | 0-0-0 | 0-0-0 | 0-0-0 | 0-0-0 | 0-0-0 | 0-0-0 |
| Aueller, Ryan | 12-2-14 | 0-0-0 | 2-0-2 | 1-0-1 | 3-0-3 | 1-1-2 | 0-0-0 | 0-0-0 | 1-1-2 | 0-0-0 | 1-0-1 | 1-0-1 | 0-0-0 | 2-0-2 |
| Burns, Morgan | 9-2-11 | 0-0-0 | 2-0-2 | 1-0-1 | 1-0-1 | 0-1-1 | 1-0-1 | 2-0-2 | 2-0-2 | 0-0-0 | 0-0-0 | 0-0-0 | 0-0-0 | 0-0-0 |
| inau, Alauna | 4-3-7 | 1-0-1 | 1-0-1 | 0-1-1 | 0-0-0 | 2-0-2 | 0-0-0 | 0-0-0 | 0-0-0 | 0-0-0 | 1-0-1 | 0-0-0 | 0-0-0 | 0-0-0 |
| liebert, Weston | 5-2-7 | 2-0-2 | 1-0-1 | 0-1-1 | 0-0-0 | 0-1-1 | 0-0-0 | 1-0-1 | 1-1-2 | 0-0-0 | 0-0-0 | 0-1-1 | 0-0-0 | 0-0-0 |
| Loomis, Jared | 6-1-7 | 1-0-1 | 0-0-0 | 0-0-0 | 0-0-0 | 0-0-0 | 0-0-0 | 2-0-2 | 0-1-1 | 0-0-0 | 0-0-0 | 1-0-1 | 0-0-0 | 2-0-2 |
| Britz, Travis | 6-0-6 | 0-0-0 | 0-0-0 | 0-0-0 | 1-0-1 | 1-0-1 | 0-0-0 | 1-0-1 | 2-0-2 | 1-0-1 | 0-0-0 | 0-0-0 | 0-0-0 | 0-0-0 |
| | | 0-0-0 | 0-0-0 | 0-0-0 | | | | | 0-0-0 | 0-1-1 | | | | |
| erguson, T. | 3-2-5 | | | | 0-0-0 | 0-0-0 | 0-0-0 | 2-1-3 | | | 1-0-0 | 0-0-0 | 0-0-0 | 0-0-0 |
| Fields, Roman | 3-1-4 | 0-0-0 | 0-0-0 | 0-0-0 | 0-0-0 | 0-0-0 | 0-0-0 | 0-0-0 | 0-0-0 | 0-0-0 | 0-0-0 | 1-0-1 | 2-1-3 | 0-0-0 |
| Moore, Mike | 4-0-4 | 0-0-0 | 0-0-0 | 1-0-1 | 0-0-0 | 2-0-2 | 0-0-0 | 0-0-0 | 0-0-0 | 0-0-0 | 0-0-0 | 0-0-0 | 0-0-0 | 1-0-1 |
| Stephens, Logan | 2-2-4 | 0-0-0 | 0-0-0 | 0-0-0 | 0-0-0 | 0-0-0 | 0-0-0 | 0-0-0 | 0-1-1 | 0-0-0 | 2-0-2 | 0-0-0 | 0-1-1 | 0-0-0 |
| Bryant, Marquel | 2-1-3 | 1-0-1 | 0-0-0 | 0-0-0 | 0-0-0 | 0-0-0 | 0-0-0 | 0-1-1 | 1-0-1 | 0-0-0 | 0-0-0 | 0-0-0 | 0-0-0 | 0-0-0 |
| Miles, Carl | 3-0-3 | 0-0-0 | 0-0-0 | 1-0-1 | 0-0-0 | 0-0-0 | 0-0-0 | 1-0-1 | 1-0-1 | 0-0-0 | 0-0-0 | 0-0-0 | 0-0-0 | 0-0-0 |
| Harper, Chris | 1-0-1 | 0-0-0 | 0-0-0 | 0-0-0 | 0-0-0 | 0-0-0 | 0-0-0 | 0-0-0 | 0-0-0 | 0-0-0 | 0-0-0 | 0-0-0 | 0-0-0 | 1-0-1 |
| Villiams, M. | TFL-YDS 13.5-78 | MSU 0.0-0 | UM 0.0-0 | NT 2.0-8 | OU 0.0-0 | KU 2.0-9 | ISU 0.0-0 | WVU 2.5-15 | TTU 1.0-7 | OSU 0.0-0 | TCU 3.0-28 | BU 1.0-2 | UT 2.0-11 | U0 2.0-9 |
| Oavis, Adam | 11.0-45 | 0.0-0 | 2.0-13 | 1.5-2 | 0.5-1 | 2.0-2 | 0.0-0 | 2.5-13 | 0.5-1 | 0.5-3 | 1.5-10 | 0.0-0 | 1.0-10 | 0.0-0 |
| Boyd, Javonta | 6.0-24 | 1.0-1 | 1.0-1 | 1.5-4 | 1.0-9 | 1.0-9 | 0.0-0 | 0.0-0 | 0.5-0 | 0.0-0 | 0.0-0 | 0.0-0 | 0.0-0 | 0.0-0 |
| Brown, Arthur | 7.0-20 | 1.0-1 | 2.0-10 | 0.0-0 | 0.0-0 | 1.0-2 | 0.0-0 | 2.0-4 | 0.0-0 | 0.0-0 | 0.0-0 | 0.0-0 | 0.0-0 | 1.0-3 |
| Childs, Jarell | 4.5-20 | 0.0-0 | 0.0-0 | 0.0-0 | 0.0-0 | 1.0-9 | 0.0-0 | 0.0-0 | 1.0-5 | 1.5-4 | 1.0-2 | 0.0-0 | 0.0-0 | 0.0-0 |
| utui, Vai | 4.0-8 | 0.0-0 | 1.0-1 | 0.0-0 | 0.0-0 | 0.0-0 | 0.0-0 | 0.0-0 | 0.0-0 | 0.0-0 | 1.0-5 | 2.0-2 | 1.0-3 | 0.0-0 |
| Tuggle, Justin | 3.5-16 | 0.0-0 | 2.0-5 | 0.0-0 | 1.5-11 | 0.0-0 | 0.0-0 | 0.0-0 | 0.0-0 | 0.0-0 | 0.0-0 | 0.0-0 | 1.0-6 | 0.0-0 |
| immerman, Ty | 3.0-11 | 0.0-0 | 0.0-0 | 1.0-8 | 1.0-2 | 0.0-0 | 0.0-0 | 0.0-0 | 1.0-1 | 0.0-0 | 0.0-0 | 0.0-0 | 0.0-0 | 0.0-0 |
| Valker, Tre | 3.0-5 | 0.0-0 | 0.0-0 | 1.0-2 | 0.0-0 | 2.0-3 | 0.0-0 | 0.0-0 | 0.0-0 | 0.0-0 | 0.0-0 | 0.0-0 | 0.0-0 | 0.0-0 |
| Nueller, Ryan | 3.0-14 | 0.0-0 | 0.0-0 | 1.0-11 | 0.0-0 | 0.0-0 | 0.0-0 | 0.0-0 | 1.0-1 | 0.0-0 | 0.0-0 | 0.0-0 | 0.0-0 | 1.0-2 |
| Evans, Randall | 2.0-7 | 0.0-0 | 0.0-0 | 0.0-0 | 0.0-0 | 0.0-0 | 0.0-0 | 1.0-3 | 0.0-0 | 0.0-0 | 0.0-0 | 1.0-4 | 1.0-7 | 0.0-0 |
| ruman, Jonathan | 2.0-5 | 0.0-0 | 1.0-3 | 0.0-0 | 0.0-0 | 0.0-0 | 0.0-0 | 0.0-0 | 1.0-2 | 0.0-0 | 0.0-0 | 0.0-0 | 0.0-0 | 0.0-0 |
| Britz, Travis | 2.0-4 | 0.0-0 | 0.0-0 | 0.0-0 | 0.0-0 | 1.0-1 | 0.0-0 | 0.0-0 | 0.0-0 | 1.0-3 | 0.0-0 | 0.0-0 | 0.0-0 | 0.0-0 |
| Chapman, Allen | 2.0-3 | 0.0-0 | 0.0-0 | 2.0-3 | 0.0-0 | 0.0-0 | 0.0-0 | 0.0-0 | 0.0-0 | 0.0-0 | 0.0-0 | 0.0-0 | 0.0-0 | 0.0-0 |
| Barnett, Dante | 1.0-6 | 0.0-0 | 0.0-0 | 0.0-0 | 0.0-0 | 0.0-0 | 0.0-0 | 0.0-0 | 0.0-0 | 0.0-0 | 0.0-0 | 1.0-6 | 0.0-0 | 0.0-0 |
| Sua, John | 2.0-7 | 0.0-0 | 1.0-6 | 0.0-0 | 0.0-0 | 0.0-0 | 0.0-0 | 0.0-0 | 0.0-0 | 0.0-0 | 0.0-0 | 0.0-0 | 0.0-0 | 1.0-1 |
| inau, Alauna | 0.5-1 | 0.0-0 | 0.0-0 | 0.0-0 | 0.0-0 | 0.0-0 | 0.0-0 | 0.0-0 | 0.0-0 | 0.0-0 | 0.5-1 | 0.0-0 | 0.0-0 | 0.0-0 |
| otal | 71.0-296 | 2.0-2 | 10.0-39 | 10.0-38 | 4.0-23 | 10.0-35 | 0.0-0 | 8.0-35 | 6.0-17 | 3.0-10 | 7.0-46 | 5.0-14 | 6.0-37 | 4.0-15 |
| | | | | | | | | | | | | | | |
| GAME-BY-G Player | IAIVIE SAUI TFL-YDS | KS (TFL-YD MSU | (2) MU | NT | OU | KU | ISU | WVU | TTU | USU | TCU | BU | UT | UO |
| Villiams, M. | 8.5-60 | 0.0-0 | 0.0-0 | 1.0-5 | 0.0-0 | 2.0-9 | 0.0-0 | 2.5-15 | 1.0-7 | 0.0-0 | 2.0-24 | 0.0-0 | 1.0-10 | 1.0-4 |
| Villiams, IVI. Davis, Adam | 6.5-36 | 0.0-0 | 2.0-13 | 1.0-5 | 0.0-0 | 0.0-0 | 0.0-0 | 1.5-10 | 0.0-0 | 0.0-0 | 1.5-10 | 0.0-0 | 1.0-10 | 0.0-0 |
| | | | | | | | | | | | | | | |
| Childs, Jarell | 2.5-14 | 0.0-0 | 0.0-0 | 0.0-0 | 0.0-0 | 1.0-9 | 0.0-0 | 0.0-0 | 0.0-0 | 0.5-3 | 1.0-2 | 0.0-0 | 0.0-0 | 0.0-0 |
| | 2.0-18 2.0-15 | 0.0-0 | 0.0-0 | 0.0-0 | 1.0-9 | 1.0-9 | 0.0-0 | 0.0-0 | 0.0-0 | 0.0-0 | 0.0-0 | 0.0-0 | 0.0-0 | 0.0-0 |
| Boyd, Javonta | / 11=17 | 0.0-0 | 1.0-4 | 0.0-0 | 1.0-11 | 0.0-0 | 0.0-0 | 0.0-0 | 0.0-0 | 0.0-0 | 0.0-0 | 0.0-0 | 1.0-6 | 0.0-0 |
| Boyd, Javonta uggle, Justin | | 0.0-0 | 0.0-0 | 1.0-11 | 0.0-0 | 0.0-0 | 0.0-0 | 0.0-0 | 1.0-1 | 0.0-0 | 0.0-0 | 0.0-0 | 0.0-0 | 0.0-0 |
| Boyd, Javonta uggle, Justin Mueller, Ryan | 2.0-12 | | | | 11 11 11 | 0.0-0 | 0.0-0 | 0.0-0 | 0.0-0 | 0.0-0 | 0.0-0 | 0.0-0 | 0.0-0 | 0.0-0 |
| Boyd, Javonta uggle, Justin Mueller, Ryan Brown, Arthur | 2.0-12 1.0-8 | 0.0-0 | 1.0-8 | 0.0-0 | | | 000 | 0.0.0 | 000 | 000 | 0.0.0 | 0.0.0 | 0.0.0 | 000 |
| Boyd, Javonta uggle, Justin Mueller, Ryan Brown, Arthur Sua, John | 2.0-12 1.0-8 1.0-6 | 0.0-0 0.0-0 | 1.0-6 | 0.0-0 | 0.0-0 | 0.0-0 | 0.0-0 | 0.0-0 | 0.00 | 0.0-0 | 0.0-0 | 0.0-0 | 0.0-0 | 0.0-0 |
| Boyd, Javonta Tuggle, Justin Mueller, Ryan Brown, Arthur Sua, John Lutui, Vai | 2.0-12 1.0-8 1.0-6 1.0-5 | 0.0-0 0.0-0 0.0-0 | 1.0-6 0.0-0 | 0.0-0 0.0-0 | 0.0-0 0.0-0 | 0.0-0 0.0-0 | 0.0-0 | 0.0-0 | 0.0-0 | 0.0-0 | 1.0-5 | 0.0-0 | 0.0-0 | 0.0-0 |
| Goyd, Javonta Fuggle, Justin Mueller, Ryan Brown, Arthur Sua, John Lutui, Vai Evans, Randall | 2.0-12 1.0-8 1.0-6 1.0-5 1.0-7 | 0.0-0 0.0-0 0.0-0 0.0-0 | 1.0-6 0.0-0 0.0-0 | 0.0-0 0.0-0 0.0-0 | 0.0-0 0.0-0 0.0-0 | 0.0-0 0.0-0 0.0-0 | 0.0-0 0.0-0 | 0.0-0 0.0-0 | 0.0-0 0.0-0 | 0.0-0 0.0-0 | 1.0-5 0.0-0 | 0.0-0 0.0-0 | 0.0-0 1.0-7 | 0.0-0 0.0-0 |
| Boyd, Javonta Tuggle, Justin Mueller, Ryan Brown, Arthur Sua, John Lutui, Vai | 2.0-12 1.0-8 1.0-6 1.0-5 | 0.0-0 0.0-0 0.0-0 | 1.0-6 0.0-0 | 0.0-0 0.0-0 | 0.0-0 0.0-0 | 0.0-0 0.0-0 | 0.0-0 | 0.0-0 | 0.0-0 | 0.0-0 | 1.0-5 | 0.0-0 | 0.0-0 | 0.0-0 |

— 104 — #**FAMILY**



GAME-BY-GAME SUMMARIES

| | Final | | | | | | | | Rushing Passing | | | | | Total (| Offense | Punting | Fumbles | Penalty | Third | Total | | |
|--------------|-------|----|----|----|--------|----|----|----|-----------------|-----|-----|----|---------|---------|---------|---------|---------|---------|---------|--------|-------|-------|
| GAME | Score | 1 | 2 | 3 | 4 (OT) | Ru | Pa | Pn | Tot | Att | Yds | TD | A-C-I | Yds | TD | Att | Yds | No-Avg | No-Lost | No-Yds | Downs | ToP |
| Missouri St. | 9 | 3 | 3 | 3 | 0 | 6 | 13 | 0 | 19 | 26 | 95 | 0 | 51-26-1 | 323 | 0 | 77 | 418 | 6-47.2 | 2-1 | 3-30 | 4-17 | 28:14 |
| K-State | 51 | 3 | 6 | 7 | 35 | 13 | 7 | 1 | 21 | 40 | 324 | 3 | 28-29-0 | 169 | 2 | 68 | 493 | 4-38.5 | 0-0 | 2-15 | 5-13 | 31:46 |
| Miami | 13 | 3 | 3 | 0 | 7 | 2 | 9 | 2 | 13 | 29 | 40 | 0 | 28-21-0 | 222 | 1 | 57 | 262 | 4-40.0 | 3-3 | 4-30 | 5-13 | 22:44 |
| K-State | 52 | 14 | 10 | 7 | 21 | 19 | 7 | 1 | 27 | 60 | 288 | 6 | 11-9-1 | 210 | 1 | 71 | 498 | 1-52.0 | 2-0 | 2-12 | 8-11 | 37:16 |
| North Texas | 21 | 7 | 0 | 6 | 8 | 10 | 10 | 1 | 21 | 40 | 145 | 2 | 28-25-0 | 208 | 1 | 68 | 353 | 5-34.4 | 2-0 | 3-35 | 7-15 | 37:04 |
| K-State | 35 | 7 | 7 | 7 | 14 | 6 | 12 | 3 | 21 | 28 | 143 | 2 | 20-15-1 | 230 | 2 | 48 | 373 | 2-41.0 | 2-1 | 1-15 | 5-7 | 22:56 |
| K-State | 24 | 0 | 10 | 0 | 14 | 9 | 10 | 0 | 19 | 44 | 213 | 2 | 21-13-0 | 149 | 0 | 65 | 362 | 5-37.0 | 0-0 | 3-24 | 7-14 | 34:47 |
| Oklahoma | 19 | 3 | 3 | 7 | 6 | 6 | 17 | 1 | 24 | 27 | 87 | 1 | 43-28-1 | 298 | 1 | 70 | 386 | 3-37.7 | 3-2 | 4-25 | 4-10 | 25:13 |
| Kansas | 16 | 7 | 7 | 2 | 0 | 13 | 11 | 0 | 24 | 49 | 175 | 1 | 32-19-3 | 213 | 1 | 81 | 388 | 3-31.0 | 2-2 | 2-10 | 8-17 | 36:56 |
| K-State | 56 | 7 | 14 | 28 | 7 | 17 | 5 | 0 | 22 | 37 | 346 | 6 | 14-7-0 | 129 | 2 | 51 | 475 | 2-45.0 | 1-0 | 1-5 | 2-5 | 23:04 |
| K-State | 27 | 3 | 14 | 7 | 3 | 13 | 9 | 3 | 25 | 52 | 177 | 3 | 24-16-0 | 187 | 0 | 76 | 364 | 5-39.4 | 1-1 | 9-62 | 8-17 | 40:54 |
| Iowa State | 21 | 0 | 14 | 0 | 7 | 2 | 9 | 1 | 12 | 24 | 65 | 1 | 36-16-1 | 166 | 2 | 60 | 231 | 5-38.0 | 0-0 | 8-52 | 4-12 | 19:06 |
| K-State | 55 | 10 | 21 | 21 | 3 | 8 | 15 | 1 | 24 | 39 | 146 | 4 | 23-20-0 | 333 | 3 | 62 | 479 | 1-47.0 | 0-0 | 6-55 | 6-9 | 33:22 |
| W. Virginia | 14 | 0 | 7 | 0 | 7 | 6 | 9 | 3 | 18 | 27 | 88 | 0 | 35-23-2 | 155 | 1 | 62 | 243 | 4-39.2 | 1-0 | 4-29 | 7-14 | 26:38 |
| Texas Tech | 24 | 7 | 3 | 7 | 7 | 7 | 18 | 1 | 26 | 27 | 111 | 1 | 50-35-1 | 331 | 2 | 77 | 442 | 3-26.3 | 2-2 | 6-80 | 6-13 | 29:26 |
| K-State | 55 | 3 | 10 | 21 | 21 | 13 | 13 | 4 | 30 | 36 | 193 | 4 | 27-19-0 | 233 | 2 | 63 | 426 | 2-32.5 | 1-0 | 5-45 | 6-11 | 30:34 |
| Okla. State | 30 | 7 | 10 | 3 | 10 | 6 | 19 | 1 | 26 | 24 | 87 | 0 | 47-27-4 | 417 | 2 | 71 | 504 | 3-40.0 | 1-1 | 5-44 | 3-12 | 22:08 |
| K-State | 44 | 7 | 24 | 7 | 6 | 10 | 12 | 3 | 25 | 43 | 191 | 3 | 28-21-0 | 290 | 0 | 71 | 481 | 4-40.8 | 0-0 | 2-13 | 5-13 | 37:52 |
| K-State | 23 | 10 | 3 | 10 | 0 | 6 | 6 | 0 | 12 | 34 | 115 | 2 | 21-12-1 | 145 | 0 | 55 | 260 | 5-45.8 | 1-1 | 1-5 | 5-13 | 29:44 |
| TCU | 10 | 0 | 0 | 0 | 10 | 7 | 8 | 0 | 15 | 33 | 96 | 0 | 33-18-1 | 178 | 1 | 66 | 274 | 7-36.9 | 2-1 | 4-25 | 4-15 | 30:16 |
| K-State | 24 | 7 | 10 | 7 | 0 | 7 | 13 | 1 | 21 | 31 | 76 | 1 | 51-27-3 | 286 | 2 | 82 | 362 | 5-47.2 | 1-0 | 7-60 | 8-19 | 30:18 |
| Baylor | 52 | 14 | 14 | 24 | 0 | 18 | 10 | 1 | 29 | 49 | 342 | 5 | 32-20-2 | 238 | 2 | 81 | 580 | 3-48.0 | 1-0 | 5-65 | 10-15 | 29:42 |
| Texas | 24 | 0 | 10 | 7 | 7 | 6 | 13 | 2 | 21 | 30 | 99 | 2 | 35-26-2 | 314 | 2 | 65 | 413 | 3-43.3 | 3-1 | 6-69 | 5-12 | 29:05 |
| K-State | 42 | 7 | 0 | 14 | 21 | 7 | 8 | 0 | 15 | 45 | 178 | 5 | 14-8-1 | 184 | 1 | 59 | 362 | 4-38.5 | 1-0 | 3-35 | 8-13 | 30:55 |
| Oregon | 35 | 15 | 7 | 10 | 3 | 14 | 7 | 1 | 22 | 45 | 240 | 1 | 24-12-0 | 166 | 2 | 69 | 385 | 3-46.0 | 0-0 | 5-33 | 4-13 | 26:54 |
| K-State | 17 | 0 | 10 | 0 | 7 | 10 | 9 | 1 | 20 | 37 | 132 | 1 | 33-17-2 | 151 | 1 | 70 | 283 | 5-36.2 | 0-0 | 7-57 | 7-15 | 33:06 |

AVERAGE STARTING FIELD POSITION

| | Total | Total | Average | Started | Total | | | | | | | | Total |
|-----------|--------|----------|------------|---------|--------|----|----|-----|-------|-------|----|-------|--------|
| | Drives | Yd. Line | Field Pos. | in Opp. | Scores | TD | FG | MFG | Punts | Downs | To | Clock | Points |
| Total | 141 | 5,364 | KS 38 | 36 | 74 | 56 | 18 | 3 | 40 | 1 | 9 | 12 | 469 |
| Opponents | 140 | 3,610 | Own 26 | 6 | 42 | 28 | 14 | 5 | 49 | 9 | 29 | 8 | 237 |

GAME-BY-GAME OFFENSIVE STARTERS

| OPPONENT | WR | LT | LG | C | RG | RT | TE | QB | FB | RB | WR |
|----------------|--------|-------|-----------|--------|--------|-----------|---------------|-------|---------------|--------|----------|
| Missouri State | Harper | Lucas | Puetz | Finney | Taylor | Whitehair | Thompson (wr) | Klein | Sexton (wr) | Pease | Lockett |
| Miami | Harper | Lucas | Whitehair | Finney | Taylor | Rooks | Thompson (wr) | Klein | Wilson | Hubert | Lockett |
| North Texas | Harper | Lucas | Whitehair | Finney | Taylor | Rooks | Tannahill | Klein | Wilson | Hubert | Lockett |
| Oklahoma | Harper | Lucas | Whitehair | Finney | Taylor | Rooks | Tannahill | Klein | Thompson (wr) | Hubert | Lockett |
| Kansas | Harper | Lucas | Whitehair | Finney | Taylor | Rooks | Tannaill | Klein | Thompson (wr) | Hubert | Lockett |
| Iowa State | Harper | Lucas | Whitehair | Finney | Taylor | Rooks | Sexton (wr) | Klein | Thompson (wr) | Hubert | Lockett |
| West Virginia | Harper | Lucas | Whitehair | Finney | Taylor | Rooks | Tannahill | Klein | Wilson | Hubert | Lockett |
| Texas Tech | Harper | Lucas | Whitehair | Finney | Taylor | Rooks | Tannahill | Klein | Wilson | Hubert | Lockett |
| Oklahoma State | Harper | Lucas | Whitehair | Finney | Taylor | Rooks | Tannahill | Klein | Wilson | Hubert | Lockett |
| TCU | Harper | Lucas | Whitehair | Finney | Taylor | Rooks | Tannahill | Klein | Wilson | Hubert | Lockett |
| Baylor | Harper | Lucas | Stiverson | Finney | Taylor | Rooks | Tannahill | Klein | Miller (wr) | Hubert | Thompson |
| Texas | Harper | Lucas | Stiverson | Finney | Taylor | Whitehair | Tannahill | Klein | Wilson | Hubert | McFall |
| Oregon | Harper | Lucas | Puetz | Finney | Taylor | Whitehair | Tannahill | Klein | Thompson (wr) | Hubert | Lockett |

GAME-BY-GAME DEFENSIVE STARTERS

| OPPONENT | DE | DT | DT | DE | LB | LB | LB | CB | SS | FS | СВ |
|----------------|-------|-------|-----|----------|-------|--------|------------|---------|-----------|------|--------|
| Missouri State | Davis | Lutui | Sua | Williams | Brown | Tuggle | Walker | Chapman | Zimmerman | Milo | Malone |
| Miami | Davis | Lutui | Sua | Williams | Brown | Tuggle | Walker | Chapman | Zimmerman | Milo | Malone |
| North Texas | Davis | Lutui | Sua | Williams | Brown | Tuggle | Walker | Chapman | Zimmerman | Milo | Malone |
| Oklahoma | Davis | Lutui | Sua | Williams | Brown | Childs | Evans (db) | Chapman | Zimmerman | Milo | Malone |
| Kansas | Davis | Lutui | Sua | Williams | Brown | Tuggle | Walker | Chapman | Zimmerman | Milo | Malone |
| Iowa State | Davis | Lutui | Sua | Williams | Brown | Childs | Evans (db) | Chapman | Zimmerman | Milo | Malone |
| West Virginia | Davis | Lutui | Sua | Williams | Brown | Childs | Evans (db) | Chapman | Zimmerman | Milo | Malone |
| Texas Tech | Davis | Lutui | Sua | Williams | Brown | Childs | Evans (db) | Chapman | Zimmerman | Milo | Malone |
| Oklahoma State | Davis | Lutui | Sua | Williams | Brown | Childs | Evans (db) | Chapman | Zimmerman | Milo | Malone |
| TCU | Davis | Lutui | Sua | Williams | Brown | Childs | Tuggle | Chapman | Zimmerman | Milo | Malone |
| Baylor | Davis | Lutui | Sua | Williams | Brown | Childs | Evans (db) | Chapman | Barnett | Milo | Malone |
| Texas | Davis | Lutui | Sua | Williams | Brown | Childs | Tuggle | Chapman | Barnett | Milo | Malone |
| Oregon | Davis | Lutui | Sua | Williams | Brown | Childs | Evans (db) | Chapman | Zimmerman | Milo | Malone |



SCORING DRIVES - KANSAS STATE

No. of Total Drive Score Drive Scoring Type of OPPONENT Qtr/Time Play Yards Start **Plays** Time Score Cantele 23 vd field goal 9:26/1st KS 25 Missouri State 69 5:34 FG Missouri State KS 47 Cantele 19 yd field goal 3:35/2nd 6:23 FG Cantele 25 yd field goal Missouri State 10 0:18/2nd 58 1:47 FG KS 34 Missouri State 48 TD 7:06/3rd MS 48 Thompson 18 yd pass from Klein 3:37 Missouri State 32 TD 14:19/4th 1:47 MS 32 Wilson 4 vd run Missouri State 98 0.51 TD 11:46/4th KS 2 Hubert 95 vd run 10:03/4th Harper 1 yd pass from Klein Missouri State MS 8 8 0:52TD 3:43/4th Missouri State 68 3:11 TD KS 32 Sams 46 vd run Missouri State 1:56/4th Thompson 89 yd punt return TD KS 35 65 6:47 TD 8:13/1st Miami Klein 1 vd run Miami 2:52/1st KS 42 Klein 6 yd run 58 TD 2:21 Cantele 21 yd field goal 10 55 FG 10:20/2nd KS 41 Miami 4:51 Sexton 27 yd pass from Klein Miami 38 TD 6:10/2nd **UM 38** 2:10 Miami TD 9:16/3rd KS 29 Klein 1 vd run 71 2:51 10 97 TD 11-12/4th KS 3 Hubert 4 yd run Miami 4.56 TD 10:51/4th UM 15 Miami 0:05 Sams 15 yd run 15 Sams 11 yd run 5:30/4th Miami 67 3:40 TD KS 33 3:47/1st Lockett 96 yd kick return North Texas TD 72 2:22 NT 28 Thompson 38 yd pass from Klein 2:24/2nd North Texas TD TD 3:15/3rd Thompson 21 yd pass from Klein NT 23 North Texas 3:48 TD 13:20/4th 75 2:22 NT 25 Hubert 6 vd run North Texas North Texas 65 4:09 TD 6:44/4th NT 49 Klein 1 yd run Childs 1 yd fumble return Oklahoma 12:20/1st TD Cantele 23 vd field goal Oklahoma 13 88 6:59 FG 2-28/1st KS 6 Oklahoma 13:16/4th 38 3:04 TD **OU 38** Klein 5 yd run 77 TD Hubert 9 vd run Oklahoma 4:32 7:27 KS 23 4:37/1st Hubert 20 yd run Kansas 2:47 TD KS 26 TD 11:54/2nd 65 1:29 Lockett 34 vd pass from Klein Kansas KS 35 9:35/2nd 1:08 TD KS 40 Kansas 60 Klein 1 vd run TD 10:56/3rd KU 19 Tannahill 2 yd pass from Klein 19 2:02 Kansas 7-43/3rd Hubert 32 yd run Kansas 32 0.09 TD KII 32 40 TD 5:07/3rd KU 40 Hubert 1 yd run Kansas 1:28 45 0:39 TD 2:21/3rd KU 45 Klein 28 vd run Kansas 43 TD 12:30/4th KU 43 Hubert 10 yd run Kansas 3:03 58 6:58/1st Cantele 41 vd field goal Iowa State 14 6:42 FG KS 24 Iowa State TD 8:18/2nd 75 KS 25 Klein 2 vd run 12 6:40 TD Iowa State 69 1:30 0:49/2nd KS 31 Klein 6 vd run Iowa State 30 2:37 TD 1:33/3rd IS 30 Klein 12 yd run Cantele 25 yd field goal 4:24/4th Iowa State 14 67 8:10 KS 25 11:25/1st Cantele 33 vd field goal West Virginia 41 3.35 FG KS 43 Lockett 10 yd pass from Klein West Virginia 92 TD 3:33/1st KS 08 5:25 West Virginia 64 4:10 TD 11:23/2nd KS 36 Klein 1 vd run 4:27/2nd Klein 8 yd run West Virginia TD KS 25 75 3:28 78 TD 0:17/2nd KS 22 West Virginia 3:50 Klein 1 vd run Harper 21 yd pass from Klein West Virginia TD 13:55/3rd WV 24 24 0:51 16 TD 9:00/3rd WV 16 West Virginia 2:34 Klein 1 vd run West Virginia 3:35 TD 2:25/3rd Lockett 20 yd pass from Klein KS 23 West Virginia 3:48/4th WV 42 Cantele 42 yd field goal 17 3:35 FG Texas Tech (3) 1.34 FG 0-15/1st TT 14 Cantele 34 vd field goal Texas Tech 59 3:52 TD 8:45/2nd KS 41 Hubert 4 yd run 65 3:24 1:35/2nd Cantele 19 yd field goal Texas Tech FG KS 33 3:29 TD 11:31/3rd Thompson 21 yd pass from Klein Texas Tech 75 KS 25 20 0:43 TD 10:32/3rd Texas Tech TT 20 Klein 16 yd run 74 TD 4:29/3rd Texas Tech 1:49 Klein 22 vd run KS 26 11 70 TD 12:48/4th 5:04 KS 30 Hubert 15 vd run Texas Tech TD 11:47/4th Brown 37 vd interception return Texas Tech 34 Pease 7 yd pass from Klein 2:08 7:37/4th TT 35 Texas Tech TD 75 TD 5:58/1st Oklahoma State 3:04 KS 25 Hubert 1 vd run Oklahoma State 5:20 FG 14:13/2nd KS 20 Cantele 23 vd field goal Oklahoma State 32 TD 10:51/2nd 2:20 **OS 32** Hubert 5 vd run Oklahoma State 7:35/2nd Lockett 100 yd kickoff return TD TD 2:35/2nd Chapman 29 yd interception ret Oklahoma State Oklahoma State 93 3:57 TD 9:47/3rd KS 7 Klein 1 vd run Oklahoma State 14:50/4th 0S 38 Cantele 37 yd field goal 18 3:22 FG Oklahoma State 2.19 FG 10-47/4th OS 33 Cantele 40 yd field goal KS 11 Klein 7 vd run TCU 89 2:04 TD 8:14/1st TCU 17 2:15 FG 2:59/1st TCU 41 Cantele 41 yd field goal TCU 0:28/2nd TCU 05 2:05 FG Cantele 20 yd field goal TCU 58 TD 8:21/3rd 4:16 KS 42 Klein 34 vd run TCU FG 4:24/3rd TCU 18 Cantele 27 yd field goal 1:27 38 Miller 8 yd pass from Klein 3:17 TD 9:47/1st BU 38 Baylor Baylor 63 1:00 TD 1:47/2nd KS 37 Harper 7 yd pass from Klein 0:00/2nd Cantele 23 yd field goal 10 KS 31 Baylor 63 0.51FG TD Baylor 0.05 12-25/3rd BII 1 Klein 1 yd run Klein 1 yd run Hubert 2 vd run Texas 0:03 TD 11:33/1st UT 1 TD 10:59/3rd Texas 4:01 KS 25 0:47/3rd TD KS 33 Hubert 2 yd run Texas 67 6:37 0:08 TD 14:06/4th KS 45 Lockett 55 vd pass from Klein 55 Texas 3:11/4th 1:53/4th 4:42 UT 39 Hubert 1 yd run 39 TD Texas 10 0:58 TD UT 10 Klein 9 vd run Texas 13-26/2nd 10 58 5.12 TD KS 42 Klein 6 vd run Oregon Cantele 25 rd field goal 59 FG 5:22/2nd **KS33** Oregon 13 6:36 Hubert 10 yd pass from Klein 72 5:00 11:35/4th Oregon

SCORING DRIVES - OPPONENTS

| OOOMING | | | 1 1 0111 | -1110 | | | |
|----------------|-----------------|----------------|---------------|------------------|-------------------|----------------|-------------------------------------|
| OPPONENT | No. of Plays | Total Yards | Drive Time | Type of Score | Score Qtr/Time | Drive Start | Scoring Play |
| Missouri State | 6 | 53 | 2:24 | FG | 0:15/1st | MS 40 | Witmer 24 yd field goal |
| Missouri State | 5 | 57 | 1:30 | FG | 2:05/2nd | MS 25 | Witmer 35 yd field goal |
| Missouri State | 11 | 66 | 4:17 | FG | 10:43/3rd | MS 25 | Witmer 26 yd field goal |
| Miami | 7 | 60 | 2:41 | FG | 0:11/1st | U 25 | Wieclaw 32 yd field goal |
| Miami | 7 | 50 | 1:42 | FG | 0:00/2nd | U 25 | Wieclaw 27 yd field goal |
| Miami | 4 | 17 | 1:39 | TD | 3:51/4th | KS 17 | Walford 2 yd pass from Williams |
| North Texas | 11 | 55 | 6:05 | TD | 4:00/1st | KS 45 | Chancellor 6 yd run |
| North Texas | 14 | 88 | 7:57 | TD | 7:03/3rd | KS 12 | Jimmerson 1 yd run |
| North Texas | 8 | 63 | 4:13 | TD | 2:31/4th | KS 37 | Chancellor 19 yd pass from Thompson |
| Oklahoma | 15 | 80 | 5:35 | FG | 6:16/1st | OU 9 | Hunnicutt 28 yd field goal |
| Oklahoma | 9 | 58 | 1:53 | FG | 0:35/2nd | OU 25 | Hunnicutt 34 yd field goal |
| Oklahoma | 11 | 88 | 3:46 | TD | 5:00/3rd | 0U 12 | Bell 3 yd run |
| Oklahoma | 10 | 65 | 4:09 | TD | 4:09/4th | OU 35 | Shepard 10 yd pass from Jones |
| Kansas | 12 | 83 | 5:52 | TD | 7:24/1st | KU 17 | Pierson 19 yd pass from Crist |
| Kansas | 15 | 73 | 6:14 | TD | 13:23/2nd | KU 27 | Sims 1 yd run |
| Iowa State | 12 | 57 | 3:52 | TD | 14:58/2nd | IS 43 | Johnson 2 yd pass from Barnett |
| Iowa State | 5 | 42 | 2:10 | TD | 2:26/2nd | KS 42 | Brun 30 yd pass from Barnett |
| Iowa State | 13 | 75 | 3:59 | TD | 12:34/4th | IS 25 | Woody 2 yd run |
| West Virginia | | | | TD | 4:13/2nd | | Austin 100 yd kickoff return |
| West Virginia | 9 | 54 | 2:56 | TD | 7:31/4th | WV 46 | Austin 5 yd pass from Smith |
| Texas Tech | 9 | 75 | 3:14 | TD | 11:46/1st | TT 25 | Ward 32 yd pass from Doege |
| Texas Tech | 9 | 58 | 2:38 | FG | 12:37/2nd | TT 22 | Bustin 37 yd field goal |
| Texas Tech | 11 | 75 | 4:14 | TD | 6:18/3rd | TT 25 | Foster 8 yd run |
| Texas Tech | 12 | 80 | 5:04 | TD | 2:33/4th | TT 20 | Ward 4 yd pass from Doege |
| Oklahoma State | e 6 | 80 | 2:15 | TD | 9:02/1st | OS 20 | Hays 54 yd pass from Lunt |
| Oklahoma State | e 7 | 51 | 3:04 | FG | 7:47/2nd | OS 41 | Sharp 25 yd field goal |
| Oklahoma State | e | | | TD | 7:24/2nd | | Roland 80 yd kickoff return |
| Oklahoma State | e 7 | 54 | 2:40 | FG | 7:07/3rd | OS 21 | Sharp 43 yd field goal |
| Oklahoma State | e 6 | 80 | 1:44 | TD | 13:06/4th | OS 20 | Moore 13 yd pass from Chelf |
| Oklahoma State | e 8 | 54 | 1:55 | FG | 8:52/4th | OS 35 | Sharp 28 yd field goal |
| TCU | 13 | 59 | 6:18 | TD | 6:59/4th | TCU 23 | Oberkrom 35 yd field goal |
| TCU | 3 | 39 | 0:24 | FG | 0:47/4th | KS 39 | Carter 19 yd pass from Boykin |
| Baylor | 6 | 82 | 1:56 | TD | 13:04/1st | BU 18 | Reese 38 yd pass from Florence |
| Baylor | 11 | 75 | 3:05 | TD | 6:29/1st | BU 25 | Florence 12 yd run |
| Baylor | 8 | 55 | 3:23 | TD | 6:42/2nd | BU 45 | Williams 22 yd pass from Florence |
| Baylor | 9 | 64 | 2:47 | TD | 2:54/2nd | BU 36 | Martin 2 yd run |
| Baylor | 4 | 38 | 0:49 | TD | 13:19/3rd | KS 38 | Martin 4 yd run |
| Baylor | 13 | 45 | 4:21 | FG | 7:58/3rd | BU 22 | Jones 50 yd field goal |
| Baylor | 4 | 54 | 1:19 | TD | 4:32/3rd | BU 46 | Martin 15 yd run |
| Baylor | 1 | 80 | 0:12 | TD | 0:58/3rd | BU 20 | Seastrunk 80 yd run |
| Texas | 5 | 60 | 2:08 | FG | 12:00/2nd | UT 20 | Jordan 37 yd field goal |
| Texas | 7 | 72 | 3:14 | TD | 7:19/2nd | UT 28 | Shipley 14 yd pass from McCoy |
| Texas | 7 | 90 | 3:35 | TD | 7:24/3rd | UT 10 | Brown 2 yd run |
| Texas | 4 | 22 | 0:55 | TD | 0:58/4th | KS 22 | Brown 9 yd pass from McCoy |
| Oregon | | | | TD | 14:48/1st | | De. Thomas 94 yd kickoff return |
| Oregon | 7 | 54 | 2:01 | TD | 3:46/1st | ORE 46 | De. Thomas 23 yd pass from Mariota |
| Oregon | 5 | 77 | 0:46 | TD | 0:14/2nd | KS 24 | Barner 24 rd pass from Mariota |
| Oregon | 11 | 62 | 2:10 | FG | 11:01/3rd | ORE 23 | Maldonado 33 yrd field goal |
| Oregon | 7 | 61 | 2:26 | TD | 8:03/3rd | ORE 39 | Mariota 2 yd run |
| Oregon | 10 | 57 | 5:11 | FG | 2:27/4th | ORE 37 | Maldonado 24 yd field goal |
| | | | | | | | , |



DRIVE SUPERLATIVES

| | KANSAS STATE | OPPONENT |
|-------------------|--------------------------|----------------------------------|
| Most Plays/Result | 21/Downs at Baylor | 15/FG at Oklahoma; TD vs. Kansas |
| Most Yards/Result | 98/TD vs. Missouri State | 90/TD vs. Texas |
| Most Time/Result | 8:10/FG at lowa State | 7:57/TD vs. North Texas |

| N | R۱۷ | /F | CHI | \RT | /NO | UE I | DDIVEC | /TD /EC) |
|---|-----|----|-----|-----|-----|------|--------|----------|
| | | | | | | | | |

| | (| = 0, . = , , | | | | |
|-----------------------|-----------------|-------------------|-------------------|-------------------|-------------------|-----------------|
| Drive Start Result | 1-9 NO/TD/FG | 10-19 NO/TD/FG | 20-29 NO/TD/FG | 30-39 NO/TD/FG | 40-49 NO/TD/FG | 50+ NO/TD/FG |
| Missouri State | 1/1/0 | 1/0/0 | 4/0/1 | 1/1/1 | 1/0/1 | 3/3/0 |
| Miami | 1/1/0 | 0/0/0 | 3/1/0 | 2/2/0 | 2/1/1 | 3/2/0 |
| North Texas | 1/0/0 | 0/0/0 | 5/3/0 | 2/1/0 | 1/0/0 | 0/0/0 |
| at Oklahoma | 1/0/1 | 0/0/0 | 5/1/0 | 3/0/0 | 0/0/0 | 1/1/0 |
| Kansas | 1/0/0 | 1/0/0 | 2/1/0 | 2/1/0 | 1/1/0 | 6/5/0 |
| at Iowa State | 1/0/0 | 1/0/1 | 6/1/1 | 2/1/0 | 0/0/0 | 3/1/0 |
| at West Virginia | 1/1/0 | 1/0/0 | 3/3/0 | 1/1/0 | 1/0/1 | 3/2/1 |
| Texas Tech | 0/0/0 | 1/0/0 | 3/2/0 | 3/1/1 | 1/1/0 | 3/2/1 |
| Oklahoma State | 1/1/0 | 0/0/0 | 7/1/1 | 0/0/0 | 2/0/0 | 3/1/2 |
| at TCU | 1/0/0 | 1/1/0 | 4/0/0 | 1/0/0 | 1/1/0 | 6/0/3 |
| at Baylor | 1/0/0 | 0/0/0 | 8/0/0 | 2/1/1 | 0/0/0 | 3/2/0 |
| Texas | 1/0/0 | 1/0/0 | 2/1/0 | 4/1/0 | 1/1/0 | 4/3/0 |
| Oregon | 1/0/0 | 1/0/0 | 1/10 | 5/0/1 | 3/1/0 | 1/0/0 |

3-AND-OUT

| | Kansas State 3-and-Out/Drives | Opponent 3-and-Out/Drives |
|------------------|----------------------------------|------------------------------|
| Missouri State | 2/12 | 2/14 |
| Miami | 0/11 | 3/12 |
| North Texas | 2/9 | 3/10 |
| at Oklahoma | 1/10 | 1/10 |
| Kansas | 1/13 | 3/11 |
| at Iowa State | 4/12 | 3/12 |
| at West Virginia | 1/10 | 1/10 |
| Texas Tech | 0/12 | 1/12 |
| Oklahoma State | 3/13 | 2/13 |
| at TCU | 2/14 | 2/12 |
| at Baylor | 4/14 | 2/13 |
| Texas | 3/13 | 2/11 |
| Oregon | 2/12 | 3/11 |

SCORING DRIVE ANALYSIS

| | KANSAS | STATE | OPPONE | NTS |
|------------|--------|-------|--------|-----|
| Yardage | TD | FG | TD | FG |
| No Drive | 6 | 0 | 2 | 0 |
| Minus Yds. | 0 | 1 | 0 | 0 |
| 0-9 | 3 | 3 | 0 | 0 |
| 10-19 | 4 | 3 | 1 | 0 |
| 20-29 | 2 | 0 | 1 | 0 |
| 30-39 | 8 | 0 | 2 | 0 |
| 40-49 | 4 | 1 | 1 | 1 |
| 50-59 | 5 | 5 | 6 | 9 |
| 60-69 | 8 | 4 | 4 | 4 |
| 70-79 | 16 | 1 | 7 | 1 |
| 80-89 | 1 | 1 | 8 | 1 |
| 90-99 | 4 | 0 | 1 | 0 |
| | | | | |

GAME-OPENING DRIVES

| | KANSA | AS STATE | | OPPO | NENTS | |
|----------------|-------|----------|------|------|----------|------|
| Opponent | Pts. | 1st Dns. | Yds. | Pts. | 1st Dns. | Yds. |
| Missouri St. | 3 | 3 | 69 | 0 | 2 | 70 |
| Miami | 7 | 4 | 65 | 0 | 2 | 40 |
| North Texas | 0 | 0 | 8 | 0 | 0 | 7 |
| at Oklahoma | 0 | 2 | 39 | 3 | 7 | 80 |
| Kansas | 0 | 0 | 4 | 7 | 5 | 83 |
| at Iowa State | 3 | 5 | 58 | 0 | 1 | 28 |
| at West Virgin | ia 3 | 1 | 41 | 0 | 1 | 18 |
| Texas Tech | 0 | 1 | 5 | 7 | 4 | 75 |
| Oklahoma St. | 0 | 2 | 35 | 7 | 3 | 80 |
| at TCU | 0 | 1 | 15 | 0 | 0 | 8 |
| at Baylor | 7 | 3 | 38 | 7 | 4 | 82 |
| Texas | 0 | 0 | 9 | 0 | 0 | 1 |
| Oregon | 0 | 1 | 29 | 0 | 1 | 10 |

SECOND HALF-OPENING DRIVES

| | KANS/ | AS STATE | | OPPO | NENTS | |
|-----------------|-------|----------|------|------|----------|------|
| Opponent | Pts. | 1st Dns. | Yds. | Pts. | 1st Dns. | Yds. |
| Missouri St. | 7 | 3 | 48 | 3 | 3 | 66 |
| Miami | 7 | 2 | 71 | 0 | 2 | 25 |
| North Texas | 7 | 4 | 77 | 7 | 6 | 88 |
| at Oklahoma | 0 | 1 | 15 | 0 | 1 | 15 |
| Kansas | 7 | 1 | 19 | 0 | 0 | -9 |
| at Iowa State | 0 | 3 | 49 | 0 | 1 | 10 |
| at West Virgini | a 7 | 1 | 24 | 0 | 0 | 0 |
| Texas Tech | 7 | 5 | 75 | 0 | 0 | 25 |
| Oklahoma St. | 7 | 4 | 93 | 0 | 2 | 37 |
| at TCU | 7 | 3 | 58 | 0 | 1 | 16 |
| at Baylor | 0 | 1 | 13 | 7 | 2 | 38 |
| Texas | 7 | 3 | 75 | 7 | 3 | 90 |
| Oregon | 0 | 1 | 10 | 3 | 4 | 62 |

THIRD-DOWN CONVERSIONS (INCLUDES 3RD-AND-GOAL SITUATIONS)

| BY QUARTER Kansas State | <u>1</u> 22-42 | <u>2</u> 17-42 | <u>3</u> 20-34 | <u>4</u> 21-40 | <u>от</u> 0-0 | <u>TOTAL</u> 80-158 |
|----------------------------|-------------------|-------------------|-------------------|-------------------|------------------|------------------------|
| PCT. | .523 | .404 | .588 | .525 | .000 | .506 |
| Opponents | 21-46 | 22-52 | 15-39 | 14-41 | 0-0 | 72-178 |
| PCT. | .444 | .411 | .368 | .350 | .000 | .404 |
| BY YARDAGE | <u>1-3</u> | <u>4-6</u> | <u>7-10</u> | <u>11+</u> | TOTAL | |
| Kansas State | 36-48 | 27-49 | 9-34 | 8-27 | 80-158 | |
| PCT. | .750 | .551 | .264 | .296 | .506 | |
| Opponents | 30-54 | 19-41 | 20-59 | 3-24 | 72-178 | |
| PCT. | .555 | .463 | .338 | .125 | .404 | |

WHO CONVERTS FOR K-STATE: Klein 25, Thompson 14, Hubert 11, Lockett 9, Harper 9, Sams 4, Pease 4, Miller 3, Tannahill 2, Sexton 1, Wilson 1

RED ZONE (INSIDE THE 20)

| | | # of Times | Times | Total | Total | Rush | Pass | FGs | < | Failed 1 | to score in | ıside opp. 20 | | > |
|------------------|---------|----------------|--------|-------|-------|------|------|------|-----|----------|-------------|---------------|------|------|
| Opponent | Score | Inside Opp. 20 | Scored | Pts | TDs | TDs | TDs | Made | FGA | Downs | Int | Fumb | Half | Game |
| Missouri State | 51-9 | 6 | 6 | 30 | 3 | 1 | 2 | 3 | 0 | 0 | 0 | 0 | 0 | 0 |
| Miami | 52-13 | 8 | 7 | 45 | 6 | 6 | 0 | 1 | 1 | 0 | 0 | 0 | 0 | 0 |
| North Texas | 35-21 | 3 | 2 | 14 | 2 | 2 | 0 | 0 | 0 | 0 | 0 | 1 | 0 | 0 |
| at Oklahoma | 24-19 | 3 | 3 | 17 | 2 | 2 | 0 | 1 | 0 | 0 | 0 | 0 | 0 | 0 |
| Kansas | 56-16 | 7 | 5 | 35 | 5 | 4 | 1 | 0 | 0 | 0 | 0 | 0 | 2 | 0 |
| at Iowa State | 27-21 | 6 | 5 | 27 | 3 | 3 | 0 | 2 | 0 | 0 | 0 | 0 | 1 | 0 |
| at West Virginia | 55-14 | 7 | 7 | 45 | 6 | 4 | 2 | 1 | 0 | 0 | 0 | 0 | 0 | 0 |
| Texas Tech | 55-24 | 6 | 6 | 34 | 4 | 3 | 1 | 2 | 0 | 0 | 0 | 0 | 0 | 0 |
| Oklahoma State | 44-30 | 6 | 5 | 27 | 3 | 3 | 0 | 2 | 1 | 0 | 0 | 0 | 0 | 0 |
| at TCU | 23-10 | 4 | 4 | 16 | 1 | 1 | 0 | 3 | 0 | 0 | 0 | 0 | 0 | 0 |
| at Baylor | 24-52 | 6 | 4 | 24 | 3 | 1 | 2 | 1 | 0 | 1 | 1 | 0 | 0 | 0 |
| Texas | 42-24 | 6 | 5 | 35 | 5 | 5 | 0 | 0 | 0 | 0 | 1 | 0 | 0 | 0 |
| Oregon | 17-35 | 4 | 3 | 17 | 2 | 1 | 1 | 1 | 2 | 0 | 0 | 0 | 0 | 0 |
| Totals | 505-288 | 72 | 62 | 366 | 45 | 36 | 9 | 17 | 4 | 1 | 2 | 1 | 3 | 0 |
| Opponents | 288-505 | 47 | 37 | 202 | 23 | 11 | 11 | 14 | 4 | 3 | 2 | 2 | 1 | 0 |

Season Percentage - Overall: 62 of 72 (86.1%) Season Percentage - Touchdowns: 45 of 72 (62.5%) Season Percentage - Field Goals: 17 of 72 (23.6%)



LONGEST PLAYS (20-PLUS YARDS)

| KANSAS ST | | Dis /0's si's /Dec li |
|-----------|----------------|--|
| Yards | Opponent | Play/Situation/Result |
| 95 | Missouri State | Hubert 95 run (TD) |
| 62 | TCU | Harper 62 pass from Klein (1st and 10 at TCU 27) |
| 58 | Miami | Trujilo 58 pass from Klein (1st and 10 at UM 5) |
| 55 | Texas | Lockett 55 pass from Klein (TD) |
| 50 | Oklahoma State | Lockett 50 pass from Klein (1st and 10 at OSU 17) |
| 46 | Missouri State | Sams 46 run (TD) |
| 46 | Texas Tech | Harper 46 pass from Klein (1st and 10 at TT 21) |
| 45 | Iowa State | Lockett 45 pass from Klein (1st and 10 at ISU 24) |
| 44 | West Virginia | Lockett 44 pass from Klein (1st and 10 at WVU 19) |
| 44 | Miami | Lockett 44 pass from Klein (1st and 10 at UM 5) |
| 42 | Oklahoma State | Harper 42 pass from Klein (1st and 10 at OSU 20) |
| 38 | Oklahoma State | Thompson 38 pass from Klein (1st and 10 at OSU 2) |
| 38 | North Texas | Thompson 38 pass fom Klein (TD) |
| 37 | Missouri State | Tannahill 37 pass from Klein (1st and 10 at MS 23) |
| 37 | Kansas | Harper 37 pass from Klein (1st and 10 at KU 3) |
| 36 | Texas | Harper 36 pass from Klein (1st and 10 at KS 37) |
| 36 | Baylor | Harper 36 pass from Klein (1st and 10 at BU 27) |
| 36 | Oklahoma | Hubert 36 run (1st and 10 at 0U 43) |
| 35 | West Virginia | Lockett 35 pass from Klein (1st and 10 at WVU 38) |
| 34 | TCU | Klein 34 run (TD) |
| 34 | Kansas | Lockett 34 pass from Klein (TD) |
| 32 | Kansas | Hubert 32 run (TD) |
| 31 | Kansas | Klein 31 run (1st and 10 at KU 1) |
| 31 | West Virginia | Lockett 31 pass from Klein (1st and 10 at WVU 21) |
| 30 | Miami | Thompson 30 pass from Klein (1st and 10 at UM 22) |
| 29 | Texas | Tannahill 29 pass from Klein (1st and 10 at UT 15) |
| 28 | Texas | Hubert 28 run (1st and 10 at UT 47) |
| 28 | West Virginia | Lockett 28 pass from Klein (1st and 10 at WVU 49) |
| 28 | Kansas | Klein 28 run (TD) |
| 28 | Kansas | Pease 28 run (1st and 10 at KU 32) |
| 27 | Kansas | Klein 27 run (1st and 10 at KU 38) |
| 27 | North Texas | Klein 27 run (1st and 10 at NT 27) |
| 27 | Miami | Sexton 27 pass from Klein (TD) |
| 26 | Oklahoma | Thompson 26 pass from Klein (1st and 10 at OU 31) |
| 25 | West Virginia | Harper 25 pass from Klein (1st and 10 at WVU 24) |
| 25 | North Texas | Thompson 25 pass from Klein (1st and 10 NT 30) |
| 24 | Kansas | Tannahill 24 pass from Klein (1st and 10 KU 20) |
| 24 | North Texas | Harper 24 pass from Klein (1st and 10 at NT 15) |
| 23 | Iowa State | Thompson 23 pass from Klein (1st and 10 at ISU 25) |
| 23 | North Texas | Wilson 24 pass from Klein (1st and 10 at NT 25) |
| 22 | Baylor | Thompson 22 pass from Klein (1st and Goal at BU 6) |
| 22 | Oklahoma State | Pease 22 run (1st and 10 at KS 42) |
| 22 | Texas Tech | Harper 22 pass from Klein (1st and 10 at KS 48) |
| 22 | Texas Tech | Klein 22 run (TD) |
| 21 | Texas Tech | Thompson 21 pass from Klein (TD) |
| 21 | West Virginia | Harper 21 pass from Klein (TD) |
| 21 | Oklahoma | Tannahill 21 pass from Klein (1st and 10 at 1st and 10 at KS 44) |
| 21 | Oklahoma | Harper 21 pass form Klein (1st and 10 at 0U 41) |
| 21 | North Texas | Thompson 21 pass from Klein (TD) |
| 21 | Miami | Sams 21 run (TD) |
| 21 | Missouri State | Klein 21 run (1st and 10 at MS 23) |
| 21 | Oregon | Harper 21 pass from Klein (1st and 10 at ORE 4) |
| 20 | West Virginia | Lockett 20 pass from Klein (TD) |
| 20 | Texas Tech | |
| | | Lockett 20 pass from Klein (1st and 10 at TT 26) |
| 20 | lowa State | Harper 20 pass from Klein (1st and 10 at ISU 47) |
| 20 | Missouri State | Harper 20 pass from Klein (1st and 10 at KS 40) |
| 20 | Missouri State | Sexton 20 pass from Klein (1st and 10 at MS 44) |
| 20 | Kansas | Hubert 20 run (TD) |
| 20 | Kansas | Pease 20 run (1st and 10 at KS 48) |
| | | |

No. of plays from scrimmage, 20+ yards: 59 (17 run/42 pass) No. of plays from scrimmage, 40+ yards: 11 (2 run/9 pass)

| Returns | Opponent | Player | | | | |
|--|-------------------------------|-------------------|--|--|--|--|
| Kickoff | Oklahoma State | Lockett 100 yards | | | | |
| Punt | Missouri State | Thompson 89 yards | | | | |
| Interception | Kansas | Malone 55 yards | | | | |
| Fumble | Texas Tech | Childs 56 yards | | | | |
| Field Goal | None | | | | | |
| No. of returns 20 + yards: 33 (18 KR/7 PR/7 Int/1 Fum) | | | | | | |
| No. of returns | 40 + yards : 9 (5 KR/2 | PR/1 Int/1 Fum) | | | | |

| OPPONENTS | | |
|-----------|----------------|---|
| Yards | Opponent | Play/Situation/Result |
| 94 | Oregon | De. Thomas 94 kick return (TD) |
| 80 | Baylor | Seastrunk 80 run (TD) |
| 70 | Texas | Johnson 70 pass from McCoy (1st and Goal at KS 10) |
| 56 | Missouri State | Buford 56 pass from Harris (1st and 10 at KS 19) |
| 56 | Miami | Walford 56 pass from Morris (1st and 10 at KS 10) |
| 54 | Oklahoma State | Hays 54 pass from Lunt (TD) |
| 46 | Texas | Monroe 46 run (1st and Goal at KS 4) |
| 45 | North Texas | Jimmerson 45 run (1st and 10 at KS 49) |
| 43 | Baylor | Williams 40 pass from Florence (1st and Goal at KS 9) |
| 39 | Oklahoma State | Moore 54 pass from Chelf (1st and 10 at KS 25) |
| 38 | Baylor | Reese 38 pass from Florence (TD) |
| 32 | Oregon | Mariota 32 run (1st and 10 at KS 29) |
| 32 | Texas Tech | Ward 32 pass from Doege (TD) |
| 31 | Texas | Jackson 31 pass from McCoy (1st and 10 at UT 41) |
| 31 | Missouri State | Burton 31 pass from Glaser (1st and 10 at KS 27) |
| 31 | Kansas | Turzilli 31 pass from Crist (1st and 10 at KS 21) |
| 30 | Texas | Gray 30 pass from McCoy (1st and 10 at UT 40) |
| 30 | Oklahoma State | Moore 30 pass from Lunt (1st and 10 at KS 24) |
| 27 | Texas | Brown 27 run (1st and 10 at KS 29) |
| 27 | Baylor | Seastrunk 27 run (1st and Goal at KS 6) |
| 27 | TCU | Boyce 27 pass from Boykin (1st and 10 at KS 39) |
| 27 | Oklahoma State | Webb 27 pass from Lunt (1st and 10 at KS 28) |
| 27 | Oklahoma State | Stewart 27 pass from Chelf (1st and 10 at KS 38) |
| 27 | Texas Tech | Ward 17 pass from Doege (1st and 10 at KS 45) |
| 27 | Oklahoma | Metoyer 27 pass from Jones (1st and 10 at KS 14) |
| 26 | TCU | Catalon 26 run (1st and 10 at KS 22) |
| 25 | Missouri State | Scot 25 run (1st and 10 at KS 16) |
| 25 | Miami | Scott 25 pass from Morris (1st and 10 at KS 25) |
| 24 | Oregon | Barney 24 pass from Mariota (TD) |
| 24 | Oklahoma | Shepard 24 pass from Jones (1st and 10 at KS 20) |
| 24 | Missouri State | Dotson 24 pass from Glaser (1st and 10 at KS 28) |
| 23 | Oklahoma State | Moore 23 pass from Chelf (1st and 10 at KS 30) |
| 23 | Oregon | De. Thomas 23 pass from Mariota (TD) |
| 23 | Oregon | Lyerla 23 pass from Mariota (1st and 10 at ORE 46) |
| 22 | Baylor | Williams 22 pass from Florence (TD) |
| 22 | Miami | Hurns 22 pass from Morris (1st and 10 at UM 50) |
| 21 | Oklahoma | Shepard 21 pass from Jones (1st and 10 at KS 18) |

No. of plays from scrimmage, 20+ yards: 35 (8 run/27 pass)
No. of plays from scrimmage, 40+ yards: 8 (3 run/5 pass)

ODDONENTS

| Returns | Opponent | Player | | |
|---|---------------|---------------------|--|--|
| Kickoff | West Virginia | Austin 100 yards | | |
| Punt | None | Chancellor 26 yards | | |
| Interception | None | | | |
| Fumble | None | | | |
| No. of returns 20+ yards: 18 (17 KR/1 PR/0 Int/0 Fum) | | | | |

No. of returns 40 + yards: 6 (6 KOR/O PR/O Int/O Fum)

#FAMILY 108



KANSAS STATE SUPERLATIVES

| | ID | |
|--|----|--|
| | | |
| | | |
| | | |

Longest Rush: 95. John Hubert vs. Missouri State

Longest Touchdown Run: 95, John Hubert vs. Missouri State

Longest Pass: 62, Collin Klein vs. TCU

Longest TD Pass: 55, Collin Klein vs. Texas

Longest Punt Return: 89, Tramaine Thompson vs. Missouri State

Longest Kickoff Return: 100, Tyler Lockett vs. Oklahoma State

Longest Interception Return: 55, Nigel Malone vs. Kansas

Most Punts: 5, Ryan Doerr at Oklahoma, Iowa State, TCU, Baylor, Oregon

Longest Punt: 54, Ryan Doerr at TCU

Highest Punt Average: 52.0, Ryan Doerr vs. Miami

Longest Field Goal: 42, Anthony Cantele at West Virginia

Most Field Goals: 3, Anthony Cantele vs. Missouri State, Oklahoma State, at TCU

Most TDs Rushing: 4, John Hubert vs. Kansas; Collin Klein at West Virginia

Most TDs Receiving: 2, Tramaine Thompson vs. North Texas; Tyler Lockett at West Virginia

Most TDs Passing: 3, Collin Klein at West Virginia

Most Rushing Attempts: 25, Collin Klein at Iowa State

Most Yards Rushing: 152, John Hubert vs. Missouri State

Most Pass Attempts: 50, Collin Klein at Baylor

Most Pass Completions: 27, Collin Klein at Baylor

Most Yards Passing: 323, Collin Klein at West Virginia

Most Receptions: 11, Chris Harper at Baylor

Most Yards Receiving: 194, Tyler Lockett at West Virginia

Most Total Offense: 364, Collin Klein at West Virginia

Most All-Purpose Yards: 258, Tyler Lockett at West Virginia

Most Interceptions: 3, Allen Chapman vs. Oklahoma State

Most Tackles: 14, Dante Barnett at Baylor

Most Solo Tackles: 13. Dante Barnett at Baylor

Most Quarterback Sacks: 2.5, Meshak Williams at West Virginia

Most Tackles for Loss: 3.0, Meshak Williams at TCU

Most Passes Broken Up: 2, eight times

* School Record

TEAM

| | High | | Low | |
|------------------|------|------------------|-----|----------------------|
| Rushes | 60 | (Miami) | 28 | (North Texas) |
| Yards Rushing | 346 | (Kansas) | 76 | (Baylor) |
| TD Rushes | 6 | (Miami/Kansas) | 1 | (Baylor/Oregon) |
| Pass Attempts | 51 | (Baylor) | 11 | (Miami) |
| Pass Completions | 27 | (Baylor) | 7 | (Kansas) |
| Yards Passing | 333 | (West Virginia) | 129 | (Kansas) |
| TD Passes | 3 | (West Virginia) | 0 | (OU/ISU/OSU/TCU) |
| Total Plays | 82 | (Baylor) | 48 | (North Texas) |
| Total Offense | 498 | (Miami) | 283 | (Oregon) |
| Points | 56 | (Kansas) | 17 | (Oregon) |
| Sacks By | 6 | (TCU) | 0 | (MSU/ISU/BU) |
| First Downs | 30 | (Texas Tech) | 15 | (Texas) |
| Penalties | 9 | (Iowa State) | 1 | (North Texas/Kansas) |
| Penalty Yards | 62 | (Iowa State) | 5 | (Kansas) |
| Turnovers | 3 | (Baylor) | 0 | (MSU/KU/WVU/TTU/OSU) |
| Interceptions By | 4 | (Oklahoma State) | 0 | (Miami/North Texas) |

OPPONENT SUPERLATIVES

Longest Rush: 80, Lache Seastrunk, Baylor

Longest Touchdown Run: 80, Lache Seastrunk, Baylor

Longest Pass: 70, Case McCoy, Texas

Longest TD Pass: 38, Nick Florence, Baylor

Longest Punt Return: 13, Levi Norwood, Baylor

Longest Kickoff Return: 100, Tavon Austin, West Virginia

Longest Interception Return: 18, Sam Holl, Baylor

Most Punts: 6, Chris Sullens, Missouri State, Ethan Perry, TCU

Longest Punt: 67, Chris Sullens, Missouri State

Highest Punt Average: 48.0, Spencer Roth, Baylor

Longest Field Goal: 50, Aaron Jones, Baylor

Most Field Goals: 3, Austin Witmer, Missouri State; Quinn Sharp, Oklahoma State

Most TDs Rushing: 3, Glasco Martin, Baylor

Most TDs Receiving: 2, Eric Ward, Texas Tech

Most TDs Passing: 2, Jared Barnett, ISU; Seth Doege, TTU; Nick Florence, BU; Case McCoy, UT, Marcus Mariota, ORE

Most Rushing Attempts: 30, Kenjon Barner, Oregon

Most Yards Rushing: 185, Lache Seastrunk, Baylor

Most Pass Attempts: 50, Seth Doege, Texas Tech

Most Pass Completions: 35, Seth Doege, Texas Tech

Most Yards Passing: 331, Seth Doege, Texas Tech

Most Receptions: 11, Eric Ward, Texas Tech

Most Yards Receiving: 161, Eric Ward, Texas Tech

Most Total Offense: 285, Nick Florence, Baylor

Most All-Purpose Yards: 233, Tavon Austin, West Virginia

Most Interceptions: 2, Joe Williams, Baylor, Erick Dargan, Oregon

Most Tackles: 14, Tony Jefferson, Oklahoma; Ben Heeney, Kansas

Most Solo Tackles: 12, Kenny Vaccaro, Texas

Most Quarterback Sacks: 2.0, Stansly Maponga, TCU

Most Tackles for Loss: 2.0, nine players

Most Passes Broken Up: 2, Gary Mason Jr., Baylor

* School Record

TEAM

| | High | | Low | |
|------------------|------|------------------------|-----|----------------------|
| Rushes | 49 | (Kansas/Baylor) | 24 | (Iowa St./Okla. St.) |
| Yards Rushing | 342 | (Baylor) | 65 | (Iowa State) |
| TD Rushes | 5 | (Baylor) | 0 | (MSU/UM/WVU/OSU/TCU) |
| Pass Attempts | 51 | (Missouri State) | 26 | (Miami) |
| Pass Completions | 35 | (Texas Tech) | 16 | (Iowa State) |
| Yards Passing | 417 | (Oklahoma State) | 155 | (West Virginia) |
| TD Passes | 2 | (ISU/TT/OSU/BU/UT/ORE) | 0 | (Missouri State) |
| Total Plays | 81 | (Kansas/Baylor) | 57 | (Miami) |
| Total Offense | 580 | (Baylor) | 231 | (Iowa State) |
| Points | 52 | (Baylor) | 9 | (Missouri State) |
| Sacks By | 3 | (TCU) | 0 | (NT/OU/KU) |
| First Downs | 29 | (Baylor) | 12 | (Iowa State) |
| Penalties | 8 | (Iowa State) | 2 | (Kansas) |
| Penalty Yards | 80 | (Texas Tech) | 10 | (Kansas) |
| Turnovers | 5 | (Kansas/Okla. St.) | 0 | (North Texas) |
| Interceptions By | 3 | (Baylor) | 0 | (Seven Teams) |

TURNOVERS

Opponents 1.8

| Takeaways (Fum/Int): 31 (13/18) | |
|---|--|
| Giveaways (Fum/Int): 12 (3/9) | |
| Difference: $+19 (+1.46 per game)$ | |
| Points Off Turnovers | |
| Kansas State 149 | |
| Opponents 24 | |
| Points Off Turnovers Per Game | |
| Kansas State 11.4 | |

KICKOFFS

| MONOTTO | |
|---|--|
| Kickoffs: 96 | |
| Touchbacks (pct.): 34 (35.4) | |
| Fair Catches: 1 | |
| Downed Kicks: 0 | |
| Out of Bounds: 2 | |
| On-Side Kicks (No./Recovered by KS): 0/0 | |
| Opponent Returns (NoYds./Avg): 59-1427/24.1 | |
| Opponent Touchdowns: 3 | |

KICKOFF RETURNS

| Kickoffs: 61 | |
|-----------------------|------------------------|
| Touchbacks (pct.): 19 | (32.1) |
| Fair Catches: 1 | |
| Downed Kicks: 0 | |
| Out of Bounds: 2 | |
| On-Side Kicks (No./Re | covered by Opp): 3/0 |
| K-State Returns (NoY | ds./Avg): 37-1082/29.2 |
| K-State Touchdowns 2 | , |









SEPTEMBER 1, 2012 BILL SNYDER FAMILY STADIUM • MANHATTAN, KAN.

SCORING SUMMARY

| | 1 | 2 | 3 | 4 | FINAL |
|----------------|---|---|---|----|-------|
| Missouri State | 3 | 3 | 3 | 0 | 9 |
| (21) K-State | 3 | 6 | 7 | 35 | 51 |

KS - Cantele 23 yd field goal (9:26, 1st)

MS - Witmer 24 yd field goal (0:15, 1st)

KS - Cantele 19 vd field goal (3:35, 2nd)

MS - Witmer 35 yd field goal (2:05, 2nd)

KS - Cantele 25 yd field goal (0:18, 2nd)

MS - Witmer 26 vd field goal (10:43, 3rd)

KS - Thompson 18 yd pass from Klein (Cantele kick, 7:06, 3rd)

KS - Wilson 4 yd run (Cantele kick, 14:19, 4th)

KS - Hubert 95 yd run (Cantele kick, 11:46, 4th)

KS - Harper 1 yd pass from Klein (Cantele kick, 10:03, 4th)

KS - Sams 46 vd run (Cantele kick, 3:43, 4th)

KS - Thompson 89 yd punt return (Cantele kick, 1:56, 4th)

Attendance: 50,007

TEAM STATISTICS

| MSU | KS |
|---------|--|
| 19 | 21 |
| 26-95 | 40-324 |
| 323 | 169 |
| 26-51-1 | 19-28-0 |
| 77-418 | 68-493 |
| 0-0-0 | 0-0-0 |
| 1-0-0 | 3-133-1 |
| 4-57-0 | 2-19-0 |
| 0-0-0 | 1-18-0 |
| 6-47.2 | 4-38.5 |
| 2-1 | 0-0 |
| 3-30 | 2-15 |
| 28:14 | 31:46 |
| 4-17 | 5-13 |
| 1-2 | 0-0 |
| 3-4 | 6-6 |
| | 19 26-95 323 26-51-1 77-418 0-0-0 1-0-0 4-57-0 0-0-0 6-47.2 2-1 3-30 28:14 4-17 |

INDIVIDUAL STATISTICS

Rushing (No, Yds, TD)

MSU - Scott 11-64-0, Miller 5-17-0, Glaser 4-10-0 KS - Hubert 12-152-1, Sams 3-61-1, Klein 13-54-0

Passing (Cmp-Att-Yds-TD-Int)

MSU - Glasser 22-44-257-0-1: Harris 4-7-66-0-0


KS - Klein 19-28-169-2-0

Receiving (No, Yds, TD)

MSU - Buford 7-114-0, Dotson 6-82-0, Burton 4-64-0 KS - Hubert 6-24-0, Thompson 5-51-1, Harper 3-28-0

K-STATE STARTERS

| OFFENSE | | | DEFENSE | | |
|---------|----|-----------|---------|-----------|--|
| | WR | Harper | DE | Davis | |
| | LT | Lucas | DT | Lutui | |
| | LG | Puetz | DT | Sua | |
| | C | Finney | DE | Williams | |
| | RG | Taylor | LB | Brown | |
| | RT | Whitehair | LB | Tuggle | |
| | QB | Klein | LB | Walker | |
| | RB | Pease | CB | Chapman | |
| | WR | Sexton | S | Zimmerman | |
| | WR | Thompson | S | Milo | |
| | WR | Lockett | CB | Malone | |
| | | | | | |



MANHATTAN, Kan. - All week, Kansas State coach Bill Snyder harped on his team about starting fast. He wanted the No. 22 Wildcats to put away Missouri State early in their season opener, and give the backups some valuable repetitions before next week's showdown with Miami.

Well, it was 9-6 at halftime Saturday night, and Snyder began thinking to himself, "I'm going to go out and tell them I want a very slow start next week and see what happens."

Maybe they'll start off the way they finished.

Collin Klein threw a pair of second-half touchdown passes, John Hubert ran 95 yards for a fourth-quarter score and the Wildcats piled up 42 unanswered points in 51-9 victory. The late binge made for a score that was widely expected, even though Kansas State struggled to get there.

Hubert finished with 152 yards rushing, Braden Wilson and Daniel Sams added touchdown runs, and Tramaine Thompson returned a punt 89 yards to complete the late scoring surge.

Missouri transfer Ashton Glaser was 22 of 44 for 257 yards for the Bears, who won just two games last season.

It was the 20th straight season-opening win for Snyder, who returned to the sideline four years ago after a brief retirement to rescue a once-proud program that had fallen back on hard times.

The Wildcats surprised just about everyone by winning 10 games last season.


Expectations are much higher this year - the Wildcats will get everyone's best shot - and that began with Missouri State, which had a healthy advantage in total offense most of the night.

The Bears were done in by a couple of major mistakes, though: Wide receiver Julian Burton fumbled just short of the goal line to waste a touchdown chance in the first quarter, and a dropped pass midway through the fourth wiped out another likely score.

The Wildcats hardly blitzed on defense and ran a vanilla offense, and that was part of the reason the game was close into the second half. The run-first Klein didn't take off on a designed running play until midway through the second quarter, and he finished with just 54 yards rushing.

The Wildcats started to roll with 7:06 left in the third quarter, when Klein hit Thompson in the corner of the end zone for an 18-vard touchdown pass. Klein's running ability then set up Wilson's four-yard touchdown run a few minutes later to make it 23-9.

The Wildcats quickly got the ball back and Hubert scooted free for a 95-yard touchdown, the secondlongest in school history. Klein added a short touchdown pass to Chris Harper before giving way to Sams. the freshman backup, and he scooted 46 yards for another touchdown. Thompson capped the scoring with his dynamic punt return in the closing minutes to make the score appear much more lopsided.







SEPTEMBER 8, 2012 BILL SNYDER FAMILY STADIUM • MANHATTAN, KAN.

SCORING SUMMARY

| | 1 | 2 | 3 | 4 | FINAL |
|--------------|----|----|---|----|-------|
| Miami | 3 | 3 | 0 | 7 | 13 |
| (20) K-State | 14 | 10 | 7 | 21 | 52 |

KS - Klein 1 yd run (Cantele kick, 8:13, 1st)

KS - Klein 6 yd run (Cantele kick, 2:52, 1st)

UM - Wieclaw 32 vd field goal (0:11, 1st)

KS - Cantele 21 yd field goal (10:20, 2nd)

KS - Sexton 27 yd pass from Klein (Cantele kick, 6:10, 2nd)

UM - Wieclaw 27 yd field goal (0:00, 2nd)

KS - Klein 1 yd run (Cantele kick, 9:16, 3rd)

KS - Hubert 4 yd (Cantele kick, 11:12, 4th)

KS - Sams 15 yd run (Cantele kick, 10:51, 4th)

KS - Sams 11 yd run (Cantele kick, 5:30, 4th)

 \mbox{UM} - $\mbox{Walford}$ 2 yd pass from Williams (Wieclaw kick, 3:51, 4th)

Attendance: 48,843

TEAM STATISTICS

| | UM | KS |
|------------------------------------|---------|--------|
| First Downs | 13 | 27_ |
| Rushes-Yards (NET) | 29-40 | 60-288 |
| Passing Yards(NET) | 222 | 210 |
| Pass Comp-Att-Int | 21-28-0 | 9-11-1 |
| TOTAL OFFENSIVE PLAYS-YARDS | 57-262 | 71-498 |
| Fumble Returns-Yards-TD | 0-0-0 | 0-0-0 |
| Punt Returns-Yards-TD | 0-0-0 | 1-12-0 |
| Kickoff Returns-Yards-TD | 6-160-0 | 2-54-0 |
| Interception Returns-Yards-TD | 1-0-0 | 0-0-0 |
| Punts (Number-Avg) | 4-40.0 | 1-52.0 |
| Fumbles-Lost | 3-3 | 2-0 |
| Penalties-Yards | 4-30 | 2-12 |
| Possession Time | 22:44 | 37:16 |
| Third-Down Conversions | 5-13 | 8-11 |
| Fourth-Down Conversions | 0-1 | 0-0 |
| Red-Zone Scores-Chances | 3-4 | 7-8 |

INDIVIDUAL STATISTICS

Rushing (No, Yds, TD)

UM - James 9-27-0, Johnson 6-19-0, Clements 4-1-0 **KS** - Hubert 19-106-1, Klein 22-71-3, Sams 3-47-2

Passing (Cmp-Att-Yds-TD-Int)

UM - Morris 19-26-215-0-0; Williams 2-2-7-1-0

KS - Klein 9-11-210-1-1

Receiving (No, Yds, TD)

UM - Scott 2-39-0, Walford 3-61-1, Dorsett 3-31-0

KS - Lockett 3-59-0, Thompson 3-57-0, Sexton 1-27-1

K-STATE STARTERS

| OFFENSE | | DEFENSE | | | |
|---------|----|-----------|----|-----------|--|
| | WR | Harper | DE | Davis | |
| | LT | Lucas | DT | Lutui | |
| | LG | Whitehair | DT | Sua | |
| | C | Finney | DE | Williams | |
| | RG | Taylor | LB | Brown | |
| | RT | Rooks | LB | Tuggle | |
| | QB | Klein | LB | Walker | |
| | RB | Hubert | CB | Chapman | |
| | WR | Sexton | S | Zimmerman | |
| | WR | Thompson | S | Milo | |
| | WR | Lockett | CB | Malone | |
| | | | | | |



Senior quarterback Collin Klein accounted for four touchdowns - including three on the ground - leading K-State to a victory over Miami. Klein, who also threw for 210 yards, earned Big 12 Offensive Player of the Week honors.

MANHATTAN, Kan. - Collin Klein threw for 210 yards and ran for 71 more, accounting for four touchdowns and leading No. 21 Kansas State to a 52-13 rout of Miami.

John Hubert added 106 yards rushing and a touchdown, and Daniel Sams added two scores on the ground as the Wildcats rolled up 498 yards of total offense while holding Miami to 262.

The blowout stood in stark contrast to last season's meeting in Coral Gables, Fla., when Kansas State needed a dramatic goal-line stand in the closing minutes to secure a 28-24 victory.

Stephen Morris threw for 215 yards for Miami, but was sacked five times. The Canes lost three fumbles and managed just 40 yards rushing - an average of 1.4 per attempt.

K-State linebacker Arthur Brown, who began his career at Miami, ground a bit of dirt in their wounds. The Butkus Award candidate recovered a fumble in the first quarter to set up a short TD drive, then helped cause a turnover-on-downs with a third-quarter sack.

The Wildcats improved to 6-0 at home against BCS non-conference opponents under Bill Snyder.

The Hurricanes' performance was summed up by a 5-second span in the fourth quarter: Morris fumbled the ball away while getting sacked, and Sams sprinted 15 yards on the next play to give Kansas State a 45-6 lead with 10:51 remaining in the game.

Miami scored its only touchdown in the closing minutes, when backup quarterback Ryan Williams completed a short scoring pass following a long kick-off return.

The Canes, opening with consecutive road games for the first time since 2005, looked like an inexperienced bunch against the senior-laden Wildcats. They had 14 players appear in their first game a week ago, including 12 freshmen from a roster that has 42 first-year guys. The Canes' defense never gave them a

chance to come back this time.

K-State scored on its first four possessions, the streak ending when Anthony Cantele missed a field goal. Klein had touchdown runs of 1 and 6 yards, and hit Curry Sexton down the seam for a 27-yard scoring strike before the Hurricanes knew what hit them.

Jake Wieclaw's second field goal as the first half expired trimmed the Wildcats' lead to 24-6.

Klein added his third touchdown run early in the third quarter, and after the Wildcats held Miami on fourth down deep in their own territory, the gritty senior led Kansas State on a 97-yard drive highlighted by a 58-yard pass to backup tight end Zach Trujillo.

This time it was Hubert capping the drive with a touchdown run.

Klein's day was done after that, and when Miami fumbled on its next possession, Sams took over the offense. The elusive freshman needed one play to scoot 15 yards for a touchdown, and then added an 11-yard scoring run late in the fourth quarter to punctuate the victory.



Wide receiver Curry Sexton hauled in his first career touchdown catch, a 27-yarder, to give K-State a 24-3 lead.





SEPTEMBER 15, 2012 BILL SNYDER FAMILY STADIUM • MANHATTAN, KAN.

SCORING SUMMARY

| | 1 | 2 | 3 | 4 | FINAL |
|--------------|---|---|---|----|-------|
| North Texas | 7 | 0 | 6 | 8 | 21 |
| (14) K-State | 7 | 7 | 7 | 14 | 35 |

NT - Chancellor 6 yd run (Olen kick, 4:00, 1st)

KS - Lockett 96 yd kickoff return (Cantele kick, 3:47, 1st)

KS - Thompson 38 yd pass from Klein (Cantele kick, 2:24, 2nd)

NT - Jimmerson 1 yd run (Olen kick failed, 7:03, 3rd)

KS - Thompson 21 yd pass from Klein (Cantele kick, 3:15, 3rd)

KS - Hubert 6 yd run (Cantele kick, 13:20, 4th)

KS - Klein 1 yd run (Cantele kick, 6:44, 4th)

NT - Chancellor 19 yd pass from Thompson (Byrd run, 2:31, 4th) *Attendance: 50,290*

TEAM STATISTICS

| | NT | KS |
|------------------------------------|---------|---------|
| First Downs | 21 | 21 |
| Rushes-Yards (NET) | 40-145 | 28-143 |
| Passing Yards(NET) | 208 | 230 |
| Pass Comp-Att-Int | 25-28-0 | 15-20-0 |
| TOTAL OFFENSIVE PLAYS-YARDS | 68-353 | 48-373 |
| Fumble Returns-Yards-TD | 0-0-0 | 0-0-0 |
| Punt Returns-Yards-TD | 0-0-0 | 0-0-0 |
| Kickoff Returns-Yards-TD | 4-87-0 | 2-119-1 |
| Interception Returns-Yards-TD | 1-0-0 | 0-0-0 |
| Punts (Number-Avg) | 5-34.4 | 2-41.0 |
| Fumbles-Lost | 2-1 | 2-1 |
| Penalties-Yards | 3-35 | 1-15 |
| Possession Time | 37:04 | 22:56 |
| Third-Down Conversions | 7-15 | 5-7 |
| Fourth-Down Conversions | 1-2 | 0-0 |
| Red-Zone Scores-Chances | 3-3 | 2-3 |

INDIVIDUAL STATISTICS

Rushing (No, Yds, TD)

NT - Jimmerson 8-68-1, Byrd 19-61-0, Chancellor 5-24-1

KS - Klein 11-85-1, Hubert 12-38-1, Sams 4-19-0

Passing (Cmp-Att-Yds-TD-Int)

 \boldsymbol{NT} - Thompson 25-28-208-1-0

KS - Klein 15-20-230-2-1

Receiving (No, Yds, TD)

NT - Delgado 9-86-0, Chancellor 5-33-1, Byrd 4-23-0

KS - Thompson 5-102-2, Harper 5-78-0, Sexton 2-8-0

K-STATE STARTERS

| IL OIVIE | OIMILIENO | | | | |
|----------------|-----------|---------|-----------|--|--|
| OFFENSE | | DEFENSE | | | |
| WR | Harper | DE | Davis | | |
| LT | Lucas | DT | Lutui | | |
| LG | Whitehair | DT | Sua | | |
| C | Finney | DE | Williams | | |
| RG | Taylor | LB | Brown | | |
| RT | Whitehair | LB | Tuggle | | |
| TE | Tannahill | LB | Walker | | |
| QB | Klein | CB | Chapman | | |
| RB | Hubert | S | Zimmerman | | |
| FB | Wilson | S | Milo | | |
| WR | Lockett | CB | Malone | | |
| | | | | | |



Sophomore wide receiver Tramaine Thompson hauled in five receptions for a career-high 102 yards and two touchdowns. It was the first 100-yard receiving game by a Wildcat since Texas A&M in 2011, while it was the first two-TD game since Sept. 11, 2010.

MANHATTAN, Kan. - Quarterback Collin Klein threw for 230 yards and accounted for three touchdowns, kick returner Tyler Lockett returned a kickoff 96 yards for another score and No. 15 Kansas State eased past pesky North Texas 35-21.

Wide receiver Tramaine Thompson caught five passes for 102 yards and two scores, and John Hubert added a touchdown on the ground for Kansas State, which struggled to put away the tougher-than-expected Mean Green.

North Texas scratched and clawed its way within 14-13 late in the third quarter before Klein and Thompson hooked up for their second touchdown.

Hubert and Klein added fourth-quarter scoring runs to finally give Kansas State breathing room.

Derek Thompson was 25 of 28 for 208 yards and a late TD pass for the Mean Green, who converted the 2-point conversion to get within two touchdowns with 2:31 remaining in the game. An onside kick was recovered by the Wildcats, allowing them to run out the clock.

Using a ball-control offense devised by former lowa State coach Dan McCarney - no stranger to matching wits with Kansas State's Bill Snyder - North Texas managed to keep Klein, Hubert and the rest of the Wildcats' potent offense standing on the sideline most of the night.

The Mean Green held their Big 12 opponent to 143 yards rushing - Kansas State entered the game sixth nationally at better than 300 per game - while holding the ball an astonishing 37 minutes, 4 seconds, which prevented the Wildcats from getting into much rhythm.

The Mean Green's Brelan Chancellor capped an 11-play, 55-yard drive with a 6-yard scoring run midway through the first quarter, for the fleetest of moments hushing a sellout crowd.

They were back on their feet on the ensuing kickoff, when Lockett started up field, angled to his left and

then found a seam down the sideline for his third career kick return touchdown.

The game was tied at 7 when North Texas had a promising drive end with a blocked field goal attempt. The Wildcats capitalized on the miscue, moseying downfield in five plays before Klein went over the top to Thompson, whose 38-yard touchdown catch gave Kansas State the lead.

The Mean Green had a chance to pull even on the first drive of the second half, using nearly half of the third quarter in moving 88 yards. Antoinne Jimmerson's short TD run capped the 14-play drive, but the extra point was wide right and Kansas State clung to a one-point lead.

Klein hit Thompson a few minutes later, this time from 21 yards, and Hubert and Klein tacked on TD runs in the fourth quarter that finally allowed the purple-clad Kansas State fans to relax.







SEPTEMBER 22, 2012 MEMORIAL STADIUM • NORMAN, OKLA.

SCORING SUMMARY

| | 1 | 2 | 3 | 4 | FINAL |
|--------------|---|----|---|----|-------|
| (13) K-State | 0 | 10 | 0 | 14 | 24 |
| (5) Oklahoma | 3 | 3 | 7 | 6 | 19 |

OU - Hunnicutt 28 yd field goal (6:16, 1st)

KS - Childs 1 yd fumble recovery (Cantele kick, 12:20, 2nd)

KS - Cantele 23 yd field goal (2:28, 2nd)

OU - Hunnicutt 34 yd field goal (0:35, 2nd)

OU - Bell 3 yd run (Hunnicutt kick, 5:00, 3rd)

KS - Klein 5 yd run (Cantele kick, 13:16, 4th) KS - Hubert 9 yd (Cantele kick, 7:27, 4th)

 \mbox{OU} - Shepard $\mbox{10}$ yd pass from Jones (Jones pass failed, $4{:}09,4\mbox{th})$

Attendance: 85,276

TEAM STATISTICS

| | KS | 00 |
|-------------------------------|---------|---------|
| First Downs | 19 | 24 |
| Rushes-Yards (NET) | 44-213 | 27-87 |
| Passing Yards(NET) | 149 | 298 |
| Pass Comp-Att-Int | 13-21-0 | 28-43-1 |
| TOTAL OFFENSIVE PLAYS-YARDS | 65-362 | 70-386 |
| Fumble Returns-Yards-TD | 1-1-1 | 0-0-0 |
| Punt Returns-Yards-TD | 0-0-0 | 0-0-0 |
| Kickoff Returns-Yards-TD | 2-50-0 | 3-82-0 |
| Interception Returns-Yards-TD | 1-0-0 | 0-0-0 |
| Punts (Number-Avg) | 5-37.0 | 3-37.7 |
| Fumbles-Lost | 0-0 | 3-2 |
| Penalties-Yards | 3-24 | 4-25 |
| Possession Time | 34:47 | 25:13 |
| Third-Down Conversions | 7-14 | 4-10 |
| Fourth-Down Conversions | 1-1 | 0-0 |
| Red-Zone Scores-Chances | 3-3 | 4-5 |
| | | |

INDIVIDUAL STATISTICS

Rushing (No, Yds, TD)

KS - Hubert 23-130-1, Klein 17-79-1, Thompson 1-5-0 **OU** - Whaley 9-51-0, Williams 10-34-0, Clay 2-15-0

Passing (Cmp-Att-Yds-TD-Int)

KS - Klein 13-21-149-0-0 **OU** - Jones 28-43-298-1-1

Receiving (No, Yds, TD)

KS - Lockett 4-37-0, Thompson 3-49-0, Tannahill 2-34-0

OU - Shepard 7-108-1, Stills 6-60-0, Brown 6-48-0

K-STATE STARTERS

| OFFENSE | | DEFENSE | | |
|---------|-----------|---------|-----------|--|
| WR | Harper | DE | Davis | |
| LT | Lucas | DT | Lutui | |
| LG | Whitehair | DT | Sua | |
| C | Finney | DE | Williams | |
| RG | Taylor | LB | Brown | |
| RT | Rooks | LB | Childs | |
| QB | Klein | DB | Evans | |
| RB | Hubert | CB | Chapman | |
| TE | Tannahill | S | Zimmerman | |
| WR | Thompson | S | Milo | |
| WR | Lockett | СВ | Malone | |



Justin Tuggle sacked Oklahoma quarterback Landry Jones and forced Jones to fumble, which was recovered by Jarell Childs in the end zone. It was one of two touchdowns scored by the Wildcats off Sooner turnovers in the five-point victory.

NORMAN, Okla. - John Hubert ran for 130 yards and a touchdown, Jarell Childs scooped up a fumble and returned it for a score and No. 15 Kansas State beat No. 6 Oklahoma 24-19.

Collin Klein picked up 228 yards of total offense and ran for the go-ahead touchdown early in the fourth quarter in a solid performance that outshined and error-filled night by Sooners quarterback Landry Jones.

Jones threw for 298 yards and a late TD to get OU within five but also fumbled and threw an interception that put Kansas State in position to go ahead.

The Wildcats waited for Oklahoma's players to leave the field and then celebrated with their fans after earning redemption for a 58-17 blowout loss last season that ended their undefeated run.

Jones, who threw for a school-record 505 yards in last year's game on the Wildcats' home field, had returned to Oklahoma instead of entering the NFL draft in part for one last shot at a national championship.

That could be in jeopardy already, after another loss on a home field where the Sooners seemed invincible not so long ago.

K-State coach Bill Snyder, the mentor to Sooners counterpart Bob Stoops, scored another marquee win against his former pupil. His only other win had come in the 2003 Big 12 championship game, with the Wildcats losing in the other eight meetings.

A handful of critical mistakes by the Sooners' quarterbacks did them in.

Jones' first big gaffe came as he rolled to his right near his own goal line and was hit by Justin Tuggle, with the ball squirting free. Childs picked it up and scored to give K-State an early 7-3 lead and a big shot of momentum.


Oklahoma was within a yard of pulling even when Blake Bell, Jones' backup who runs a power set called the "Belldozer," fumbled away a snap to snuff out a promising drive.

Jones averted disaster with another bad decision in the third quarter, when he flipped the ball toward Roy Finch on a shuffle pass even though Finch was already past him. Jones scurried toward the loose ball and tried in vain to recover it, but the Sooners got it back after a review showed it was in fact an ill-advised pass instead of a botched handoff.

Given a second chance, Jones completed his next six passes on the drive and put Oklahoma in position for Bell's 3-yard touchdown run to make it 13-10 with 5 minutes left in the third quarter.

After faking a handoff, Jones overshot Kenny Stills and K-State's Ty Zimmerman zoomed in to intercept the errant throw and give the Wildcats the ball at the Oklahoma 38. Klein cashed it in seven plays later, going 5 yards on a quarterback keeper to put Kansas State up to stay at 17-13.

Jones badly underthrew Brennan Clay with the pass rush closing in to close Oklahoma's next drive and Hubert provided some breathing room with a 9-yard TD run through traffic up the middle.









KANSAS 16

K-STATE 56

OCTOBER 6, 2012 BILL SNYDER FAMILY STADIUM • MANHATTAN, KAN.

SCORING SUMMARY

| | 1 | 2 | 3 | 4 | FINAL |
|-------------|---|----|----|---|-------|
| Kansas | 7 | 7 | 2 | 0 | 16 |
| (7) K-State | 7 | 14 | 28 | 7 | 56 |

KU - Pierson 19 yd pass from Crist (Doherty kick, 7:24, 1st)

KS - Hubert 20 yd run (Cantele kick, 4:37, 1st)

KU - Sims 1 vd run (Dohertv kick, 13:23, 2nd)

KS - Lockett 34 yd pass from Klein (Cantele kick, 11:54, 2nd)

KS - Klein 1 yd run (Cantele kick, 9:35, 2nd)

KS - Tannahill 2 yd pass from Klein (Cantele kick, 10:56, 3rd)

KU - Bakare safety

KS - Hubert 32 yd run (Cantele kick, 7:43, 3rd)

KS - Hubert 1 yd run (Cantele kick, 5:07, 3rd)

KS - Klein 28 yd run (Cantele kick, 2:21, 3rd)

KS - Hubert 10 yd run (Cantele kick, 12:30, 4th)

Attendance: 50,344

TEAM STATISTICS

| | KU | KS |
|-------------------------------|---------|--------|
| First Downs | 24 | 22 |
| Rushes-Yards (NET) | 49-175 | 37-346 |
| Passing Yards(NET) | 213 | 129 |
| Pass Comp-Att-Int | 19-31-3 | 7-14-0 |
| TOTAL OFFENSIVE PLAYS-YARDS | 81-388 | 51-475 |
| Fumble Returns-Yards-TD | 0-0-0 | 0-0-0 |
| Punt Returns-Yards-TD | 0-0-0 | 1-35-0 |
| Kickoff Returns-Yards-TD | 3-161-0 | 3-60-0 |
| Interception Returns-Yards-TD | 0-0-0 | 3-60-0 |
| Punts (Number-Avg) | 3-31.0 | 2-45.0 |
| Fumbles-Lost | 2-2 | 1-0 |
| Penalties-Yards | 2-10 | 1-5 |
| Possession Time | 36:56 | 23:04 |
| Third-Down Conversions | 8-17 | 2-5 |
| Fourth-Down Conversions | 2-3 | 0-0 |
| Red-Zone Scores-Chances | 2-4 | 5-7 |

INDIVIDUAL STATISTICS

Rushing (No, Yds, TD)

KU - Sims 28-115-1, Cox 10-43-0, Doherty 1-13-0 KS - Klein 10-116-2, Hubert 10-101-4, Sams 10-67-0

Passing (Cmp-Att-Yds-TD-Int)

KU - Crist 16-27-189-1-3; Cummings 2-4-8-0-0

KS - Klein 7-14-129-2-0

Receiving (No, Yds, TD)

KU - Pierson 6-63-1, Turzilli 5-67-0, Pick 2-26-0

KS - Harper 4-69-0, Tannahill 2-26-1, Lockett 1-34-1

K-STATE STARTERS

| OFFENSE | | DEFENSE | | |
|---------|----|-----------|----|-----------|
| | WR | Harper | DE | Davis |
| | LT | Lucas | DT | Lutui |
| | LG | Whitehair | DT | Sua |
| | C | Finney | DE | Williams |
| | RG | Taylor | LB | Brown |
| | RT | Whitehair | LB | Tuggle |
| | TE | Tannahill | LB | Walker |
| | QB | Klein | CB | Chapman |
| | RB | Hubert | S | Zimmerman |
| | WR | Thompson | S | Milo |
| | WR | Lockett | CB | Malone |
| | | | | |



John Hubert registered a career-high four rushing touchdowns to go along with 101 yards. His four scores were tied for the third mo in a single game in school history, while he teamed with Collin Klein (116) for two 100-yard games for the first time since 2010.

MANHATTAN, Kan. - John Hubert ran for 101 yards and four touchdowns on just 10 carries, Collin Klein had two touchdowns running and throwing and No. 7 Kansas State routed Kansas 56-16.

Klein finished with 129 yards passing and 116 yards rushing to help the Wildcats pile up more than 50 points for the third straight year against their biggest rival. They've won four straight against the Jayhawks since Bill Snyder returned to the sideline.

The longtime K-State coach probably had some choice words for his team at halftime, when a slew of mistakes resulted in a 21-14 lead. But the Wildcats scored four touchdowns in the third quarter, three in a span of about 5 minutes, to put the game away.

Kansas' Dayne Crist threw for 189 yards and a touchdown, but he also threw three interceptions and lost a fumble.

Just about everything that could go right for Kansas in the first half did.

It started with a time-gobbling, 86-yard drive that kept Klein and Co. on the sideline for a good chunk of the first quarter, and ended in a 19-yard touchdown pass to Tony Pierson. Crist was 7-of-8 passing for 77 yards on the series.

Kansas State answered with a 74-yard drive of its own. Hubert did almost all the work, and his 20-yard touchdown run over a gaping right side knotted the game late in the quarter.

That's when Kansas got sneaky - or downright audacious.

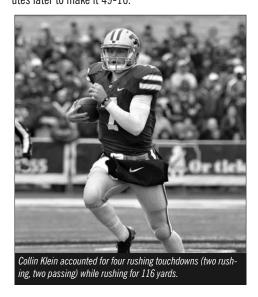
Held to three-and-presumably-out, Kansas coach Charlie Weis told Ron Doherty to execute what amounted to a punter draw that went for a first down. The Jayhawks marched to the Kansas State 23 before they were held again, but this time they faked a field goal, and holder Blake Jablonski threw a pass to defensive end Toben Opurum - a former running back - to set up Sims' short TD run.

Kansas State needed only four plays and just over a minute to answer again. Klein scooted for 27 yards and two plays later hit Tyler Lockett in stride for a 34-yard touchdown reception.

After holding Kansas to three-and-out - this time the Jayhawks did punt - the Wildcats needed only three plays to score. Angelo Pease ran for 28 yards, Klein went for 31 and then the fullback-like quarterback barreled in from a yard out to make it 21-14 with 9:35 left in the half.

The game quickly got out of hand in the third quarter. Klein's 2-yard touchdown pass to Travis Tannahill made it 28-14, and after Kansas managed a safety, Tre Parmelee fumbled the ensuing kickoff to give the Wildcats the ball back. Hubert made one cut and ran untouched 32 yards for another touchdown and a 35-16 lead.

Crist was picked off again on the Jayhawks' next possession and, three plays later, Hubert scored from a yard out. Klein added another touchdown run minutes later to make it 49-16.







OCTOBER 13, 2012 JACK TRICE STADIUM • AMES, IOWA

SCORING SUMMARY

| | 1 | 2 | 3 | 4 | FINAL |
|-----------------|---|----|---|---|-------|
| (5) K-State | 3 | 14 | 7 | 3 | 27 |
| (25) Iowa State | 0 | 14 | 0 | 7 | 21 |

KS - Cantele 41 yd field goal (6:58, 1st)

IS - Johnson 2 yd pass from Barnett (Arceo kick, 14:58, 2nd)

KS - Klein 2 vd run (Cantele kick, 8:18, 2nd)

IS - Brun 30 yd pass from Barnett (Arceo kick, 2:27, 2nd)

KS - Klein 6 yd run (Cantele kick, 0:40, 2nd)

KS - Klein 12 yd run (Cantele kick, 1:33, 3rd)

IS - Woody 2 yd run (Arceo kick, 12:34, 4th)

KS - Cantele 25 yd field goal (4:24, 4th)

Attendance: 56,800

TEAM STATISTICS

| | KS | IS |
|-------------------------------|---------|---------|
| First Downs | 25 | 12 |
| Rushes-Yards (NET) | 52-177 | 24-65 |
| Passing Yards(NET) | 187 | 166 |
| Pass Comp-Att-Int | 16-24-0 | 16-36-1 |
| TOTAL OFFENSIVE PLAYS-YARDS | 76-364 | 60-231 |
| Fumble Returns-Yards-TD | 0-0-0 | 0-0-0 |
| Punt Returns-Yards-TD | 12-0 | 1-7-0 |
| Kickoff Returns-Yards-TD | 2-31-0 | 2-36-0 |
| Interception Returns-Yards-TD | 1-23-0 | 0-0-0 |
| Punts (Number-Avg) | 5-39.4 | 5-38.0 |
| Fumbles-Lost | 1-1 | 0-0 |
| Penalties-Yards | 9-62 | 8-52 |
| Possession Time | 40:54 | 19:06 |
| Third-Down Conversions | 8-17 | 4-12 |
| Fourth-Down Conversions | 1-1 | 1-3 |
| Red-Zone Scores-Chances | 5-6 | 2-3 |
| | | |

INDIVIDUAL STATISTICS

Rushing (No. Yds, TD)

KS - Klein 25-105-3. Hubert 22-79-0. Wilson 1-2-0 IS - Barnett 8-35-0, Johnson 9-17-0, Woody 4-13-1

Passing (Cmp-Att-Yds-TD-Int)

KS - Klein 16-24-187-0-0 IS - Barnett 16-36-166-2-1

Receiving (No. Yds., TD)

KS - Harper 4-51-0, Tannahill 3-26-0, Lockett 2-55-0 IS - Horne 7-84-0, Brun 3-41-1, Young 3-24-0

K-STATE STARTERS

| OFFENSE | | DEFENSE | |
|---------|-----------|---------|-----------|
| WR | Harper | DE | Davis |
| LT | Lucas | DT | Lutui |
| LG | Whitehair | DT | Sua |
| C | Finney | DE | Williams |
| RG | Taylor | LB | Brown |
| RT | Rooks | LB | Childs |
| QB | Klein | DB | Evans |
| RB | Hubert | CB | Chapman |
| WR | Sexton | S | Zimmerman |
| WR | Thompson | S | Milo |
| WR | Lockett | СВ | Malone |



Collin Klein rushed for 105 yards and three touchdowns to lead K-State to its first win in Ames since 2003. Klein improved his career rushing touchdown total to 43, the new school record by a quarterback.

AMES, Iowa - Quarterback Collin Klein ran for 105 yards and three touchdowns and No. 6/5 Kansas State held off lowa State, 27-21, for its fifth consecutive win over the Cyclones.

Klein also threw for 187 yards for the Wildcats, who remain unbeaten heading into next week's showdown with West Virginia.

K-State grinded out 177 yards on 52 attempts on the ground, as junior running back John Hubert added 79 yards on 22 carries. Sophomore wide receiver Tyler Lockett posted a team-best 55 yards receiving on two catches, while senior wide receiver Chris Harper had a team-high four catches for 51 yards.

Kansas State held the Cyclones to just 231 yards of offense and 12 first downs. Iowa State still had a chance for the game-winning drive from its own 3yard line with 2:17 left, but the Wildcats stopped the Cyclones on downs. Sophomore defensive back Randall Evans had a team-high nine tackles for K-State, while junior safety Ty Zimmerman had an interception to go with six tackles.

The Wildcats held the ball for nearly 41 minutes and converted eight of 17 third downs.

The win was a vintage performance by Klein, who outgained the Cyclones by himself and showed why he's among the nation's best quarterbacks on the run.

One play in particular told the story of the day. Facing third-and-long deep in Iowa State territory, Klein hung in a collapsing pocket long enough for the right side of the field to open up. He bounced out of trouble and, with defenders going the other way, darted 12 yards to put Kansas State up 24-14 with 49 seconds left in the third quarter.

But Iowa State simply wouldn't go away. The Cyclones, helped immensely by a pass interference call on the Wildcats at the goal line, answered with a 2yard TD run by Jeff Woody to get within 24-21 with 12:34 to go.

The problem was Iowa State's defense had already been on the field for 30 minutes by then, and the Cats wisely chose to wear the Cyclones out on the ground.


Though Kansas State had to settle for a 25-yard field goal from Anthony Cantele, they burned over eight minutes driving down the field.

Iowa State had just two more chances. It was stuffed on fourth down both times.

Iowa State jumped ahead 7-3 on Shontrelle Johnson's 2-yard TD run to open the second quarter.

Klein answered, bullying his way through a pile of defenders for a critical fourth-down conversion at the Iowa State 3-yard line. Klein punched it in from 2 yards out to make it 10-7, Kansas State, with 8:18 left

Barnett shook off a bad interception at the Kansas State goal line with a 30-yard TD pass to a wide-open Ernst Brun in the flat. But Klein's skills as a runner helped buy him enough room to toss a 45-yard completion to Tyler Lockett, and his 6-yard TD run put the Wildcats ahead 17-14 at halftime.



the goal line to halt a potential lowa State scoring drive.





K-STATE

OCTOBER 20, 2012 MILAN PUSKAR STADIUM • MORGANTOWN, W.VA.

SCORING SUMMARY

| | 1 | 2 | 3 | 4 | FINAL |
|------------------|----|----|----|---|-------|
| (3) K-State | 10 | 21 | 21 | 3 | 55 |
| (15) W. Virginia | 0 | 7 | 0 | 7 | 14 |

KS - Cantele 33 yd field goal (11:25, 1st)

KS - Lockett 10 yd pass from Klein (Cantele kick, 3:33, 1st)

KS - Klein 1 vd run (Cantele kick, 11:23, 2nd)

KS - Klein 8 yd run (Cantele kick, 4:27, 2nd)

WV - Austin 100 yd kickoff return (Bitancurt kick, 4:13, 2nd)

KS - Klein 1 yd run (Cantele kick, 0:17, 2nd)

KS - Harper 21 yd pass from Klein (Cantele kick, 13:55, 3rd)

KS - Klein 1 yd run (Cantele kick, 9:00, 3rd)

KS - Lockett 20 yd pass from Klein (Cantele kick, 2:25, 3rd)

WV - Austin 5 yd pass from Smith (Bitancurt kick, 7:31, 4th)

KS - Cantele 42 yd field goal (3:48, 4th)

Attendance: 60,101

TEAM STATISTICS

| | KS | WV |
|------------------------------------|---------|---------|
| First Downs | 24 | 18 |
| Rushes-Yards (NET) | 39-146 | 27-88 |
| Passing Yards(NET) | 333 | 155 |
| Pass Comp-Att-Int | 20-23-0 | 23-35-2 |
| TOTAL OFFENSIVE PLAYS-YARDS | 62-479 | 62-243 |
| Fumble Returns-Yards-TD | 0-0-0 | 0-0-0 |
| Punt Returns-Yards-TD | 2-32-0 | 0-0-0 |
| Kickoff Returns-Yards-TD | 3-105-0 | 8-235-1 |
| Interception Returns-Yards-TD | 2-8-0 | 0-0-0 |
| Punts (Number-Avg) | 1-47.0 | 4-39.2 |
| Fumbles-Lost | 0-0 | 1-0 |
| Penalties-Yards | 6-55 | 4-29 |
| Possession Time | 33:22 | 26:38 |
| Third-Down Conversions | 6-9 | 7-14 |
| Fourth-Down Conversions | 0-0 | 1-2 |
| Red-Zone Scores-Chances | 7-7 | 1-3 |
| | | |

INDIVIDUAL STATISTICS

Rushing (No. Yds. TD)

KS - Hubert 16-52-0, Pease 7-46-0, Klein 12-41-4 WV - Garrison 9-54-0, Buie 11-49-0, Smith 7--15-0

Passing (Cmp-Att-Yds-TD-Int)

KS - Klein 19-21-323-3-0; Sams 1-2-10-0-0 WV - Smith 21-32-143-1-2; Millard 2-3-12-0-0

Receiving (No, Yds, TD)

KS - Lockett 9-194-2, Harper 6-96-1, Thompson 2-19-0 WV - Austin 6-34-1, Bailey 4-34-0, Garrison 4-30-0

K-STATE STARTERS

| OFFENSE | | DEFENSE | |
|---------|-----------|---------|-----------|
| WR | Harper | DE | Davis |
| LT | Lucas | DT | Lutui |
| LG | Whitehair | DT | Sua |
| C | Finney | DE | Williams |
| RG | Taylor | LB | Brown |
| RT | Whitehair | LB | Childs |
| TE | Tannahill | CB | Chapman |
| QB | Klein | S | Zimmerman |
| FB | Wilson | S | Milo |
| RB | Hubert | CB | Evans |
| WR | Lockett | CB | Malone |
| | | | |



road against a ranked team in school history. Klein accounted for seven touchdowns as he also ran for four.

MORGANTOWN, W.Va. - Collin Klein ran for four touchdowns and threw three TD passes as fourthranked Kansas State got little resistance from West Virginia in a 55-14 victory that turned a matchup of Heisman Trophy contenders into a campaign ad for the Wildcats' quarterback.

Klein was 19 for 21 for a career-high 323 yards and ran for 41 yards for the Wildcats, while Geno Smith threw his first two interceptions of the season and finished 21 for 32 for 143 vards.

Kansas State scored on its first eight possessions, making it 52-7 with 2:25 minutes left in the third quarter when Klein hit Tyler Lockett over the middle for a 20-yard score.

Milan-Puskar Stadium was already half empty by that point, and a long line cars was creeping out of the parking lot.

The first meeting since 1931 of the new Big 12 rivals was so lopsided that by the time it was finished it was hard to even remember that this matchup started as a battle for first in the conference.

With the Mountaineers seemingly determined to at least stop the run early, Klein completed his first seven passes, including a 10-yard touchdown that Lockett made a stretching, toe-dragging catch on in the back corner of the end zone. That made it 10-0 in the first.

The K-State running game went to work on the third drive and Klein finished that off with a 1-yard plunge.

Klein made it 24-0 on the next Kansas State drive. taking an option keeper 8 yards. That gave him 39 rushing touchdowns over the last two seasons to break an FBS record held by Eric Crouch of Nebraska and Stacey Robinson of Northern Illinois.

Tavon Austin finally put a little life back into the sellout crowd when he took the ensuing kickoff back 100 yards for a score with 4:12 left in the first half.

The bad news for West Virginia was that it gave the Wildcats more than enough time to get the ball back in the end zone -- which they did.


Klein hit Lockett deep for 44 yards and a few plays later he finished off the drive with another 1-yard dive.

The first half onslaught went like this for Kansas State: five possessions, 346 yards, four touchdowns and a field goal. The offense was unstoppable and the defense was just as good, holding Smith to 62 yards by flooding the secondary with defenders and taking away the down field throws.

The second half began with a little history. Smith, who had completed a NCAA record 273 straight pass attempts without recording an interception, saw his first pass of the second half tipped in the air by Wildcat defensive back Randall Evans and the ball landed in the hands on linebacker Arthur Brown.

Two plays later, Klein found Chris Harper in the back of the end zone for a 21-yard touchdown that put Kansas State ahead 38-7.

Two possessions later, K-State got to a Smith pass again as Ty Zimmerman picked off his fourth pass in as many games, the most under Bill Snyder.



part of his 9-catch, 194-yard evening







OCTOBER 27, 2012 BILL SNYDER FAMILY STADIUM • MANHATTAN, KAN.

SCORING SUMMARY

| | 1 | 2 | 3 | 4 | FINAL |
|-----------------|---|----|----|----|-------|
| (14) Texas Tech | 7 | 3 | 7 | 7 | 24 |
| (3) K-State | 3 | 10 | 21 | 21 | 55 |

- TT Ward 32 yd pass from Doege (Bustin kick, 11:46, 1st)
- KS Cantele 34 yd field goal (0:15, 1st)
- TT Bustin 37 vd field goal (12:37, 2nd)
- KS Hubert 4 yd run (Cantele kick, 8:45, 2nd)
- KS Cantele 19 yd field goal (1:35, 2nd)
- KS Thompson 21 yd pass from Klein (Cantele kick, 11:31, 3rd)
- KS Klein 16 yd run (Cantele kick, 10:32, 3rd)
- TT Foster 8 yd run (Bustin kick, 6:18, 3rd)
- KS Klein 22 yd run (Cantele kick, 4:29, 3rd)
- KS Hubert 15 yd run (Cantele kick, 12:48, 4th)
- KS Brown 37 vd interception return (Cantele kick, 11:47, 4th)
- KS Pease 7 yd pass from Klein (Cantele kick, 7:37, 4th)
- TT Ward 4 yd pass from Doege (Bustin kick, 2:33, 4th)

Attendance: 50.766

TEAM STATISTICS

| | TT | KS |
|------------------------------------|---------|---------|
| First Downs | 26 | 30 |
| Rushes-Yards (NET) | 27-111 | 36-193 |
| Passing Yards(NET) | 331 | 233 |
| Pass Comp-Att-Int | 35-50-1 | 19-27-0 |
| TOTAL OFFENSIVE PLAYS-YARDS | 77-442 | 63-426 |
| Fumble Returns-Yards-TD | 0-0-0 | 2-75-0 |
| Punt Returns-Yards-TD | 0-0-0 | 0-0-0 |
| Kickoff Returns-Yards-TD | 7-116-0 | 4-59-0 |
| Interception Returns-Yards-TD | 0-0-0 | 1-37-1 |
| Punts (Number-Avg) | 3-26.3 | 2-32.5 |
| Fumbles-Lost | 2-2 | 1-0 |
| Penalties-Yards | 6-80 | 4-45 |
| Possession Time | 29:26 | 30:34 |
| Third-Down Conversions | 6-13 | 6-11 |
| Fourth-Down Conversions | 1-1 | 0-0 |
| Red-Zone Scores-Chances | 3-3 | 6-6 |
| | | |

INDIVIDUAL STATISTICS

Rushing (No, Yds, TD)

TT - Williams 15-81-0, Stephens 3-17-0, Foster 4-15-1

KS - Klein 12-83-2, Hubert 14-64-2, Sams 3-17-0

Passing (Cmp-Att-Yds-TD-Int)

TT - Doege 25-50-331-2-1

KS - Klein 19-26-233-2-0

Receiving (No, Yds, TD)

TT - Ward 11-161-2, Moore 9-63-0, Zouzalik 3-37-0 KS - Lockett 7-62-0, Harper 5-99-0, Thompson 3-34-1

K-STATE STARTERS

| OFFENSE | | DEFENSE | |
|---------|-----------|---------|-----------|
| WR | Harper | DE | Davis |
| LT | Lucas | DT | Lutui |
| LG | Whitehair | DT | Sua |
| C | Finney | DE | Williams |
| RG | Taylor | LB | Brown |
| RT | Rooks | LB | Childs |
| TE | Tannahill | CB | Chapman |
| QB | Klein | S | Zimmerman |
| FB | Wilson | S | Milo |
| RB | Hubert | CB | Evans |
| WR | Lockett | CB | Malone |
| | | | |



MANHATTAN, Kan. - Collin Klein accounted for four touchdowns, linebacker Arthur Brown returned an interception 37 yards for another score and No. 4 K-State roughed up No. 15 Texas Tech 55-24.

Klein was 19 of 26 for 233 yards and two touchdowns, and had 83 yards and two more scores on the ground - bolstering his credentials for the Heisman Trophy. Most of the offense came in the second half as the Wildcats blew open a 13-10 game to improve to 8-0 for the first time since 1999.

Seth Doege threw for 331 yards and two touchdowns for the Red Raiders, but also had a costly interception. Doege had thrown for 13 touchdowns in wins over West Virginia and TCU the last two weeks to jump into the Heisman conversation.

Of course, Klein is a major part of that discussion. The senior quarterback moved into seventh in Big 12 history with 49 touchdowns rushing. And his vastly improved passing game has helped the Wildcats pile up big points on offense this year.

The Red Raiders' second-half meltdown was similar to last year's matchup in Lubbock, when they blew a 28-20 lead against Kansas State by turning it over three times in the fourth quarter.

Things started off well enough for Texas Tech. Doege completed six of his first eight passes. An encroachment penalty kept the drive alive, and Doege finished it off with a 32-yard TD toss to Eric Ward.

The Wildcats, meanwhile, couldn't get anything going. Klein was sacked to end their first series, and had a pass tipped on third down to end their second. By the end of the quarter, Kansas State had just 19 vards of offense.


The defense provided a jolt late in the quarter when Meshak Williams delivered a crushing blindside hit on Doege, popping the ball loose. Jarrell Childs went the other way for what appeared to be a TD return, but an illegal block brought the ball back to the Tech 14.

K-State had to settle for an Anthony Cantele field goal. Ryan Bustin matched it with a 37-yarder to cap the Red Raiders' next possession, but Hubert capped off K-State's ensuing drive by winning a race to the pylon after getting stood up at the line of scrimmage.

Bustin had a 50-yard field goal blocked on Texas Tech's next series, and K-State's quick-strike offense set up a 19-yarder by Cantele for the halftime lead.

It was a sign that everything was starting to go right for the Wildcats. Four straight plays of 10-plus yards to start the second half led to a 21-yard TD toss from Klein to Tramaine Thompson. And after Ward fumbled on the Red Raiders' first offensive play of the third quarter, Klein needed only two plays to scamper in from 16 yards out for a 27-10 lead.

Sadale Foster's touchdown run gave the Red Raiders some flickering hope, but Klein added a 22yard TD run, Hubert had a 15-yarder early in the fourth quarter, and Brown's pick-six snuffed it out completely. Pease added his score midway through the quarter to cap the scoring binge.









OKLA. 5T. 30

K-STATE 44

NOVEMBER 3, 2012 Bill Snyder Family Stadium • Manhattan, Kan.

SCORING SUMMARY

| | 1 | 2 | 3 | 4 | FINAL |
|-------------------|---|----|---|----|-------|
| (24) Oklahoma St. | 7 | 10 | 3 | 10 | 30 |
| (2) K-State | 7 | 24 | 7 | 6 | 44 |

OS - Hays 54 yd pass from Lunt (Sharp kick, 9:02, 1st)

KS - Hubert 1 yd run (Cantele kick, 5:58, 1st)

KS - Cantele 23 yd field goal (14:13, 2nd)

KS - Hubert 5 yd run (Cantele kick, 10:51, 2nd)

OS - Sharp 25 yd field goal (7:47, 2nd)

KS - Lockett 100 yd kickoff return (Cantele kick, 7:35, 2nd)

OS - Roland 80 yd kickoff return (Sharp kick, 7:24, 2nd)

KS - Chapman 29 yd interception return (Cantele kick, 2:35, 2nd)

KS - Klein 1 yd run (Cantele kick, 9:47, 3rd)

OS - Sharp 43 yd field goal (7:07, 3rd)

KS - Cantele 37 yd field goal (14:50, 4th)

OS - Moore 13 yd pass from Chelf (Sharp kick, 13:06, 4th)

KS - Cantele 40 yd field goal (10:47, 4th)

OS - Charp 28 yd field goal (8:51, 4th)

Attendance: 50,781

TEAM STATISTICS

| 08 | KS |
|---------|--|
| 26 | 25 |
| 24-87 | 43-191 |
| 417 | 290 |
| 27-47-4 | 21-28-0 |
| 71-504 | 71-481 |
| 0-0-0 | 1-3-0 |
| 0-0-0 | 2-39-0 |
| 5-160-1 | 4-199-1 |
| 0-0-0 | 4-29-1 |
| 3-40.0 | 4-40.8 |
| 1-1 | 0-0 |
| 5-44 | 2-13 |
| 22:08 | 37:52 |
| 3-12 | 5-13 |
| 1-1 | 0-0 |
| 3-4 | 5-6 |
| | 24-87 417 27-47-4 71-504 0-0-0 5-160-1 0-0-0 3-40.0 1-1 5-44 22:08 3-12 |

INDIVIDUAL STATISTICS

Rushing (No. Yds. TD)

0S - Randle 15-43-0, Chelf 4-33-0, Smith 3-9-0

KS - Pease 9-72-0, Klein 17-64-1, Hubert 9-38-2

Passing (Cmp-Att-Yds-TD-Int)

0S - Chlef 16-27-233-1-1; Lunt 11-20-184-1-3

KS - Klein 16-22-245-0-0; Sams 5-6-45-0-0

Receiving (No, Yds, TD)

OS - Stewart 8-92-0, Moore 7-135-1, Hays 4-81-1

KS - Harper 5-90-0, Lockett 5-75-0, Tannahill 5-48-0

K-STATE STARTERS

| OFFENSE | | DEFENSE | |
|---------|-----------|---------|-----------|
| WR | Harper | DE | Davis |
| LT | Lucas | DT | Lutui |
| LG | Whitehair | DT | Sua |
| C | Finney | DE | Williams |
| RG | Taylor | LB | Brown |
| RT | Whitehair | LB | Childs |
| TE | Tannahill | CB | Chapman |
| QB | Klein | S | Zimmerman |
| FB | Wilson | S | Milo |
| RB | Hubert | CB | Evans |
| WR | Lockett | CB | Malone |
| | | | |



Senior Allen Chapman recorded three interceptions, including one he returned 29 yards for a touchdown in the second quarter. Chapman's three picks were tied for second place in a single game in school history.

MANHATTAN, Kan. - No. 2 Kansas State used 199 yards in kickoff returns and three interceptions by senior Allen Chapman to post a 44-30 win over No. 24 Oklahoma State at Bill Snyder Family Stadium.

The win kept the Wildcats' unbeaten, as the squad moved to 9-0 for the first time since 1999.

Senior quarterback Collin Klein threw for 245 yards and ran for 64 more before sneaking in for his 50th career rushing touchdown with 9:47 left in the third quarter. He was replaced by back-up Daniel Sams, who finished the game with 45 yards on 5-of-6 passing and 20 yards rushing.

Oklahoma State's Wes Lunt left with an injury after throwing his third interception in the third quarter. The freshman quarterback, who missed six weeks with a knee injury earlier this year, threw for 184 yards and a touchdown before giving way to Clint Chelf. By that point, the Wildcats simply had to protect a 38-17 lead.

Chapman became the first Wildcat with three interceptions in game since Chris Canty also had three against Akron on Sept. 23, 1995. He returned one for 29 yards for a touchdown in the second quarter. John Hubert had a pair of TD runs, and Tyler Lockett returned a kickoff 100 yards for another score.

Chelf finished 16 of 27 for 233 yards and a touchdown for the Cowboys.

This one was just about as wild as last season's matchup in Stillwater, when the Cowboys held on in the final minutes after the teams combined for 32 fourth-quarter points.

Oklahoma State struck first when Lunt hit Austin Hays for a 54-yard touchdown reception, but the Wildcats came back with 17 unanswered points - Hubert's two touchdown runs were sandwiched around the first of Anthony Cantele's three field goals.

Quinn Sharp added the first of his three field goals to get the Cowboys within 17-10 before the fireworks really started: Lockett fielded the ensuing kickoff deep

in his end zone and went the distance for his fourth career TD return, and Desmond Roland answered by fielding a short kickoff by Kansas State and going 80 yards for another touchdown return. Chapman's picksix made it 31-17 at halftime.

The Cowboys had the ball to start the second half, and Lunt appeared to get hurt while throwing an interception to Nigel Malone and never returned.

The Wildcats marched 93 yards before Klein's touchdown plunge from a yard out made it 38-17. Daniel Sams played the rest of the way for K-State.

Sharp and Cantele traded field goals before Chelf hit Charlie Moore for a 13-yard touchdown to get OSU within 41-27. The two kickers traded field goals again before Cantele missed from 24 yards to give Oklahoma State the ball with 4 1/2 minutes left in the game.

The Cowboys marched to the K-State 8, but Chapman picked off Chelf in the end zone for his final interception of the night. The three picks were one shy of Jaime Mendez's school record set against Temple on Sept. 26, 1992.







NOVEMBER 17, 2012 AMON G. CARTER STADIUM • FORT WORTH, TEXAS

SCORING SUMMARY

| | 1 | 2 | 3 | 4 | FINAL |
|-------------|----|---|----|----|-------|
| (2) K-State | 10 | 3 | 10 | 0 | 23 |
| TCU | 0 | 0 | 0 | 10 | 10 |

KS - Klein 7 yd run (Cantele kick, 8:14, 1st)

KS - Cantele 41 yd field goal (2:59, 1st)

KS - Cantele 20 vd field goal (0:28, 2nd)

KS - Klein 34 yd run (Cantele kick, 8:21, 3rd)

KS - Cantele 27 yd field goal (4:24, 3rd) TC - Oberkrom 35 vd field goal (6:59, 4th)

TC - Carter 19 yd pass from Boykin (Oberkrom kick, 0:47, 4th)

Attendance: 47.292

TEAM STATISTICS

| | KS | TC |
|-------------------------------|---------|---------|
| First Downs | 12 | 15 |
| Rushes-Yards (NET) | 34-115 | 33-96 |
| Passing Yards(NET) | 145 | 178 |
| Pass Comp-Att-Int | 12-21-1 | 18-33-1 |
| TOTAL OFFENSIVE PLAYS-YARDS | 55-260 | 66-274 |
| Fumble Returns-Yards-TD | 0-0-0 | 0-0-0 |
| Punt Returns-Yards-TD | 3-30-0 | 15-0 |
| Kickoff Returns-Yards-TD | 1-6-0 | 3-77-0 |
| Interception Returns-Yards-TD | 1-30-0 | 1-0-0 |
| Punts (Number-Avg) | 5-45.8 | 7-36.9 |
| Fumbles-Lost | 1-1 | 2-1 |
| Penalties-Yards | 1-5 | 4-25 |
| Possession Time | 29:44 | 30:16 |
| Third-Down Conversions | 5-13 | 4-15 |
| Fourth-Down Conversions | 0-0 | 0-1 |
| Red-Zone Scores-Chances | 4-4 | 2-2 |

INDIVIDUAL STATISTICS

Rushing (No, Yds, TD)

KS - Klein 15-50-2, Pease 6-26-0, Hubert 11-23-0

TC - Tucker 10-64-0, Catalon 8-44-0, Brown 3-1-0

Passing (Cmp-Att-Yds-TD-Int)

KS - Klein 12-21-145-0-1

TC - Boykin 17-30-164-1-1, Brown 1-3-14-0-0

Receiving (No, Yds, TD)

KS - Thompson 4-35-0, Lockett 2-28-0, Hubert 2-10-0

TC - Boyce 6-69-0, Dawson 2-36-0, Carter 2-24-1

K-STATE STARTERS

| OFFENSE | | DEFENSE | |
|---------|-----------|---------|-----------|
| WR | Harper | DE | Davis |
| LT | Lucas | DT | Lutui |
| LG | Whitehair | DT | Sua |
| C | Finney | DE | Williams |
| RG | Taylor | LB | Brown |
| RT | Rooks | LB | Childs |
| TE | Tannahill | LB | Tuggle |
| QB | Klein | CB | Chapman |
| FB | Wilson | S | Zimmerman |
| RB | Hubert | S | Milo |
| WR | Lockett | CB | Malone |
| | | | |



Collin Klein rushed for two touchdowns, including this 34-yarder that gave K-State a 20-0 lead in the third quarter. It was his 52nd career rushing touchdown, which moved him into sole possession of fourth place in Big 12 history.

FORT WORTH, Texas - No. 2 Kansas State used a stellar defensive effort to earn a 23-10 win at TCU and move to 10-0 for the first time since 1998.

The win gave the Wildcats back-to-back 10-win seasons for the first time since 2002 and 2003 and moved them to 7-0 in league play for just the second time in school history.

In their first meeting with TCU as a Big 12 member, the Wildcats forced a pair of turnovers and registered a season-high six sacks to hold the Horned Frogs to a season-low 10 points. K-State nearly had the shutout before TCU registered a field goal with 6:59 left in the fourth and a touchdown with just 47 seconds left.

It was the fewest points scored by the Frogs since also tallying 10 against Boise State in 2010 Fiesta Bowl and the fewest at home under head coach Garv Patterson.

Senior quarterback Collin Klein ran for two touchdowns to extend his school career record to 52 and move into sole possession of fourth place in Big 12 history. He accounted for 50 yards on 15 carries, while he added 145 yards passing on 12-of-21 attempts.

Senior placekicker Anthony Cantele accounted for the rest of the Wildcats' points with field goals of 41, 20 and 27 yards. He missed on a 48-yarder just before halftime after an interception by safety Ty Zim-

Klein opened the game with just his third interception of the season, as freshman defensive end Devonte Fields made a diving catch for his first career pick. However, the Horned Frogs failed to take advantage by going three-and-out.

By time they got the ball back, TCU was trailing for good and on way to its third consecutive home loss, all to Big 12 teams.

Klein's next play was a 62-yard pass to wide receiver Chris Harper, who got an extra 15 yards or so on the play dragging defenders after making the catch


near midfield. That drive ended with Klein's 7-yard touchdown run.

When TCU punted again, wide receiver Tremaine Thompson had a 33-yard punt return to the Frogs 41. The first of Cantele's three field goals, a 41-yarder, made it 10-0.

Klein's had two rushing touchdowns in the contest to give him 19 for the season, which ties for third place in school history.

Patterson, TCU's winningest coach with 115 wins in 12 seasons, started his coaching career as a K-State graduate assistant in 1982, long before Snyder got there, and was part of the Wildcats' first bowl team. He played there the previous two seasons, as a safety and linebacker who played a lot on scout teams and a little on special teams.

Kansas State had a 13-0 lead after Cantele made a 20-yard field goal with 28 seconds left in the first half. That came after Deante Gray tried to field a punt that sailed over his head, and it was recovered at the Frogs 5.



Horned Frogs. He is now tied for sixth in school history.





NOVEMBER 17, 2012 FLOYD CASEY STADIUM • WACO, TEXAS

SCORING SUMMARY

| | 1 | 2 | 3 | 4 | FINAL |
|-------------|----|----|----|---|-------|
| (1) K-State | 7 | 10 | 7 | 0 | 24 |
| Baylor | 14 | 14 | 24 | 0 | 52 |

BU - Reese 38 yd pass from Florence (Jones, 13:04, 1st)

KS - Miller 8 yd pass from Klein (Cantele kick, 9:47, 1st)

BU - Florence 12 yd run (Jones kick, 6:29, 1st)

BU - Williams 22 yd pass from Florence (Jones kick, 6:42, 2nd)

BU - Martin 2 yd run (Jones kick, 2:54, 2nd)

KS - Harper 7 vd pass from Klein (Cantele kick, 1:47, 2nd)

KS - Cantele 23 yd field goal (0:00, 2nd)

BU - Martin 4 yd run (Jones kick, 13:19, 3rd)

KS - Klein 1 yd run (Cantele kick, 12:25, 3rd)

BU - Jones 50 yd field goal (7:58, 3rd)

BU - Martin 15 yd run (Jones kick, 4:32, 3rd)

BU - Seastrunk 80 yd run (Jones kick, 0:58, 3rd)

Attendance: 38,029

TEAM STATISTICS

| | KS | BU |
|------------------------------------|---------|---------|
| First Downs | 21 | 29 |
| Rushes-Yards (NET) | 31-76 | 49-342 |
| Passing Yards(NET) | 286 | 238 |
| Pass Comp-Att-Int | 27-51-3 | 20-32-2 |
| TOTAL OFFENSIVE PLAYS-YARDS | 82-362 | 81-580 |
| Fumble Returns-Yards-TD | 0-0-0 | 0-0-0 |
| Punt Returns-Yards-TD | 2-34-0 | 1-13-0 |
| Kickoff Returns-Yards-TD | 4-130-0 | 4-61-0 |
| Interception Returns-Yards-TD | 2-0-0 | 3-18-0 |
| Punts (Number-Avg) | 5-47.2 | 3-48.0 |
| Fumbles-Lost | 1-0 | 1-0 |
| Penalties-Yards | 4-60 | 5-65 |
| Possession Time | 30:18 | 29:42 |
| Third-Down Conversions | 8-19 | 10-15 |
| Fourth-Down Conversions | 3-5 | 1-1 |
| Red-Zone Scores-Chances | 4-6 | 4-4 |

INDIVIDUAL STATISTICS

Rushing (No, Yds, TD)

KS - Hubert 10-43-0, Klein 17-39-1, Pease 2-3-0

BU - Seastrunk 19-185-1, Martin 19-113-3, Florence 9-47-1

Passing (Cmp-Att-Yds-TD-Int)

KS - Klein 27-50-286-2-3

BU - Florence 20-32-238-2-2

Receiving (No, Yds, TD)

KS - Harper 11-123-1, Tannahill 6-55-0, Thompson 4-55-0

 \boldsymbol{BU} - Williams 5-87-1, Reese 5-61-1, Norwood 4-43-0

K-STATE STARTERS

| OFFENSE | | DEFENSE | |
|---------|-----------|---------|-----------|
| WR | Harper | DE | Davis |
| LT | Lucas | DT | Lutui |
| LG | Stiverson | DT | Sua |
| C | Finney | DE | Williams |
| RG | Taylor | LB | Brown |
| RT | Whitehair | LB | Childs |
| TE | Tannahill | CB | Chapman |
| QB | Klein | S | Zimmerman |
| RB | Hubert | S | Milo |
| WR | Miller | CB | Evans |
| WR | Thompson | CB | Malone |
| | | | |



WACO, Texas - Baylor used a 24-point third-quarter to break open a tight game, as the Bears earned their first win over a No. 1 team in school history with a 52-24 victory over Kansas State at Floyd Casey Stadium.

Wide receiver Glasco Martin ran for three touchdowns, running back Lache Seastrunk had 185 yards rushing with an 80-yard score and Baylor moved within one win of bowl eligibility, while handing K-State its first loss after it won its first 10 games of 2012.

Senior quarterback Collin Klein became the first quarterback at a Bowl Championship Series (BCS) school to record 20 rushing touchdowns and 10 passing touchdowns in back-to-back seasons. He threw 286 yards on 50 pass attempts, but did throw a career-high three interceptions while under constant pressure most of the night.

Nick Florence, the successor to Heisman winner Robert Griffin III, threw for 238 yards. Both of his touchdowns came in the first half when the Bears jumped out to a 28-7 lead.

It was on the same weekend last November, on another Saturday night in Waco, when Griffin and Baylor upset then fifth-ranked Oklahoma after two teams ahead of the Sooners had already lost that day.

Kansas State has Thanksgiving week off before playing their regular season finale Dec. 1 at home against No. 18 Texas. If the Wildcats beat Texas, they will be guaranteed at least a share of the Big 12 title and get the league's automatic BCS spot.

Klein, who finished 27-of-50 passing, had thrown only three interceptions the first 10 games.

After Martin's 2-yard touchdown put Baylor up 28-7 with 2:54 left in the first half, Kansas State scored 10 consecutive points before the break - and then got the ball to start the second half, only to have Klein throw his second interception.

There was a classic 13-yard run by Klein to start the second half, then two deep incompletions before he was picked off by Sam Holl, who returned it to the Kansas State 38. Four plays later, after a Florence 13-yard keeper, Martin scored on a 4-yard run to make it 35-17.

The Wildcats then got a 50-yard kickoff return from Tramaine Thompson, but Klein had three consecutive incompletions leading to a punt that pinned Baylor at its 1.

Florence threw an interception, Randall Evans grabbing the ball at the 1 but immediately getting dragged down by intended receiver Terrance Williams. Klein plunged in from a yard out on the next play, but that would be the last score for the Wildcats.

On the first play after Klein was picked off in the end zone late in the third quarter, Seastrunk took a handoff and raced 80 yards for the score.

Chris Harper had 11 catches for 123 yards. His 11 receptions were tied for the seventh most in school history.









DECEMBER 1, 2012 BILL SNYDER FAMILY STADIUM • MANHATTAN, KAN.

SCORING SUMMARY

| | 1 | 2 | 3 | 4 | FINAL |
|-------------|---|----|----|----|-------|
| (18) Texas | 0 | 10 | 7 | 7 | 24 |
| (6) K-State | 7 | 0 | 14 | 21 | 42 |

KS - Klein 1 yd run (Cantele kick, 11:33, 1st)

UT - Jordan 37 yd field goal (12:00, 2nd)

UT - Shipley 14 vd pass from McCoy (Jordan kick, 7:19, 2nd)

KS - Hubert 2 yd run (Cantele kick, 10:59, 3rd)

UT - Brown 2 yd run (Jordan kick, 7:24, 3rd)

KS - Hubert 2 yd run (Cantele kick, 0:47, 3rd)

KS - Lockett 55 yd pass from Klein (Cantele kick, 14:06, 4th)

KS - Hubert 1 yd run (Cantele kick, 3:11, 4th)

KS - Klein 9 yd run (Cantele kick, 1:53, 4th)

UT - Brown 9 yd pass from McCoy (Jordan kick, 0:58, 4th) Attendance: 50.912

TEAM STATISTICS

| | UT | KS |
|------------------------------------|---------|--------|
| First Downs | 21 | 15 |
| Rushes-Yards (NET) | 30-99 | 45-178 |
| Passing Yards(NET) | 314 | 184 |
| Pass Comp-Att-Int | 26-35-2 | 8-14-1 |
| TOTAL OFFENSIVE PLAYS-YARDS | 65-413 | 59-362 |
| Fumble Returns-Yards-TD | 0-0-0 | 0-0-0 |
| Punt Returns-Yards-TD | 22-0 | 1-9-0 |
| Kickoff Returns-Yards-TD | 6-140-0 | 2-50-0 |
| Interception Returns-Yards-TD | 1-0-0 | 2-64-0 |
| Punts (Number-Avg) | 3-43.3 | 4-38.5 |
| Fumbles-Lost | 3-1 | 1-0 |
| Penalties-Yards | 6-69 | 3-35 |
| Possession Time | 29:05 | 30:55 |
| Third-Down Conversions | 5-12 | 8-13 |
| Fourth-Down Conversions | 1-2 | 0-0 |
| Red-Zone Scores-Chances | 4-5 | 5-6 |
| | | |

INDIVIDUAL STATISTICS

Rushing (No, Yds, TD)

UT - Monroe 1-46-0, Brown 7-40-1, Gray 12-29-0

KS - Klein 23-103-2, Hubert 14-66-3, Pease 3-8-0

Passing (Cmp-Att-Yds-TD-Int)

UT - McCoy 26-34-314-2-2; McCrary 0-1-0-0-0

KS - Klein 8-14-184-1-1

Receiving (No, Yds, TD)

UT - Brown 6-43-1, Johnson 5-85-0, Shipley 5-68-1

KS - Harper 3-59-0, Lockett 2-73-1, Thompson 2-23-0

K-STATE STARTERS

| OFFENSE | | DEFENSE | |
|---------|-----------|---------|----------|
| WR | Harper | DE | Davis |
| LT | Lucas | DT | Lutui |
| LG | Stiverson | DT | Sua |
| C | Finney | DE | Williams |
| RG | Taylor | LB | Brown |
| RT | Whitehair | LB | Childs |
| TE | Tannahill | LB | Tuggle |
| QB | Klein | CB | Chapman |
| FB | Wilson | S | Barnett |
| RB | Hubert | S | Milo |
| WR | McFall | CB | Malone |
| | | | |



half as they clinched their third conference championship in school history and first since 2003.

MANHATTAN, Kan. - Senior quarterback Collin Klein threw for a touchdown and ran for two scores and No. 7 Kansas State beat No. 23 Texas 42-24 for its second Big 12 Championship and a trip to the Fiesta Bowl.

The Wildcats had never played for a conference championship in their last game at home, and had never had a player end the regular season in such close contention for the Heisman Trophy as Klein.

Neither of his main competitors, Texas A&M guarterback Johnny Manziel nor Notre Dame linebacker Manti Te'o, played this weekend. So Klein, a multitalented senior, had the stage all to himself, one last chance to burnish his credentials for what would be Kansas State's first Heisman.

In front of their sixth sellout in seven home games, the Wildcats tied their team record for victories in a season and matched Oklahoma's Big 12 record.

Kansas State has beaten Texas five in a row.

The Sooners beat TCU earlier Saturday and immediately donned caps and T-shirts declaring themselves Big 12 champs. But Kansas State's 24-19 win at Oklahoma on Sept. 22 gives them the tiebreaker and sends them into the Fiesta Bowl.

After a slow start, Klein wound up hitting 8 of 14 passes for 184 yards and added 108 yards rushing on 23 carries. John Hubert scored three touchdowns.

Texas led 10-7 at halftime. But with Klein hitting a 29-yard pass and Hubert breaking free for 28 yards, Kansas State soared 75 yards in seven plays, with Hubert scoring from the 2.

Hubert also had a 2-yard TD run with 47 seconds left in the third guarter and scored on a 1-yard run for a 35-17 lead with a little more than 3 minutes to go after Drew Liddle recovered Texas' muffed punt.

A few minutes later, Allen Chapman intercepted Case McCoy's pass and ran it back 35 yards, setting up Klein's 9-yard TD run for a 42-17 lead with 1:53 left.


McCoy threw a 14-yard TD pass to Jaxon Shipley in the second quarter and a 9-yard pass to Malcom Brown less than 1 minute left in the game. Brown also scored on a 2-yard run in the second quarter.

McCoy hit 26-of-34 passes for 314 yards, with two interceptions. He was sacked four times by a swarming Kansas State defense.

The Wildcats' lone touchdown of the first half came on a 1-yard run by Klein and after an embarrassing lapse by defensive back Nigel Malone.

With perfect timing, Malone jumped in front of McCoy's intended receiver on Texas' second possession, made the interception and sped 30 yards into the end zone. But the ball only traveled the 29. The play was initially ruled a touchdown, but upon review, it was determined Malone had let go of the ball and allowed it drop to the ground just as he was about to step across the goal line.

So it was placed on the 1 and Klein plowed into the end zone for his 21st rushing TD of the season and No. 54 for his career.



fourth multi-touchdown game of the season.





JANUARY 3, 2013 UNIVERSITY OF PHOENIX STADIUM • GLENDALE, AZ

SCORING SUMMARY

| | 1 | 2 | 3 | 4 | FINAL |
|-------------|----|----|----|---|-------|
| (4) Oregon | 15 | 7 | 10 | 3 | 35 |
| (5) K-State | 0 | 10 | 0 | 7 | 17 |

- UO Thomas 94 yd kickoff return (Jordan run, 14:48, 1st)
- UO Thomas 23 yd pass from Mariota (Maldonado kick, 3:46, 1st)
- KS Klein 6 vd run (Cantele kick, 13:26, 2nd)
- KS Cantele 25 yd field goal (5:21, 2nd)
- UO Barner 24 yd pass from Mariota (Maldonado kick, 0:14, 2nd)
- UO Maldonado 33 yd field goal (11:01, 3rd)
- UO Mariota 2 yd run (Maldonado kick failed-1pt safety, 8:03, 3rd)
- KS Hubert 10 yd pass from Klein (Cantele kick, 11:35, 4th)
- UO Maldonado 24 yd field goal (2:27, 4th)

Attendance: 70,242

TEAM STATISTICS

| U0 | KS |
|---------|---|
| 22 | 20 |
| 45-219 | 37-132 |
| 166 | 151 |
| 12-24-0 | 17-33-2 |
| 82-362 | 81-580 |
| 0-0-0 | 0-0-0 |
| 1-1-0 | 3-8-0 |
| 4-164-1 | 7-205-0 |
| 2-33-0 | 0-0-0 |
| 3-46.0 | 5-36.2 |
| 0-0 | 0-0 |
| 5-33 | 7-57 |
| 26:54 | 33:06 |
| 4-13 | 7-15 |
| 1-4 | 0-1 |
| 3-3 | 3-3 |
| | 22 45-219 166 12-24-0 82-362 0-0-0 1-1-0 4-164-1 2-33-0 0-0 5-33 26:54 4-13 1-4 |

INDIVIDUAL STATISTICS

Rushing (No, Yds, TD)

UO - Barner 30-143-0, Mariota 8-62-1, Thomas 2-15-0,

Marshall 1-2-0, Rice 1-0-0

KS - Hubert 17-55-0, Pease 7-47-0, Klein 13-30-1

Passing (Cmp-Att-Yds-TD-Int)

UO - Mariota 12-24-2-0

KS - Klein 17-32-151-1-2, Pease 0-1-0-0

Receiving (No, Yds, TD)

UO - Thomas 4-60-1, Lyerla 3-52-0, Huff 3-26-0, Barner 1-24-1 Vaughn 1-4-0

KS - Harper 8-71-0, Lockett 4-35-0, Hubert 2-16-1, Pease 1-12-0 Thompson 1-12-0, Tannahill 1-5-0

K-STATE STARTERS

| OFFENSE | | DEFENSE | |
|---------|-----------|---------|-----------|
| WR | Harper | DE | Davis |
| LT | Lucas | DT | Lutui |
| LG | Puetz | DT | Sua |
| C | Finney | DE | Williams |
| RG | Taylor | LB | Brown |
| RT | Whitehair | LB | Childs |
| TE | Tannahill | CB | Chapman |
| QB | Klein | S | Zimmerman |
| RB | Hubert | S | Milo |
| WR | Thompson | CB | Evans |
| WR | Lockett | CB | Malone |
| | | | |



Ducks. Anthony Cantele would then answer with a 25-yard field goal to make the score 15-10.

GLENDALE, Ariz. -- De'Anthony Thomas returned the opening kickoff 94 yards for the first of his two touchdowns, Marcus Mariota accounted for three scores, and No. 5 Oregon raced past No. 7 Kansas State 35-17 at the Fiesta Bowl on Thursday night.

Oregon (12-1) jumped out to a 15-0 lead behind Thomas' opening return and 23-yard touchdown catch in the first quarter.

Kansas State (11-2) tried to bull its way behind Heisman Trophy finalist Collin Klein, only to get overwhelmed by the speedy Ducks, who got some help with an obscure 1-point safety on a blocked extrapoint kick.

Klein threw two interceptions and had 30 yards rushing on 13 carries.

Teams that had that national title aspirations end on the same day, Oregon and Kansas State ended up in the desert for a marquee matchup billed as a battle of styles: The fast-flying Ducks vs. the executionis-everything Wildcats.

With Kelly reportedly talking to several NFL teams, Oregon (12-1) was too much for Kansas State and its Heisman Trophy finalist, Collin Klein, turning the game into a try-to-keep up race from the start.

Thomas followed his before-everyone-sat-down kickoff return with a 23-yard touchdown catch, finishing with 195 total yards.

Kenjon Barner ran for 143 yards on 31 carries and scored on a 24-yard touchdown pass from Marcus Mariota in the second quarter. Mariota later scored on a 2-yard run in the third quarter, capped by an obscure 1-point safety that went in the Ducks' favor.

Even Oregon's defense got into the act, intercepting Klein twice and holding him to 30 yards on 13 carries.

Kansas State had gone through its second revival under Snyder, the studious coach who never lost touch with the game or players young enough to be his grandchildren during a three-year retirement.

The 73-year-old followed up the Manhattan Miracle by returning to lead the Wildcats back to national prominence with his attention-to-detail ways.


Klein has led K-State's meticulous march this season, a fifth-year senior who plays in the mold of the college version of Tim Tebow: Gritty, humble, finds a way to win, whatever it takes.

Like the Ducks, the Wildcats had their national-title hopes stamped out on Nov. 17, blown out by Baylor with a rare letdown on both sides of the ball.

Kansas State needed a little time to get its wheels spinning on offense, laboring early before Klein scored on a 6-yard run early in the second guarter.

Klein kept the Wildcats moving in the quarter, though not toward touchdowns: Cantele hit a 25-yard field goal and missed from 40 after a false-start

Klein hit John Hubert on a 10-yard touchdown pass early in the fourth quarter, but all that did was cut Oregon's lead down to 32-17







2012 STANDINGS

| | BIG 12 | CONFERENC | E | | OVERAL | L | | | |
|-------------------|--------|-----------|-----|-----|--------|------|-----|-----|--|
| | W-L | PCT | PF | PA | W-L | PCT | PF | PA | BOWL GAME (OPPONENT) |
| Kansas State◀ | 8-1 | .889 | 350 | 210 | 11-2 | .846 | 505 | 287 | Tostitos Fiesta Bowl (Oregon) |
| Oklahoma | 8-1 | .889 | 377 | 240 | 10-3 | .769 | 496 | 331 | AT&T Cotton Bowl (Texas A&M) |
| Texas | 5-4 | .556 | 285 | 305 | 9-4 | .692 | 464 | 380 | Valero Alamo Bowl (Oregon State) |
| Oklahoma State | 5-4 | .556 | 349 | 270 | 8-5 | .615 | 594 | 367 | Heart of Dallas Bowl (Purdue) |
| Baylor | 4-5 | .444 | 375 | 369 | 8-5 | .615 | 578 | 484 | Holiday Bowl (UCLA) |
| Texas Tech | 4-5 | .444 | 302 | 252 | 8-5 | .615 | 487 | 413 | Meineke Car Care Bowl of Texas (Minnesota) |
| TCU | 4-5 | .444 | 302 | 352 | 7-6 | .538 | 368 | 294 | Buffalo Wild Wings Bowl (Michigan State) |
| West Virginia | 4-5 | .444 | 357 | 390 | 7-6 | .538 | 513 | 495 | New Era Pinstripe Bowl (Syracuse) |
| Iowa State | 3-6 | .333 | 218 | 248 | 6-7 | .462 | 319 | 311 | AutoZone Liberty Bowl (Tulsa) |
| Kansas | 0-9 | .000 | 141 | 361 | 1-11 | .083 | 219 | 433 | |
| ◀ Big 12 Champion | | | | | | | | | |

| TE | AM STATIST | ICS | | | | | | | | |
|------------|----------------|----------|----|----------|------|-----|------|----------|-----|-------|
| SCO | RING OFFENSE | G | TD | FG | XPT | 2XP | DXP | SAF | PTS | AVG/G |
| 1. | Oklahoma State | 13 | 73 | 72 | 0 | 0 | 28 | 0 | 594 | 45.7 |
| 2. | Baylor | 13 | 76 | 72 | 1 | 0 | 16 | 0 | 578 | 44.5 |
| 3. | West Virginia | 13 | 69 | 64 | 1 | 0 | 11 | 0 | 513 | 39.5 |
| 4. | Kansas State | 13 | 64 | 64 | 0 | 0 | 19 | 0 | 505 | 38.8 |
| 5. | Oklahoma | 13 | 64 | 57 | 1 | 0 | 17 | 1 | 496 | 38.2 |
| 6. | Texas Tech | 13 | 62 | 59 | 1 | 0 | 18 | 0 | 487 | 37.5 |
| 7. | Texas | 13 | 62 | 57 | 0 | 1 | 11 | 0 | 464 | 35.7 |
| 8. | TCU | 13 | 43 | 42 | 1 | 0 | 22 | 0 | 368 | 28.3 |
| 9. | Iowa State | 13 | 41 | 37 | 0 | 0 | 12 | 0 | 319 | 24.5 |
| <u>10.</u> | Kansas | 12 | 27 | 25 | 0 | 0 | 10 | 1 | 219 | 18.2 |
| SCO | RING DEFENSE | G | TD | FG | XPT | 2XP | DXP | SAF | PTS | AVG/G |
| 1. | Kansas State | 13 | 34 | 29 | 2 | 0 | 16 | 1 | 287 | 22.1 |
| 2. | TCU | 13 | 35 | 31 | 1 | 0 | 17 | 0 | 294 | 22.6 |
| 3. | Iowa State | 13 | 37 | 32 | 2 | 0 | 17 | 1 | 311 | 23.9 |
| 4. | Oklahoma | 13 | 41 | 33 | 1 | 1 | 16 | 0 | 331 | 25.5 |
| 5. | Oklahoma State | 13 | 46 | 42 | 2 | 0 | 15 | 0 | 367 | 28.2 |
| 6. | Texas | 13 | 46 | 40 | 1 | 0 | 20 | 1 | 380 | 29.2 |
| 7. | Texas Tech | 13 | 51 | 50 | 0 | 0 | 19 | 0 | 413 | 31.8 |
| 8. | Kansas | 12 | 54 | 52 | 0 | 0 | 19 | 0 | 433 | 36.1 |
| 9. | Baylor | 13 | 65 | 64 | 0 | 0 | 10 | 0 | 484 | 37.2 |
| <u>10.</u> | West Virginia | 13 | 64 | 61 | 1 | 0 | 14 | 3 | 495 | 38.1 |
| RUS | HING OFFENSE | G | Δ | П | YD | S | AVG | TI |) | YDS/G |
| 1. | Baylor | 13 | | 97 | 301 | | 5.0 | 38 | | 231.7 |
| 2. | Oklahoma State | 13 | 5 | 19 | 279 | | 5.4 | 35 | | 215.3 |
| 3. | Kansas | 12 | | 58 | 254 | | 4.6 | 19 | | 211.7 |
| 4. | Kansas State | 13 | 52 | 26 | 252 | 2 | 4.8 | 42 | 2 | 194.0 |
| 5. | West Virginia | 13 | 40 | 61 | 223 | 4 | 4.8 | 21 | | 171.8 |
| 6. | Texas | 13 | 49 | 92 | 222 | 9 | 4.5 | 33 | } | 171.5 |
| 7. | Oklahoma | 13 | 43 | 34 | 209 | 8 | 4.8 | 30 |) | 161.4 |
| 8. | TCU | 13 | | 12 | 197 | 7 | 3.9 | 13 | } | 152.1 |
| 9. | Iowa State | 13 | 46 | 35 | 195 | 1 | 4.2 | 10 |) | 150.1 |
| <u>10.</u> | Texas Tech | 13 | 39 | 99 | 181 | 9 | 4.6 | 15 |) | 139.9 |
| DUO | UNO DEFENOE | • | | | VADD | | | | | VD0/0 |
| | HING DEFENSE | G | | Π. | YARD | | AVG. | | | YDS/G |
| 1 | TCU | 13 | | 22 | 137 | | 3.2 | 11 | | 105.4 |
| 2. | Kansas State | 13 | | 30 | 166 | | 3.9 | 13 | | 128.0 |
| 3. | Oklahoma State | 13 | | 90 | 184 | | 3.8 | 19 | | 141.7 |
| 4. | West Virginia | 13 | | 48 | 207 | | 3.8 | 23 | | 159.9 |
| <u>5.</u> | Texas Tech | 13 | | 22 | 227 | | 4.4 | 20 | | 175.3 |
| 6. | lowa State | 13 | | 31 | 229 | | 4.3 | 19 28 | | 176.8 |
| 7 | Baylor | 13 | | 11 | 232 | | | | | 178.7 |
| 8. 9. | Texas | 13 13 | | 38 | 249 | | 4.6 | 29 | | 192.2 |
| _ | Oklahoma | 12 | | 35 50 | 249 | | 5.2 | | | 192.2 |
| <u>10.</u> | Kansas | 12 | 43 | 50 | 231 | 1 | 5.1 | 26 |) | 192.6 |

| PASS | OFFENSE | G | CMP | ATT | INT | PCT. | YDS | AVG | TD | YDS/G |
|------------|------------------|----|-----|-----|-----|------|------|------|----|-------|
| 1. | Texas Tech | 13 | 594 | 418 | 16 | 70.4 | 4627 | 7.8 | 44 | 355.9 |
| 2. | Baylor | 13 | 475 | 294 | 13 | 61.9 | 4427 | 9.3 | 34 | 340.5 |
| 3. | Oklahoma | 13 | 571 | 376 | 11 | 65.8 | 4374 | 7.7 | 30 | 336.5 |
| 4. | Oklahoma State | 13 | 495 | 312 | 16 | 63.0 | 4312 | 8.7 | 34 | 331.7 |
| 5. | West Virginia | 13 | 537 | 378 | 7 | 70.4 | 4292 | 8.0 | 44 | 330.2 |
| 6. | Texas | 13 | 399 | 268 | 11 | 67.2 | 3421 | 8.6 | 25 | 263.2 |
| 7. | TCU | 13 | 402 | 237 | 12 | 59.0 | 3075 | 7.6 | 26 | 236.5 |
| 8. | Iowa State | 13 | 458 | 266 | 17 | 58.1 | 2783 | 6.1 | 28 | 214.1 |
| 9. | Kansas State | 13 | 315 | 203 | 9 | 64.4 | 2696 | 8.6 | 16 | 207.4 |
| 10. | Kansas | 12 | 313 | 148 | 13 | 47.3 | 1784 | 5.7 | 7 | 148.7 |
| PASS | S DEFENSE | G | CMP | ATT | INT | PCT. | YDS | AVG | TD | YDS/G |
| 1. | Texas Tech | 13 | 366 | 199 | 8 | 54.4 | 2496 | 6.8 | 25 | 192.0 |
| 2. | Oklahoma | 13 | 420 | 220 | 13 | 52.4 | 2679 | 6.4 | 11 | 206.1 |
| 3. | Texas | 13 | 351 | 208 | 15 | 59.3 | 2756 | 7.9 | 16 | 212.0 |
| 4. | TCU | 13 | 434 | 231 | 21 | 53.2 | 2841 | 6.5 | 22 | 218.5 |
| 5. | Kansas State | 13 | 474 | 296 | 18 | 62.4 | 3230 | 6.8 | 18 | 248.5 |
| 6. | Iowa State | 13 | 475 | 288 | 14 | 60.6 | 3449 | 7.3 | 18 | 265.3 |
| 7. | Oklahoma State | 13 | 544 | 331 | 11 | 60.8 | 3640 | 6.7 | 20 | 280.0 |
| 8. | Kansas | 12 | 403 | 272 | 11 | 67.5 | 3471 | 8.6 | 26 | 289.2 |
| 9. | West Virginia | 13 | 434 | 277 | 10 | 63.8 | 4063 | 9.4 | 38 | 312.5 |
| <u>10.</u> | Baylor | 13 | 569 | 357 | 18 | 62.7 | 4206 | 7.4 | 36 | 323.5 |
| PASS | SEFFICIENCY | G | CMP | ATT | | PCT | INT | YDS | TD | EFFIC |
| 1. | West Virginia | 13 | 537 | 378 | | 70.4 | 7 | 4292 | 44 | 162.0 |
| 2. | Baylor | 13 | 475 | 294 | | 61.9 | 13 | 4427 | 34 | 158.3 |
| 3. | Texas Tech | 13 | 594 | 418 | | 70.4 | 16 | 4627 | 44 | 154.9 |
| 4. | Texas | 13 | 399 | 268 | | 67.2 | 11 | 3421 | 25 | 154.4 |
| 5. | Oklahoma State | 13 | 495 | 312 | | 63.0 | 16 | 4312 | 34 | 152.4 |
| 6. | Kansas State | 13 | 315 | 203 | | 64.4 | 9 | 2696 | 16 | 147.4 |
| 7. | Oklahoma | 13 | 571 | 376 | i | 65.8 | 11 | 4374 | 30 | 143.7 |
| 8. | TCU | 13 | 402 | 237 | | 59.0 | 12 | 3075 | 26 | 138.6 |
| 9. | Iowa State | 13 | 458 | 266 | | 58.1 | 17 | 2783 | 28 | 121.9 |
| <u>10.</u> | Kansas | 12 | 313 | 148 | | 47.3 | 13 | 1784 | 7 | 94.2 |
| PASS | S EFFICIENCY DEF | G | ATT | CMP | | INT | PCT. | YDS | TD | EFFIC |
| 1. | Oklahoma | 13 | 420 | 220 | | 13 | 52.4 | 2679 | 11 | 108.4 |
| 2. | TCU | 13 | 434 | 231 | | 21 | 53.2 | 2841 | 22 | 115.3 |
| 3. | Kansas State | 13 | 474 | 296 | i | 18 | 62.4 | 3230 | 18 | 124.6 |
| 4. | Oklahoma State | 13 | 544 | 331 | | 11 | 60.8 | 3640 | 20 | 125.1 |
| 5. | Iowa State | 13 | 475 | 288 | | 14 | 60.6 | 3449 | 18 | 128.2 |
| 6. | Texas Tech | 13 | 366 | 199 | | 8 | 54.4 | 2496 | 25 | 129.8 |
| 7. | Texas | 13 | 351 | 208 | | 15 | 59.3 | 2756 | 16 | 131.7 |
| 8. | Baylor | 13 | 569 | 357 | | 18 | 62.7 | 4206 | 36 | 139.4 |
| 9. | Kansas | 12 | 403 | 272 | | 11 | 67.5 | 3471 | 26 | 155.7 |
| 10. | West Virginia | 13 | 434 | 277 | | 10 | 63.8 | 4063 | 38 | 166.7 |
| | | | | | | | | | | |



| | AL OFFENSE | G | RUSH | PASS | PLA | | | G/P | TD | YDS/ |
|---------------------|--------------------------|----------------|----------|-------------------|-------------|-------------|-------------------|-------------|----|---------------|
| 1. | Baylor | 13 | 3012 | 4427 | 107 | | | 6.9 | 72 | 572. |
| 2 | Oklahoma State | 13 | 2799 | 4312 | 101 | | | 7.0 | 69 | 547. |
| 3 | West Virginia | 13 | 2234 | 4292 | 99 | | | 6.5 | 65 | 502. |
| 4. | Oklahoma | 13 | 2098 | 4374 | 100 | | | 6.4 | 60 | 497. |
| 5. | Texas Tech | 13 | 1819 | 4627 | 99 | | | 6.5 | 59 | 495. |
| 6. | Texas | 13 | 2229 | 3421 | 89 | | | 6.3 | 58 | 434. |
| <u>7.</u> | Kansas State | 13 | 2522 | 2696 | 84 | | | 6.2 | 58 | 401.4 |
| 8. | TCU | 13 | 1977 | 3075 | 91 | | | 5.5 | 39 | 388. |
| 9. | Iowa State | 13 | 1951 | 2783 | 92 | | | 5.1 | 38 | 364. |
| 10. | Kansas | 12 | 2540 | 1784 | 87 | 1 4324 | | 5.0 | 26 | 360. |
| TOT | AL DEFENSE | G | RUSH | PASS | PL | S YARDS | | AVG | TD | YDS/ |
| 1. | TCU | 13 | 1370 | 2841 | 85 | 6 4211 | | 4.9 | 33 | 323. |
| 2. | Texas Tech | 13 | 2279 | 2496 | 88 | | | 5.4 | 45 | 367. |
| 3. | Kansas State | 13 | 1664 | 3230 | 90 | | | 5.4 | 31 | 376. |
| 4. | Oklahoma | 13 | 2499 | 2679 | 90 | | | 5.7 | 38 | 398. |
| 1. 5. | Texas | 13 | 2498 | 2756 | 88 | | | 5.9 | 45 | 404. |
| 6. | Oklahoma State | 13 | 1842 | 3640 | 103 | | | 5.3 | 39 | 421. |
| 5. 7. | Iowa State | 13 | 2299 | 3449 | 100 | | | 5.7 | 37 | 442. |
| 8. | West Virginia | 13 | 2079 | 4063 | 98 | | | 6.3 | 61 | 472. |
| 9. | Kansas | 12 | 2311 | 3471 | 85 | | | 6.8 | 52 | 481. |
| 10. | Baylor | 13 | 2323 | 4206 | 108 | | | 6.0 | 64 | 502. |
| | | | | | | | | | | |
| _ | (OFF RETURNS | G 13 | RET | 1002 | TD 2 | AVG 29.2 | | | | |
| 1 | Kansas State Oklahoma | 13 | 37 35 | 1082 904 | 1 | | | | | |
| 2 | | | | | | 25.8 | | | | |
| 3. | Oklahoma State | 13 | 46 | 1148 | 2 | 25.0 | | | | |
| 4 | Texas Tech | 13 | 35 | 812 | 2 | 23.2 | | | | |
| 5. | Texas | 13 | 43 | 996 | 1 | 23.2 | | | | |
| 6. | TCU | 13 | 36 | 807 | 0 | 22.4 | | | | |
| <u>7.</u> | Baylor Wast Virginia | 13 | 50 | 1039 | 0 | 20.8 | | | | |
| <u>8.</u> | West Virginia | 13 | 57 | 1113 | 1 | 19.5 | | | | |
| 9. | Kansas | 12 | 42 | 819 | 0 | 19.5 | | | | |
| <u>10.</u> | Iowa State | 13 | 36 | 698 | 0 | 19.4 | | | | |
| KICH | (OFF COVERAGE | G | NO. | YDS | AVG | RETN | TB | NETAV | /G | |
| 1. | Oklahoma | 13 | 93 | 5785 | 62.2 | 1040 | 35 | 41 | .6 | |
| 2. | TCU | 13 | 73 | 4491 | 61.5 | 709 | 34 | 40 | | |
| 3. | Iowa State | 13 | 64 | 4008 | 62.6 | 952 | 23 | 38 | | |
| 4. | Texas | 13 | 85 | 5137 | 60.4 | 1137 | 30 | 38 | | |
| 5. | Oklahoma State | 13 | 111 | 6916 | 62.3 | 840 | 75 | 37 | | |
| 6. | Kansas State | 13 | 96 | 5880 | 61.2 | 1427 | 34 | 37 | | |
| 5. 7. | Texas Tech | 13 | 83 | 4949 | 59.6 | 1129 | 29 | 37 | | |
| 8. | West Virginia | 13 | 93 | 5584 | 60.0 | 1556 | 23 | 37 | | |
| 9. | Baylor | 13 | 99 | 5768 | 58.3 | 1149 | 39 | 36 | | |
| 10. | Kansas | 12 | 47 | 2682 | 57.1 | 849 | 7 | 35 | | |
| | | _ | | | | | | | | |
| PUN 1. | TING Oklahoma State | G 13 | NO 44 | YARDS 2036 | 46.3 | PR 197 | AVG 4.5 | TB 2 | | NET/P 40.9 |
| _ | | | | | | | | | | |
| 2 | Texas | 13 | 43 | 1948 | 45.3 | 172 | 4.0 | 1 | | 40.8 |
| 3. | lowa State | 13 | 77 | 3157 | 41.0 | 129 | 1.7 | 2 | | 38.8 |
| 4 | Oklahoma | 13 | 54 | 2340 | 43.3 | 87 | 1.6 | 8 | | 38.8 |
| 5. | Kansas State | 13 | 45 | 1835 | 40.8 | 14 | 0.3 | 5 | | 38.2 |
| 6. | TCU | 13 | 66 | 2907 | 44.0 | 178 | 2.7 | 11 | | 38.0 |
| 7 | Baylor | 13 | 38 | 1670 | 43.9 | 166 | 4.4 | 6 | | 36.4 |
| 8. | Kansas | 12 | 62 | 2516 | 40.6 | 176 | 2.8 | 5 | | 36.1 |
| ^ | Texas Tech | 13 | 42 | 1667 | 39.7 | 142 | 3.4 | 2 | | 35.4 |
| 9. 10. | West Virginia | 13 | 45 | 1705 | 37.9 | 143 | 3.2 | 2 | | 33.8 |

| PUN | T RETURNS | G | RET | YDS | TD | AVG | | | | |
|---|---|--|--|--|--|---|--|--|---|---|
| 1. | Kansas State | 13 | 19 | 360 | 1 | 18.9 | | | | |
| 2 | Oklahoma | 13 | 27 | 387 | 2 | 14.3 | | | | |
| 3. | TCU | 13 | 26 | 322 | 1 | 12.4 | | | | |
| 4. | Iowa State | 13 | 10 | 121 | 0 | 12.1 | | | | |
| 5. | Oklahoma State | 13 | 36 | 412 | 1 | 11.4 | | | | |
| 6. | West Virginia | 13 | 15 | 165 | 1 | 11.0 | | | | |
| 7. | Texas Tech | 13 | 17 | 176 | 0 | 10.4 | | | | |
| 8. | Kansas | 12 | 10 | 90 | 0 | 9.0 | | | | |
| | Baylor | 13 | 16 | 144 | 0 | 9.0 | | | | |
| 10. | Texas | 13 | 14 | 123 | 0 | 8.8 | | | | |
| FIRS | T DOWNS | G | RUSH | PASS | PEN | TOTAL | | | | |
| 1. | Baylor | 13 | 169 | 176 | 23 | 368 | | | | |
| 2. | Oklahoma | 13 | 114 | 224 | 15 | 353 | | | | |
| 3. | Texas Tech | 13 | 114 | 208 | 27 | 349 | | | | |
| 4. | Oklahoma State | 13 | 149 | 177 | 20 | 346 | | | | |
| 5. | West Virginia | 13 | 119 | 188 | 23 | 330 | | | - | |
| 6. | Kansas State | 13 | 138 | 126 | 18 | 282 | | | | |
| 7. | Texas | 13 | 119 | 145 | 17 | 281 | | | | |
| 8. | Iowa State | 13 | 113 | 123 | 20 | 256 | | | | |
| 9. 9. | TCU | 13 | 105 | 126 | 16 | 247 | | | | |
| 10. | Kansas | 12 | 138 | 82 | 20 | 240 | | | | |
| NPP | . 1ST DOWNS | G | RUSH | PASS | PEN | TOTAL | | | | |
| 1. | TCU | 13 | 77 | 124 | 20 | 221 | | | | |
| 2. | Oklahoma | 13 | 111 | 120 | 19 | 250 | | | | |
| <u>2.</u> 3. | Texas Tech | 13 | 133 | 111 | 19 | 263 | | | | |
| 3. 4. | Texas | 13 | 139 | 111 | 18 | 268 | | | | |
| 7. 5. | Kansas State | 13 | 103 | 155 | 14 | 272 | | | | |
| 6. | Kansas | 12 | 120 | 150 | 9 | 279 | | | | |
| 7. | Iowa State | 13 | 119 | 156 | 20 | 295 | | | | |
| 8. | West Virginia | 13 | 123 | 163 | 17 | 303 | | | | |
| <u>o.</u> 9. | Oklahoma State | 13 | 116 | 164 | 25 | 305 | | | | |
| 10. | Baylor | 13 | 132 | 191 | 21 | 344 | | | | |
| | | | | GAINED | | | LOST | | | |
| TUD | | | | INT | | | INT | TOT | MAR | PER/G |
| HIK | NOVER MARGIN | G | | | | FIIIVI | | | | |
| | NOVER MARGIN | 13 | FUM 13 | | 70T 31 | FUM 2 | | | | |
| 1. | Kansas State | 13 | 13 | 18 | 31 | 3 | 9 | 12 | +19 | 1.46 |
| 1. 2. | Kansas State West Virginia | 13 13 | 13 10 | 18 10 | 31 20 | 3 6 | 9 7 | 12 13 | +19 +7 | 1.46 0.54 |
| 1. 2. 3. | Kansas State West Virginia Texas | 13 13 13 | 13 10 6 | 18 10 15 | 31 20 21 | 3 6 5 | 9 7 11 | 12 13 16 | +19 +7 +5 | 1.46 0.54 0.38 |
| 1. 2. 3. 4. | Kansas State West Virginia Texas TCU | 13 13 13 13 | 13 10 6 11 | 18 10 15 21 | 31 20 21 32 | 3 6 5 17 | 9 7 11 12 | 12 13 16 29 | +19 +7 +5 +3 | 1.46 0.54 0.38 0.23 |
| 1. 2. 3. 4. 5. | Kansas State West Virginia Texas TCU Baylor | 13 13 13 13 13 | 13 10 6 11 7 | 18 10 15 21 18 | 31 20 21 32 25 | 3 6 5 17 10 | 9 7 11 12 13 | 12 13 16 29 23 | +19 +7 +5 +3 +2 | 1.46 0.54 0.38 0.23 0.15 |
| 1. 2. 3. 4. 5. | Kansas State West Virginia Texas TCU Baylor lowa State | 13 13 13 13 13 13 | 13 10 6 11 7 12 | 18 10 15 21 18 14 | 31 20 21 32 25 26 | 3 6 5 17 10 9 | 9 7 11 12 13 17 | 12 13 16 29 23 26 | +19 +7 +5 +3 +2 +0 | 1.46 0.54 0.38 0.23 0.15 0.00 |
| 1. 2. 3. 4. 5. 6. | Kansas State West Virginia Texas TCU Baylor lowa State Oklahoma State | 13 13 13 13 13 13 13 | 13 10 6 11 7 12 11 | 18 10 15 21 18 14 11 | 31 20 21 32 25 26 22 | 3 6 5 17 10 9 6 | 9 7 11 12 13 17 16 | 12 13 16 29 23 26 22 | +19 +7 +5 +3 +2 +0 +0 | 1.46 0.54 0.38 0.23 0.15 0.00 |
| 1. 2. 3. 4. 5. 6. | Kansas State West Virginia Texas TCU Baylor Iowa State Oklahoma State Kansas | 13 13 13 13 13 13 13 13 | 13 10 6 11 7 12 11 9 | 18 10 15 21 18 14 11 | 31 20 21 32 25 26 22 20 | 3 6 5 17 10 9 6 | 9 7 11 12 13 17 16 13 | 12 13 16 29 23 26 22 23 | +19 +7 +5 +3 +2 +0 +0 | 1.46 0.54 0.38 0.23 0.15 0.00 0.00 |
| 1. 2. 3. 4. 5. 6. 8. 9. | Kansas State West Virginia Texas TCU Baylor Iowa State Oklahoma State Kansas Oklahoma | 13 13 13 13 13 13 13 12 13 | 13 10 6 11 7 12 11 9 | 18 10 15 21 18 14 11 11 13 | 31 20 21 32 25 26 22 20 16 | 3 6 5 17 10 9 6 10 | 9 7 11 12 13 17 16 13 | 12 13 16 29 23 26 22 23 20 | +19 +7 +5 +3 +2 +0 +0 -3 | 1.46 0.54 0.38 0.23 0.15 0.00 0.00 -0.25 -0.31 |
| 1. 2. 3. 4. 5. 6. 8. 9. | Kansas State West Virginia Texas TCU Baylor Iowa State Oklahoma State Kansas Oklahoma Texas Tech | 13 13 13 13 13 13 13 12 13 13 | 13 10 6 11 7 12 11 9 3 | 18 10 15 21 18 14 11 11 13 8 | 31 20 21 32 25 26 22 20 16 | 3 6 5 17 10 9 6 | 9 7 11 12 13 17 16 13 | 12 13 16 29 23 26 22 23 | +19 +7 +5 +3 +2 +0 +0 | 1.46 0.5 ² 0.38 0.23 0.15 0.00 0.00 -0.25 |
| 1. 2. 3. 4. 5. 6. 8. 9. 10. | Kansas State West Virginia Texas TCU Baylor Iowa State Oklahoma State Kansas Oklahoma Texas Tech | 13 13 13 13 13 13 13 12 13 13 | 13 10 6 11 7 12 11 9 3 3 | 18 10 15 21 18 14 11 11 13 8 | 31 20 21 32 25 26 22 20 16 11 | 3 6 5 17 10 9 6 10 | 9 7 11 12 13 17 16 13 | 12 13 16 29 23 26 22 23 20 | +19 +7 +5 +3 +2 +0 +0 -3 | 1.46 0.5 ² 0.38 0.23 0.15 0.00 0.00 -0.25 |
| 1. 2. 3. 4. 5. 6. 8. 9. 10. | Kansas State West Virginia Texas TCU Baylor Iowa State Oklahoma State Kansas Oklahoma Texas Tech | 13 13 13 13 13 13 13 13 13 13 13 12 13 13 13 | 13 10 6 11 7 12 11 9 3 3 | 18 10 15 21 18 14 11 11 13 8 | 31 20 21 32 25 26 22 20 16 11 YARDS | 3 6 5 17 10 9 6 10 | 9 7 11 12 13 17 16 13 | 12 13 16 29 23 26 22 23 20 | +19 +7 +5 +3 +2 +0 +0 -3 | 1.46 0.5 ² 0.38 0.23 0.15 0.00 0.00 -0.25 |
| 1. 2. 3. 4. 5. 6. 9. 10. SACI | Kansas State West Virginia Texas TCU Baylor Iowa State Oklahoma State Kansas Oklahoma Texas Tech KS BY Texas Kansas State | 13 13 13 13 13 13 13 13 13 13 12 13 13 13 13 | 13 10 6 11 7 12 11 9 3 3 | 18 10 15 21 18 14 11 11 13 8 | 31 20 21 32 25 26 22 20 16 11 YARDS 232 | 3 6 5 17 10 9 6 10 | 9 7 11 12 13 17 16 13 | 12 13 16 29 23 26 22 23 20 | +19 +7 +5 +3 +2 +0 +0 -3 | 1.46 0.54 0.38 0.23 0.15 0.00 0.00 -0.25 -0.31 |
| 1. 2. 3. 4. 5. 6. 8. 9. 10. SACI | Kansas State West Virginia Texas TCU Baylor Iowa State Oklahoma State Kansas Oklahoma Texas Tech KS BY Texas Kansas State TCU | 13 13 13 13 13 13 13 12 13 13 13 13 13 | 13 10 6 11 7 12 11 9 3 3 | 18 10 15 21 18 14 11 11 13 8 ICKS 335 32 29 | 31 20 21 32 25 26 22 20 16 11 YARDS 232 211 | 3 6 5 17 10 9 6 10 | 9 7 11 12 13 17 16 13 | 12 13 16 29 23 26 22 23 20 | +19 +7 +5 +3 +2 +0 +0 -3 | 1.46 0.5 ² 0.38 0.23 0.15 0.00 0.00 -0.25 |
| 1. 2. 3. 4. 5. 6. 8. 9. 10. SACI 1. 2. | Kansas State West Virginia Texas TCU Baylor Iowa State Oklahoma State Kansas Oklahoma Texas Tech KS BY Texas Kansas State TCU Oklahoma State | 13 13 13 13 13 13 13 12 13 13 13 13 13 13 13 13 13 | 13 10 6 11 7 12 11 9 3 3 | 18 10 15 21 18 14 11 11 13 8 ICKS 35 32 29 25 | 31 20 21 32 25 26 22 20 16 11 YARDS 232 211 199 | 3 6 5 17 10 9 6 10 | 9 7 11 12 13 17 16 13 | 12 13 16 29 23 26 22 23 20 | +19 +7 +5 +3 +2 +0 +0 -3 | 1.46 0.5 ² 0.38 0.23 0.15 0.00 0.00 -0.25 |
| 1. 2. 3. 4. 5. 6. 8. 9. 10. SACI 1. 2. 3. 4. | Kansas State West Virginia Texas TCU Baylor Iowa State Oklahoma State Kansas Oklahoma Texas Tech KS BY Texas Kansas State TCU Oklahoma State Oklahoma | 13 13 13 13 13 13 13 12 13 13 13 13 13 13 13 13 13 13 | 13 10 6 11 7 12 11 9 3 3 | 18 10 15 21 18 14 11 11 13 8 ICKS 35 32 29 25 25 | 31 20 21 32 25 26 22 20 16 11 YARDS 232 211 199 163 138 | 3 6 5 17 10 9 6 10 | 9 7 11 12 13 17 16 13 | 12 13 16 29 23 26 22 23 20 | +19 +7 +5 +3 +2 +0 +0 -3 | 1.46 0.5 ² 0.38 0.23 0.15 0.00 0.00 -0.25 |
| 1. 2. 3. 4. 5. 6. 88. 9. 10. SACI 1. 2. 3. 4. 6. | Kansas State West Virginia Texas TCU Baylor lowa State Oklahoma State Kansas Oklahoma Texas Tech KS BY Texas Kansas State TCU Oklahoma State Oklahoma West Virginia | 13 13 13 13 13 13 13 12 13 13 13 13 13 13 13 13 13 13 13 13 | 13 10 6 11 7 12 11 9 3 3 3 | 18 10 15 21 18 14 11 11 13 8 ICKS 335 32 29 25 225 223 | 31 20 21 32 25 26 22 20 16 11 YARDS 232 211 199 163 138 | 3 6 5 17 10 9 6 10 | 9 7 11 12 13 17 16 13 | 12 13 16 29 23 26 22 23 20 | +19 +7 +5 +3 +2 +0 +0 -3 | 1.46 0.5 ² 0.38 0.23 0.15 0.00 0.00 -0.25 |
| 1. 2. 3. 4. 5. 6. 9. 10. SACI 1. 2. 3. 4. 6. | Kansas State West Virginia Texas TCU Baylor lowa State Oklahoma State Kansas Oklahoma Texas Tech KS BY Texas Kansas State TCU Oklahoma State Oklahoma West Virginia Baylor | 13 13 13 13 13 13 13 13 12 13 13 13 13 13 13 13 13 13 13 13 13 13 | 13 10 6 11 7 12 11 9 3 3 3 | 18 10 15 21 18 14 11 11 13 8 ICKS 335 32 29 25 225 223 19 | 31 20 21 32 25 26 22 20 16 11 YARDS 232 211 199 163 138 151 | 3 6 5 17 10 9 6 10 | 9 7 11 12 13 17 16 13 | 12 13 16 29 23 26 22 23 20 | +19 +7 +5 +3 +2 +0 +0 -3 | 1.46 0.54 0.38 0.23 0.15 0.00 0.00 -0.25 -0.31 |
| 1. 2. 3. 4. 5. 6. 9. 10. SACI 1. 2. 3. 4. | Kansas State West Virginia Texas TCU Baylor lowa State Oklahoma State Kansas Oklahoma Texas Tech KS BY Texas Kansas State TCU Oklahoma State Oklahoma West Virginia Baylor Texas Tech | 13 13 13 13 13 13 13 12 13 13 13 13 13 13 13 13 13 13 13 13 | 13 10 6 11 7 12 11 9 3 3 3 | 18 10 15 21 18 14 11 11 13 8 CKS 35 32 29 25 225 23 19 | 31 20 21 32 25 26 22 20 16 11 YARDS 232 211 199 163 138 151 130 125 | 3 6 5 17 10 9 6 10 | 9 7 11 12 13 17 16 13 | 12 13 16 29 23 26 22 23 20 | +19 +7 +5 +3 +2 +0 +0 -3 | 1.46 |
| 1. 2. 3. 4. 5. 6. 9. 10. SACI 1. 2. 3. 4. 6. | Kansas State West Virginia Texas TCU Baylor lowa State Oklahoma State Kansas Oklahoma Texas Tech KS BY Texas Kansas State TCU Oklahoma State Oklahoma West Virginia Baylor | 13 13 13 13 13 13 13 13 12 13 13 13 13 13 13 13 13 13 13 13 13 13 | 13 10 6 11 7 12 11 9 3 3 3 | 18 10 15 21 18 14 11 11 13 8 ICKS 335 32 29 25 225 223 19 | 31 20 21 32 25 26 22 20 16 11 YARDS 232 211 199 163 138 151 | 3 6 5 17 10 9 6 10 | 9 7 11 12 13 17 16 13 | 12 13 16 29 23 26 22 23 20 | +19 +7 +5 +3 +2 +0 +0 -3 | 1.46 0.54 0.38 0.23 0.15 0.00 0.00 -0.25 -0.31 |



| SACI | KS AGAINST | G | SACKS | YARDS | | | | |
|-----------|--------------------------|------|------------|-------|-------|-----|-------|---------|
| 1. | Oklahoma State | 13 | 12 | 70 | | | | |
| 2. | Kansas State | 13 | 14 | 89 | | | | |
| 3. | Oklahoma | 13 | 15 | 128 | | | | <u></u> |
| 4. | Texas | 13 | 16 | 123 | | | | |
| 5. | Baylor | 13 | 19 | 92 | | | | |
| | Texas Tech | 13 | 19 | 142 | | | | |
| 7. | Iowa State | 13 | 20 | 117 | | | | |
| 8. | West Virginia | 13 | 22 | 139 | | | | |
| 9. | Kansas | 12 | 26 | 183 | | | | |
| 10. | TCU | 13 | 29 | 197 | | | | |
| PFN | ALTIES | G | NO | YDS | AVG/G | | | |
| 1. | Kansas | 12 | 45 | 360 | 30.0 | | | |
| 2. | Kansas State | 13 | 49 | 403 | 31.0 | | | |
| 3. | Iowa State | 13 | 63 | 552 | 42.5 | | | |
| 4. | Texas | 13 | 68 | 589 | 45.3 | | | |
| 5. | Oklahoma | 13 | 74 | 598 | 46.0 | | | |
| 6. | West Virginia | 13 | 72 | 665 | 51.2 | | | |
| 7. | Baylor | 13 | 87 | 763 | 58.7 | | | |
| 8. | Oklahoma State | 13 | 83 | 777 | 59.8 | | | |
| 9. | TCU | 13 | 89 | 819 | 63.0 | | | |
| 10. | Texas Tech | 13 | 100 | 981 | 75.5 | | | - |
| | | | | | | | | |
| OPP | PENALTIES | G | NO | YDS | AVG/G | | | |
| 1. | West Virginia | 13 | 88 | 785 | 60.4 | | | |
| 2. | Iowa State | 13 | 83 | 711 | 54.7 | | | |
| 3. | Texas Tech | 13 | 72 | 689 | 53.0 | | | |
| 4. | Baylor | 13 | 76 | 628 | 48.3 | | | |
| 5. | Kansas | 12 | 59 | 578 | 48.2 | | | |
| 6. | Texas | 13 | 67 | 622 | 47.8 | | | |
| 7. | Oklahoma State | 13 | 80 | 598 | 46.0 | | | |
| 8. | TCU | 13 | 60 | 556 | 42.8 | | | |
| 9. | Kansas State | 13 | 59 | 527 | 40.5 | | | |
| 10. | Oklahoma | 13 | 62 | 482 | 37.1 | | | |
| TIME | OF POSSESSION | G | TOTAL TIME | | AVG/G | | | |
| 1. | TCU | 13 | 425:36 | | 32:44 | | | |
| 2. | Kansas State | 13 | 416:34 | | 32:02 | | | |
| 3. | Kansas | 12 | 383:48 | | 31:59 | | | |
| 4. | Oklahoma | 13 | 403:48 | | 31:03 | | | |
| 5. | Texas | 13 | 400:47 | | 30:49 | | | |
| 6. | Texas Tech | 13 | 392:56 | | 30:13 | | | |
| 7. | West Virginia | 13 | 372:09 | | 28:37 | | | |
| 8. | Baylor | 13 | 355:40 | | 27:21 | | | |
| 9. | Oklahoma State | 13 | 355:22 | | 27:20 | | | |
| 10. | Iowa State | 13 | 354:36 | | 27:16 | | | |
| DEC | ZONE OFFENSE | • | DEDZONE | DEDO | FNT | TDC | D/D | FO 4T |
| | ZONE OFFENSE | G 12 | REDZONE | PERC | | TDS | R/P | FG-AT |
| 1 | Oklahoma State | 13 | 67-72 | | 3.1 | 48 | 29/19 | 19-20 |
| 2 | Oklahoma Kanaga Stata | 13 | 61-67 | | 1.0 | 46 | 24/22 | 15-17 |
| 3. | Kansas State | 13 | 62-71 | | 7.3 | 45 | 36/9 | 17-19 |
| 4 | Texas Tech | 13 | 59-68 | | 6.8 | 45 | 12/33 | 14-16 |
| <u>5.</u> | Texas | 13 | 53-63 | | 4.1 | 44 | 28/16 | 9-13 |
| 6. | West Virginia | 13 | 49-59 | | 3.1 | 41 | 17/24 | 8-10 |
| 7. | Baylor | 13 | 57-69 | 8 | 2.6 | 45 | 34/11 | 12-18 |

75.6

71.9

71.8

31-41

41-57

28-39

Iowa State

9. TCU 10. Kansas 13

13

12

27

28

18

9/18

12/16

13/5

4-6

13-18

10-13

| | | | | | | F O O | T B A |
|---------------------|----------------|----|---------|---------|------|-------|-------|
| RED | ZONE DEFENSE | G | REDZONE | PERCENT | TDS | R/P | FG-AT |
| 1. | Oklahoma State | 13 | 41-53 | 77.4 | 30 | 16/14 | 11-16 |
| 2. | Kansas | 12 | 51-65 | 78.5 | 40 | 23/17 | 11-13 |
| 3. | Kansas State | 13 | 37-47 | 78.7 | 23 | 12/11 | 14-16 |
| 4. | Iowa State | 13 | 41-51 | 80.4 | 29 | 18/11 | 12-13 |
| 5. | Oklahoma | 13 | 34-42 | 81.0 | 27 | 24/3 | 7-11 |
| 6. | Baylor | 13 | 48-58 | 82.8 | 40 | 21/19 | 8-9 |
| 7. | West Virginia | 13 | 53-64 | 82.8 | 41 | 17/24 | 12-16 |
| 8. | TCU | 13 | 32-38 | 84.2 | 18 | 7/11 | 14-15 |
| 9. | Texas Tech | 13 | 47-54 | 87.0 | 34 | 19/15 | 13-16 |
| 10. | Texas | 13 | 53-58 | 91.4 | 34 | 26/8 | 19-21 |
| 3RD- | DN CONV | G | CONV | ATT | PCT | | |
| 1. | Oklahoma | 13 | 96 | 184 | 52.2 | | |
| 2. | Kansas State | 13 | 80 | 160 | 50.0 | | - |
| 3. | Texas Tech | 13 | 86 | 175 | 49.1 | | |
| 4. | Texas | 13 | 87 | 179 | 48.6 | | |
| 5. | Oklahoma State | 13 | 85 | 184 | 46.2 | | |
| | Baylor | 13 | 85 | 184 | 46.2 | | |
| 7. | West Virginia | 13 | 80 | 182 | 44.0 | | |
| 8. | Iowa State | 13 | 76 | 198 | 38.4 | | |
| 9. | TCU | 13 | 64 | 191 | 33.5 | | |
| 10. | Kansas | 12 | 60 | 186 | 32.3 | | |
| OPP | 3RD-DN CONV | G | CONV | ATT | PCT | | |
| 1. | TCU | 13 | 56 | 187 | 29.9 | | |
| 2. 2. | Oklahoma State | 13 | 78 | 215 | 36.3 | | |
| 3. | Texas | 13 | 63 | 171 | 36.8 | | |
| 4 . | Kansas | 12 | 61 | 154 | 39.6 | | |
| 5. | Kansas State | 13 | 71 | 177 | 40.1 | | |
| 6. | Texas Tech | 13 | 76 | 188 | 40.4 | | |
| 7. | Iowa State | 13 | 85 | 210 | 40.5 | | |
| 8. | Oklahoma | 13 | 84 | 202 | 41.6 | | |

9. West Virginia

10. Baylor

13

13

89

111

195

213

45.6

52.1



| RUS | HING | TEAM | CL | G | ATT | YDS | | | | NG | YDS/0 |
|----------|-----------------|------|-----|----|------|------|-------|--------|------|------|-------|
| 1. | Sims, James | KU | JR | 9 | 218 | 1013 | | | 9 | 64 | 112.6 |
| 2. | Randle, Joseph | OSU | JR | 13 | 274 | 1417 | 7 5 | .2 14 | 4 | 69 | 109.0 |
| 3. | Seastrunk, L. | BU | S0 | 13 | 131 | 1012 | | | 7 | 80 | 77.8 |
| 4. | Hubert, John | KSU | JR | 13 | 189 | 947 | | .0 15 | | 95 | 72.8 |
| 5. | Williams, Damie | 0U | JR | 13 | 176 | 946 | | .4 1 | | 95 | 72.8 |
| 6. | Klein, Collin | KSU | SR | 13 | 207 | 920 |) 4 | .4 23 | 3 | 34 | 70.8 |
| PAS | SING | TEAM | CL | G | CMP | ATT | INT I | PCT. | YDS | TD | AVG/0 |
| 1. | Florence, Nick | BU | SR | 13 | 464 | 286 | 13 6 | 1.6 | 1309 | 33 | 331.5 |
| 2 | Jones, Landry | OU | SR | 13 | 555 | 367 | 11 6 | 6.1 | 1267 | 30 | 328.2 |
| 3. | Smith, Geno | WVU | SR | 13 | | 369 | | 1.2 | 1205 | 42 | 323. |
| | Doege, Seth | TTU | SR | 13 | | 380 | | | 1205 | 39 | 323. |
| 5. | Ash, David | UT | SO_ | 12 | | 214 | | | 2699 | 19 | 224.9 |
| 6. | Klein, Collin | KSU | SR | 13 | 304 | 197 | 9 6 | 54.8 2 | 2641 | 16 | 203.2 |
| TOT | AL OFFENSE | TEAM | CL | G | RUSH | PA | 22 | PLAYS | TOT | AL | YDS/0 |
| 1. | Florence, Nick | BU | SR | 13 | 568 | 430 |)9 | 603 | 48 | 77 | 375.2 |
| 2. | Smith, Geno | WVU | SR | 13 | 150 | 420 | | 585 | 43 | | 335. |
| 3. | Doege, Seth | TTU | SR | 13 | 59 | 420 |)5 | 589 | 42 | 64 | 328.0 |
| 4. | Jones, Landry | OU | SR | 13 | -110 | 426 | 67 | 569 | 41 | 57 | 319.8 |
| 5. | Klein, Collin | KSU | SR | 13 | 920 | 264 | 41 | 511 | 35 | 61 | 273. |
| 6. | Ash, David | UT | SO | 12 | 141 | 269 | 99 | 369 | 28 | 40 | 236. |
| REC | EPTIONS/GAME | TEAM | CL | G | REC | YDS | TD | LONG | i AV | G/C | REC/ |
| 1. | Bailey, Stedman | WVU | JR | 13 | 114 | 1622 | | 87 | | 4.2 | 8.7 |
| | Austin, Tavon | WVU | SR | 13 | 114 | 1289 | | 75 | | 1.3 | 8.7 |
| 3. | Stewart, Josh | OSU | SO | 13 | 101 | 1210 | | 75 | | 2.0 | 7.7 |
| 4. | Moore, Darrin | TTU | SR | 12 | 92 | 1032 | 13 | 57 | 1 | 1.2 | 7.6 |
| 5. | Williams, T. | BU | SR | 13 | 97 | 1832 | 12 | 80 | 1 | 8.9 | 7.4 |
| 6. | Ward, Eric | TTU | JR | 12 | 82 | 1053 | 12 | 39 | 1 | 2.8 | 6.83 |
| RFC | EIVING YDS/GAME | TEAM | CL | G | REC | YDS | TD | LONG | i AV | G/C | YDS/ |
| 1. | Williams, T. | BU | SR | 13 | 97 | 1832 | | 80 | | 8.9 | 140.9 |
| 2. | Bailey, Stedman | WVU | JR | 13 | 114 | 1622 | | 87 | | 4.2 | 124. |
| 3. | Austin, Tavon | WVU | SR | 13 | 114 | 1289 | 12 | 75 | 1 | 1.3 | 99. |
| 4. | Stewart, Josh | OSU | S0 | 13 | 101 | 1210 | 7 | 75 | 1 | 2.0 | 93. |
| 5. | Ward, Eric | TTU | JR | 12 | 82 | 1053 | 12 | 39 | 1 | 2.8 | 87. |
| 6. | Moore, Darrin | TTU | SR | 12 | 92 | 1032 | 13 | 57 | 1 | 1.2 | 86. |
| ALL | PURPOSE | TEAM | CL | G | RUSH | RCV | PR | KR | | YDS | AVG/(|
| 1. | Austin, Tavon | WVU | SR | 13 | 643 | 1289 | | 813 | | 910 | 223.8 |
| 2. | Williams, T. | BU | SR | 13 | 14 | 1832 | | 0 | | 846 | 142.0 |
| 3. | Bailey, Stedman | WVU | JR | 13 | 13 | 1622 | | 146 | | 781 | 137.0 |
| 4. | Sims, James | KU | JR | 9 | 1013 | 168 | 0 | 0 | 1 | 181 | 131.2 |
| 5. | Randle, Joseph | OSU | JR | 13 | 1417 | 224 | 0 | 0 | 1 | 641 | 126.2 |
| 6. | Lockett, Tyler | KSU | S0 | 13 | 55 | 687 | 44 | 688 | 1 | 474 | 113. |
| PAS | SES DEFENDED | TEAM | CL | G | PBU | INT | TOTAL | AVG. | | | |
| 1. | Verrett, Jason | TCU | JR | 13 | 16 | 6 | 22 | 1.69 | | | |
| 2. | Brown, Greg | KU | SR | 12 | 12 | 2 | 14 | 1.17 | | | |
| 3. | Williams, Joe | BU | JR | 13 | 12 | 3 | 15 | 1.15 | | | |
| _ | Colvin, Aaron | OU | JR | 13 | 11 | 4 | 15 | 1.15 | | | |
| 5. | Carter, Sam | TCU | SO | 13 | 10 | 4 | 14 | 1.08 | | | |
| _ | Malone, Nigel | KSU | SR | 13 | 9 | 5 | 14 | 1.08 | | | |
| PAS | S EFFICIENCY | TEAM | CL | G | CMP | ATT | INT | PCT | YDS | TD | EFF |
| 1. | Walsh, J.W. | OSU | FR | 10 | 163 | 109 | 3 | 66.9 | 1564 | 13 | 170. |
| 2. | Smith, Geno | WVU | SR | 13 | 518 | 369 | 6 | 71.2 | 4205 | 42 | 163.9 |
| 3. | Florence, Nick | BU | SR | 13 | 464 | 286 | | | 4309 | 33 | 157. |
| 4. | Doege, Seth | TTU | SR | 13 | 541 | 380 | 16 | 70.2 | 4205 | 39 | 153.4 |
| 5. | Ash, David | UT | SO | 12 | 318 | 214 | | | 2699 | 19 | 153.3 |
| 6. | Klein, Collin | KSU | SR | 13 | 304 | 197 | 9 | 64.8 | 2641 | 16 | 149. |
| PUN | IT RETURNS | TEAM | CL | G | RET | YDS | TD | LON | IG | AVG | |
| 1. | Thompson, T. | KSU | JR | 13 | 16 | 316 | | | 39 | 19.8 | |
| 2. | Brown, Justin | 0U | SR | 13 | 22 | 299 | | | 90 | 13.6 | |
| | Austin, Tavon | WVU | SR | 13 | 15 | 165 | | | 76 | 11.0 | |
| 3. | Ausuii, iavoii | WWU | SIΛ | 10 | 10 | 100 | 1 | , | U | 11.0 | |
| 3. 4. | Norwood, Levi | BU | SO | 13 | 14 | 145 | | | 15 | 10.4 | |

| | RETURNS | TEAM | CL | G | RET | YDS | TD | LONG | AVG | |
|--|---|---|--|---|---|---|--|---|--|--|
| 1. | Lockett, Tyler | KSU | SO | 13 | 21 | 688 | 2 | 100 | 32.8 | |
| 2. | Gilbert, Justin | OSU | JR | 13 | 32 | 827 | 1 | 96 | 25.8 | |
| 3. | Austin, Tavon | WVU | SR | 13 | 32 | 813 | 1 | 100 | 25.4 | |
| 4. | Clay, Brennan | OU | JR | 13 | 20 | 507 | 0 | 46 | 25.4 | |
| 5. | Monroe, D.J. | UT | SR | 13 | 21 | 515 | 1 | 100 | 24.5 | |
| 6. | Dawson, Skye | TCU | SR | 12 | 20 | 462 | 0 | 52 | 23.1 | |
| PUN | TING | TEAM | CL | G | PUNT | YDS | LONG | AVG | | |
| 1. | Sharp, Quinn | OSU | SR | 13 | 44 | 2036 | 74 | 46.3 | | |
| 2. | King, Alex | UT | SR | 13 | 43 | 1948 | 65 | 45.3 | | |
| 3. | Perry, Ethan | TCU | FR | 12 | 63 | 2804 | 64 | 44.5 | | |
| 4 | Way, Tress | 0U | SR | 13 | 53 | 2340 | 75 | 44.2 | | |
| 5. | Roth, Spencer | BU | SO | 13 | 36 | 1577 | 65 | 43.8 | | |
| 6. | Erxleben, Ryan | TTU | JR | 13 | 40 | 1667 | 60 | 41.7 | | |
| SCO | RING | TEAM | CL | G | TD | XPT | FG | 2XP | PTS | PTS/G |
| 1. | Sharp, Quinn | OSU | SR | 13 | 0 | 72 | 28 | 0 | 156 | 12.0 |
| 2 | Bailey, Stedman | WVU | JR | 13 | 25 | 0 | 0 | 0 | 150 | 11.5 |
| 3. | Klein, Collin | KSU | SR | 13 | 23 | 0 | 0 | 0 | 138 | 10.6 |
| 4 | Cantele, A. | KSU | SR | 13 | 0 | 64 | 19 | 0 | 121 | 9.3 |
| 5. | Jones, Aaron | BU | JR | 13 | 0 | 71 | 16 | 0 | 119 | 9.2 |
| 6. | Bustin, Ryan | TTU | SO | 13 | 0 | 59 | 17 | 0 | 110 | 8.5 |
| SCO | RING (TDS) | TEAM | CL | G | TD RU | ISH PA | ASS RE | T PAT | PTS | PTS/G |
| 1. | Bailey, Stedman | WVU | JR | 13 | 25 | | | 0 0 | 150 | 11.5 |
| 2 | Klein, Collin | KSU | SR | 13 | | 23 | | 0 0 | 138 | 10.6 |
| 3. | Austin, Tavon | WVU | SR | 13 | 17 | 3 | | 2 1 | 104 | 8.0 |
| 4 | Bergeron, Joe | UT | S0 | 13 | | 16 | | 0 0 | 96 | 7.4 |
| | Hubert, John | KSU | JR | 13 | | 15 | | 0 0 | 96 | 7.4 |
| 6. | Martin, Glasco | BU | JR | 13 | 15 | 15 | 0 (| 0 0 | 90 | 6.9 |
| | RING (KICK) | TEAM | CL | G | PAT | | FGS | PTS | PTS/G | |
| 1. | Sharp, Quinn | USU | SR | 13 | 72-72 | | 3-34 | 156 | 12.0 | |
| 2 | Cantele, A. | KSU | SR | 13 | 64-64 | | -23 | 121 | 9.3 | |
| 3. | Jones, Aaron | BU | JR | 13 | 71-7 | | 5-27 | 119 | 9.2 | |
| 4 | Bustin, Ryan | TTU | SO_ | 13 | 59-59 | | -24 | 110 | 8.5 | |
| 5 | Oberkrom, Jaden Hunnicutt, Mike | TCU OU | FR S0 | 13 13 | 42-42 57-59 | | 2-30 2-21 | 108 108 | 8.3 8.3 | |
| | D COME | TEAM | | • | | | DOT | | | |
| HEL 1. | D GOALS Sharp, Quinn | TEAM OSU | CL SR | G 13 | FG 28 | FGA 34 | PCT. 82.4 | FG/G 2.15 | | |
| 2. | Oberkrom, Jaden | TCU | FR | 13 | 22 | 30 | 73.3 | 1.69 | | |
| | · · · · · · · · · · · · · · · · · · · | | | 1.0 | 44 | JU | 10.0 | 1.03 | | |
| .3 | Cantele A | | | | 19 | 23 | 82.6 | 1 46 | | |
| 3. 4. | Cantele, A. Hunnicutt, Mike | KSU | SR | 13 | 19 17 | 23 21 | 82.6 81.0 | 1.46 1.31 | | |
| | Hunnicutt, Mike | KSU OU | SR S0 | 13 13 | 17 | 21 | 81.0 | 1.31 | | |
| 4. | | KSU | SR | 13 | | | | | | |
| <u>4.</u> <u>6.</u> | Hunnicutt, Mike Bustin, Ryan Jones, Aaron | KSU OU TTU BU | SR SO SO JR | 13 13 13 13 | 17 17 16 | 21 24 27 | 81.0 70.8 59.3 | 1.31 1.31 | | |
| 4. 6. | Hunnicutt, Mike Bustin, Ryan Jones, Aaron KICKING | KSU OU TTU BU | SR SO SO JR | 13 13 13 13 | 17 17 16 MADE | 21 24 27 ATT | 81.0 70.8 59.3 PCT. | 1.31 1.31 | | |
| 4. 6. | Hunnicutt, Mike Bustin, Ryan Jones, Aaron KICKING Sharp, Quinn | KSU OU TTU BU TEAM OSU | SR SO SO JR CL SR | 13 13 13 13 G 13 | 17 17 16 MADE 72 | 21 24 27 ATT 72 | 81.0 70.8 59.3 PCT. 100.0 | 1.31 1.31 | | |
| <u>4.</u> <u>6.</u> | Hunnicutt, Mike Bustin, Ryan Jones, Aaron KICKING Sharp, Quinn Jones, Aaron | KSU OU TTU BU TEAM OSU BU | SR SO SO JR CL SR JR | 13 13 13 13 13 G 13 | 17 17 16 MADE 72 71 | 21 24 27 ATT 72 71 | 81.0 70.8 59.3 PCT. 100.0 100.0 | 1.31 1.31 | | |
| 4. 6. | Hunnicutt, Mike Bustin, Ryan Jones, Aaron KICKING Sharp, Quinn Jones, Aaron Cantele, A. | KSU OU TTU BU TEAM OSU BU KSU | SR SO SO JR CL SR JR SR | 13 13 13 13 13 13 13 13 | 17 17 16 MADE 72 71 64 | 21 24 27 ATT 72 71 64 | 81.0 70.8 59.3 PCT. 100.0 100.0 | 1.31 1.31 | | |
| 4. 6. | Hunnicutt, Mike Bustin, Ryan Jones, Aaron KICKING Sharp, Quinn Jones, Aaron Cantele, A. Bustin, Ryan | KSU OU TTU BU TEAM OSU BU KSU | SR SO SO JR CL SR JR SR SR | 13 13 13 13 13 G 13 13 13 | 17 17 16 MADE 72 71 64 59 | 21 24 27 ATT 72 71 64 59 | 81.0 70.8 59.3 PCT. 100.0 100.0 100.0 | 1.31 1.31 | | |
| 6. PAT 1 | Hunnicutt, Mike Bustin, Ryan Jones, Aaron KICKING Sharp, Quinn Jones, Aaron Cantele, A. Bustin, Ryan Oberkrom, Jaden | KSU OU TTU BU TEAM OSU BU KSU | SR SO SO JR CL SR JR SR | 13 13 13 13 13 13 13 13 | 17 17 16 MADE 72 71 64 | 21 24 27 ATT 72 71 64 | 81.0 70.8 59.3 PCT. 100.0 100.0 | 1.31 1.31 | | |
| 6. PAT 1. 6. | Hunnicutt, Mike Bustin, Ryan Jones, Aaron KICKING Sharp, Quinn Jones, Aaron Cantele, A. Bustin, Ryan Oberkrom, Jaden Bitancurt, Tyle | KSU OU TTU BU TEAM OSU BU KSU TTU TCU | SR SO SO JR CL SR JR SR SR SO FR | 13 13 13 13 13 13 13 13 13 13 13 13 | 17 17 16 MADE 72 71 64 59 42 | 21 24 27 ATT 72 71 64 59 42 | 81.0 70.8 59.3 PCT. 100.0 100.0 100.0 100.0 97.0 | 1.31 1.31 1.23 | | |
| 6. PAT 1. 6. | Hunnicutt, Mike Bustin, Ryan Jones, Aaron KICKING Sharp, Quinn Jones, Aaron Cantele, A. Bustin, Ryan Oberkrom, Jaden Bitancurt, Tyle | KSU OU TTU BU TEAM OSU BU KSU TTU TCU WVU | SR SO SO JR CL SR JR SR SR SO FR | 13 13 13 13 13 13 13 13 13 13 13 13 13 | 17 17 16 MADE 72 71 64 59 42 64 POS | 21 24 27 ATT 72 71 64 59 42 66 | 81.0 70.8 59.3 PCT. 100.0 100.0 100.0 100.0 97.0 | 1.31 1.31 1.23 | AVG/G | A (|
| 4. 6. PAT 1. 6. | Hunnicutt, Mike Bustin, Ryan Jones, Aaron KICKING Sharp, Quinn Jones, Aaron Cantele, A. Bustin, Ryan Oberkrom, Jaden Bitancurt, Tyle KLES Hager, Bryce | KSU OU TTU BU TEAM OSU BU KSU TTU TCU WVU | SR SO SO JR CL SR JR SR SO FR SR | 13 13 13 13 13 13 13 13 13 13 13 13 13 1 | 17 17 16 MADE 72 71 64 59 42 64 POS LB | 21 24 27 ATT 72 71 64 59 42 66 SOLO | 81.0 70.8 59.3 PCT. 100.0 100.0 100.0 100.0 97.0 AST 52 | 1.31 1.31 1.23 TOTAL 124 | 9.5 | |
| 4. 6. PAT 1. 6. TACK 1. 2. | Hunnicutt, Mike Bustin, Ryan Jones, Aaron KICKING Sharp, Quinn Jones, Aaron Cantele, A. Bustin, Ryan Oberkrom, Jaden Bitancurt, Tyle Hager, Bryce Heeney, Ben | KSU OU TTU BU TEAM OSU BU KSU TTU TCU WVU TEAM BU KU | SR SO SO JR CL SR SR SO FR SR SR SD SR SR SD SR SR SD SD SO | 13 13 13 13 13 13 13 13 13 13 13 13 13 | 17 17 16 MADE 72 71 64 59 42 64 POS LB | 21 24 27 ATT 72 71 64 59 42 66 SOLO 72 | 81.0 70.8 59.3 PCT. 100.0 100.0 100.0 100.0 97.0 AST 52 46 | 1.31 1.31 1.23 TOTAL 124 112 | 9.5 9.3 | 1.0 |
| 6. PAT 1. 6. TACK 1. 2. 3. | Hunnicutt, Mike Bustin, Ryan Jones, Aaron KICKING Sharp, Quinn Jones, Aaron Cantele, A. Bustin, Ryan Oberkrom, Jaden Bitancurt, Tyle (LES Hager, Bryce Heeney, Ben Jefferson, Tony | KSU OU TTU BU TEAM OSU BU KSU TTU TCU WVU TEAM BU KU OU | \$R \$S0 \$S0 \$JR \$CL \$SR \$S0 \$S0 \$S0 \$SR \$S0 \$SR \$SR \$SR \$SD \$SD \$SD \$JR | 13 13 13 13 13 13 13 13 13 13 13 13 13 1 | 17 17 16 MADE 72 71 64 59 42 64 POS LB LB | 21 24 27 ATT 72 71 64 59 42 66 \$0L0 72 66 90 | 81.0 70.8 59.3 PCT. 100.0 100.0 100.0 97.0 AST 52 46 29 | 1.31 1.31 1.23 TOTAL 124 112 119 | 9.5 9.3 9.2 | 1.0 0.5 |
| 6. PAT 1. 6. TACK 1. 2. 3. 4. | Hunnicutt, Mike Bustin, Ryan Jones, Aaron KICKING Sharp, Quinn Jones, Aaron Cantele, A. Bustin, Ryan Oberkrom, Jaden Bitancurt, Tyle (LES Hager, Bryce Heeney, Ben Jefferson, Tony Klein, A.J. | KSU OU TTU BU TEAM OSU BU KSU TTU TCU WVU TEAM BU KU OU ISU | \$R \$S0 \$S0 \$JR \$CL \$SR \$S0 \$S0 \$S0 \$JR \$SR \$S0 \$JR \$SR \$SD \$SD \$JR \$SR \$SR \$SR \$SR \$SR \$SR \$SR \$SR \$SR \$S | 13 13 13 13 13 13 13 13 13 13 13 13 13 1 | 17 17 16 MADE 72 71 64 59 42 64 POS LB LB DB | 21 24 27 ATT 72 71 64 59 42 66 SOLO 72 66 90 | 81.0 70.8 59.3 PCT. 100.0 100.0 100.0 100.0 97.0 AST 52 46 29 58 | 1.31 1.31 1.23 TOTAL 124 112 119 117 | 9.5 9.3 9.2 9.0 | 1.0 0.5 1.0 |
| 6. PAT 1. 6. TACK 1. 2. 3. 4. | Hunnicutt, Mike Bustin, Ryan Jones, Aaron KICKING Sharp, Quinn Jones, Aaron Cantele, A. Bustin, Ryan Oberkrom, Jaden Bitancurt, Tyle (LES Hager, Bryce Heeney, Ben Jefferson, Tony Klein, A.J. Lackey, Eddie | KSU OU TTU BU TEAM OSU BU KSU TTU TCU WVU TEAM BU KU OU | \$R \$S0 \$S0 \$JR \$CL \$SR \$S0 \$S0 \$S0 \$SR \$S0 \$SR \$SR \$SR \$SD \$SD \$SD \$JR | 13 13 13 13 13 13 13 13 13 13 13 13 13 1 | 17 17 16 MADE 72 71 64 59 42 64 POS LB LB | 21 24 27 ATT 72 71 64 59 42 66 \$0L0 72 66 90 | 81.0 70.8 59.3 PCT. 100.0 100.0 100.0 97.0 AST 52 46 29 | 1.31 1.31 1.23 TOTAL 124 112 119 | 9.5 9.3 9.2 | 1.0 0.5 1.0 2.0 |
| 4 | Hunnicutt, Mike Bustin, Ryan Jones, Aaron KICKING Sharp, Quinn Jones, Aaron Cantele, A. Bustin, Ryan Oberkrom, Jaden Bitancurt, Tyle (LES Hager, Bryce Heeney, Ben Jefferson, Tony Klein, A.J. Lackey, Eddie Joseph, Karl | KSU OU TTU BU TEAM OSU BU KSU TTU TCU WVU TEAM BU KU OU ISU BU | \$R \$S0 \$S0 \$JR \$R \$S0 \$S0 \$JR \$S0 \$S0 \$JR \$S0 \$S0 \$JR \$S0 \$S0 \$JR \$SR \$JR \$JR \$SR \$JR \$JR \$JR \$JR \$JR \$JR \$JR \$JR \$JR \$J | 13 13 13 13 13 13 13 13 13 13 13 13 13 1 | 17 17 16 MADE 72 71 64 59 42 64 POS LB LB LB | 21 24 27 ATT 72 71 64 59 42 66 SOLO 72 66 90 59 | 81.0 70.8 59.3 PCT. 100.0 100.0 100.0 100.0 97.0 AST 52 46 29 58 33 | 1.31 1.31 1.23 1.23 TOTAL 124 112 119 117 104 104 | 9.5 9.3 9.2 9.0 8.0 | 1.0 0.5 1.0 2.0 |
| 4. 6. PAT 1. 6. TACK 1. 2. 3. 4. 5. | Hunnicutt, Mike Bustin, Ryan Jones, Aaron KICKING Sharp, Quinn Jones, Aaron Cantele, A. Bustin, Ryan Oberkrom, Jaden Bitancurt, Tyle (LES Hager, Bryce Heeney, Ben Jefferson, Tony Klein, A.J. Lackey, Eddie | KSU OU TTU BU TEAM OSU BU KSU TTU TCU WVU TEAM BU KU OU ISU BU WVU | \$R \$S0 \$S0 \$JR \$SR \$S0 \$S0 \$JR \$SR \$S0 \$S0 \$JR \$SR \$S0 \$S0 \$JR \$SR \$JR \$JR \$JR \$JR \$JR \$JR \$JR \$JR \$JR \$J | 13 13 13 13 13 13 13 13 13 13 13 13 13 1 | 17 17 16 MADE 72 71 64 59 42 64 POS LB LB LB DB LB LB S | 21 24 27 ATT 72 71 64 59 42 66 SOLO 72 66 90 59 71 | 81.0 70.8 59.3 PCT. 100.0 100.0 100.0 100.0 97.0 AST 52 46 29 58 33 28 | 1.31 1.31 1.23 TOTAL 124 112 119 117 104 | 9.5 9.3 9.2 9.0 8.0 8.0 | 1.0 0.5 1.0 2.0 1.0 |
| 4. 6. PAT 1. 2. 3. 4. 5. 7. | Hunnicutt, Mike Bustin, Ryan Jones, Aaron KICKING Sharp, Quinn Jones, Aaron Cantele, A. Bustin, Ryan Oberkrom, Jaden Bitancurt, Tyle KLES Hager, Bryce Heeney, Ben Jefferson, Tony Klein, A.J. Lackey, Eddie Joseph, Karl Dixon, Ahmad | KSU OU TTU BU TEAM OSU BU KSU TTU TCU WVU TEAM BU KU OU ISU BU WVU | \$R \$S0 \$S0 \$JR \$SR \$SR \$SR \$SR \$SR \$SD \$JR \$SR \$SR \$SR \$SR \$SR \$SR \$JR \$SR \$JR \$JR \$JR \$JR \$JR \$JR \$JR \$JR \$JR \$J | 13 13 13 13 13 13 13 13 13 13 13 13 13 1 | 17 17 16 MADE 72 71 64 59 42 64 POS LB LB LB DB LB LB S NB | 21 24 27 ATT 72 71 64 59 42 66 SOLO 72 66 90 59 71 76 | 81.0 70.8 59.3 PCT. 100.0 100.0 100.0 97.0 AST 52 46 29 58 33 28 | 1.31 1.31 1.23 1.23 TOTAL 124 112 119 117 104 104 102 | 9.5 9.3 9.2 9.0 8.0 8.0 7.8 | 4.C 1.C 0.5.5 1.C 2.C 1.C 0.0.0 1.C |
| 4. 6. PAT 1. 2. 3. 4. 5. 7. 8. | Hunnicutt, Mike Bustin, Ryan Jones, Aaron KICKING Sharp, Quinn Jones, Aaron Cantele, A. Bustin, Ryan Oberkrom, Jaden Bitancurt, Tyle KLES Hager, Bryce Heeney, Ben Jefferson, Tony Klein, A.J. Lackey, Eddie Joseph, Karl Dixon, Ahmad Davis, Cody | KSU OU TTU BU TEAM OSU BU KSU TTU TCU WVU TEAM BU KU OU ISU BU WVU BU TTU | \$R \$S \$O \$S \$O \$JR \$SR \$SR \$SO \$SO \$JR \$SR \$SO \$SO \$JR \$SR \$SR \$SR \$JR \$SR \$JR \$SR \$JR \$SR \$SR \$SR \$SR \$SR \$SR \$SR \$SR \$SR \$S | 13 13 13 13 13 13 13 13 13 13 13 13 13 1 | 17 17 16 MADE 72 71 64 59 42 64 POS LB LB LB DB LB LB S NB DB | 21 24 27 ATT 72 71 64 59 42 66 SOLO 72 66 90 59 71 76 66 | 81.0 70.8 59.3 PCT. 100.0 100.0 100.0 97.0 AST 52 46 29 58 33 28 36 17 | 1.31 1.31 1.23 1.23 TOTAL 124 112 119 117 104 104 102 101 | 9.5 9.3 9.2 9.0 8.0 7.8 7.8 | 1.0 0.5 1.0 2.0 1.0 1.0 0.0 |
| 4. 6. PAT 1. 6. 1. 2. 3. 4. 5. 7. 8. 9. | Hunnicutt, Mike Bustin, Ryan Jones, Aaron KICKING Sharp, Quinn Jones, Aaron Cantele, A. Bustin, Ryan Oberkrom, Jaden Bitancurt, Tyle (LES Hager, Bryce Heeney, Ben Jefferson, Tony Klein, A.J. Lackey, Eddie Joseph, Karl Dixon, Ahmad Davis, Cody Brown, Arthur | KSU OU TTU BU TEAM OSU BU KSU TTU TCU WVU TEAM BU KU OU ISU BU WVU BU TTU KSU | \$R \$S \$O \$S \$O \$JR \$SR \$SR \$SO \$SO \$JR \$SR \$SR \$SO \$JR \$SR \$JR \$SR \$JR \$SR \$SR \$SR \$SR \$SR \$SR \$SR \$SR \$SR \$S | 13 13 13 13 13 13 13 13 13 13 13 13 13 1 | 17 17 16 MADE 72 71 64 59 42 64 POS LB LB LB LB DB LB LB LB S NB DB LB | 21 24 27 ATT 72 71 64 59 42 66 SOLO 72 66 90 59 71 76 66 84 65 | 81.0 70.8 59.3 PCT. 100.0 100.0 100.0 97.0 AST 52 46 29 58 33 28 36 17 35 | 1.31 1.31 1.23 1.23 TOTAL 124 112 119 117 104 102 101 100 | 9.5 9.3 9.2 9.0 8.0 8.0 7.8 7.7 | 1.0 0.5 1.0 2.0 1.0 1.0 0.0 |

__ 126 ______ **#FAMILY**



| SAC | KS | TEAM | CL | G | POS | SOLO | AST | TOTAL | AVG/G | |
|--------|-----------------|------|----|----|-----|-------|-----|-------|-------|------|
| 1. | Okafor, Alex | UT | SR | 13 | DE | 12 | 2 | 92 | 13.0 | 1.00 |
| 2. | Williams, M. | KSU | SR | 13 | DE | 10 | 1 | 74 | 10.5 | 0.8 |
| 3. | Fields, Devonte | TCU | FR | 13 | DE | 8 | 4 | 74 | 10.0 | 0.77 |
| 4. | Davis, Adam | KSU | SR | 13 | DE | 6 | 3 | 46 | 7.5 | 0.58 |
| 5. | Garvin, Terence | WVU | SR | 13 | LB | 6 | 0 | 39 | 6.0 | 0.46 |
| | McAllister, C. | BU | JR | 13 | DE | 6 | 0 | 34 | 6.0 | 0.46 |
| 7. | Bush, Dartwan | TTU | JR | 13 | DE | 5 | 1 | 37 | 5.5 | 0.42 |
| | Hyder, Kerry | TTU | JR | 13 | DE | 5 | 1 | 29 | 5.5 | 0.42 |
| 9. | Ndulue, Chuka | OU | SO | 13 | DE | 4 | 2 | 10 | 5.0 | 0.38 |
| 10. | Francis, Josh | WVU | SR | 13 | LB | 4 | 1 | 33 | 4.5 | 0.3 |
| TAC | KLES FOR LOSS | TEAM | CL | G | POS | SOLO | AST | TOTAL | AVG/G | |
| 1. | Fields, Devonte | TCU | FR | 13 | DE | 14 | 9 | 91 | 18.5 | 1.42 |
| 2. | Okafor, Alex | UT | SR | 13 | DE | 15 | 4 | 100 | 17.0 | 1.31 |
| 3. | Williams, M | .KSU | SR | 13 | DE | 15 | 1 | 89 | 15.5 | 1.19 |
| 4. | Francis, Josh | WVU | SR | 13 | LB | 14 | 2 | 53 | 15.0 | 1.15 |
| 5. | Hyder, Kerry | TTU | JR | 13 | DE | 12 | 4 | 47 | 14.0 | 1.08 |
| 6. | Davis, Adam | KSU | SR | 13 | DE | 9 | 6 | 55 | 12.0 | 0.92 |
| | Bush, Dartwan | TTU | JR | 13 | DE | 11 | 2 | 48 | 12.0 | 0.92 |
| 8. | Heeney, Ben | KU | SO | 12 | LB | 9 | 6 | 31 | 12.0 | 1.00 |
| 9. | Garvin, Terence | WVU | SR | 13 | LB | 10 | 3 | 56 | 11.5 | 0.88 |
| 10. | Lackey, Eddie | BU | JR | 13 | LB | 8 | 5 | 36 | 10.5 | 0.81 |
| FUN | IBLES FORCED | TEAM | CL | G | NUM | AVG/G | | | | |
| 1. | Givens, Durrell | ISU | SR | 12 | 4 | 0.33 | | | | |
| 2. | Davis, Adam | KSU | SR | 13 | 4 | 0.31 | | | | |
| | Okafor, Alex | UT | SR | 13 | 4 | 0.31 | | | | |
| 4. | Cook, Darwin | WVU | JR | 12 | 3 | 0.25 | | | | |
| 5. | Vaccaro, Kenny | UT | SR | 13 | 3 | 0.23 | | | | |
| | Joseph, Karl | WVU | FR | 13 | 3 | 0.23 | | | | |
| | Williams, M. | KSU | SR | 13 | 3 | 0.23 | | | | |
| FUN | IBLES RECOVERED | TEAM | CL | G | NUM | AVG/G | | | | |
| 1. | Givens, Durrell | ISU | SR | 12 | 6 | 0.50 | | | | |
| 2. | Williams, Josh | KU | SR | 12 | 3 | 0.25 | | | | |
| 3. | Maponga, S | .TCU | JR | 11 | 2 | 0.18 | | | | |
| | Zimmerman, Ty | KSU | JR | 11 | 2 | 0.18 | | | | |
| | | | | | | | | | | |

ALL-BIG 12 TEAMS

| COACHES' TEAMS | | | | | | | | | | |
|----------------|-----------------------------------|--------|-----------------------------------|--|--|--|--|--|--|--|
| | EAM OFFENSE | SECONE |) TEAM OFFENSE | | | | | | | |
| POS | PLAYER, SCHOOL CL | POS | PLAYER, SCHOOL CL | | | | | | | |
| QB | COLLIN KLEIN, KANSAS STATE*SR. | QB | Geno Smith, West VirginiaSr. | | | | | | | |
| RB | JOHN HUBERT, KANSAS STATEJR. | RB | James Sims, KansasJr. | | | | | | | |
| RB | Joseph Randle, Oklahoma StateJr. | RB | Damien Williams, OklahomaJr. | | | | | | | |
| FB | Trey Millard, OklahomaJr. | FB | Kye Staley, Oklahoma StateJr. | | | | | | | |
| WR | Terrance Williams, BaylorSr. | WR | CHRIS HARPER, KANSAS STATESR. | | | | | | | |
| WR | Tavon Austin, West VirginiaSr. | WR | Kenny Stills, OklahomaJr. | | | | | | | |
| WR | Stedman Bailey, West VirginiaJr. | WR | Darrin Moore, Texas TechSr. | | | | | | | |
| TE | TRAVIS TANNAHILL, KANSAS STATESR. | TE | Jace Amaro, Texas TechSo. | | | | | | | |
| 0L | CORNELIUS LUCAS, KANSAS STATEJR. | 0L | Tanner Hawkinson, KansasSr. | | | | | | | |
| 0L | Gabe Ikard, OklahomaJr. | 0L | Lane Johnson, OklahomaSr. | | | | | | | |
| 0L | Gabe Ikard, OklahomaSo. | 0L | Blaize Foltz, TCUSr. | | | | | | | |
| 0L | Lane Taylor, Oklahoma StateSr. | 0L | Trey Hopkins, TexasJr. | | | | | | | |
| 0L | LaAdrian Waddle, Texas TechSr. | 0L | Joe Madsen, West VirginiaSr. | | | | | | | |
| PK | Quinn Sharp, Oklahoma StateSr. | PK | ANTHONY CANTELE, KANSAS STATESR. | | | | | | | |
| KR/PR | Tavin Austin, West VirginiaSr. | KR/PR | Justin Gilbert, Oklahoma StateJr. | | | | | | | |
| | | | | | | | | | | |

| FIRST T | EAM DEFENSE | SECOND TE | AΝ |
|---------|---------------------------------------|-----------|-----|
| POS | PLAYER, SCHOOL CL | POS PL | Δ١ |
| DL | MESHAK WILLIAMS, KANSAS STATE***SR. | DL AD | IAC |
| DL | Jake McDonough/Alex Okafor, ISU/UTSr. | DL VA | ۱I |
| DI | Calvin Barnett Oklahoma State Ir | DI Da | avi |

| JL | Jake McDonough/Alex Okator, ISU/U1Sr. | UL |
|----|---------------------------------------|----|
| DL | Calvin Barnett, Oklahoma StateJr. | DL |
| DL | Devonte Fields, TCUFr. | DL |
| DL | Stansly Mapong, TCUJr. | DL |
| LB | ARTHUR BROWN, KANSAS STATE**SR. | LB |
| LB | A.J. Klein, Iowa StateSr. | LB |
| LB | Jake Knott, Iowa StateSr. | LB |
| DB | TY ZIMMERMAN, KANSAS STATEJR. | DB |
| DB | Aaron Colvin, OklahomaJr. | DB |
| DB | Tony Jefferson, OklahomaJr. | DB |
| DB | Jason Verrett, TCUJr. | DB |
| DB | Kenny Vaccaro, TexasSr. | DB |
| P | Quinn Sharp, Oklahoma StateSr. | Р |
| | | |

| SECOND | TEAM DEFENSE | |
|--------|---------------------------------------|------|
| POS | PLAYER, SCHOOL | CL |
| DL | ADAM DAVIS, KANSAS STATE | .SR. |
| DL | VAI LUTUI, KANSAS STATE | .SR. |
| DL | David King, Oklahoma | .Sr. |
| DL | Chucky Hunter, TCU | So. |
| DL | Kerry Hyder, Texas Tech | Jr. |
| LB | Bryce Hager, Baylor | So. |
| LB | Ben Heeney, Kansas | So. |
| LB | Kenny Cain, TCU | .Sr. |
| DB | Cody Davis/D.J. Johnson, Texas Tech . | .Sr. |
| DB | Durrell Givens, Iowa State | .Sr. |
| DB | Sam Carter, TCU | So. |
| DB | Bradley McDougald, Kansas | .Sr. |
| DB | Demontre Hurst , Oklahoma | .Sr. |
| Р | Kirby Van Der Kamp, Iowa State | Jr. |
| | | |

COACH OF THE YEAR: BILL SNYDER, KANSAS STATE OFFENSIVE PLAYER OF THE YEAR: COLLIN KLEIN, KANSAS STATE DEFENSIVE PLAYERS OF THE YEAR: ARTHUR BROWN, KANSAS STATE * Big 12 Defensive Lineman of the Year

ASSOCIATED PRESS TEAMS

| FIRST TE | AM OFFENSE | SECOND | TEAM OFFENSE | |
|----------|-----------------------------------|--------|---------------------------------|------|
| POS | PLAYER, SCHOOL CL | POS | PLAYER, SCHOOL | CL |
| QB | COLLIN KLEIN, KANSAS STATESR. | QB | Landry Jones/Geno Smith, OU/WVU | Sr. |
| RB | Joseph Randle, Oklahoma StateJr. | RB | James Sims, Kansas | Jr. |
| WR | Stedman Bailey, West VirginiaJr. | WR | Tavon Austin, West Virginia | Sr. |
| WR | Josh Stewart, Oklahoma StateSo. | WR | Darrin Moore, Texas Tech | Sr. |
| WR | Terrance Williams, BaylorSr. | WR | Kenny Stills/Eric Ward, OU/TT | Jr. |
| TE | TRAVIS TANNAHILL, KANSAS STATESR. | TE | Trey Millard, Oklahoma | Jr. |
| 0L | B.J. FINNEY, KANSAS STATESO. | 0L | CORNELIUS LUCAS, KANSAS STATE | JR. |
| 0L | Gabe Ikard, OklahomaJr. | 0L | Joe Madsen, West Virginia | Sr. |
| 0L | Cyril Richardson, BaylorJr. | 0L | Blaize Foltz, TCU | Sr. |
| 0L | Lane Taylor, Oklahoma StateSr. | 0L | Tanner Hawkinson, Kansas | Sr. |
| 0L | LaAdrian Waddle, Texas TechSr. | 0L | Ivory Wade, Baylor | Sr. |
| AP | Tavon Austin, West Virginia,Sr. | AP | TYLER LOCKETT, KANSAS STATE | .SO. |
| PK | Quinn Sharp, Oklahoma StateSr. | PK | ANTHONY CANTELE, KANSAS STATE | Sr. |
| | | | | |

FIRST TEAM DEFENSE


| FIRST TE | AM DEFENSE | | SECOND TEAM DEFENSE | | |
|----------|-------------------------------|------|---------------------|--------------------------------|-----|
| POS | PLAYER, SCHOOL | CL | POS | PLAYER, SCHOOL | CL |
| DL | MESHAK WILLIAMS, KANSAS STATE | Sr. | DL | ADAM DAVIS, KANSAS STATE | SR. |
| DL | Devonte Fields, TCU | .Fr. | DL | Calvin Barnett, Oklahoma State | Jr. |
| DL | Kerry Hyder, Texas Tech | Jr. | DL | Dartwan Bush, Texas Tech | Jr. |
| DL | Alex Okafor, Texas | Sr. | DL | Stansly Maponga, TCU | Jr. |
| LB | ARTHUR BROWN, KANSAS STATE | SR. | LB | Bryce Hager, Baylor | So. |
| LB | Kenny Cain, TCU | Sr. | LB | Ben Heeney, Kansas | So. |
| LB | A.J. Klein, Iowa State | Sr. | LB | Eddie Lackey, Baylor | Jr. |
| LB | Jake Knott, Iowa State | Sr. | LB | Shaun Lewis, Oklahoma State | Jr. |
| DB | TY ZIMMERMAN, KANSAS STATE | JR. | DB | NIGEL MALONE, KANSAS STATE | SR. |
| DB | Aaron Colvin, Oklahoma | Jr. | DB | Sam Carter, TCU | So. |
| DB | Tony Jefferson, Oklahoma | Jr. | DB | Durrell Givens, Iowa State | Sr. |
| DB | Jason Verrett, TCU | Jr. | DB | Kenny Vaccaro, Texas | Sr. |
| P | Quinn Sharp, Oklahoma State | Sr. | Р | Alex King, Texas | Sr. |

COACH OF THE YEAR: BILL SNYDER, KANSAS STATE
OFFENSIVE PLAYER OF THE YEAR: COLLIN KLEIN, KANSAS STATE **DEFENSIVE PLAYER OF THE YEAR:** Devonte Fields, TCU



TEAM RECORDS

| | st Attempts | 70 |
|--|--|--|
| | 9 | |
| | on | |
| | | 041 (1373 - 11 gaille: |
| Few | est Attempts | |
| | 9 | 13. vs. Colorado. 10/2/5 |
| | on | |
| | | |
| Mos | st Yards | |
| Gamo | | 439, vs. Drake, 11/6/5 |
| | on | |
| | | 2,835 (2001 - 11 game: |
| Fον | est Yards | |
| | 9 | 02 vo Kontuolov 0/10/7 |
| | on | |
| oouo | · · · · · · · · · · · · · · · · · · · | |
| Mos | st Touchdowns | |
| Gamo | 9 | |
| | | |
| | | 7, at Kansas, 11/2/200 |
| Seas | on | 53 (2002 - 13 games |
| Ea | est Touchdowns | |
| | | 4/1000 10 |
| Seas | on | 4 (1962 - 10 game |
| Mo | st Yards Per Carry | |
| | St Tatus I G1 Gaily On | F 07 (0000 C00 /0 000 |
| | JII | |
| | | 4.03 (1333 - 403/ 2,27 |
| Mn | st Yards Per Game | |
| | on | 26/L1 (2002 - 13 game |
| | VII | |
| | | |
| Eou | lost Vards Dar Cama | |
| | vest Yards Per Game | EC 2/1007 10 games |
| | vest Yards Per Game | 56.3 (1967 - 10 games |
| Seas | DN | 56.3 (1967 - 10 games |
| Seas Tea | | - |
| Seas Tea | m Single-Game Highs | Yd: |
| Seas Tea Rk. | on m Single-Game Highs Game | Yd :430 |
| Seas Tea Rk. | m Single-Game Highs Game vs. Drake, 11/6/54 vs. Drake, 9/19/53 vs. Bowling Green, 9/27/97 | Yd : 433 433 434 425 |
| Tea Rk. 1. 2. 3. | m Single-Game Highs Game vs. Drake, 11/6/54 vs. Drake, 9/19/53 vs. Bowling Green, 9/27/97 vs. Baker, 9/16/50 | Yd : 433 433 434 425 425 425 425 425 425 425 425 425 42 |
| Tea Rk. 1. 2. 3. | m Single-Game Highs Game vs. Drake, 11/6/54 vs. Drake, 9/19/53 vs. Bowling Green, 9/27/97 vs. Baker, 9/16/50. vs. Nebraska, 11/16/2002 | Yd: 438 438 428 429 411 |
| Tea Rk. 1. 2. 3. 5. 6. | m Single-Game Highs Game vs. Drake, 11/6/54 vs. Drake, 9/19/53 vs. Bowling Green, 9/27/97 vs. Baker, 9/16/50 vs. Nebraska, 11/16/2002 vs. Missouri, 11/16/57 | Yd: |
| Tea Rk. 1. 2. 3. 5. 6. 7. | m Single-Game Highs Game vs. Drake, 11/6/54 vs. Drake, 9/19/53 vs. Bowling Green, 9/27/97 vs. Baker, 9/16/50 vs. Nebraska, 11/16/2002 vs. Missouri, 11/16/57 vs. Colorado, 10/17/53 | Yd: 438 438 429 429 411 411 370 |
| Tea Rk. 1. 2. 3. 5. 6. | m Single-Game Highs Game vs. Drake, 11/6/54 vs. Drake, 9/19/53 vs. Bowling Green, 9/27/97 vs. Baker, 9/16/50 vs. Nebraska, 11/16/2002 vs. Missouri, 11/16/57 vs. Colorado, 10/17/53 at North Texas, 11/27/2010 | Yd: 438 438 429 429 419 410 377 |
| Tea Rk. 1. 2. 3. 5. 6. 7. 8. | m Single-Game Highs Game vs. Drake, 11/6/54 vs. Drake, 9/19/53 vs. Bowling Green, 9/27/97 vs. Baker, 9/16/50 vs. Nebraska, 11/16/2002 vs. Missouri, 11/16/57 vs. Colorado, 10/17/53 at North Texas, 11/27/2010 vs. Kansas, 10/28/95 | Yd 43: 43: 42: 42: 41: 41: 37: 37: 37: |
| Tea Rk. 1. 2. 3. 5. 6. 7. 8. | m Single-Game Highs Game vs. Drake, 11/6/54 vs. Drake, 9/19/53 vs. Bowling Green, 9/27/97 vs. Baker, 9/16/50. vs. Nebraska, 11/16/2002 vs. Missouri, 11/16/57 vs. Colorado, 10/17/53 at North Texas, 11/27/2010. vs. Kansas, 10/28/95 vs. South Dakota, 9/12/81. | Yd 43: 43: 42: 42: 41: 41: 37: 37: 37: |
| Tea Rk. 1. 2. 3. 5. 6. 7. 8. | m Single-Game Highs Game vs. Drake, 11/6/54 vs. Drake, 9/19/53 vs. Bowling Green, 9/27/97 vs. Baker, 9/16/50. vs. Nebraska, 11/16/2002 vs. Missouri, 11/16/57 vs. Colorado, 10/17/53 at North Texas, 11/27/2010. vs. Kansas, 10/28/95 vs. South Dakota, 9/12/81. | Yd 43: 43: 42: 42: 41: 41: 37: 37: 37: |
| Tea Rk. 1. 2. 3. 5. 6. 7. 8. 10. | m Single-Game Highs Game vs. Drake, 11/6/54 vs. Drake, 9/19/53 vs. Bowling Green, 9/27/97 vs. Baker, 9/16/50 vs. Nebraska, 11/16/2002 vs. Missouri, 11/16/57 vs. Colorado, 10/17/53 at North Texas, 11/27/2010 vs. Kansas, 10/28/95 vs. South Dakota, 9/12/81 m Single-Season Highs | Yd 43: 43: 42: 42: 41: 41: 37: 37: 37: |
| Tea Rk. 1. 2. 3. 5. 6. 7. 8. 10. | m Single-Game Highs Game vs. Drake, 11/6/54 vs. Drake, 9/19/53 vs. Bowling Green, 9/27/97 vs. Baker, 9/16/50 vs. Nebraska, 11/16/2002 vs. Missouri, 11/16/57 vs. Colorado, 10/17/53 at North Texas, 11/27/2010 vs. Kansas, 10/28/95 vs. South Dakota, 9/12/81 m Single-Season Highs | Yd: 438 438 429 429 411 411 370 373 373 |
| Tea Rk. 1. 2. 3. 5. 6. 7. 8. 10. Tea Atter 1. 2. 2. | m Single-Game Highs Game vs. Drake, 11/6/54 vs. Drake, 9/19/53 vs. Bowling Green, 9/27/97 vs. Baker, 9/16/50 vs. Nebraska, 11/16/2002 vs. Missouri, 11/16/57 vs. Colorado, 10/17/53 at North Texas, 11/27/2010 vs. Kansas, 10/28/95 vs. South Dakota, 9/12/81 m Single-Season Highs npts 2003 2002 | Yd: 433 434 429 429 411 411 376 373 373 366 |
| Tea Rk. 1. 2. 3. 5. 6. 7. 8. 10. Tea Atter 1. 2. 3. | m Single-Game Highs Game vs. Drake, 11/6/54 vs. Drake, 9/19/53 vs. Bowling Green, 9/27/97 vs. Baker, 9/16/50 vs. Nebraska, 11/16/2002 vs. Missouri, 11/16/57 vs. Colorado, 10/17/53 art North Exas, 11/27/2010 vs. Kansas, 10/28/95 vs. South Dakota, 9/12/81 m Single-Season Highs npts 2003 2002 1973 | Yd. 438 439 429 429 411 411 377 373 366 688 688 |
| Tea Rk. 1. 2. 3. 5. 6. 7. 8. 10. Tea Atter 1. 2. 2. | m Single-Game Highs Game vs. Drake, 11/6/54 vs. Drake, 9/19/53 vs. Bowling Green, 9/27/97 vs. Baker, 9/16/50 vs. Nebraska, 11/16/2002 vs. Missouri, 11/16/57 vs. Colorado, 10/17/53 at North Texas, 11/27/2010 vs. Kansas, 10/28/95 vs. South Dakota, 9/12/81 m Single-Season Highs npts 2003 2002 1973 2011 | Yd: 438 438 439 429 429 411 411 370 373 373 366 688 688 655 644 |
| Tea Rk. 1. 2. 3. 5. 6. 7. 8. 10. Tea Atter 1. 2. 3. 4. | m Single-Game Highs Game vs. Drake, 11/6/54 vs. Drake, 9/19/53 vs. Bowling Green, 9/27/97 vs. Baker, 9/16/50. vs. Nebraska, 11/16/2002. vs. Missouri, 11/16/57 vs. Colorado, 10/17/53 at North Texas, 11/27/2010. vs. Kansas, 10/28/95 vs. South Dakota, 9/12/81. m Single-Season Highs npts 2003 2002 1973 2011 2001 | Yd: 438 438 429 429 411 411 411 370 373 373 688 688 688 668 669 690 600 |
| Tea Rk. 1. 2. 3. 5. 6. 7. 8. 10. Tea Atter 1. 2. 3. 4. 6. | m Single-Game Highs Game vs. Drake, 11/6/54 vs. Drake, 9/19/53 vs. Bowling Green, 9/27/97 vs. Baker, 9/16/50. vs. Nebraska, 11/16/2002 vs. Missouri, 11/16/57 vs. Colorado, 10/17/53 at North Texas, 11/27/2010. vs. Kansas, 10/28/95 vs. South Dakota, 9/12/81. m Single-Season Highs npts 2003 2002 1973 2011 2001 2000 | Yd: 438 438 439 429 411 411 370 373 373 368 688 655 640 600 |
| Tea Rk. 1. 2. 3. 5. 6. 7. 8. 10. Tea Atter 1. 2. 3. 4. 6. 7. | m Single-Game Highs Game vs. Drake, 11/6/54 vs. Drake, 9/19/53 vs. Bowling Green, 9/27/97 vs. Baker, 9/16/50. vs. Nebraska, 11/16/2002 vs. Missouri, 11/16/57 vs. Colorado, 10/17/53 at North Texas, 11/27/2010 vs. Kansas, 10/28/95 vs. South Dakota, 9/12/81 m Single-Season Highs npts 2003 2002 1973 2011 2001 2000 1974 | Yd: 438 438 439 429 411 411 376 373 373 366 688 689 655 640 600 600 599 |
| Tea Rk. 1. 2. 3. 5. 6. 7. 8. 10. Tea Atter 1. 2. 3. 4. 6. | m Single-Game Highs Game vs. Drake, 11/6/54 vs. Drake, 9/19/53 vs. Bowling Green, 9/27/97 vs. Baker, 9/16/50. vs. Nebraska, 11/16/2002 vs. Missouri, 11/16/57 vs. Colorado, 10/17/53 at North Texas, 11/27/2010. vs. Kansas, 10/28/95 vs. South Dakota, 9/12/81. m Single-Season Highs npts 2003 2002 1973 2011 2001 2000 | Yd. 438 439 439 429 429 411 411 377 373 366 688 688 655 664 600 600 599 588 |
| Tea Rk. 1. 2. 3. 5. 6. 7. 8. 10. Tea Atter 1. 2. 3. 4. 6. 7. 8. | m Single-Game Highs Game vs. Drake, 11/6/54 vs. Drake, 9/19/53 vs. Bowling Green, 9/27/97 vs. Baker, 9/16/50 vs. Nebraska, 11/16/2002 vs. Missouri, 11/16/57 vs. Colorado, 10/17/53 art North Exas, 11/27/2010 vs. Kansas, 10/28/95 vs. South Dakota, 9/12/81 m Single-Season Highs npts 2003 2002 1973 2011 2000 1974 1982 | Yd 43 43 43 42 42 42 41 41 41 37 37 37 36 68 68 65 65 65 65 57 57 |
| Tea Rk. 1. 2. 3. 5. 6. 7. 8. 10. Tea Atter 1. 2. 3. 4. 6. 7. 8. 9. 10. | m Single-Game Highs Game vs. Drake, 11/6/54 vs. Drake, 9/19/53 vs. Bowling Green, 9/27/97 vs. Baker, 9/16/50. vs. Nebraska, 11/16/2002 vs. Missouri, 11/16/57 vs. Colorado, 10/17/53 at North Texas, 11/27/2010 vs. Kansas, 10/28/95 vs. South Dakota, 9/12/81 m Single-Season Highs npts 2003 2002 1973 2011 2000 1974 1982 1997 | Yd 43 43 43 42 42 42 41 41 41 37 37 37 36 68 68 65 65 65 65 57 57 |
| Tea Rk. 1. 2. 3. 5. 6. 7. 8. 10. Tea Atter 1. 2. 3. 4. 6. 7. 8. 9. 10. Yards | m Single-Game Highs Game vs. Drake, 11/6/54 vs. Drake, 9/19/53 vs. Bowling Green, 9/27/97 vs. Baker, 9/16/50. vs. Nebraska, 11/16/2002 vs. Missouri, 11/16/57 vs. Colorado, 10/17/53 at North Texas, 11/27/2010 vs. Kansas, 10/28/95 vs. South Dakota, 9/12/81 m Single-Season Highs npts 2003 2002 1973 2001 2001 2000 1974 1982 1957 | \text{Yd} \\ 43\\ 43\\ 42\\ 42\\ 41\\ 37\\ 37\\ 37\\ 36\\ 68\\ 65\\ 60\\ 60\\ 60\\ 59\\ 57\\ 57\\ 57\\ 57\\ \\ 57\\ \\ \\ \\ \\ \\ \\ \\ \\ \\ \\ \\ \\ |
| Tea Rk. 1. 2. 3. 5. 6. 7. 8. 10. Tea Atter 1. 2. 3. 4. 6. 7. 8. 9. 10. Yards 1. | m Single-Game Highs Game vs. Drake, 11/6/54 vs. Drake, 9/19/53 vs. Bowling Green, 9/27/97 vs. Baker, 9/16/50. vs. Nebraska, 11/16/2002 vs. Missouri, 11/16/57 vs. Colorado, 10/17/53 art North Fexas, 11/27/2010 vs. Kansas, 10/28/95 vs. South Dakota, 9/12/81 m Single-Season Highs npts 2003 2002 1973 2011 2001 22000 1974 1982 1957 1998 | Yd 43 43 43 42 42 41 41 41 41 37/ 37 36 68 68 65 65 59 58 57 57 57 |
| Tea Rk. 1. 2. 3. 5. 6. 7. 8. 10. Tea Atter 1. 2. 3. 4. 6. 7. 8. 9. 10. Yards 1. 2. Yards 1. 2. | m Single-Game Highs Game vs. Drake, 11/6/54 vs. Drake, 9/19/53 vs. Bowling Green, 9/27/97 vs. Baker, 9/16/50 vs. Nebraska, 11/16/2002 vs. Missouri, 11/16/57 vs. Colorado, 10/17/53 art North Texas, 11/27/2010. vs. Kansas, 10/28/95 vs. South Dakota, 9/12/81 m Single-Season Highs npts 2003 2002 1973 2011 2001 2000 1974 1982 1957 1998 | \frac{\fir}}}{\firac{\frac{\frac{\frac{\frac{\frac{\fir\fir}{\fir\f{\fi} |
| Tea Rk. 1. 2. 3. 5. 6. 7. 8. 10. Tea Atter 1. 2. 3. 4. 6. 7. 8. 9. 10. Yards 1. 2. 3. 3. | m Single-Game Highs Game vs. Drake, 11/6/54 vs. Drake, 9/19/53 vs. Bowling Green, 9/27/97 vs. Baker, 9/16/50 vs. Nebraska, 11/16/2002 vs. Missouri, 11/16/57 vs. Colorado, 10/17/53 at North Texas, 11/27/2010 vs. Kansas, 10/28/95 vs. South Dakota, 9/12/81 m Single-Season Highs npts 2003 2002 1973 2011 2001 1982 1957 1998 3 2002 2003 2001 | \text{Vd} \ 43\\ 43\\ 43\\ 43\\ 42\\ 42\\ 41\\ 41\\ 41\\ 37\\ 37\\ 37\\ 37\\ 36\\ 68\\ 65\\ 65\\ 65\\ 60\\ 60\\ 60\\ 59\\ 57\\ 57\\ 57\\ 3,43\\ 3,42\\ 2,83\\ 2,83\\ |
| Tea Rk. 1. 2. 3. 5. 6. 7. 8. 10. Tea Atter 1. 2. 3. 4. 6. 7. 8. 9. 10. Yards 1. 2. 3. 4. 4. 4. 4. 4. 4. 4. 4. 4. 4. 4. 4. 4. | m Single-Game Highs Game vs. Drake, 11/6/54 vs. Drake, 9/19/53 vs. Bowling Green, 9/27/97 vs. Baker, 9/16/50. vs. Nebraska, 11/16/2002. vs. Missouri, 11/16/57 vs. Colorado, 10/17/53 at North Texas, 11/27/2010 vs. Kansas, 10/28/95 vs. South Dakota, 9/12/81. m Single-Season Highs npts 2003 2002 1973 2011 2000 1974 1982 1957 1998 | \text{Yd} \ 43\\ 43\\ 43\\ 42\\ 41\\ 41\\ 37\\ 37\\ 37\\ 37\\ 37\\ 36\\ 68\\ 65\\ 65\\ 60\\ 60\\ 59\\ 57\\ 57\\ 57\\ 3,43\\ 3,42\\ 2,83\\ 2,69\\ 2,69\\ |
| Tea Rk. 1. 2. 3. 5. 6. 7. 8. 10. Tea Atter 1. 2. 3. 4. 6. 7. 8. 9. 10. Yards 1. 2. 3. 4. 5. | m Single-Game Highs Game vs. Drake, 11/6/54 vs. Drake, 9/19/53 vs. Bowling Green, 9/27/97 vs. Baker, 9/16/50. vs. Nebraska, 11/16/2002 vs. Missouri, 11/16/57 vs. Colorado, 10/17/53 at North Texas, 11/27/2010 vs. Kansas, 10/28/95 vs. South Dakota, 9/12/81 m Single-Season Highs npts 2003 2002 1973 2011 2001 2000 1974 1982 1957 1998 | \text{Yd:} 438 438 438 428 429 429 419 411 370 373 373 360 688 651 690 600 600 600 598 588 579 577 577 3,433 3,428 2,899 2,599 |
| Tea Rk. 1. 2. 3. 5. 6. 7. 8. 10. Tea Atter 1. 2. 3. 4. 6. 7. 8. 9. 10. Yards 1. 2. 3. 4. 4. 4. 4. 4. 4. 4. 4. 4. 4. 4. 4. 4. | m Single-Game Highs Game vs. Drake, 11/6/54 vs. Drake, 9/19/53 vs. Bowling Green, 9/27/97 vs. Baker, 9/16/50. vs. Nebraska, 11/16/2002. vs. Missouri, 11/16/57 vs. Colorado, 10/17/53 at North Texas, 11/27/2010 vs. Kansas, 10/28/95 vs. South Dakota, 9/12/81. m Single-Season Highs npts 2003 2002 1973 2011 2000 1974 1982 1957 1998 | Yd. 43 43 43 42 42 42 41 41 41 41 37 37 36 65 65 65 64 60 60 60 60 59 58 58 57 57 57 57 2,57 2,57 2,57 2,57 |
| Tea Rk. 1. 2. 3. 5. 6. 7. 8. 9. 10. Yards 1. 2. 3. 4. 5. 6. 6. 6. 6. 6. 6. 6. 6. 6. 6. 6. 6. 6. | m Single-Game Highs Game vs. Drake, 11/6/54 vs. Drake, 9/19/53 vs. Bowling Green, 9/27/97 vs. Baker, 9/16/50. vs. Nebraska, 11/16/2002 vs. Missouri, 11/16/57 vs. Colorado, 10/17/53 art North Evas, 11/27/2010 vs. Kansas, 10/28/95 vs. South Dakota, 9/12/81. m Single-Season Highs npts 2003 2002 1973 2011 2000 1974 1982 1957 1998 3 2002 2003 2001 2001 2000 2001 2001 20 | Yd: 43 43 43 43 42 42 42 41 41 41 41 37 37 37 36 68 68 68 65 64 60 60 60 60 60 59 58 58 57 57 57 57 2,2,52 |
| Tea Rk. 1. 2. 3. 5. 6. 7. 8. 9. 10. Yards 1. 2. 3. 4. 6. 7. 8. 9. 10. Yards 1. 2. 3. 4. 6. 7. 6. 7. 6. 7. 6. 7. | m Single-Game Highs Game vs. Drake, 11/6/54 vs. Drake, 9/19/53 vs. Bowling Green, 9/27/97 vs. Baker, 9/16/50 vs. Nebraska, 11/16/2002 vs. Missouri, 11/16/57 vs. Colorado, 10/17/53 art North Texas, 11/27/2010. vs. Kansas, 10/28/95 vs. South Dakota, 9/12/81 m Single-Season Highs npts 2003 2000 1973 2011 2001 2000 1974 1982 1957 1998 2002 2003 2001 1998 2002 2003 2001 1998 2000 2011 2000 2012 | Yd: 438 438 439 429 421 411 411 411 370 373 373 366 688 688 689 689 599 588 577 577 577 577 2,59 |



| 4 | 0000 |
|---|--|
| 1. | 2002 |
| 2. | 2001 |
| 3. | 2003 |
| 4. | 1953 |
| 5. | 1954 |
| 6. | 1957 |
| 7. | 1998 |
| 8. | 1973222. |
| 9. | 1997 |
| 10. | 1949 |
| 4 | 0000 |
| | |
| 1. | |
| 1. 2. | 20124 |
| Δ. | 2012 |
| 2. | 2012 4 2000 4 1998 4 |
| Δ. | 2012 4 2000 4 1998 4 2010 4 |
| 2. | 2012 4 2000 4 1998 4 2010 4 2003 4 |
| 2. | 2012 4 2000 4 1998 4 2010 4 2003 4 2011 3 |
| 2.5.7. | 2012 4 2000 4 1998 4 2010 4 2003 4 2011 3 2001 3 |
| 2.5.7.9. | 2012 4 2000 4 1998 4 2010 4 2003 4 2011 3 2001 3 1999 3 |
| 2.5.7. | 2012 4 2000 4 1998 4 2010 4 2003 4 2011 3 2001 3 |

INDIVIDUAL RECORDS

Most Attempts

Game Season

Most Yards by Junior

| 041001 | |
|--------------------|---|
| Most Yards | |
| Game292, | Darren Sproles vs. Louisiana-Lafayette, 9/18/2004 |
| Season | |
| Career | 4,979, Darren Sproles (2001-04) |
| | |
| Most Yards by Qua | rterback |
| Game | 228, Ell Roberson vs. Nebraska, 11/16/2002 |
| Season | 1,141, Collin Klein (2011) |
| Career | 2,818, Ell Roberson (2000-03) |
| | |
| Most Yards by Seni | or |
| Game292, | Darren Sproles vs. Louisiana-Lafayette, 9/18/2004 |
| Season | |

.....43, Darren Sproles, vs. Missouri, 11/22/2003317, Collin Klein (2011)

| Season | |
|-------------------------|--|
| Most Yards by Sophomore | |
| Game | |

| Most Yards | by | Freshman |
|------------|----|----------|
|------------|----|----------|

| Game1 | 169, Parrish Fisher vs. North Texas, 9/24/2005 | |
|--------|--|--|
| Season | 609, Leon Patton (2006) | |

Most Yards by True Freshman

| Game | 151, Leon Patton | vs. Oklahoma S | State, 10/7/200 |
|--------|------------------|----------------|-----------------|
| Season | | 609, Le | on Patton (2006 |

Most Touchdowns

| Game | 5, Collin Klein vs. Texas A&M, 11/12/2011 |
|--------|---|
| | |
| Season | 27, Collin Klein (2011) |
| Career | 56, Collin Klein (2010-12) |

Highest Average Per Carry

| Game (min. 10 attempts) | 15.70, Corky Taylor vs. Wyoming |
|----------------------------|---------------------------------|
| | 9/25/54 (12 for 188 yards) |
| Season (min. 100 attempts) | 6.5, Darren Sproles (2003) |
| | (306 for 1,986 yards) |
| Career (min. 200 attempts) | 6.1, Darren Sproles (2001-04) |
| - | (815 for 4 979 yards) |

Highest Average Per Game

| Season | | 2003 |
|--------|---------------------------|--------|
| Career | 114.0. Daniel Thomas (200 | 19-10) |

Most 100-Yard Games

| 3E43UII | 10, Darrell Spruies (2002) |
|---------|------------------------------|
| Career | 24, Darren Sproles (2001-04) |
| | 12, Daniel Thomas (2009-10) |
| | 10, Collin Klein (2010-12) |
| | |
| | 10 LL Cmith (1001 04) |

Most 100-Yard Games by a Quarterback

| Season | |
|--------|----------------------------|
| Career | 10, Collin Klein (2010-12) |


Most Consecutive 100-Yard Games

| Season | 9, Darren | Sproles | (ZUUZ) |
|--------|--------------|-----------|---------|
| Career | 10, | Darren | Sproles |
| (Last | nine of 2002 | , first o | f 2003) |

Season 100-Yard Rushing Games

| Rk | Player, Year | No. |
|----|----------------------|-----|
| 1. | Darren Sproles, 2002 | 10 |
| 2. | Darren Sproles, 2003 | 9 |
| 3. | Daniel Thomas, 2010 | 7 |
| | Josh Scobey, 2001 | 7 |
| 5. | J.J. Smith, 1994 | 6 |
| | Isaac Jackson, 1973 | 6 |
| 7. | Collin Klein, 2011 | 5 |





| Darren Sproles, 2004 | 5 |
|-----------------------|---|
| Eric Hickson, 1998 | 5 |
| Cornelius Davis, 1966 | 5 |
| James Johnson, 2007 | 5 |
| Daniel Thomas, 2009 | |
| | |

Career 100-Yard Rushing Games

| Rk | Player, Years | No. |
|----|--------------------------------|-----|
| 1. | Darren Sproles, 2001-04 | 24 |
| 2. | Daniel Thomas, 2009-10 | 12 |
| 3. | Collin Klein, 2010-12 | 10 |
| 4. | Eric Hickson, 1994-95, 1997-98 | 10 |
| | J.J. Smith, 1991-94 | 10 |
| 6. | Josh Scobey, 2000-01 | 9 |
| 7. | Ell Roberson, 2000-03 | 8 |
| | Isaac Jackson, 1971-73 | 8 |
| 9. | John Hubert, 2011-12 | 7 |
| | Mike Lawrence, 1994-97 | 7 |
| | Eric Gallon, 1989-92 | 7 |
| | James Johnson, 2006-07 | 7 |

Fastest To 1,000 Yards in a Season

| Rk | Player, Year No | 0. | Gms |
|-----|-------------------------|----|-----|
| 1. | Darren Sproles, 200215 | 9 | 10 |
| | James Johnson, 200715 | 9 | 11 |
| 3. | Darren Sproles, 2003 | 2 | 10 |
| 4. | Daniel Thomas, 200919 | 2 | 10 |
| | Isaac Jackson, 197319 | 12 | 10 |
| 6. | Darren Sproles, 200419 | 15 | 9 |
| 7. | Ell Roberson, 2002 | 6 | 12 |
| 8. | Daniel Thomas, 2010 | 17 | 9 |
| 9. | Josh Scobey, 200119 | 19 | 10 |
| 10. | Cornelius Davis, 196620 | 13 | 10 |

CAREER 1,000-YARD RUSHERS

| Rk | Player, Years | Att | Yds |
|-----|-------------------------------|-----|-------|
| 1. | Darren Sproles, 2001-048 | 15 | 4,979 |
| 2. | Daniel Thomas, 2009-105 | 45 | 2,850 |
| 3. | Ell Roberson, 2000-036 | 04 | 2,818 |
| 4. | Eric Hickson, 1994-95, 97-985 | 07 | 2,537 |
| 5. | Collin Klein, 2009-126 | 01 | 2,485 |
| 6. | Mike Lawrence, 1994-974 | 92 | 2,265 |
| 7. | J.J. Smith, 1991-944 | 91 | 2,210 |
| 8. | Isaac Jackson, 1971-734 | 92 | 2,182 |
| 9. | Josh Scobey, 2000-014 | .09 | 1,981 |
| 10. | Eric Gallon, 1989-924 | 47 | 1,960 |
| 11. | John Hubert, 2010-124 | 01 | 1,945 |
| 12. | Cornelius Davis, 1966-685 | 06 | 1,873 |
| 13. | Tony Jordan, 1984-874 | 27 | 1,593 |

| 14. | L.J. Brown, 1978-8037 | 5 1,580 |
|-----|-----------------------------|---------|
| 15. | James Johnson, 2006-0727 | 2 1,509 |
| 16. | Roosevelt Duncan, 1976-7936 | 4 1,434 |
| 17. | Bill Butler, 1969-7135 | 0 1,400 |
| 18. | Michael Bishop, 1997-9832 | 4 1,314 |
| 19. | Don Calhoun, 1971-7329 | 0 1,300 |
| 20. | Mack Green, 1977-7830 | 5 1,268 |
| 21. | Corky Taylor, 1951-5419 | 1 1,212 |
| 22. | Marlon Charles, 1995-98 | 5 1,133 |
| 23. | Ralph Pfeifer, 1955-5724 | 3 1,016 |
| 24. | Todd Moody, 1983-8625 | 9 1,014 |
| 25. | Pat Jackson, 1989-9027 | 0 1,001 |
| | | |

ANNUAL RUSHING LEADERS

| Year | Player Att | Yds | Avg |
|------|--------------------|-------|-----|
| 1950 | Ted Maupin96 | 321 | 3. |
| 1951 | Ted Maupin56 | 300 | 5. |
| 1952 | Veryl Switzer54 | 201 | 3. |
| 1953 | Veryl Switzer95 | 558 | 5. |
| 1954 | Corky Taylor72 | 529 | 7. |
| 1955 | Doug Roether74 | 272 | 3. |
| 1956 | Keith Wilson103 | 341 | 3. |
| 1957 | Ralph Pfeifer115 | 468 | 4. |
| 1958 | Max Falk74 | 295 | 4. |
| 1959 | Dale Evans70 | 245 | 3. |
| 1960 | Jack Richardson38 | 219 | 5. |
| 1961 | Joel Searles73 | 252 | 3. |
| 1962 | Willis Crenshaw88 | 331 | 3. |
| 1963 | Ron Barlow58 | 293 | 5. |
| 1964 | Jerry Condit122 | 450 | 3. |
| 1965 | Henry Howard84 | 279 | 3. |
| 1966 | Cornelius Davis210 | 1,028 | 4. |
| 1967 | Cornelius Davis210 | 628 | 3. |
| 1968 | Larry Brown111 | 402 | 3. |
| 1969 | Mack Herron127 | 506 | 3. |
| 1970 | Bill Butler127 | 497 | 3. |
| 1971 | Bill Butler204 | 838 | 4. |
| 1972 | Don Calhoun131 | 608 | 4. |
| 1973 | Isaac Jackson225 | 1,137 | 5. |
| 1974 | Roscoe Scobey80 | 401 | 5. |
| 1975 | Verdell Jones78 | 373 | 4. |
| 1976 | Tony Brown123 | 368 | 3. |
| 1977 | Mack Green192 | 707 | 3. |
| 1978 | Mack Green113 | 561 | 5. |
| 1979 | L.J. Brown148 | 668 | 4. |
| 1980 | L.J. Brown165 | 575 | 3. |
| 1981 | Masi Toluao114 | 531 | 4. |
| 1982 | losefatu Faraimo99 | 404 | 4. |
| 1983 | Greg Dageforde153 | 677 | 4. |
| 1984 | Stan Weber98 | 406 | 4. |
| | | | |

| 1985 | Ray Wilson112 | 367 | 3.3 |
|------|-------------------|-------|-----|
| 1986 | Tony Jordan202 | 738 | 3.7 |
| 1987 | Tony Jordan169 | 692 | 4.1 |
| 1988 | Lee Pickett144 | 736 | 5.1 |
| 1989 | Pat Jackson93 | 328 | 3.5 |
| 1990 | Pat Jackson177 | 721 | 3.8 |
| 1991 | Eric Gallon224 | 1,161 | 4.9 |
| 1992 | Eric Gallon178 | 705 | 4.0 |
| 1993 | J.J. Smith190 | 758 | 3.9 |
| 1994 | J.J. Smith232 | 1,073 | 4.6 |
| 1995 | Eric Hickson158 | 816 | 5.2 |
| 1996 | Mike Lawrence209 | 982 | 4.7 |
| 1997 | Eric Hickson169 | 750 | 4.4 |
| 1998 | Eric Hickson169 | 902 | 5.3 |
| 1999 | Joe Hall121 | 613 | 5.1 |
| 2000 | Josh Scobey169 | 718 | 4.2 |
| 2001 | Josh Scobey240 | 1,263 | 5.3 |
| 2002 | Darren Sproles237 | 1,465 | 6.2 |
| 2003 | Darren Sproles306 | 1,986 | 6.5 |
| 2004 | Darren Sproles244 | 1,318 | 5.4 |
| 2005 | Thomas Clayton137 | 637 | 4.6 |
| 2006 | Leon Patton108 | 609 | 5.6 |
| 2007 | James Johnson174 | 1,106 | 6.4 |
| 2008 | Lamark Brown118 | 412 | 3.5 |
| 2009 | Daniel Thomas247 | 1,265 | 5.1 |
| 2010 | Daniel Thomas298 | 1,585 | 5.3 |
| 2011 | Collin Klein317 | 1,141 | 3.6 |
| 2012 | John Hubert189 | 947 | 5.0 |
| | | | |

ATTEMPTS

Game

| - | | | |
|-----|---|-----|-----|
| Rk | Player, Game | Att | Yds |
| 1. | Darren Sproles vs. Missouri, 11/22/2003 | 43 | 273 |
| 2. | Darren Sproles vs. W. Kentucky, 9/4/2004 | 42 | 221 |
| 3. | Bill Butler vs. BYU, 9/25/71 | 41 | 142 |
| 4. | Darren Sproles vs. LaLafayette, 9/18/2004 | 38 | 292 |
| | Mike Lawrence vs. Iowa State, 11/23/96 | 38 | 252 |
| 6. | Mack Green vs. Miss. State, 10/1/77 | 37 | 181 |
| 7. | Daniel Thomas at North Texas, 11/27/2010 | 36 | 269 |
| 8. | L.J. Brown vs. Colorado, 11/22/80 | 36 | 148 |
| | Isaac Jackson vs. Kansas, 10/14/72 | 36 | 110 |
| 10. | Collin Klein vs. Texas A&M, 11/12/2011 | 35 | 103 |
| | Eric Gallon vs. Missouri, 11/16/91 | 35 | 184 |
| | Tony Jordan vs. Iowa State, 11/15/86 | 35 | 218 |
| | | | |

Game By Quarterback

| Collin Klein vs. Texas A&M, 11/12/201135 | 103 |
|--|-----|
| Allen Webb vs. Nebraska, 10/23/200434 | 147 |
| Allan Evridge vs. Nebraska, 11/12/200530 | 138 |

Season

| K | K Player, Year | Att | Yas |
|-----|-------------------------|------|-------|
| | 1. Collin Klein, 2011 | 317 | 1,141 |
| 1 | 2. Darren Sproles, 2003 | 306 | 1,986 |
| | 3. Daniel Thomas, 2010 | 298 | 1,585 |
| ı | 4. Daniel Thomas, 2009 | 247 | 1,265 |
| ļ | 5. Darren Sproles, 2004 | 244 | 1,318 |
| (| 6. Josh Scobey, 2001 | 240 | 1,263 |
| | 7. Darren Sproles, 2002 | 237 | 1,465 |
| 1 | 8. J.J. Smith, 1994 | 232 | 1,073 |
| (| 9. Ell Roberson, 2003 | 227 | 975 |
| 10 | O. Isaac Jackson, 1973 | 225 | 1,137 |
| Se | eason By Quarterback | | |
| Col | llin Klein, 2011 | 317 | 1,141 |
| | | 0.07 | |

Career

Ell Roberson, 2003....

| ou. | | | |
|-----|--------------------------------|-----|-------|
| Rk | Player, Years | Att | Yds |
| 1. | Darren Sproles, 2001-04 | 815 | 4,979 |
| 2. | Ell Roberson, 2000-03 | 604 | 2,818 |
| 3. | Collin Klein, 2009-12 | 601 | 2,485 |
| 4. | Daniel Thomas, 2009-10 | 545 | 2,850 |
| 5. | Eric Hickson, 1994-95, 1997-98 | 507 | 2,537 |
| 6. | Cornelius Davis, 1966-68 | 506 | 1,873 |
| 7. | Isaac Jackson, 1971-73 | 492 | 2,182 |
| 8. | Mike Lawrence, 1994-97 | 491 | 2,265 |
| | J.J. Smith, 1991-94 | 491 | 2,210 |
| 10. | Eric Gallon, 1989-92 | 447 | 1,960 |
| | | | |



| Career By Quarterback | CO4 | 2 010 | J.J. Smith, 1991-94 Isaac Jackson, 1971-73 | | | 188 185 | Corky Taylor Daniel Thomas | Wyoming Kansas | 9/25/54 11/7/2009 |
|--|-------------------------|---|---|--|---|--|---|--|---|
| Ell Roberson, 2000-2003 | | 2,818 2,485 | | | | 184 | Eric Gallon | Missouri | 11/16/91 |
| John Rich, 2003-12 | | 2,400 | 10. Eric Gallon, 1989-92 | | 447 1,960 | 184 | Eric Gallon | Indiana State | 9/7/9 |
| VADDACE | | | | | | 181 | Daniel Thomas | Iowa State | 9/18/2010 |
| <u>Yardage</u> | | | Career By Quarterb | ack | | 181 | Mack Green | Mississippi State | 10/1/77 |
| Game | | | Ell Roberson, 2000-03 | | , | 178 177 | Ell Roberson Thomas Clayton | Colorado Florida International | 10/5/2002 9/3/2005 |
| Rk Player, Game | | Yds | Collin Klein, 2009-12 | | 601 2,485 | 177 | Corky Taylor | Colorado | 10/17/53 |
| Darren Sproles vs. LaLafayette, 9/18/2004 | | | TOHOUDOWA | ic. | | 176 | Eric Gallon | Oklahoma State | 11/23/91 |
| Darren Sproles vs. Missouri, 11/22/2003 | | | TOUCHDOWN | 12 | | 175 | Darren Sproles | California | 8/23/2003 |
| 3. Daniel Thomas at North Texas, 11/27/2010 | | | <u> </u> | | | 175 | Greg Dageforde | Wyoming | 9/24/83 |
| 4. Mike Lawrence vs. Iowa State, 11/23/96 | | | Game | | | 172 | James Johnson | Missouri | 11/17/2007 |
| 5. Darren Sproles vs. Oklahoma, 12/6/2003 | | 235 | Rk Player, Game | | TDs | 172 | Josh Scobey | Iowa State | 11/3/2001 |
| 6. Daniel Thomas vs. UCLA, 9/4/2010 | | | | RM, 11/12/2011 | | 172 | Cornelius Davis | Cincinnati | 10/22/6 |
| 7. Ell Roberson vs. Nebraska, 11/16/2002 | | | | orth Texas, 9/23/2000 | | 169 | Parrish Fisher | North Texas | 9/24/200 |
| 8. J.J. Smith vs. UNLV, 11/26/94 | | | | Virginia, 10/20/2012 | | 168 | Mike Lawrence | Missouri | 10/12/9 |
| 9. Darren Sproles vs. W. Kentucky, 9/4/2004 | | | | a s, 10/6/2012 10/22/2011 | | 167 167 | Darren Sproles | Iowa State Kansas | 11/20/200 11/7/5 |
| 10. Tony Jordan vs. Iowa State, 11/15/86 | | 218 | | A&M, 10/17/2009 | | 166 | Veryl Switzer John Hubert | Miami | 9/24/201 |
| Como Du Quartarhaak | | | | a, 10/23/2004 | | 165 | Josh Scobey | USC | 9/8/200 |
| Game By Quarterback | | | , | exico State, 9/22/2001 | | 164 | Eric Gallon | Iowa State | 11/5/9 |
| Ell Roberson vs. Nebraska, 11/16/2002 | | 228 | | ate, 11/4/2000 | | 163 | Eric Hickson | Bowling Green | 9/27/9 |
| Passan. | | | | exico State, 9/15/90 | | 162 | Gerald Hackney | Iowa State | 10/15/49 |
| Season | | | • | | | 161 | Cornelius Davis | Army | 9/17/6 |
| Rk Player, Year | Att | Yds | Season | | | 160 | Darren Sproles | Missouri | 11/6/2004 |
| 1. Darren Sproles, 2003 | | 1,986 | Rk Player, Year | | TDs | 159 | James Johnson | Colorado | 10/13/200 |
| 2. Daniel Thomas, 2010 | | 1,585 | | | | 159 | Darren Sproles | Nebraska | 11/16/200 |
| Darren Sproles, 2002 Darren Sproles, 2004 | | 1,465 | | | | 159 | Mike Lawrence | Kansas | 11/9/9 |
| 5. Daniel Thomas, 2009 | | 1,318 1,265 | | | | 157 | Isaac Jackson | Iowa State | 10/20/7 |
| 6. Josh Scobey, 2001 | | 1,263 | | | | 157 156 | Isaac Jackson Frank Murphy | Tulsa UTEP | 9/22/7 9/18/9 |
| 7. Collin Klein, 2011 | | 1,203 | | | | 156 | Pat Jackson | New Mexico State | 9/15/9 |
| 8. Isaac Jackson, 1973 | | 1,137 | | | | 155 | Darren Sproles | Baylor | 11/1/200 |
| 9. James Johnson, 2007 | | 1,106 | | | | 155 | Roscoe Scobey | Wichita State | 9/21/7 |
| 10. Eric Gallon, 1991 | | 1,102 | · · | | | 152 | John Hubert | Missouri State | 9/1/201 |
| | | | 10. John Hubert, 2012 | | | 152 | Thomas Clayton | Marshall | 9/10/200 |
| | | | | | | 1.0 | Darran Caralas | Massachusetts | 9/13/200 |
| Season By Quarterback | | | Ell Roberson, 2003 | | 15 | 152 | Darren Sproles | | |
| | 317 | 1,141 | | | | 152 | Darren sproies Doug Roether | Drake | 11/5/54 |
| Season By Quarterback Collin Klein, 2011 Ell Roberson, 2002 | 317 | 1,141 1,032 | | | | 152 151 | Doug Roether Leon Patton | Drake Oklahoma State | 10/7/2006 |
| Collin Klein, 2011 Ell Roberson, 2002 | 317 | | Josh Scobey, 2001 * Tied the Big 12 and NCAA FB | | | 152 | Doug Roether | Drake | |
| Collin Klein, 2011 | 317 | | Josh Scobey, 2001 * Tied the Big 12 and NCAA FB Career | | 15 | 152 151 150 | Doug Roether Leon Patton Dougal Russell | Drake Oklahoma State Oklahoma | 10/7/200 11/18/3 |
| Collin Klein, 2011 Ell Roberson, 2002 Season By Class Senior | 317 | 1,032 | Josh Scobey, 2001 * Tied the Big 12 and NCAA FB Career Rk Player, Years | S Quarterback Records | 15 TDs | 152 151 150 | Doug Roether Leon Patton Dougal Russell | Drake Oklahoma State | 10/7/200 11/18/3 |
| Collin Klein, 2011 Ell Roberson, 2002 Season By Class Senior Rk Player, Year | 202 | 1,032 Yds | Josh Scobey, 2001 * Tied the Big 12 and NCAA FB Career Rk Player, Years 1. Collin Klein, 2010-12 | S Quarterback Records | TDs56 | 152 151 150 100 | Doug Roether Leon Patton Dougal Russell | Drake Oklahoma State Oklahoma ING GAMES [148 | 10/7/200 11/18/3 |
| Collin Klein, 2011 Ell Roberson, 2002 Season By Class Senior Rk Player, Year 1. Daniel Thomas, 2010 | 202 | 1,032 Yds 1,585 | Josh Scobey, 2001 * Tied the Big 12 and NCAA FB Career Rk Player, Years 1. Collin Klein, 2010-12 2. Darren Sproles, 2001-0 | S Quarterback Records | TDs5645 | 152 151 150 | Doug Roether Leon Patton Dougal Russell -YARD RUSH | Drake Oklahoma State Oklahoma | 10/7/200 11/18/3 |
| Collin Klein, 2011 Ell Roberson, 2002 Season By Class Senior Rk Player, Year 1. Daniel Thomas, 2010 2. Darren Sproles, 2004 | 202 | Yds 1,585 1,318 | Josh Scobey, 2001 * Tied the Big 12 and NCAA FB Career Rk Player, Years 1. Collin Klein, 2010-12 2. Darren Sproles, 2001-0 3. Ell Roberson, 2000-03. | S Quarterback Records | TDs | 152 151 150 100 Yards 149 149 | Doug Roether Leon Patton Dougal Russell P-YARD RUSH Name | Drake Oklahoma State Oklahoma ING GAMES [148 Opponent | 10/7/200 11/18/3] Dat 11/4/200 |
| Collin Klein, 2011 Ell Roberson, 2002 Season By Class Senior Rk Player, Year 1. Daniel Thomas, 2010 2. Darren Sproles, 2004 3. Josh Scobey, 2001 | 202 | Yds 1,585 1,318 1,263 | Josh Scobey, 2001 * Tied the Big 12 and NCAA FB Career Rk Player, Years 1. Collin Klein, 2010-12 2. Darren Sproles, 2001-0 3. Ell Roberson, 2000-03 4. Josh Scobey, 2000-01 | S Quarterback Records | TDs56454031 | 152 151 150 100 Yards 149 149 148 | Doug Roether Leon Patton Dougal Russell D-YARD RUSH Name Josh Scobey Frank Murphy L.J. Brown | Drake Oklahoma State Oklahoma ING GAMES [148 Opponent lowa State Temple Colorado | 10/7/200 11/18/3 1 Dat 11/4/200 9/11/9 11/22/8 |
| Collin Klein, 2011 Ell Roberson, 2002 Season By Class Senior Rk Player, Year 1. Daniel Thomas, 2010 2. Darren Sproles, 2004 3. Josh Scobey, 2001 4. Isaac Jackson, 1973. | 202 | Yds 1,585 1,318 1,263 1,137 | Josh Scobey, 2001 * Tied the Big 12 and NCAA FB Career Rk Player, Years 1. Collin Klein, 2010-12 2. Darren Sproles, 2001-0 3. Ell Roberson, 2000-03 4. Josh Scobey, 2000-01 5. Daniel Thomas, 2009-1 | S Quarterback Records | TDs | 152 151 150 100 Yards 149 149 148 147 | Doug Roether Leon Patton Dougal Russell D-YARD RUSH Name Josh Scobey Frank Murphy LJ. Brown Allen Webb | Drake Oklahoma State Oklahoma ING GAMES [148] Opponent Iowa State Temple Colorado Nebraska | 10/7/200 11/18/3 Dat 11/4/200 9/11/9 11/22/8 10/23/200 |
| Collin Klein, 2011 Ell Roberson, 2002 Season By Class Senior Rk Player, Year 1. Daniel Thomas, 2010 2. Darren Sproles, 2004 3. Josh Scobey, 2001 | 202 | Yds 1,585 1,318 1,263 1,137 | Josh Scobey, 2001 * Tied the Big 12 and NCAA FB Career Rk Player, Years 1. Collin Klein, 2010-12 2. Darren Sproles, 2001-0 3. EII Roberson, 2000-03 4. Josh Scobey, 2000-01 5. Daniel Thomas, 2009-1 6. Jonathan Beasley, 1996 | S Quarterback Records | TDs | 152 151 150 100 Yards 149 149 148 147 147 | Doug Roether Leon Patton Dougal Russell D-YARD RUSH Name Josh Scobey Frank Murphy L.J. Brown Allen Webb Josh Scobey | Drake Oklahoma State Oklahoma ING GAMES [148] Opponent Iowa State Temple Colorado Nebraska Tennessee | 10/7/200 11/18/3 Dat 11/4/200 9/11/9 11/22/8 10/23/200 1/1/200 |
| Collin Klein, 2011 Ell Roberson, 2002 Season By Class Senior Rk Player, Year 1. Daniel Thomas, 2010 2. Darren Sproles, 2004 3. Josh Scobey, 2001 4. Isaac Jackson, 1973. 5. James Johnson, 2007 | 202 | Yds 1,585 1,318 1,263 1,137 | Josh Scobey, 2001 * Tied the Big 12 and NCAA FB Career Rk Player, Years 1. Collin Klein, 2010-12 2. Darren Sproles, 2001-0 3. Ell Roberson, 2000-03. 4. Josh Scobey, 2000-01. 5. Daniel Thomas, 2009-1 6. Jonathan Beasley, 1996 Eric Hickson, 1994-95, | S Quarterback Records 4 | TDs | 152 151 150 100 Yards 149 149 148 147 147 | Doug Roether Leon Patton Dougal Russell D-YARD RUSH Name Josh Scobey Frank Murphy L.J. Brown Allen Webb Josh Scobey Isaac Jackson | Drake Oklahoma State Oklahoma ING GAMES [148 Opponent Iowa State Temple Colorado Nebraska Tennessee Oklahoma | 10/7/200 11/18/3 Dat 11/4/200 9/11/9 11/22/8 10/23/200 1/1/200 10/27/7 |
| Collin Klein, 2011 Ell Roberson, 2002 Season By Class Senior Rk Player, Year 1. Daniel Thomas, 2010 2. Darren Sproles, 2004 3. Josh Scobey, 2001 4. Isaac Jackson, 1973. | 202 | Yds 1,585 1,318 1,263 1,137 | Josh Scobey, 2001 * Tied the Big 12 and NCAA FB Career Rk Player, Years 1. Collin Klein, 2010-12 2. Darren Sproles, 2001-0 3. Ell Roberson, 2000-03. 4. Josh Scobey, 2000-01. 5. Daniel Thomas, 2009-1 6. Jonathan Beasley, 1996 Eric Hickson, 1994-95, 8. Michael Bishop, 1997-5 | S Quarterback Records 4 | TDs5645403130262623 | 152 151 150 100 Yards 149 148 147 147 147 | Doug Roether Leon Patton Dougal Russell PYARD RUSH Name Josh Scobey Frank Murphy L.J. Brown Allen Webb Josh Scobey Isaac Jackson Tony Jordan | Drake Oklahoma State Oklahoma ING GAMES [148 Opponent Iowa State Temple Colorado Nebraska Tennessee Oklahoma Kansas | 10/7/200 11/18/3: Dat 11/4/200 9/11/9: 11/22/8 10/23/200 1/1/200 10/27/7: 11/7/8 |
| Collin Klein, 2011 Ell Roberson, 2002 Season By Class Senior Rk Player, Year 1. Daniel Thomas, 2010 2. Darren Sproles, 2004 3. Josh Scobey, 2001 4. Isaac Jackson, 1973. 5. James Johnson, 2007 | 202 | Yds 1,585 1,318 1,263 1,137 1,106 | Josh Scobey, 2001 * Tied the Big 12 and NCAA FB Career Rk Player, Years 1. Collin Klein, 2010-12 2. Darren Sproles, 2001-0 3. Ell Roberson, 2000-03. 4. Josh Scobey, 2000-01. 5. Daniel Thomas, 2009-1 6. Jonathan Beasley, 1996 Eric Hickson, 1994-95, 8. Michael Bishop, 1997-8 Mack Herron, 1968-69. | S Quarterback Records 4 | TDs564540313026262323 | 152 151 150 100 Yards 149 149 148 147 147 | Doug Roether Leon Patton Dougal Russell D-YARD RUSH Name Josh Scobey Frank Murphy L.J. Brown Allen Webb Josh Scobey Isaac Jackson | Drake Oklahoma State Oklahoma ING GAMES [148 Opponent Iowa State Temple Colorado Nebraska Tennessee Oklahoma | 10/7/200 11/18/3 Dat 11/4/200 9/11/9 11/22/8 10/23/200 1/1/200 10/27/7 11/7/8 10/24/200 |
| Collin Klein, 2011 Ell Roberson, 2002 Season By Class Senior Rk Player, Year 1. Daniel Thomas, 2010 2. Darren Sproles, 2004 3. Josh Scobey, 2001 4. Isaac Jackson, 1973 5. James Johnson, 2007 Junior Rk Player, Year 1. Darren Sproles, 2003 2. Daniel Thomas, 2009 | 202 | Yds 1,585 1,318 1,263 1,137 1,106 Yds 1,986 1,265 | Josh Scobey, 2001 * Tied the Big 12 and NCAA FB Career Rk Player, Years 1. Collin Klein, 2010-12 2. Darren Sproles, 2001-0 3. Ell Roberson, 2000-03 4. Josh Scobey, 2000-01 5. Daniel Thomas, 2009-1 6. Jonathan Beasley, 1996 Eric Hickson, 1994-95, 8. Michael Bishop, 1997-9 Mack Herron, 1968-69, 10. JJ. Smith, 1991-94 | S Quarterback Records 4 | TDs564540313026262323 | 152 151 150 100 Yards 149 148 147 147 147 147 145 145 144 | Doug Roether Leon Patton Dougal Russell D-YARD RUSH Name Josh Scobey Frank Murphy L.J. Brown Allen Webb Josh Scobey Isaac Jackson Tony Jordan Daniel Thomas Eli Roberson Collin Klein | Drake Oklahoma State Oklahoma ING GAMES [148 Opponent Iowa State Temple Colorado Nebraska Tennessee Oklahoma Kansas Colorado California Oklahoma State | 10/7/200 11/18/3 Dat 11/4/200 9/11/9 11/22/8 10/23/200 1/1/200 10/27/7 11/7/8 10/24/200 8/23/200 11/5/201 |
| Collin Klein, 2011 Ell Roberson, 2002 Season By Class Senior Rk Player, Year 1. Daniel Thomas, 2010 2. Darren Sproles, 2004 3. Josh Scobey, 2001 4. Isaac Jackson, 1973 5. James Johnson, 2007 Junior Rk Player, Year 1. Darren Sproles, 2003 2. Daniel Thomas, 2009 3. Collin Klein, 2011 | 202 | Yds 1,585 1,318 1,263 1,137 1,106 Yds 1,986 1,986 1,265 | Josh Scobey, 2001 * Tied the Big 12 and NCAA FB Career Rk Player, Years 1. Collin Klein, 2010-12 2. Darren Sproles, 2001-0 3. Ell Roberson, 2000-03. 4. Josh Scobey, 2000-01. 5. Daniel Thomas, 2009-1 6. Jonathan Beasley, 1996 Eric Hickson, 1994-95, 8. Michael Bishop, 1997-8 Mack Herron, 1968-69. | S Quarterback Records 4 | TDs564540313026262323 | 152 151 150 100 Yards 149 149 148 147 147 147 147 145 145 144 | Doug Roether Leon Patton Dougal Russell PYARD RUSH Name Josh Scobey Frank Murphy L.J. Brown Allen Webb Josh Scobey Isaac Jackson Tony Jordan Daniel Thomas Ell Roberson Collin Klein Eric Hickson | Drake Oklahoma State Oklahoma ING GAMES [148 Opponent Iowa State Temple Colorado Nebraska Tennessee Oklahoma Kansas Colorado California Oklahoma State Iowa State | 10/7/200 11/18/3 Dat 11/4/200 9/11/9 11/22/8 10/23/200 11/1/200 10/27/7 11/7/8 10/24/200 8/23/200 11/5/201 11/1/9 |
| Collin Klein, 2011 Ell Roberson, 2002 Season By Class Senior Rk Player, Year 1. Daniel Thomas, 2010 2. Darren Sproles, 2004 3. Josh Scobey, 2001 4. Isaac Jackson, 1973. 5. James Johnson, 2007 Junior Rk Player, Year 1. Darren Sproles, 2003 2. Daniel Thomas, 2009 3. Collin Klein, 2011 4. Eric Gallon, 1991 | 202 | Yds 1,585 1,318 1,263 1,137 1,106 Yds 1,986 1,265 1,141 1,102 | Josh Scobey, 2001 * Tied the Big 12 and NCAA FB Career Rk Player, Years 1. Collin Klein, 2010-12 2. Darren Sproles, 2001-0 3. Ell Roberson, 2000-03 4. Josh Scobey, 2000-01 5. Daniel Thomas, 2009-1 6. Jonathan Beasley, 1996 Eric Hickson, 1994-95, 8. Michael Bishop, 1997-9 Mack Herron, 1968-69, 10. JJ. Smith, 1991-94 | S Quarterback Records 4 97, 99-2000 97-98 8. | TDs | 152 151 150 100 Yards 149 148 147 147 147 147 145 145 144 144 | Doug Roether Leon Patton Dougal Russell PYARD RUSH Name Josh Scobey Frank Murphy L.J. Brown Allen Webb Josh Scobey Isaac Jackson Tony Jordan Daniel Thomas Ell Roberson Collin Klein Eric Hickson Mack Green | Drake Oklahoma State Oklahoma ING GAMES [148] Opponent Iowa State Temple Colorado Nebraska Tennessee Oklahoma Kansas Colorado California Oklahoma State Iowa State | 10/7/200 11/18/3 11/4/200 9/11/9 11/22/8 10/23/200 17/200 10/27/7 11/7/8 10/24/200 8/23/200 11/5/201 11/11/9 10/15/7 |
| Collin Klein, 2011 Ell Roberson, 2002 Season By Class Senior Rk Player, Year 1. Daniel Thomas, 2010 2. Darren Sproles, 2004 3. Josh Scobey, 2001 4. Isaac Jackson, 1973 5. James Johnson, 2007 Junior Rk Player, Year 1. Darren Sproles, 2003 2. Daniel Thomas, 2009 3. Collin Klein, 2011 | 202 | Yds 1,585 1,318 1,263 1,137 1,106 Yds 1,986 1,265 1,141 1,102 | Josh Scobey, 2001 * Tied the Big 12 and NCAA FB Career Rk Player, Years 1. Collin Klein, 2010-12 2. Darren Sproles, 2001-0 3. Ell Roberson, 2000-03. 4. Josh Scobey, 2000-01. 5. Daniel Thomas, 2009-1 6. Jonathan Beasley, 1996 Eric Hickson, 1994-95, 8. Michael Bishop, 1997-9 Mack Herron, 1968-69. 10. JJ. Smith, 1991-94 Career By Quarterh Collin Klein, 2010-12 | S Quarterback Records 4 | TDs | 152 151 150 100 Yards 149 148 147 147 147 147 145 145 144 144 144 | Doug Roether Leon Patton Dougal Russell D-YARD RUSH Name Josh Scobey Frank Murphy L.J. Brown Allen Webb Josh Scobey Isaac Jackson Tony Jordan Daniel Thomas Ell Roberson Collin Klein Eric Hickson Mack Green John Kendrick | Drake Oklahoma State Oklahoma ING GAMES [148] Opponent Iowa State Temple Colorado Nebraska Tennessee Oklahoma Kansas Colorado California Oklahoma State Iowa State Iowa State Northern Iowa | 10/7/200 11/18/33 11/4/200 9/11/9: 11/22/8 10/23/200 11/200 10/27/7: 11/7/8 10/42/200 8/23/200: 11/5/201 11/11/9: 10/15/7 9/14/8: |
| Collin Klein, 2011 Ell Roberson, 2002 Season By Class Senior Rk Player, Year 1. Daniel Thomas, 2010 2. Darren Sproles, 2004 3. Josh Scobey, 2001 4. Isaac Jackson, 1973. 5. James Johnson, 2007 Junior Rk Player, Year 1. Darren Sproles, 2003 2. Daniel Thomas, 2009 3. Collin Klein, 2011 4. Eric Gallon, 1991 5. Ell Roberson, 2002 | 202 | Yds 1,585 1,318 1,263 1,137 1,106 Yds 1,986 1,265 1,141 1,102 | Josh Scobey, 2001 * Tied the Big 12 and NCAA FB Career Rk Player, Years 1. Collin Klein, 2010-12 2. Darren Sproles, 2001-0 3. Ell Roberson, 2000-03. 4. Josh Scobey, 2000-01. 5. Daniel Thomas, 2009-1 6. Jonathan Beasley, 1996 Eric Hickson, 1994-95, 8. Michael Bishop, 1997-9 Mack Herron, 1968-69. 10. JJ. Smith, 1991-94 Career By Quarterh Collin Klein, 2010-12 | S Quarterback Records 4 | TDs | 152 151 150 100 Yards 149 148 147 147 147 147 145 145 144 144 144 144 142 | Doug Roether Leon Patton Dougal Russell D-YARD RUSH Name Josh Scobey Frank Murphy L.J. Brown Allen Webb Josh Scobey Isaac Jackson Tony Jordan Daniel Thomas Ell Roberson Collin Klein Eric Hickson Mack Green John Kendrick Bill Butler | Drake Oklahoma State Oklahoma State Oklahoma ING GAMES [148] Opponent Iowa State Temple Colorado Nebraska Tennessee Oklahoma Kansas Colorado California Oklahoma State Iowa State Iowa State Oklahoma State | 10/7/200 11/18/3: Dat 11/4/200 9/11/9: 11/22/8i 10/23/200 10/27/7: 11/7/8 8/23/200: 11/5/201 11/11/9: 9/25/7 |
| Collin Klein, 2011 Ell Roberson, 2002 Season By Class Senior Rk Player, Year 1. Daniel Thomas, 2010 2. Darren Sproles, 2004 3. Josh Scobey, 2001 4. Isaac Jackson, 1973 5. James Johnson, 2007 Junior Rk Player, Year 1. Darren Sproles, 2003 2. Daniel Thomas, 2009 3. Collin Klein, 2011 4. Eric Gallon, 1991 5. Ell Roberson, 2002 Sophomore | 202 | Yds 1,585 1,318 1,263 1,137 1,106 Yds 1,986 1,265 1,141 1,102 1,032 | Josh Scobey, 2001 * Tied the Big 12 and NCAA FB Career Rk Player, Years 1. Collin Klein, 2010-12 2. Darren Sproles, 2001-0 3. Ell Roberson, 2000-03. 4. Josh Scobey, 2000-01. 5. Daniel Thomas, 2009-1 6. Jonathan Beasley, 1996 Eric Hickson, 1994-95, 8. Michael Bishop, 1997-9 Mack Herron, 1968-69. 10. J.J. Smith, 1991-94 Career By Quarterh | S Quarterback Records 4 | TDs | 152 151 150 100 Yards 149 149 148 147 147 147 147 144 144 144 144 144 144 | Doug Roether Leon Patton Dougal Russell PYARD RUSH Name Josh Scobey Frank Murphy L.J. Brown Allen Webb Josh Scobey Isaac Jackson Tony Jordan Daniel Thomas Eil Roberson Collin Klein Eric Hickson Mack Green John Kendrick Bill Butler Collin Klein | Drake Oklahoma State Oklahoma State Oklahoma ING GAMES [148] Opponent Iowa State Temple Colorado Nebraska Tennessee Oklahoma Kansas Colorado California Oklahoma State Iowa State Oklahoma State Iowa State Oklahoma State Northern Iowa Brigham Young Missouri | 10/7/200 11/18/3: Dat 11/4/200 9/11/9 11/22/8 10/23/200 10/22/7: 11/7/8 10/24/200: 11/5/201 11/11/9 10/15/7 9/14/8 9/25/7 11/13/201 |
| Collin Klein, 2011 Ell Roberson, 2002 Season By Class Senior Rk Player, Year 1. Daniel Thomas, 2010 2. Darren Sproles, 2004 3. Josh Scobey, 2001 4. Isaac Jackson, 1973. 5. James Johnson, 2007 Junior Rk Player, Year 1. Darren Sproles, 2003 2. Daniel Thomas, 2009 3. Collin Klein, 2011 4. Eric Gallon, 1991 5. Ell Roberson, 2002 | 202 | Yds1,5851,3181,2631,1371,106 Yds1,9861,9861,2651,1411,1021,032 Yds | Josh Scobey, 2001 * Tied the Big 12 and NCAA FB Career Rk Player, Years 1. Collin Klein, 2010-12 2. Darren Sproles, 2001-0 3. Ell Roberson, 2000-03. 4. Josh Scobey, 2000-01. 5. Daniel Thomas, 2009-1 6. Jonathan Beasley, 1996 Eric Hickson, 1994-95, Mack Herron, 1968-69. 10. J.J. Smith, 1991-94 Career By Quarterb Collin Klein, 2010-12 200-YARD RU Yards Name | S Quarterback Records 4 | TDs | 152 151 150 100 Yards 149 148 147 147 147 147 145 145 144 144 144 144 142 | Doug Roether Leon Patton Dougal Russell D-YARD RUSH Name Josh Scobey Frank Murphy L.J. Brown Allen Webb Josh Scobey Isaac Jackson Tony Jordan Daniel Thomas Ell Roberson Collin Klein Eric Hickson Mack Green John Kendrick Bill Butler | Drake Oklahoma State Oklahoma State Oklahoma ING GAMES [148] Opponent Iowa State Temple Colorado Nebraska Tennessee Oklahoma Kansas Colorado California Oklahoma State Iowa State Iowa State Oklahoma State | 10/7/200 11/18/3 Dat 11/4/200 9/11/9 11/22/8 10/23/200 10/27/7 11/7/8 10/24/200 8/23/200 11/5/701 11/11/9 10/15/7 9/14/8 9/25/7 11/13/201 |
| Collin Klein, 2011 Ell Roberson, 2002 Season By Class Senior Rk Player, Year 1. Daniel Thomas, 2010 2. Darren Sproles, 2004 3. Josh Scobey, 2001 4. Isaac Jackson, 1973. 5. James Johnson, 2007 Junior Rk Player, Year 1. Darren Sproles, 2003 2. Daniel Thomas, 2009 3. Collin Thomas, 2009 3. Collin Klein, 2011 4. Eric Gallon, 1991 5. Ell Roberson, 2002 Sophomore Rk Player, Year | 202 | Yds1,5851,3181,2631,1371,106 Yds1,9861,2651,1411,1021,032 Yds1,465 | Josh Scobey, 2001 * Tied the Big 12 and NCAA FB Career Rk Player, Years 1. Collin Klein, 2010-12 2. Darren Sproles, 2001-0 3. Ell Roberson, 2000-03. 4. Josh Scobey, 2000-01. 5. Daniel Thomas, 2009-1 6. Jonathan Beasley, 1996 Eric Hickson, 1994-95, Mack Herron, 1968-69. 10. J.J. Smith, 1991-94 Career By Quarterb Collin Klein, 2010-12 200-YARD RU Yards Name 292 Darren Sproles | S Quarterback Records 4 97, 99-2000 37-98 8. SHING GAME Opponent LaLafayette | TDs56454031302626232322565656232727282829 . | 152 151 150 100 Yards 149 148 147 147 147 145 145 144 144 144 142 142 141 141 | Doug Roether Leon Patton Dougal Russell D-YARD RUSH Name Josh Scobey Frank Murphy L.J. Brown Allen Webb Josh Scobey Isaac Jackson Tony Jordan Daniel Thomas Ell Roberson Collin Klein Eric Hickson Mack Green John Kendrick Bill Butler Collin Klein Todd Moody Darren Sproles Michael Bishop | Drake Oklahoma State Oklahoma ING GAMES [148] Opponent Iowa State Temple Colorado Nebraska Tennessee Oklahoma Kansas Colorado California Oklahoma State Iowa State Iowa State Northern Iowa Brigham Young Missouri Colorado Nebraska Nebraska | 10/7/200 11/18/3 11/4/200 9/11/9 11/22/8 10/23/200 11/200 8/23/200 11/5/201 11/11/9 9/14/8 9/25/7 11/13/201 11/17/8 11/15/200 11/17/8 11/15/201 11/17/8 |
| Collin Klein, 2011 Ell Roberson, 2002 Season By Class Senior Rk Player, Year 1. Daniel Thomas, 2010 2. Darren Sproles, 2004 3. Josh Scobey, 2001 4. Isaac Jackson, 1973. 5. James Johnson, 2007 Junior Rk Player, Year 1. Darren Sproles, 2003 2. Daniel Thomas, 2009 3. Collin Klein, 2011 4. Eric Gallon, 1991 5. Ell Roberson, 2002 Sophomore Rk Player, Year 1. Darren Sproles, 2003 | 202 | Yds1,5851,3181,2631,1371,1061,2861,2861,2851,1411,1021,0321,4651,4651,28 | Josh Scobey, 2001 * Tied the Big 12 and NCAA FB Career Rk Player, Years 1. Collin Klein, 2010-12 2. Darren Sproles, 2001-0 3. Ell Roberson, 2000-03. 4. Josh Scobey, 2000-01. 5. Daniel Thomas, 2009-1 6. Jonathan Beasley, 1996 Eric Hickson, 1994-95, Mack Herron, 1968-69. 10. J.J. Smith, 1991-94 Career By Quarterb Collin Klein, 2010-12 200-YARD RU Yards Name 292 Darren Sproles 273 Darren Sproles | S Quarterback Records 4 1 1 1 1 1 1 1 1 1 1 1 1 | TDs56454031262623222322562322 | 152 151 150 100 Yards 149 148 147 147 147 147 145 144 144 144 144 141 141 140 140 139 | Doug Roether Leon Patton Dougal Russell PYARD RUSH Name Josh Scobey Frank Murphy L.J. Brown Allen Webb Josh Scobey Isaac Jackson Tony Jordan Daniel Thomas Ell Roberson Collin Klein Eric Hickson Mack Green John Kendrick Bill Butler Collin Klein Todd Moody Darren Sproles Michael Bishop Collin Klein | Drake Oklahoma State Oklahoma State Oklahoma ING GAMES [148] Opponent Iowa State Temple Colorado Mebraska Tennessee Oklahoma Kansas Colorado California Oklahoma State Iowa State Oklahoma State | 10/7/200 11/18/3 Dat 11/4/200 9/11/9 11/22/8 10/23/200 11/200 10/27/7 11/7/8 10/24/200 11/5/201 11/11/9 10/15/7 9/14/8 9/25/7 11/13/201 11/17/8 11/5/200 11/5/200 |
| Collin Klein, 2011 Ell Roberson, 2002 Season By Class Senior Rk Player, Year 1 Daniel Thomas, 2010 2 Darren Sproles, 2004 3 Josh Scobey, 2001 4 Isaac Jackson, 1973. 5 James Johnson, 2007 Junior Rk Player, Year 1 Darren Sproles, 2003 2 Daniel Thomas, 2009 3 Collin Klein, 2011 4 Eric Gallon, 1991 5 Ell Roberson, 2002 Sophomore Rk Player, Year 1 Darren Sproles, 2002 2 Cornelius Davis, 1966. | 202 | Yds1,5851,3181,2631,1371,1061,9861,2651,1411,1021,4651,4651,4651,4651,028970 | Josh Scobey, 2001 * Tied the Big 12 and NCAA FB Career Rk Player, Years 1. Collin Klein, 2010-12 2. Darren Sproles, 2001-0 3. Ell Roberson, 2000-03. 4. Josh Scobey, 2000-01 5. Daniel Thomas, 2009-1 6. Jonathan Beasley, 1996 Eric Hickson, 1994-95, 8. Michael Bishop, 1997-9 Mack Herron, 1968-69. 10. J.J. Smith, 1991-94 Career By Quarterb Collin Klein, 2010-12 200-YARD RU Yards Name 292 Darren Sproles 273 Darren Sproles 269 Daniel Thomas | S Quarterback Records 4 4 9 97, 99-2000 97-98 8 8 Opponent La-Lafayette Missouri North Texas | TDs | 152 151 150 100 Yards 149 148 147 147 147 145 145 144 144 144 144 141 140 140 139 139 | Doug Roether Leon Patton Dougal Russell PYARD RUSH Name Josh Scobey Frank Murphy L.J. Brown Allen Webb Josh Scobey Isaac Jackson Tony Jordan Daniel Thomas Ell Roberson Collin Klein Eric Hickson Mack Green John Kendrick Bill Butler Collin Klein Todd Moody Darren Sproles Michael Bishop Collin Klein Daniel Thomas | Drake Oklahoma State Oklahoma State Oklahoma ING GAMES [148] Opponent lowa State Temple Colorado Nebraska Tennessee Oklahoma Kansas Colorado California Oklahoma State lowa State Oklahoma State Northern lowa Brigham Young Missouri Colorado Nebraska Nebraska Nebraska Kent State Tennessee Tech | 10/7/200 11/18/3 Dat 11/4/200 9/11/9 11/22/8 10/23/200 10/23/700 10/27/7 11/7/8 10/24/200 11/5/201 11/11/9 10/15/7 11/13/201 11/17/8 11/15/200 11/14/9 9/17/201 9/26/200 |
| Collin Klein, 2011 Ell Roberson, 2002 Season By Class Senior Rk Player, Year 1. Daniel Thomas, 2010 2. Darren Sproles, 2004 3. Josh Scobey, 2001 4. Isaac Jackson, 1973. 5. James Johnson, 2007 Junior Rk Player, Year 1. Darren Sproles, 2003 2. Daniel Thomas, 2009 3. Collin Klein, 2011. 4. Eric Gallon, 1991 5. Ell Roberson, 2002 Sophomore Rk Player, Year 1. Darren Sproles, 2003 2. Daniel Thomas, 2009 3. Collin Klein, 2011. 4. Eric Gallon, 1991 5. Ell Roberson, 2002 Sophomore Rk Player, Year 1. Darren Sproles, 2002 2. Cornelius Davis, 1966 3. John Hubert, 2011. | 202 | Yds1,5851,3181,2631,1371,106 Yds1,9861,2651,1411,1021,032 Yds1,4651,028970816 | Josh Scobey, 2001 * Tied the Big 12 and NCAA FB Career Rk Player, Years 1. Collin Klein, 2010-12 2. Darren Sproles, 2001-0 3. Ell Roberson, 2000-03. 4. Josh Scobey, 2000-01. 5. Daniel Thomas, 2009-1 6. Jonathan Beasley, 1996 Eric Hickson, 1994-95, 8. Michael Bishop, 1997-9 Mack Herron, 1968-69. 10. JJ. Smith, 1991-94 Career By Quarterh Collin Klein, 2010-12 200-YARD RU Yards Name 292 Darren Sproles 273 Darren Sproles 269 Daniel Thomas 252 Mike Lawrence | S Quarterback Records 4 4 97, 99-2000 97-98 8. SHING GAME Opponent LaLafayette Missouri North Texas Iowa State | TDs | 152 151 150 100 Yards 149 148 147 147 147 145 145 144 144 144 142 141 140 140 139 139 | Doug Roether Leon Patton Dougal Russell PYARD RUSH Name Josh Scobey Frank Murphy L.J. Brown Allen Webb Josh Scobey Isaac Jackson Tony Jordan Daniel Thomas Ell Roberson Mack Green John Kendrick Bill Butler Collin Klein Todd Moody Darren Sproles Michael Bishop Collin Klein Todd Moody Darren Sproles Michael Bishop Collin Klein Daniel Thomas Allan Evridge | Drake Oklahoma State Oklahoma State Oklahoma ING GAMES [148] Opponent lowa State Temple Colorado Nebraska Tennessee Oklahoma Kansas Colorado California Oklahoma State lowa State Oklahoma State Northern lowa Brigham Young Missouri Colorado Nebraska Nebraska Kent State Tennessee Tech Nebraska | 10/7/200 11/18/3: 11/4/200 9/11/29 11/22/8 10/23/200 17/200 10/27/7: 11/7/8 10/24/200 8/23/200 11/5/201 11/17/8 9/25/7 11/13/201 11/17/8 11/15/200 11/14/9 9/17/201 9/16/200 11/12/200 |
| Collin Klein, 2011 Ell Roberson, 2002 Season By Class Senior Rk Player, Year 1 Daniel Thomas, 2010 2 Darren Sproles, 2004 3 Josh Scobey, 2001 4 Isaac Jackson, 1973. 5 James Johnson, 2007 Junior Rk Player, Year 1 Darren Sproles, 2003 2 Daniel Thomas, 2009 3 Collin Klein, 2011 4 Eric Gallon, 1991 5 Ell Roberson, 2002 Sophomore Rk Player, Year 1 Darren Sproles, 2002 2 Cornelius Davis, 1966 3 John Hubert, 2011 4 Eric Hickson, 1995 5 Ell Roberson, 2001 | 202 | Yds1,5851,3181,2631,1371,106 Yds1,9861,2651,1411,1021,032 Yds1,4651,028970816 | Josh Scobey, 2001 * Tied the Big 12 and NCAA FB Career Rk Player, Years 1. Collin Klein, 2010-12 2. Darren Sproles, 2001-0 3. Ell Roberson, 2000-03. 4. Josh Scobey, 2000-01. 5. Daniel Thomas, 2009-1 6. Jonathan Beasley, 1996 Eric Hickson, 1994-95, 8. Michael Bishop, 1997-5 Mack Herron, 1968-69. 10. JJ. Smith, 1991-94 Career By Quarterh Collin Klein, 2010-12 200-YARD RU Yards Name 292 Darren Sproles 273 Darren Sproles 269 Daniel Thomas 252 Mike Lawrence 235 Darren Sproles | S Quarterback Records 4 97, 99-2000 97-98 8. Opponent LaLafayette Missouri North Texas Iowa State Oklahoma | TDs | 152 151 150 100 Yards 149 149 148 147 147 147 145 145 144 144 144 142 141 140 140 139 138 138 | Doug Roether Leon Patton Dougal Russell D-YARD RUSH Name Josh Scobey Frank Murphy L.J. Brown Allen Webb Josh Scobey Isaac Jackson Tony Jordan Daniel Thomas Ell Roberson Collin Klein Eric Hickson Mack Green John Kendrick Bill Butler Collin Klein Todd Moody Darren Sproles Michael Bishop Collin Klein Daniel Thomas Allan Evridge J.J. Smith | Drake Oklahoma State Oklahoma State Oklahoma ING GAMES [148] Opponent lowa State Temple Colorado Nebraska Tennessee Oklahoma Kansas Colorado California Oklahoma State lowa State Oklahoma State Northern lowa Brigham Young Missouri Colorado Nebraska Nebraska Kent State Tennessee Tech Nebraska Missouri | 10/7/200 11/18/3 11/4/200 9/11/9 11/22/8 10/23/200 11/200 10/27/7 11/7/8 10/24/200 8/23/200 11/5/201 11/11/9 9/14/8 9/25/7 11/13/201 11/17/201 11/17/9 9/17/201 9/26/200 11/12/20 |
| Collin Klein, 2011 Collin Klein, 2011 Collin Klein, 2011 Collin Klein, 2012 Collin Klein, 2010 Collin Klein, 2011 Collin | 202 | Yds1,5851,3181,2631,1371,106 Yds1,9861,2651,1411,1021,032 Vds1,4651,4651,4651,028970816643 | Josh Scobey, 2001 * Tied the Big 12 and NCAA FB Career Rk Player, Years 1. Collin Klein, 2010-12 2. Darren Sproles, 2001-0 3. Ell Roberson, 2000-03 4. Josh Scobey, 2000-01 5. Daniel Thomas, 2009-1 6. Jonathan Beasley, 1996 Eric Hickson, 1994-95, Mack Herron, 1968-69 10. J.J. Smith, 1991-94 Career By Quarterb Collin Klein, 2010-12 200-YARD RU Yards Name 292 Darren Sproles 273 Darren Sproles 269 Daniel Thomas 252 Mike Lawrence 235 Darren Sproles 234 Dariel Thomas | S Quarterback Records 4 | TDs56 | 152 151 150 100 Yards 149 148 147 147 147 145 144 144 144 144 141 141 140 139 139 138 138 | Doug Roether Leon Patton Dougal Russell D-YARD RUSH Name Josh Scobey Frank Murphy L.J. Brown Allen Webb Josh Scobey Isaac Jackson Tony Jordan Daniel Thomas Ell Roberson Collin Klein Allan Kendrick Bill Butler Collin Klein Todd Moody Darren Sproles Michael Bishop Collin Klein Daniel Thomas Allan Evridge J.J. Smith L.J. Brown | Drake Oklahoma State Oklahoma State Oklahoma ING GAMES [148] Opponent Iowa State Temple Colorado Nebraska Tennessee Oklahoma Kansas Colorado California Oklahoma State Iowa State Iowa State Oklahoma State Iowa State Oklahoma State Iowa State Iowa State Oklahoma State Iowa S | 10/7/200 11/18/3 11/4/200 9/11/9 11/22/8 10/23/200 10/27/7 11/7/8 10/24/200 8/23/200 11/5/201 11/11/9 9/14/8 9/25/7 11/13/201 11/17/8 11/15/200 11/14/9 9/17/201 9/26/200 11/12/200 11/12/200 11/12/200 |
| Collin Klein, 2011 Ell Roberson, 2002 Season By Class Senior Rk Player, Year 1. Daniel Thomas, 2010 2. Darren Sproles, 2004 3. Josh Scobey, 2001 4. Isaac Jackson, 1973. 5. James Johnson, 2007 Junior Rk Player, Year 1. Darren Sproles, 2003 2. Daniel Thomas, 2009 3. Collin Klein, 2011 4. Eric Gallon, 1991 5. Ell Roberson, 2002 Sophomore Rk Player, Year 1. Darren Sproles, 2002 2. Cornelius Davis, 1966 3. John Hubert, 2011 4. Eric Hickson, 1995 5. Ell Roberson, 2001 Freshman Rk Player, Year | 202 | Yds1,5851,3181,2631,1371,1061,2651,1411,1021,0321,4651,028 | Josh Scobey, 2001 * Tied the Big 12 and NCAA FB Career Rk Player, Years 1. Collin Klein, 2010-12 2. Darren Sproles, 2001-0 3. Ell Roberson, 2000-01 4. Josh Scobey, 2000-01 5. Daniel Thomas, 2009-1 6. Jonathan Beasley, 1996 Eric Hickson, 1994-95, 8. Michael Bishop, 1997-5 Mack Herron, 1968-69, 10. JJ. Smith, 1991-94 Career By Quarterb Collin Klein, 2010-12 200-YARD RU Yards Name 292 Darren Sproles 273 Darren Sproles 273 Darren Sproles 274 Daniel Thomas 255 Mike Lawrence 235 Darren Sproles 234 Daniel Thomas 228 Ell Roberson | S Quarterback Records 4 97, 99-2000 37-98 8. Opponent LaLafayette Missouri North Texas lowa State Oklahoma UCLA Nebraska | TDs | 152 151 150 100 Yards 149 148 147 147 147 145 145 144 144 144 144 141 140 140 139 138 138 138 138 | Doug Roether Leon Patton Dougal Russell D-YARD RUSH Name Josh Scobey Frank Murphy L.J. Brown Allen Webb Josh Scobey Isaac Jackson Tony Jordan Daniel Thomas Ell Roberson Collin Klein Eric Hickson Mack Green John Kendrick Bill Butler Collin Klein Todd Moody Darren Sproles Michael Bishop Collin Klein Daniel Thomas Allan Evridge J.J. Smith | Drake Oklahoma State Oklahoma State Oklahoma ING GAMES [148] Opponent lowa State Temple Colorado Nebraska Tennessee Oklahoma Kansas Colorado California Oklahoma State lowa State Oklahoma State Northern lowa Brigham Young Missouri Colorado Nebraska Nebraska Kent State Tennessee Tech Nebraska Missouri | 10/7/200 11/18/3 Dat 11/4/200 9/11/9 11/22/8 10/23/200 1/1/200 10/21/7 11/7/8 10/24/200 11/5/201 11/11/9 11/15/200 11/15/200 11/15/200 11/16/200 11/12/20 11/12/20 11/12/9 11/11/9 9/11/11/7 |
| Collin Klein, 2011 Ell Roberson, 2002 Season By Class Senior Rk Player, Year 1. Daniel Thomas, 2010 2. Darren Sproles, 2004 3. Josh Scobey, 2001 4. Isaac Jackson, 1973. 5. James Johnson, 2007 Junior Rk Player, Year 1. Darren Sproles, 2003 2. Daniel Thomas, 2009 3. Collin Klein, 2011. 4. Eric Gallon, 1991 5. Ell Roberson, 2002 Sophomore Rk Player, Year 1. Darren Sproles, 2002 2. Cornelius Davis, 1966 3. John Hubert, 2011. 4. Eric Hickson, 1995 5. Ell Roberson, 2001 Freshman Rk Player, Year 1. Leon Patton, 2006. | 202 | Yds1,5851,3181,2631,1371,1061,2651,2651,1411,1021,0321,4651,0289869869869869869970816970816643970816643 | Josh Scobey, 2001 * Tied the Big 12 and NCAA FB Career Rk Player, Years 1. Collin Klein, 2010-12 2. Darren Sproles, 2001-0 3. Ell Roberson, 2000-03. 4. Josh Scobey, 2000-01. 5. Daniel Thomas, 2009-1 6. Jonathan Beasley, 1996 Eric Hickson, 1994-95, 8. Michael Bishop, 1997-9 Mack Herron, 1968-69. 10. J.J. Smith, 1991-94 Career By Quarterb Collin Klein, 2010-12 200-YARD RU Yards Name 292 Darren Sproles 273 Darren Sproles 269 Daniel Thomas 252 Mike Lawrence 235 Darren Sproles 234 Daniel Thomas 228 Ell Roberson 227 J.J. Smith | S Quarterback Records 4 1 1 1 1 1 1 1 1 1 1 1 1 | TDs | 152 151 150 100 Yards 149 148 147 147 147 145 144 144 144 144 141 141 140 139 139 138 138 | Doug Roether Leon Patton Dougal Russell PYARD RUSH Name Josh Scobey Frank Murphy L.J. Brown Allen Webb Josh Scobey Isaac Jackson Tony Jordan Daniel Thomas Ell Roberson Collin Klein Eric Hickson Mack Green John Kendrick Bill Butler Collin Klein Todd Moody Darren Sproles Michael Bishop Collin Klein Daniel Thomas Allan Evridge J.J. Smith L.J. Brown Daniel Thomas | Drake Oklahoma State Oklahoma State Oklahoma ING GAMES [148] Opponent lowa State Temple Colorado Nebraska Tennessee Oklahoma Kansas Colorado California Oklahoma State lowa State Oklahoma State Northern lowa Brigham Young Missouri Colorado Nebraska Nebraska Nebraska Kent State Tennessee Tech Nebraska Missouri Colorado Missouri Colorado Missouri Colorado Missouri Colorado Missouri Colorado Missouri Colorado Missouri | 10/7/200 11/18/3 11/4/200 9/11/9 11/22/8 10/23/200 17/200 17/27/7 11/7/8 10/24/200 8/23/200 11/5/201 11/11/9 9/25/7 11/13/201 11/11/9 9/17/201 9/17/201 11/12/200 19/27/200 |
| Collin Klein, 2011 Ell Roberson, 2002 Season By Class Senior Rk Player, Year 1. Daniel Thomas, 2010 2. Darren Sproles, 2004 3. Josh Scobey, 2001 4. Isaac Jackson, 1973 5. James Johnson, 2007 Junior Rk Player, Year 1. Darren Sproles, 2003 2. Daniel Thomas, 2009 3. Collin Klein, 2011 4. Eric Gallon, 1991 5. Ell Roberson, 2002 Sophomore Rk Player, Year 1. Darren Sproles, 2002 2. Cornelius Davis, 1966 3. John Hubert, 2011 4. Eric Hickson, 1995 5. Ell Roberson, 2001 Freshman Rk Player, Year 1. Leon Patton, 2006 | 202 | Yds1,5851,3181,2631,1371,106 Yds1,9861,2651,1411,1021,032 Yds1,4651,028970816643 Yds669304 | Josh Scobey, 2001 * Tied the Big 12 and NCAA FB Career Rk Player, Years 1. Collin Klein, 2010-12 2. Darren Sproles, 2001-0 3. Ell Roberson, 2000-01 4. Josh Scobey, 2000-01 5. Daniel Thomas, 2009-1 6. Jonathan Beasley, 1996 Eric Hickson, 1994-95, 8. Michael Bishop, 1997-5 Mack Herron, 1968-69, 10. JJ. Smith, 1991-94 Career By Quarterb Collin Klein, 2010-12 200-YARD RU Yards Name 292 Darren Sproles 273 Darren Sproles 273 Darren Sproles 274 Daniel Thomas 255 Mike Lawrence 235 Darren Sproles 234 Daniel Thomas 228 Ell Roberson | S Quarterback Records 4 97, 99-2000 37-98 8. Opponent LaLafayette Missouri North Texas lowa State Oklahoma UCLA Nebraska | TDs | 152 151 150 Yards 149 149 148 147 147 147 145 145 144 144 144 142 141 140 139 139 138 138 138 137 137 | Doug Roether Leon Patton Dougal Russell PYARD RUSH Name Josh Scobey Frank Murphy L.J. Brown Allen Webb Josh Scobey Isaac Jackson Tony Jordan Daniel Thomas Ell Roberson Collin Klein Eric Hickson Mack Green John Kendrick Bill Butler Collin Klein Todd Moody Darren Sproles Michael Bishop Collin Klein Daniel Thomas Allan Evridge J.J. Smith L.J. Brown Daniel Thomas Lamark Brown Eric Hickson J.J. Smith | Drake Oklahoma State Oklahoma State Oklahoma ING GAMES [148] Opponent Iowa State Temple Colorado Nebraska Tennessee Oklahoma Kansas Colorado California Oklahoma State Iowa State Iowa State Northern Iowa Brigham Young Missouri Colorado Nebraska Nebraska Kent State Tennessee Tech Nebraska Missouri Colorado Omissouri Colorado Omissouri Colorado Omissouri Colorado Omissouri Colorado Missouri Colorado Omissouri Colorado | 10/7/200 11/18/3 11/4/200 9/11/9 11/22/8 10/23/200 10/27/7 11/7/8 10/24/200 8/23/200 11/5/201 11/15/9 10/15/7 11/13/201 11/14/9 9/17/201 11/17/9 9/17/201 11/12/9 11/12/9 11/12/9 11/12/9 11/12/9 11/12/9 11/12/9 11/12/9 11/12/9 11/12/9 11/12/9 11/12/9 11/11/9 9/12/200 11/12/200 11/12/9 11/11/9 9/12/200 11/12/9 11/11/9 9/12/200 11/12/9 11/11/9 11/12/9 11/11/9 11/12/9 11/11/9 |
| Collin Klein, 2011 Ell Roberson, 2002 Season By Class Senior Rk Player, Year 1. Daniel Thomas, 2010 2. Darren Sproles, 2004 3. Josh Scobey, 2001 4. Isaac Jackson, 1973 5. James Johnson, 2007 Unior Rk Player, Year 1. Darren Sproles, 2003 2. Daniel Thomas, 2009 3. Collin Klein, 2011 4. Eric Gallon, 1991 5. Ell Roberson, 2002 Sophomore Rk Player, Year 1. Darren Sproles, 2002 2. Cornelius Davis, 1966 3. John Hubert, 2011 4. Eric Hickson, 1995 5. Ell Roberson, 2001 Freshman Rk Player, Vear 1. Leon Patton, 2006 2. Roosevelt Duncan, 1976 | 202 | Yds1,5851,3181,2631,1371,106 Yds1,9861,2651,1411,1021,032 Yds1,4651,028970816643 Yds643 | Josh Scobey, 2001 * Tied the Big 12 and NCAA FB Career Rk Player, Years 1. Collin Klein, 2010-12 2. Darren Sproles, 2001-0 3. Ell Roberson, 2000-03. 4. Josh Scobey, 2000-01. 5. Daniel Thomas, 2009-1 6. Jonathan Beasley, 1997- Eric Hickson, 1994-95, 8. Michael Bishop, 1997- Mack Herron, 1968-69. 10. J.J. Smith, 1991-94 Career By Quarterb Collin Klein, 2010-12 200-YARD RU Yards Name 292 Darren Sproles 273 Darren Sproles 273 Darren Sproles 269 Daniel Thomas 252 Mike Lawrence 235 Darren Sproles 234 Daniel Thomas 228 Ell Roberson 227 J.J. Smith 221 Darren Sproles | S Quarterback Records 4 | TDs | 152 151 150 Yards 149 148 147 147 147 147 145 144 144 144 142 141 141 140 139 139 138 138 138 137 137 137 | Doug Roether Leon Patton Dougal Russell D-YARD RUSH Name Josh Scobey Frank Murphy L.J. Brown Allen Webb Josh Scobey Isaac Jackson Tony Jordan Daniel Thomas Ell Roberson Collin Klein Eric Hickson Mack Green John Kendrick Bill Butler Collin Klein Todd Moody Darren Sproles Michael Bishop Collin Klein Daniel Thomas Allan Ervidge J.J. Smith L.J. Brown Daniel Thomas Lamark Brown Eric Hickson J.J. Smith J.J. Smith | Drake Oklahoma State Oklahoma State Oklahoma ING GAMES [148] Opponent Iowa State Temple Colorado Nebraska Tennessee Oklahoma Kansas Colorado California Oklahoma State Iowa State | 10/7/200 11/18/3 11/4/200 9/11/9 11/22/8 10/23/200 11/200 10/27/7 11/7/8 10/24/200 11/5/201 11/11/9 9/14/8 9/25/7 11/3/201 11/17/8 11/5/200 11/14/9 9/17/201 9/26/200 11/2/200 11/12/9 9/27/200 11/10/9 11/15/9 9/27/200 11/15/9 9/27/200 11/15/9 9/27/200 11/15/9 9/27/200 11/15/9 9/27/200 11/15/9 9/24/9 |
| Collin Klein, 2011 Ell Roberson, 2002 Season By Class Senior Rk Player, Year 1. Daniel Thomas, 2010 2. Darren Sproles, 2004 3. Josh Scobey, 2001 4. Isaac Jackson, 1973. 5. James Johnson, 2007 Junior Rk Player, Year 1. Darren Sproles, 2003 2. Daniel Thomas, 2009 3. Collin Klein, 2011 4. Eric Gallon, 1991 5. Ell Roberson, 2002 Sophomore Rk Player, Year 1. Darren Sproles, 2002 2. Cornelius Davis, 1966 3. John Hubert, 2011 4. Eric Hickson, 1995 5. Ell Roberson, 2001 7. Erestman 7. Replayer, Year 7. Leon Patton, 2006 7. Roosewelt Duncan, 1976 7. Parrish Fisher, 2005 | 202 | Yds1,5851,3181,2631,1371,106 Yds1,9861,2651,1411,1021,032 Yds1,4651,028970816643 Yds643 Yds643 Yds | Josh Scobey, 2001 * Tied the Big 12 and NCAA FB Career Rk Player, Years 1. Collin Klein, 2010-12 2. Darren Sproles, 2001-0 3. Ell Roberson, 2000-03. 4. Josh Scobey, 2000-01. 5. Daniel Thomas, 2009-1 6. Jonathan Beasley, 1996 Eric Hickson, 1994-95, Mack Herron, 1968-69. 10. JJ. Smith, 1991-94 Career By Quarterh Collin Klein, 2010-12 200-YARD RU Yards Name 292 Darren Sproles 273 Darren Sproles 269 Daniel Thomas 252 Mike Lawrence 235 Darren Sproles 234 Daniel Thomas 252 Mike Lawrence 235 Darren Sproles 234 Dariel Thomas 252 BII Roberson 277 JJ. Smith 281 Darren Sproles 282 Ell Roberson 283 Darren Sproles 284 Darren Sproles 285 Darren Sproles | S Quarterback Records 4 97, 99-2000 97-98 8. Opponent LaLafayette Missouri North Texas Iowa State Oklahoma UCLA Nebraska UNLY W. Kentucky Iowa State | TDs | 152 151 150 100 Yards 149 148 147 147 147 145 145 144 144 144 142 141 141 140 139 138 138 138 138 137 137 137 | Doug Roether Leon Patton Dougal Russell PYARD RUSH Name Josh Scobey Frank Murphy L.J. Brown Allen Webb Josh Scobey Isaac Jackson Tony Jordan Daniel Thomas Ell Roberson Collin Klein Eric Hickson Mack Green John Kendrick Bill Butler Collin Klein Todd Moody Darren Sproles Michael Bishop Collin Klein Todd Moody Darren | Drake Oklahoma State Oklahoma State Oklahoma ING GAMES [148] Opponent lowa State Temple Colorado Nebraska Tennessee Oklahoma Kansas Colorado California Oklahoma State lowa State Oklahoma State Northern lowa Brigham Young Missouri Colorado Nebraska Nebraska Nebraska Kent State Tennessee Tech Nebraska Missouri Colorado Missouri Colorado Missouri Colorado Missouri Colorado Omissouri State Louisiana Colorado lowa State Minnesota Louisiana | 10/7/200 11/18/3 1 11/4/200 9/11/29/ 10/23/200 17/200 17/200 17/200 17/200 17/2/200 17/2/200 17/2/200 17/2/200 17/1/3/201 17/14/9 9/17/201 17/12/200 |
| Collin Klein, 2011 Ell Roberson, 2002 Season By Class Senior Rk Player, Year 1. Daniel Thomas, 2010 2. Darren Sproles, 2004 3. Josh Scobey, 2001 4. Isaac Jackson, 1973 5. James Johnson, 2007 Junior Rk Player, Year 1. Darren Sproles, 2003 2. Daniel Thomas, 2009 3. Collin Klein, 2011 4. Eric Gallon, 1991 5. Ell Roberson, 2002 Sophomore Rk Player, Year 1. Darren Sproles, 2002 2. Cornelius Davis, 1966 3. John Hubert, 2011 4. Eric Hickson, 1995 5. Ell Roberson, 2001 5. Ell Roberson, 2001 5. Ell Roberson, 2001 5. Ell Roberson, 2001 6. Ell Roberson, 2001 7. Ereshman Rk Player, Year 1. Leon Patton, 2006 2. Roosevelt Duncan, 1976 3. Parrish Fisher, 2005 4. Daniel Sams, 2012 5. Darren Sproles, 2001 | 202 | Yds1,5851,3181,2631,1371,106 Yds1,9861,2651,1411,1021,032 Yds1,4651,028970816643 Yds643 Yds643 Yds | Josh Scobey, 2001 * Tied the Big 12 and NCAA FB Career Rk Player, Years 1. Collin Klein, 2010-12 2. Darren Sproles, 2001-0 3. Ell Roberson, 2000-03. 4. Josh Scobey, 2000-01. 5. Daniel Thomas, 2009-1 6. Jonathan Beasley, 1996 Eric Hickson, 1994-95, 8. Michael Bishop, 1997-5 Mack Herron, 1968-69. 10. JJ. Smith, 1991-94 Career By Quarterh Collin Klein, 2010-12 200-YARD RU Yards Name 292 Darren Sproles 273 Darren Sproles 273 Darren Sproles 274 Darren Sproles 275 Darren Sproles 276 Daniel Thomas 277 JJ. Smith 278 Ell Roberson 279 JJ. Smith 279 Darren Sproles 270 Darren Sproles 271 Darren Sproles 272 JJ. Smith 273 Darren Sproles 273 Darren Sproles 274 Darren Sproles 275 Darren Sproles 276 Daniel Thomas 277 JJ. Smith 278 Darren Sproles 279 JJ. Smith 279 Darren Sproles 279 JJ. Smith 270 Darren Sproles 271 Darren Sproles 271 Darren Sproles 272 JJ. Smith | S Quarterback Records 4 | TDs | 152 151 150 100 Yards 149 148 147 147 147 145 145 144 144 144 142 141 140 140 139 138 138 138 138 137 137 137 137 | Doug Roether Leon Patton Dougal Russell PYARD RUSH Name Josh Scobey Frank Murphy L.J. Brown Allen Webb Josh Scobey Isaaca Jackson Tony Jordan Daniel Thomas Ell Roberson Mack Green John Kendrick Bill Butler Collin Klein Todd Moody Darren Sproles Michael Bishop Collin Klein Todd Moody Darren Sproles Michael Bishop Collin Klein LJ. Brown Daniel Thomas Allan Evridge J.J. Smith L.J. Brown Daniel Thomas Lamark Brown Eric Hickson J.J. Smith D.J. Smith Daniel Thomas Darren Sproles | Drake Oklahoma State Oklahoma State Oklahoma ING GAMES [148] Opponent lowa State Temple Colorado Nebraska Tennessee Oklahoma Kansas Colorado California Oklahoma State lowa State Oklahoma State Northern lowa Brigham Young Missouri Colorado Nebraska Nebraska Kent State Tennessee Tech Nebraska Missouri Colorado Missouri Colorado Missouri State Louisiana Colorado lowa State Minessee Tech Nebraska Missouri Colorado Louisiana Colorado Louisiana Louisiana Texas | 10/7/200 11/18/3 11/4/200 9/11/92 11/22/8 10/23/200 11/2/00 11/2/00 8/23/200 11/5/201 11/11/9 10/15/7 11/13/201 11/14/9 9/17/201 11/12/9 11/12/9 11/11/7 9/11/201 11/12/9 11/11/7 9/11/201 10/10/9 11/5/9 9/26/200 10/19/200 |
| Collin Klein, 2011 Collin Klein, 2011 Collin Klein, 2011 Collin Klein, 2012 Collin Klein, 2010 Collin Klein, 2011 Collin | 202 | Yds1,5851,3181,2631,1371,106 Yds1,9861,2651,1411,1021,032 Yds1,4651,028970816643 Yds643 Yds643 Yds | Josh Scobey, 2001 * Tied the Big 12 and NCAA FB Career Rk Player, Years 1. Collin Klein, 2010-12 2. Darren Sproles, 2001-0 3. Ell Roberson, 2000-03. 4. Josh Scobey, 2000-01. 5. Daniel Thomas, 2009-1 6. Jonathan Beasley, 1996 Eric Hickson, 1994-95, 8. Michael Bishop, 1997-9 Mack Herron, 1968-69. 10. JJ. Smith, 1991-94 Career By Quarterb Collin Klein, 2010-12 200-YARD RU Yards Name 292 Darren Sproles 273 Darren Sproles 273 Darren Sproles 274 Darren Sproles 275 Dariel Thomas 276 Dariel Thomas 277 JJ. Smith 271 Darren Sproles 272 JJ. Smith 272 Darren Sproles 273 Larren Sproles 274 Darren Sproles 275 Darren Sproles 276 Darren Sproles 277 JJ. Smith 277 Darren Sproles 278 Tony Jordan 279 Jordan 2704 Josh Scobey 2701 Darren Sproles 2700 LJ. Brown | S Quarterback Records 4 97, 99-2000 97-98 8. Opponent LaLafayette Missouri North Texas Iowa State Oklahoma UCLA Nebraska UNLY W. Kentucky Iowa State Kansas Iowa State Kansas Iowa State Air Force | TDs | 152 151 150 Yards 149 149 148 147 147 147 145 145 144 144 144 142 141 140 140 139 138 138 138 137 137 137 137 137 136 136 136 | Doug Roether Leon Patton Dougal Russell PYARD RUSH Name Josh Scobey Frank Murphy L.J. Brown Allen Webb Josh Scobey Isaac Jackson Tony Jordan Daniel Thomas Ell Roberson Collin Klein Eric Hickson Mack Green John Kendrick Bill Butler Collin Klein Todd Moody Darren Sproles Michael Bishop Collin Klein LJ. Brown Daniel Thomas Allan Evridge J.J. Smith L.J. Brown Daniel Thomas Lamark Brown Eric Hickson J.J. Smith J.J. Smith J.J. Smith Daniel Thomas Darren Sproles Darren Sproles Darren Sproles | Drake Oklahoma State Oklahoma State Oklahoma ING GAMES [148] Opponent lowa State Temple Colorado Nebraska Tennessee Oklahoma Kansas Colorado California Oklahoma State lowa State Oklahoma State Northern lowa Brigham Young Missouri Colorado Nebraska Nebraska Kent State Tennessee Tech Nebraska Missouri Colorado Louisiana Colorado Louisiana Texas Nebraska | 10/7/200 11/18/3 11/4/200 9/11/9 11/22/8 10/23/200 11/200 10/27/7 11/7/8 10/4/200 8/23/200 11/5/201 11/11/9 11/15/9 11/13/201 11/17/8 11/15/200 11/12/9 9/12/00 11/12/20 11/12/9 11/11/9 9/12/00 11/15/9 9/24/9 9/12/200 10/19/200 10/23/200 |
| Collin Klein, 2011 Ell Roberson, 2002 Season By Class Senior Rk Player, Year 1. Daniel Thomas, 2010 2. Darren Sproles, 2004 3. Josh Scobey, 2001 4. Isaac Jackson, 1973. 5. James Johnson, 2007 Junior Rk Player, Year 1. Darren Sproles, 2003 2. Daniel Thomas, 2009 3. Collin Klein, 2011 4. Eric Gallon, 1991 5. Ell Roberson, 2002 Sophomore Rk Player, Year 1. Darren Sproles, 2002 2. Cornelius Davis, 1966 3. John Hubert, 2011 4. Eric Hickson, 1995 5. Ell Roberson, 2001 Freshman Rk Player, Year 1. Leon Patton, 2006 2. Roosevelt Duncan, 1976 3. Parrish Fisher, 2005 4. Daniel Sams, 2012 Career Rk Player, Years | 202 | Yds1,5851,3181,2631,1371,106 Yds1,9861,2651,1411,1021,032 Yds1,4651,028970816643 Yds643 Yds643 Yds609304289210 Yds210 | Josh Scobey, 2001 * Tied the Big 12 and NCAA FB Career Rk Player, Years 1. Collin Klein, 2010-12 2. Darren Sproles, 2001-0 3. Ell Roberson, 2000-03. 4. Josh Scobey, 2000-01. 5. Daniel Thomas, 2009-1 6. Jonathan Beasley, 1996 Eric Hickson, 1994-95, 8. Michael Bishop, 1997-9 Mack Herron, 1968-69. 10. JJ. Smith, 1991-94 Career By Quarterb Collin Klein, 2010-12 200-YARD RU Yards Name 292 Darren Sproles 273 Darren Sproles 273 Darren Sproles 274 Darren Sproles 275 Dariel Thomas 276 Dariel Thomas 277 JJ. Smith 271 Darren Sproles 272 JJ. Smith 272 Darren Sproles 273 Larren Sproles 274 Darren Sproles 275 Darren Sproles 276 Darren Sproles 277 JJ. Smith 277 Darren Sproles 278 Tony Jordan 279 Jordan 2704 Josh Scobey 2701 Darren Sproles 2700 LJ. Brown | S Quarterback Records 4 97, 99-2000 97-98 8. Opponent LaLafayette Missouri North Texas Iowa State Oklahoma UCLA Nebraska UNLY W. Kentucky Iowa State Kansas Iowa State Kansas Iowa State Air Force | TDs | 152 151 150 100 Yards 149 148 147 147 147 145 145 144 144 144 142 141 140 140 139 138 138 138 138 137 137 137 137 | Doug Roether Leon Patton Dougal Russell PYARD RUSH Name Josh Scobey Frank Murphy L.J. Brown Allen Webb Josh Scobey Isaaca Jackson Tony Jordan Daniel Thomas Ell Roberson Mack Green John Kendrick Bill Butler Collin Klein Todd Moody Darren Sproles Michael Bishop Collin Klein Todd Moody Darren Sproles Michael Bishop Collin Klein LJ. Brown Daniel Thomas Allan Evridge J.J. Smith L.J. Brown Daniel Thomas Lamark Brown Eric Hickson J.J. Smith D.J. Smith Daniel Thomas Darren Sproles | Drake Oklahoma State Oklahoma State Oklahoma ING GAMES [148] Opponent Iowa State Temple Colorado Nebraska Tennessee Oklahoma Kansas Colorado California Oklahoma State Iowa State Iowa State Iowa State Iowa State Iowa State Ioklahoma State Iowa State Ioklahoma State Iowa State Ioklahoma State Iowa State Ioklahoma Sta | 10/7/200 11/18/3 11/4/200 9/11/9 11/22/8 10/23/200 11/200 8/23/200 11/5/201 11/11/9 9/14/8 9/25/7 11/13/201 11/14/9 9/17/201 11/12/9 11/17/9 11/17/9 11/17/9 9/17/201 11/17/9 9/17/201 11/17/9 9/17/200 10/19/200 10/19/200 10/23/200 10/23/200 10/3/200 8/31/200 |
| Collin Klein, 2011 Ell Roberson, 2002 Season By Class Senior Rk Player, Year 1. Daniel Thomas, 2010 2. Darren Sproles, 2004 3. Josh Scobey, 2001 4. Isaac Jackson, 1973. 5. James Johnson, 2007 Junior Rk Player, Year 1. Darren Sproles, 2003 2. Daniel Thomas, 2009 3. Collin Klein, 2011 4. Eric Gallon, 1991 5. Ell Roberson, 2002 Sophomore Rk Player, Year 1. Darren Sproles, 2002 2. Cornelius Davis, 1966 3. John Hubert, 2011 4. Eric Hickson, 1995 5. Ell Roberson, 2001 7. Eric Hickson, 1995 7. Ell Roberson, 2001 7. Eric Hickson, 1995 7. Ell Roberson, 2001 7. Erestman 7. Leon Patton, 2006 7. Roosewelt Duncan, 1976 7. Parrish Fisher, 2005 7. Darren Sproles, 2001 7. Carreer | | Yds1,5851,3181,2631,1371,106 Yds1,9861,2651,1411,1021,032 Yds1,4651,4651,4651,028970816643 Yds643 Yds643 Yds643 Yds643 Yds649289210 Yds 4,979 | Josh Scobey, 2001 * Tied the Big 12 and NCAA FB Career Rk Player, Years 1. Collin Klein, 2010-12 2. Darren Sproles, 2001-0 3. Ell Roberson, 2000-03. 4. Josh Scobey, 2000-01. 5. Daniel Thomas, 2009-1 6. Jonathan Beasley, 1996 Eric Hickson, 1994-95, 8. Michael Bishop, 1997-5 Mack Herron, 1968-69. 10. JJ. Smith, 1991-94 Career By Quarterh Collin Klein, 2010-12 200-YARD RU Yards Name 292 Darren Sproles 273 Darren Sproles 273 Darren Sproles 274 Darren Sproles 275 Darren Sproles 276 Daniel Thomas 277 JJ. Smith 277 Darren Sproles 278 Ell Roberson 279 JJ. Smith 279 Darren Sproles 280 Darren Sproles 291 Darren Sproles 292 Darren Sproles 293 Darren Sproles 294 Daniel Thomas 295 Darren Sproles 296 Daniel Thomas 297 JJ. Smith 298 Ell Roberson 299 Darren Sproles 200 LJ. Brown 150-YARD RUSI | S Quarterback Records 4 97, 99-2000 97-98 8. ack SHING GAME: Opponent LaLafayette Missouri North Texas lowa State Oklahoma UCLA Nebraska UNLV W. Kentucky lowa State Kansas lowa State Air Force HING GAMES [44] | TDs | 152 151 150 Yards 149 148 147 147 147 147 145 144 144 144 144 142 142 141 140 139 139 138 138 137 137 137 137 137 136 136 136 135 | Doug Roether Leon Patton Dougal Russell D-YARD RUSH Name Josh Scobey Frank Murphy L.J. Brown Allen Webb Josh Scobey Isaac Jackson Tony Jordan Daniel Thomas Ell Roberson Collin Klein Fric Hickson Mack Green John Kendrick Bill Butler Collin Klein Todd Moody Darren Sproles Michael Bishop Collin Klein Daniel Thomas Allan Evridge J.J. Smith L.J. Brown Daniel Thomas Lamark Brown Eric Hickson J.J. Smith J.J. Smith J.J. Smith Daniel Thomas Darren Sproles Darren Sproles Darren Sproles Darren Sproles Darren Sproles Darren Sproles | Drake Oklahoma State Oklahoma State Oklahoma ING GAMES [148] Opponent lowa State Temple Colorado Nebraska Tennessee Oklahoma Kansas Colorado California Oklahoma State lowa State Oklahoma State Northern lowa Brigham Young Missouri Colorado Nebraska Nebraska Kent State Tennessee Tech Nebraska Missouri Colorado Louisiana Colorado Louisiana Texas Nebraska | 10/7/200 11/18/3 1 |
| Collin Klein, 2011 Ell Roberson, 2002 Season By Class Senior Rk Player, Year 1. Daniel Thomas, 2010 2. Darren Sproles, 2004 3. Josh Scobey, 2001 4. Isaac Jackson, 1973. 5. James Johnson, 2007 Junior Rk Player, Year 1. Darren Sproles, 2003 2. Daniel Thomas, 2009 3. Collin Klein, 2011 4. Eric Gallon, 1991 5. Ell Roberson, 2002 Sophomore Rk Player, Year 1. Darren Sproles, 2002 2. Cornelius Davis, 1966 3. John Hubert, 2011 4. Eric Hickson, 1995 5. Ell Roberson, 2002 7. Ell Roberson, 2001 7. Ell Robers | | Yds1,5851,3181,2631,1371,106 Yds1,9861,2651,1411,1021,032 Yds1,4651,1421,032 Yds4,4651,28 | Josh Scobey, 2001 * Tied the Big 12 and NCAA FB Career Rk Player, Years 1. Collin Klein, 2010-12 2. Darren Sproles, 2001-0 3. Ell Roberson, 2000-03. 4. Josh Scobey, 2000-01. 5. Daniel Thomas, 2009-1 6. Jonathan Beasley, 1996 Eric Hickson, 1994-95, 8. Michael Bishop, 1997-5 Mack Herron, 1968-69. 10. JJ. Smith, 1991-94 Career By Quarterb Collin Klein, 2010-12 200-YARD RU Yards Name 292 Darren Sproles 273 Darren Sproles 273 Darren Sproles 274 Daniel Thomas 255 Mike Lawrence 255 Darren Sproles 254 Daniel Thomas 258 Ell Roberson 259 Darren Sproles 250 LJ. Smith 250 Darren Sproles 269 LJ. Smith 261 Darren Sproles 279 JJ. Smith 270 Darren Sproles 281 Tony Jordan 294 Josh Scobey 295 Darren Sproles 296 LJ. Brown 150-YARD RUSI Yards Name | S Quarterback Records 4 4 4 9 9 9 9 9 9 9 9 9 9 9 9 9 9 9 9 | TDs | 152 151 150 Yards 149 148 147 147 147 145 145 144 144 142 141 140 140 139 138 138 138 137 137 137 137 137 137 137 137 137 137 | Doug Roether Leon Patton Dougal Russell PYARD RUSH Name Josh Scobey Frank Murphy L.J. Brown Allen Webb Josh Scobey Isaac Jackson Tony Jordan Daniel Thomas Ell Roberson Collin Klein Eric Hickson Mack Green John Kendrick Bill Butler Collin Klein Todd Moody Darren Sproles Michael Bishop Collin Klein Todd Moody Darren Sproles J.J. Smith L.J. Brown Daniel Thomas Lamark Brown Eric Hickson J.J. Smith Daniel Thomas Darren Sproles Darren Sproles Darren Sproles Darren Sproles J.J. Smith | Drake Oklahoma State Oklahoma State Oklahoma ING GAMES [148] Opponent Iowa State Temple Colorado Nebraska Tennessee Oklahoma Kansas Colorado California Oklahoma State Iowa State Oklahoma State Oklahoma State Northern Iowa Brigham Young Missouri Colorado Nebraska Nebraska Kent State Tennessee Tech Nebraska Missouri Colorado Missouri State Louisiana Colorado Iowa State Louisiana Colorado Iowa State Uninesota Louisiana Colorado Iowa State Minnesota Louisiana Texas Nebraska Miscouri Kentucky Kansas | 10/7/200 11/18/3 1 |
| Collin Klein, 2011 Ell Roberson, 2002 Season By Class Senior Rk Player, Year 1. Daniel Thomas, 2010 2. Darren Sproles, 2004 3. Josh Scobey, 2001 4. Isaac Jackson, 1973 | | Yds1,5851,3181,2631,1371,106 Yds1,9861,2651,1411,032 Yds1,4651,4651,028970816643 Yds609304289235210 Yds 4,979 2,850 2,818 | Josh Scobey, 2001 * Tied the Big 12 and NCAA FB Career Rk Player, Years 1. Collin Klein, 2010-12 2. Darren Sproles, 2001-0 3. Ell Roberson, 2000-03. 4. Josh Scobey, 2000-01 5. Daniel Thomas, 2009-1 6. Jonathan Beasley, 1996 Eric Hickson, 1994-95, 8. Michael Bishop, 1997-9 Mack Herron, 1968-69. 10. J.J. Smith, 1991-94 Career By Quarterb Collin Klein, 2010-12 200-YARD RU Yards Name 292 Darren Sproles 273 Darren Sproles 269 Daniel Thomas 252 Mike Lawrence 235 Darren Sproles 269 Daniel Thomas 252 Mike Lawrence 235 Darren Sproles 234 Daniel Thomas 252 Mike Lawrence 235 Darren Sproles 204 Darren Sproles 205 LJ. Smith 207 Darren Sproles 208 LJ. Smith 209 Darren Sproles 209 LJ. Brown 150-YARD RUSI Yards Name 198 Name | S Quarterback Records 4 1 1 1 1 1 1 1 1 1 1 1 1 | TDs | 152 151 150 Yards 149 149 148 147 147 147 145 145 144 144 144 142 141 140 139 139 138 138 138 137 137 137 137 137 137 137 137 137 137 | Doug Roether Leon Patton Dougal Russell PYARD RUSH Name Josh Scobey Frank Murphy L.J. Brown Allen Webb Josh Scobey Isaac Jackson Tony Jordan Daniel Thomas Ell Roberson Collin Klein Eric Hickson Mack Green John Kendrick Bill Butler Collin Klein Todd Moody Darren Sproles Michael Bishop Collin Klein Daniel Thomas Allan Evridge J.J. Smith L.J. Brown Daniel Thomas Lamark Brown Eric Hickson J.J. Smith J.J. Smith J.J. Smith J.J. Smith Daniel Thomas Darren Sproles | Drake Oklahoma State Oklahoma State Oklahoma ING GAMES [148] Opponent Iowa State Temple Colorado Nebraska Tennessee Oklahoma Kansas Colorado California Oklahoma State Iowa State Iowa State Northern Iowa Brigham Young Missouri Colorado Nebraska Nebraska Kent State Tennessee Tech Nebraska Missouri Colorado Missouri Colorado Missouri Colorado Missouri Colorado Missouri Colorado Owa State Iowa State Nebraska Missouri Colorado Iowa State Minnesota Louisiana Iowa State Minnesota Louisiana Iowa State Minnesota Louisiana Iowa State Iowa St | 10/7/2006 11/18/33 Date 11/4/2001 9/11/93 11/22/88 10/23/2000 1/1/2001 10/27/73 11/7/83 10/24/2005 8/23/2003 11/5/2011 11/11/93 9/25/73 11/13/2016 11/11/2001 11/12/2001 11/12/2001 11/12/2001 11/12/2001 11/12/2001 11/15/94 9/17/2011 9/26/20003 11/12/2001 11/12/2001 11/15/94 9/11/2011 9/27/2003 10/19/2003 11/1/44 9/16/72 |
| Collin Klein, 2011 Ell Roberson, 2002 Season By Class Senior Rk Player, Year 1. Daniel Thomas, 2010 2. Darren Sproles, 2004 3. Josh Scobey, 2001 4. Isaac Jackson, 1973 5. James Johnson, 2007 Junior Rk Player, Year 1. Darren Sproles, 2003 2. Daniel Thomas, 2009 3. Collin Klein, 2011 4. Eric Gallon, 1991 5. Ell Roberson, 2002 Sophomore Rk Player, Year 1. Darren Sproles, 2002 2. Cornelius Davis, 1966 3. John Hubert, 2011 4. Eric Hickson, 1995 5. Ell Roberson, 2001 Freshman Rk Player, Year 1. Leon Patton, 2006 2. Roosevelt Duncan, 1976 3. Parrish Frisher, 2005 4. Daniel Sams, 2012 5. Darren Sproles, 2001 Career Rk Player, Years 1. Darren Sproles, 2001 Career Rk Player, Years 1. Darren Sproles, 2001 Career Rk Player, Years 1. Darren Sproles, 2001 Career Rk Player, Years 1. Darren Sproles, 2001-04 2. Daniel Thomas, 2009-10 3. Ell Roberson, 2000-03 4. Eric Hickson, 1994-95, 1997-98 | | Yds1,5851,3181,2631,1371,1061,2631,1371,1061,2651,2651,1411,1021,0321,4651,028970816643643285210210285210 | Josh Scobey, 2001 * Tied the Big 12 and NCAA FB Career Rk Player, Years 1. Collin Klein, 2010-12 2. Darren Sproles, 2001-0 3. Ell Roberson, 2000-03. 4. Josh Scobey, 2000-01. 5. Daniel Thomas, 2009-1 6. Jonathan Beasley, 1997- Mack Herron, 1968-69. 10. J.J. Smith, 1991-94 Career By Quarterb Collin Klein, 2010-12 200-YARD RU Yards Name 292 Darren Sproles 273 Darren Sproles 273 Darren Sproles 273 Darren Sproles 274 Daniel Thomas 252 Mike Lawrence 235 Darren Sproles 234 Daniel Thomas 252 Mike Lawrence 235 Darren Sproles 234 Daniel Thomas 252 Mike Lawrence 235 Darren Sproles 236 Darren Sproles 237 Darren Sproles 238 Ell Roberson 249 Josh Scobey 201 Darren Sproles 210 L.J. Brown 150-YARD RUSI Yards Name 180 Josh Scobey 196 Michael Bishop | S Quarterback Records 4 | TDs | 152 151 150 100 Yards 149 148 147 147 147 145 145 144 144 144 142 141 141 140 139 138 138 138 138 137 137 137 137 137 137 137 137 137 137 | Doug Roether Leon Patton Dougal Russell PYARD RUSH Name Josh Scobey Frank Murphy L.J. Brown Allen Webb Josh Scobey Isaac Jackson Tony Jordan Daniel Thomas Ell Roberson Collin Klein Eric Hickson Mack Green John Kendrick Bill Butler Collin Klein Todd Moody Darren Sproles Michael Bishop Collin Klein Daniel Thomas Allan Evridge J.J. Smith L.J. Brown Daniel Thomas Lamark Brown Eric Hickson J.J. Smith J.J. Smith D.J. Smith Dariel Thomas Darren Sproles Darren Sproles J.J. Smith Eric Gallon Mike Zeleznak Doun Gene Keady | Drake Oklahoma State Oklahoma State Oklahoma ING GAMES [148] Opponent Iowa State Temple Colorado Nebraska Tennessee Oklahoma Kansas Colorado California Oklahoma State Iowa State Iowa State Iowa State Iowa State Iowa State Ionorado Nebraska Nebraska Missouri Colorado Missouri State Louisiana Colorado Iowa State Minnesota Louisiana Texas Nebraska W. Kentucky Kansas Temple Nebraska Brigham Young Wyoming | 10/7/2006 11/18/33 Date 11/4/2001 9/11/92 11/22/80 11/22/80 11/22/80 11/2001 10/27/73 11/7/83 10/24/2005 8/23/2003 11/5/2011 11/11/97 11/17/501 11/17/80 11/17/80 11/17/80 11/17/80 11/17/99 |
| Collin Klein, 2011 Ell Roberson, 2002 Season By Class Senior Rk Player, Year 1. Daniel Thomas, 2010 2. Darren Sproles, 2004 3. Josh Scobey, 2001 4. Isaac Jackson, 1973 | Att 815 545 604 507 601 | Yds1,5851,3181,2631,1371,106 Yds1,9861,2651,1411,032 Yds1,4651,4651,028970816643 Yds609304289235210 Yds 4,979 2,850 2,818 | Josh Scobey, 2001 * Tied the Big 12 and NCAA FB Career Rk Player, Years 1. Collin Klein, 2010-12 2. Darren Sproles, 2001-0 3. Ell Roberson, 2000-03. 4. Josh Scobey, 2000-01 5. Daniel Thomas, 2009-1 6. Jonathan Beasley, 1996 Eric Hickson, 1994-95, 8. Michael Bishop, 1997-9 Mack Herron, 1968-69. 10. J.J. Smith, 1991-94 Career By Quarterb Collin Klein, 2010-12 200-YARD RU Yards Name 292 Darren Sproles 273 Darren Sproles 269 Daniel Thomas 252 Mike Lawrence 235 Darren Sproles 269 Daniel Thomas 252 Mike Lawrence 235 Darren Sproles 234 Daniel Thomas 252 Mike Lawrence 235 Darren Sproles 204 Darren Sproles 205 LJ. Smith 207 Darren Sproles 208 LJ. Smith 209 Darren Sproles 209 LJ. Brown 150-YARD RUSI Yards Name 198 Name | S Quarterback Records 4 1 1 1 1 1 1 1 1 1 1 1 1 | TDs | 152 151 150 Yards 149 149 148 147 147 147 145 145 144 144 144 142 141 140 139 139 138 138 138 137 137 137 137 137 137 137 137 137 137 | Doug Roether Leon Patton Dougal Russell PYARD RUSH Name Josh Scobey Frank Murphy L.J. Brown Allen Webb Josh Scobey Isaac Jackson Tony Jordan Daniel Thomas Ell Roberson Collin Klein Eric Hickson Mack Green John Kendrick Bill Butler Collin Klein Todd Moody Darren Sproles Michael Bishop Collin Klein Daniel Thomas Allan Evridge J.J. Smith L.J. Brown Daniel Thomas Lamark Brown Eric Hickson J.J. Smith J.J. Smith J.J. Smith J.J. Smith Daniel Thomas Darren Sproles | Drake Oklahoma State Oklahoma State Oklahoma ING GAMES [148] Opponent Iowa State Temple Colorado Nebraska Tennessee Oklahoma Kansas Colorado California Oklahoma State Iowa State Iowa State Northern Iowa Brigham Young Missouri Colorado Nebraska Nebraska Kent State Tennessee Tech Nebraska Missouri Colorado Missouri Colorado Missouri Colorado Missouri Colorado Missouri Colorado Owa State Iowa State Nebraska Missouri Colorado Iowa State Minnesota Louisiana Iowa State Minnesota Louisiana Iowa State Minnesota Louisiana Iowa State Iowa St | 10/7/2006 11/18/33 |



| 130 | John Hubert | Oklahoma | 9/22/2012 |
|------------|-----------------------------------|------------------------------------|-------------------------|
| 130 | Darren Sproles | Oklahoma State | 10/12/2002 |
| 130 130 | Lee Pickett Bill Butler | Oklahoma State Oklahoma State | 10/29/88 11/7/70 |
| 129 | James Johnson | Nebraska | 11/10/2007 |
| 128 | Darren Sproles | Texas | 10/4/2003 |
| 128 128 | Eric Gallon Bill Butler | Iowa State | 11/9/91 |
| 128 | Henry Hawthorne | Memphis Colorado | 11/20/71 10/3/70 |
| 127 | Collin Klein | Texas | 11/6/2010 |
| 127 | James Johnson | Missouri | 10/21/2006 |
| 127 126 | J.J. Smith John Hubert | UNLV Missouri | 9/25/93 10/8/2011 |
| 126 | Darrell Ray Dickey | South Dakota | 9/12/81 |
| 126 | Roosevelt Duncan | Oklahoma State | 10/7/78 |
| 125 124 | Cornelius Davis Darren Sproles | New Mexico Baylor | 9/24/66 10/26/2002 |
| 124 | Eric Hickson | Texas | 9/19/98 |
| 123 | Mack Green | Air Force | 9/30/78 |
| 123 121 | Mack Herron | Baylor Colorado | 9/20/69 |
| 121 | Darren Sproles Chris Claybon | Louisiana Tech | 10/5/2002 9/2/2000 |
| 121 | Eric Hickson | Kansas | 10/28/95 |
| 121 | Isaac Jackson | Kansas | 10/13/73 |
| 120 120 | John Hubert Mike Montgomery | Iowa State Arizona State | 12/3/2011 9/26/70 |
| 119 | Thomas Clayton | Louisville | 9/23/2006 |
| 119 | Ell Roberson | Nebraska | 11/10/2001 |
| 119 | Ell Roberson | USC | 9/8/2001 |
| 118 118 | Darren Sproles Mike Lawrence | Arizona State Kansas | 12/27/2002 10/28/95 |
| 117 | Eric Hickson | lowa State | 10/24/98 |
| 117 | Bill Gallagher | South Dakota State | 9/17/60 |
| 117 | Mike Zeleznak | Iowa State | 11/15/41 |
| 116 116 | Collin Klein Darren Sproles | Kansas Missouri | 10/6/2012 11/23/2002 |
| 115 | James Johnson | Iowa State | 10/28/2006 |
| 115 | Ell Roberson | Oklahoma | 9/29/2001 |
| 115 115 | Eric Hickson Tony Jordan | Akron Texas Christian | 9/23/95 9/20/86 |
| 115 | L.J. Brown | South Dakota | 9/20/80 |
| 115 | Ralph Graham | Oklahoma | 11/18/33 |
| 114 | James Johnson | Missouri State | 9/15/2007 |
| 114 113 | J.J. Smith Collin Klein | Rice Baylor | 9/17/94 10/1/2011 |
| 113 | Daniel Thomas | Baylor | 10/23/2010 |
| 113 | Leon Patton | Baylor | 10/27/2007 |
| 113 113 | Josh Scobey J.J. Smith | Louisiana Tech Oklahoma | 11/17/2001 10/29/94 |
| 113 | Stan Weber | Nebraska | 10/29/83 |
| 113 | Gene Keady | Marquette | 11/10/56 |
| 112 | Leon Patton | Missouri | 10/21/2006 |
| 112 112 | Josh Scobey Joe Hall | New Mexico State Oklahoma State | 9/22/2001 10/23/99 |
| 112 | Lee Pickett | Tulane | 9/17/88 |
| 111 | James Johnson | San Jose State | 9/8/2007 |
| 111 111 | Josh Scobey Rod Schiller | Texas Tech Oklahoma | 10/13/2001 10/30/93 |
| 111 | Todd Moody | Colorado | 11/23/85 |
| 110 | Collin Klein | Texas Tech | 10/15/2011 |
| 110 110 | Darren Sproles Isaac Jackson | Kansas Kansas | 11/2/2002 10/14/72 |
| 109 | loe Hall | Baylor | 10/30/99 |
| 109 | Eric Hickson | Indiana State | 9/5/98 |
| 109 | J.J. Smith | Missouri | 11/14/92 |
| 109 109 | Mark Hundley Mark Hundley | South Dakota Iowa State | 9/18/82 10/31/81 |
| 109 | Mack Green | Kansas | 11/5/77 |
| 108 | Eric Hickson | Baylor | 11/7/98 |
| 108 108 | Isaac Jackson Cornelius Davis | Nebraska Iowa State | 11/17/73 |
| 108 | Eric Hickson | Temple | 11/12/66 9/2/95 |
| 106 | John Hubert | Miami | 9/8/2012 |
| 106 | Daniel Thomas | Texas | 11/6/2010 |
| 106 106 | Marlon Charles Eric Gallon | Cincinnati Northern Illinois | 9/14/96 9/21/91 |
| 106 | Tony Jordan | Colorado | 11/21/87 |
| 106 | Ralph Pfeifer | Missouri | 11/16/57 |
| 105 | Collin Klein | Iowa State | 10/13/2012 |
| 105 105 | Mike Lawrence Stan Weber | Texas A&M Tennessee Tech | 10/18/97 9/15/84 |
| 105 | Roscoe Scobey | Wake Forest | 9/27/75 |
| 105 | Dennis Kane | Oklahoma State | 11/12/49 |
| 104 104 | Daniel Thomas Michael Bishop | Massachusetts Missouri | 9/5/2009 11/21/98 |
| 104 | Don Calhoun | Tampa | 9/30/72 |
| 103 | Collin Klein | Texas | 12/1/2012 |

| 103 | Collin Klein | Texas A&M | 11/12/2011 |
|-----|------------------|-------------------|------------|
| 103 | Allen Webb | Colorado | 11/13/2004 |
| 103 | Darren Sproles | Iowa State | 11/9/2002 |
| 103 | Bill Butler | Tulsa | 9/18/71 |
| 102 | Leon Patton | Kansas | 11/18/2006 |
| 102 | Thomas Clayton | Missouri | 11/19/2005 |
| 102 | Mike Lawrence | Iowa State | 11/22/97 |
| 102 | J.J. Smith | Nebraska | 10/16/93 |
| 102 | Rod Schiller | New Mexico State | 9/4/93 |
| 102 | Pat Jackson | Northern Illinois | 9/22/90 |
| 102 | Isaac Jackson | Tampa | 9/29/73 |
| 102 | Cornelius Davis | Oklahoma | 11/5/66 |
| 102 | Willis Crenshaw | Arizona | 11/10/62 |
| 101 | John Hubert | Kansas | 10/9/2012 |
| 101 | Daniel Thomas | Oklahoma State | 10/30/2010 |
| 101 | Darren Sproles | McNeese State | 9/6/2003 |
| 101 | Michael Bishop | Texas A&M | 12/5/98 |
| 100 | Mike Lawrence | Northern Illinois | 9/30/95 |
| 100 | Tony Jordan | Missouri | 10/10/87 |
| 100 | Greg Dageforde | Colorado | 11/19/83 |
| 100 | Roosevelt Duncan | Air Force | 9/29/79 |
| 100 | Steve Grogan | Memphis | 10/6/73 |
| | | | |

DOUBLE 100-YARD GAMES [12]

| 387Ell Roberson (228) / Darren Sproles (159) vs. Nebraska, 11/16/2002 |
|--|
| 320Darren Sproles (175) / Ell Roberson (145) vs. California, 8/23/2003 |
| 303Josh Scobey (172) / Ell Roberson (131) vs. Iowa State, 11/3/2001 |
| 300LJ. Brown (200) / Roosevelt Duncan (100) vs. Air Force, 9/29/79 |
| 299Ell Roberson (178) / Darren Sproles (121) vs. Colorado, 10/5/2002 |
| 284Josh Scobey (165) / Ell Roberson (119) vs. USC, 9/8/2001 |
| 282Allen Webb (147) / Darren Sproles (135) vs. Nebraska, 10/23/2004 |
| 265Dougal Russell (150) / Ralph Graham (115) vs. Oklahoma, 11/18/33 |
| 239James Johnson (127) / Leon Patton (112) vs. Missouri, 10/21/2006 |
| 239Eric Hickson (121) / Mike Lawrence (118) vs. Kansas, 10/28/95 |
| 233Collin Klein (127)/Daniel Thomas (106) vs. Texas, 11/6/2010 |
| 231lsaac Jackson (131) / Steve Grogan (100) vs. Memphis, 10/6/73 |
| 217Collin Klein (116) / John Hubert (101) vs. Kansas, 10/6/2012 |
| |

CONSECUTIVE 100-YARD GAMES 10 – Darren Suroles

| 0 – Darren Sproles | |
|--------------------------------|-----|
| at Colorado, 10/5/2002 | 121 |
| vs. Oklahoma State, 10/12/2002 | 130 |
| vs. Texas, 10/19/2002 | 136 |
| at Baylor, 10/26/2002 | 124 |

| at Kansas, 11/2/2002 | |
|--|-----|
| vs. Iowa State, 11/9/2002 | |
| vs. Nebraska, 11/16/2002 | |
| at Missouri, 11/23/2002 | |
| vs. Arizona State, 12/27/2002 | |
| vs. California, 8/23/2003 | 14 |
| 6 — Isaac Jackson | |
| vs. Tulsa, 9/22/73 | |
| vs. Tampa, 9/29/73 | |
| vs. Memphis, 10/6/73 | |
| vs. Kansas, 10/13/73 | |
| vs. Iowa State, 10/20/73 | |
| vs. Oklahoma, 10/27/73 | 147 |
| 5 – Darren Sproles | |
| vs. Baylor, 11/1/2003 | |
| at Iowa State, 11/8/2003 | |
| at Nebraska, 11/15/2003 | |
| vs. Missouri, 11/22/2003 | |
| vs. Oklahoma, 12/6/2003 | 23 |
| 3 – Daniel Thomas | |
| vs. UCLA, 9/4/2010 | |
| vs. Missouri State, 9/11/2010 | |
| vs. Iowa State, 9/18/2010 | 18 |
| 3 — Daniel Thomas | |
| at Baylor, 10/23/2010 | |
| vs. Oklahoma State, 10/30/2010 | |
| vs. Texas, 11/6/2010 | 106 |
| 3 – Joe Hall | |
| vs. Utah State, 10/16/99 | 19; |
| vs. Oklahoma State, 10/23/99 | |
| vs. Baylor, 10/30/99 | 105 |
| 3 – Michael Bishop | 144 |
| vs. Nebraska, 11/14/98 | |
| vs. Missouri, 11/21/98 | |
| vs. Texas A&M, 12/5/98 | 1U |
| 3 – J.J. Smith | 11/ |
| vs. Oklahoma, 10/29/94 | |
| vs. Iowa State, 11/5/94 | |
| vs. Missouri, 11/12/94 | 130 |
| 3 – J.J. Smith | 10" |
| vs. UNLV, 9/25/93 | |
| vs. Kansas, 10/9/93 | |
| vs. Nebraska, 10/16/93 | 102 |
| 3 – Eric Gallon vs. Iowa State. 11/9/91 | 100 |
| | |
| vs. Missouri, 11/16/91 | |
| vs. Oklahoma State, 11/23/91 | 1/6 |



Team Single-Game Highs - Yards



TEAM RECORDS

| Most Attempts | |
|-------------------|--|
| | 63, vs. Colorado, 11/22/69 |
| Season | 510 (2007 - 12 games) |
| Fewest Attempts | |
| • | 4, vs. Texas, 11/6/2010 (since 1968) |
| | 56 (1953 - 10 games) |
| Most Completions | } |
| | 36, at Oklahoma State, 10/20/2007 |
| | 322 (2007 - 12 games) |
| Fewest Completio | ns |
| • | 2, seven times (since 1968) |
| | Last time: vs. Texas, 11/6/2010 |
| | 26 (1953 - 10 games) |
| Most Interception | S |
| | 7, vs. Nebraska, 11/14/70 |
| | 34 (1970 - 11 games) |
| Fewest Intercepti | ons |
| | 0, many times |
| | Last time: vs. Oklahoma State, 11/3/2012 |
| | 3 (1953 - 10 games) |
| | 5 (1998 - 12 games) |
| | |
| | 6 (2011 - 13 games) |
| Most Yards | |
| | |
| Season | 3,425 (2007 - 12 games) |

| | 3, vs. Oklahoma State, 11/19/55 378 (1955 - 10 games) |
|----------------------------------|--|
| | 4, 16 times4, 16 times4 |
| | |
| Most Yards Per Attempt Season | 9.60 (1998 - 316/3,042) |
| | |
| Most Yards Per Game Season | 285.4 (2007 - 12 games) |
| Fewest Yards Per Game Season | |
| | |
| Pass Efficiency Rating Season | |



Rk. Game Yds 1. vs. Nebraska, 10/16/93... ..489 2. vs. Oklahoma, 10/25/2008 ..486 ..441 3. vs. Louisiana-Monroe, 9/26/98 4. vs. Colorado, 11/22/69. ..439 5. at Oklahoma State, 10/20/2007 ..404 6. vs. Kansas, 10/6/94 ... 7. vs. Missouri, 11/1/69. ..394 8. vs. Oklahoma, 10/24/70 9. vs. Oklahoma, 10/25/69 ..384 ..380 10. vs. Auburn, 11/16/78 ..378 **Team Single-Season Highs** Attempts 1. 2007 2. 1988. 3. 2008. ..425 4. 2006. ..415 5 1970 410 6. 1989. ..403 7. 1969. 8. 2003. ..371 9. 1972. ..368 10. 1993. ..356 Yards 1. 2007 ..3,425 2. 2003 ..3,186 3. 2008 .3.091 4. 1998 ..3,042 5. 2000 ..2,755 6. 1993 ..2,698 7. **2012** .2,696 8. 1994 .2.614 9. 2006 ..2,601 10. 1988 ..2,578 Yards Per Game 1. 2007 ..285.4 2. 2008 ..257.6 3. 1998 ..253.5 4. 1969 ..250.1 6. 1994 ..237.6 7. 1988 ..234.4 8. 1995 ..229.6 9. 1990 ..225.8 10. 1991 Touchdowns 1. 1995. 2. 2003. .27 3. 1998. .23 2008 .22 5. 2007 .21 1996. .21 7. 2000. 8. 1994. 9. 2012 .16

INDIVIDUAL RECORDS

| Most Attempts | |
|------------------|---|
| Game | |
| Season | 499, Josh Freeman (2007) |
| Career | 1,151, Josh Freeman (2006-08) |
| Most Completions | |
| Camo | 36 Jack Froman at Aklahama Stato 10/20/2007 |


| Season | 316, Josh Freeman (2007) |
|------------|--------------------------|
| | |
| Most Yards | |
| | |

 Game
 489, Chad May vs. Nebraska, 10/16/93

 Season
 3,353, Josh Freeman (2007)

 Career
 8,078, Josh Freeman (2006-08)





| | r 441, Michael Bishop vs. LaMonroe, 9/26/98 2.844, Michael Bishop (1998) |
|----------------------|--|
| 2692011 | 2,044, WICHAEL DISTUP (1996) |
| Most Yards by Junior | • |
| Game | |
| Most Yards by Sopho | more |
| | 4, Josh Freeman at Oklahoma State, 10/20/2007 3,353, Josh Freeman (2007) |
| Maet Varde by Erochi | man |
| | 362, Paul Watson vs. Louisiana Tech, 10/1/88 1,780, Josh Freeman (2006) |
| | |
| Most Touchdowns | |
| | 4, 12 times |
| | ast time: Ell Roberson vs. Oklahoma, 12/6/2003 |
| | 24, EII Roberson (2003) 44, Josh Freeman (2006-08) |
| Most Yards Per Game | e |
| Season | 279.4, Josh Freeman (2007) |
| | 238.8, Chad May (1993-94) |
| Most Yards Per Atter | npt |
| | 4, Jonathan Beasley vs. Oklahoma State, 10/23/99 (13-for-25, 311 yards) |
| | |
| • | |

Career (min. 500 attempts)8.53, Jonathan Beasley (1996-97, 99-2000)

....(244-for-480, 4,401 yards)

.....(259-for-544, 4,642 yards)

Most Yards Per Completion

| | ompiotion. | | | |
|---|---|--|--|--|
| Game (min. 13 comp.)23.9, Jonathan Beasley vs. Oklahoma State, 10/23/99 | | | | |
| | (13-for-25, 311 yards) | | | |
| | 20.1, Paul Watson vs. Louisiana Tech, 10/1/88 | | | |
| | (18-for-42, 362 yards) | | | |
| | .19.2, Michael Bishop vs. Louisiana-Monroe, 9/26/98 | | | |
| | (23-for-40, 441 yards) | | | |
| Season (min. 80 comp.) | 20.1, Jonathan Beasley (1999) | | | |
| | (90-for-203, 1,805 yards) | | | |
| | 18.0, Michael Bishop (1997-98) | | | |
| | (244-for-480, 4,401 yards) | | | |
| Career (min. 250 comp.) | 17.9, Jonathan Beasley (1996-97, 99-2000) | | | |
| | (259-for-544, 4,642 yards) | | | |
| | | | | |

Highest Completion Percentage

| Game (min. 15 attempts)93.8, Carson Coffman at Kansas, 10/14/2010 | | | | |
|---|--|--|--|--|
| | (15-for-16, 184 yards) | | | |
| Game (min. 25 attempts) | 84.6, Josh Freeman vs. Colorado, 11/4/2006 | | | |
| | (22-for-26, 251 yards) | | | |
| Season (min. 100 attempts) . | 65.0, Carson Coffman (2010) | | | |
| | (171-for-263, 2,060 yards) | | | |
| Career (min. 200 attempts) | 63.4, Carson Coffman (2007-10) | | | |
| | (270-for-426, 3,224 yards) | | | |
| Career (min. 300 attempts) | 63.4, Carson Coffman (2007-10) | | | |
| | (270-for-426, 3,224 yards) | | | |
| Career (min. 400 attempts) | 63.4, Carson Coffman (2007-10) | | | |
| | (270-for-426, 3,224 yards) | | | |

Pass Efficiency Rating

| | 0 |
|----------------------------|---|
| Game (min. 10 attempts) | 292.5, Marc Dunn vs. LaMonroe, 9/7/2002 |
| | (7-for-10, 147 yards, 3 TDs, 0 Ints) |
| Season (min. 100 attempts) | 159.6, Michael Bishop (1998) |
| | (164-for-295, 2,844 yards, 23 TDs, 4 Ints) |
| Career (min. 200 attempts) | 152.6, Matt Miller (1994-95) |
| | (158-for-252, 2,096 yards, 22 TDs, 11 Ints) |
| | |

Lowest Interception Percentage

| Season (min. 100 attempts) | 1.36, Michael Bishop (1998) |
|----------------------------|--------------------------------|
| | (164-for-295, 4 Ints) |
| Career (min. 200 attempts) | 2.01, Brian Kavanagh (1993-96) |
| | (205-for-348, 7 Ints) |
| | |

Consecutive Passes Without an Interception

| Game51, Josh Freeman at Okla. St. | , 10/20/2007 (36-for-51, 404 yards) |
|-----------------------------------|-------------------------------------|
| Season | 148, Chad May (1994) |
| Career | 158. Chad May (1993-94) |

Consecutive Games with a Touchdown Pass

| Season | |
|--------|---|
| Career | .16. Josh Freeman (2006-08): Chad May (1993-94) |

Most 300-Yard Games

| Season | | .4, | Josh | Freen | ıan | (2007 |
|--------|-------|-----|-------|-------|-----|-------|
| Career | .6, . | los | h Fre | eman | (20 | 06-08 |

ATTEMPTS

Game

| Rk | Player, Game | Att | Cmp |
|-----|--|-----|-----|
| 1. | Lynn Dickey vs. Colorado, 11/22/69 | 61 | 28 |
| 2. | Dennis Morrison vs. Iowa State, 10/21/72 | 59 | 26 |
| 3. | Josh Freeman at Auburn, 9/1/2007 | 57 | 32 |
| 4. | Carl Straw vs. Oklahoma State, 10/29/88 | 52 | 26 |
| 5. | Josh Freeman vs. Oklahoma, 10/25/2008 | 51 | 29 |
| | Josh Freeman at Oklahoma State, 10/20/2007 | 51 | 36 |
| | Ell Roberson vs. Ohio State, 1/2/2004 | 51 | 20 |
| | Chad May vs. Nebraska, 10/16/93 | 51 | 30 |
| | Carl Straw vs. Iowa, 9/10/88 | 51 | 26 |
| 10. | Collin Klein vs. Baylor, 11/17/2012 | 50 | 27 |
| | Lynn Dickey vs. Kansas, 10/10/70 | 50 | 27 |

Season

| Player, Year | Att | Cmp | Int |
|------------------------|--------------------|--|--|
| Josh Freeman, 2007 | 499 | 316 | 11 |
| Josh Freeman, 2008 | 382 | 224 | 8 |
| Lynn Dickey, 1969 | 372 | 196 | 19 |
| Lynn Dickey, 1970 | 364 | 180 | 26 |
| Carl Straw, 1988 | 358 | 191 | 17 |
| Chad May, 1993 | 350 | 185 | 10 |
| Chad May, 1994 | 337 | 200 | 6 |
| Dennis Morrison, 1971 | 333 | 157 | 14 |
| Jonathan Beasley, 2000 | 313 | 156 | 10 |
| Collin Klein, 2012 | 304 | 197 | 9 |
| Paul Watson, 1991 | 304 | 172 | 10 |
| | Josh Freeman, 2007 | Player, Year Att Josh Freeman, 2007 499 Josh Freeman, 2008 382 Lynn Dickey, 1969 372 Lynn Dickey, 1970 364 Carl Straw, 1988 358 Chad May, 1994 337 Dennis Morrison, 1971 333 Jonathan Beasley, 2000 313 Collin Klein, 2012 304 Paul Watson, 1991 304 | Josh Freeman, 2007 499 316 Josh Freeman, 2008 382 224 Lynn Dickey, 1969 372 196 Lynn Dickey, 1970 364 180 Carl Straw, 1988 358 191 Chad May, 1993 350 185 Chad May, 1994 337 200 Dennis Morrison, 1971 333 157 Jonathan Beasley, 2000 313 156 Collin Klein, 2012 304 197 |

Career

| Rk | Player, Years | Att | Cmp | Int |
|-----|------------------------------------|-------|-----|-----|
| 1. | Josh Freeman, 2006-08 | 1,151 | 680 | 34 |
| 2. | Lynn Dickey, 1968-70 | 994 | 501 | 64 |
| 3. | Carl Straw, 1987-90 | 833 | 448 | 31 |
| 4. | Chad May, 1993-94 | 687 | 385 | 16 |
| 5. | Darrell Dickey, 1979-82 | 640 | 319 | 43 |
| 6. | Dennis Morrison, 1970-72 | 637 | 294 | 38 |
| 7. | Ell Roberson, 2000-03 | 628 | 307 | 26 |
| 8. | Collin Klein, 2009-12 | 604 | 370 | 15 |
| 9. | Paul Watson, 1988-91 | 560 | 301 | 24 |
| 10. | Jonathan Beasley, 1996-97, 99-2000 | 544 | 259 | 18 |

COMPLETIONS

Gam

| damo | | | | | |
|------|--|-----|-----|--|--|
| Rk | Player, Game | Att | Cmp | | |
| 1. | Josh Freeman at Oklahoma State, 10/20/2007 | 51 | 36 | | |
| 2. | Chad May vs. Kansas, 10/6/94 | 44 | 33 | | |
| 3. | Josh Freeman at Auburn, 9/1/2007 | 57 | 32 | | |
| 4. | Josh Freeman vs. Kansas, 10/6/2007 | 48 | 31 | | |
| 5. | Chad May vs. Nebraska, 10/16/93 | 51 | 30 | | |
| 6. | Josh Freeman vs. Oklahoma, 10/25/2008 | 51 | 29 | | |
| | Dylan Meier vs. Texas A&M, 10/2/2004 | 45 | 29 | | |
| | Dennis Morrison vs. Okla., 10/28/72 | 48 | 29 | | |
| 9. | Lynn Dickey vs. Okla., 10/25/69 | 42 | 28 | | |
| | Lynn Dickey vs. Colorado, 11/22/69 | 61 | 28 | | |
| | | | | | |

2012 BIG 12 CHAMPIONS



Season

| Rk | Player, Year | Att | Cmp | Int |
|-----|----------------------|-----|-----|-----|
| 1. | Josh Freeman, 2007 | 499 | 316 | 11 |
| 2. | Josh Freeman, 2008 | 382 | 224 | 8 |
| 3. | Chad May, 1994 | 337 | 200 | 6 |
| 4. | Collin Klein, 2012 | 304 | 197 | 9 |
| 5. | Lynn Dickey, 1969 | 372 | 196 | 19 |
| 6. | Carl Straw, 1988 | 358 | 191 | 17 |
| 7. | Chad May, 1993 | 350 | 185 | 10 |
| 8. | Lynn Dickey, 1970 | 364 | 180 | 26 |
| 9. | Paul Watson, 1991 | 304 | 172 | 10 |
| 10. | Brian Kavanagh, 1996 | 284 | 167 | 6 |
| | | | | |

Career

| Rk | Player, Years | Att | Cmp | Int |
|-----|------------------------------------|-------|-----|-----|
| 1. | Josh Freeman, 2006-08 | 1,151 | 680 | 34 |
| 2. | Lynn Dickey, 1968-70 | 994 | 501 | 64 |
| 3. | Carl Straw, 1987-90 | 833 | 448 | 31 |
| 4. | Chad May, 1993-94 | 687 | 385 | 16 |
| 5. | Collin Klein, 2009-12 | 604 | 370 | 15 |
| 6. | Darrell Dickey, 1979-82 | 640 | 319 | 43 |
| 7. | Ell Roberson, 2000-03 | 628 | 307 | 26 |
| 8. | Paul Watson, 1988-91 | 560 | 301 | 24 |
| 9. | Dennis Morrison, 1970-72 | 637 | 294 | 38 |
| 10. | Jonathan Beasley, 1996-97, 99-2000 | 544 | 259 | 18 |

PASSING EFFICIENCY

Season (Min. 100 attempts)

| reacett (min 100 attompts) | | | | |
|----------------------------|------------------------|--------------------|--|--|
| Rk | Player, Year | Rating (A/C/I) | | |
| 1. | Michael Bishop, 1998 | 159.6 (295/164/4) | | |
| 2. | Matt Miller, 1995 | 157.3 (240/154/11) | | |
| 3. | Collin Klein, 2012 | 149.2 (304/197/9) | | |
| 4. | Allen Webb, 2005 | 145.8 (105/62/5) | | |
| 5. | Ell Roberson, 2003 | 143.2 (294/152/12) | | |
| 6. | Carson Coffman, 2010 | 143.1 (263/171/7) | | |
| 7. | Chad May, 1994 | 137.5 (337/200/6) | | |
| 8. | Josh Freeman, 2008 | 136.5 (382/224/8) | | |
| | Ell Roberson, 2002 | 136.5 (175/91/4) | | |
| 10. | Jonathan Beasley, 1999 | 134.9 (203/90/7) | | |

Career (Min. 200 attempts)

| Rk | Player, Years | Rating (A/C/I) |
|-----|------------------------------------|----------------------|
| 1. | Matt Miller, 1994-95 | 152.6 (252/158/11) |
| 2. | Michael Bishop, 1997-98 | 147.6 (480/244/12) |
| 3. | Collin Klein, 2009-12 | 138.4 (604/370/15) |
| 4. | Brian Kavanagh, 1993-96 | 135.4 (348/205/7) |
| 5. | Carson Coffman, 2007-10 | 134.0 (426/270/13) |
| 6. | Jonathan Beasley, 1996-97, 99-2000 | 132.7 (544/259/18) |
| 7. | Chad May, 1993-94 | 131.9 (687/385/16) |
| 8. | Ell Roberson, 2000-03 | 128.3 (628/307/26) |
| 9. | Josh Freeman, 2006-08 | 124.7 (1,151/680/34) |
| 10. | Paul Watson, 1988-91 | 115.2 (560/301/24) |
| | | |


YARDAGE

Game

| Rk | Player, Game | Yds |
|-----|--|-----|
| 1. | Chad May vs. Nebraska, 10/16/93 | 489 |
| 2. | Josh Freeman vs. Oklahoma, 10/25/2008 | 478 |
| 3. | Michael Bishop vs. LaMonroe, 9/26/98 | 441 |
| 4. | Lynn Dickey vs. Colorado, 11/22/69 | 439 |
| 5. | Josh Freeman at Oklahoma State, 10/20/2007 | 404 |
| 6. | Lynn Dickey vs. Missouri, 11/8/69 | 394 |
| 7. | Lynn Dickey vs. Oklahoma, 10/24/70 | 384 |
| 8. | Lynn Dickey vs. Oklahoma, 10/25/69 | 380 |
| 9. | Chad May vs. Kansas, 10/6/94 | 379 |
| 10. | Paul Watson vs. Louisiana Tech, 10/1/88 | |
| | | |

Season

| Rk | Player, Year At | t Cmp | Yds |
|----|---------------------------|-------|-------|
| 1. | Josh Freeman, 2007499 | 316 | 3,353 |
| 2. | Josh Freeman, 2008382 | 2 224 | 2,945 |
| 3. | Michael Bishop, 1998295 | 5 164 | 2,844 |
| 4. | Chad May, 1993350 | 185 | 2,682 |
| 5. | Collin Klein, 2012304 | 197 | 2,641 |
| 6. | Jonathan Beasley, 2000313 | 3 156 | 2,636 |
| 7. | Chad May, 1994 | 7 200 | 2,571 |
| 8. | Ell Roberson, 2003294 | 152 | 2,545 |



| 9. | Lynn Dickey, | 1969 | 372 | 196 | 2,476 |
|----|--------------|------|-----|-----|-------|
| 10 | Paul Watson | 1991 | 304 | 172 | 2 312 |

Season By Class

| oua | ouii by viass | |
|-------|------------------------|-------|
| Senio | or | |
| Rk | Player, Year | Yds |
| 1. | Michael Bishop, 1998 | 2,844 |
| 2. | Collin Klein, 2012 | 2,64 |
| 3. | Jonathan Beasley, 2000 | 2,630 |
| 4. | Chad May, 1994 | 2,571 |
| 5. | Ell Roberson, 2003 | 2,545 |
| | · | |

Junior

| KK | Player, Year | Yas |
|----|------------------------|-------|
| 1. | Josh Freeman, 2008 | 2,945 |
| 2. | Chad May, 1993 | 2,682 |
| 3. | Lynn Dickey, 1969 | 2,476 |
| 4. | Collin Klein, 2011 | 1,918 |
| 5. | Jonathan Beasley, 1999 | 1,805 |
| | ,, | , |

Sophomore

| KK | Player, Year | Yas |
|----|--------------------|-------|
| 1. | Josh Freeman, 2007 | 3,353 |
| 2. | Carl Straw, 1988 | 1,947 |
| 3. | Lynn Dickey, 1968 | 1,569 |
| 4. | Dylan Meier, 2004 | 1,436 |
| 5. | Gary Swim, 1987 | 1,304 |
| | | |

| resnman | | | |
|---------|----------------------|------|--|
| Rk | Player, Year | Yd | |
| 1. | Josh Freeman, 2006 | 1,78 | |
| 2. | Allan Evridge, 2005 | 1,36 | |
| 3. | Darrell Dickey, 1979 | 89 | |
| 4. | Paul Watson, 1988 | 47 | |
| 5. | Ell Roberson, 2000 | 11 | |
| | | | |

Career

| Jui | 001 | | | |
|-----|------------------------------------|-------|-----|-------|
| Rk | Player, Years | Att | Cmp | Yd: |
| 1. | Josh Freeman, 2006-08 | 1,151 | 680 | 8,078 |
| 2. | Lynn Dickey, 1968-70 | 994 | 501 | 6,208 |
| 3. | Chad May, 1993-94 | 687 | 385 | 5,253 |
| 4. | Carl Straw, 1987-90 | 833 | 385 | 5,223 |
| 5. | Ell Roberson, 2000-2003 | 627 | 307 | 5,099 |
| 6. | Collin Klein, 2009-12 | 604 | 370 | 4,724 |
| 7. | Jonathan Beasley, 1996-97, 99-2000 | 544 | 259 | 4,642 |
| 8. | Michael Bishop, 1997-98 | 480 | 244 | 4,401 |
| 9. | Darrell Dickey, 1979-82 | 640 | 319 | 4,098 |
| 10. | Paul Watson, 1988-91 | 560 | 301 | 3,963 |

TOUCHDOWNS

Game

| Rk | Player, Game | TDs |
|----|--|-----|
| 1. | Josh Freeman vs. Iowa State, 11/22/2008 | 4 |
| | Ell Roberson vs. Oklahoma, 12/6/2003 | 4 |
| | Ell Roberson vs. Oklahoma State, 10/11/2003 | 4 |
| | Jonathan Beasley vs. Oklahoma St, 10/23/99 | 4 |
| | Michael Bishop vs. LaMonroe, 9/26/98 | 4 |
| | Michael Bishop vs. Syracuse, 12/31/97 | 4 |
| | Michael Bishop vs. Northern Illinois, 9/6/97 | 4 |
| | Brian Kavanagh vs. Kansas, 11/9/96 | |
| | Brian Kavanagh vs. Oklahoma, 10/26/96 | 4 |
| | Brian Kavanagh vs. Rice, 9/21/96 | |
| | Brian Kavanagh vs. Colorado State 12/29/95 | |
| | Chad May vs. Iowa State, 11/5/94 | |
| | Paul Watson vs. Louisiana Tech. 10/1/88 | |

#FAMILY 134



Season Rk Player, Year TD 1. Ell Roberson, 2003 2 2. Michael Bishop, 1998 2 3. Matt Miller, 1995 2 4. Josh Freeman, 2008 2 Brian Kavanagh, 1996 2 6. Josh Freeman, 2007 1 Chad May, 1994 1 8. Jonathan Beasley, 2000 1 9. Collin Klein, 2012 1

Career

Chad May, 1993

| Rk | Player, Years | TDs |
|-----|------------------------------------|-----|
| 1. | Josh Freeman, 2006-08 | 44 |
| 2. | Ell Roberson, 2000-2003 | 37 |
| 3. | Michael Bishop, 1997-98 | 36 |
| 4. | Chad May, 1993-94 | 34 |
| 5. | Jonathan Beasley, 1996-97, 99-2000 | 33 |
| 6. | Collin Klein, 2010-12 | 30 |
| 7. | Lynn Dickey, 1968-70 | 29 |
| 8. | Brian Kavanagh, 1993-96 | 25 |
| | Darrell Dickey, 1979-82 | 23 |
| 10. | Matt Miller, 1994-95 | 22 |
| | Carl Straw, 1987-90 | 22 |
| | | |

300-YARD PASSING GAMES [35]

| Yards | Name | Opponent | Date |
|-------|------------------|-------------------|------------|
| 489 | Chad May | Nebraska | 10/16/93 |
| 478 | Josh Freeman | Oklahoma | 10/25/2008 |
| 441 | Michael Bishop | LaMonroe | 9/26/98 |
| 439 | Lynn Dickey | Colorado | 11/22/69 |
| 404 | Josh Freeman | Oklahoma State | 10/20/2007 |
| 394 | Lynn Dickey | Missouri | 11/8/69 |
| 384 | Lynn Dickey | Oklahoma | 10/24/70 |
| 380 | Lynn Dickey | Oklahoma | 10/25/69 |
| 379 | Chad May | Kansas | 10/6/94 |
| 362 | Paul Watson | Louisiana Tech | 10/1/88 |
| 357 | Allan Evridge | Texas A&M | 10/22/2005 |
| 356 | Chad May | Colorado | 10/22/94 |
| 349 | Brian Kavanagh | Oklahoma | 10/26/96 |
| 347 | Josh Freeman | Iowa State | 11/3/2007 |
| 343 | Dan Manucci | Auburn | 9/16/78 |
| 341 | Dennis Morrison | Iowa State | 10/21/72 |
| 341 | Michael Bishop | Texas A&M | 12/5/98 |
| 340 | Paul Watson | Nebraska | 10/19/92 |
| 336 | Carl Straw | Oklahoma | 10/15/88 |
| 332 | Ell Roberson | Oklahoma State | 10/11/2003 |
| 327 | Carl Straw | Northern Illinois | 9/23/90 |
| 325 | Carl Straw | Kansas | 10/28/90 |
| 323 | Collin Klein | West Virginia | 10/20/2012 |
| 320 | Josh Freeman | Nebraska | 11/10/2007 |
| 317 | Michael Bishop | Syracuse | 12/31/97 |
| 313 | Josh Freeman | Louisville | 9/17/2008 |
| 313 | Ell Roberson | Nebraska | 11/15/2003 |
| 312 | Chad May | Iowa State | 11/5/94 |
| 311 | Paul Watson | Northern Illinois | 9/21/92 |
| 311 | Jonathan Beasley | Oklahoma State | 10/23/99 |
| 306 | Darrell Dickey | Kansas | 11/3/79 |
| 306 | Michael Bishop | Nebraska | 11/14/98 |
| 305 | Josh Freeman | Kansas | 10/6/2007 |
| 303 | Dennis Morrison | Oklahoma State | 11/6/71 |
| 302 | Carl Straw | Missouri | 10/21/89 |

SEASON 1,500-YARD PASSERS

| Rk | Player, Year At | t Cmp | Yds |
|-----|--------------------------|-------|-------|
| 1. | Josh Freeman, 200749 | 316 | 3,353 |
| 2. | Josh Freeman, 200838 | 2 224 | 2,945 |
| 3. | Michael Bishop, 199829 | 5 164 | 2,844 |
| 4. | Chad May, 199335 | 185 | 2,682 |
| 5. | Collin Klein, 201230- | 1 197 | 2,641 |
| 6. | Jonathan Beasley, 200031 | 3 156 | 2,636 |
| 7. | Chad May, 199433 | 7 200 | 2,571 |
| 8. | Ell Roberson, 200329- | 4 152 | 2,545 |
| 9. | Lynn Dickey, 196937 | 2 196 | 2,476 |
| 10. | Paul Watson, 199130- | 4 172 | 2,312 |
| 11. | Lvnn Dickev. 1970 | 4 180 | 2.163 |

| 12. | Carl Straw, 1990277 | 153 | 2,156 | |
|-----|---------------------------|-----|-------|--|
| 13. | Carson Coffman, 2010263 | 171 | 2,060 | |
| 14. | Matt Miller, 1995240 | 154 | 2,059 | |
| 15. | Carl Straw, 1988358 | 191 | 1,947 | |
| 16. | Collin Klein, 2011281 | 161 | 1,918 | |
| 17. | Brian Kavanagh, 1996284 | 167 | 1,893 | |
| 18. | Dan Manucci, 1978237 | 122 | 1,808 | |
| 19. | Jonathan Beasley, 1999203 | 90 | 1,805 | |
| 20. | Josh Freeman, 2006270 | 140 | 1,780 | |
| | Dennis Morrison, 1971333 | 157 | 1,780 | |
| 22. | Dennis Morrison, 1972300 | 136 | 1,596 | |
| 23. | Ell Roberson, 2002175 | 91 | 1,580 | |
| 24. | Lynn Dickey, 1968258 | 125 | 1,569 | |
| 25. | Michael Bishop, 1997185 | 80 | 1,557 | |
| | | | | |


CAREER 2,000-YARD PASSERS

| Rk | Player, Years | Yds |
|-----|--------------------------------------|-------|
| 1. | Josh Freeman, 2006-08 | 8,078 |
| 2. | Lynn Dickey, 1968-70 | 6,208 |
| 3. | Chad May, 1993-94 | 5,253 |
| 4. | Carl Straw, 1987-90 | 5,223 |
| 5. | Ell Roberson, 2000-03 | 5,099 |
| 6. | Collin Klein, 2009-12 | 4,724 |
| 7. | Jonathan Beasley, 1996-97, 1999-2000 | 4,642 |
| 8. | Michael Bishop, 1997-98 | 4,401 |
| 9. | Darrell Dickey, 1979-82 | 4,098 |
| 10. | Paul Watson, 1988-91 | 3,963 |
| 11. | Dennis Morrison, 1970-72 | 3,428 |
| 12. | Carson Coffman, 2007-10 | 3,224 |
| 13. | Dan Manucci, 1977-78 | 2,505 |
| 14. | Brian Kavanagh, 1993-96 | 2,352 |
| 15. | Dylan Meier, 2003-06 | 2,289 |
| 16. | Steve Grogan, 1972-74 | 2,213 |
| 17. | Matt Miller, 1994-95 | 2,096 |
| 18. | Randy Williams, 1984-85 | 2,032 |

ANNUAL PASSING LEADERS

| / 11 1 | MINIONE I MODING ELMBERO | | | | | |
|--------|--------------------------|-----|-----|-----|----|--|
| Year | Name | Att | Cpl | Yds | TD | |
| 1948 | Dana Atkins | .73 | 28 | 363 | 3 | |
| 1949 | Dana Atkins | .99 | 44 | 626 | 4 | |
| 1950 | Frank Hooper1 | 29 | 46 | 709 | 3 | |
| 1951 | Lane Brown | .96 | 36 | 500 | 2 | |
| 1952 | Carl Albacker1 | 19 | 55 | 559 | 4 | |
| 1953 | Bob Dahnke | .28 | 14 | 415 | 4 | |
| 1954 | Jim Logsdon | .39 | 18 | 260 | 4 | |
| 1955 | Dick Corbin | .42 | 14 | 156 | 1 | |
| 1956 | Dick Corbin | .49 | 16 | 378 | 5 | |
| 1957 | Dick Corbin | .61 | 24 | 287 | 1 | |
| 1958 | Les Krull1 | | 57 | 661 | 2 | |
| 1959 | John Solmes1 | 14 | 49 | 585 | 3 | |
| 1960 | John Solmes | .83 | 32 | 378 | 3 | |

| 961 | Larry Corrigan | 30 | 13 | 234 | 2 |
|------|-------------------|-----|-----|-------|--------|
| 962 | Larry Corrigan | 84 | 28 | 441 | 2 |
| 963 | Larry Corrigan | 127 | 58 | 634 | 3 |
| 964 | Ed Danieley | | 36 | 358 | 1 |
| 965 | Vic Castillo | | 60 | 734 | 2 |
| 966 | Vic Castillo | 113 | 44 | 617 | 2 |
| 967 | Bill Nossek | | 111 | 1,220 | 3 |
| 968 | Lynn Dickey | | 125 | 1,569 | 8 |
| 969 | Lynn Dickey | | 196 | 2,476 | 14 |
| 970 | Lynn Dickey | | 180 | 2.163 | 7 |
| 971 | Dennis Morrison | | 157 | 1,780 | 8 |
| 972 | Dennis Morrison | | 136 | 1,596 | 9 |
| 973 | Steve Grogan | | 72 | 1,050 | 4 |
| 974 | Steve Grogan | | 67 | 834 | 6 |
| 975 | Joe Hatcher | | 34 | 432 | 2 |
| 976 | Wendell Henrikson | | 73 | 1.066 | 4 |
| 977 | Wendell Henrikson | | 72 | 882 | 3 |
| 978 | Dan Manucci | | 122 | 1,808 | 9 |
| 979 | Darrell Dickey | | 71 | 895 | 4 |
| 980 | Darrell Dickey | | 80 | 1,004 | 4 |
| .981 | Darrell Dickey | | 75 | 974 | 7 |
| .982 | , | | 93 | 1,225 | 8 |
| .983 | Darrell Dickey | | 61 | 851 | 5 |
| | Doug Bogue | | 58 | | 3 |
| 984 | Stan Weber | | 55 | 602 | 3 4 |
| .985 | John Welch | | | 659 | 4 |
| .986 | Randy Williams | | 88 | 1,069 | |
| .987 | Gary Swim | | 115 | 1,304 | 8 |
| .988 | Carl Straw | | 191 | 1,947 | 9 |
| .989 | Carl Straw | | 101 | 1,095 | 3 |
| .990 | Carl Straw | | 153 | 2,156 | 7 |
| 991 | Paul Watson | | 172 | 2,312 | 10 |
| 992 | Jason Smargiasso | | 72 | 990 | 3 |
| 993 | Chad May | | 185 | 2,682 | 16 |
| 994 | Chad May | | 200 | 2,571 | 18 |
| .995 | Matt Miller | | 154 | 2,059 | 22 |
| 996 | Brian Kavanagh | | 167 | 1,893 | 20 |
| .997 | Michael Bishop | | 80 | 1,557 | 13 |
| .998 | Michael Bishop | | 164 | 2,844 | 23 |
| .999 | Jonathan Beasley | | 90 | 1,805 | 14 |
| 2000 | Jonathan Beasley | 313 | 156 | 2,636 | 17 |
| 2001 | Ell Roberson | 136 | 54 | 855 | 4 |
| 2002 | Ell Roberson | 175 | 91 | 1,580 | 7 |
| 2003 | Ell Roberson | 294 | 152 | 2,545 | 24 |
| 2004 | Dylan Meier | 220 | 127 | 1,436 | 9 |
| 2005 | Allan Evridge | 213 | 107 | 1,365 | 6 |
| 2006 | Josh Freeman | 270 | 140 | 1,780 | 6 |
| 2007 | Josh Freeman | 499 | 316 | 3,353 | 18 |
| 2008 | Josh Freeman | | 224 | 2,945 | 20 |
| 2009 | Grant Gregory | | 100 | 1,096 | 4 |
| 2010 | Carson Coffman | | 171 | 2,060 | 14 |
| 2011 | Collin Klein | | 161 | 1,918 | 13 |
| 012 | Collin Klein | | 197 | 2,641 | 16 |
| | | | | | |





INDIVIDUAL RECORDS

| Most Recep | ennit |
|---|--|
| Game | 15, Jordy Nelson, two times (2007) |
| | |
| | |
| M + D | None has Comban |
| | tions by Senior |
| | 15, Jordy Nelson, two times (2007 Last time: Jordy Nelson at Fresno State, 11/24/2007 |
| | |
| | |
| | tions by Junior |
| | 11, Greg Washington vs. Oklahoma State, 10/29/88 |
| Season | 67, Brandon Banks (2008 |
| Most Recep | tions by Sophomore |
| | 13, Michael Smith vs. Missouri, 10/21/89 |
| | 70, Michael Smith (1989 |
| Most Recen | tions by Freshman |
| | |
| | Last time: Kevin Lockett vs. Oklahoma State (11/20/93 |
| | 50, Kevin Lockett (1993 |
| Most Yards | |
| | 214, Jordy Nelson at Iowa State, 11/3/2007 |
| | |
| | 3,032, Kevin Lockett (1993-96 |
| Most Vords | hy Conior |
| Most Yards | Dy Senior 214, Jordy Nelson at Iowa State, 11/3/2007 |
| | 14, Jordy Nelson at Iowa State, 11/3/200 |
| | |
| Most Yards | - |
| | 206, Darnell McDonald vs. Syracuse (Fiesta Bowl), 12/31/93 |
| Season | |
| Most Yards | by Sophomore |
| | 194, Tyler Lockett vs. West Virginia, 10/20/2012 |
| | |
| | |
| Mact Varda | hy Frachman |
| | by Freshman |
| Game | |
| Game | 188, two time:Last time: Aaron Lockett vs. Louisiana-Monroe, 9/26/98 |
| Game Season | Last time: Aaron Lockett vs. Louisiana-Monroe, 9/26/9t |
| GameSeason | |
| Game Season Most Touch | |
| Game Season Most Touch Game Season | |
| Game Season Most Touch Game Season | |
| Game Season Most Touch Game Season Career | |
| Game Season Most Touch Game Season Career | |
| Game Season Most Touch Game Season Career Most Yards Game (min. 3 rec | |
| Game Most Touch Game Season Career Most Yards Game (min. 3 rec Game (min. 5 rec | |
| Game | |
| Game | |
| Game Season Most Touch Game Season Career Most Yards Game (min. 3 rec Season (min. 20 Season (min. 20 | |
| Game Season Most Touching Game Season Career Most Yards Game (min. 3 rec Game (min. 5 rec Game (min. 20 Season (min. 30 Career (min. 50 i | |
| Game | |
| Game Most Touch Game Season Career Most Yards Game (min. 3 rec Game (min. 5 rec Season (min. 20 Career (min. 30 Career (min. 50 rec | |
| Game Season Most Touch Game Season Career Most Yards Game (min. 3 rec Game (min. 20 Season (min. 30 Career (min. 50 receptions Season (min. 8 g | |
| Game Season Most Touch Game Season Career Most Yards Game (min. 3 rec Season (min. 20 Season (min. 30 Career (min. 50 n Receptions Season (min. 8 g | |



| Receiving Yards Per Game | |
|--------------------------|------------------------|
| Season (min. 8 games) | |
| Career (min. 15 games) | |
| Most 100-Yard Games | |
| Season | 8, Jordy Nelson (2007) |
| Career | .,, |
| | |

| Most Consecutive 100-Y | ard Games |
|------------------------|-----------------------------------|
| Season | 4, Jordy Nelson (10/20-11/10/200) |
| | 3, Aaron Lockett (10/31-11/14/98 |
| | 3 Inrdy Nelson (9/15-10/6/2007 |

Season 100-Yard Receiving Games

| Rk | Player, Year | No. |
|----|------------------------|-----|
| 1. | Jordy Nelson, 2007 | 8 |
| 2. | James Terry, 2003 | 6 |
| | Darnell McDonald, 1998 | 6 |
| | Quincy Morgan, 2000 | 6 |
| 5. | Quincy Morgan, 1999 | 5 |
| | Aaron Lockett, 1998 | 5 |
| | Greg Washington, 1988 | 5 |
| 8. | Brandon Banks, 2008 | 4 |
| | Kevin Lockett, 1996 | 4 |
| | Andre Coleman, 1993 | 4 |
| | Michael Smith, 1990 | 4 |
| | , | |

Career 100-Yard Receiving Games

| | 8 | |
|----|---------------------------|-----|
| Rk | Player, Years | No. |
| 1. | Jordy Nelson, 2005-07 | 10 |
| | Quincy Morgan, 1999-2000 | 10 |
| 3. | Kevin Lockett, 1993-96 | 9 |
| | Michael Smith, 1988-91 | 9 |
| 5. | Darnell McDonald, 1997-98 | 8 |
| 6. | Aaron Lockett, 1998-2001 | 7 |
| 7. | Brandon Banks, 2008-09 | 6 |
| | James Terry, 2002-03 | 6 |
| 8. | Greg Washington, 1988 | 5 |
| 9. | Andre Coleman, 1990-93 | 4 |
| | Mike Wallace, 1981-84 | 4 |
| | Charlie Green, 1976-78 | 4 |
| | Dave Jones, 1966-68 | 4 |

RECEPTIONS

Game

| Rk | Player, Game Rec | Yds |
|----|--|-----|
| 1. | Jordy Nelson vs. Missouri State, 9/15/200715 | 209 |
| | Jordy Nelson at Fresno State, 11/24/200715 | 165 |

| 2. | Michael Smith vs. Missouri, 10/21/89 | 13 | 166 |
|----|--|----|-----|
| 3. | Darnell McDonald vs. Nebraska, 11/13/98 | 12 | 183 |
| | Kevin Lockett vs. Oklahoma, 10/26/96 | 12 | 157 |
| | Michael Smith vs. Washington, 9/28/91 | 12 | 174 |
| | Mack Herron vs. Colorado, 11/22/69 | 12 | 171 |
| 7. | Chris Harper vs. Baylor, 11/17/2012 | 11 | 123 |
| | Kevin Lockett vs. Kansas, 11/9/96 | 11 | 168 |
| | Darnell McDonald vs. Texas, 9/19/98 | 11 | 159 |
| | Greg Washington vs. Oklahoma State, 10/29/88 | 11 | 157 |
| | | | |

Season

| Rk | Player, Year | Rec | Yds | TDs |
|-----|------------------------|-----|-------|-----|
| 1. | Jordy Nelson, 2007 | 122 | 1,606 | 11 |
| 2. | Darnell McDonald, 1998 | 75 | 1,092 | 9 |
| 3. | Kevin Lockett, 1996 | 72 | 882 | 6 |
| 4. | Michael Smith, 1989 | 70 | 816 | 2 |
| 5. | Greg Washington, 1988 | 69 | 928 | 9 |
| 6. | Brandon Banks, 2008 | 67 | 1,049 | 9 |
| 7. | James Terry, 2003 | 64 | 1,232 | 13 |
| | Quincy Morgan, 2000 | 64 | 1,166 | 14 |
| 9. | Chris Harper, 2012 | 58 | 857 | 3 |
| 10. | John Goerger, 1972 | 57 | 612 | 1 |
| | Deon Murphy, 2007 | 57 | 605 | 5 |
| | | | | |

Season By Class

Senior Rk Player Year

| ĸĸ | Player, real | Rec |
|----|------------------------|-----|
| 1. | Jordy Nelson, 2007 | 122 |
| 2. | Darnell McDonald, 1998 | 75 |
| 3. | Kevin Lockett, 1996 | 72 |
| 4. | James Terry, 2003 | 64 |
| | Quincy Morgan, 2000 | 64 |
| | , , , | |

Junior

| Rk | Player, Year | Re |
|----|-----------------------|----|
| 1. | Brandon Banks, 2008 | 6 |
| 2. | Kevin Lockett, 1995 | 5 |
| 3. | Michael Smith, 1990 | 4 |
| | Dave Jones, 1967 | 4 |
| 5. | Tyson Schwieger, 1994 | 4 |
| | | |

Sophomore

| Rk | Player, Year | Rec |
|----|---------------------|-----|
| 1. | Michael Smith, 1989 | 70 |
| 2. | Deon Murphy, 2007 | 57 |
| 3. | Jordy Nelson, 2005 | 45 |
| 4. | Tyler Lockett, 2012 | 44 |
| 5. | Mitch Running, 1993 | 41 |

Freshman

| k | Player, Year | Red |
|----|---------------------|-----|
| l. | Kevin Lockett, 1993 | 50 |
| 2. | Aaron Lockett, 1998 | 4/ |
| 3. | Eric Gallon, 1989 | 27 |
| | | |

136 #FAMILY



Date

Date

11/11/2000

10/20/2012 10/9/99

9/26/98

10/15/66

11/14/98

9/29/90 10/25/2008

10/20/2007

11/15/2003

9/28/91

10/19/91

11/22/69

11/23/91 11/9/96

10/17/98

10/21/89

11/7/98

10/26/96

10/29/88

10/14/78

11/12/66

10/26/85

9/17/2008 11/19/49

Date

10/23/99

10/15/88

11/14/81

12/29/93

10/30/71

9/16/2000

10/16/93 11/1/69

11/14/92

9/18/99 9/19/70

9/7/96 10/16/93

11/1/2003

10/24/70

10/6/2007

11/4/2000

9/17/94

9/8/90 10/23/92

9/22/90

1/1/97

11/12/2011 11/13/2010

10/23/2010

10/20/84

10/24/83

10/21/72 11/14/2009

9/2/2000

9/27/2008

9/29/2001

12/29/95

10/31/70

12/29/98

11/10/2007

10/25/2008 1/1/2001 10/1/88

10/31/2009

11/24/2007 9/19/98

11/3/2007

9/15/2007

12/31/97

Nebraska

Purdue

.1,122

..1,122

..1,069

125 9

124

5

Jordy Nelson

Darnell McDonald

| | Frank Hernandez, 1988 | | | Car | | | | 200 |) <u>-</u> Y | ARD RECE | IVING GAME | S [3] |
|--|--|---------|--|---|---|-------|--|---|---|--|--|--|
| 5. | Tramaine Thompson, 2010 | | 19 | Rk | Player, Years | Rec | Yds | | | | | |
| Care | nr. | | | 1. | Kevin Lockett, 1993-96 | | 3,032 | | | Name | Opponent | Dat |
| | Player, Years | Rec | Yds | | Jordy Nelson, 2005-07 | | 2,822 | 214 | | Jordy Nelson | Iowa State | 11/3/200 |
| | Kevin Lockett, 1993-96 | | 3,032 | 3. | Michael Smith, 1988-91 | | 2,457 | 209 | 15 | Jordy Nelson | Missouri State | 9/15/200 |
| | Jordy Nelson, 2005-07 | | 2,822 | 4. | Aaron Lockett, 1998-2001 | | 2,400 | 206 | 7 | Darnell McDonald | Syracuse | 12/31/9 |
| 3. | Michael Smith, 1988-91 | | 2,457 | | Quincy Morgan, 1999-2000 | | 2,173 | 4 = 4 | | 4 D.D. D.E.O.E. | | _ |
| 4. | Aaron Lockett, 1998-2001 | | 2,400 | 6. | Dave Jones, 1966-68 | | 1,904 | 150 | J-Y | ARU KECE | IVING GAME | S [28] |
| 5. | Mitch Running, 1992-95 | | 1,821 | | Mitch Running, 1992-95 | | 1,821 | | | | | |
| 6. | Dave Jones, 1966-68 | | 1,904 | 8. | James Terry, 2002-03 | | 1,793 | Yds | | Name | Opponent | Dat |
| | Chris Harper, 2010-12 | | 1,734 | 9. | Brandon Banks, 2008-09 | | 1,754 | 199 | 7 | Quincy Morgan | Nebraska | 11/11/200 |
| | Brandon Banks, 2008-09 | | 1,754 | 10. | Chris Harper, 2010-12 | 123 | 1,734 | 194 | 9 | Tyler Lockett | West Virginia | 10/20/201 |
| 9. | Frank Hernandez, 1988-91 | | 1,489 | | | | | 192 | 5 | Quincy Morgan | Kansas | 10/9/9 |
| 10. | Jermaine Moreira, 2003-2006 | | 1,587 | - 10 | UCHDOWNS | | | 188 | 6 | Aaron Lockett | LaMonroe | 9/26/9 |
| | , | | , | | COMBONING | | | . 188 | 6 | Dave Jones | Nebraska | 10/15/0 |
| V۸ | DUVCE | | | Gar | 10 | | | 183 | 12 | Darnell McDonald | Nebraska | 11/14/9 |
| <u> 1 A</u> | <u>rdage</u> | | | . Rk | Player, Game | | TDs | 179 | 7 | Michael Smith | New Mexico | 9/29/9 |
| Gar | no | | | 1. | Jordy Nelson at Oklahoma State, 10/20/2007 | | 3 | | 11 | Ernie Pierce | Oklahoma | 10/25/200 |
| | | _ | | | James Terry vs. Baylor, 11/1/2003 | | | | 12 | Jordy Nelson | Oklahoma State | 10/20/200 |
| | Player, Game | Rec | Yds | | Quincy Morgan vs. Ball State, 9/16/2000 | | | 175 | 6 | James Terry | Nebraska | 11/15/200 |
| | Jordy Nelson at Iowa State, 11/3/2007 | | 214 | | Darnell McDonald vs. Syracuse, 12/31/97 | | | 174 | 12 | Michael Smith | Washington | 9/28/9 |
| | Jordy Nelson vs. Missouri State, 9/15/2007 | | 209 | | Jimmy Dean at Rice, 9/21/96 | | | 172 171 | 10 12 | Michael Smith | Nebraska | 10/19/9 |
| 3. | Darnell McDonald vs. Syracuse, 12/31/97 | | 206 | | Michael Smith vs. Iowa State, 11/9/91 | | 3 | | | Mack Herron | Colorado Oklobama St | 11/22/6 |
| 4. | Quincy Morgan vs. Nebraska, 11/11/2000 | | 199 | | John Williams vs. Austin Peay, 9/5/87 | | | 169 168 | 8 11 | Russ Campbell | Oklahoma St. | 11/23/9 |
| | Tyler Lockett vs. West Virginia, 10/20/212 | | 194 | _ | • | | | 168 167 | 11 5 | Kevin Lockett Aaron Lockett | Kansas Oklahoma St. | 11/9/9 10/17/9 |
| 6. | Quincy Morgan vs. Kansas, 10/9/99 | | 192 | Sea | son | | | 167 | о 13 | Michael Smith | Okianoma St. Missouri | 10/17/8 |
| 7. | | | 188 | Rk | Player, Year | | TDs | 165 | 15 | Jordy Nelson | Fresno State | 11/24/200 |
| 0 | Dave Jones vs. Nebraska, 10/15/66 | | 188 | 1. | Quincy Morgan, 2000 | | | 159 | 11 | Darnell McDonald | Texas | 9/19/9 |
| 9. | Darnell McDonald vs. Nebraska, 11/14/98 | | 183 | | James Terry, 2003 | | | 157 | 7 | Aaron Lockett | Baylor | 11/7/9 |
| 10. | Michael Smith vs. New Mexico, 9/29/90 | / | 179 | | Kevin Lockett, 1995 | | | | 12 | Kevin Lockett | Oklahoma | 10/26/9 |
| • | | | | 4. | Jordy Nelson, 2007 | | | 157 | 11 | Greg Washington | Oklahoma St. | 10/20/8 |
| Sea | son | | | 5. | Brandon Banks, 2008 | | 9 | 156 | 9 | Brandon Banks | Oklahoma | 10/23/0 |
| Rk | Player, Year Rec | | | | Quincy Morgan, 1999 | | | 156 | 4 | Eugene Goodlow | Nebraska | 10/11/200 |
| 1. | Jordy Nelson, 2007122 | 2 1,606 | 11 | | Darnell McDonald, 1998 | | 9 | 156 | 6 | Dave Jones | Iowa State | 11/12/6 |
| 2. | James Terry, 200364 | 1,232 | 13 | | Greg Washington, 1988 | | 9 | 154 | 8 | Gerald Alphin | Missouri | 10/26/8 |
| 3. | Quincy Morgan, 200064 | 1,166 | 14 | 9. | Jordy Nelson, 2005 | | | 153 | 7 | Brandon Banks | Louisville | 9/17/200 |
| 4. | Darnell McDonald, 199875 | 1,092 | 9 | | Mitch Running, 1995 | | 7 | 150 | 8 | Dick Johnson | Tulsa | 11/19/4 |
| 5. | Brandon Banks, 200867 | 7 1,049 | 9 | | Tyson Schwieger, 1994 | | 7 | 100 | U | Dick Johnson | Tursu | 11/13/- |
| 6. | Quincy Morgan, 199942 | 2 1,007 | | | | | | 100 | ı v | ADD DECE | IVINO OAME | C |
| 7. | Aaron Lockett, 199844 | | | Car | eer | | | 100 | J-Y | AKU KEUE | IVING GAME | 3 [105] |
| | Greg Washington, 198869 | 928 | 9 | DI | Player, Years | | TDs | | | Nama | | Dai |
| | | | | KK | riayti, itais | | | Vdc | Doc | | Onnonont | |
| | Kevin Lockett, 199672 | | | 1. | • • | | | Yds | | | Opponent Oklahoma St | |
| | | | | 1. | Kevin Lockett, 1993-96 | | 26 | 146 | 3 | George Williams | Oklahoma St. | 10/23/9 |
| 10. | Kevin Lockett, 1996 | | | 1. | • • | | 26 23 | 146 146 | 3 8 | George Williams Greg Washington | Oklahoma St. Oklahoma | 10/23/9 10/15/8 |
| 10. | Kevin Lockett, 199672 | | | 1. 2. | Kevin Lockett, 1993-96 | | 26 23 20 | 146 146 146 | 3 8 7 | George Williams Greg Washington Mike Wallace | Oklahoma St. Oklahoma Oklahoma St. | 10/23/9 10/15/8 11/14/8 |
| 10. | Kevin Lockett, 1996 | | | 1. 2. 3. | Kevin Lockett, 1993-96 Quincy Morgan, 1999-2000 Jordy Nelson, 2005-07. James Terry, 2002-03 | | 26 23 20 18 | 146 146 146 145 | 3 8 7 5 | George Williams Greg Washington Mike Wallace Brandon Banks | Oklahoma St. Oklahoma Oklahoma St. Oklahoma | 10/23/9 10/15/8 11/14/8 10/25/200 |
| 10. Sea Senio | Kevin Lockett, 1996 | | | 1. 2. 3. 4. | Kevin Lockett, 1993-96 | | 26 23 20 18 | 146 146 146 145 145 | 3 8 7 5 7 | George Williams Greg Washington Mike Wallace Brandon Banks Quincy Morgan | Oklahoma St. Oklahoma Oklahoma St. Oklahoma Tennessee | 10/23/5 10/15/8 11/14/8 10/25/200 1/1/200 |
| Sea Senio | Kevin Lockett, 1996 | 8 857 | 3 Yds | 1. 2. 3. 4. 5. 6. | Kevin Lockett, 1993-96 Quincy Morgan, 1999-2000 Jordy Nelson, 2005-07. James Terry, 2002-03 Darnell McDonald, 1997-98. | | 26 23 20 18 15 | 146 146 146 145 145 145 | 3 8 7 5 7 10 | George Williams Greg Washington Mike Wallace Brandon Banks Quincy Morgan Greg Washington | Oklahoma St. Oklahoma Oklahoma St. Oklahoma Tennessee Louisiana Tech | 10/23/5 10/15/8 11/14/8 10/25/200 1/1/200 10/1/8 |
| Sea Senio Rk 1. | Kevin Lockett, 1996 | 8 857 | Yds 1,606 | 1. 2. 3. 4. 5. 6. | Kevin Lockett, 1993-96 Quincy Morgan, 1999-2000 Jordy Nelson, 2005-07. James Terry, 2002-03 Darnell McDonald, 1997-98. Aaron Lockett 1998-2001 | | 26 23 20 18 15 14 | 146 146 146 145 145 145 | 3 8 7 5 7 10 8 | George Williams Greg Washington Mike Wallace Brandon Banks Quincy Morgan Greg Washington Andre Coleman | Oklahoma St. Oklahoma Oklahoma St. Oklahoma Tennessee Louisiana Tech Wyoming | 10/23/9 10/15/8 11/14/8 10/25/200 1/1/200 10/1/8 12/29/9 |
| 10. Sea Senic Rk 1. 2. | Kevin Lockett, 1996 | 857 | Yds 1,606 1,232 | 1. 2. 3. 4. 5. 6. 7. | Kevin Lockett, 1993-96 Quincy Morgan, 1999-2000 Jordy Nelson, 2005-07 James Terry, 2002-03 Darnell McDonald, 1997-98 Aaron Lockett 1998-2001 Chris Harper, 2010-12 | | 26 23 20 18 15 14 12 | 146 146 146 145 145 145 144 | 3 8 7 5 7 10 8 6 | George Williams Greg Washington Mike Wallace Brandon Banks Quincy Morgan Greg Washington Andre Coleman Henry Childs | Oklahoma St. Oklahoma Oklahoma St. Oklahoma Tennessee Louisiana Tech Wyoming Missouri | 10/23/9 10/15/8 11/14/8 10/25/200 1/1/200 10/1/8 12/29/9 10/30/7 |
| Sea Senic Rk 1. 2. 3. | Kevin Lockett, 1996 | 857 | Yds 1,606 1,232 1,166 | 1. 2. 3. 4. 5. 6. 7. | Kevin Lockett, 1993-96 Quincy Morgan, 1999-2000 Jordy Nelson, 2005-07 James Terry, 2002-03 Darnell McDonald, 1997-98 Aaron Lockett 1998-2001 Chris Harper, 2010-12 Andre Coleman, 1990-93 | | 26 23 20 18 15 14 12 12 | 146 146 146 145 145 145 144 144 | 3 8 7 5 7 10 8 6 5 | George Williams Greg Washington Mike Wallace Brandon Banks Quincy Morgan Greg Washington Andre Coleman Henry Childs Quincy Morgan | Oklahoma St. Oklahoma Oklahoma St. Oklahoma Tennessee Louisiana Tech Wyoming Missouri Ball State | 10/23/9 10/15/8 11/14/8 10/25/200 1/1/200 10/1/8 12/29/9 10/30/7 9/16/200 |
| 10. Sea Senio Rk 1. 2. 3. | Kevin Lockett, 1996 | 8 857 | Yds 1,606 1,232 1,166 1,092 | 1. 2. 3. 4. 5. 6. 7. | Kevin Lockett, 1993-96 Quincy Morgan, 1999-2000 Jordy Melson, 2005-07 James Terry, 2002-03 Darnell McDonald, 1997-98 Aaron Lockett 1998-2001 Chris Harper, 2010-12 Andre Coleman, 1990-93 Deon Murphy, 2007-08 Michael Smith, 1988-91 | | 262320181514121211 | 146 146 146 145 145 145 144 144 143 143 | 3 8 7 5 7 10 8 6 5 8 | George Williams Greg Washington Mike Wallace Brandon Banks Quincy Morgan Greg Washington Andre Coleman Henry Childs Quincy Morgan Kevin Lockett | Oklahoma St. Oklahoma Oklahoma St. Oklahoma Tennessee Louisiana Tech Wyoming Missouri Ball State Nebraska | 10/23/9 10/15/8 11/14/8 10/25/200 1/1/200 10/1/8 12/29/9 10/30/7 9/16/200 10/16/9 |
| 10. Sea Senio Rk 1. 2. 3. 4. | Kevin Lockett, 1996 | 8 857 | Yds 1,606 1,232 1,166 1,092 | 1. 2. 3. 4. 5. 6. 7. | Kevin Lockett, 1993-96 Quincy Morgan, 1999-2000 Jordy Melson, 2005-07 James Terry, 2002-03 Darnell McDonald, 1997-98 Aaron Lockett 1998-2001 Chris Harper, 2010-12 Andre Coleman, 1990-93 Deon Murphy, 2007-08 Michael Smith, 1988-91 | | 262320181514121211 | 146 146 146 145 145 145 144 144 143 143 | 3 8 7 5 7 10 8 6 5 8 5 | George Williams Greg Washington Mike Wallace Brandon Banks Quincy Morgan Greg Washington Andre Coleman Henry Childs Quincy Morgan Kevin Lockett Charles Collins | Oklahoma St. Oklahoma Oklahoma St. Oklahoma Tennessee Louisiana Tech Wyoming Missouri Ball State Nebraska Missouri | 10/23/9 10/15/8 11/14/8 10/25/200 1/1/200 10/1/8 12/29/9 10/30/7 9/16/200 10/16/9 |
| 10. Sea Senic Rk 1. 2. 3. 4. 5. | Kevin Lockett, 1996 | 8 857 | Yds 1,606 1,232 1,166 1,092 | 1. 2. 3. 4. 5. 6. 7. | Kevin Lockett, 1993-96. Quincy Morgan, 1999-2000. Jordy Nelson, 2005-07. James Terry, 2002-03. Darnell McDonald, 1997-98. Aaron Lockett 1998-2001 Chris Harper, 2010-12. Andre Coleman, 1990-93. Deon Murphy, 2007-08 | | 262320181514121211 | 146 146 146 145 145 145 144 144 143 143 143 | 3 8 7 5 7 10 8 6 5 8 5 5 | George Williams Greg Washington Mike Wallace Brandon Banks Quincy Morgan Greg Washington Andre Coleman Henry Childs Quincy Morgan Kevin Lockett Charles Collins Gerald Benton | Oklahoma St. Oklahoma Oklahoma St. Oklahoma Tennessee Louisiana Tech Wyoming Missouri Ball State Nebraska Missouri Missouri | 10/23/9 10/15/8 11/14/8 10/25/200 1/1/200 10/1/8 12/29/9 10/30/7 9/16/200 10/16/9 11/1/6 |
| 10. Sea Senic Rk 1. 2. 3. 4. 5. | Kevin Lockett, 1996 | 3 857 | Yds 1,606 1,232 1,166 1,092 882 | 1. 2. 3. 4. 5. 6. 7. 9. | Kevin Lockett, 1993-96 Quincy Morgan, 1999-2000 Jordy Melson, 2005-07 James Terry, 2002-03 Darnell McDonald, 1997-98 Aaron Lockett 1998-2001 Chris Harper, 2010-12 Andre Coleman, 1990-93 Deon Murphy, 2007-08 Michael Smith, 1988-91 | | 262320181514121211 | 146 146 146 145 145 145 144 144 143 143 | 3 8 7 5 7 10 8 6 5 8 5 4 | George Williams Greg Washington Mike Wallace Brandon Banks Quincy Morgan Greg Washington Andre Coleman Henry Childs Quincy Morgan Kevin Lockett Kevin Lockett Charles Collins Gerald Benton Quincy Morgan | Oklahoma St. Oklahoma Oklahoma St. Oklahoma Tennessee Louisiana Tech Wyoming Missouri Ball State Nebraska Missouri Missouri Texas-El Paso | 10/23/9 10/15/8 11/14/8 10/25/200 1/1/200 10/1/8 12/29/9 9/16/200 10/16/9 11/1/9 9/18/9 |
| 10. Sea Senic Rk 1. 2. 3. 4. 5. Junio Rk 1. | Kevin Lockett, 1996 | 3 857 | Yds 1,606 1,232 1,166 1,092 882 Yds 1,049 | 1. 2. 3. 4. 5. 6. 7. 9. | Kevin Lockett, 1993-96 Quincy Morgan, 1999-2000 Jordy Nelson, 2005-07 James Terry, 2002-03 Darnell McDonald, 1997-98 Aaron Lockett 1998-2001 Chris Harper, 2010-12 Andre Coleman, 1990-93 Deon Murphy, 2007-08 Michael Smith, 1988-91 REER 1,000-YARD RECE | IVERS | 26 | 146 146 146 145 145 145 144 144 143 143 143 144 143 | 3 8 7 5 7 10 8 6 5 8 5 5 | George Williams Greg Washington Mike Wallace Brandon Banks Quincy Morgan Greg Washington Andre Coleman Henry Childs Quincy Morgan Kevin Lockett Charles Collins Gerald Benton | Oklahoma St. Oklahoma Oklahoma St. Oklahoma Tennessee Louisiana Tech Wyoming Missouri Ball State Nebraska Missouri Missouri | 10/23/5 10/15/8 11/14/8 10/25/20(0 1/1/20/10/1/8 10/30/7 9/16/20 10/16/6 11/1/4 9/18/8 9/19/19/19/19/19/19/19/19/19/19/19/19/19 |
| Sea Senio Rk 1. 2. 3. 4. 5. Junio Rk | Kevin Lockett, 1996 | 3 857 | Yds1,6061,2321,1661,092882 Yds1,0491,007 | 1. 2. 3. 4. 5. 6. 7. 9. | Kevin Lockett, 1993-96 Quincy Morgan, 1999-2000 Jordy Nelson, 2005-07. James Terry, 2002-03 Darnell McDonald, 1997-98. Aaron Lockett 1998-2001 Chris Harper, 2010-12. Andre Coleman, 1990-93. Deon Murphy, 2007-08 Michael Smith, 1988-91 REER 1,000-YARD RECE Player, Years | IVER | | 146 146 146 145 145 145 144 144 143 143 143 143 144 141 | 3 8 7 5 7 10 8 6 5 8 5 5 4 9 | George Williams Greg Washington Mike Wallace Brandon Banks Quincy Morgan Greg Washington Andre Coleman Henry Childs Quincy Morgan Kevin Lockett Charles Collins Gerald Benton Quincy Morgan Sonny Yarnell | Oklahoma St. Oklahoma Oklahoma St. Oklahoma Tennessee Louisiana Tech Wyoming Missouri Ball State Nebraska Missouri Missouri Texas-El Paso Kentucky | 10/23/* 10/15/* 11/14/* 10/25/200 11/1/200 10/1/* 10/30/* 9/16/200 10/16/* 11/1// 11/14/* 9/18/* 9/19/* |
| 10. Sea Senic Rk 1. 2. 3. 4. 5. Junio Rk 1. | Kevin Lockett, 1996 | 8 857 | Yds1,6061,2321,1661,092882 Yds1,0491,007797 | 1. 2. 3. 4. 5. 6. 7. 9. | Kevin Lockett, 1993-96 Quincy Morgan, 1999-2000 Jordy Nelson, 2005-07 James Terry, 2002-03 Darnell McDonald, 1997-98 Aaron Lockett 1998-2001 Chris Harper, 2010-12 Andre Coleman, 1990-93 Deon Murphy, 2007-08 Michael Smith, 1988-91 REER 1,000-YARD RECE Player, Years Kevin Lockett, 1993-96 | IVERS | | 146 146 146 145 145 145 144 144 143 143 143 142 - 141 141 | 3 8 7 5 7 10 8 6 5 8 5 5 4 9 7 | George Williams Greg Washington Mike Wallace Brandon Banks Quincy Morgan Greg Washington Andre Coleman Henry Childs Quincy Morgan Kevin Lockett Charles Collins Gerald Benton Quincy Morgan Sonny Yarnell Kevin Lockett Andre Coleman | Oklahoma St. Oklahoma Oklahoma St. Oklahoma Tennessee Louisiana Tech Wyoming Missouri Ball State Nebraska Missouri Missouri Texas-El Paso Kentucky Indiana State Nebraska | 10/23/ 10/15/ 11/14/ 10/25/201 10/1/3 10/30/ 9/16/201 10/16/ 11/1/4/ 9/18/ 9/19/ 9/17/ 10/16/ |
| 10. Sea Senic Rk 1. 2. 3. 4. 5. Junio Rk 1. 2. | Kevin Lockett, 1996 | 3 857 | Yds1,6061,2321,1661,092882 Yds1,0491,007797 | 1. 2. 3. 4. 5. 6. 7. 9. | Kevin Lockett, 1993-96 Quincy Morgan, 1999-2000 Jordy Nelson, 2005-07 James Terry, 2002-03 Darnell McDonald, 1997-98 Aaron Lockett 1998-2001 Chris Harper, 2010-12 Andre Coleman, 1990-93 Deon Murphy, 2007-08 Michael Smith, 1988-91 REER 1,000-YARD RECE Player, Years Kevin Lockett, 1993-96 Jordy Nelson, 2005-07 | IVERS | 26 | 146 146 146 145 145 145 144 143 143 143 143 142 141 141 140 | 3 8 7 5 7 10 8 6 5 8 5 5 4 9 7 8 | George Williams Greg Washington Mike Wallace Brandon Banks Quincy Morgan Greg Washington Andre Coleman Henry Childs Quincy Morgan Kevin Lockett Charles Collins Gerald Benton Quincy Morgan Sonny Yarnell Kevin Lockett | Oklahoma St. Oklahoma Oklahoma Tennessee Louisiana Tech Wyoming Missouri Ball State Nebraska Missouri Texas-El Paso Kentucky Indiana State | 10/23/* 10/15/* 11/14/1 10/25/200 11/12/0 10/1/* 12/29/* 10/30/* 9/16/200 10/16/200 11/11/1/ 11/14/* 9/18/* 9/19// 11/11/10/16/* |
| 10. Sea Senic Rk 1. 2. 3. 4. 5. Junic Rk 1. 2. 3. | Kevin Lockett, 1996 | 3 857 | Yds1,6061,2321,1661,092882 Yds1,0491,007797 | 1. 2. 3. 4. 5. 6. 7. 9. CA Rk 1. 2. 3. | Kevin Lockett, 1993-96 Quincy Morgan, 1999-2000 Jordy Nelson, 2005-07. James Terry, 2002-03 Darnell McDonald, 1997-98. Aaron Lockett 1998-2001 Chris Harper, 2010-12. Andre Coleman, 1990-93 Deon Murphy, 2007-08 Michael Smith, 1988-91 REER 1,000-YARD RECE Player, Years Lockett, 1993-96. Jordy Nelson, 2005-07 Michael Smith, 1988-91 | IVERS | 26 | 146 146 145 145 145 144 144 143 143 143 142 141 141 140 138 138 | 3 8 7 5 7 10 8 6 5 8 5 5 4 9 7 8 8 6 | George Williams Greg Washington Mike Wallace Brandon Banks Quincy Morgan Greg Washington Andre Coleman Henry Childs Quincy Morgan Kevin Lockett Charles Collins Gerald Benton Quincy Morgan Sonny Yarnell Kevin Lockett Andre Coleman James Terry Henry Hawthorne | Oklahoma St. Oklahoma Oklahoma St. Oklahoma Tennessee Louisiana Tech Wyoming Missouri Ball State Nebraska Missouri Texas-El Paso Kentucky Indiana State Nebraska Baylor Oklahoma | 10/23/* 10/15/* 11/14/* 10/25/200 11/12/09/* 10/30/\documents 10/16/200 10/16/200 10/16/200 10/16/200 11/14/* 9/18/* 9/19/- 10/16/* 11/14// 10/16/* 11/14/200 10/24/* |
| 10. Sea Senia Rk 1. 2. 3. 4. 5. Junica Rk 1. 2. 3. 4. 5. | Kevin Lockett, 1996 | 3 857 | Yds1,6061,2321,1661,092882 Yds1,0491,007797 | 1. 2. 3. 4. 5. 6. 7. 9. CA Rk 1. 2. 3. 4. | Kevin Lockett, 1993-96 Quincy Morgan, 1999-2000 Jordy Nelson, 2005-07 James Terry, 2002-03 Darnell McDonald, 1997-98. Aaron Lockett 1998-2001 Chris Harper, 2010-12 Andre Coleman, 1990-93 Deon Murphy, 2007-08 Michael Smith, 1988-91 KREER 1,000-YARD RECE Player, Years Kevin Lockett, 1993-96 Jordy Nelson, 2005-07 Michael Smith, 1988-91 Aaron Lockett, 1998-2001 | IVERS | 26 | 146 146 145 145 145 144 144 143 143 143 143 142 141 141 140 139 | 3 8 7 5 7 10 8 6 5 8 5 5 4 9 7 8 8 | George Williams Greg Washington Mike Wallace Brandon Banks Quincy Morgan Greg Washington Andre Coleman Henry Childs Quincy Morgan Kevin Lockett Charles Collins Gerald Benton Quincy Morgan Sonny Yarnell Kevin Lockett Andre Coleman James Terry | Oklahoma St. Oklahoma St. Oklahoma St. Oklahoma Tennessee Louisiana Tech Wyoming Missouri Ball State Nebraska Missouri Texas-El Paso Kentucky Indiana State Nebraska | 10/23/5 10/15/7 11/14/1 10/25/200 11/12/00 10/1/8 12/29/5 10/30/7 9/16/200 10/16/8 11/1/14/9 9/18/5 9/19/10/16/2 11/1/20/10/16/2 11/1/20/10/24/10/6/200 |
| 10. Sea Senia Rk 1. 2. 3. 4. 5. Junica Rk 1. 2. 3. 4. 5. | Kevin Lockett, 1996 | 3 857 | Yds 1,606 1,232 1,166 1,092 882 Yds 1,049 1,007 797 796 634 | 1. 2. 3. 4. 5. 6. 7. 9. CA Rk 1. 2. 3. 4. 5. 6. 6. 7. | Kevin Lockett, 1993-96 Quincy Morgan, 1999-2000 Jordy Melson, 2005-07 James Terry, 2002-03 Darnell McDonald, 1997-98. Aaron Lockett 1998-2001 Chris Harper, 2010-12 Andre Coleman, 1990-93 Deon Murphy, 2007-08 Michael Smith, 1988-91 KREER 1,000-YARD RECE Player, Years Kevin Lockett, 1993-96 Jordy Nelson, 2005-07 Michael Smith, 1988-91 Aaron Lockett, 1998-2001 Quincy Morgan, 1999-2000 | IVERS | 26 | 146 146 145 145 145 144 144 143 143 143 144 141 141 140 139 138 138 | 3 8 7 5 7 10 8 6 5 8 5 5 4 9 7 8 8 6 10 | George Williams Greg Washington Mike Wallace Brandon Banks Quincy Morgan Greg Washington Andre Coleman Henry Childs Quincy Morgan Kevin Lockett Charles Collins Gerald Benton Quincy Morgan Sonny Yarnell Kevin Lockett Andre Coleman Jerry Jenry Hawthorne Jordy Nelson Quincy Morgan | Oklahoma St. Oklahoma Oklahoma St. Oklahoma Tennessee Louisiana Tech Wyoming Missouri Ball State Nebraska Missouri Texas-El Paso Kentucky Indiana State Nebraska Baylor Oklahoma Kansas | 10/23/5 10/15/8 11/14/8 10/25/200 11/200 10/14/8 12/29/5 10/30/7 9/16/200 10/16/5 11/1/4 9/18/7 9/18/7 10/16/5 11/14/200 10/24/7 10/6/200 11/4/200 |
| 10. Sea Seniu Rk 1. 2. 3. 4. 5. Juniu Rk 1. 2. 3. 4. 5. Soph | Kevin Lockett, 1996 | 3 857 | Yds1,6061,2321,1661,092882 Yds1,0491,007797 | 1. 2. 3. 4. 5. 6. 7. 9. CA Rk 1. 2. 3. 4. 5. 6. 7. 7. 6. 7. 7. 7. 7. 7. 7. 7. 7. 7. 7. 7. 7. 7. | Kevin Lockett, 1993-96 Quincy Morgan, 1999-2000 Jordy Melson, 2005-07. James Terry, 2002-03 Darnell McDonald, 1997-98. Aaron Lockett 1998-2001 Chris Harper, 2010-12 Andre Coleman, 1990-93 Deon Murphy, 2007-08 Michael Smith, 1988-91 REER 1,000-YARD RECE Player, Years Kevin Lockett, 1993-96 Jordy Melson, 2005-07 Michael Smith, 1988-91 Michael Smith, 1988-91 Aaron Lockett, 1998-2001 Quincy Morgan, 1999-2000 Dave Jones, 1966-68 | IVERS | 26 | 146 146 146 145 145 144 144 143 143 143 143 144 141 141 140 139 138 138 137 | 3 8 7 5 7 10 8 6 5 8 5 5 4 9 7 8 8 6 6 10 6 6 10 6 6 6 6 6 6 6 6 6 6 6 7 8 8 8 8 7 8 8 8 8 | George Williams Greg Washington Mike Wallace Brandon Banks Quincy Morgan Greg Washington Andre Coleman Henry Childs Quincy Morgan Kevin Lockett Charles Collins Gerald Benton Quincy Morgan Sonny Yarnell Kevin Lockett Andre Coleman James Terry Henry Hawthorne Jordy Nelson Quincy Morgan Tyson Schwieger | Oklahoma St. Oklahoma Oklahoma St. Oklahoma Tennessee Louisiana Tech Wyoming Missouri Ball State Nebraska Missouri Missouri Texas-El Paso Kentucky Indiana State Nebraska Baylor Oklahoma Kansas Iowa State Rice | 10/23/* 10/15/201 11/14/1 10/25/200 11/12/0 10/17/ 10/25/200 10/16/200 10/16/200 10/16/3 11/11/4/ 9/18/* 9/19/- 10/16/* 11/11/200 10/24/ 10/6/200 11/14/200 9/17/* |
| 10. Seasement 1. 2. 3. 4. 5. Junio Rk 1. 2. 3. 4. 5. Sophre Rk 1. 2. 3. 4. 5. | Kevin Lockett, 1996 | 3 857 | Yds1,6061,2321,1661,092882 Yds1,0491,007797796634 Yds816 | 1. 2. 3. 4. 5. 6. 7. 9. CA Rk 1. 2. 3. 4. 5. 6. 7. 7. 6. 7. 7. 7. 7. 7. 7. 7. 7. 7. 7. 7. 7. 7. | Kevin Lockett, 1993-96 Quincy Morgan, 1999-2000 Jordy Nelson, 2005-07 James Terry, 2002-03 Darnell McDonald, 1997-98 Aaron Lockett 1998-2001 Chris Harper, 2010-12 Andre Coleman, 1990-93 Deon Murphy, 2007-08 Michael Smith, 1988-91 REER 1,000-YARD RECE Player, Years Kevin Lockett, 1993-96 Jordy Nelson, 2005-07 Michael Smith, 1988-91 Aaron Lockett, 1998-2001 Quincy Morgan, 1998-2000 Dave Jones, 1966-68 Mitch Running, 1992-95 | IVERS | 26 | 146 146 145 145 145 144 144 143 143 143 143 143 143 143 143 | 3 8 7 5 7 10 8 6 5 8 5 5 4 9 7 8 8 6 6 10 6 10 6 10 6 10 6 10 6 10 6 1 | George Williams Greg Washington Mike Wallace Brandon Banks Quincy Morgan Greg Washington Andre Coleman Henry Childs Quincy Morgan Kevin Lockett Charles Collins Gerald Benton Quincy Morgan Sonny Yarnell Kevin Lockett Andre Coleman Jerry Jenry Hawthorne Jordy Nelson Quincy Morgan | Oklahoma St. Oklahoma Oklahoma St. Oklahoma Tennessee Louisiana Tech Wyoming Missouri Ball State Nebraska Missouri Texas-El Paso Kentucky Indiana State Nebraska Baylor Oklahoma Kansas Iowa State | 10/23/* 10/15/* 11/14/1 10/25/200 11/12/0 10/1/* 12/29/* 10/30/* 9/16/200 10/16/* 11/1// 11/14/* 9/18/* 9/19/* 10/16/* 11/11/200 10/24/* 10/6/200 11/4/200 9/17/* 9/8/* |
| 10. Seas Senium Rk 1. 2. 3. 4. 5. Junium Rk 1. 2. 3. 4. 5. Sophman Rk 1. 2. 3. 4. 5. | Kevin Lockett, 1996 | 3 857 | Yds1,6061,2321,1661,092882 Yds1,04907797796634 Yds816721 | 1. 2. 3. 4. 5. 6. 7. 9. CA Rk 1. 2. 3. 4. 5. 6. 7. 8. | Kevin Lockett, 1993-96 Quincy Morgan, 1999-2000 Jordy Nelson, 2005-07. James Terry, 2002-03 Darnell McDonald, 1997-98. Aaron Lockett 1998-2001 Chris Harper, 2010-12. Andre Coleman, 1990-93 Deon Murphy, 2007-08 Michael Smith, 1988-91 REER 1,000-YARD RECE Player, Years Kevin Lockett, 1993-96. Jordy Nelson, 2005-07 Michael Smith, 1988-91 Aaron Lockett, 1998-2001 Quincy Morgan, 1999-2000 Dave Jones, 1966-68 Mitch Running, 1992-95. James Terry, 2002-03 | IVERS | 26 | 146 146 145 145 145 144 144 143 143 143 143 143 143 141 141 | 3 8 7 5 7 10 8 6 5 8 5 5 4 9 7 8 8 6 10 6 10 6 10 6 10 6 10 6 10 6 10 | George Williams Greg Washington Mike Wallace Brandon Banks Quincy Morgan Greg Washington Andre Coleman Henry Childs Quincy Morgan Kevin Lockett Charles Collins Gerald Benton Quincy Morgan Sonny Yarnell Kevin Lockett Andre Coleman James Terry Henry Hawthorne Jordy Nelson Quincy Morgan Tyson Schwieger Frank Hernandez | Oklahoma St. Oklahoma St. Oklahoma St. Oklahoma Tennessee Louisiana Tech Wyoming Missouri Ball State Nebraska Missouri Texas-El Paso Kentucky Indiana State Nebraska Baylor Oklahoma Kansas Iowa State Rice Western Illinois | 10/23/5 10/15/8 11/14/8 10/25/200 11/12/02 10/17/8 12/29/5 10/30/7 9/16/200 10/16/9 11/1/4 11/14/9 9/18/5 9/19/7 10/16/201 11/1/200 10/24/7 10/6/20(11/4/200 9/17/5 9/8/8 10/23/8 |
| 10. Sea Sening Rk 1. 2. 3. 4. 5. Junic Rk 1. 2. 3. 4. 5. Soph Rk 1. 2. 3. | Kevin Lockett, 1996 | 3 857 | Yds1,6061,2321,1661,092882 Yds1,0491,007797634 Yds816721693 | 1. 2. 3. 4. 5. 6. 7. 9. CA Rk 1. 2. 3. 4. 5. 6. 7. 8. 9. 10. 11. | Kevin Lockett, 1993-96 Quincy Morgan, 1999-2000 Jordy Melson, 2005-07. James Terry, 2002-03 Darnell McDonald, 1997-98. Aaron Lockett 1998-2001 Chris Harper, 2010-12 Andre Coleman, 1990-93 Deon Murphy, 2007-08 Michael Smith, 1988-91 REER 1,000-YARD RECE Player, Years Kevin Lockett, 1993-96 Jordy Nelson, 2005-07 Michael Smith, 1988-91 Aaron Lockett, 1998-2001 Quincy Morgan, 1998-2001 Quincy Morgan, 1999-2000 Dave Jones, 1966-68 Mitch Running, 1992-95 James Terry, 2002-03 Brandon Banks, 2008-09 Chris Harper, 2010-12 Jermaine Moreira, 2003-06 | IVERS | 26 | 146 146 145 145 145 144 144 143 143 143 143 143 141 141 140 139 138 138 137 137 137 | 3 8 7 5 7 10 8 6 5 8 5 5 4 9 7 8 8 6 10 6 10 6 10 6 10 6 10 6 10 6 10 | George Williams Greg Washington Mike Wallace Brandon Banks Quincy Morgan Greg Washington Andre Coleman Henry Childs Quincy Morgan Kevin Lockett Charles Collins Gerald Benton Quincy Morgan Sonny Yarnell Kevin Lockett Andre Coleman James Terry Henry Hawthorne Jordy Nelson Quincy Morgan Typ Nelson Quincy Morgan Typ Schwieger Frank Hernandez Kevin Lockett | Oklahoma St. Oklahoma St. Oklahoma St. Oklahoma Tennessee Louisiana Tech Wyoming Missouri Ball State Nebraska Missouri Texas-El Paso Kentucky Indiana State Nebraska Baylor Oklahoma Kansas Iowa State Rice Western Illinois Colorado | 10/23/* 10/15/* 11/14/1 10/25/200 11/12/09/* 10/30/* 10/16/* 11/1/1 11/14/* 9/18/* 9/19/ 10/6/200 11/16/200 11/4/200 11/4/200 9/17/* 9/8/* 10/23/* 10/23/* 10/23/* 10/23/* 10/23/* 10/23/* 10/23/* 10/23/* 10/23/* 10/23/* 10/23/* 10/23/* 10/23/* |
| 10. Sease Seniu Rk 1. 2. 3. 4. 5. Junic Rk 1. 2. 3. 4. 5. Soph Rk 1. 2. 3. 4. 4. 5. Soph Rk 1. 2. 3. 4. 4. 4. 5. Soph Rk 1. 2. 3. 4. 5. Soph Rk 1. 2. 3. 4. 5. Soph Rk 1. 2. 3. 4. 5. Soph Rk 1. 2. 5. Soph Rk 1. Soph Rk 1. 5. Soph Rk 1. 5. Soph Rk 1. 5. Soph Rk 1. Sop | Kevin Lockett, 1996 | 3 857 | Yds1,6061,2321,1661,092882 Yds1,0491,007796634 Yds816721693687 | 1. 2. 3. 4. 5. 6. 7. 9. CA Rk 1. 2. 3. 4. 4. 5. 6. 7. 8. 9. 10. 11. 12. | Kevin Lockett, 1993-96 Quincy Morgan, 1999-2000 Jordy Melson, 2005-07. James Terry, 2002-03 Darnell McDonald, 1997-98. Aaron Lockett 1998-2001 Chris Harper, 2010-12 Andre Coleman, 1990-93 Deon Murphy, 2007-08 Michael Smith, 1988-91 REER 1,000-YARD RECE Player, Years Kevin Lockett, 1993-96 Jordy Nelson, 2005-07 Michael Smith, 1988-91 Aaron Lockett, 1998-2001 Quincy Morgan, 1998-2001 Quincy Morgan, 1999-2000 Dave Jones, 1966-68 Mitch Running, 1992-95 James Terry, 2002-03 Brandon Banks, 2008-09 Chris Harper, 2010-12 Jermaine Moreira, 2003-06 Andre Coleman, 1990-93 | IVERS | 26 | 146 146 145 145 145 144 144 143 143 143 143 144 141 141 140 139 138 137 137 137 137 | 3 8 7 5 7 10 8 6 5 8 5 5 4 9 7 8 8 6 6 10 6 10 6 10 6 10 6 6 6 10 6 6 6 6 | George Williams Greg Washington Mike Wallace Brandon Banks Quincy Morgan Greg Washington Andre Coleman Henry Childs Quincy Morgan Kevin Lockett Charles Collins Gerald Benton Quincy Morgan Sonny Yarnell Kevin Lockett Andre Coleman James Terry Henry Hawthorne Jordy Nelson Quincy Morgan Tyson Schwieger Frank Hernandez Kevin Lockett Michael Smith | Oklahoma St. Oklahoma Oklahoma St. Oklahoma Tennessee Louisiana Tech Wyoming Missouri Ball State Nebraska Missouri Texas-El Paso Kentucky Indiana State Nebraska Baylor Oklahoma Kansas Iowa State Rice Western Illinois Colorado No. Illinois | 10/23/5 10/15/8 11/14/8 10/25/200 11/12/00 10/1/8 12/29/5 10/30/7 9/16/200 10/16/5 11/11/4 9/18/5 9/19/7 10/16/5 11/1/200 11/4/200 9/17/5 9/8/5 10/23/5 9/22/5 |
| 10. Sease Seniu Rk 1. 2. 3. 4. 5. Junic Rk 1. 2. 3. 4. 5. Soph Rk 1. 2. 3. 4. 4. 5. Soph Rk 1. 2. 3. 4. 4. 4. 5. Soph Rk 1. 2. 3. 4. 5. Soph Rk 1. 2. 3. 4. 5. Soph Rk 1. 2. 3. 4. 5. Soph Rk 1. 2. 5. Soph Rk 1. Soph Rk 1. 5. Soph Rk 1. 5. Soph Rk 1. 5. Soph Rk 1. Sop | Kevin Lockett, 1996 | 3 857 | Yds1,6061,2321,1661,092882 Yds1,0491,007796634 Yds816721693687 | 1. 2. 3. 4. 5. 6. 7. 9. CA Rk 1. 2. 3. 4. 5. 6. 7. 8. 9. 10. 111. 12. 13. | Kevin Lockett, 1993-96 Quincy Morgan, 1999-2000 Jordy Nelson, 2005-07. James Terry, 2002-03 Darnell McDonald, 1997-98. Aaron Lockett 1998-2001 Chris Harper, 2010-12. Andre Coleman, 1990-93 Deon Murphy, 2007-08 Michael Smith, 1988-91 REER 1,000-YARD RECE Player, Years Revin Lockett, 1993-96. Jordy Nelson, 2005-07 Michael Smith, 1988-91 Aaron Lockett, 1998-2001 Quincy Morgan, 1999-2000 Dave Jones, 1966-68 Mitch Running, 1992-95. James Terry, 2002-03 Brandon Banks, 2008-09 Chris Harper, 2010-12 Jermaine Moreira, 2003-06 Andre Coleman, 1990-93 Mike Wallace, 1981-84 | IVERS | 26 | 146 146 145 145 145 144 144 143 143 143 144 141 141 140 139 138 137 137 137 137 | 3 8 7 5 7 10 8 6 5 8 8 5 5 5 4 9 7 8 8 6 10 6 10 6 10 6 10 6 10 6 10 6 10 | George Williams Greg Washington Mike Wallace Brandon Banks Quincy Morgan Greg Washington Andre Coleman Henry Childs Quincy Morgan Kevin Lockett Charles Collins Gerald Benton Quincy Morgan Sonny Yarnell Kevin Lockett Andre Coleman James Terry Henry Hawthorne Jordy Nelson Quincy Morgan Tyson Schwieger Frank Hernandez Kevin Lockett Michael Smith Kevin Lockett | Oklahoma St. Oklahoma Oklahoma St. Oklahoma Tennessee Louisiana Tech Wyoming Missouri Ball State Nebraska Missouri Texas-El Paso Kentucky Indiana State Nebraska Baylor Oklahoma Kansas Iowa State Rice Western Illinois Colorado No. Illinois BYU | 10/23/* 10/15/201 11/14/1 10/25/200 11/12/0 10/17/ 10/25/200 10/16/200 10/16/200 10/16/11/11/1/ 11/14/ 9/18/ 9/19/ 10/16/200 11/12/200 11/12/200 10/23/* 10/23/* 10/23/* 11/12/201 |
| 10. Sea Seniu Rk 1. 2. 3. 4. 5. Junica Rk 1. 2. 3. 4. 5. Soph Rk 1. 2. 3. 4. 5. | Kevin Lockett, 1996 | 3 857 | Yds1,6061,2321,1661,092882 Yds1,0491,007796634 Yds816721693687 | 1. 2. 3. 4. 5. 6. 7. 9. CAP Rk 1. 2. 3. 4. 5. 6. 7. 8. 9. 10. 11. 12. 13. 14. | Kevin Lockett, 1993-96 Quincy Morgan, 1999-2000 Jordy Melson, 2005-07. James Terry, 2002-03 Darnell McDonald, 1997-98. Aaron Lockett 1998-2001 Chris Harper, 2010-12. Andre Coleman, 1990-93 Deon Murphy, 2007-08 Michael Smith, 1988-91 REER 1,000-YARD RECE Player, Years Kevin Lockett, 1993-96. Jordy Nelson, 2005-07 Michael Smith, 1988-91 Aaron Lockett, 1998-2001 Quincy Morgan, 1999-2000 Dave Jones, 1966-68. Mitch Running, 1992-95. James Terry, 2002-03. Brandon Banks, 2008-09 Chris Harper, 2011-12. Jermaine Moreira, 2003-06 Andre Coleman, 1990-93 Mike Wallace, 1981-84 Darnell McDonald, 1997-98 | IVERS | 26 | 146 146 146 145 145 144 144 143 143 143 143 143 143 143 143 | 3 8 7 5 7 10 8 6 5 8 8 5 5 5 4 9 7 8 8 6 10 6 10 6 10 6 10 6 10 6 10 6 10 | George Williams Greg Washington Mike Wallace Brandon Banks Quincy Morgan Greg Washington Andre Coleman Henry Childs Quincy Morgan Kevin Lockett Charles Collins Gerald Benton Quincy Morgan Sonny Yarnell Kevin Lockett Andre Coleman James Terry Henry Hawthorne Jordy Nelson Quincy Morgan Tyson Schwieger Frank Hernandez Kevin Lockett Michael Smith Kevin Lockett Michael Smith Kevin Lockett Chris Harper | Oklahoma St. Oklahoma Oklahoma St. Oklahoma Tennessee Louisiana Tech Wyoming Missouri Ball State Nebraska Missouri Texas-El Paso Kentucky Indiana State Nebraska Baylor Oklahoma Kansas Iowa State Rice Western Illinois Colorado No. Illinois BYU Texas A&M | 10/23/* 10/15/* 11/14/1 10/25/200 11/12/29/* 10/30/* 9/16/200 10/16/* 11/11/1 11/14/* 9/18/* 9/19/* 10/16/* 11/12/20 10/24/* 10/6/200 11/4/200 9/17/* 9/8/* 10/23/* 9/22/* 11/12/20 11/13/20: |
| 10. Sea Seniu Rk 1. 2. 3. 4. 5. Junic Rk 1. 2. 3. 4. 5. Soph Rk 1. 2. 3. 4. 5. Fresl | Kevin Lockett, 1996 | 3 857 | Yds1,6061,2321,1661,092882 Yds1,0491,007797796634 Yds816721687669 | 1. 2. 3. 4. 5. 6. 7. 9. CA Rk 1. 2. 3. 4. 5. 6. 7. 1. 2. 13. 14. 15. | Kevin Lockett, 1993-96 Quincy Morgan, 1999-2000 Jordy Melson, 2005-07. James Terry, 2002-03 Darnell McDonald, 1997-98. Aaron Lockett 1998-2001 Chris Harper, 2010-12. Andre Coleman, 1990-93 Deon Murphy, 2007-08 Michael Smith, 1988-91 REER 1,000-YARD RECE Player, Years Kevin Lockett, 1993-96. Jordy Nelson, 2005-07 Michael Smith, 1988-91 Aaron Lockett, 1998-2001 Quincy Morgan, 1999-2000 Dave Jones, 1966-68 Mitch Running, 1992-95. James Terry, 2002-03. Brandon Banks, 2008-09 Chris Harper, 2010-12 Jermaine Moreira, 2003-06 Andre Coleman, 1990-93 Mike Wallace, 1981-84 Darnell McDonald, 1997-98 Frank Hernandez, 1988-91 | IVERS | 26 | 146 146 145 145 145 144 144 143 143 143 143 141 141 140 139 138 138 137 137 137 137 136 136 136 135 | 3 8 7 5 7 10 8 6 5 8 5 5 4 9 7 8 8 6 6 10 6 10 5 6 6 10 6 10 6 6 10 6 6 6 7 4 9 7 8 8 7 4 9 7 8 8 7 8 7 8 7 8 7 8 7 8 7 8 7 8 7 8 | George Williams Greg Washington Mike Wallace Brandon Banks Quincy Morgan Greg Washington Andre Coleman Henry Childs Quincy Morgan Kevin Lockett Charles Collins Gerald Benton Quincy Morgan Sonny Yarnell Kevin Lockett Andre Coleman James Terry Henry Hawthorne Jordy Nelson Quincy Morgan Tyson Schwieger Frank Hernandez Kevin Lockett Michael Smith Kevin Lockett Chris Harper Aubrey Quarles | Oklahoma St. Oklahoma St. Oklahoma St. Oklahoma St. Oklahoma Tennessee Louisiana Tech Wyoming Missouri Ball State Nebraska Missouri Texas-El Paso Kentucky Indiana State Nebraska Baylor Oklahoma Kansas Iowa State Rice Western Illinois Colorado No. Illinois BYU Texas A&M Missouri | 10/23/5 10/15/8 11/14/8 10/25/200 11/12/01 10/1/8 12/29/8 10/30/7 9/16/200 10/16/8 11/1/4 9/18/8 9/19/7 11/1/200 10/24/7 10/6/200 11/1/200 9/11/8 9/8/8 10/23/8 9/22/8 11/12/200 11/1/200 11/23/201 |
| 10. Sea Sening Rk 1. 2. 3. 4. 5. Junite Rk 1. 2. 3. 4. 5. Soph Rk 1. 2. 3. 4. 5. Fresl Rk | Kevin Lockett, 1996 | 3 857 | Yds1,6061,2321,1661,0928821,0491,007797634 | 1. 2. 3. 4. 5. 6. 7. 9. CA Rk 1. 2. 3. 4. 5. 6. 7. 8. 9. 10. 11. 12. 13. 14. 15. 16. | Kevin Lockett, 1993-96 Quincy Morgan, 1999-2000 Jordy Melson, 2005-07. James Terry, 2002-03 Darnell McDonald, 1997-98. Aaron Lockett 1998-2001 Chris Harper, 2010-12 Andre Coleman, 1990-93 Deon Murphy, 2007-08 Michael Smith, 1988-91 KREER 1,000-YARD RECE Player, Years Kevin Lockett, 1993-96 Jordy Nelson, 2005-07 Michael Smith, 1988-91 Aaron Lockett, 1998-2001 Quincy Morgan, 1999-2000 Dave Jones, 1966-68 Mitch Running, 1992-95 James Terry, 2002-03 Brandon Banks, 2008-09 Chris Harper, 2010-12 Jermaine Moreira, 2003-06 Andre Coleman, 1990-93 Mike Wallace, 1981-84 Darnell McDonald, 1997-98 Frank Hernandez, 1988-91 Charlie Green, 1976-78 | IVERS | 26 | 146 146 145 145 145 144 144 143 143 143 143 143 141 141 141 | 3 8 7 5 7 10 8 6 5 8 5 5 4 9 7 8 8 6 6 10 6 10 5 6 6 10 6 6 10 6 6 6 10 6 6 6 6 7 4 9 6 6 7 4 9 6 6 6 7 8 7 4 9 6 6 7 8 7 4 9 6 7 8 7 8 7 8 7 8 7 8 7 8 7 8 7 8 7 8 7 | George Williams Greg Washington Mike Wallace Brandon Banks Quincy Morgan Greg Washington Andre Coleman Henry Childs Quincy Morgan Kevin Lockett Charles Collins Gerald Benton Quincy Morgan Sonny Yarnell Kevin Lockett Andre Coleman James Terry Henry Hawthorne Jordy Nelson Quincy Morgan Tyson Schwieger Frank Hernandez Kevin Lockett Michael Smitth Kevin Lockett Michael Smitth Kevin Lockett Chris Harper Aubrey Quarles Aubrey Quarles | Oklahoma St. Oklahoma St. Oklahoma St. Oklahoma Tennessee Louisiana Tech Wyoming Missouri Ball State Nebraska Missouri Texas-El Paso Kentucky Indiana State Nebraska Baylor Oklahoma Kansas Iowa State Rice Western Illinois Colorado No. Illinois BYU Texas A&M Missouri Baylor | 10/23/2 10/15/2 11/14/1 10/25/200 11/12/0 10/1/1 12/29/2 10/30/2 10/16/200 10/16/200 10/16/200 11/1/2 10/4/2 10/6/200 11/1/200 11/1/2 10/23/2 11/12/200 11/12/200 11/12/200 11/12/200 11/12/200 10/23/200 10/23/200 10/23/200 10/23/200 10/23/200 10/23/200 |
| 10. Sea Senical Rk 1. 2. 3. 4. 5. Junical Rk 1. 2. 3. 4. 5. Soph Rk 1. 2. 3. 4. 5. Fresl Rk 1. | Kevin Lockett, 1996 | 3 857 | Yds1,6061,2321,1661,092882 Yds1,0491,007796634 Yds816721693687669 Yds928 | 1. 2. 3. 4. 5. 6. 7. 9. CA Rk 1. 2. 3. 4. 5. 6. 7. 8. 9. 10. 11. 12. 13. 14. 15. 16. 17. | Kevin Lockett, 1993-96 Quincy Morgan, 1999-2000 Jordy Melson, 2005-07. James Terry, 2002-03 Darnell McDonald, 1997-98. Aaron Lockett 1998-2001 Chris Harper, 2010-12 Andre Coleman, 1990-93 Deon Murphy, 2007-08 Michael Smith, 1988-91 REER 1,000-YARD RECE Player, Years Kevin Lockett, 1993-96 Jordy Nelson, 2005-07 Michael Smith, 1988-91 Aaron Lockett, 1998-2001 Quincy Morgan, 1998-2001 Quincy Morgan, 1999-2000 Dave Jones, 1966-68 Mitch Running, 1992-95 James Terry, 2002-03 Brandon Banks, 2008-09 Chris Harper, 2010-12 Jermaine Moreira, 2003-06 Andre Coleman, 1990-93 Mike Wallace, 1981-84 Darnell McDonald, 1997-98 Frank Hernandez, 1988-91 Charlie Green, 1976-78 Henry Childs, 1971-73 | IVERS | 26 | 146 146 145 145 145 144 144 143 143 143 143 143 143 141 141 | 3 8 7 5 7 10 8 6 5 8 8 5 5 4 9 7 8 8 6 10 6 10 6 10 6 10 6 10 6 10 6 10 | George Williams Greg Washington Mike Wallace Brandon Banks Quincy Morgan Greg Washington Andre Coleman Henry Childs Quincy Morgan Kevin Lockett Charles Collins Gerald Benton Quincy Morgan Sonny Yarnell Kevin Lockett Andre Coleman James Terry Henry Hawthorne Jordy Nelson Quincy Morgan Tyson Schwieger Frank Hernandez Kevin Lockett Michael Smith Kevin Lockett Chris Harper Aubrey Quarles Aubrey Quarles Gerald Alphin | Oklahoma St. Oklahoma Oklahoma St. Oklahoma Tennessee Louisiana Tech Wyoming Missouri Ball State Nebraska Missouri Texas-El Paso Kentucky Indiana State Nebraska Baylor Oklahoma Kansas Iowa State Rice Western Illinois Colorado No. Illinois BYU Texas A&M Missouri Baylor Missouri | 10/23/5 10/15/8 11/14/8 10/25/200 11/12/00 10/1/8 12/29/5 10/30/7 9/16/200 10/16/8 11/1/4/8 9/18/9 9/19/7 10/16/8 11/1/200 11/4/200 11/1/2/201 11/12/201 |
| 10. Sea SeniuRk 1. 2. 3. 4. 5. JuniteRk 1. 2. 3. 4. 5. Soph Rk 1. 2. 3. 4. 5. | Kevin Lockett, 1996 | 3 857 | Yds1,6061,2321,1661,092882 Yds1,0491,007797796634 Yds816721693669 Yds928770 | 1. 2. 3. 4. 5. 6. 7. 9. CA Rk 1. 2. 3. 4. 5. 6. 7. 9. 10. 11. 12. 13. 14. 15. 16. 17. 18. | Kevin Lockett, 1993-96 Quincy Morgan, 1999-2000 Jordy Nelson, 2005-07. James Terry, 2002-03 Darnell McDonald, 1997-98. Aaron Lockett 1998-2001 Chris Harper, 2010-12. Andre Coleman, 1990-93 Deon Murphy, 2007-08 Michael Smith, 1988-91 REER 1,000-YARD RECE Player, Years Revin Lockett, 1993-96. Jordy Nelson, 2005-07 Michael Smith, 1988-91 Aaron Lockett, 1998-2001 Quincy Morgan, 1999-2000 Dave Jones, 1966-68 Mitch Running, 1992-95. James Terry, 2002-03 Brandon Banks, 2008-09 Chris Harper, 2010-12 Jermaine Moreira, 2003-06 Andre Coleman, 1990-93 Mike Wallace, 1981-84 Darnell McDonald, 1997-98 Frank Hernandez, 1988-91 Charlie Green, 1976-78 Henry Childs, 1971-73 Mack Herron, 1968-69 | IVERS | 26 | 146 146 145 145 145 144 144 143 143 143 143 141 141 140 139 138 138 137 137 137 137 136 136 135 134 133 131 130 130 129 129 | 3 8 7 5 7 10 8 6 5 8 8 5 5 4 9 7 8 8 6 6 10 6 10 6 10 6 10 6 6 10 6 7 4 9 6 6 10 6 7 4 9 6 7 4 9 6 6 7 4 9 6 7 4 9 6 7 4 9 6 7 4 9 6 7 4 9 6 7 4 9 6 7 8 7 4 9 6 7 8 7 8 7 8 7 8 7 8 7 8 7 8 7 8 7 8 7 | George Williams Greg Washington Mike Wallace Brandon Banks Quincy Morgan Greg Washington Andre Coleman Henry Childs Quincy Morgan Kevin Lockett Charles Collins Gerald Benton Quincy Morgan Sonny Yarnell Kevin Lockett Andre Coleman James Terry Henry Hawthorne Jordy Nelson Quincy Morgan Tyson Schwieger Frank Hernandez Kevin Lockett Michael Smith Kevin Lockett Chris Harper Aubrey Quarles Gerald Alphin Mike Wallace | Oklahoma St. Oklahoma Oklahoma St. Oklahoma Tennessee Louisiana Tech Wyoming Missouri Ball State Nebraska Missouri Texas-El Paso Kentucky Indiana State Nebraska Baylor Oklahoma Kansas Iowa State Rice Western Illinois Colorado No. Illinois BYU Texas A&M Missouri Baylor Missouri Baylor | 10/23/\$ 10/15/\$ 11/14/\$ 10/25/200 11/12/00 10/1/\$ 12/29/\$ 10/30/\$ 9/16/200 10/16/\$ 11/14/\$ 9/18/\$ 9/19/\$ 10/16/\$ 11/1/20 11/4/20 11/4/20 11/4/20 11/4/20 11/4/20 11/13/20 11/13/20 10/23/\$ 10/23/\$ 10/23/\$ 10/23/\$ 10/23/\$ 10/23/\$ 11/12/201 |
| 10. Sea Seniu Rk 1. 2. 3. 4. 5. Junica Rk 1. 2. 3. 4. 5. Soph Rk 1. 2. 3. 4. 5. Fresl Rk 1. 2. 3. | Kevin Lockett, 1996 | 3 857 | Yds1,6061,2321,1661,092882 Yds1,0491,007797796634 Yds816721693669 Yds928770277 | 1. 2. 3. 4. 5. 6. 7. 9. CAP Rk 1. 2. 2. 3. 4. 5. 6. 7. 7. 8. 9. 10. 11. 12. 13. 14. 15. 16. 17. 18. 19. | Kevin Lockett, 1993-96 Quincy Morgan, 1999-2000 Jordy Melson, 2005-07. James Terry, 2002-03 Darnell McDonald, 1997-98. Aaron Lockett 1998-2001 Chris Harper, 2010-12. Andre Coleman, 1990-93 Deon Murphy, 2007-08 Michael Smith, 1988-91 REER 1,000-YARD RECE Player, Years Kevin Lockett, 1993-96. Jordy Nelson, 2005-07 Michael Smith, 1988-91 Aaron Lockett, 1998-2001 Quincy Morgan, 1999-2000 Dave Jones, 1966-68 Mitch Running, 1992-95. James Terry, 2002-03 Brandon Banks, 2008-09 Chris Harper, 2010-12 Jermaine Moreira, 2003-06 Andre Coleman, 1990-93 Mike Wallace, 1981-84 Darnell McDonald, 1997-98 Frank Hernandez, 1988-91 Charlie Green, 1976-78 Henry Childs, 1971-73 Mack Herron, 1968-69 Jeron Mastrud, 2006-09 | IVERS | 26 | 146 146 146 145 145 144 144 143 143 143 143 143 144 141 141 | 3 8 7 5 7 10 8 6 5 8 8 6 5 5 4 9 7 8 8 6 10 6 10 6 10 6 10 6 7 8 8 7 4 9 6 9 6 10 6 10 6 7 8 7 4 9 9 6 7 4 9 6 7 8 7 8 7 4 9 9 6 7 8 7 8 7 8 7 8 7 8 7 8 7 8 7 8 7 8 7 | George Williams Greg Washington Mike Wallace Brandon Banks Quincy Morgan Greg Washington Andre Coleman Henry Childs Quincy Morgan Kevin Lockett Charles Collins Gerald Benton Quincy Morgan Sonny Yarnell Kevin Lockett Andre Coleman James Terry Henry Hawthorne Jordy Nelson Quincy Morgan Tyson Schwieger Frank Hernandez Kevin Lockett Michael Smith Kevin Lockett Chris Harper Aubrey Quarles Aubrey Quarles Gerald Alphin Mike Wallace Henry Childs | Oklahoma St. Oklahoma Oklahoma St. Oklahoma Tennessee Louisiana Tech Wyoming Missouri Ball State Nebraska Missouri Texas-El Paso Kentucky Indiana State Nebraska Baylor Oklahoma Kansas Iowa State Rice Western Illinois Colorado No. Illinois BYU Texas A&M Missouri Baylor Missouri Baylor Missouri | 10/23/5 10/15/6 11/14/8 10/25/200 11/12/0 10/17/8 10/25/200 10/16/200 10/16/200 10/16/11/1/4 9/18/9 9/19/7 10/16/200 11/1/200 10/24/7 10/6/200 11/4/200 11/13/201 11/13/201 10/23/8 10/23/8 10/23/8 10/23/8 10/23/8 10/23/8 11/12/201 11/13/201 11/13/201 10/24/8 10/21/1 11/14/200 |
| 10. Sea Seninininininininininininininininininini | Kevin Lockett, 1996 | 3 857 | Yds1,6061,2321,1661,092882 | 1. 2. 3. 4. 5. 6. 7. 9. CA Rk 1. 2. 3. 4. 5. 6. 7. 8. 9. 10. 11. 12. 13. 14. 15. 16. 17. 18. 19. 20. | Kevin Lockett, 1993-96 Quincy Morgan, 1999-2000 Jordy Melson, 2005-07. James Terry, 2002-03 Jordy Melson, 2005-07. James Terry, 2002-03 Jamel McDonald, 1997-98. Aaron Lockett 1998-2001 Chris Harper, 2010-12. Andre Coleman, 1990-93 Deon Murphy, 2007-08 Michael Smith, 1988-91 REER 1,000-YARD RECE Player, Years Kevin Lockett, 1993-96. Jordy Nelson, 2005-07 Michael Smith, 1988-91 Aaron Lockett, 1998-2001 Quincy Morgan, 1999-2000 Dave Jones, 1966-68 Mitch Running, 1992-95. James Terry, 2002-03. Brandon Banks, 2008-09 Chris Harper, 2010-12 Jermaine Moreira, 2003-06 Andre Coleman, 1990-93 Mike Wallace, 1981-84 Darnell McDonald, 1997-98 Frank Hernandez, 1988-91 Charlie Green, 1976-78 Henry Childs, 1971-73 Hack Herron, 1968-69 Jeron Mastrud, 2006-09 Deon Murphy, 2007-08 | IVERS | 26 | 146 146 145 145 145 144 144 143 143 143 143 141 141 140 139 138 138 137 137 137 137 136 136 135 134 133 131 130 130 129 129 | 3 8 7 5 7 10 8 6 6 5 8 8 5 5 4 9 7 8 8 6 6 10 6 10 6 10 6 10 6 10 6 7 8 8 7 4 9 6 8 7 4 9 6 8 7 4 9 6 8 7 4 9 6 8 8 7 4 9 8 8 7 8 8 8 7 8 8 8 8 7 8 8 8 8 7 8 | George Williams Greg Washington Mike Wallace Brandon Banks Quincy Morgan Greg Washington Andre Coleman Henry Childs Quincy Morgan Kevin Lockett Charles Collins Gerald Benton Quincy Morgan Sonny Yarnell Kevin Lockett Andre Coleman James Terry Henry Hawthorne Jordy Nelson Quincy Morgan Tyson Schwieger Frank Hernandez Kevin Lockett Michael Smith Kevin Lockett Chris Harper Aubrey Quarles Aubrey Quarles Gerald Alphin Mike Wallace Henry Childs Brandon Banks | Oklahoma St. Oklahoma Oklahoma St. Oklahoma Tennessee Louisiana Tech Wyoming Missouri Ball State Nebraska Missouri Texas-El Paso Kentucky Indiana State Nebraska Baylor Oklahoma Kansas Iowa State Rice Western Illinois Colorado No. Illinois BYU Texas A&M Missouri Baylor Missouri Baylor Missouri Baylor Missouri Byyoming Iowa State Missouri Wyoming Iowa State Missouri | 10/23/5 10/15/8 11/14/8 10/25/200 11/12/02 10/1/8 12/29/9 10/30/7 9/16/200 10/16/8 11/1/4 9/18/8 9/19/7 11/1/200 10/24/7 10/6/200 11/4/200 9/11/8 11/12/201 11/12/201 11/12/201 11/12/201 11/12/201 11/12/201 11/12/201 11/12/201 11/12/201 11/12/201 11/12/201 11/13/201 10/23/201 10/24/8 10/21/1 11/12/201 10/24/8 10/21/1 11/12/201 10/24/8 10/21/1 11/14/200 9/2/200 |
| 10. Sea Seniu Rk 1. 2. 3. 4. 5. Junica Rk 1. 2. 3. 4. 5. Soph Rk 1. 2. 3. 4. 5. Fresl Rk 1. 2. 3. | Kevin Lockett, 1996 | 3 857 | Yds1,6061,2321,1661,092882 | 1. 2. 3. 4. 5. 6. 7. 9. CA Rk 1. 2. 3. 4. 5. 6. 7. 8. 9. 10. 11. 12. 13. 14. 15. 16. 17. 18. 19. 20. 21. | Kevin Lockett, 1993-96 Quincy Morgan, 1999-2000 Jordy Melson, 2005-07. James Terry, 2002-03 Darnell McDonald, 1997-98. Aaron Lockett 1998-2001 Chris Harper, 2010-12 Andre Coleman, 1990-93 Deon Murphy, 2007-08 Michael Smith, 1988-91 KREER 1,000-YARD RECE Player, Years Kevin Lockett, 1993-96 Jordy Nelson, 2005-07 Michael Smith, 1988-91 Aaron Lockett, 1998-2001 Quincy Morgan, 1999-2000 Dave Jones, 1966-68 Mitch Running, 1992-95 James Terry, 2002-03 Brandon Banks, 2008-09 Chris Harper, 2010-12 Jermaine Moreira, 2003-06 Andre Coleman, 1990-93 Mike Wallace, 1981-84 Darnell McDonald, 1997-98 Frank Hernandez, 1988-91 Charlie Green, 1976-78 Henry Childs, 1971-73 Mack Herron, 1968-69 Jeron Mastrud, 2006-09 Deon Murphy, 2007-08 Russ Campbell, 1988-91 | IVER | Yds | 146 146 145 145 145 144 144 143 143 142 141 140 139 138 137 137 137 137 137 137 137 137 137 137 | 3 8 7 5 7 10 8 6 5 8 8 5 5 4 9 7 8 8 6 6 10 6 10 5 6 6 10 6 7 8 8 8 6 7 8 7 8 8 8 7 8 8 8 7 8 8 8 7 8 8 8 8 | George Williams Greg Washington Mike Wallace Brandon Banks Quincy Morgan Greg Washington Andre Coleman Henry Childs Quincy Morgan Kevin Lockett Charles Collins Gerald Benton Quincy Morgan Sonny Yarnell Kevin Lockett Andre Coleman James Terry Henry Hawthorne Jordy Nelson Quincy Morgan Tyson Schwieger Frank Hernandez Kevin Lockett Michael Smith Kevin Lockett Michael Smith Kevin Lockett Chris Harper Aubrey Quarles Gerald Alphin Mike Wallace Henry Childs Brandon Banks Quincy Morgan Brandon Banks Brandon Clark | Oklahoma St. Oklahoma Oklahoma St. Oklahoma Tennessee Louisiana Tech Wyoming Missouri Ball State Nebraska Missouri Texas-El Paso Kentucky Indiana State Nebraska Baylor Oklahoma Kansas Iowa State Rice Western Illinois Colorado No. Illinois BYU Texas A&M Missouri Baylor Oklahoma Kansas Iowa State Rice Western Illinois Colorado No. Illinois BYU Texas A&M Missouri Baylor Missouri Baylor Missouri Uyoming Iowa State Missouri Louisiana Oklahoma | 10/23/5 10/15/8 11/14/8 10/25/200 11/12/00 10/1/8 12/29/9 10/30/7 9/16/200 10/16/9 11/1/4/9 9/18/9 9/19/1 10/16/9 11/1/200 11/4/200 11/12/200 11/12/200 11/12/200 11/23/20 10/23/2 10/24/8 10/21/1 |
| 10. Sea Seninininininininininininininininininini | Kevin Lockett, 1996 | 3 857 | Yds1,6061,2321,1661,092882 | 1. 2. 3. 4. 5. 6. 7. 9. CA Rk 1. 2. 3. 4. 5. 6. 7. 8. 9. 10. 11. 12. 13. 14. 15. 16. 17. 18. 19. 20. 21. 22. | Kevin Lockett, 1993-96 Quincy Morgan, 1999-2000 Jordy Melson, 2005-07. James Terry, 2002-03 Darnell McDonald, 1997-98. Aaron Lockett 1998-2001 Chris Harper, 2010-12 Andre Coleman, 1990-93 Deon Murphy, 2007-08 Michael Smith, 1988-91 KREER 1,000-YARD RECE Player, Years Kevin Lockett, 1993-96 Jordy Nelson, 2005-07 Michael Smith, 1988-91 Aaron Lockett, 1998-2001 Quincy Morgan, 1999-2000 Dave Jones, 1966-68 Mitch Running, 1992-95 James Terry, 2002-03 Brandon Banks, 2008-09 Chris Harper, 2010-12 Jermaine Moreira, 2003-06 Andre Coleman, 1990-93 Mike Wallace, 1981-84 Darnell McDonald, 1997-98 Frank Hernandez, 1988-91 Charlie Green, 1976-78 Henry Childs, 1971-73 Mack Herron, 1968-69 Jeron Mastrud, 2006-09 Deon Murphy, 2007-08 Russ Campbell, 1988-91 John Liebe, 1976-77, 1979-80 | IVERS | 26 | 146 146 146 145 145 145 144 144 143 143 143 143 143 143 143 143 | 3 8 7 5 7 10 8 6 5 8 8 5 5 5 4 9 7 8 8 6 6 10 6 10 6 10 6 10 6 10 6 10 6 1 | George Williams Greg Washington Mike Wallace Brandon Banks Quincy Morgan Greg Washington Andre Coleman Henry Childs Quincy Morgan Kevin Lockett Charles Collins Gerald Benton Quincy Morgan Sonny Yarnell Kevin Lockett Andre Coleman James Terry Henry Hawthorne Jordy Nelson Quincy Morgan Tyson Schwieger Frank Hernandez Kevin Lockett Chris Harper Aubrey Quarles Aubrey Quarles Aubrey Quarles Aubrey Quarles Gerald Alphin Mike Wallace Henry Childs Brandon Banks Brandon Clark Mitch Running | Oklahoma St. Oklahoma Oklahoma St. Oklahoma Tennessee Louisiana Tech Wyoming Missouri Ball State Nebraska Missouri Texas-El Paso Kentucky Indiana State Nebraska Baylor Oklahoma Kansas Iowa State Rice Western Illinois Colorado No. Illinois BYU Texas A&M Missouri Baylor Missouri Usear A&M Missouri Baylor Missouri Baylor Missouri Baylor Missouri Usear A&M Missouri Baylor Missouri Usear A&M Mis | 10/23/5 10/15/8 10/15/200 11/1200 10/120 10/120 10/120 10/16/200 10/16/200 10/16/3 11/1/20 10/16/200 11/1/200 11/1/200 11/1/200 11/1/200 11/1/200 11/1/200 11/1/200 11/1/200 11/1/200 11/1/200 11/1/200 9/27/200 9/27/200 12/29/5 |
| 10. Sea Seninininininininininininininininininini | Kevin Lockett, 1996 | 3 857 | Yds1,6061,2321,1661,092882 | 1. 2. 3. 4. 5. 6. 7. 9. CA Rk 1. 2. 3. 4. 5. 6. 7. 19. 10. 11. 12. 13. 14. 15. 16. 17. 18. 19. 20. 21. 22. 23. | Kevin Lockett, 1993-96 Quincy Morgan, 1999-2000 Jordy Melson, 2005-07. James Terry, 2002-03 Darnell McDonald, 1997-98. Aaron Lockett 1998-2001 Chris Harper, 2010-12 Andre Coleman, 1990-93 Deon Murphy, 2007-08 Michael Smith, 1988-91 KREER 1,000-YARD RECE Player, Years Kevin Lockett, 1993-96 Jordy Nelson, 2005-07 Michael Smith, 1988-91 Aaron Lockett, 1998-2001 Quincy Morgan, 1999-2000 Dave Jones, 1966-68 Mitch Running, 1992-95 James Terry, 2002-03 Brandon Banks, 2008-09 Chris Harper, 2010-12 Jermaine Moreira, 2003-06 Andre Coleman, 1990-93 Mike Wallace, 1981-84 Darnell McDonald, 1997-98 Frank Hernandez, 1988-91 Charlie Green, 1976-78 Henry Childs, 1971-73 Mack Herron, 1968-69 Jeron Mastrud, 2006-09 Deon Murphy, 2007-08 Russ Campbell, 1988-91 | IVERS | 26 | 146 146 145 145 145 144 144 143 143 142 141 140 139 138 137 137 137 137 137 137 137 137 137 137 | 3 8 7 5 7 10 8 6 5 8 8 5 5 4 9 7 8 8 6 6 10 6 10 5 6 6 10 6 7 8 8 8 6 7 8 7 8 8 8 7 8 8 8 7 8 8 8 7 8 8 8 8 | George Williams Greg Washington Mike Wallace Brandon Banks Quincy Morgan Greg Washington Andre Coleman Henry Childs Quincy Morgan Kevin Lockett Charles Collins Gerald Benton Quincy Morgan Sonny Yarnell Kevin Lockett Andre Coleman James Terry Henry Hawthorne Jordy Nelson Quincy Morgan Tyson Schwieger Frank Hernandez Kevin Lockett Michael Smith Kevin Lockett Michael Smith Kevin Lockett Chris Harper Aubrey Quarles Gerald Alphin Mike Wallace Henry Childs Brandon Banks Quincy Morgan Brandon Banks Brandon Clark | Oklahoma St. Oklahoma Oklahoma St. Oklahoma Tennessee Louisiana Tech Wyoming Missouri Ball State Nebraska Missouri Texas-El Paso Kentucky Indiana State Nebraska Baylor Oklahoma Kansas Iowa State Rice Western Illinois Colorado No. Illinois BYU Texas A&M Missouri Baylor Oklahoma Kansas Iowa State Rice Western Illinois Colorado No. Illinois BYU Texas A&M Missouri Baylor Missouri Baylor Missouri Uyoming Iowa State Missouri Louisiana Oklahoma | 10/23/5 10/15/8 11/14/8 10/25/200 11/12/00 10/1/8 12/29/9 10/30/7 9/16/200 10/16/9 11/1/4/9 9/18/9 9/19/1 10/16/9 11/1/200 11/4/200 11/12/200 11/12/200 11/12/200 11/23/20 10/23/2 10/24/8 10/21/1 |

24. Tramaine Thompson, 2010-12

Tyson Schwieger, 1992-95.

26. John Goerger, 1970-72

2012 BIG 12 CHAMPIONS



| 123 | 11 | Chris Harper | Baylor | 11/17/2012 |
|-----|----|-------------------|-----------------|------------|
| 123 | 6 | Yamon Figurs | Texas | 11/11/2006 |
| 123 | 5 | Quincy Morgan | Oklahoma | 10/14/2000 |
| 123 | 8 | Michael Smith | Kansas | 10/27/90 |
| 121 | 6 | Mitch Running | Iowa State | 11/11/95 |
| 121 | 5 | Charlie Green | Auburn | 9/16/78 |
| 120 | 8 | James Terry | UMass | 9/13/2003 |
| 120 | 6 | Aaron Lockett | La. Tech | 11/17/2001 |
| 120 | 8 | Darnell McDonald | LaMonroe | 9/26/98 |
| 119 | 6 | James Terry | Oklahoma St. | 10/11/2003 |
| 119 | 6 | Aaron Lockett | Texas A&M | 10/28/2000 |
| 119 | 8 | John Goerger | Colorado | 10/7/72 |
| 118 | 5 | Andre Coleman | UNLV | 9/25/93 |
| 117 | 5 | Jordy Nelson | Colorado | 11/4/2006 |
| 117 | 6 | Aaron Lockett | Nebraska | 11/14/98 |
| 117 | 8 | Kevin Lockett | Oklahoma | 11/4/95 |
| 117 | 7 | Dan Hughes | Texas Tech | 10/6/86 |
| 116 | 7 | Brandon Banks | Iowa State | 11/22/2008 |
| 116 | 12 | Jordy Nelson | Texas | 9/29/2007 |
| 116 | 4 | James Terry | California | 8/23/2003 |
| 116 | 3 | Quincy Morgan | Nebraska | 11/13/99 |
| 116 | 9 | Kevin Lockett | No. Illinois | 9/30/95 |
| 115 | 7 | Dave Jones | Kansas | 11/16/68 |
| 114 | 5 | Aubrey Quarles | Colorado | 11/20/2010 |
| 114 | 4 | Tony Madison | Kansas | 10/9/2004 |
| 114 | 9 | Michael Smith | Oklahoma St. | 10/14/89 |
| 114 | 5 | Charlie Green | Air Force | 10/30/78 |
| 113 | 7 | Davin Dennis | Ohio State | 1/2/2004 |
| 113 | 8 | Charlie Green | Colorado | 11/19/77 |
| 112 | 7 | Jermaine Moreira | Colorado | 11/13/2004 |
| 112 | 4 | James Terry | McNeese St. | 9/6/2003 |
| 112 | 3 | Andre Coleman | Missouri | 11/13/93 |
| 111 | 8 | Darnell McDonald | Iowa State | 10/24/98 |
| 111 | 5 | Greg Washington | Colorado | 11/19/88 |
| 111 | 6 | Mike Wallace | Oklahoma | 11/6/82 |
| 111 | 8 | Mike Creed | Kansas | 10/3/70 |
| 110 | 5 | Tyler Lockett | Kansas | 10/22/2011 |
| 110 | 10 | Mitch Running | Nebraska | 10/21/95 |
| 110 | 8 | Michael Smith | North Texas | 9/30/89 |
| 110 | 5 | Charlie Green | Mississippi St. | 10/1/77 |
| 108 | 8 | Kevin Lockett | Oklahoma St. | 11/20/93 |
| 107 | 3 | Jordy Nelson | Oklahoma | 10/1/2005 |
| 107 | 5 | Aaron Lockett | Kansas | 10/31/98 |
| 107 | 5 | Michael Smith | Western III. | 9/8/90 |
| 106 | 5 | Deon Murphy | Nebraska | 11/10/2007 |
| 106 | 4 | Yamon Figurs | Kansas | 10/9/2004 |
| 106 | 3 | Darnell McDonald | Kansas | 11/8/97 |
| 106 | 5 | Ron Brown | Iowa State | 11/5/94 |
| 106 | 9 | Mack Herron | Iowa State | 10/18/69 |
| 105 | 8 | Jordy Nelson | Baylor | 10/27/2007 |
| 105 | 8 | John Goerger | Oklahoma St. | 11/11/72 |
| 105 | 3 | Gene Keady | Iowa State | 11/17/56 |
| 104 | 7 | Daniel Gonzalez | Baylor | 10/27/2007 |
| 104 | 8 | Quincy Morgan | Washington | 12/29/99 |
| 103 | 3 | Gerald Benton | Montana | 9/19/92 |
| 103 | 5 | Dave Jones | Cincinnati | 10/22/66 |
| 103 | 6 | Henry Howard | Missouri | 10/9/65 |
| 102 | 5 | Tramaine Thompson | North Texas | 9/15/2012 |
| 102 | 3 | Gerald Alphin | Iowa State | 11/16/85 |
| 102 | 6 | Darrel Wild | Oklahoma St. | 11/5/83 |
| 102 | 4 | Fred Merrill | Oklahoma | 10/23/71 |
| | | | | |

| 101 | 4 | Yamon Figurs | Baylor | 9/30/2006 |
|-----|---|------------------|--------------|------------|
| 101 | 4 | Jermaine Moreira | Texas A&M | 10/22/2005 |
| 101 | 4 | Taco Wallace | Oklahoma St. | 10/12/2002 |
| 101 | 3 | Mike Wallace | South Dakota | 9/18/82 |
| 101 | 3 | Don Zadenick | Marquette | 11/10/56 |
| 100 | 4 | Russ Campbell | Oklahoma | 11/2/91 |
| 100 | 9 | Greg Washington | lowa | 9/10/88 |
| 100 | 4 | Arthur Strozier | Kansas | 11/4/67 |
| 100 | 6 | John Tuttle | Iowa State | 10/19/74 |
| | | | | |

DOUBLE 100-YARD GAMES

| 321Brandon Banks (145)/Ernie Pierce (176) vs. Oklahoma, 10/25/2008 308Aaron Lockett (188) /Darnell McDonald (120) vs. LaMonroe, 9/26/98 300Darnell McDonald (183) / Aaron Lockett (117) vs. Nebraska, 11/14/98 282Kevin Lockett (143) / Andre Coleman (139) vs. Nebraska, 10/16/93 244Frank Hernandez (137) / Michael Smith (107) vs. Western Illinois, 9/8/90 220Tony Madison (114) / Yamon Figurs (106) vs. Kansas, 10/9/2004 |
|---|
| 220Tony Madison (114) / Yamon Figurs (106) vs. Kansas, 10/9/2004 |
| 209Jordy Nelson (105)/Daniel Gonzalez (104) vs. Baylor, 10/27/2007 |
| |

CONSECUTIVE 100-YARD GAMES

| 4 – Jordy Nelson |
|-----------------------------------|
| at Oklahoma State, 10/20/2007176 |
| vs. Baylor, 10/27/2007105 |
| at Iowa State, 11/3/2007214 |
| at Nebraska, 11/10/2007125 |
| 3 - Jordy Nelson |
| vs. Missouri State, 9/15/2007209 |
| at Texas, 9/29/2007116 |
| vs. Kansas, 10/6/2007137 |
| 3 – Aaron Lockett |
| vs. Kansas, 10/31/98107 |
| vs. Baylor, 11/7/98157 |
| vs. Nebraska, 11/14/98117 |
| 2 — Aubrey Quarles |
| at Missouri, 11/13/2010133 |
| at Colorado, 11/20/2010114 |
| 2 – Brandon Banks |
| at Louisville, 9/17/2008153 |
| vs. Louisiana, 9/27/2008127 |
| 2 — James Terry |
| vs. McNeese State, 9/6/2003137 |
| vs. Massachusetts, 9/13/2003 |
| 2 — Quincy Morgan |
| vs. vs. Iowa State, 11/4/2000137 |
| vs. vs. Nebraska, 11/11/2000199 |
| 2 – Darnell McDonald |
| vs. Texas A&M, 12/5/98140 |
| vs. Purdue, 12/29/98124 |
| |
| 2 – Darnell McDonald |
| vs. Texas, 9/19/98 |
| vs. Louisiana-Monroe, 9/26/98120 |
| 2 – Kevin Lockett |
| vs. Oklahoma, 10/26/96157 |
| vs. Kansas, 11/9/96168 |
| 2 — Michael Smith |
| vs. Northern Illinois, 9/22/90136 |
| vs. New Mexico, 9/29/90179 |
| |



| 2 — Michael Smith | |
|------------------------------|-----|
| vs. Oklahoma State, 10/14/89 | 114 |
| vs. Missouri, 10/21/89 | |
| 2 – Dave Jones | |
| vs. Nebraska, 10/15/66 | 188 |
| vs. Cincinnati, 10/22/66 | 103 |

ANNUAL RECEPTION LEADERS

| <u> VIVIF</u> | <u>UAL KEGEPIIUN LEADEKS</u> | <u> </u> |
|---------------|------------------------------|----------|
| ear | Player | Rec |
| 948 | Dick Johnson | 8 |
| 949 | Hi Faubion | 21 |
| 950 | Dick Johnson | 22 |
| 951 | Ted Maupin | |
| 952 | Jack McShulskis | |
| 953 | Veryl Switzer | |
| 954 | Corky Taylor | |
| 955 | Don Zadnik | |
| 956 | Gene Keady | |
| 957 | Ralph Pfeifer | |
| 958 | Joe Vader | |
| 959 960 | Dale Evans | |
| 961 | Spencer Puls | |
| 962 | Jack King | |
| 963 | Ralph McFillen | |
| 964 | Jerry Condit | |
| 965 | Two with | |
| 966 | Dave Jones | |
| 967 | Dave Jones | |
| 968 | Dave Jones | 46 |
| 969 | Mack Herron | 52 |
| 970 | Mike Montgomery | 51 |
| 971 | Henry Childs | 30 |
| 972 | John Goerger | 57 |
| 973 | Henry Childs | |
| 974 | John Tuttle | |
| 975 | Stan Ross | |
| 976 | Manzy King | |
| 977 | Charlie Green | |
| 978 | Charlie Green | |
| 979 | John Liebe | |
| 980 | John Liebe | |
| 981 982 | Ernie Coleman | |
| 983 | Mike Wallace | |
| 984 | Eric Bailey | |
| 985 | Gerald Alphin | |
| 986 | Dan Hughes | |
| 987 | Kent Dean | |
| 988 | Greg Washington | |
| 989 | Michael Smith | |
| 990 | Michael Smith | 46 |
| 991 | Michael Smith | 55 |
| 992 | Gerald Benton | 38 |
| 993 | Kevin Lockett | 50 |
| 994 | Tyson Schwieger | |
| 995 | Kevin Lockett | |
| 996 | Kevin Lockett | |
| 997 | Darnell McDonald | |
| 998 | Darnell McDonald | |
| 999 | Quincy Morgan | |
| 000 | Quincy Morgan | |
| 001 | Aaron Lockett | |
| 002 | Taco Wallace | |
| 003 004 | James Terry | |
| | Jordy Nelson | |
| | Jordy Nelson | |
| | Jordy Nelson | |
| 007 | Brandon Banks | |
| 009 | Brandon Banks | |
| 010 | Aubrey Quarles | |
| 011 | Chris Harper | |
| 012 | Chris Harper | |
| A NI NI | UAL YARDAGE LEADERS | |
| AIVIV | UAL TARDAUE LEADERS | |

ANNUAL YARDAGE LEADERS

| Year | Plaver | ZhY |
|------|----------------|-----|
| | , | |
| 1948 | Lyle Koontz | 134 |
| 1949 | Glenn Channell | 289 |
| 1950 | Dick Johnson | 382 |
| 1951 | Francis Starns | 212 |
| 1952 | Joe Rainman | 140 |



| 1953 | Veryl Switzer211 |
|--------------|---------------------|
| 1954 | Corky Taylor |
| 1955 | Don Zadnik |
| 1956 | Gene Keady |
| 1957 | Jim Luzinski 117 |
| 1958 | Cedric Price |
| 1959 | Dale Evans |
| 1960 | Dale Evans |
| 1961 | Spencer Puls 123 |
| 1962 | Jack King |
| 1963 | Ralph McFillen328 |
| 1964 | Larry Condit |
| 1965 | Rick Balducci |
| 1966 | Dave Jones721 |
| 1967 | Dave Jones561 |
| 1968 | Dave Jones |
| 1969 | Mack Herron652 |
| 1970 | Henry Hawthorne501 |
| 1971 | Henry Childs396 |
| 1972 | John Goerger612 |
| 1973 | Henry Childs502 |
| 1974 | John Tuttle346 |
| 1975 | Stan Ross |
| 1976 | Manzy King273 |
| 1977 | Charlie Green634 |
| 1978 | Charlie Green616 |
| 1979 | John Liebe423 |
| 1980 | John Liebe400 |
| 1981 | Ernie Coleman229 |
| 1982 | Mike Wallace693 |
| 1983 | Mike Wallace466 |
| 1984 | Gerald Alphin256 |
| 1985 | Gerald Alphin524 |
| 1986 | Dan Hughes |
| 1987 | Kent Dean |
| 1988 | Greg Washington |
| 1989 | Michael Smith |
| 1990 | Michael Smith |
| 1991 | Michael Smith |
| 1992 1993 | Gerald Benton |
| 1993 | Kevin Lockett |
| 1994 | Kevin Lockett |
| 1996 | Kevin Lockett |
| 1997 | Darnell McDonald |
| 1998 | Darnell McDonald |
| 1999 | Quincy Morgan 1,007 |
| 2000 | Quincy Morgan |
| 2001 | Aaron Lockett |
| 2002 | Taco Wallace |
| 2003 | James Terry |
| 2004 | Yamon Figurs483 |
| 2005 | Jordy Nelson |
| 2006 | Jordy Nelson547 |
| 2007 | Jordy Nelson |
| 2008 | Brandon Banks |
| 2009 | Brandon Banks705 |
| 2010 | Aubrey Quarles760 |
| 2011 | Chris Harper547 |
| 2012 | Chris Harper857 |
| | |
| TO | LVI UEEENIGE |

TOTAL OFFENSE TEAM RECORDS

| | 16, vs. Colorado, 10/24/92 1,329 (1961 - 10 games) |
|----------------------------|---|
| Most Yards Per Game Season | 478.4 (1998 - 12 games) |

| Fewest Yards Per Game Season 132.9 (1961 - 10 gam | | |
|--|-------------------------------|---------------------------------------|
| | st Yards Per Play | 6.47, 1998 (887 plays for 5,741 yards |
| Tea | m Single-Game Highs | |
| Rk | Game | Yds |
| 1. | vs. North Texas, 9/24/2005 | 658 |
| 2. | vs. Bowling Green, 9/27/97 | 638 |
| 3. | vs. Louisiana-Monroe, 9/26/98 | 607 |
| 4. | | 590 |
| 5. | vs. Iowa State, 11/4/2000 | 583 |
| 6. | vs. South Dakota, 9/18/82 | 574 |
| 7. | | 573 |
| 8. | at Kansas, 10/31/98 | 566 |
| 9. | vs. Indiana State, 9/7/96 | 565 |
| | vs. Nebraska, 10/16/93 | 565 |
| | | |

INDIVIDUAL RECORDS

| Mos | st Pla | ys | | | |
|------|--------|-------------------|-----------|-----------------|-----------------|
| Game |) | 67, (| Collin K | lein vs. Baylo | or (11/17/2012 |
| | | 67, Colli | n Klein v | /s. Oklahoma S | State, 11/5/201 |
| | | 67 | | | , |
| | | 6 | | | |
| | | | | | |
| Care | er | | | .1,232, EII Rol | oerson (2000-03 |
| Tea | ım Siı | ngle-Season Highs | | | |
| Play | /S | | Yard | s Per Game | |
| 1. | 2006 | 1,059 | 1. | 1998 | 478.4 |
| 2. | 2000 | 933 | 2. | 2003 | 441.0 |
| 3. | 2011 | 896 | 3. | 2002 | 423.0 |
| 4. | 1971 | 894 | 4. | 2007 | 418. |
| 5. | 1998 | 887 | 5. | 2000 | 410.0 |
| 6. | 2002 | 878 | 6. | 2008 | 402. |
| | | 861 | 7. | | 401. |

| 6. | 2002878 | 6. | 2008 | |
|-------|-----------|------|--------|-------|
| 7. | 2007861 | 7. | 1995 | 401.7 |
| 8. | 2001856 | 8. | 2012 | 401.4 |
| 9. | 1970848 | 9. | 2001 | 393.8 |
| 10. | 2010847 | 10. | 1969 | 389. |
| Yards | S | Touc | hdowns | |
| 1. | 20036,615 | 1. | 2003 | 73 |
| 2. | 19985,741 | 2. | 2002 | 67 |
| 3. | 20025,499 | 3. | 1998 | 65 |
| 4. | 20005,330 | 4. | 2000 | 6 |
| 5. | 20125,218 | 5. | 2012 | 5 |
| 6. | 20075,018 | 6. | 2010 | 56 |
| 7. | 20104,924 | | 2008 | 51 |
| 8. | 20084,825 | 8. | 2007 | 5 |
| | 19954,419 | 9. | 1995 | |
| 10. | 20114,381 | 10. | 2011 | 4 |
| | | | | |

Most Yards

| uaille47 J, WIIGHACH | Distrop vs. Louistalia-Wolling, 3/20/30 |
|----------------------|---|
| Season | 3,592, Michael Bishop (1998) |
| Career | 8,421, Josh Freeman (2006-08) |
| | |

Touchdowns Responsible For

| Game7 | ′ (4r/3p), Collin Klein vs. West Virginia, 10/20/2012 |
|--------|---|
| Season | 40 (27r/13p), Collin Klein (2011) |
| Career | 86 (56r/30p), Collin Klein (2010-12) |

YARDAGE

| Gan | Game | | | | | |
|-----|---|--|--|--|--|--|
| Rk | Player, Game Yds | | | | | |
| 1. | Josh Freeman vs. Oklahoma, 10/25/2008501 (23 rushing, 478 passing) | | | | | |
| 2. | Michael Bishop vs. LaMonroe, 9/26/98 | | | | | |
| 3. | Chad May at Nebraska, 10/16/93 | | | | | |
| 4. | Michael Bishop vs. Nebraska, 11/14/98446 (140 rushing, 306 passing) | | | | | |
| 5. | Michael Bishop vs. Texas A&M, 12/5/98442 (101 rushing, 341 passing) | | | | | |
| 6. | Lynn Dickey vs. Missouri, 11/1/69411 (17 rushing, 394 passing) | | | | | |

| 7. | Josh Freeman at Oklahoma State, 10/20/2007403 (404 passing, -1 rushing) | 3 |
|-----|--|---|
| | Ell Roberson vs. Nebraska, 11/15/2003 | 3 |
| | (90 rushing, 313 passing) | |
| 9. | Lynn Dickey vs. Colorado, 11/22/6939 | ō |
| | (-44 rushing, 439 passing) | |
| 10. | Ell Roberson vs. Oklahoma St., 10/11/2003393 | 3 |
| | (61 rushing, 332 passing) | |

Season

| KK | Player, rear Rus | SII | Pass | 101 |
|-----|--------------------------|-----|-------|-------|
| 1. | Michael Bishop, 199874 | 48 | 2,844 | 3,592 |
| 2. | Collin Klein, 201292 | 20 | 2,641 | 3,561 |
| 3. | Ell Roberson, 200393 | 75 | 2,545 | 3,520 |
| 4. | Josh Freeman, 200840 | 04 | 2,945 | 3,349 |
| 5. | Josh Freeman, 2007 | 40 | 3,353 | 3,313 |
| 6. | Jonathan Beasley, 200049 | 99 | 2,636 | 3,135 |
| 7. | Collin Klein, 2011 | 41 | 1,918 | 3,059 |
| 8. | Ell Roberson, 2002 | 32 | 1,580 | 2,612 |
| 9. | Chad May, 199319 | 90 | 2,682 | 2,492 |
| 10. | Chad May, 19941 | 72 | 2,571 | 2,399 |
| | | | | |

Career

| Player, Years | Rush | Pass | Tot |
|------------------------------------|-----------------------|--|---|
| Josh Freeman, 2006-08 | 343 | 8,078 | 8,421 |
| Ell Roberson, 2000-03 | 2,818 | 5,099 | 7,917 |
| Collin Klein, 2009-12 | 2,485 | 4,724 | 7,209 |
| Lynn Dickey, 1968-70 | 429 | 6,208 | 5,779 |
| Michael Bishop, 1997-98 | 1,314 | 4,401 | 5,715 |
| Jonathan Beasley, 1996-97, 99-2000 | 965 | 4,642 | 5,607 |
| Carl Straw, 1987-90 | 104 | 5,223 | 5,119 |
| Darren Sproles, 2001-04 | 4,979 | | 4,979 |
| Chad May, 1993-94 | 362 | 5,253 | 4,891 |
| Darrell Dickey, 1979-82 | 428 | 4,098 | 4,526 |
| | Ell Roberson, 2000-03 | Josh Freeman, 2006-08 343 Ell Roberson, 2000-03 2,818 Collin Klein, 2009-12 2,485 Lynn Dickey, 1968-70 -429 Michael Bishop, 1997-98 1,314 Jonathan Beasley, 1996-97, 99-2000 965 | Josh Freeman, 2006-08 343 8,078 Ell Roberson, 2000-03 2,818 5,099 Collin Klein, 2009-12 2,485 4,724 Lynn Dickey, 1968-70 -429 6,208 Michael Bishop, 1997-98 1,314 4,401 Jonathan Beasley, 1996-97, 99-2000 .965 4,642 Carl Straw, 1987-90 -104 5,223 Darren Sproles, 2001-04 4,979 - Chad May, 1993-94 -362 5,253 |

YARDS PER GAME

Season

| Rk | Player, Year Gr | ms | Yds | YPG |
|----|----------------------|----|-------|-------|
| 1. | Michael Bishop, 1998 | 12 | 3,592 | 299.3 |
| 2. | Josh Freeman, 2008 | 12 | 3,349 | 279.1 |
| 3. | Josh Freeman, 2007 | 12 | 3,313 | 276.1 |
| 4. | Collin Klein, 2012 | 13 | 3,561 | 273.9 |
| 5. | Ell Roberson, 2003 | 13 | 3,520 | 270.8 |

Career

| Rk | Player, Years Gr | ms | Yds | YPG |
|----|-------------------------|----|-------|-------|
| 1. | Josh Freeman, 2006-08 | 35 | 8,421 | 240.6 |
| 2. | Michael Bishop, 1997-98 | 23 | 5,715 | 248.5 |
| 3. | Chad May, 1993-94 | 22 | 4,891 | 222.3 |
| 4. | Ell Roberson, 2000-03 | 41 | 7,917 | 193.1 |
| 5. | Lynn Dickey, 1968-70 | 31 | 5,779 | 186.4 |

ANNUAL LEADERS

| /ear | Name Ru | sh | Pass | Tot | |
|------|--------------------|----|-------|-------|--|
| 948 | Gerald Hackney5 | | 12 | 610 | |
| 949 | Hi Faubion6 | | 76 | 681 | |
| 950 | Frank Hooper | | 709 | 730 | |
| 951 | Lane Brown | | 500 | 504 | |
| 1952 | Carl Albacker1 | | 559 | 439 | |
| 1953 | Veryl Switzer5 | | 27 | 585 | |
| 1954 | Corky Taylor5 | | 0 | 529 | |
| 1955 | Doug Roether2 | | 0 | 272 | |
| 1956 | Keith Wilson | | 216 | 557 | |
| 1957 | Ralph Pfeifer4 | | 0 | 468 | |
| 1958 | Les Krull | | 661 | 618 | |
| 959 | John Solmos | | 585 | 612 | |
| 960 | John Solmos1 | | 378 | 480 | |
| 961 | Joel Searles | | 0 | 252 | |
| 1962 | Larry Corrigan1 | | 441 | 556 | |
| 1963 | Larry Corrigan6 | | 215 | 849 | |
| 1964 | Jerry Condit4 | 50 | 0 | 450 | |
| 1965 | Vic Castillo | 47 | 734 | 687 | |
| 1966 | Cornelius Davis1,0 | 28 | 0 | 1,028 | |
| 1967 | Bill Nossek3 | 95 | 1,220 | 825 | |
| 1968 | Lynn Dickey1 | 54 | 1,569 | 1,415 | |
| 1969 | Lynn Dickey1 | 20 | 2,476 | 2,356 | |
| 1970 | Lynn Dickey1 | 55 | 2,163 | 2,008 | |
| 1971 | Dennis Morrison | 53 | 1,780 | 1,833 | |
| 1972 | Dennis Morrison | 50 | 1,596 | 1,546 | |
| 1973 | Steve Grogan3 | 72 | 1,050 | 1,422 | |

2012 BIG 12 CHAMPIONS



| 1974 | Steve Grogan214 | 834 | 1,048 |
|------|----------------------|-------|-------|
| 1975 | Joe Hatcher | 432 | 478 |
| 1976 | Wendell Henrikson142 | 1,066 | 924 |
| 1977 | Wendell Henrikson97 | 882 | 785 |
| 1978 | Dan Manucci4 | 1,808 | 1,804 |
| 1979 | Darrell Dickey | 895 | 920 |
| 1980 | Darrell Dickey108 | 1,004 | 1,112 |
| 1981 | Darrell Dickey246 | 974 | 1,220 |
| 1982 | Darrell Dickey | 1,225 | 1,274 |
| 1983 | Stan Weber279 | 672 | 951 |
| 1984 | Stan Weber406 | 602 | 1,008 |
| 1985 | John Welch85 | 659 | 574 |
| 1986 | Randy Williams28 | 1,069 | 1,041 |
| 1987 | Gary Swim116 | 1,304 | 1,188 |
| 1988 | Carl Straw194 | 1,947 | 1,753 |
| 1989 | Carl Straw | 1,095 | 1,147 |
| 1990 | Carl Straw45 | 2,156 | 2,201 |
| 1991 | Paul Watson | 2,312 | 2,354 |
| 1992 | Jason Smargiasso2 | 990 | 992 |
| 1993 | Chad May190 | 2,682 | 2,492 |
| 1994 | Chad May172 | 2,571 | 2,399 |
| 1995 | Matt Miller309 | 2,059 | 2,368 |
| 1996 | Brian Kavanagh170 | 1,893 | 1,723 |
| 1997 | Michael Bishop556 | 1,557 | 2,123 |
| 1998 | Michael Bishop748 | 2,844 | 3,592 |
| 1999 | Jonathan Beasley227 | 1,805 | 2,032 |
| 2000 | Jonathan Beasley499 | 2,636 | 3,135 |
| 2001 | Ell Roberson643 | 855 | 1,498 |
| 2002 | Ell Roberson1,032 | 1,580 | 2,612 |
| 2003 | Ell Roberson975 | 2,545 | 3,520 |
| 2004 | Dylan Meier232 | 1,436 | 1,668 |
| 2005 | Allan Evridge203 | 1365 | 1,568 |
| 2006 | Josh Freeman21 | 1780 | 1,759 |
| 2007 | Josh Freeman40 | 3,353 | 3,313 |
| 2008 | Josh Freeman404 | 2,945 | 3,349 |
| 2009 | Grant Gregory308 | 1,096 | 1,404 |
| 2010 | Carson Coffman157 | 2,060 | 2,217 |
| 2011 | Collin Klein | 1,918 | 3,059 |
| 2012 | Collin Klein920 | 2,641 | 3,561 |
| | | | |

ALL-PURPOSE YARDAGE INDIVIDUAL RECORDS

| ьате | 331, Darren Sproies vs. LaLatayette, 9/18/2004 |
|---------------------------|--|
| | 351, Brandon Banks at Oklahoma, 10/31/2009 |
| Season | 2,735, Darren Sproles (2003) |
| | 6,812, Darren Sproles (2001-04) |
| Most Yards Per Pl | ay |
| Game (min. 10 plays) | |
| | (10 plays, 270 yards) |
| Season (min. 50 plays) | 22.0, Eugene Goodlow, 1978 |
| | (55 plays, 1,208 yards) |
| Career (min. 175 plays) . | 18.2, Andre Coleman, 1990-93 |
| | (180 plays 3 M3 yards) |

251 Darran Caralagua La Lafavatta 0/19/2004

Most Yards Per Game

Season

Most Yards

| Season: | 187.9, Darren Sproles (2004; 11 games, 2,067 yards) | |
|---------|---|--|
| Career: | 65.8. Mack Herron (1968-69: 19 games, 3.150 vards) | |

YARDS PER GAME

6. Henry Hawthorne, 2011

| Rk | Player, Year | Gms | Yds | YPG |
|-----|-------------------------|-----|-------|-------|
| 1. | Darren Sproles, 2004 | 11 | 2,067 | 187.9 |
| 2. | Darren Sproles, 2003 | 15 | 2,735 | 182.3 |
| 3. | Brandon Banks, 2009 | 12 | 2,097 | 174.8 |
| 4. | Mack Herron, 1969 | 9 | 1,547 | 171.9 |
| 5. | Mack Herron, 1968 | 10 | 1,603 | 160.3 |
| Car | | 0 | V.I. | VDO |
| Rk | Player, Years | Gms | Yds | YPG |
| 1. | Mack Herron, 1968-69 | 19 | 3,150 | 165.8 |
| 2. | Brandon Banks, 2008-09 | 24 | 3,828 | 159.5 |
| 3. | Darren Sproles, 2001-04 | 45 | 6,812 | 151.4 |
| 4. | Daniel Thomas, 2009-10 | | 3,303 | 132.1 |
| 5. | Tyler Lockett, 2011-12 | 22 | 2,431 | 110.5 |
| | 11 11 11 0011 | 0.1 | 0.000 | 1000 |

ALL-PHRPOSE YARDAGE

| AL | L-PURPUSE TARDAGE | | | | | |
|-----|---|-------|-------|------|-------|-------|
| Gar | ne | | | | | |
| | Plaver, Game | Rush | Rec | PRet | KRet | Total |
| 1. | Darren Sproles vs. LaLafayette, 9/18/2004 | 292 | 6 | 25 | 28 | 351 |
| | Brandon Banks at Oklahoma, 10/31/2009 | 0 | 156 | 0 | 195 | 351 |
| 3. | Darren Sproles vs. Oklahoma, 12/6/2003 | 235 | 88 | -1 | 23 | 345 |
| 4. | Mack Herron vs. Colorado, 11/22/69 | 21 | 171 | 27 | 102 | 321 |
| 5. | Tyler Lockett vs. Oklahoma State, 11/5/2011 | 84 | 32 | 6 | 193 | 315 |
| 6. | Darren Sproles vs. Baylor, 11/1/2003 | 155 | 7 | 20 | 126 | 308 |
| 7. | Brandon Banks vs. Tennessee Tech, 9/26/2009 | 1 | 90 | 29 | 183 | 303 |
| 8. | Leon Patton vs. Oklahoma State, 10/7/2006 | 151 | 33 | 0 | 117 | 301 |
| | J.J. Smith vs. Rice, 9/17/94 | 114 | 46 | 0 | 141 | 301 |
| 10. | Darren Sproles vs. Missouri, 11/15/2003 | 273 | 12 | 8 | 0 | 293 |
| Sea | son | | | | | |
| Rk | Player, Year | Rush | Rec | PRet | KRet | Total |
| 1. | Darren Sproles, 2003 | 1,986 | 287 | 190 | 272 | 2,735 |
| 2. | Brandon Banks, 2009 | 110 | 705 | 115 | 1127 | 2,097 |
| 3. | Darren Sproles, 2004 | 1,318 | 223 | 34 | 492 | 2,067 |
| 4. | Jordy Nelson, 2007 | -7 | 1,606 | 264 | 0 | 1,863 |
| 5. | Darren Sproles, 2002 | 1,465 | 99 | 154 | 82 | 1,800 |
| 6. | Daniel Thomas, 2010 | 1,585 | 171 | 0 | 0 | 1,756 |
| 7. | | 126 | 1,049 | 58 | 498 | 1,731 |
| 8. | Henry Hawthorne, 1970 | 399 | 501 | 116 | 632 | 1,648 |
| 9. | J.J. Smith, 1994 | 1,073 | 275 | 0 | 296 | 1,644 |
| 10. | Mack Herron, 1968 | 309 | 592 | 119 | 583 | 1,603 |
| Car | eer | | | | | |
| Rk | Player, Years | Rush | Rec | PRet | KRet | Total |
| 1. | | 4,979 | 609 | 378 | 846 | 6,812 |
| 2. | Aaron Lockett, 1998-01 | 69 | 2,400 | 845 | 709 | 4,023 |
| 3. | Brandon Banks, 2008-09 | 236 | 1,754 | 213 | 1,625 | 3,828 |
| 4. | Andre Coleman, 1990-93 | 67 | 1,556 | 362 | 1,458 | 3,443 |
| 5. | Daniel Thomas, 2009-10 | 2,850 | 428 | 0 | 25 | 3,303 |
| 6. | J.J. Smith, 1991-94 | 2,210 | 546 | 0 | 405 | 3,161 |
| 7. | | 815 | 1,244 | 175 | 916 | 3,150 |
| 8. | Isaac Jackson, 1971-73 | 2,182 | 229 | 74 | 652 | 3,137 |
| 9. | Jordy Nelson, 2005-07 | -9 | 2,822 | 267 | 0 | 3,080 |
| 10. | Kevin Lockett, 1993-96 | 0 | 3,032 | -2 | 16 | 3,046 |

CAREER 2,000 ALL-PURPOSE YDS

| Rk | Player, Years | Tot |
|-----|----------------------------|-------|
| 1. | Darren Sproles, 2001-04 | |
| 2. | Aaron Lockett, 1998-2001 | |
| 3. | Brandon Banks, 2008-09 | |
| 4. | Andre Coleman, 1990-93 | |
| 5. | Daniel Thomas, 2009-10 | 3,303 |
| 6. | J.J. Smith, 1991-94 | |
| 7. | Mack Herron, 1968-69 | 3,150 |
| 8. | Isaac Jackson, 1971-73 | 3,137 |
| 9. | Jordy Nelson, 2005-07 | 3,080 |
| 10. | Kevin Lockett, 1993-96 | 3,046 |
| 11. | Eric Hickson, 1994-98 | 3,025 |
| 12. | Michael Smith, 1988-91 | 3,003 |
| 13. | Mike Lawrence, 1994-97 | 2,984 |
| 14. | David Allen, 1997-2000 | 2,840 |
| 15. | EII Roberson, 2000-03 | 2,818 |
| 16. | Collin Klein, 2009-12 | 2,523 |
| 17. | Eric Gallon, 1989, 91-92 | 2,476 |
| 18. | Mitch Running, 1992-95 | 2,472 |
| 19. | Tyler Lockett, 2011-12 | 2,431 |
| 20. | Jermaine Moreira, 2003-06 | 2,421 |
| 21. | John Hubert, 2010-12 | 2,403 |
| 22. | Quincy Morgan, 1999-2000 | 2,388 |
| 23. | Tramaine Thompson, 2010-12 | 2,354 |
| 24. | Yamon Figurs, 2004-06 | 2,275 |
| 25. | Henry Hawthorne, 1969-70 | 2,230 |
| 26. | Cornelius Davis, 1966-68 | 2,209 |
| 27. | Josh Scobey, 2000-01 | 2,117 |
| | | |

ANNUAL LEADERS

| Year Player | Plays | Yds | Avg | |
|----------------------|-------|-------|------|--|
| 1968 Mack Herron | 141 | 1,603 | 11.4 | |
| 1969 Mack Herron | 202 | 1,547 | 7.7 | |
| 1970 Henry Hawthorne | 158 | 1,648 | 10.4 | |
| 1971 Bill Butler | 220 | 1,007 | 4.6 | |
| 1972 Don Calhoun | 162 | 974 | 6.0 | |
| 1973 Isaac Jackson | 252 | 1,513 | 6.0 | |
| 1974 Roscoe Scoby | 82 | 415 | 5.1 | |

| 1975 | Mike Harris62 | 574 | 9.3 |
|------|---------------------|-------|------|
| 1976 | Tony Brown | 527 | 3.8 |
| 1977 | Mack Green217 | 980 | 4.5 |
| 1978 | Eugene Goodlow | 1.208 | 22.0 |
| 1979 | L.J. Brown | 813 | 4.8 |
| 1980 | L.J. Brown | 715 | 3.9 |
| 1981 | Kilisimasi Toluao | 637 | 5.1 |
| | | | |
| 1982 | Mike Wallace39 | 728 | 18.7 |
| 1983 | Greg Dafeforde163 | 801 | 4.9 |
| 1984 | James Witherspoon63 | 459 | 7.3 |
| 1985 | Gerald Alphin34 | 524 | 15.4 |
| 1986 | Tony Jordan218 | 939 | 4.3 |
| 1987 | Tony Jordan192 | 828 | 4.3 |
| 1988 | Greg Washington71 | 930 | 13.1 |
| 1989 | Michael Smith84 | 947 | 11.3 |
| 1990 | Michael Smith64 | 944 | 14.8 |
| 1991 | Eric Gallon245 | 1,349 | 5.5 |
| 1992 | Gerald Benton84 | 1,083 | 12.9 |
| 1993 | Andre Coleman87 | 1,581 | 18.2 |
| 1994 | J.J. Smith282 | 1,644 | 5.8 |
| 1995 | Mitch Running86 | 1,154 | 13.4 |
| 1996 | Mike Lawrence240 | 1,321 | 5.5 |
| 1997 | Eric Hickson179 | 944 | 5.3 |
| 1998 | Darnell McDonald75 | 1,092 | 14.6 |
| 1999 | Quincy Morgan45 | 1,051 | 23.4 |
| 2000 | Aaron Lockett79 | 1,459 | 18.5 |
| 2001 | Josh Scobey253 | 1,370 | 5.4 |
| 2002 | Darren Sproles265 | 1,800 | 6.8 |
| 2003 | Darren Sproles360 | 2,735 | 7.6 |
| 2004 | Darren Sproles303 | 2,067 | 6.8 |
| 2005 | Jermaine Moreira64 | 889 | 13.8 |
| 2006 | Leon Patton128 | 1,056 | 8.3 |
| 2007 | Jordy Nelson130 | 1,863 | 14.3 |
| 2008 | Brandon Banks97 | 1,731 | 17.8 |
| 2009 | Brandon Banks123 | 2,097 | 17.1 |
| 2010 | Daniel Thomas325 | 1,756 | 5.4 |
| 2011 | John Hubert240 | 1,158 | 4.8 |
| 2012 | Tyler Lockett75 | 1,474 | 19.7 |
| | , | , | |

#FAMILY 140



Most Extra-Point Kicks Made

SCORING TEAM RECORDS

| Mos | st Points | | | |
|-----------------|---|-----------|-------------|-----------|
| | ter35, vs. Missouri Sta | | | |
| | 35, vs. Miss | | | |
| | 34, vs. Ball St | | | |
| | 34, vs. Northern III | | | |
| | 59, vs. Northe | | | |
| | B | | | |
| | on | | | |
| | | | | |
| | | 505 | (2012 - 13 | games |
| ew | est Points | | | |
| | B | | | |
| | Last on | | , | , ,, |
| Mos | st Points Per Game | | | |
| Seas | on | | | |
| | | 44.8 | 3 (2002 - 1 | 3 games |
| | est Points Per Game | | | |
| Seasi | on | 3.9 | (1962 - 1 | 0 games |
| | m Single-Game Most Points | | | |
| Rk 1. | | | | Pts 76 |
| 2. | vs. Drury, 10/17/1910 | | | |
| 3. | vs. Northern Illinois, 9/12/98 | | | |
| J. 4. | vs. Wichita State, 11/20/1909 | | | |
| 5. | vs. Louisiana-Monroe, 9/7/2002 | | | |
| 6. | vs. Akron, 9/23/95 | | | |
| 7. | | | | |
| 1. | | | | |
| ٥ | vs. Indiana State, 9/5/98 | | | |
| 9. | at Kansas, 11/2/2002vs. New Mexico State, 9/22/2001 | | | |
| | | | | |
| | er Times Hitting 60 or More P | oints | | Pts |
| 11. | | | | |
| 12. | | | | |
| | vs. Texas A&M, 10/17/2009 | | | 62 |
| 14. | vs. Washington U. (St. Louis), 10/20/17 | | | 61 |
| | vs. Missouri State, 9/15/2007 | | | 61 |
| 16. | vs. Southwestern, 10/23/1909 | | | 60 |
| | vs. Haskell Institute, 11/17/1905 | | | 60 |
| ea | m Single-Season Points Per G | ame | | |
| Rk | | Gm | Pts | PPG |
| 1. | 2000 | | 576 | 48.0 |
| 2. | 2002 | | 582 | 44.8 |
| 3. | 2000 | | 514 | 39.5 |
| 4. | 1999 | | 433 | 39.4 |
| 5. | 2012 | | 505 | 38.8 |
| 6. | 2003 | | 549 | 36.6 |
| 7. | 2007 | | 422 | 35.2 |
| 8. | 1995 | | 386 | 35.1 |
| 9. | 2008 | | 419 | 34.9 |
| 10. | 2010 | 13 | 437 | 33.6 |
| | st Touchdowns | | | |
| | B | | | |
| easi | on | /5 | (2002 - 1 | o games |
| ew | est Touchdowns | | | |
| lam: | e 0, Last tim | e. vs Nat | raska 107 | 14/2004 |
| | ON | | | |
| VI os | st Extra-Point Kicks Made | | | |
| Game | B | | | |
| easi | on | 70 | (1998 - 1 | 2 games |
| | | | | |
| | | | | |
| | | | | |

| | Kicks Made |
|---|---|
| | 0, Last time: vs. Nebraska, 11/21/2009 |
| Most Extra-Point Ki | iak Attomata |
| | 10, vs. Louisiana-Monroe, 9/7/200: |
| | 10, vs. Louisiana-Woinide, 9/1/200. |
| | 74 (2002 - 13 games |
| | 71 (1998 - 12 games |
| | 64 (2012 - 13 games |
| Fewest Extra-Point | Kick Attempts |
| | Last time: vs. Nebraska, 11/21/200 |
| Season | n/ |
| Best Extra-Point Ki | ck Percentage |
| | 1.000 (2012 - 13 games 64-for-64. |
| | 1.000 (2006 - 12 games |
| | (33-for-33 |
| Most Two-Point Co | nversions |
| | 2, vs. Oklahoma, 11/11/8 |
| | 2, vs. Iowa State, 10/21/7 6 (1989 - 11 games |
| Most Field Goals M | ade |
| | 5, vs. Texas, 10/2/9 |
| Season | 22 (1998 - 12 games |
| | 22 (2007 - 12 games |
| | 19 (1999 - 11 games |
| | 19 (1997 - 11 games |
| Fewest Field Goals | |
| | 0, many time |
| | |
| | Last time: 1962 - 10 game |
| Most Field Goal Att | empts |
| | 6, vs. Kansas, 10/31/9 |
| Season | 31 (1998 - 12 games |
| | 28 (2007 - 12 games |
| | 24 (1999 - 11 games |
| Fewest Field Goal A | • |
| | 0, many time Last time: vs. Texas, 12/1/201 |
| | |
| | |
| Dood Field Cool Doo | |
| Best Field Goal Per | = |
| Game (min. 5 attempts) | 1.000, vs. Texas, 10/2/9 |
| Game (min. 5 attempts) | |
| Game (min. 5 attempts) Season (min. 20 attempts) | |
| Game (min. 5 attempts) Season (min. 20 attempts) | 1.000, vs. Texas, 10/2/9 (5-for-5 950 (1997 - 11 games) (19-for-20 |
| Game (min. 5 attempts) Season (min. 20 attempts) Lowest Field Goal I Game | 1.000, vs. Texas, 10/2/9 (5-for-5 950 (1997 - 11 games (19-for-20 |
| Game (min. 5 attempts) Season (min. 20 attempts) Lowest Field Goal F Game Season | 1.000, vs. Texas, 10/2/9 (5-for-5) 950 (1997 - 11 games (19-for-20) Percentage |
| Game (min. 5 attempts) Season (min. 20 attempts) Lowest Field Goal I Game Season | 1.000, vs. Texas, 10/2/9 (5-for-5) 950 (1997 - 11 games (19-for-20) Percentage |
| Game (min. 5 attempts) Season (min. 20 attempts) Lowest Field Goal F Game Season | 1.000, vs. Texas, 10/2/9 (5-for-5) 950 (1997 - 11 games (19-for-20) Percentage |
| Game (min. 5 attempts) Season (min. 20 attempts) Lowest Field Goal I Game Season INDIVIDUAL Most Points | 1.000, vs. Texas, 10/2/9 (5-for-5 950 (1997 - 11 games (19-for-20 Percentage |
| Game (min. 5 attempts) Season (min. 20 attempts) Lowest Field Goal F Game Season INDIVIDUAL Most Points Game | 1.000, vs. Texas, 10/2/9 (5-for-5 950 (1997 - 11 games (19-for-20 Percentage n/ 125 (1978 - 11 games (1-for-8) RECORDS |
| Game (min. 5 attempts) Season (min. 20 attempts) Lowest Field Goal F Game Season INDIVIDUAL Most Points Game | 1.000, vs. Texas, 10/2/9 (5-for-5 950 (1997 - 11 games (19-for-20 Percentage n/ 125 (1978 - 11 games (1-for-8) RECORDS 30, Collin Klein vs. Texas A&M, 11/12/201 30, Jonathan Beasley vs. North Texas, 9/23/200 |
| Game (min. 5 attempts) Season (min. 20 attempts) Lowest Field Goal F Game Season INDIVIDUAL Most Points Game Season | 1.000, vs. Texas, 10/2/9 (5-for-5 950 (1997 - 11 games (19-for-20 Percentage 125 (1978 - 11 games (1-for-8 RECORDS 30, Collin Klein vs. Texas A&M, 11/12/201 30, Jonathan Beasley vs. North Texas, 9/23/200 162, Collin Klein (2011 |
| Game (min. 5 attempts) Season (min. 20 attempts) Lowest Field Goal I Game Season INDIVIDUAL Most Points Game Season Season Career | 1.000, vs. Texas, 10/2/9 (5-for-5 950 (1997 - 11 games (19-for-20 Percentage 125 (1978 - 11 games (1-for-8 RECORDS 30, Collin Klein vs. Texas A&M, 11/12/201 30, Jonathan Beasley vs. North Texas, 9/23/200 162, Collin Klein (2011 |
| Game (min. 5 attempts) Season (min. 20 attempts) Lowest Field Goal F Game Season INDIVIDUAL Most Points Game Season Career Most Touchdowns | 1.000, vs. Texas, 10/2/9 (5-for-5) 950 (1997 - 11 games (19-for-20) Percentage 125 (1978 - 11 games (1-for-8) RECORDS 30, Collin Klein vs. Texas A&M, 11/12/20130, Jonathan Beasley vs. North Texas, 9/23/200 162, Collin Klein (2011349, Martin Gramatica (1994-95, 97-98) |
| Game (min. 5 attempts) Season (min. 20 attempts) Lowest Field Goal I Game Season INDIVIDUAL Most Points Game Season Career Most Touchdowns Game | |
| Game (min. 5 attempts) Season (min. 20 attempts) Lowest Field Goal I Game Season INDIVIDUAL Most Points Game Season Career Most Touchdowns Game | |

| | 9, Martin Gramatica vs. Indiana State, 9/5/98 |
|---|--|
| Career | 187, Martin Gramatica (1994-95, 97-98) |
| Moot Futus Doint A | Howardo |
| Most Extra-Point A | - |
| | 9, Jamie Rheem vs. Missouri, 10/20/99 9, Martin Gramatica vs. Indiana State, 9/5/98 |
| | 9, Martin Gramatica vs. mulana state, 9/5/96 |
| | |
| | |
| Best Extra-Point Ki | ck Percentage |
| | 000, Jamie Rheem vs. Missouri, 10/20/99 (9-for-9) |
| | lartin Gramatica vs. Indiana State, 9/5/98 (9-for-9) |
| | |
| | 1.000, Antitionly Gartere, 2012 (04-101-04) |
| | 1.000, Jamie Rheem, 1996 (43-for-43) |
| | 1.000, Jeff Snodgrass, 2006 (32-for-32) |
| | |
| | |
| | (118-for-120) |
| | 978, Jamie Rheem (1996-97, 99-2000) |
| | (135-for-138) |
| | |
| | (187-for-192) |
| Consecutive Extra | Pnints Made |
| | 69, Martin Gramatica (1998) |
| | 96, Anthony Cantele (2011-12) |
| | |
| Two-Point Conversi | |
| | |
| | omas to Andre McDonald at Colorado, 11/20/2010 3, Al Jones (1989) |
| | 4, Ell Roberson (2000-03) |
| | 4, John Liebe (1976-77, 79-80) |
| Game | tra-Points (NCAA Rule Began in 1988) |
| | (68-yard blocked kick return) |
| | Terence Newman vs. USC, 9/21/2002 (90-yard blocked kick return) |
| | Chris Canty vs. Oklahoma, 10/29/94 |
| | |
| | (98-yard interception return) |
| | (98-yard interception return) William Price vs. Indiana State, 9/7/91 |
| | |
| | William Price vs. Indiana State, 9/7/91 |
| Most Field Goals | William Price vs. Indiana State, 9/7/91 (100-yard interception return) |
| Most Field Goals | |
| Most Field Goals Game | William Price vs. Indiana State, 9/7/91 (100-yard interception return) |
| Most Field Goals Game | |
| Most Field Goals Game | |
| Most Field Goals Game | |
| Most Field Goals Game | |
| Most Field Goals Game | |
| Most Field Goals Game 22, Career Most Field Goal Att Game Season Career | |
| Most Field Goals Game | |
| Most Field Goals Game | |
| Most Field Goals Game | |
| Most Field Goals Game Season | |
| Most Field Goals Game | |
| Most Field Goals Game | |
| Most Field Goals Game Season 22, Career Most Field Goal Att Game Season Career Highest Field Goal Game Best perfe Season Career | |
| Most Field Goals Game Season 22, Career Most Field Goal Att Game Season Career Highest Field Goal Game Best perfe Season Career | |
| Most Field Goals Game Season | |
| Most Field Goals Game Season | |
| Most Field Goals Game | |
| Most Field Goals Game Season | |
| Most Field Goals Game | |



POINTS

Game Rk Player, Game 1. Collin Klein vs. Texas A&M, 11/12/2011..... ..30 (5 TDs) Jonathan Beasley vs. North Texas, 9/23/200030 (5 TDs) 3. Ralph Graham vs. Kansas Wesleyan, 10/7/32....28 (4 TDs/4 extra points) 4. Collin Klein vs. West Virginia, 10/20/201224 (4 TDs) John Hubert vs. Kansas, 10/6/2012.....24 (4 TDs) Josh Freeman at Texas A&M, 10/11/2008.....24 (4 TDs) Allen Webb vs. Nebraska, 10/23/200424 (4 TDs) Bill Butler vs. Oklahoma, 10/23/7124 (4 TDs) Mack Herron vs. Missouri, 11/1/6924 (4 TDs) Ralph Graham vs. KSTC-Emporia, 9/30/3324 (4 TDs) Ralph Graham vs. Wichita State, 9/24/31.....24 (4 TDs) Season Rk Player, Year Pts 1. Collin Klein, 2011 162 Collin Klein, 2012 138 3. Martin Gramatica, 1998 22/31 69/69 135 Mack Herron, 196921 5. Anthony Cantele, 2012..... 19/23 64/64 121 6. Daniel Thomas, 2010......19 116 _ 1 7. Darren Sproles, 2003......19 114 8. Brooks Rossman, 2007....... 22/28 44/46 110 Darren Sproles, 2002.....17 1/1 104 10. Jonathan Beasley, 2000......17 104 **Season By Class** Senior Pts Rk Player, Year 1. Collin Klein. 2012 ... 138 Martin Gramatica, 1998..... 135 3. Mack Herron, 1969 ... Anthony Cantele, 2012 Daniel Thomas, 2010..... lunior Pts Rk Player, Year Collin Klein, 2011 .. Darren Sproles, 2003..... 4. Joe Rheem, 2003...... 5. Anthony Cantele, 201199 Sophomore Rk Player, Year Darren Sproles, 2002..... 2. Martin Gramatica, 199564 Steve Willis, 1982 4. Ell Roberson, 2001 56 5. Jordy Nelson, 2005 Freshman Rk Player, Year Martin Gramatica, 1994 Jamie Rheem, 1996..... 3. Tate Wright, 199053 4. Leon Patton, 2006..... 5. Aaron Lockett, 1998 Career Rk Player, Year Pts (How) Martin Gramatica, 1994-95, 97-98349 (54/70 FG, 187/192 XP) Collin Klein, 2009-12342 (57 TDs) 3. Darren Sproles, 2001-04292 (2 2XP, 48 TDs)

TOUCHDOWNS

| Gan | ne | |
|-----|---|-----|
| Rk | Player, Game | TDs |
| 1. | Collin Klein vs. Texas A&M, 11/12/2011 | 5 |
| | Jonathan Beasley vs. North Texas, 9/23/2000 | 5 |
| 3. | Collin Klein vs. West Virginia, 10/20/2012 | 4 |
| | John Hubert vs. Kansas, 10/6/2012 | 4 |
| | Collin Klein vs. Kansas, 10/22/2011 | 5 |
| | Daniel Thomas vs. Texas A&M, 10/17/2009 | 4 |
| | Josh Freeman at Texas A&M, 10/11/2008 | 4 |
| | Allen Webb vs. Nebraska, 10/23/2004 | 4 |
| | Josh Scobey vs. New Mexico State, 9/22/2001 | 4 |
| | Josh Scobey vs. Iowa State, 11/4/2000 | 4 |
| | Jonathan Beasley vs. Kansas, 10/7/2000 | 4 |
| | Pat Jackson vs. New Mexico State, 9/15/90 | 4 |
| | Bill Butler vs. Oklahoma, 10/23/71 | 4 |
| | Mack Herron vs. Missouri, 11/1/69 | 4 |
| | Ralph Graham vs. KSTC-Emporia, 9/30/33 | |
| | Ralph Graham vs. Kansas Wesleyan, 10/7/32 | |
| | Ralph Graham vs. Wichita State, 9/24/31 | |
| | | |

Season

| Rk | Player, Year | TDrn | TDrc | TDrt | Tot |
|----|------------------------|------|------|------|-----|
| 1. | Collin Klein, 2011 | 27 | _ | _ | 27 |
| 2. | Collin Klein, 2012 | 23 | _ | _ | 23 |
| 3. | Mack Herron, 1969 | 20 | 1 | _ | 21 |
| 4. | Daniel Thomas, 2010 | 19 | _ | _ | 19 |
| | Darren Sproles, 2003 | 16 | 2 | 1 | 19 |
| 6. | Darren Sproles, 2002 | 17 | _ | _ | 17 |
| | Jonathan Beasley, 2000 | 17 | - | - | 17 |
| 8. | John Hubert, 2012 | 16 | _ | _ | 16 |
| | Ell Roberson, 2002 | 16 | _ | _ | 16 |
| | Josh Scobey, 2000 | 16 | _ | _ | 16 |
| | Bill Butler. 1971 | 14 | 2 | _ | 16 |

Career

| uai | 551 | | | | |
|-----|------------------------------------|------|------|------|-----|
| Rk | Player, Years | TDrn | TDrc | TDrt | Tot |
| 1. | Collin Klein, 2009-12 | 56 | 1 | - | 57 |
| 2. | Darren Sproles, 2001-04 | 45 | 2 | 1 | 48 |
| 3. | Ell Roberson, 2000-03 | 40 | - | - | 40 |
| 4. | Josh Scobey, 2000-01 | 31 | - | - | 31 |
| | Mack Herron, 1968-69 | 23 | 5 | 3 | 31 |
| 6. | Daniel Thomas, 2009-10 | 30 | - | - | 30 |
| 7. | Eric Hickson, 1994-95, 97-98 | 26 | 2 | - | 28 |
| 8. | Jonathan Beasley, 1996-97, 99-2000 | 26 | - | - | 26 |
| | Kevin Lockett, 1993-96 | | 26 | - | 26 |
| 10. | J.J. Smith, 1991-94 | 22 | 3 | - | 25 |
| | | | | | |

EXTRA POINT KICKS MADE


| Gan | ne | | |
|-----|--|----|-----|
| Rk | Player, Game | XР | XPA |
| 1. | Brooks Rossman vs. Montana State, 9/6/2008 | 9 | 9 |
| | Jamie Rheem vs. Missouri, 11/20/99 | 9 | 9 |
| | Martin Gramatica vs. Indiana St., 9/5/98 | 9 | 9 |
| 4. | Anthony Cantele vs. Kansas, 10/6/2012 | 8 | 8 |
| | Anthony Cantele at Kansas, 10/22/2011 | 8 | 8 |
| | Josh Cherry at Kansas, 10/14/2010 | 8 | 8 |
| | Josh Cherry vs. Texas A&M, 10/17/2009 | 8 | 8 |
| | Brooks Rossman vs. Missouri State, 9/15/2007 | 8 | 8 |
| | Joe Rheem vs. Kansas, 11/2/2002 | 8 | 8 |
| | Jamie Rheem vs. Iowa State, 11/4/2000 | 8 | 8 |
| | Jamie Rheem vs. Indiana State, 9/7/96 | 8 | 8 |

Season

| Rk | Player, Year | XΡ | XPA |
|-----|------------------------|----|-----|
| 1. | Martin Gramatica, 1998 | 69 | 69 |
| 2. | Joe Rheem, 2003 | 67 | 68 |
| 3. | Anthony Cantele, 2012 | 64 | 64 |
| 4. | Joe Rheem, 2002 | 53 | 58 |
| 5. | Brooks Rossman, 2008 | 54 | 55 |
| 6. | Jamie Rheem, 2000 | 49 | 50 |
| 7. | Anthony Cantele, 2011 | 48 | 49 |
| | Josh Cherry, 2010 | 47 | 47 |
| 9. | Brooks Rossman, 2007 | 44 | 46 |
| 10. | Jamie Rheem, 1996 | 43 | 43 |
| | Martin Gramatica, 1995 | 43 | 46 |

Career

| uı | 661 | | |
|----|----------------------------------|-----|-----|
| ₹k | Player, Years | XP | XPA |
| 1. | Martin Gramatica, 1994-95, 97-98 | 187 | 192 |
| 2. | Joe Rheem, 2001-04 | 177 | 187 |
| 3. | Jamie Rheem, 1996-97, 99-2000 | 135 | 138 |
| 4. | Anthony Cantele, 2010-12 | 118 | 120 |
| 5. | Tate Wright, 1990-93 | 103 | 113 |
| 6. | Brooks Rossman, 2007-08 | 98 | 101 |
| 7. | Steve Willis, 1981-84 | 76 | 78 |
| | Josh Cherry, 2007-10 | 76 | 79 |
| 9. | Max Arreguin, 1968-70 | 64 | 72 |
| 0. | Jeff Snodgrass, 2004-06 | 53 | 55 |
| | | | |



142 #FAMILY



EXTRA POINT KICKS ATTEMPTS

| Game | 3 | | |
|------|--|----|-----|
| Rk | Player, Game | XΡ | XPA |
| 1. | Brooks Rossman vs. Montana State, 9/6/2008 | 9 | 9 |
| | Jamie Rheem vs. Missouri, 11/20/99 | 9 | 9 |
| | Martin Gramatica vs. Indiana St., 9/5/98 | 9 | 9 |
| 4. | Anthony Cantele vs. Kansas, 10/6/2012 | 8 | 8 |
| | Anthony Cantele vs. Kansas, 10/22/2011 | 8 | 8 |
| | Josh Cherry vs. Kansas, 10/14/2010 | 8 | 8 |
| | Josh Cherry vs. Texas A&M, 10/17/2009 | 8 | 8 |
| | Brooks Rossman vs. Missouri State, 9/15/2007 | 8 | 8 |
| | Joe Rheem vs. Kansas, 11/2/2002 | 8 | 8 |
| | Jamie Rheem vs. Iowa State, 11/4/2000 | 8 | 8 |
| | Jamie Rheem vs. Indiana State, 9/7/96 | 8 | 8 |

Season

| Rk | Player, Year X | P | XPA |
|-----|-------------------------|---|-----|
| 1. | Martin Gramatica, 19986 | 9 | 69 |
| 2. | Joe Rheem, 20036 | 7 | 68 |
| 3. | Anthony Cantele, 20126 | 4 | 64 |
| 4. | Joe Rheem, 20025 | 3 | 58 |
| 5. | Brooks Rossman, 20085 | 4 | 55 |
| 6. | Jamie Rheem, 20004 | 9 | 50 |
| 7. | Anthony Cantele, 20114 | 8 | 49 |
| 8. | Josh Cherry, 20104 | 7 | 47 |
| 9. | Brooks Rossman, 20074 | 4 | 46 |
| 10. | Jamie Rheem, 19964 | 3 | 43 |

Career

| Rk | Player, Years XP | XPA |
|-----|-------------------------------------|-----|
| 1. | Martin Gramatica, 1994-95, 97-98187 | 192 |
| 2. | Joe Rheem, 2001-04177 | 187 |
| 3. | Jamie Rheem, 1996-97, 99-2000135 | 138 |
| 4. | Anthony Cantele, 2010-12118 | 120 |
| 5. | Tate Wright, 1990-93103 | 113 |
| 6. | Brooks Rossman, 2007-0898 | 101 |
| 7. | Josh Cherry, 2007-1076 | 79 |
| 8. | Steve Willis, 1981-8476 | 78 |
| 9. | Max Arreguin, 1968-7064 | 72 |
| 10. | Jeff Snodgrass, 2004-0653 | 55 |
| | | |

FIELD GOALS MADE

Game


| Rk | Player, Game FG | i FGA |
|----|--|-------|
| 1. | Jamie Rheem vs. Texas, 10/2/995 | 5 |
| | (Made from 22, 23, 32, 27, 20) | |
| 2. | Josh Cherry vs. Missouri, 11/14/20094 | 4 |
| | Joe Rheem vs. LaLafayette, 9/18/20044 | 4 |
| | Jamie Rheem vs. Utah State, 10/16/994 | 4 |
| | Brooks Rossman vs. Colorado, 10/13/20074 | . 5 |
| | Martin Gramatica vs. Texas A&M, 12/5/984 | 1 5 |
| | Martin Gramatica vs. Kansas, 10/31/984 | . 6 |
| 8. | Several tied with | 3 |
| | Last time: Anthony Cantele vs. TCU (3-4), 11/10/2012 | |

Season

| Rk | Player, Year FG | FG/ |
|----|--------------------------|-----|
| 1. | Brooks Rossman, 200722 | 28 |
| | Martin Gramatica, 199822 | 31 |
| 3. | Anthony Cantele, 201219 | 23 |
| | Martin Gramatica, 199719 | 20 |
| 5. | Jamie Rheem, 199918 | 21 |
| 6. | Anthony Cantele, 2011 | 23 |
| | Jeff Snodgrass, 2006 | 24 |
| | Jamie Rheem, 200017 | 20 |
| 9. | Joe Rheem, 200413 | 15 |
| | Steve Willis, 1982 | 20 |
| | | |

Career

| Rk | Player, Years | FG | FGA |
|----|----------------------------------|----|-----|
| 1. | Martin Gramatica, 1994-95, 97-98 | 54 | 70 |
| 2. | Jamie Rheem, 1996-97, 99-2000 | 39 | 49 |
| 3. | Joe Rheem, 2001-04 | 38 | 50 |
| 4. | Anthony Cantele, 2010-12 | 37 | 48 |
| | Mark Porter, 1985-88 | 37 | 54 |
| | Steve Willis, 1981-84 | 37 | 58 |
| 7. | Brooks Rossman, 2007-08 | 31 | 40 |



| | Tate Wright, 1990-93 | .31 | 51 |
|-----|-------------------------|-----|----|
| 9. | Jeff Snodgrass, 2004-06 | .27 | 40 |
| 10. | Josh Cherry, 2007-09 | .19 | 29 |

50-Yard Field Goals Made

| Rk | Player, Game | Long |
|-----|---|------|
| 1. | Martin Gramatica vs. No. Illinois, 9/12/98 | 65# |
| 2. | Mark Porter vs. Nebraska, 10/22/88 | 61 |
| 3. | Bill Sinovic vs. Brigham Young, 9/11/76 | 58 |
| 4. | Jeff Snodgrass vs. North Texas, 9/24/2005 | |
| | Jamie Rheem vs. Utah State, 10/16/99 | 57 |
| 6. | Martin Gramatica vs. Indiana State, 9/5/98 | 55 |
| | Martin Gramatica vs. Ohio, 9/13/97 | 55 |
| 8. | Anthony Cantele vs. Oklahoma, 10/29/2011 | 54 |
| 9. | Brooks Rossman at Colorado, 10/18/2008 | 53 |
| | Jeff Snodgrass vs. Nebraska, 10/14/2006 | 53 |
| | Mark Porter vs. Oklahoma, 10/15/88 | 53 |
| | Max Arreguin vs. Iowa State, 10/18/69 | 53 |
| 13. | Brooks Rossman vs. Colorado, 10/13/2007 | 52 |
| | Jeff Snodgrass vs. Illinois State, 9/2/2006 | 52 |
| | Joe Rheem vs. Colorado, 11/13/2004 | 52 |
| | Martin Gramatica vs. Colorado, 11/15/97 | 52 |
| | Martin Gramatica vs. Ohio, 9/13/97 | 52 |
| | Steve Willis vs. Oklahoma State, 11/3/84 | 52 |
| 19. | Jeff Snodgrass vs. Texas, 11/11/2006 | 51 |
| | Jeff Snodgrass vs. Colorado, 10/29/2005 | 51 |
| | Joe Rheem vs. Iowa State, 11/20/2004 | 51 |
| | Jamie Rheem vs. Nebraska, 10/5/96 | 51 |
| | Mark Porter vs. Oklahoma State, 11/9/85 | 51 |
| 24. | Tate Wright vs. Kansas, 10/9/93 | |
| | Mark Porter vs. Colorado, 11/22/86 | 50 |
| | Max Arreguin vs. Nebraska, 11/9/68 | 50 |
| | | |

#Longest kick in NCAA history without use of tee

FIELD GOAL ATTEMPTS

Game

| Rk | Player, Game | FG | FGA |
|----|--|----|-----|
| 1. | Martin Gramatica vs. Kansas, 10/31/98 | 4 | 6 |
| 2. | Jamie Rheem vs. Texas, 10/2/99 | 5 | 5 |
| | Brooks Rossman vs. Colorado, 10/13/2007 | 4 | 5 |
| | Martin Gramatica vs. Texas A&M, 12/5/98 | 4 | 5 |
| | Brooks Rossman vs. Baylor, 10/28/2007 | 3 | 5 |
| | Tate Wright vs. Oklahoma State, 11/23/91 | 3 | 5 |

Season

| Rk | Player, Year | FG | FGA |
|----|------------------------|----|-----|
| 1. | Martin Gramatica, 1998 | 22 | 31 |
| | Brooks Rossman, 2007 | 22 | 28 |
| 3. | Jeff Snodgrass, 2006 | 17 | 24 |
| 4. | Jamie Rheem, 1999 | 18 | 21 |
| 5. | Anthony Cantele, 2012 | 19 | 23 |
| | Anthony Cantele, 2011 | 17 | 23 |
| 7. | Josh Cherry, 2009 | 12 | 20 |
| | Jamie Rheem, 2000 | 17 | 20 |
| | Martin Gramatica, 1997 | 19 | 20 |
| | Steve Willis, 1982 | 13 | 20 |

Career

| Rk | Player, Years FG | FGA |
|-----|------------------------------------|-----|
| 1. | Martin Gramatica, 1994-95, 97-9854 | 70 |
| 2. | Steve Willis, 1981-8437 | 58 |
| 3. | Mark Porter, 1985-8837 | 54 |
| 4. | Tate Wright, 1990-9331 | 51 |
| 5. | Joe Rheem, 2001-0438 | 50 |
| 6. | Jamie Rheem, 1996-97, 99-200039 | 49 |
| 7. | Anthony Cantele, 2010-1237 | 48 |
| 8. | Brooks Rossman, 2007-0831 | 40 |
| 9. | Jeff Snodgrass, 2004-0627 | 40 |
| 10. | Max Arreguin, 1968-7016 | 33 |
| | | |

FIELD GOAL PERCENTAGE

Season (Minimum 10 attempts)

| Rk | Player, Year FG | FGA | Pct |
|----|--------------------------|-----|------|
| 1. | Martin Gramatica, 199719 | 20 | .950 |
| 2. | Jamie Rheem, 199918 | 21 | .857 |
| 3. | Joe Rheem, 200413 | 15 | .867 |
| 4. | Jamie Rheem, 200017 | 20 | .850 |
| 5. | Anthony Cantele, 201219 | 23 | .826 |

Career (Minimum 20 attempts)

| Rk | Player, Years FO | G | FGA | Pct |
|----|------------------------------------|---|-----|------|
| 1. | Jamie Rheem, 1996-97, 99-200039 | 9 | 49 | .796 |
| 2. | Brooks Rossman, 2007-083 | 1 | 40 | .775 |
| 3. | Martin Gramatica, 1994-95, 97-9854 | 4 | 70 | .771 |
| 4. | Anthony Cantele, 2010-123 | 7 | 48 | .771 |
| 5. | Joe Rheem, 2001-0438 | 8 | 50 | .760 |

2012 BIG 12 CHAMPIONS



KICK SCORING

| Rk | Player, Game | Pts (How) |
|----|---|------------------|
| 1. | Martin Gramatica vs. Kansas, 10/31/9818 | (4/6 FG, 6/6 XP) |
| 2. | Brooks Rossman vs. Colorado, 10/13/200717 | (4/5 FG, 5/5 XP) |
| | Jamie Rheem vs. Texas, 10/2/9917 | (5/5 FG, 2/2 XP) |
| 4. | Joe Rheem vs. LaLafayette, 9/18/200416 | (4/4 FG, 4/4 XP) |
| | Jamie Rheem vs. Utah State, 10/16/9916 | (4/4 FG, 4/4 XP) |
| | Martin Gramatica vs. No. Illinois, 9/12/9816 | (3/3 FG, 7/7 XP) |
| | Martin Gramatica vs. Bowling Green, 9/27/9716 | (3/3 FG, 7/7 XP) |

ANNUAL SCORING LEADERS

| Year | Name | TD | PAT | FG | Pts |
|--------------|----------------------------------|-----|---------|--------|------------|
| 1948 | Two with 18 points | | - | - | 18 |
| 1949 | Hi Faubion | | 0 | 0 | 42 |
| 1950 | Ted Maupin | | 0 | 0 | 18 |
| 1951 1952 | Lane Brown | | 7 0 | 0 | 13 18 |
| 1952 | Jack McShulskis Veryl Switzer | | 1 | 0 | 16 49 |
| 1954 | , | | 0 | 0 | 49 |
| 1955 | Corky Taylor Ralph Pfeifer | | 0 | 0 | 36 |
| 1956 | Gene Keady | | 1 | 0 | 43 |
| 1957 | Ralph Pfeifer | | 0 | 0 | 24 |
| 1958 | Ben Grosse | | 8 | 5 | 41 |
| 1959 | Dale Evans | | 0 | 0 | 24 |
| 1960 | Ron Blaylock | | 9 | 1 | 24 |
| 1961 | Ron McDonald | | 0 | 0 | 12 |
| 1962 | Willis Crenshaw | 2 | 0 | 0 | 12 |
| 1963 | Ralph McFillen | 3 | 2 | 0 | 20 |
| 1964 | Jerry Condit | 4 | 0 | 0 | 24 |
| 1965 | Henry Howard | 2 | 0 | 0 | 12 |
| 1966 | Cornelius Davis | | 0 | 0 | 36 |
| 1967 | Cornelius Davis | | 0 | 0 | 54 |
| 1968 | Mack Herron | | 2 | 0 | 62 |
| 1969 | Mack Herron | | 0 | 0 | 126 |
| 1970 | Henry Hawthorne | | 0 | 0 | 54 |
| 1971 | Bill Butler | | 0 | 0 | 96 |
| 1972 | Isaac Jackson | | 2 | 0 | 38 |
| 1973 | Isaac Jackson | | 0 | 0 | 60 |
| 1974 1975 | David Cheves | | 17 9 | 6 6 | 35 27 |
| 1976 | Tony Brown | | 0 | 0 | 42 |
| 1977 | Paul Coffman | | 2 | 0 | 20 |
| 1978 | Roosevelt Duncan | | 0 | 0 | 48 |
| 1979 | L.J. Brown | | 0 | 0 | 30 |
| 1980 | LJ. Brown | | 0 | 0 | 42 |
| 1981 | Mark Hundley | 6 | 0 | 0 | 36 |
| 1982 | Steve Willis | 0 | 21 | 13 | 60 |
| 1983 | Steve Willis | 0 | 19 | 7 | 40 |
| 1984 | Steve Willis | | 21 | 10 | 51 |
| 1985 | Mark Porter | | 6 | 7 | 27 |
| 1986 | Mark Porter | | 11 | 11 | 44 |
| 1987 | Mark Porter | | 13 | 8 | 37 |
| 1988 | Greg Washington | | 0 | 0 | 54 |
| 1989 | David Kruger | | 5 | 7 | 26 |
| 1990 | Pat Jackson | | 0 | 0 | 54 54 |
| 1991 1992 | Eric Gallon | | 0 | 0 | 54 48 |
| 1993 | Jason Smargiasso J.J. Smith | | 0 | 0 | 72 |
| 1994 | J.J. Smith | | 0 | 0 | 66 |
| 1995 | Kevin Lockett | | 0 | 0 | 78 |
| 1996 | Mike Lawrence | | 0 | 0 | 60 |
| 1997 | Martin Gramatica | | 37 | 19 | 94 |
| 1998 | Martin Gramatica | | 69 | 22 | 135 |
| 1999 | Jamie Rheem | 0 | 41 | 18 | 95 |
| 2000 | Jonathan Beasley | .17 | 1 | 0 | 104 |
| 2001 | Josh Scobey | .15 | 0 | 0 | 90 |
| 2002 | Darren Sproles | .17 | 1 | 0 | 104 |
| 2003 | Darren Sproles | | 0 | 0 | 114 |
| 2004 | Joe Rheem | | 37 | 13 | 76 |
| 2005 | Jordy Nelson | | 0 | 0 | 54 |
| 2006 | Jeff Snodgrass | | 32 | 17 | 83 |
| 2007 | Brooks Rossman | | 44 | 22 | 110 |
| 2008 | Josh Freeman | | 1 | 0 | 86 |
| 2009 | Daniel Thomas | | 0 | 0 | 116 |
| 2010 2011 | Daniel Thomas Collin Klein | | 1 0 | 0 | 116 162 |
| 2011 | Collin Klein | | 0 | 0 | 138 |
| 2012 | Outri Moii | .८. | U | U | 100 |

PUNTING TEAM RECORDS

Most Punts

| Game | 16, many times |
|--------|----------------------|
| Season | 84 (1992 - 11 games) |

Fewest Punts

| Game | 0, Many Times; Last: vs. | Tennessee Tech, | 9/26/2009 |
|--------|--------------------------|-----------------|-------------|
| Season | | 31 (1998 | - 12 games) |

Most Yards

| Game | Not available |
|------|-------------------------|
| | 3,658 (1992 - 11 games) |
| | (84 punts) |

Fewest Yards

| Game | 0, vs. Tennessee Tech, 9/26/2009 |
|--------|----------------------------------|
| Season | |
| | (31 nunts) |

Highest Average

| Game | 60.3, | VS. | Texas, | 9/1 | 9/98 |
|------|-----------|------|---------|------|-------|
| | (4 p | unts | s for 2 | 41 y | ards) |

Highest Average Per Game

| Season | 44.5 (200 | 7 - 12 games) |
|--------|---------------|---------------|
| | (58 nunts for | 2 583 vards) |

Lowest Average Per Game

| Season | 3 | 1.2 | (1987 | - 11 | game | S |
|--------|-------|-----|-------|------|------|---|
| | 774 | | | 2 20 | ٠ | _ |

INDIVIDUAL RECORDS

Most Punts

| Game | 12, four times |
|--------|--------------------------------------|
| | Sean Snyder vs. Colorado, 10/24/92 |
| | Bob Coble vs. Missouri, 10/26/68 |
| | John Drew vs. Missouri, 11/18/61 |
| | George Carter vs. Missouri, 11/17/51 |
| Season | 83, Don Birdsey (1977) |
| Career | 283, Don Birdsey (1977-80) |

Most Yards

| Game | Not available |
|--------|-------------------------------|
| Season | 3,572, Sean Snyder (1992) |
| Career | 11,422, Don Birdsey (1977-80) |

Highest Average

| Game | |
|--------|------------------------------|
| | (4 punts for 241 yards) |
| Season | 44.65, Sean Snyder (1992) |
| Career | 43 18 James Garcia (1995-98) |

ATTEMPTS

Season

| Rk | Player, Year | Att | Yds |
|-----|--------------------|-----|-------|
| 1. | Don Birdsey, 1977 | 83 | 3,267 |
| 2. | Sean Snyder, 1992 | 80 | 3,572 |
| 3. | Troy Faunce, 1986 | 79 | 3,099 |
| 4. | Bill Sinovic, 1975 | 78 | 3,110 |
| 5. | Bob Coble, 1968 | 77 | 3,251 |
| 6. | Troy Faunce, 1985 | 74 | 3,127 |
| | Bill Sinovic, 1976 | 74 | 2,756 |
| | Joe Brandt, 1972 | 74 | 2,951 |
| | Bob Ballard, 1965 | 74 | 2,927 |
| 10. | Don Birdsey, 1980 | 72 | 2.991 |


Career

| Rk | Player, Years | Att | Yds |
|-----|-------------------------|-----|--------|
| 1. | Don Birdsey, 1977-80 | 283 | 11,422 |
| 2. | Scott Fulhage, 1981-84 | 254 | 10,284 |
| 3. | Tim Reyer, 2004-07 | 220 | 9,295 |
| 4. | Bob Coble, 1966-68 | 209 | 8,770 |
| 5. | Ryan Doerr, 2009-12 | 203 | 8,334 |
| 6. | James Garcia, 1995-98 | 167 | 7,211 |
| 7. | Joe Brandt, 1970-72 | 159 | 6,097 |
| 8. | Troy Faunce, 1985-86 | 153 | 6,226 |
| 9. | Bill Sinovic, 1975-76 | 152 | 5,866 |
| 10. | Travis Brown, 1999-2002 | 135 | 5,352 |
| | Sean Snyder, 1991-92 | 135 | 5,800 |
| | | | |

YARDAGE

Season

| Rk | Player, Year | Att | Yds |
|-----|--------------------|-----|-------|
| 1. | Sean Snyder, 1992 | 80 | 3,572 |
| 2. | Don Birdsey, 1977 | 83 | 3,267 |
| 3. | Bob Coble, 1968 | 77 | 3,251 |
| 4. | Troy Faunce, 1985 | 74 | 3,127 |
| 5. | Bill Sinovic, 1975 | 78 | 3,110 |
| 6. | Troy Faunce, 1986 | 79 | 3,099 |
| 7. | Don Birdsey, 1980 | 72 | 2,991 |
| 8. | Joe Brandt, 1972 | 74 | 2,951 |
| 9. | Bob Ballard, 1965 | 74 | 2,927 |
| 10. | Bob Coble, 1966 | 70 | 2,920 |





| Car | eer | | | | 1974 | Davie Spare | | , | 41.3 | Most Total Offense Per Game Allowed |
|---|--|--|---|--|---|---|--|---|--|--|
| Rk | Player, Years | | Att | Yds | 1975 | Bill Sinovic | | 3,110 | 39.9 | Season |
| 1. | Don Birdsey, 1977-80 | | 283 | 11,422 | 1976 1977 | Bill Sinovic Don Birdsey | | 2,756 3,267 | 37.2 39.4 | |
| | Scott Fulhage, 1981-84 | | | | 1977 | Don Birdsey | | 2,666 | 41.0 | Fewest Total Offense Per Game Allowed |
| | Tim Reyer, 2004-07 | | | 9,295 | 1979 | Don Birdsey | | 2,498 | 39.6 | Season 235.0 (1999 - 11 games) |
| 4. | Bob Coble, 1966-68 | | | 8,770 | 1980 | Don Birdsey | | 2,991 | 41.5 | |
| | Ryan Doerr, 2009-12 | | | 8,334 7.211 | 1981 | Scott Fulhage | 67 | 2,675 | 39.9 | Most First Downs Allowed |
| | Troy Faunce, 1985-86 | | | 6.226 | 1982 | Scott Fulhage | | 2,645 | 41.3 | Game |
| | Joe Brandt, 1970-72 | | | 6,097 | 1983 | Scott Fulhage | | 2,512 | 41.9 | Season 302 (2008 - 12 games) |
| 9. | Bill Sinovic, 1975-76 | | | 5,866 | 1984 1985 | Scott Fulhage | | 2,452 | 38.9 42.3 | |
| 10. | Sean Snyder, 1991-92 | | 135 | 5,800 | 1986 | Troy FaunceTroy Faunce | | 3,127 3.099 | 39.2 | Fewest First Downs Allowed |
| | | | | | 1987 | David Kruger | | 798 | 34.7 | Game |
| AV | ERAGE | | | | 1988 | Shane Pouch | | 2,340 | 33.0 | Season |
| _ | | | | | 1989 | Chris Cobb | 68 | 2,731 | 40.2 | |
| Gan | 1 e (min. 4 attempts) | | | | 1990 | Chris Cobb | | 2,469 | 38.0 | Most Dusking Attourate Allowed |
| | Player, Game | | | Avg. | 1991 | Sean Snyder | | 2,228 | 40.5 | Most Rushing Attempts Allowed |
| 1. | James Garcia vs. Texas, 9/19/98 | | | 60.3 | 1992 1993 | Sean Snyder Chad Romano | | 3,572 2,253 | 44.7 38.9 | Game |
| 2 | (4 punts for 241 yards) James Garcia vs. Rice, 9/21/96 | | | 52.9 | 1994 | Eric Hardy | | 1,753 | 38.1 | Season |
| ۷. | (4 punts for 211 yards) | | | JZ.0 | 1995 | James Garcia | | 1,618 | 41.5 | Fowart Duching Attampts Allowed |
| | Doug Dusenbury vs. New Mexico, 11/28/63 | | | 52.8 | 1996 | James Garcia | | 2,260 | 44.3 | Fewest Rushing Attempts Allowed |
| | (6 punts for 317 yards) | | | | 1997 | James Garcia | | 2,054 | 43.7 | Game |
| 4. | Sean Snyder vs. Colorado, 10/24/92 | | | 52.5 | 1998 | James Garcia | | 1,279 | 42.6 | |
| | (12 punts for 630 yards) | | | | 1999 | Mike Ronsick | | , | 37.1 | Season |
| | | | | | 2000 2001 | Travis BrownMike Ronsick | | 1,966 1.060 | 38.5 39.3 | |
| | SON (min. 25 attempts) | | | | 2001 | Travis Brown | | 2,015 | 39.3 41.1 | Most Rushing Yards Allowed |
| | Player, Year | | Yds | Avg. | 2003 | Jared Brite | | 2,830 | 41.6 | Game |
| | Sean Snyder, 1992 | | | 44.65 | 2004 | Tim Reyer | | 1,526 | 42.4 | Season |
| | Tim Reyer, 2007 | | | 44.50 44.31 | 2005 | Tim Reyer | | 2,630 | 40.3 | |
| | James Garcia, 1997 | | | 43.70 | 2006 | Tim Reyer | | 2,566 | 42.1 | Fewest Rushing Yards Allowed |
| | Doug Dusenbury, 1964 | | | 43.38 | 2007 2008 | Tim Reyer D.J. Fulhage | | 2,583 | 44.5 38.1 | Game37, at Baylor, 10/26/2002 |
| 6. | James Garcia, 1998 | 30 | 1,279 | 42.63 | 2008 | Ryan Doerr | | 1,256 1,565 | 41.2 | Season |
| | Tim Reyer, 2004 | | | 42.39 | 2010 | Ryan Doerr | | 2,355 | 41.3 | M . B . I . W . I . M . I B . O |
| | Troy Faunce, 1985 | | | 42.26 | 2011 | Ryan Doerr | | 2,733 | 40.8 | Most Rushing Yards Allowed Per Game |
| 9. 10 | Bob Coble, 1968 Tim Reyer, 2006 | | | 42.22 42.07 | 2012 | Ryan Doerr | 41 | 1,681 | 51.0 | Season |
| 10. | Tilli Reyel, 2000 | 01 | 2,300 | 42.07 | | | | | | Farmat Baratina Variational Baratina |
| | BET (min. 75 attempts) Player, Years | Att | Yds | Aug | DF | FENSIVE | | | | Fewest Rushing Yards Allowed Per Game Season |
| 1 | James Carola 1005 00 | 167 | 7 211 | Avg. | TEA | M DECUDIC | | | | |
| 1. | James Garcia, 1995-98 Sean Snyder 1991-92 | 167 | 7,211 | 43.18 | <u>TEA</u> | M RECORDS | | | | Most Rushing Touchdowns Allowed |
| 1. 2. | Sean Snyder, 1991-92 | 167 | 7,211 5,800 | 43.18 42.96 | | | | | | |
| 1. 2. | | 167 135 220 | 7,211 5,800 9,295 | 43.18 | Most | Points Allowed | 76 vs (|)klahoma | 11/7/42 | Most Rushing Touchdowns Allowed Season |
| 1. 2. 3. 4. 5. | Sean Snyder, 1991-92 | 167 135 220 124 209 | 7,211 5,800 9,295 5,228 8,770 | 43.18 42.96 42.20 42.16 41.96 | Most Game | Points Allowed | | | | Most Rushing Touchdowns Allowed Season40 (1987 - 11 games) Fewest Rushing Touchdowns Allowed |
| 1. 2. 3. 4. 5. 6. | Sean Snyder, 1991-92 | 167 220 124 209 95 | 7,211 5,800 9,295 5,228 8,770 3,920 | 43.18 42.96 42.20 42.16 41.96 41.30 | Most Game | Points Allowed | | | | Most Rushing Touchdowns Allowed Season |
| 1. 2. 3. 4. 5. 6. | Sean Snyder, 1991-92 | 167 220 124 209 95 | 7,211 5,800 9,295 5,228 8,770 3,920 3,710 | 43.18 42.96 42.20 42.16 41.96 41.30 41.22 | Most Game . Season | Points Allowed | | | | Most Rushing Touchdowns Allowed Season |
| 1. 2. 3. 4. 5. 6. 7. | Sean Snyder, 1991-92 | 167 220 124 209 95 90 | 7,211 5,800 9,295 5,228 8,770 3,920 3,710 8,334 | 43.18 42.96 42.20 42.16 41.96 41.30 41.22 41.05 | Most Game . Season | Points Allowed | 448 | (1988 - 11 | l games) | Most Rushing Touchdowns Allowed Season |
| 1. 2. 3. 4. 5. 6. 7. 8. 9. | Sean Snyder, 1991-92 | 167 220 124 209 95 90 203 | 7,211 5,800 9,295 5,228 8,770 3,920 3,710 8,334 6,226 | 43.18 42.96 42.20 42.16 41.96 41.30 41.22 | Most Game . Season Fewe | Points Allowed st Points Allowed | 448 st time: vs. Kei | (1988 - 1) 0, ma | l games) ny times 17/2011 | Most Rushing Touchdowns Allowed Season |
| 1. 2. 3. 4. 5. 6. 7. 8. 9. | Sean Snyder, 1991-92 | 167 220 124 209 95 90 203 | 7,211 5,800 9,295 5,228 8,770 3,920 3,710 8,334 6,226 | 43.18 42.96 42.20 42.16 41.96 41.30 41.22 41.05 40.69 | Most Game . Season Fewe Game . Season | Points Allowed st Points Allowed | 448 st time: vs. Kei | (1988 - 11 0, ma nt State 9/ 1 (1909 - 9 | ny times 17/2011 9 games) | Most Rushing Touchdowns Allowed Season |
| 1. 2. 3. 4. 5. 6. 7. 8. 9. | Sean Snyder, 1991-92 | 167 220 124 209 95 90 203 | 7,211 5,800 9,295 5,228 8,770 3,920 3,710 8,334 6,226 | 43.18 42.96 42.20 42.16 41.96 41.30 41.22 41.05 40.69 | Most Game . Season Fewe Game . Season | Points Allowed st Points Allowed | 448 st time: vs. Kei | (1988 - 11 0, ma nt State 9/ 1 (1909 - 9 | ny times 17/2011 9 games) | Most Rushing Touchdowns Allowed Season |
| 1. 2. 3. 4. 5. 6. 7. 8. 9. 10. | Sean Snyder, 1991-92 Tim Reyer, 2004-07 Doug Dusenbury, 1962-64 Bob Coble, 1966-68 Ryan Doerr, 2009-10 Jared Brite, 2000-03 Ryan Doerr, 2009-11 Troy Faunce, 1985-86 Scott Fulhage, 1981-84 | 1671352202299595203153254 | 7,211 5,800 9,295 5,228 8,770 3,920 3,710 8,334 6,226 10,254 | 43.18 42.96 42.20 42.16 41.96 41.30 41.22 41.05 40.69 40.49 | Most Game Season Fewe Game Season | Points Allowed st Points Allowed | | (1988 - 11 0, ma nt State 9/ 1 (1909 - 9 | ny times 17/2011 9 games) | Most Rushing Touchdowns Allowed Season |
| 1. 2. 3. 4. 5. 6. 7. 8. 9. 10. | Sean Snyder, 1991-92 Tim Reyer, 2004-07 Doug Dusenbury, 1962-64 Bob Coble, 1966-68 Ryan Doerr, 2009-10 Jared Brite, 2000-03 Ryan Doerr, 2009-11 Troy Faunce, 1985-86 Scott Fulhage, 1981-84 | 1671352202299595203153254 | 7,211 5,800 9,295 5,228 8,770 3,920 3,710 8,334 6,226 10,254 | 43.18 42.96 42.20 42.16 41.96 41.30 41.22 41.05 40.69 40.49 | Most Game . Season Fewe Game . Season | st Points Allowed La Points Allowed Per Game | | (1988 - 17 0, ma nt State 9/ 1 (1909 - 9 (2002 - 13 | ny times 17/2011 9 games) 8 games) | Most Rushing Touchdowns Allowed Season |
| 1. 2. 3. 4. 5. 6. 7. 8. 9. 10. AN Year 1948 | Sean Snyder, 1991-92 Tim Reyer, 2004-07. Doug Dusenbury, 1962-64 Bob Coble, 1966-68 Ryan Doerr, 2009-10. Jared Brite, 2000-03 Ryan Doerr, 2009-11 Troy Faunce, 1985-86 Scott Fulhage, 1981-84 NUAL LEADERS Player Harold Bryan | | 7,211 5,800 9,295 5,228 8,770 3,920 3,710 8,334 6,226 10,254 YDS 1,858 | 43.18 42.96 42.20 42.16 41.96 41.30 41.22 41.05 40.69 40.49 | Most Game . Season Fewe Game . Season | Points Allowed st Points Allowed | | (1988 - 17 0, ma nt State 9/ 1 (1909 - 9 (2002 - 13 | ny times 17/2011 9 games) 8 games) | Most Rushing Touchdowns Allowed Season |
| 1. 2. 3. 4. 5. 6. 7. 8. 9. 10. AN Year 1948 1949 | Sean Snyder, 1991-92 Tim Reyer, 2004-07. Doug Dusenbury, 1962-64 Bob Coble, 1966-68 Ryyan Deerr, 2009-10. Jared Brite, 2000-03 Ryan Doerr, 2009-11 Troy Faunce, 1985-86 Scott Fulhage, 1981-84 NUAL LEADERS Player Harold Bryan Galen Christiansen | | 7,211 5,800 9,295 5,228 8,770 3,920 3,710 8,334 6,226 10,254 YDS 1,858 1,216 | 43.18 42.96 42.20 42.16 41.96 41.30 41.22 41.05 40.69 40.49 | Most Game Season Fewe Game Season Most Season | st Points Allowed La Points Allowed Per Game | | (1988 - 17 0, ma nt State 9/ 1 (1909 - 9 (2002 - 13 | ny times 17/2011 9 games) 8 games) | Most Rushing Touchdowns Allowed Season |
| 1. 2. 3. 4. 5. 6. 7. 8. 9. 10. AN Year 1948 | Sean Snyder, 1991-92 Tim Reyer, 2004-07. Doug Dusenbury, 1962-64 Bob Coble, 1966-68 Ryan Doerr, 2009-10. Jared Brite, 2000-03 Ryan Doerr, 2009-11 Troy Faunce, 1985-86 Scott Fulhage, 1981-84. NUAL LEADERS Player Harold Bryan Galen Christiansen Ross Estes | 1671352201242099590203153254 ATT543566 | 7,211 5,800 9,295 5,228 8,770 3,920 3,710 8,334 6,226 10,254 YDS 1,858 1,216 2,539 | 43.18 42.96 42.20 42.16 41.96 41.30 41.22 41.05 40.69 40.49 | Most Game . Season Fewe Game . Season Most Season Fewe | Points Allowed st Points Allowed Points Allowed Per Game st Points Allowed Per Ga | | (1988 - 1) 0, ma It State 9/ I (1909 - 9 (2002 - 1) (1988 - 1) | ny times 17/2011 9 games) 8 games) | Most Rushing Touchdowns Allowed Season |
| 1. 2. 3. 4. 5. 6. 7. 8. 9. 10. AN 1948 1949 1950 | Sean Snyder, 1991-92 Tim Reyer, 2004-07. Doug Dusenbury, 1962-64 Bob Coble, 1966-68 Ryyan Deerr, 2009-10. Jared Brite, 2000-03 Ryan Doerr, 2009-11 Troy Faunce, 1985-86 Scott Fulhage, 1981-84 NUAL LEADERS Player Harold Bryan Galen Christiansen | 1671352202142099590203153254 ATT54356669 | 7,211 5,800 9,295 5,228 8,770 3,920 3,710 8,334 6,226 10,254 YDS 1,858 1,216 2,539 2,686 | 43.18 42.96 42.20 42.16 41.96 41.30 41.22 41.05 40.69 40.49 | Most Game . Season Fewe Game . Season Most Season Fewe | st Points Allowed La Points Allowed Per Game | | (1988 - 1) 0, ma It State 9/ I (1909 - 9 (2002 - 1) (1988 - 1) | ny times 17/2011 9 games) 8 games) | Most Rushing Touchdowns Allowed Season |
| 1. 2. 3. 4. 5. 6. 7. 8. 9. 10. ANN Year 1948 1950 1951 1952 1953 | Sean Snyder, 1991-92 Tim Reyer, 2004-07 Doug Dusenbury, 1962-64 Bob Coble, 1966-68 Ryan Doerr, 2009-10 Jared Brite, 2000-03 Ryan Doerr, 2009-11 Troy Faunce, 1985-86 Scott Fulhage, 1981-84 NUAL LEADERS Player Harold Bryan Galen Christiansen Ross Estes George Carter Bill Keeler Bernie Dudley. | | 7,211 5,800 9,295 5,228 8,770 3,920 3,710 8,334 6,226 10,254 YDS 1,858 1,216 2,539 2,686 1,549 575 | 43.18 42.96 42.26 42.16 41.96 41.30 41.22 41.05 40.69 40.49 AVG 34.4 34.7 38.4 38.9 37.7 33.8 | Most Game . Season Fewe Game . Season Most Season Fewe Season | st Points Allowed Points Allowed Per Game st Points Allowed Per Ga | | (1988 - 1) 0, ma It State 9/ I (1909 - 9 (2002 - 1) (1988 - 1) | ny times 17/2011 9 games) 8 games) | Most Rushing Touchdowns Allowed Season |
| 1. 2. 3. 4. 5. 6. 7. 8. 9. 10. AN Year 1948 1950 1951 1952 1953 1954 | Sean Snyder, 1991-92 Tim Reyer, 2004-07 Doug Dusenbury, 1962-64 Bob Coble, 1966-68 Ryan Doerr, 2009-10 Jared Brite, 2000-03 Ryan Doerr, 2009-11 Troy Faunce, 1985-86 Scott Fulhage, 1981-84 INUAL LEADERS Player Harold Bryan Galen Christiansen Ross Estes George Carter Bill Keeler Bernie Dudley Corky Taylor | 16713522029959090203254 ATT54356669411720 | 7,211 5,800 9,295 5,228 8,770 3,920 3,710 8,334 6,226 10,254 YDS 1,858 1,216 2,539 2,686 1,549 575 736 | 43.18 42.96 42.20 42.16 41.96 41.30 41.22 41.05 40.69 40.49 AVG 34.4 34.7 38.4 38.9 37.7 33.8 36.8 | Most Game Season Fewe Game Season Most Season Fewe Season Most | Points Allowed st Points Allowed Points Allowed Per Game st Points Allowed Per Ga Total Plays Allowed | | (1988 - 1) 0, ma It State 9/ I (1909 - 9 (2002 - 13) (1988 - 1) (1953 - 10) | ny times 17/2011 9 games) 8 games) | Most Rushing Touchdowns Allowed Season |
| 1. 2. 3. 4. 5. 6. 7. 8. 9. 10. AN Year 1948 1949 1950 1951 1953 1954 1955 | Sean Snyder, 1991-92 Tim Reyer, 2004-07 Doug Dusenbury, 1962-64 Bob Coble, 1966-68 Ryyan Doerr, 2009-10 Jared Brite, 2000-03 Ryan Doerr, 2009-11 Troy Faunce, 1985-86 Scott Fulhage, 1981-84 INUAL LEADERS Player Harold Bryan Galen Christiansen Ross Estes George Carter Bill Keeler Berrie Dudley Corky Taylor Bob Whitehead | 16713522029959090203153254 ATT5435666941172038 | 7,211 5,800 9,295 5,228 8,770 3,710 8,334 6,226 10,254 YDS 1,858 1,216 2,539 2,686 1,549 575 736 1,358 | 43.18 42.90 42.16 41.96 41.30 41.22 41.05 40.69 40.49 AVG 34.4 34.7 38.4 38.9 37.7 33.8 36.8 35.7 | Most Game . Season Fewe Game . Season Most Season Fewe Season Most Game . | Points Allowed st Points Allowed Points Allowed Per Game st Points Allowed Per Ga Total Plays Allowed | | (1988 - 1) 0, ma It State 9/ I (1909 - 9 (2002 - 13) (1988 - 1) (1953 - 10) | ny times 17/2011 0 games) 8 games) 1 games) 1 games) | Most Rushing Touchdowns Allowed Season |
| 1. 2. 3. 4. 5. 6. 7. 8. 9. 10. ANN Year 1948 1949 1950 1951 1952 1953 1954 1955 1956 | Sean Snyder, 1991-92 Tim Reyer, 2004-07 Doug Dusenbury, 1962-64 Bob Coble, 1966-68 Ryan Doerr, 2009-10. Jared Brite, 2000-03 Ryan Doerr, 2009-11 Troy Faunce, 1985-86 Scott Fulhage, 1981-84. NUAL LEADERS Player Harold Bryan Galen Christiansen Ross Estes George Carter Bill Keeler Bernie Dudley. Corky Taylor Bob Whitehead Kenny Nesmith | | 7,211 5,800 9,295 5,228 8,770 3,920 3,710 8,334 6,226 10,254 YDS 1,858 1,216 2,539 2,686 1,549 575 736 1,358 1,258 | 43.18 42.96 42.26 42.16 41.96 41.30 41.22 41.05 40.69 40.49 40.49 40.49 40.49 40.49 34.4 38.9 37.7 33.8 36.8 35.7 37.8 | Most Game Season Fewe Game Season Most Season Fewe Season Most Season Season Season Season | Points Allowed st Points Allowed Points Allowed Per Game st Points Allowed Per Gal Total Plays Allowed | | (1988 - 1)0, mant State 9/1 (1909 - 5 (2002 - 13 (1953 - 10 (1953 - 16 (2003 - 15 | ny times 17/2011 games) games) games) | Most Rushing Touchdowns Allowed Season |
| 1. 2. 3. 4. 5. 6. 7. 8. 9. 10. ANN Year 1948 1949 1950 1951 1952 1953 1954 1955 1956 1957 | Sean Snyder, 1991-92 Tim Reyer, 2004-07 Doug Dusenbury, 1962-64 Bob Coble, 1966-68 Ryan Doerr, 2009-10. Jared Brite, 2000-03 Ryan Doerr, 2009-11 Troy Faunce, 1985-86 Scott Fulhage, 1981-84 NUAL LEADERS Player Harold Bryan Galen Christiansen Ross Estes George Carter Bill Keeler Bernie Dudley. Corky Taylor Bob Whitehead Kenny Nesmith Keith Wilson | | 7,211 5,800 9,295 5,228 8,770 3,920 3,710 8,334 6,226 10,254 YDS 1,858 1,216 2,539 2,686 1,549 575 736 1,358 1,254 970 | 43.18 42.96 42.26 42.16 41.96 41.30 41.22 41.05 40.69 40.49 40.49 40.49 40.49 34.4 34.7 38.4 38.9 37.7 33.8 35.7 37.8 34.6 | Most Game Season Fewe Game Season Most Season Fewe Season Most Season Season Season Season | Points Allowed st Points Allowed Points Allowed Per Game st Points Allowed Per Ga Total Plays Allowed | | (1988 - 1)0, mant State 9/1 (1909 - 5 (2002 - 13 (1953 - 10 (1953 - 16 (2003 - 15 | ny times 17/2011 games) games) games) | Most Rushing Touchdowns Allowed Season |
| 1. 2. 3. 4. 5. 6. 7. 8. 9. 10. ANN Year 1948 1949 1950 1951 1952 1953 1954 1955 1956 | Sean Snyder, 1991-92 Tim Reyer, 2004-07 Doug Dusenbury, 1962-64 Bob Coble, 1966-68 Ryan Doerr, 2009-10. Jared Brite, 2000-03 Ryan Doerr, 2009-11 Troy Faunce, 1985-86 Scott Fulhage, 1981-84. NUAL LEADERS Player Harold Bryan Galen Christiansen Ross Estes George Carter Bill Keeler Bernie Dudley. Corky Taylor Bob Whitehead Kenny Nesmith | | 7,211 5,800 9,295 5,228 8,770 3,920 3,710 8,334 6,226 10,254 YDS 1,858 1,216 2,539 2,686 1,549 575 736 1,358 1,254 970 | 43.18 42.96 42.26 42.16 41.96 41.30 41.22 41.05 40.69 40.49 40.49 40.49 40.49 40.49 34.4 38.9 37.7 33.8 36.8 35.7 37.8 | Most Game . Season Fewe Game . Season Most Season Most Season Most Season Most Season | Points Allowed st Points Allowed Points Allowed Per Game st Points Allowed Per Ga Total Plays Allowed | | (1988 - 1)0, mant State 9/1 (1909 - 5 (2002 - 13 (1953 - 10 (1953 - 16 (2003 - 15 | ny times 17/2011 games) games) games) | Most Rushing Touchdowns Allowed Season |
| 1. 2. 3. 4. 5. 6. 7. 8. 9. 10. ANN Year 1948 1950 1951 1952 1953 1954 1955 1956 1957 1958 | Sean Snyder, 1991-92 Tim Reyer, 2004-07 Doug Dusenbury, 1962-64 Bob Coble, 1966-68 Ryan Doerr, 2009-10. Jared Brite, 2000-03 Ryan Doerr, 2009-11 Troy Faunce, 1985-86 Scott Fulhage, 1981-84 NUAL LEADERS Player Harold Bryan Galen Christiansen Ross Estes George Carter Bill Keeler Bernie Dudley Corky Taylor Bob Whitehead Kenny Nesmith Keith Wilson Terry Lee | | 7,211 5,800 9,295 5,228 8,770 3,710 8,334 6,226 10,254 YDS 1,858 1,216 2,539 2,686 1,549 5,75 736 1,358 1,286 970 1,300 890 | 43.18 42.90 42.16 41.96 41.30 41.22 41.05 40.49 40.49 40.49 40.49 40.49 34.4 38.7 37.7 33.8 36.8 35.7 37.8 34.6 36.1 38.7 37.4 | Most Game . Season Fewe Game . Season Most Season Most Season Most Season Fewe Season Fewe Season | Points Allowed st Points Allowed Points Allowed Per Game st Points Allowed Per Gal Total Plays Allowed | ### 448 ############################### | (1988 - 1)0, ma tt State 9/ 1 (1909 - 5 (2002 - 1) (1988 - 1) (1988 - 1) (1953 - 1) (1953 - 1) (2003 - 1) (2003 - 1) | ny times 17/2011 9 games) 9 games) 1 games) 1 games) 0 games) 0/24/92 6 games) 1 games) | Most Rushing Touchdowns Allowed Season |
| 1. 2. 3. 4. 5. 6. 7. 8. 9. 10. ANN Year 1948 1950 1951 1952 1953 1954 1959 1959 1959 1959 1959 1959 1959 | Sean Snyder, 1991-92 Tim Reyer, 2004-07 Doug Dusenbury, 1962-64 Bob Coble, 1966-68 Ryan Doerr, 2009-10. Jared Brite, 2000-03 Ryan Doerr, 2009-11 Troy Faunce, 1985-86 Scott Fulhage, 1981-84. NUAL LEADERS Player Harold Bryan Galen Christiansen Ross Estes George Carter Bill Keeler Bernie Dudley. Corky Taylor Bob Whitehead Kenny Nesmith Keith Wilson Terry Lee John Solmes John Drew | | 7,211 5,800 9,295 5,228 8,770 3,920 3,710 8,334 6,226 10,254 YDS 1,858 1,216 2,539 2,686 1,549 575 736 1,358 1,286 970 1,300 8,300 8,300 1,3 | 43.18 42.96 42.20 42.16 41.96 41.30 41.22 41.05 40.69 40.49 40.49 40.49 40.49 40.49 34.4 38.9 37.7 33.8 35.7 37.8 34.6 36.1 38.7 37.4 33.8 | Most Game . Season Fewe Game . Season Most Season Fewe Season Fewe Season Fewe Season Season Season Season | Points Allowed st Points Allowed Points Allowed Per Game st Points Allowed Per Gal Total Plays Allowed st Total Plays Allowed | ### ################################## | (1988 - 1)0, ma tt State 9/ (1 (1909 - 5) (1 (1908 - 1) (1953 - 1) (1953 - 1) (2003 - 1) (2003 - 1) (2003 - 1) (2003 - 1) (2004 - 1) | ny times 17/2011 29 games) 29 games) 29 games) 20 games) | Most Rushing Touchdowns Allowed Season |
| 1. 2. 3. 4. 5. 6. 7. 8. 9. 10. ANN Year 1948 1949 1950 1951 1952 1953 1954 1959 1960 1961 1962 | Sean Snyder, 1991-92 Tim Reyer, 2004-07 Doug Dusenbury, 1962-64 Bob Coble, 1966-68 Ryan Doerr, 2009-10. Jared Brite, 2000-03 Ryan Doerr, 2009-11 Troy Faunce, 1985-86 Scott Fulhage, 1981-84 NUAL LEADERS Player Harold Bryan Galen Christiansen Ross Estes George Carter Bill Keeler Bernie Dudley Corky Taylor Bob Whitehead Kenny Nesmith Keith Wilson Terry Lee John Solmes John Drew Bob Ballard | ### 167 135 220 120 209 95 90 203 153 254 254 265 | 7,211 5,800 9,295 5,228 8,770 3,920 3,710 8,334 6,226 10,254 YDS 1,858 1,216 2,539 2,686 1,549 575 736 970 1,300 890 1,196 1,962 2,005 | 43.18 42.96 42.26 42.16 41.96 41.30 41.22 41.05 40.69 40.49 40.49 40.49 40.49 34.4 34.7 38.4 38.9 37.7 33.8 36.8 35.7 37.8 34.6 33.4 33.8 34.6 | Most Game . Season Fewe Game . Season Most Season Fewe Season Fewe Season Fewe Season Season Season Season | Points Allowed st Points Allowed Points Allowed Per Game st Points Allowed Per Gal Total Plays Allowed st Total Plays Allowed | ### ################################## | (1988 - 1)0, ma tt State 9/ (1 (1909 - 5) (1 (1908 - 1) (1953 - 1) (1953 - 1) (2003 - 1) (2003 - 1) (2003 - 1) (2003 - 1) (2004 - 1) | ny times 17/2011 29 games) 29 games) 29 games) 20 games) | Most Rushing Touchdowns Allowed Season |
| 1. 2. 3. 4. 5. 6. 7. 8. 9. 10. ANN Year 1948 1950 1951 1952 1953 1954 1959 1960 1961 1962 1963 | Sean Snyder, 1991-92 Tim Reyer, 2004-07 Doug Dusenbury, 1962-64 Bob Coble, 1966-68 Ryan Doerr, 2009-10. Jared Brite, 2000-03 Ryan Doerr, 2009-11 Troy Faunce, 1985-86 Scott Fulhage, 1981-84 NUAL LEADERS Player Harold Bryan Galen Christiansen Ross Estes George Carter Bill Keeler Bernie Dudley. Corky Taylor Bob Whitehead Kenny Nesmith Keith Wilson Terry Lee John Solmes John Solmes John Drew Bob Ballard Doug Dusenbury | | 7,211 5,800 9,295 5,228 8,770 3,920 3,710 8,334 6,226 10,254 YDS 1,858 1,216 2,539 2,686 1,549 575 736 1,358 1,286 970 1,300 890 1,1962 2,005 2,165 2 | 43.18 42.96 42.20 42.16 41.96 41.30 41.22 41.05 40.69 40.49 AVG 34.4 38.7 37.7 33.8 36.1 38.7 37.8 34.6 36.1 38.7 37.4 33.8 34.6 40.8 | Most Game . Season Fewe Game . Season Most Season Most Game . Season Fewe Game . Season | Points Allowed st Points Allowed Points Allowed Per Game st Points Allowed Per Ga Total Plays Allowed st Total Plays Allowed | ### ################################## | (1988 - 1)0, ma tt State 9/ (1 (1909 - 5) (1 (1908 - 1) (1953 - 1) (1953 - 1) (2003 - 1) (2003 - 1) (2003 - 1) (2003 - 1) (2004 - 1) | ny times 17/2011 29 games) 29 games) 29 games) 20 games) | Most Rushing Touchdowns Allowed Season |
| 1. 2. 3. 4. 5. 6. 7. 8. 9. 10. ANN Year 1948 1949 1950 1951 1952 1953 1954 1955 1956 1960 1961 1962 1963 1964 1965 1966 1967 1968 1969 1969 1969 1969 1969 1969 1969 | Sean Snyder, 1991-92 Tim Reyer, 2004-07 Doug Dusenbury, 1962-64 Bob Coble, 1966-68 Ryan Doerr, 2009-10 Jared Brite, 2000-03 Ryan Doerr, 2009-11 Troy Faunce, 1985-86 Scott Fulhage, 1981-84 NUAL LEADERS Player Harold Bryan Galen Christiansen Ross Estes George Carter Bill Keeler Bernie Dudley Corky Taylor Bob Whitehead Kenny Nesmith Keith Wilson Terry Lee John Solmes John Solmes John Drew Bob Ballard Doug Dusenbury Doug Dusenbury | | 7,211 5,800 9,295 5,228 8,770 3,920 3,710 8,334 6,226 10,254 YDS 1,858 1,216 2,539 575 736 1,358 1,286 970 1,300 890 1,1962 2,005 2,065 2,064 2,664 | 43.18 42.96 42.26 42.16 41.96 41.30 41.22 41.05 40.69 40.49 40 | Most Game . Season Fewe Game . Season Most Season Most Game . Season Most Game . Season Most Game . Season Most Game . Most Game . Most Most Game . Most | Points Allowed st Points Allowed Points Allowed Per Game st Points Allowed Per Ga Total Plays Allowed st Total Plays Allowed | ### ################################## | (1988 - 1)0, man this state 9/ 10 (1909 - 5) (2002 - 1) (1988 - 1) (1953 - 1) (1953 - 1) (1972 - 1) (1954 - 1) (1955 - 1) | ny times 17/2011 de games) | Most Rushing Touchdowns Allowed Season |
| 1. 2. 3. 4. 5. 6. 7. 8. 9. 10. ANN Year 1948 1950 1951 1952 1953 1954 1959 1960 1961 1962 1963 | Sean Snyder, 1991-92 Tim Reyer, 2004-07 Doug Dusenbury, 1962-64 Bob Coble, 1966-68 Ryan Doerr, 2009-10. Jared Brite, 2000-03 Ryan Doerr, 2009-11 Troy Faunce, 1985-86 Scott Fulhage, 1981-84 NUAL LEADERS Player Harold Bryan Galen Christiansen Ross Estes George Carter Bill Keeler Bernie Dudley. Corky Taylor Bob Whitehead Kenny Nesmith Keith Wilson Terry Lee John Solmes John Solmes John Drew Bob Ballard Doug Dusenbury | | 7,211 5,800 9,295 5,228 8,770 3,920 3,710 8,334 6,226 10,254 YDS 1,858 1,216 2,539 2,686 1,549 575 736 1,358 1,286 970 1,196 2,005 2,165 2,165 2,165 2,164 2,646 2,927 | 43.18 42.96 42.20 42.16 41.96 41.30 41.22 41.05 40.69 40.49 AVG 34.4 38.7 37.7 33.8 36.1 38.7 37.8 34.6 36.1 38.7 37.4 33.8 34.6 40.8 | Most Game . Season Fewe Game . Season Most Season Fewe Season Most Game . Season Most Game . Season Fewe Game . Season | Points Allowed st Points Allowed Points Allowed Per Game st Points Allowed Per Ga Total Plays Allowed st Total Plays Allowed Total Offense Yards Allow | ### ################################## | (1988 - 1:0, man t State 9/ (1 (1909 - 5: (1988 - 1: (1988 - 1: (1988 - 1: (1972 - 1: (1972 - 1: (1972 - 1: (1972 - 1: (1974 - 1) (1954 - 1) (1954 - 1) | games) ny times 17/2011 9 games) 9 games) 1 games) 0/24/92 9 games) 0/14/39 0 games) 0/14/39 0 games) 0/15/88 | Most Rushing Touchdowns Allowed Season |
| 1. 2. 3. 4. 5. 6. 7. 8. 9. 10. ANN Year 1948 1949 1950 1951 1952 1953 1954 1955 1956 1957 1958 1959 1960 1961 1962 1963 1964 1965 | Sean Snyder, 1991-92 Tim Reyer, 2004-07 Doug Dusenbury, 1962-64 Bob Coble, 1966-68 Ryyan Doerr, 2009-10 Jared Brite, 2000-03 Ryan Doerr, 2009-11 Troy Faunce, 1985-86 Scott Fulhage, 1981-84 INUAL LEADERS Player Harold Bryan Galen Christiansen Ross Estes George Carter Bill Keeler Bernie Dudley Corky Taylor Bob Whitehead Kenny Nesmith Keith Wilson Terry Lee John Solmes John Drew Bob Ballard Doug Dusenbury Bob Ballard | ### 167 135 220 120 209 95 990 203 153 254 254 265 | 7,211 5,800 9,295 5,228 8,770 3,920 3,710 8,334 6,226 10,254 YDS 1,858 1,216 2,539 2,686 1,549 575 736 71,308 9,700 1,308 1,962 2,005 2,005 2,165 2,646 2,646 2,647 2,927 2,920 | 43.18 42.96 42.26 42.16 41.30 41.22 41.05 40.69 40.49 40 | Most Game . Season Fewe Game . Season Most Season Fewe Season Most Game . Season Most Game . Season Fewe Game . Season | Points Allowed st Points Allowed Points Allowed Per Game st Points Allowed Per Ga Total Plays Allowed st Total Plays Allowed | ### ################################## | (1988 - 1:0, man t State 9/ (1 (1909 - 5: (1988 - 1: (1988 - 1: (1988 - 1: (1972 - 1: (1972 - 1: (1972 - 1: (1972 - 1: (1974 - 1) (1954 - 1) (1954 - 1) | games) ny times 17/2011 9 games) 9 games) 1 games) 0/24/92 9 games) 0/14/39 0 games) 0/14/39 0 games) 0/15/88 | Most Rushing Touchdowns Allowed Season |
| 1. 2. 3. 4. 5. 6. 7. 8. 9. 10. ANN Year 1948 1949 1950 1951 1952 1953 1954 1955 1966 1957 1968 1966 1967 1968 1966 1967 1968 | Sean Snyder, 1991-92 Tim Reyer, 2004-07 Doug Dusenbury, 1962-64 Bob Coble, 1966-68 Ryan Doerr, 2009-10. Jared Brite, 2000-03 Ryan Doerr, 2009-11 Troy Faunce, 1985-86 Scott Fulhage, 1981-84 NUAL LEADERS Player Harold Bryan Galen Christiansen Ross Estes George Carter Bill Keeler Bernie Dudley. Corky Taylor Bob Whitehead Kenny Nesmith Keith Wilson Terry Lee John Solmes John Solmes John Drew Bob Ballard Doug Dusenbury Bob Ballard Doug Dusenbury Bob Coble Bob Coble Bob Coble Bob Coble Bob Coble | ### 167 135 220 220 209 95 90 203 153 254 254 265 | 7,211 5,800 9,295 5,228 8,770 3,920 3,710 8,334 6,226 10,254 YDS 1,858 1,216 2,539 2,686 1,549 575 736 890 1,196 2,005 2,165 2,927 2,920 2,920 3,251 | 43.18 42.96 42.20 42.16 41.30 41.22 41.05 40.69 40.49 40 | Most Game Season Fewe Game Season Most Season Most Game Season Most Game Season Most Game Season Fewe Game Season Season | Points Allowed st Points Allowed Points Allowed Per Game st Points Allowed Per Gal Total Plays Allowed st Total Plays Allowed Total Offense Yards Allow | ### ################################## | (1988 - 1:0, man t State 9/ (1 (1909 - 5: (1988 - 1: (1988 - 1: (1988 - 1: (1972 - 1: (1972 - 1: (1972 - 1: (1972 - 1: (1974 - 1) (1954 - 1) (1954 - 1) | games) ny times 17/2011 9 games) 9 games) 1 games) 0/24/92 9 games) 0/14/39 0 games) 0/14/39 0 games) 0/15/88 | Most Rushing Touchdowns Allowed Season |
| 1. 2. 3. 4. 5. 6. 7. 8. 9. 10. ANN Year 1948 1949 1950 1951 1952 1953 1954 1955 1956 1966 1967 1968 1969 1961 1962 1963 1964 1965 1966 1967 1968 1969 | Sean Snyder, 1991-92 Tim Reyer, 2004-07 Doug Dusenbury, 1962-64 Bob Coble, 1966-68 Ryan Doerr, 2009-10. Jared Brite, 2000-03 Ryan Doerr, 2009-11 Troy Faunce, 1985-86 Scott Fulhage, 1981-84 NUAL LEADERS Player Harold Bryan Galen Christiansen Ross Estes George Carter Bill Keeler Bernie Dudley Corky Taylor Bob Whitehead Kenny Nesmith Keith Wilson Terry Lee John Solmes John Drew Bob Ballard Doug Dusenbury Doug Dusenbury Bob Coble | | 7,211 5,800 9,295 5,228 8,770 3,920 3,710 8,334 6,226 10,254 YDS 1,858 1,216 2,539 575 736 1,358 1,258 970 1,300 890 1,196 2,646 2,646 2,947 2,920 2,927 2,920 2,927 2,920 2,927 2,920 2,927 2,920 2,927 2, | 43.18 42.96 42.20 42.16 41.96 41.30 41.22 41.05 40.69 40.49 40 | Most Game . Season Fewe Game . Season Most Season Fewe Season Most Game . Season Most Game . Season Fewe Game . Season Fewe Game . Season Fewe Game . Season Fewe Game . Season | Points Allowed st Points Allowed Points Allowed Per Game st Points Allowed Per Ga Total Plays Allowed st Total Offense Yards Allow st Total Offense Yards Allow | ### ################################## | (1988 - 1), man, man | games) ny times 17/2011 9 games) 9 games) 1 games) 0 games) 0 games) 0/24/92 6 games) 0/14/39 1 games) 0/15/88 2 games) | Most Rushing Touchdowns Allowed Season |
| 1. 2. 3. 4. 5. 6. 7. 8. 9. 10. ANN Year 1948 1949 1950 1951 1955 1956 1966 1967 1968 1969 1970 | Sean Snyder, 1991-92 Tim Reyer, 2004-07 Doug Dusenbury, 1962-64 Bob Coble, 1966-68 Ryan Doerr, 2009-10 Jared Brite, 2000-03 Ryan Doerr, 2009-11 Troy Faunce, 1985-86 Scott Fulhage, 1981-84 NUAL LEADERS Player Harold Bryan Galen Christiansen Ross Estes George Carter Bill Keeler Bernie Dudley Corky Taylor Bob Whitehead Kenny Nesmith Keith Wilson Terry Lee John Solmes John Drew Bob Ballard Doug Dusenbury Doug Dusenbury Bob Ballard Bob Coble | | 7,211 5,800 9,295 5,228 8,770 3,710 8,334 6,226 10,254 YDS 1,858 1,216 2,539 2,686 1,549 575 736 1,358 1,286 2,005 2 | 43.18 42.90 42.16 41.96 41.30 41.22 41.05 40.49 40 | Most Game . Season Most Season Most Season Fewe Season Most Game . Season Fewe Season Fewe Game . Season Fewe Game . Season | Points Allowed st Points Allowed Points Allowed Per Game st Points Allowed Per Ga Total Plays Allowed st Total Plays Allowed Total Offense Yards Allowed | ### ################################## | (1988 - 1)0, man0, | games) ny times 17/2011 9 games) 9 games) 1 games) 0 games) 0 games) 0 games) 0 games) 0/14/39 0 games) 0/15/88 2 games) 0/31/98 | Most Rushing Touchdowns Allowed Season |
| 1. 2. 3. 4. 5. 6. 7. 8. 9. 10. AN Year 1948 1950 1951 1952 1953 1954 1955 1956 1967 1968 1969 1961 1962 1963 1964 1965 1966 1967 1968 1969 1970 1971 | Sean Snyder, 1991-92 Tim Reyer, 2004-07 Doug Dusenbury, 1962-64 Bob Coble, 1966-68 Ryan Doerr, 2009-10. Jared Brite, 2000-03 Ryan Doerr, 2009-11 Troy Faunce, 1985-86 Scott Fulhage, 1981-84. NUAL LEADERS Player Harold Bryan Galen Christiansen Ross Estes George Carter Bill Keeler Bernie Dudley. Corky Taylor Bob Whitehead Kenny Nesmith Keith Wilson Terry Lee John Solmes John Drew Bob Ballard Doug Dusenbury Doug Dusenbury Bob Ballard Bob Coble Bob Randt | ### 167 ### 135 ### 220 ### 220 ### 295 ### 990 ### 254 ### 254 ### 355 ### 666 ### 669 ### 270 ### 288 ### 384 ### 288 ### 384 ### 288 ### 386 ### | 7,211 5,800 9,295 5,228 8,770 3,920 3,710 8,334 6,226 10,254 YUSS 1,858 1,216 2,539 2,686 1,549 575 736 1,358 1,286 970 1,300 8,196 1,962 2,005 2,165 2,646 2,646 2,647 2,920 2,599 3,251 2,223 3,251 2,223 2,259 3,251 2,223 | 43.18 42.96 42.16 41.30 41.22 41.05 40.69 40.49 40 | Most Game . Season Fewe Game . Season Most Season Fewe Season Most Game . Season Fewe Game . Season Fewe Game . Season Fewe Game . Season | Points Allowed st Points Allowed Points Allowed Per Game st Points Allowed Per Ga Total Plays Allowed st Total Plays Allowed Total Offense Yards Allowed st Total Offense Yards Allowed | ### ################################## | (1988 - 1)0, man tt State 9/ (1 (1909 - 5) (2002 - 1) (1988 - 1) (1953 - 1) (1953 - 1) (2003 - 1) (1954 - 1) (1954 - 1) (1955 - 1) (1954 - 1) (1955 - 1) | ny times 17/2011 | Most Rushing Touchdowns Allowed Season |
| 1. 2. 3. 4. 5. 6. 7. 8. 9. 10. ANN Year 1948 1949 1950 1951 1952 1953 1954 1955 1956 1966 1967 1968 1969 1970 | Sean Snyder, 1991-92 Tim Reyer, 2004-07 Doug Dusenbury, 1962-64 Bob Coble, 1966-68 Ryan Doerr, 2009-10 Jared Brite, 2000-03 Ryan Doerr, 2009-11 Troy Faunce, 1985-86 Scott Fulhage, 1981-84 NUAL LEADERS Player Harold Bryan Galen Christiansen Ross Estes George Carter Bill Keeler Bernie Dudley Corky Taylor Bob Whitehead Kenny Nesmith Keith Wilson Terry Lee John Solmes John Drew Bob Ballard Doug Dusenbury Doug Dusenbury Bob Ballard Bob Coble | ### 167 ### 135 ### 220 ### 220 ### 209 ### 203 ### 254 ### 255 ### 256 ### | 7,211 5,800 9,295 5,228 8,770 3,920 3,710 8,334 6,226 10,254 YDS 1,858 1,216 1,549 575 736 1,358 1,286 970 1,300 890 1,196 2,005 2,165 2,646 2,927 2,920 2,599 3,251 2,223 1,574 | 43.18 42.90 42.16 41.96 41.30 41.22 41.05 40.49 40 | Most Game . Season Fewe Game . Season Most Season Fewe Season Most Game . Season Fewe Game . Season Fewe Game . Season Fewe Game . Season | Points Allowed st Points Allowed Points Allowed Per Game st Points Allowed Per Ga Total Plays Allowed st Total Plays Allowed Total Offense Yards Allowed | ### ################################## | (1988 - 1)0, man tt State 9/ (1 (1909 - 5) (2002 - 1) (1988 - 1) (1953 - 1) (1953 - 1) (2003 - 1) (1954 - 1) (1954 - 1) (1955 - 1) (1954 - 1) (1955 - 1) | ny times 17/2011 | Most Rushing Touchdowns Allowed Season |

2012 BIG 12 CHAMPIONS



| Fewest Passing Completions Allowed | Team Defense Single-Season Lows | TOTAL TACKLES | |
|---|--|---|--|
| Game | Points Per Game Rushing Yards Per Game 1. 1953 | | |
| Season .66 (1953 - 10 games) .75 (1980 - 11 games) | 1. 1953 | Season | |
| | 2. 2002 | Rk Player, Year | UT AT TO |
| Most Dossing Vords Allowed | 4. 1999 | 1. Josh Buhl, 2003 | |
| Most Passing Yards Allowed | 5. 1998 | 2. Gary Spani, 1977 | |
| Game | 6. 1994 | Danny Lankas, 1967 | |
| Season | 7. 199714.5 7. 1999111.0 | 4. Danny Lankas, 1966 | |
| | 8. 1982 | 5. Matt Wallerstedt, 1987 | |
| | 9. 1954 | 6. Gary Spani, 1975 | |
| | 10. 199615.6 10. 2012126.8 | 7. Gary Spani, 1976 | |
| 2,814 (2009 - 12 games) | 10. 1990120.0 | 8. Dan Ruzich, 1982 | |
| 2,786 (2010 - 13 games) | Total Offense Per Game Passing Yards Per Game | 9. Brooks Barta, 1992 | |
| | 1. 1999 | William Fisher, 1978 | |
| Fewest Passing Yards Allowed | 2. 1954 | 11. Barton Hundley, 1985 | |
| Game | 3. 2002249.0 3. 1976 | 12. Josh Buhl, 2002 | |
| Season | 4. 1995250.8 4. 1975121.9 | Kirby Hocutt, 1993 | |
| | | 14. Brent Venables, 1992 | |
| 1,000 (1300 - 11 gailles) | | 15. Barton Hundley, 1984 | |
| Mart Danding Varila Allania I Dan Garia | | 16. Dan Ruzich, 1981 | |
| Most Passing Yards Allowed Per Game | 7. 1955 | 17. Tim Cole, 1979 | 61 68 129 |
| Season | 8. 1998 | 18. Jaime Mendez, 1993 | 69 58 12 |
| • | 9. 2000270.5 9. 1974 | 19. Carl Pennington, 1975 | 40 78 118 |
| Fewest Passing Yards Allowed Per Game | 10. 1958280.7 10. 1997 | 20. Theopilis Bryant, 1976 | 44 73 113 |
| | | | |
| Season | INDIVIDUAL DECODDO | Season By Class | |
| M . D . T . L | INDIVIDUAL RECORDS | - | |
| Most Passing Touchdowns Allowed | | Senior | _ |
| Season | Most Total Tackles | Rk Player, Year | Tota |
| | Game | 1. Josh Buhl, 2003 | |
| | Season | 2. Gary Spani, 1977 | |
| | 178, Gary Spani (1977 - 11 games) | Danny Lankas, 1967 | |
| | | 4. Matt Wallerstedt, 1987 | |
| Fowart Dassing Toughdowns Allowed | | 5. Dan Ruzich, 1982 | 150 |
| Fewest Passing Touchdowns Allowed | Career 543, Gary Spani (1974-77) | | |
| Season | Mark Barrelated Toolder | Junior | |
| | Most Unassisted Tackles | Rk Player, Year | Tota |
| | Season | 1. Danny Lankas, 1966 | 17 |
| | | 2. Gary Spani, 1976 | 15 |
| Fewest Total Offense Yards Allowed | Career251, Mark Simoneau (1996-99) | | |
| | Carcol | 3. Josh Buhl, 2002 | 13 |
| Rk Game Yds | | Kirby Hocutt, 1993 | 13 |
| | | | 13 |
| 1. vs. Kansas, 10/31/9844 | Most Assisted Tackles | Kirby Hocutt, 1993 | 13 |
| 1. vs. Kansas, 10/31/9844 2. vs. Ball State, 9/16/200051 | Most Assisted Tackles Season | Kirby Hocutt, 1993 | 13 |
| 1. vs. Kansas, 10/31/98 .44 2. vs. Ball State, 9/16/2000 .51 3. vs. Bowling Green, 9/27/97 .56 | Most Assisted Tackles | Kirby Hocutt, 1993 5. Barton Hundley, 1984 | 13 |
| 1. vs. Kansas, 10/31/98 .44 2. vs. Ball State, 9/16/2000 .51 3. vs. Bowling Green, 9/27/97 .56 4. vs. lowa State, 10/18/69 .67 | Most Assisted Tackles Season | Kirby Hocutt, 1993 | |
| 1. vs. Kansas, 10/31/98 .44 2. vs. Ball State, 9/16/2000 .51 3. vs. Bowling Green, 9/27/97 .56 4. vs. lowa State, 10/18/69 .67 5. vs. Temple, 9/11/99 .82 | Most Assisted Tackles Season | Kirby Hocutt, 1993 | 13: 13: Tota |
| 1. vs. Kansas, 10/31/98 .44 2. vs. Ball State, 9/16/2000 .51 3. vs. Bowling Green, 9/27/97 .56 4. vs. Iowa State, 10/18/69 .67 5. vs. Temple, 9/11/99 .82 6. vs. Northern Illinois, 9/30/95 .84 | Most Assisted Tackles 110, Gary Spani (1977) Season 343, Gary Spani (1974-77) Most Tackles For Loss 28, Reggie Singletary (1981) | Kirby Hocutt, 1993 | 13: 13: Tota 15: 10: |
| 1. vs. Kansas, 10/31/98 | Most Assisted Tackles Season | Kirby Hocutt, 1993 | 13: 13: 13: 15: 15: 10: 10: 10: 10: 10: 10: 10: 10: 10: 10 |
| 1. vs. Kansas, 10/31/98 | Most Assisted Tackles 110, Gary Spani (1977) Season 343, Gary Spani (1974-77) Most Tackles For Loss 28, Reggie Singletary (1981) | Kirby Hocutt, 1993 | 13: 13: 13: 15: 10: 10: 10: 10: 10: 10: 10: 10: 10: 10 |
| 1. vs. Kansas, 10/31/98 44 2. vs. Ball State, 9/16/2000 51 3. vs. Bowling Green, 9/27/97 56 4. vs. Iowa State, 10/18/69 67 5. vs. Temple, 9/11/99 82 6. vs. Northern Illinois, 9/30/95 84 7. vs. Indiana State, 9/5/98 87 8. vs. Texas A&M, 10/18/97 90 9. vs. Kentucky, 9/19/70 107 | Most Assisted Tackles | Kirby Hocutt, 1993 | 13: 13: 13: 15: 10: 10: 10: 10: 10: 10: 10: 10: 10: 10 |
| 1. vs. Kansas, 10/31/98 | Most Assisted Tackles Season | Kirby Hocutt, 1993 | 13: 13: 13: 15: 10: 10: 10: 10: 10: 10: 10: 10: 10: 10 |
| 1. vs. Kansas, 10/31/98 44 2. vs. Ball State, 9/16/2000 51 3. vs. Bowling Green, 9/27/97 56 4. vs. Iowa State, 10/18/69 67 5. vs. Temple, 9/11/99 82 6. vs. Northern Illinois, 9/30/95 84 7. vs. Indiana State, 9/5/98 87 8. vs. Texas A&M, 10/18/97 90 9. vs. Kentucky, 9/19/70 107 vs. Tennessee Tech, 9/26/2009 107 | Most Assisted Tackles | Kirby Hocutt, 1993 | 13: Tota 15: 10: 10: 10: 10: 10: 10: 10: |
| 1. vs. Kansas, 10/31/98 44 2. vs. Ball State, 9/16/2000 51 3. vs. Bowling Green, 9/27/97 56 4. vs. Iowa State, 10/18/69 67 5. vs. Temple, 9/11/99 82 6. vs. Northern Illinois, 9/30/95 84 7. vs. Indiana State, 9/5/98 87 8. vs. Texas A&M, 10/18/97 90 9. vs. Kentucky, 9/19/70 107 | Most Assisted Tackles | Kirby Hocutt, 1993 | 13: Tota 15: 10: 10: 10: 10: 10: 10: 10: |
| 1. vs. Kansas, 10/31/98 44 2. vs. Ball State, 9/16/2000 51 3. vs. Bowling Green, 9/27/97 56 4. vs. Iowa State, 10/18/69 67 5. vs. Temple, 9/11/99 82 6. vs. Northern Illinois, 9/30/95 84 7. vs. Indiana State, 9/5/98 87 8. vs. Texas A&M, 10/18/97 90 9. vs. Kentucky, 9/19/70 107 vs. Tennessee Tech, 9/26/2009 107 | Most Assisted Tackles | Kirby Hocutt, 1993 | 13: Tota 15: 10: 10: 10: 10: 10: 10: 10: |
| 1. vs. Kansas, 10/31/98 44 2. vs. Ball State, 9/16/2000 51 3. vs. Bowling Green, 9/27/97 56 4. vs. Iowa State, 10/18/69 67 5. vs. Temple, 9/11/99 82 6. vs. Northern Illinois, 9/30/95 84 7. vs. Indiana State, 9/5/98 87 8. vs. Texas A&M, 10/18/97 90 9. vs. Kentucky, 9/19/70 107 vs. Tennessee Tech, 9/26/2009 107 | Most Assisted Tackles | Kirby Hocutt, 1993 | 13: Tota 15: 10: 10: 10: 10: 10: 10: 10: |
| 1. vs. Kansas, 10/31/98 .44 2. vs. Ball State, 9/16/2000 .51 3. vs. Bowling Green, 9/27/97 .56 4. vs. Iowa State, 10/18/69 .67 5. vs. Femple, 9/11/99 .82 6. vs. Northern Illinois, 9/30/95 .84 7. vs. Indiana State, 9/5/98 .87 8. vs. Texas A&M, 10/18/97 .90 9. vs. Kentucky, 9/19/70 .107 vs. Tennessee Tech, 9/26/2009 .107 Fewest Rushing Yards Allowed Rk Game Yds | Most Assisted Tackles Season | Kirby Hocutt, 1993 5. Barton Hundley, 1984 Sophomore Rk Player, Year 1. Gary Spani, 1975 2. Reggie Singletary, 1981 3. James Walker, 1978 4. Brooks Barta, 1990 5. Oscar Gibson, 1968 Freshman Rk Player, Year 1. Mark Simoneau, 1996 2. Brooks Barta, 1989 3. Theopilis Bryant, 1973 | Tota 13: Tota 15: 10: 10: 10: 10: 11: 88 88 |
| 1. vs. Kansas, 10/31/98 .44 2. vs. Ball State, 9/16/2000 .51 3. vs. Bowling Green, 9/27/97 .56 4. vs. lowa State, 10/18/69 .67 5. vs. Temple, 9/11/99 .82 6. vs. Northern Illinois, 9/30/95 .84 7. vs. Indiana State, 9/5/98 .87 8. vs. Texas A&M, 10/18/97 .90 9. vs. Kentucky, 9/19/70 .107 vs. Tennessee Tech, 9/26/2009 .107 Fewest Rushing Yards Allowed Rk Game Yds 1. at Baylor, 10/26/2002 37 | Most Assisted Tackles | Kirby Hocutt, 1993 | Tota 13: Tota 15: 10: 10: 10: 10: 10: 10: 7 tota 8. 8. 8. |
| 1. vs. Kansas, 10/31/98 .44 2. vs. Ball State, 9/16/2000 .51 3. vs. Bowling Green, 9/27/97 .56 4. vs. lowa State, 10/18/69 .67 5. vs. Temple, 9/11/99 .82 6. vs. Northern Illinois, 9/30/95 .84 7. vs. Indiana State, 9/5/98 .87 8. vs. Texas A&M, 10/18/97 .90 9. vs. Kentucky, 9/19/70 .107 vs. Tennessee Tech, 9/26/2009 .107 Fewest Rushing Yards Allowed Rk Game Yds 1. at Baylor, 10/26/2002 37 2. vs. Texas A&M, 10/18/97 35 | Most Assisted Tackles Season | Kirby Hocutt, 1993 5. Barton Hundley, 1984 Sophomore Rk Player, Year 1. Gary Spani, 1975 2. Reggie Singletary, 1981 3. James Walker, 1978 4. Brooks Barta, 1990 5. Oscar Gibson, 1968 Freshman Rk Player, Year 1. Mark Simoneau, 1996 2. Brooks Barta, 1989 3. Theopilis Bryant, 1973 | Tota 13: Tota 15: 10: 10: 10: 10: 10: 10: 7 tota 8. 8. 8. |
| 1. vs. Kansas, 10/31/98 .44 2. vs. Ball State, 9/16/2000 .51 3. vs. Bowling Green, 9/27/97 .56 4. vs. lowa State, 10/18/69 .67 5. vs. Temple, 9/11/99 .82 6. vs. Northern Illinois, 9/30/95 .84 7. vs. Indiana State, 9/5/98 .87 8. vs. Texas A&M, 10/18/97 .90 9. vs. Kentucky, 9/19/70 .107 vs. Tennessee Tech, 9/26/2009 .107 Fewest Rushing Yards Allowed Rk Game Yds 1. at Baylor, 10/26/2002 .37 2. vs. Ievasa A&M, 10/18/97 .35 3. vs. Tennessee Tech, 9/26/2009 .19 | Most Assisted Tackles Season | Kirby Hocutt, 1993 | Tota 13: Tota 15: 10: 10: 10: 10: 10: 10: 7 tota 8. 8. 8. |
| 1. vs. Kansas, 10/31/98 | Most Assisted Tackles Season | Kirby Hocutt, 1993 | Tota 13: Tota 15: 10: 10: 10: 10: 10: 10: 7 tota 8. 8. 8. |
| 1. vs. Kansas, 10/31/98 | Most Assisted Tackles Season | Kirby Hocutt, 1993 | Tota 13: Tota 15: 10: 10: 10: 10: Tota 7: Tota 7: UT AT T0' |
| 1. vs. Kansas, 10/31/98 | Most Assisted Tackles Season | Kirby Hocutt, 1993 | Tota 13: Tota 15: 10: 10: 10: 10: Tota 7: Tota 7: UT AT T0' |
| 1. vs. Kansas, 10/31/98 | Most Assisted Tackles Season | Kirby Hocutt, 1993 | Tota 13: Tota 15: 10: 10: 10: 10: 10: 10: 10: |
| 1. vs. Kansas, 10/31/98 | Most Assisted Tackles Season | Kirby Hocutt, 1993 | Tota 13: Tota 15: 10: 10: 10: 10: 10: 10: 10: |
| 1. vs. Kansas, 10/31/98 | Most Assisted Tackles Season | Kirby Hocutt, 1993 | Tota 13: Tota 16: 10: 10: 10: 10: 10: 10: 10: |
| 1. vs. Kansas, 10/31/98 | Most Assisted Tackles Season | Kirby Hocutt, 1993 | Tota Tota 10: 10: 10: 10: 10: 10: 10: 10 |
| 1. vs. Kansas, 10/31/98 | Most Assisted Tackles Season | Kirby Hocutt, 1993 5. Barton Hundley, 1984 Sophomore Rk Player, Year 1. Gary Spani, 1975 2. Reggie Singletary, 1981 3. James Walker, 1978 4. Brooks Barta, 1990 5. Oscar Gibson, 1968 Freshman Rk Player, Year 1. Mark Simoneau, 1996 2. Brooks Barta, 1989 3. Theopilis Bryant, 1973 4. Brad Lambert, 1984 5. William Price, 1988 Career Rk Player, Years 1. Gary Spani, 1974-77 2. Brooks Barta, 1989-92 3. Mark Simoneau, 1996-99 4. Josh Buhl, 2000-03 | Tota Tota 10: 10: 10: 10: 10: 10: 10: 10 |
| 1. vs. Kansas, 10/31/98 | Most Assisted Tackles Season | Kirby Hocutt, 1993 5. Barton Hundley, 1984 Sophomore Rk Player, Year 1. Gary Spani, 1975 2. Reggie Singletary, 1981 3. James Walker, 1978 4. Brooks Barta, 1990 5. Oscar Gibson, 1968 Freshman Rk Player, Year 1. Mark Simoneau, 1996 2. Brooks Barta, 1989 3. Theopilis Bryant, 1973 4. Brad Lambert, 1984 5. William Price, 1988 Career Rk Player, Years 1. Gary Spani, 1974-77 2. Brooks Barta, 1989-92 3. Mark Simoneau, 1996-99 4. Josh Buhl, 2000-03 5. Theopilis Bryant, 1973-76 6. Danny Lankas, 1965-67 | Tota 13: 13: 13: Tota 15: 10: 10: 10: 10: 10: 10: 20: 343 54: 155 214 43: 2247 151 39: 150 231 38: 144 219 36: |
| 1. vs. Kansas, 10/31/98 | Most Assisted Tackles Season | Kirby Hocutt, 1993 5. Barton Hundley, 1984 Sophomore Rk Player, Year 1. Gary Spani, 1975 2. Reggie Singletary, 1981 3. James Walker, 1978 4. Brooks Barta, 1990 5. Oscar Gibson, 1968 Freshman Rk Player, Year 1. Mark Simoneau, 1996 2. Brooks Barta, 1989 3. Theopilis Bryant, 1973 4. Brad Lambert, 1984 5. William Price, 1988 Career Rk Player, Years 1. Gary Spani, 1974-77 2. Brooks Barta, 1989-92 3. Mark Simoneau, 1996-99 4. Josh Buhl, 2000-03 5. Theopilis Bryant, 1973-76 | Tota 13: Tota 15: 10: 10: 10: 10: 10: 10: 20: 343 343 354: 251 149 40(247 151 39(247 151 247 247 247 247 247 247 247 247 247 247 |
| 1. vs. Kansas, 10/31/98 | Most Assisted Tackles Season | Kirby Hocutt, 1993 5. Barton Hundley, 1984 Sophomore Rk Player, Year 1. Gary Spani, 1975 2. Reggie Singletary, 1981 3. James Walker, 1978 4. Brooks Barta, 1990 5. Oscar Gibson, 1968 Freshman Rk Player, Year 1. Mark Simoneau, 1996 2. Brooks Barta, 1989 3. Theopilis Bryant, 1973 4. Brad Lambert, 1984 5. William Price, 1988 Career Rk Player, Years 1. Gary Spani, 1974-77 2. Brooks Barta, 1989-92 3. Mark Simoneau, 1996-99 4. Josh Buhl, 2000-03 5. Theopilis Bryant, 1973-76 6. Danny Lankas, 1965-67 7. Dan Ruzich, 1979-82 8. Carl Pennington, 1973-76 | Tota 13: Tota 15: 10: 10: 10: 10: 10: 10: 10: |
| 1. vs. Kansas, 10/31/98 | Most Assisted Tackles Season | Kirby Hocutt, 1993 5. Barton Hundley, 1984 Sophomore Rk Player, Year 1. Gary Spani, 1975 2. Reggie Singletary, 1981 3. James Walker, 1978 4. Brooks Barta, 1990 5. Oscar Gibson, 1968 Freshman Rk Player, Year 1. Mark Simoneau, 1996 2. Brooks Barta, 1989 3. Theopilis Bryant, 1973 4. Brad Lambert, 1984 5. William Price, 1988 Career Rk Player, Years 1. Gary Spani, 1974-77 2. Brooks Barta, 1989-92 3. Mark Simoneau, 1996-99 4. Josh Buhl, 2000-03 5. Theopilis Bryant, 1973-76 6. Danny Lankas, 1965-67 7. Dan Ruzich, 1979-82 8. Carl Pennington, 1973-76 9. Matt Wallerstedt, 1984-87 | Tota 13: Tota 16: 10: 10: 10: 10: 10: 10: 10: |
| 1. vs. Kansas, 10/31/98 | Most Assisted Tackles Season | Kirby Hocutt, 1993 5. Barton Hundley, 1984 Sophomore Rk Player, Year 1. Gary Spani, 1975 2. Reggie Singletary, 1981 3. James Walker, 1978 4. Brooks Barta, 1990 5. Oscar Gibson, 1968 Freshman Rk Player, Year 1. Mark Simoneau, 1996 2. Brooks Barta, 1989 3. Theopilis Bryant, 1973 4. Brad Lambert, 1984 5. William Price, 1988 Career Rk Player, Years 1. Gary Spani, 1974-77 2. Brooks Barta, 1989-92 3. Mark Simoneau, 1996-99 4. Josh Buhl, 2000-03 5. Theopilis Bryant, 1973-76 6. Danny Lankas, 1965-67 7. Dan Ruzich, 1979-82 8. Carl Pennington, 1973-76 9. Matt Wallerstedt, 1984-87 10. Barton Hundley, 1981-85 | Tota Tota 10: 10: 10: 10: 10: 10: 10: 10 |
| 1. vs. Kansas, 10/31/98 | Most Assisted Tackles Season | Kirby Hocutt, 1993 5. Barton Hundley, 1984 Sophomore Rk Player, Year 1. Gary Spani, 1975 2. Reggie Singletary, 1981 3. James Walker, 1978 4. Brooks Barta, 1990 5. Oscar Gibson, 1968 Freshman Rk Player, Year 1. Mark Simoneau, 1996 2. Brooks Barta, 1989 3. Theopilis Bryant, 1973 4. Brad Lambert, 1984 5. William Price, 1988 Career Rk Player, Years 1. Gary Spani, 1974-77 2. Brooks Barta, 1989-92 3. Mark Simoneau, 1996-99 4. Josh Buhl, 2000-03 5. Theopilis Bryant, 1973-76 6. Danny Lankas, 1965-67 7. Dan Ruzich, 1979-82 8. Carl Pennington, 1973-76 9. Matt Wallerstedt, 1984-87 10. Barton Hundley, 1981-85 11. Jaime Mendez, 1990-93 | Tota Tota 15: 10: 10: 10: 10: 10: 10: 10: |
| 1. vs. Kansas, 10/31/98 | Most Assisted Tackles Season | Kirby Hocutt, 1993 5. Barton Hundley, 1984 Sophomore Rk Player, Year 1. Gary Spani, 1975 2. Reggie Singletary, 1981 3. James Walker, 1978 4. Brooks Barta, 1990 5. Oscar Gibson, 1968 Freshman Rk Player, Year 1. Mark Simoneau, 1996 2. Brooks Barta, 1989 3. Theopilis Bryant, 1973 4. Brad Lambert, 1984 5. William Price, 1988 Career Rk Player, Years 1. Gary Spani, 1974-77 2. Brooks Barta, 1989-92 3. Mark Simoneau, 1996-99 4. Josh Buhl, 2000-03 5. Theopilis Bryant, 1973-76 6. Danny Lankas, 1965-67 7. Dan Ruzich, 1979-82 8. Carl Pennington, 1973-76 9. Matt Wallerstedt, 1984-87 10. Barton Hundley, 1981-85 11. Jaime Mendez, 1990-93 12. Jarrod Cooper, 1997-2000 | Tota 13: Tota 15: 10: 10: 10: 10: 10: 10: 10: |
| 1. vs. Kansas, 10/31/98 | Most Assisted Tackles Season | Kirby Hocutt, 1993 5. Barton Hundley, 1984 Sophomore Rk Player, Year 1. Gary Spani, 1975 2. Reggie Singletary, 1981 3. James Walker, 1978 4. Brooks Barta, 1990 5. Oscar Gibson, 1968 Freshman Rk Player, Year 1. Mark Simoneau, 1996 2. Brooks Barta, 1989 3. Theopilis Bryant, 1973 4. Brad Lambert, 1984 5. William Price, 1988 Career Rk Player, Years 1. Gary Spani, 1974-77 2. Brooks Barta, 1989-92 3. Mark Simoneau, 1996-99 4. Josh Buhl, 2000-03 5. Theopilis Bryant, 1973-76 6. Danny Lankas, 1965-67 7. Dan Ruzich, 1979-82 8. Carl Pennington, 1973-76. 9. Matt Walterstedt, 1984-87 10. Barton Hundley, 1981-85 11. Jairme Mendez, 1990-93 12. Jarrod Cooper, 1997-2000 13. Chris Patterson, 1989-92 | Tota 13: Tota 15: 10: 10: 10: 10: 10: 10: 10: |
| 1. vs. Kansas, 10/31/98 | Most Assisted Tackles Season | Kirby Hocutt, 1993 5. Barton Hundley, 1984 Sophomore Rk Player, Year 1. Gary Spani, 1975 2. Reggie Singletary, 1981 3. James Walker, 1978 4. Brooks Barta, 1990 5. Oscar Gibson, 1968 Freshman Rk Player, Year 1. Mark Simoneau, 1996 2. Brooks Barta, 1989 3. Theopilis Bryant, 1973 4. Brad Lambert, 1984 5. William Price, 1988 Career Rk Player, Years 1. Gary Spani, 1974-77 2. Brooks Barta, 1989-92 3. Mark Simoneau, 1996-99 4. Josh Buhl, 2000-03 5. Theopilis Bryant, 1973-76 6. Danny Lankas, 1965-67 7. Dan Ruzich, 1979-82 8. Carl Pennington, 1973-76 9. Matt Wallerstedt, 1984-87 10. Barton Hundley, 1981-85 11. Jaime Mendez, 1990-93 12. Jarrod Cooper, 1997-2000 13. Chris Patterson, 1988-92 14. James Walker, 1978-80 | Tota Tota 10: 10: 10: 10: 10: 10: 10: 10 |
| 1. vs. Kansas, 10/31/98 | Most Assisted Tackles Season | Kirby Hocutt, 1993 5. Barton Hundley, 1984 Sophomore Rk Player, Year 1. Gary Spani, 1975 2. Reggie Singletary, 1981 3. James Walker, 1978 4. Brooks Barta, 1990 5. Oscar Gibson, 1968 Freshman Rk Player, Year 1. Mark Simoneau, 1996 2. Brooks Barta, 1989 3. Theopilis Bryant, 1973 4. Brad Lambert, 1984 5. William Price, 1988 Career Rk Player, Years 1. Gary Spani, 1974-77 2. Brooks Barta, 1989-92 3. Mark Simoneau, 1996-99 4. Josh Buhl, 2000-03 5. Theopilis Bryant, 1973-76 6. Danny Lankas, 1965-67 7. Dan Ruzich, 1979-82 8. Carl Pennington, 1973-76 9. Matt Wallerstedt, 1984-87 10. Barton Hundley, 1981-85 11. Jaime Mendez, 1990-93 12. Jarrod Cooper, 1997-2000 13. Chris Patterson, 1989-92 14. James Walker, 1978-80 15. Reggie Singletary, 1981-83 | Tota Tota 13: Tota 16: 10: 10: 10: 10: 10: 10: 10: |
| 1. vs. Kansas, 10/31/98 | Most Assisted Tackles Season | Kirby Hocutt, 1993 5. Barton Hundley, 1984 Sophomore Rk Player, Year 1. Gary Spani, 1975 2. Reggie Singletary, 1981 3. James Walker, 1978 4. Brooks Barta, 1990 5. Oscar Gibson, 1968 Freshman Rk Player, Year 1. Mark Simoneau, 1996 2. Brooks Barta, 1989 3. Theopilis Bryant, 1973 4. Brad Lambert, 1984 5. William Price, 1988 Career Rk Player, Years 1. Gary Spani, 1974-77 2. Brooks Barta, 1989-92 3. Mark Simoneau, 1996-99 4. Josh Buhl, 2000-03 5. Theopilis Bryant, 1973-76 6. Danny Lankas, 1965-67 7. Dan Ruzich, 1979-82 8. Carl Pennington, 1973-76 9. Matt Wallerstedt, 1984-87 10. Barton Hundley, 1981-85 11. Jaime Mendez, 1990-93 12. Jarrod Cooper, 1997-2000 13. Chris Patterson, 1989-92 14. James Walker, 1978-80 15. Reggie Singletary, 1981-83 16. Mike Kolich, 1968-70 | Tota Tota 10: 10: 10: 10: 10: 10: 10: 10 |
| 1. vs. Kansas, 10/31/98 | Most Assisted Tackles Season | Kirby Hocutt, 1993 5. Barton Hundley, 1984 Sophomore Rk Player, Year 1. Gary Spani, 1975 2. Reggie Singletary, 1981 3. James Walker, 1978 4. Brooks Barta, 1990 5. Oscar Gibson, 1968 Freshman Rk Player, Year 1. Mark Simoneau, 1996 2. Brooks Barta, 1989 3. Theopilis Bryant, 1973 4. Brad Lambert, 1984 5. William Price, 1988 Career Rk Player, Years 1. Gary Spani, 1974-77 2. Brooks Barta, 1989-92 3. Mark Simoneau, 1996-99 4. Josh Buhl, 2000-03 5. Theopilis Bryant, 1973-76 6. Danny Lankas, 1965-67 7. Dan Ruzich, 1979-82 8. Carl Pennington, 1973-76. 9. Matt Wallerstedt, 1984-87 10. Barton Hundley, 1981-85 11. Jaime Mendez, 1990-93 12. Jarrod Cooper, 1997-2000 13. Chris Patterson, 1989-92 14. James Walker, 1978-80 15. Reggie Singletary, 1981-83 16. Mike Kolich, 1968-70 17. Brandon Archer, 2003-06 | Tota 13: Tota 15: 10: 10: 10: 10: 10: 10: 10: |
| 1. vs. Kansas, 10/31/98 | Most Assisted Tackles Season | Kirby Hocutt, 1993 5. Barton Hundley, 1984 Sophomore Rk Player, Year 1. Gary Spani, 1975 2. Reggie Singletary, 1981 3. James Walker, 1978 4. Brooks Barta, 1990 5. Oscar Gibson, 1968 Freshman Rk Player, Year 1. Mark Simoneau, 1996 2. Brooks Barta, 1989 3. Theopilis Bryant, 1973 4. Brad Lambert, 1984 5. William Price, 1988 Career Rk Player, Years 1. Gary Spani, 1974-77 2. Brooks Barta, 1989-92 3. Mark Simoneau, 1996-99 4. Josh Buhl, 2000-03 5. Theopilis Bryant, 1973-76 6. Danny Lankas, 1965-67 7. Dan Ruzich, 1979-82 8. Carl Pennington, 1973-76 9. Matt Wallerstedt, 1984-87 10. Barton Hundley, 1981-85 11. Jaime Mendez, 1990-93 12. Jarrod Cooper, 1997-2000 13. Chris Patterson, 1989-92 14. James Walker, 1978-80 15. Reggie Singletary, 1981-83 16. Mike Kolich, 1968-70 17. Brandon Archer, 2003-06 DeShawn Fogle, 1993-96 | Tota 13: Tota 15: 10: 10: 10: 10: 10: 10: 10: |
| 1. vs. Kansas, 10/31/98 | Most Assisted Tackles Season | Kirby Hocutt, 1993 5. Barton Hundley, 1984 Sophomore Rk Player, Year 1. Gary Spani, 1975 2. Reggie Singletary, 1981 3. James Walker, 1978 4. Brooks Barta, 1990 5. Oscar Gibson, 1968 Freshman Rk Player, Year 1. Mark Simoneau, 1996 2. Brooks Barta, 1989 3. Theopilis Bryant, 1973 4. Brad Lambert, 1984 5. William Price, 1988 Career Rk Player, Years 1. Gary Spani, 1974-77 2. Brooks Barta, 1989-92 3. Mark Simoneau, 1996-99 4. Josh Buhl, 2000-03 5. Theopilis Bryant, 1973-76 Danny Lankas, 1965-67 7. Dan Ruzich, 1979-82 8. Carl Pennington, 1973-76 9. Matt Wallerstedt, 1984-87 10. Barton Hundley, 1981-85 11. Jaime Mendez, 1990-93 12. Jarrod Cooper, 1997-2000 13. Chris Patterson, 1989-92 14. James Walker, 1978-80 15. Reggie Singletary, 1981-83 16. Mike Kolich, 1968-70 17. Brandon Archer, 2003-06 DeShawn Fogle, 1993-96 19. Oscar Gibson, 1968-70 | Tota 13: Tota 15: 10: 10: 10: 10: 10: 10: 10: |
| 1. vs. Kansas, 10/31/98 | Most Assisted Tackles Season | Kirby Hocutt, 1993 5. Barton Hundley, 1984 Sophomore Rk Player, Year 1. Gary Spani, 1975 2. Reggie Singletary, 1981 3. James Walker, 1978 4. Brooks Barta, 1990 5. Oscar Gibson, 1968 Freshman Rk Player, Year 1. Mark Simoneau, 1996 2. Brooks Barta, 1989 3. Theopilis Bryant, 1973 4. Brad Lambert, 1984 5. William Price, 1988 Career Rk Player, Years 1. Gary Spani, 1974-77 2. Brooks Barta, 1989-92 3. Mark Simoneau, 1996-99 4. Josh Buhl, 2000-03 5. Theopilis Bryant, 1973-76 6. Danny Lankas, 1965-67 7. Dan Ruzich, 1979-82 8. Carl Pennington, 1973-76 9. Matt Wallerstedt, 1984-87 10. Barton Hundley, 1981-85 11. Jaime Mendez, 1990-93 12. Jarrod Cooper, 1997-2000 13. Chris Patterson, 1989-92 14. James Walker, 1978-80 15. Reggie Singletary, 1981-83 16. Mike Kolich, 1968-70 17. Brandon Archer, 2003-06 DeShawn Fogle, 1993-96 | Tota Tota 13: Tota 16: 10: 10: 10: 10: 10: 10: 10: |

#FAMILY



| | | 155 | 258 |
|------------|--|-----------|------------|
| 23. 24. | Brad Lambert, 1984-87163 William Price, 1988-91142 | 91 111 | 254 253 |
| 25. | * | 128 | 249 |
| 20. | 1910110 010413, 1370 73 | 120 | 270 |
| U۱ | IASSISTED TACKLES | | |
| | son | | |
| Rk | Player, Year | | UT |
| 1. | Josh Buhl, 2003 | | 109 |
| 2. | Barton Hundley, 1984 | | |
| 3. | Josh Buhl, 2002 | | |
| 4. | Reggie Singletary, 1981 | | |
| 5. | Barton Hundley, 1985 | | |
| 6. | Rashad Washington, 2003 Danny Lankas, 1967 | | |
| 8. | William Fisher, 1978 | | |
| 9. | Terry Pierce, 2002 | | |
| 10. | Jaime Mendez, 1993 | | |
| Car | eer | | |
| Rk | Player, Years | | UT |
| 1. | Mark Simoneau, 1996-99 | | |
| 2. | Josh Buhl, 2000-03 | | 247 |
| 3. | Gary Spani, 1974-77 | | |
| 4. | Jarrod Cooper, 1997-2000 | | |
| 5. | Barton Hundley, 1981-82, 84-85 | | |
| 6. 7. | Reggie Singletary, 1981-83 | | |
| 7. 8. | Jaime Mendez, 1990-93 Lamar Chapman, 1996-99 | | |
| 9. | Brad Lambert, 1984-87 | | |
| 10. | Tim Colston, 1992-95 | | |
| 20 | SISTED TACKLES | | |
| | son | | |
| Rk | Player, Year | | AT |
| 1. | Gary Spani, 1977 | | 110 |
| 2. | Danny Lankas, 1966 | | 109 |
| 3. | Danny Lankas, 1967 | | |
| 4. | Matt Wallerstedt, 1987 | | |
| | Gary Spani, 1976 | | |
| 7. | Gary Spani, 1975 Brooks Barta, 1992 | | |
| 7. | Dan Ruzich, 1982 | | |
| 9. | Lon Austin, 1967 | | |
| 10. | Dan Ruzich, 1981 | | |
| Car | eer | | |
| Rk | Player, Years | | AT |
| 1. | Gary Spani, 1974-77 | | |
| 2. | Brooks Barta, 1989-92 | | |
| 3. | Theopilis Bryant, 1973-76 | | |
| 4. | Matt Wallerstedt, 1984-87 | | |
| 5. c | Danny Lankas, 1965-67 | | |
| 6. 7. | Dan Ruzich, 1979-82 Carl Pennington, 1973-76 | | |
| 7. 8. | Percell Gaskins, 1993-95 | | |
| J. | Mike Kolich, 1968-70 | | |
| 10. | Josh Buhl, 2000-03 | | |
| | Chris Patterson, 1989-92 | | 151 |
| ΓΑ | CKLES FOR LOSSES | | |
| Sea | son | | |
| Rk | Player, Year | TFL | YDS |
| 1. | Reggie Singletary, 1981 | | 149 |
| 2. | Chris Johnson, 2000 | | 103 |
| 3. | Jeff Kelly, 1997 | | 100 126 |
| 5. | Jeff Kelly, 1998 | | 92 |
| 6. | Reggie Singletary, 1982 | | 71 |
| 7. | Monty Beisel, 2000 | | 111 |
| | Kevin Humphrey, 1985 | | 101 |
| 9. | Darren Howard, 1997 | 18 | 83 |
| | Dirk Ochs, 1995 | 18 | 93 |

| Career | | | | | | | |
|--------|----------------------------|-----|-----|--|--|--|--|
| Rk | Player, Years | TFL | YDS | | | | |
| 1. | Reggie Singletary, 1981-83 | 60 | 298 | | | | |
| 2. | Darren Howard, 1996-99 | 54 | 255 | | | | |
| 3. | Mark Simoneau, 1996-99 | 52 | 200 | | | | |
| 4. | Jeff Kelly, 1997-98 | 47 | 192 | | | | |
| 5. | Ben Leber, 1998-2001 | 46 | 166 | | | | |
| | Nyle Wiren, 1993-96 | 46 | 197 | | | | |
| 7. | Monty Beisel, 1997-2000 | 45 | 224 | | | | |
| 8. | James Walker, 1978-80 | 41 | 198 | | | | |
| 9. | Chris Johnson, 1997-2000 | 39 | 176 | | | | |
| | Tim Colston, 1992-95 | 39 | 146 | | | | |
| | | | | | | | |

ANNUAL TACKLING LEADERS

| Year | Player U1 | AT | Tot |
|------|---------------------|-----|-----|
| 1966 | Danny Lankas66 | 109 | 175 |
| 1967 | Danny Lankas73 | 105 | 178 |
| 1968 | Oscar Gibson59 | 45 | 104 |
| 1969 | Mike Kolich39 | 63 | 102 |
| 1970 | Oscar Gibson45 | 60 | 105 |
| 1971 | Keith Best50 | 60 | 110 |
| 1972 | Greg Jones50 | 64 | 114 |
| 1973 | Gordon Chambliss49 | 34 | 83 |
| 1974 | Theopilis Bryant31 | 59 | 90 |
| 1975 | Gary Spani52 | 101 | 153 |
| 1976 | Gary Spani50 | 101 | 151 |
| 1977 | Gary Spani68 | 110 | 178 |
| 1978 | William Fisher72 | 70 | 142 |
| 1979 | Tim Cole61 | 68 | 129 |
| 1980 | Will Cokeley47 | 59 | 106 |
| 1981 | Dan Ruzich52 | 79 | 131 |
| 1982 | Dan Ruzich56 | 94 | 150 |
| 1983 | Reggie Singletary59 | 40 | 99 |
| 1984 | Barton Hundley97 | 36 | 133 |
| 1985 | Barton Hundley75 | 61 | 136 |
| 1986 | Matt Wallerstedt18 | 75 | 93 |
| 1987 | Matt Wallerstedt64 | 101 | 165 |
| 1988 | Marcus Miller55 | 47 | 102 |
| 1989 | Brooks Barta36 | 45 | 81 |
| 1990 | Brooks Barta36 | 69 | 105 |
| 1991 | Brooks Barta35 | 73 | 108 |
| 1992 | Brooks Barta48 | 94 | 142 |
| 1993 | Kirby Hocutt57 | 78 | 135 |
| 1994 | Chuck Marlowe66 | 30 | 96 |
| 1995 | Percell Gaskins39 | 58 | 97 |
| 1996 | DeShawn Fogle47 | 65 | 112 |
| | | | |


| 1997 | Jeff Kelly58 | 52 | 110 |
|------|-------------------|----|-----|
| 1998 | Mark Simoneau58 | 37 | 95 |
| 1999 | Mark Simoneau66 | 25 | 91 |
| 2000 | Monty Beisel46 | 56 | 102 |
| 2001 | Ben Leber55 | 18 | 73 |
| 2002 | Josh Buhl77 | 58 | 135 |
| 2003 | Josh Buhl109 | 75 | 184 |
| 2004 | Brandon Archer35 | 40 | 75 |
| 2005 | Brandon Archer43 | 29 | 72 |
| 2006 | Brandon Archer50 | 56 | 106 |
| 2007 | Justin McKinney51 | 23 | 74 |
| 2008 | Joshua Moore53 | 23 | 76 |
| 2009 | Emmanuel Lamur44 | 24 | 68 |
| 2010 | David Garrett68 | 24 | 92 |
| 2011 | Arthur Brown57 | 44 | 101 |
| 2012 | Arthur Brown65 | 35 | 100 |
| | | | |

<u>SACKS</u>

| Gar | ne | |
|-----|---|-------|
| Rk | Player, Game | Total |
| 1. | Chris Johnson at Missouri, 11/18/2000 | 4.0 |
| 2. | lan Campbell vs. Illinois State, 9/2/2006 | 3.0 |
| | Andrew Shull vs. Baylor, 11/1/2003 | 3.0 |
| | Andrew Shull at Baylor, 10/26/2002 | 3.0 |
| | Mario Fatafehi vs. Ball State, 9/16/2000 | 3.0 |
| | Darren Howard vs. Washington, 12/29/99 | 3.0 |
| | Joe Bob Clements vs. Colorado, 10/10/98 | 3.0 |
| | Darren Howard vs. Iowa State, 11/22/97 | 3.0 |
| | Jeff Kelly vs. Bowling Green, 9/27/97 | 3.0 |
| | Nyle Wiren vs. Texas Tech, 8/31/96 | 3.0 |
| | Nyle Wiren vs. Kansas, 10/28/95 | 3.0 |
| | Nyle Wiren vs. Iowa State, 11/5/94 | 3.0 |
| | | |

Season

| 3643011 | | | | |
|---------|-----------------------|------|-----|--|
| Rk | Player, Year | TOT | YDS | |
| 1. | lan Campbell, 2006 | 11.5 | 67 | |
| | Nyle Wiren, 1996 | 11.5 | 66 | |
| 3. | Chris Johnson, 2000 | 11.0 | 63 | |
| | Darren Howard, 1997 | 11.0 | 68 | |
| | Dirk Ochs, 1995 | 11.0 | 69 | |
| 6. | Meshak Williams, 2012 | 10.5 | 74 | |
| | Monty Beisel, 2000 | 10.5 | 98 | |
| | Darren Howard, 1998 | 10.5 | 74 | |
| 9. | Andrew Shull, 2002 | 10.0 | 82 | |
| 10. | John Butler, 1993 | 9.0 | 46 | |
| | Kevin Humnhrev 1985 | 9.0 | 72 | |





Career YDS Rk Player, Years Darren Howard, 1996-99 203 148 2. Nyle Wiren, 1993-96... .27.5 3. Dirk Ochs, 1993-95 139 Monty Beisel, 1997-2000 .22.0 182 5. Ian Campbell, 2005-08.. 126 6. Andrew Shull, 2000-03. 141 7. Chris Johnson, 1997-2000 .18.5 126 91 8. Tim Colston, 1992-95... 18 0 Meshak Williams, 2011-12 133 .17.5 10. Mark Simoneau, 1996-99. 106

ANNUAL SACK LEADERS

| 1992 John Butler 5.0 1993 John Butler 9.0 1994 Tim Colston 8.0 1995 Dirk Ochs 11.0 1996 Nyle Wiren 11.5 1997 Darren Howard 10.5 1998 Darren Howard 6.5 Monty Beisel 6.5 2000 Chris Johnson 11.0 2001 Ben Leber 5.5 2002 Andrew Shull 8.0 2003 Andrew Shull 8.0 2004 Scott Edmonds 8.5 2005 Tearrius George 4.0 2006 lan Campbell 11.5 2007 lan Campbell 4.5 2008 lan Campbell 4.5 2009 Jeffrey Fitzgerald 7.0 2010 Meshak Williams 7.0 | Player ! | lo. | Yds |
|---|--------------------|--|---|
| 1986 Grady Newton 6.0 Jeffery Hurd 6.0 1987 Alan Smith 2.0 Matt Wallerstedt 2.0 Tim MacDonald 2.0 1988 James Enin-Okut 4.0 1989 Maurice Henry 6.0 1990 Brooks Barta 5.0 1991 Elijah Alexander 5.0 1992 John Butler 5.0 1993 John Butler 9.0 1994 Tim Colston 8.0 1995 Dirk Ochs 11.0 1996 Nyle Wiren 11.5 1997 Darren Howard 11.0 1998 Darren Howard 10.5 1999 Mark Simoneau 6.5 2000 Chris Johnson 11.0 2001 Ben Leber 5.5 2002 Andrew Shull 10.0 2003 Andrew Shull 8.0 2004 Scott Edmonds 8.5 2005 Tearrius George <td< td=""><td>Dwayne Castille</td><td>3.0</td><td>41</td></td<> | Dwayne Castille | 3.0 | 41 |
| Jeffery Hurd | Kevin Humphrey | 9.0 | 72 |
| 1987 Alan Śmith 2.0 Matt Wallerstedt 2.0 Tim MacDonald 2.0 1988 James Enin-Okut 4.0 1989 Maurice Henry 6.0 1990 Brooks Barta 5.0 1991 Elijah Alexander 5.0 1992 John Butler 9.0 1993 John Butler 9.0 1994 Tim Colston 8.0 1995 Dirk Ochs 11.0 1996 Nyle Wiren 11.5 1997 Darren Howard 10.5 1999 Mark Simoneau 6.5 Monty Beisel 6.5 2000 Chris Johnson 11.0 2001 Ben Leber 5.5 2002 Andrew Shull 10.0 2003 Andrew Shull 10.0 2004 Scott Edmonds 8.5 2005 Tearrius George 4.0 2006 Ian Campbell 4.5 2007 Ian Campbell | Grady Newton | 6.6 | 43 |
| Matt Wallerstedt 2.0 Tim MacDonald 2.0 1988 James Enin-Okut 4.0 1989 Maurice Henry 6.0 1990 Brooks Barta 5.0 1991 Elijah Alexander 5.0 1992 John Butler 9.0 1993 John Butler 9.0 1994 Tim Colston 8.0 1995 Dirk Ochs 11.0 1996 Myle Wiren 11.5 1997 Darren Howard 10.5 1998 Darren Howard 10.5 1999 Mark Simoneau 6.5 Monty Beisel 6.5 2000 Chris Johnson 11.0 2001 Ben Leber 5.5 2002 Andrew Shull 10.0 2003 Andrew Shull 8.0 2004 Scott Edmonds 8.5 2005 Tearrius George 4.0 2006 Ian Campbell 11.5 2007 Ian Campbell | Jeffery Hurd | 6.0 | 35 |
| Tim MacDonald 2.0 1988 James Enin-Okut 4.0 1989 Maurice Henry 6.0 1990 Brooks Barta 5.0 1991 Elijah Alexander 5.0 1992 John Butler 5.0 1993 John Butler 9.0 1994 Tim Colston 8.0 1995 Dirk Ochs 11.0 1996 Myle Wiren 11.5 1997 Darren Howard 10.5 1998 Darren Howard 10.5 1999 Mark Simoneau 6.5 Monty Beisel 6.5 2000 Chris Johnson 11.0 2001 Ben Leber 5.5 2002 Andrew Shull 10.0 2003 Andrew Shull 8.0 2004 Scott Edmonds 8.5 2005 Tearrius George 4.0 2006 Ian Campbell 11.5 2007 Ian Campbell 4.5 2009 Jeffrey | Alan Smith | 2.0 | 20 |
| 1988 James Enin-Okut 4.0 1989 Maurice Henry 6.0 1990 Brooks Barta 5.0 1991 Elijah Alexander 5.0 1992 John Butler 5.0 1993 John Butler 9.0 1994 Tim Colston 8.0 1995 Dirk Ochs 11.0 1996 Nyle Wiren 11.5 1997 Darren Howard 11.0 1998 Darren Howard 10.5 1999 Mark Simoneau 6.5 2000 Chris Johnson 11.0 2001 Ben Leber 5.5 2002 Andrew Shull 10.0 2003 Andrew Shull 8.0 2004 Scott Edmonds 8.5 2005 Tearrius George 4.0 2006 Ian Campbell 4.5 2007 Ian Campbell 4.5 2008 Ian Campbell 4.5 2009 Jeffrey Fitzgerald 7.0 | Matt Wallerstedt | 2.0 | 13 |
| 1989 Maurice Henry 6.0 1990 Brooks Barta 5.0 1991 Elijah Alexander 5.0 1992 John Butler 5.0 1993 John Butler 9.0 1994 Tim Colston 8.0 1995 Dirk Ochs 11.0 1996 Nyle Wiren 11.5 1997 Darren Howard 10.5 1998 Darren Howard 10.5 1999 Mark Simoneau 6.5 2000 Chris Johnson 11.0 2001 Ben Leber 5.5 2002 Andrew Shull 10.0 2003 Andrew Shull 8.0 2004 Scott Edmonds 8.5 2005 Tearrius George 4.0 2006 Ian Campbell 11.5 2007 Ian Campbell 4.5 2008 Ian Campbell 4.5 2009 Jeffrey Fitzgerald 7.0 2010 Meshak Williams 7.0 </td <td>Tim MacDonald</td> <td>2.0</td> <td>11</td> | Tim MacDonald | 2.0 | 11 |
| 1990 Brooks Barta. 5.0 1991 Elijah Alexander 5.0 1992 John Butler 5.0 1993 John Butler 9.0 1994 Tim Colston. 8.0 1995 Dirk Ochs 11.0 1996 Nyle Wiren 11.5 1997 Darren Howard 10.5 1998 Darren Howard 10.5 1999 Mark Simoneau 6.5 Monty Beisel 6.5 2000 Chris Johnson 11.0 2001 Ben Leber 5.5 2002 Andrew Shull 10.0 2003 Andrew Shull 8.0 2004 Scott Edmonds 8.5 2005 Tearrius George 4.0 2006 Ian Campbell 11.5 2007 Ian Campbell 4.5 2008 Ian Campbell 4.5 2009 Jeffrey Fitzgerald 7.0 2010 Prizell Brown 5.0 2011 | James Enin-Okut | 4.0 | 27 |
| 1991 Elijah Alexander 5.0 1992 John Butler 5.0 1993 John Butler 9.0 1994 Tim Colston 8.0 1995 Dirk Ochs 11.0 1996 Myle Wiren 11.5 1997 Darren Howard 10.5 1999 Mark Simoneau 6.5 Monty Beisel 6.5 2000 Chris Johnson 11.0 2001 Ben Leber 5.5 2002 Andrew Shull 10.0 2003 Andrew Shull 8.0 2004 Scott Edmonds 8.5 2005 Tearrius George 4.0 2006 Ian Campbell 11.5 2007 Ian Campbell 4.5 2008 Ian Campbell 4.5 2009 Jeffrey Fitzgerald 7.0 2010 Meshak Williams 7.0 | Maurice Henry | 6.0 | 36 |
| 1992 John Butler 5.0 1993 John Butler 9.0 1994 Tim Colston 8.0 1995 Dirk Ochs 11.0 1996 Myle Wiren 11.5 1997 Darren Howard 10.5 1998 Darren Howard 10.5 1999 Mark Simoneau 6.5 Monty Beisel 6.5 2000 Chris Johnson 11.0 2001 Ben Leber 5.5 2002 Andrew Shull 10.0 2003 Andrew Shull 8.0 2004 Scott Edmonds 8.5 Tearrius George 4.0 2005 Tearrius George 4.0 2006 Ian Campbell 11.5 2007 Ian Campbell 4.5 2008 Ian Campbell 4.5 2009 Jeffrey Fitzgerald 7.0 2010 Prizell Brown 5.0 2011 Meshak Williams 7.0 | Brooks Barta | 5.0 | 52 |
| 1993 John Butler 9.0 1994 Tim Colston 8.0 1995 Dirk Ochs 11.0 1996 Nyle Wiren 11.5 1997 Darren Howard 11.0 1998 Darren Howard 10.5 1999 Mark Simoneau 6.5 2000 Chris Johnson 11.0 2001 Ben Leber 5.5 2002 Andrew Shull 10.0 2003 Andrew Shull 8.0 2004 Scott Edmonds 8.5 2005 Tearrius George 4.0 2006 Ian Campbell 11.5 2007 Ian Campbell 4.5 2008 Ian Campbell 4.5 2009 Jeffrey Fitzgerald 7.0 2010 Meshak Williams 7.0 | Elijah Alexander | 5.0 | 29 |
| 1994 Tim Colston 8.0 1995 Dirk Ochs 11.0 1996 Nyle Wiren 11.5 1997 Darren Howard 11.0 1998 Darren Howard 10.5 1999 Mark Simoneau 6.5 2000 Chris Johnson 11.0 2001 Ben Leber 5.5 2002 Andrew Shull 10.0 2003 Andrew Shull 8.0 2004 Scott Edmonds 8.5 2005 Tearrius George 4.0 2006 Ian Campbell 11.5 2007 Ian Campbell 4.5 2008 Ian Campbell 4.5 2009 Jeffrey Fitzgerald 7.0 2010 Prizell Brown 5.0 2011 Meshak Williams 7.0 | John Butler | 5.0 | 41 |
| 1995 Dirk Ochs 11.0 1996 Nyle Wiren 11.5 1997 Darren Howard 11.0 1998 Darren Howard 10.5 1999 Mark Simoneau 6.5 Monty Beisel 6.5 2000 Chris Johnson 11.0 2001 Ben Leber 5.5 2002 Andrew Shull 10.0 2003 Andrew Shull 8.0 2004 Scott Edmonds 8.5 2005 Tearrius George 4.0 2006 Ian Campbell 11.5 2007 Ian Campbell 4.5 2008 Ian Campbell 4.5 2009 Jeffrey Fitzgerald 7.0 2010 Prizell Brown 5.0 2011 Meshak Williams 7.0 | John Butler | 9.0 | 46 |
| 1996 Nyle Wiren 11.5 1997 Darren Howard 11.0 1998 Darren Howard 10.5 1999 Mark Simoneau 6.5 Monty Beisel 6.5 2000 Chris Johnson 11.0 2001 Ben Leber 5.5 2002 Andrew Shull 10.0 2003 Andrew Shull 8.0 2004 Scott Edmonds 8.5 2005 Tearrius George 4.0 2006 Ian Campbell 11.5 2007 Ian Campbell 4.5 2008 Ian Campbell 4.5 2009 Jeffrey Fitzgerald 7.0 2010 Prizell Brown 5.0 2011 Meshak Williams 7.0 | Tim Colston | 3.0 | 45 |
| 1997 Darren Howard 11.0 1998 Darren Howard 10.5 1999 Mark Simoneau 6.5 Monty Beisel 6.5 2000 Chris Johnson 11.0 2001 Ben Leber 5.5 2002 Andrew Shull 8.0 2003 Andrew Shull 8.0 2004 Scott Edmonds 8.5 2005 Tearrius George 4.0 2006 Ian Campbell 11.5 2007 Ian Campbell 4.5 2008 Ian Campbell 4.5 2009 Jeffrey Fitzgerald 7.0 2010 Prizell Brown 5.0 2011 Meshak Williams 7.0 | Dirk Ochs1 | 1.0 | 69 |
| 1998 Darren Howard 10.5 1999 Mark Simoneau 6.5 Monty Beisel 6.5 2000 Chris Johnson 11.0 2001 Ben Leber 5.5 2002 Andrew Shull 10.0 2003 Andrew Shull 8.0 2004 Scott Edmonds 8.5 2005 Tearrius George 4.0 2006 lan Campbell 11.5 2007 lan Campbell 4.5 2008 lan Campbell 4.5 2009 Jeffrey Fitzgerald 7.0 2010 Prizell Brown 5.0 2011 Meshak Williams 7.0 | Nyle Wiren1 | 1.5 | 66 |
| 1999 Mark Simoneau 6.5 Monty Beisel 6.5 2000 Chris Johnson 11.0 2001 Ben Leber 5.5 2002 Andrew Shull 10.0 2003 Andrew Shull 8.0 2004 Scott Edmonds 8.5 2005 Tearrius George 4.0 2006 Ian Campbell 11.5 2007 Ian Campbell 4.5 2008 Ian Campbell 4.5 2009 Jeffrey Fitzgerald 7.0 2010 Prizell Brown 5.0 2011 Meshak Williams 7.0 | Darren Howard1 | 1.0 | 68 |
| Monty Beisel | Darren Howard1 | 0.5 | 74 |
| 2000 Chris Johnson 11.0 2001 Ben Leber 5.5 2002 Andrew Shull 10.0 2003 Andrew Shull 8.0 2004 Scott Edmonds 8.5 2005 Tearrius George 4.0 2006 Ian Campbell 11.5 2007 Ian Campbell 4.5 2008 Ian Campbell 4.5 2009 Jeffrey Fitzgerald 7.0 2010 Prizell Brown 5.0 2011 Meshak Williams 7.0 | Mark Simoneau | 6.5 | 56 |
| 2001 Ben Leber 5.5 2002 Andrew Shull 10.0 2003 Andrew Shull 8.0 2004 Scott Edmonds 8.5 2005 Tearrius George 4.0 2006 Ian Campbell 11.5 2007 Ian Campbell 4.5 2008 Ian Campbell 4.5 2009 Jeffrey Fitzgerald 7.0 2010 Prizell Brown 5.0 2011 Meshak Williams 7.0 | Monty Beisel | 6.5 | 43 |
| 2002 Andrew Shull 10.0 2003 Andrew Shull 8.0 2004 Scott Edmonds 8.5 2005 Tearrius George 4.0 2006 Ian Campbell 11.5 2007 Ian Campbell 4.5 2008 Ian Campbell 4.5 2009 Jeffrey Fitzgerald 7.0 2010 Prizell Brown 5.0 2011 Meshak Williams 7.0 | Chris Johnson1 | 1.0 | 63 |
| 2003 Andrew Shull 8.0 2004 Scott Edmonds 8.5 2005 Tearrius George 4.0 2006 Ian Campbell 11.5 2007 Ian Campbell 4.5 2008 Ian Campbell 4.5 2009 Jeffrey Fitzgerald 7.0 2010 Prizell Brown 5.0 2011 Meshak Williams 7.0 | Ben Leber | 5.5 | 30 |
| 2004 Scott Edmonds 8.5 2005 Tearrius George 4.0 2006 Ian Campbell 11.5 2007 Ian Campbell 4.5 2008 Ian Campbell 4.5 2009 Jeffrey Fitzgerald 7.0 2010 Prizell Brown 5.0 2011 Meshak Williams 7.0 | Andrew Shull1 | 0.0 | 82 |
| 2005 Tearrius George 4.0 2006 Ian Campbell 11.5 2007 Ian Campbell 4.5 2008 Ian Campbell 4.5 2009 Jeffrey Fitzgerald 7.0 2010 Prizell Brown 5.0 2011 Meshak Williams 7.0 | Andrew Shull | 3.0 | 48 |
| 2006 Ian Campbell 11.5 2007 Ian Campbell 4.5 2008 Ian Campbell 4.5 2009 Jeffrey Fitzgerald 7.0 2010 Prizell Brown 5.0 2011 Meshak Williams 7.0 | Scott Edmonds | 3.5 | 48 |
| 2007 lan Campbell 4.5 2008 lan Campbell 4.5 2009 Jeffrey Fitzgerald 7.0 2010 Prizell Brown 5.0 2011 Meshak Williams 7.0 | Tearrius George | 4.0 | 24 |
| 2008 lan Campbell 4.5 2009 Jeffrey Fitzgerald 7.0 2010 Prizell Brown 5.0 2011 Meshak Williams 7.0 | lan Campbell1 | 1.5 | 67 |
| 2009 Jeffrey Fitzgerald. 7.0 2010 Prizell Brown. 5.0 2011 Meshak Williams. 7.0 | lan Campbell | 4.5 | 34 |
| 2010 Prizell Brown | lan Campbell | 4.5 | 25 |
| 2011 Meshak Williams7.0 | Jeffrey Fitzgerald | 7.0 | 67 |
| | Prizell Brown | 5.0 | 25 |
| 2012 Meshak Williams 10.5 | Meshak Williams | 7.0 | 59 |
| | Meshak Williams1 | 0.5 | 74 |
| | | Dwayne Castille Kevin Humphrey Grady Newton Jeffery Hurd Alan Smith Matt Wallerstedt Tim MacDonald James Enin-Okut Maurice Henry Brooks Barta Elijah Alexander John Butler John Butler John Butler I'm Colston Dirk Ochs 1 Tim Colston 1 Darren Howard 1 Darren Howard 1 Mark Simoneau Monty Beisel Chris Johnson 1 Ben Leber Andrew Shull Andrew Shull Andrew Shull Scott Edmonds Tearrius George Ian Campbell Ian Campbell Jeffrey Fitzgerald Jeffrey Fitzgerald Jeffery Fitzgerald Jeffery Fitzgerald Jeffery Fitzgerald Jeffrey Fitzgerald Jeffery Fitzgerald Jeffery Fitzgerald Jeffery Fitzgerald Jeffery Fitzgerald | Dwayne Castille 8.0 Kevin Humphrey 9.0 Grady Newton 6.0 Jeffery Hurd 6.0 Alan Smith 2.0 Matt Wallerstedt 2.0 Imm MacDonald 2.0 James Enin-Okut 4.0 Maurice Henry 6.0 Brooks Barta 5.0 Eljah Alexander 5.0 John Butler 9.0 Tim Colston 8.0 Dirk Ochs 11.0 Nyle Wiren 11.5 Darren Howard 10.5 Mark Simoneau 6.5 Monty Beisel 6.5 Chris Johnson 11.0 Ben Leber 5.5 Andrew Shull 8.0 Andrew Shull 8.0 Scott Edmonds 8.5 Tearrius George 4.0 Ian Campbell 4.5 Ian Campbell 4.5 Ian Campbell 4.5 Jeffrey Fitzgerald 7.0 Prizell Brown 5.0 |

PASSES DEFENDED

| Sea Rk | SON Player, Year | Total |
|-----------|----------------------|-------|
| | Chris Canty, 1995 | 25 |
| 2. | Dyshod Carter, 2000 | 20 |
| 3. | Terence Newman, 2002 | 19 |
| | Ron Dickerson, 1970 | 19 |
| Car | eer | |

FORCED FUMBLES

Rk Player, Years

Chris Canty, 1994-96.

3. Jaime Mendez, 1990-93...

Dyshod Carter, 1997-2000...

| Sea | Season | | |
|-----|-------------------------|-------|--|
| Rk | Player, Year | Total | |
| 1. | Darren Howard, 1999 | 6 | |
| 2. | Grady Newton, 1984 | 5 | |
| | Reggie Singletary, 1983 | 5 | |
| | Greg Best, 1982 | 5 | |
| | Will Cokeley, 1982 | 5 | |
| | Gary Morrill, 1981 | 5 | |
| | James Robinson, 1981 | | |
| | , | | |

Career

| Rk | Player, Years | Total |
|----|----------------------------|-------|
| 1. | Darren Howard, 1996-99 | 9 |
| | Grady Newton, 1983-87 | 9 |
| 3. | Mark Simoneau, 1996-99 | |
| | Reggie Singletary, 1981-83 | 8 |

FUMBLE RECOVERIES

Season

| Rk | Player, Year | Total |
|----|----------------------|-------|
| 1. | Jerome Evans, 1997 | 5 |
| | Gary Spani, 1977 | 5 |
| | Willie Cullars, 1973 | 5 |

Career

| Rk | Player, Years | Total |
|----|-----------------------|-------|
| 1. | Gary Spani, 1974-77 | 10 |
| 2. | lan Campbell, 2005-08 | 8 |



| | Erick Harper, 1986-89 | 8 |
|----|------------------------|---|
| 1. | Mark Simoneau, 1996-99 | |
| | Jerome Evans, 1996-97 | |
| | Gary Morrill, 1979-82 | |

BLOCKED KICKS

Season Rk Player, Year Total 1. Raphael Guidry, 2011 .5 Rashad Washington, 2003 .4 Michael Kuhn, 1970. .4 4. Ian Campbell, 2008 .3 Chuck Marlowe, 1994 .3

Career

Total

..51

| Rk | Player, Years | Total |
|----|----------------------------|-------|
| 1. | Raphael Guidry, 2011 | 5 |
| 2. | Rashad Washington, 2000-03 | 4 |
| | Brice Libel, 1997-2000 | 4 |
| | Chuck Marlowe, 1993-95 | 4 |
| | Jaime Mendez, 1990-93 | 4 |
| | Michael Kuhn, 1969-70 | 4 |

INTERCEPTIONS - TEAM

Most Interceptions

| Game | 7, vs. Missouri, 11/17/51 |
|--------|---------------------------|
| | 7, vs. Missouri, 10/8/38 |
| Season | 21 (1999 - 11 games) |
| | 21 (1992 - 11 games) |
| | |

Fewest Interceptions

| Gam | e | | 0, | many time | S |
|------|----------|--------|----------|------------|----|
| | Last tii | me: vs | . Oregor | ı, 1/3/201 | 3 |
| Seas | on | 5 | (1997 | - 11 games | s) |

Most Interception Yards

| Game | 130, at Missouri, 10/12/96 |
|--------|----------------------------|
| Season | 339 (2002 - 13 games) |
| | 305 (1984 - 11 games) |

Fewest Interception Yards

| Season | 29 | (1983 - 11 | l games) |
|--------|----|------------|----------|
| | | | |

Highest Average Per Return

| Season | | 27.7 | 7 (1984 | 4 - 11 | g | ame |
|--------|-----|----------|---------|--------|-----|-----|
| (1 | 1 i | intercep | tions f | or 30 | 5 y | ard |

Most Interceptions Returned for Touchdowns

| Game | vs. lov | wa State, 1 | 11/5 | 3/2002 |
|--------|---------|-------------|------|--------|
| Season | | 5 (2002 - | 13 | games) |
| | ! | 5 (1999 - | 11 | games) |

Fewest Interceptions Returned for Touchdowns

| Game | 0, many times |
|--------|------------------------------|
| Season | 0, many times |
| | Last time: 1993 - (11 games) |

Team Season Interceptions

| Rk | Year | Tota |
|-----|------|------|
| 1. | 1999 | 21 |
| | 1992 | 21 |
| 3. | 2003 | 20 |
| | 2002 | 20 |
| | 2000 | |
| | 1986 | 20 |
| | 1955 | 20 |
| 8. | 1990 | 19 |
| | 1982 | 19 |
| 10. | 2012 | 18 |
| | 2011 | |
| | 2001 | |

148 #FAMILY



| Tea | ım Season Interception Yards | | Ca | reer | | | ANN | NUAL INTERCEP | TION LFA | DFR | S |
|------|--|----------------------|-----|--|---------------|------------------|---------------------|-------------------------------|----------|------------------|--------------------|
| | Year | Yards | | Player, Years | INT | YDS | | | | | |
| | 2002 | | | Jaime Mendez, 1990-93 | | 298 | Year 1949 | Player, Year Lyle Koontz | INT | YDS 76 | AVG 12.7 |
| | 1984 | | | Chris Canty, 1994-96 | | 164 | 1949 | Gene Gill | | 53 | 17.7 |
| | 1992 | | 3. | , , | | 60 194 | 1951 | Hi Faubion | | 18 | 3.0 |
| | 1999 2011 | | 4. | Nigel Malone, 2011-12 Clarence Scott, 1968-70 | | 144 | 1952 | Dick Towers | | 25 | 8.3 |
| | 2012 | | 6 | Marcus Miller, 1986-89 | | 61 | 1953 | Three players with | | - | - |
| | 1970 | | 7 | Ty Zimmerman, 2010-12 | 10 | 146 | 1954 | Not available | | - | - |
| | 1949 | | ,. | Tysyn Hartman, 2009-11 | | 119 | 1955 | Not available | | - | - |
| | 1990 | | | Terence Newman, 1999-2002 | | 33 | 1956 | Kenny Nesmith | 3 | 53 | 17.6 |
| | 1986 | | | Jermetrius Butler, 1998-2000 | | 68 | 1957 | Ralph Pfeifer | 4 | 90 | 22.4 |
| | | | | C.J. Masters, 1989-92 | 10 | 175 | 1958 | Nine players with | | - | - |
| Tea | ım Season Interceptions For Touch | downs | | Gary Morrill, 1979-82 | 10 | 80 | 1959 | Not available | | - | - |
| | Year | Total | | | | | 1960 | Six players with | | - | - |
| | 2002 | | Int | erceptions Yards Game | | | 1961 | Two players with | | - | - |
| 1. | 1999 | | | Player, Game | INT | YDS | 1962 | Eight players with | | - | - |
| 3. | 2004 | | | Mario Smith at Missouri, 10/12/96 | 1 | 100 | 1963 1964 | Not available | | - | - |
| | 1984 | 4 | 2. | Dana Atkins vs. Kansas, 11/11/44 | 1 | 85 | 1965 | Not available Mitch Borata | | 36 | 9.0 |
| 5. | 2011 | | | | | | 1966 | Henry Howard | | 18 | 4.5 |
| 6. | 2012 | | Int | erceptions Yards Season | | | 1967 | Three players with | | - | 4.5 |
| | 2003 | | | Player, Year | INT | YDS | 1968 | Clarence Scott | | 37 | 7.4 |
| | 1998 | | 1. | Bobby Walker, 2002 | | 177 | 1969 | Three players with | | - | - |
| | 1995 | | 2. | Jaime Mendez, 1990 | 6 | 154 | 1970 | Clarence Scott | | 64 | 16.0 |
| | 1992 | | | C.J. Masters, 1992 | | 152 | 1971 | John Robertson | 5 | 52 | 10.4 |
| | 1974 | | 4. | Brad Lambert, 1984 | 4 | 135 | 1972 | Two players with | 3 | - | - |
| | 1950 | | | Jaime Mendez, 1992 | | 121 | 1973 | Gordon Chambliss | 4 | 85 | 21.3 |
| LAI | TEDOEDTIONS INDIVI | DIIAI | 6. | Chris Canty, 1995 | | 117 | 1974 | Rocky Osborn | | 62 | 15.5 |
| IIN | ITERCEPTIONS - INDIVI | UUAL | | Lamar Chapman, 1999 | | 117 | 1975 | John Andrews | | 28 | 14.0 |
| | | | 8. | | | 107 | 1976 | Marvin Switzer | | 107 | 35.7 |
| | st Interceptions | | 9. | Nigel Malone, 2012 | | 102 | 1977 | Three players with | | - | - |
| Gam | l e 4, Jaime Mendez | vs. Temple, 9/26/92 | 10. | Mario Smith, 1996 | 2 | 100 | 1978 | Sam Owen | | 91 | 18.2 |
| | son | ., , , | 14 | -vutions Vanda Osusan | | | 1979 1980 | Sam Owen Jim Morris | | 7 24 | 2.3 8.0 |
| Care | eer 15, Jain | ne Mendez (1990-93) | | erceptions Yards Career | | | 1981 | Gary Morrill | | 30 | 7.5 |
| | | | | Player, Years | INT | YDS | 1982 | Greg Best | | 27 | 5.4 |
| | st Interception Yards | | | Jaime Mendez, 1990-93 | | 298 | 1983 | Three players with | | - | J.4 |
| Gam | le100, Mario Smith a | t Missouri, 10/12/96 | | Nigel Malone, 2011-12 | | 194 | 1984 | Brad Lambert | | 135 | 33.8 |
| | son177, | | 3. | | | 186 | 1985 | Barton Hundley | | 53 | 8.8 |
| Care | er 298, Jain | ne Mendez (1990-93) | | C.J. Masters, 1989-92 | | 175 | 1986 | Robert Easterwood | | 99 | 24.8 |
| | | | 0. | Chris Canty, 1994-96 Lamar Chapman, 1996-99 | | 164 164 | 1987 | Three players with | | - | - |
| Mo | st Interceptions Returned for Touc | hdowns | 7 | Ron Dickerson, 1968-70 | | 162 | 1988 | Tyreese Herds | | 37 | 9.3 |
| Gam | ie2, Bobby Walker vs. Io | wa State, 11/9/2002 | | Ty Zimmerman, 2010-12 | | 146 | 1989 | Marcus Miller | 4 | 16 | 4.0 |
| | son3, | | | Clarence Scott, 1968-70 | | 144 | 1990 | Jaime Mendez | | 154 | 25.7 |
| | 3, | | | Mario Smith. 1994-96 | | 143 | 1991 | William Price | | 63 | 15.8 |
| | eer3, Brand | | | , | | | 1992 | C.J. Masters | | 152 | 21.7 |
| | 3, Bot | | Int | erceptions Returned For Touch | downs Game | | 1993 | Thomas Randolph | | 13 | 3.3 |
| | 3, Bra | d Lambert (1984-87) | | Player, Game | aomio aamo | TD | 1994 | Mario Smith | | 43 39 | 14.3 13.0 |
| • | | | | Bobby Walker vs. Iowa State 11/9/2002 | | | 1995 | Clyde Johnson Chris Canty | | 117 | 14.6 |
| Ga | me | | 1. | 5000 Hamor vo. 1044 otato 11/ 5/ 2002 | | | 1996 | Chris Canty | | 47 | 9.4 |
| | Player, Game | INT | Int | erceptions Returned For Touch | downs Seaso | n | 1997 | Five players with | | - | J.T |
| | Jaime Mendez vs. Temple, 9/26/92 | 4 | | Player, Year | 4011110 00400 | TD | 1998 | Jeff Kelly | | 18 | 6.0 |
| 2. | Allen Chapman vs. Oklahoma State, 11/3/2012 | | | Bobby Walker, 2002 | | | 1999 | Lamar Chapman | | 117 | 23.4 |
| | Chris Canty vs. Akron, 9/23/95 | | 1. | Brad Lambert, 1984 | | | | Dyshod Carter | 5 | 19 | 3.8 |
| | C.J. Masters vs. Iowa State, 11/5/92 | | 3 | Brandon Archer, 2004 | | | 2000 | Jerametrius Butler | | 47 | 7.8 |
| | Robert Easterwood vs. W. Illinois, 8/30/86 Lyle Koontz vs. Oklahoma State, 11/12/49 | | 0. | Chris Canty, 1995 | | | 2001 | DeMarcus Faggins | | 89 | 17.8 |
| 6 | Several players with | | | C.J. Masters, 1992 | | | 2002 | Bobby Walker | | 177 | 29.5 |
| 0. | Last time: Nigel Malone vs. Oklahoma, 10/29/2011 | ∠ | 6. | Several players with | | 1 | 2003 | James McGill | | 40 | 6.7 |
| | Last time. Higo maione vs. olianoma, 10/23/2011 | | | Last time: Allen Chapman and Arthur Brow | n, 2012 | | 2004 | Three Players with | | - | - |
| Sea | ason | | | | | | 2005 | Justin McKinney | | 4 | 1.3 |
| | Player, Year | INT YDS | Int | erceptions Returned For Touch | downs Caree | r | 2006 | Marcus Watts | | 68 | 22.7 |
| | Chris Canty, 1995 | | | Player, Years | | TD | 2007 2008 | Chris Carney Joshua Moore | | 14 5 | 3.5 1.6 |
| | Nigel Malone, 2011 | | | Brandon Archer, 2003-06 | | | 2008 | Tysyn Hartman | | 5 54 | 10.8 |
| | C.J. Masters, 1992 | | | Bobby Walker, 2001-02 | | | 2009 | Ty Zimmerman | | 41 | 13.7 |
| 4. | Bobby Walker, 2002 | | | Brad Lambert, 1984-87 | | 3 | 2010 | Nigel Malone | | 92 | 13.1 |
| | Jerametrius Butler, 2000 | | 4. | Allen Chapman, 2011-12 | | | 2012 | Nigel Malone | | 102 | 20.4 |
| | Jaime Mendez, 1992 | | | Ted Sims, 2002-05 | | | | Ty Zimmerman | | 67 | 13.4 |
| | Jaime Mendez, 1990 | | | Rashad Washington, 2000-03 | | | | Allen Chapman | | 64 | 12.8 |
| | Barton Hundley, 1985 | | | Milton Proctor, 1998-2001 | | | | | - | | |
| | James McGill, 2003 | | | Chris Canty, 1994-96 | | | | | | | |
| | Hi Faubion, 1951 | | | Mario Smith, 1994-96 | | | | | | | |
| | Lyle Koontz, 1949 | 6 76 | | C.J. Masters, 1989-92 | | | | | | | |
| | | | | Erick Harper, 1986-89 | | | | | | | |



PUNT RETURNS TEVM DECUBUS

| Most Returns | |
|---|--|
| Como | 0 u- T FI D 0 (10 /0) |
| | 8, vs. Texas-El Paso, 9/18/99 8, vs. Colorado, 10/14/39 |
| Season | 50 (2002 - 13 games |
| | 43 (1997 / 1999 - 11 games |
| Fewest Returns | |
| Game 0, r | nany times. Last time: vs. Texas Tech, 10/27/2012 |
| Season | 10 (1987 - 11 games |
| Most Return Yards | |
| | 181, vs. Missouri State, 9/15/2007 |
| Season | 832 (1998 - 12 games |
| Fewest Return Yard | S |
| Game2, | four times. Last time: vs. lowa State, 10/13/2002 |
| Season | 54 (1972 - 11 games |
| Highest Average Pe | r Return |
| Season | 23.46 - 13 for 305 yards (1953 - 10 games |
| | 22.5 - 34 for 766 yards (2007 - 12 games |
| | 21.33 - 39 for 832 yards (1998 - 12 games |
| Lowest Average Per | Return |
| _ | 3.0 (1983 - 11 games |
| Most Returns for To | uichdowns |
| | 2, vs. Montana State, 9/6/200 |
| | 2, vs. Louisiana-Monroe, 9/7/2002 |
| C F (2000 | 2, vs. Indiana State, 9/5/98 |
| | 3 - 12 games, 2007 - 12 games, 1998 - 12 games |
| | |
| Fewest Returns for | |
| Season | 0, many times. Last time: 2011 - 13 game |
| Highest Return Ave | rage Per Game |
| Season | 69.3 (1998 - 12 games |
| | |
| Lowest Return Aver | age Per Game |
| | - |
| Season | 4.9 (1972 - 11 games |
| Season | 4.9 (1972 - 11 games |
| Season INDIVIDUAL Most Return Attem _l | |
| Season INDIVIDUAL Most Return Attem Game | ### ################################## |
| Season INDIVIDUAL Most Return Attem Game | ### ### ############################## |
| Season INDIVIDUAL Most Return Attem Game Season | |
| Season INDIVIDUAL Most Return Attem Game Season Career | |
| Season INDIVIDUAL Most Return Attem Game Season Career Most Return Yards | ### A.9 (1972 - 11 games **RECORDS** **Table Process** **Table Process** ### A.9 (1972 - 11 games) **Table Process** **Table Process** ### A.9 (1972 - 11 games) ### A.9 (1972 |
| Season INDIVIDUAL Most Return Attem Game Season Career Most Return Yards Game Season | ### A.9 (1972 - 11 games ### RECORDS pts ### 7, David Allen vs. Texas-El Paso, 9/18/9 ### 7, Henry Hawthorne vs. Oklahoma, 10/25/6 ### 34, Mitch Running (1995 ### 103, David Allen (1997-2000) ### 172, David Allen vs. Texas, 9/19/9 ### 730, David Allen (1998) |
| Season INDIVIDUAL Most Return Attem Game Season Career Most Return Yards Game Season | ### ### ############################## |
| Season INDIVIDUAL Most Return Attem Game Season Career Most Return Yards Game Season Career | |
| INDIVIDUAL Most Return Attem Game Season Career Most Return Yards Game Season Career Highest Return Ave | ### A.9 (1972 - 11 games ### RECORDS ### David Allen vs. Texas-EI Paso, 9/18/9 ### T.7, David Allen vs. Texas-EI Paso, 9/18/9 ### T.7, Henry Hawthorne vs. Oklahoma, 10/25/6 ### 34, Mitch Running (1995 ### 103, David Allen (1997-2000) ### 172, David Allen vs. Texas, 9/19/9 ### 172, David Allen vs. Texas, 9/19/9 ### 1730, David Allen (1998 ### 1,646, David Allen (1997-2000) #### 18 |
| INDIVIDUAL Most Return Attem Game Season Career Most Return Yards Game Season Career Highest Return Ave | ### ### ############################## |
| Season INDIVIDUAL Most Return Attem Game Season Career Most Return Yards Game Season Career Highest Return Ave Season Career | ### A.9 (1972 - 11 games ### RECORDS pts |
| Season INDIVIDUAL Most Return Attem Game Season Career Most Return Yards Game Season Career Highest Return Ave Season Career Most Return For To Game | ### A.9 (1972 - 11 games ### RECORDS ### David Allen vs. Texas-El Paso, 9/18/98 ### T, David Allen vs. Texas-El Paso, 9/18/98 ### A, Mitch Running (1995) ### 103, David Allen (1997-2000) ### 172, David Allen vs. Texas, 9/19/98 ### 1730, David Allen (1997-2000) ### 174, David Allen (1997-2000) ### 22.8, Aaron Lockett (2000) ### 16.0, David Allen (1997-2000) ### 175, David Allen (1997-2000) ### 175 |
| INDIVIDUAL Most Return Attem Game Season Career Most Return Yards Game Season Career Highest Return Ave Season Career Most Return For To Game Last time: Tran | ### A.9 (1972 - 11 games ### RECORDS pts ### 7, David Allen vs. Texas-El Paso, 9/18/98 ### 7, Henry Hawthorne vs. Oklahoma, 10/25/61 ### 34, Mitch Running (1995) ### 103, David Allen (1997-2000) ### 172, David Allen vs. Texas, 9/19/98 ### 1730, David Allen (1997-2000) ### 174, David Allen vs. Texas, 9/19/98 ### 175, David Allen (1997-2000) ### 22.8, Aaron Lockett (2000) ### 16.0, David Allen (1997-2000) ### 16.0, David Allen (1997-2000) ### 16.0, David Allen (1997-2000) ### 175, David Allen (1997 |
| INDIVIDUAL Most Return Attem Game Season Career Most Return Yards Game Season Career Highest Return Ave Season Career Most Returns For To Game Last time: Tran | ### A.9 (1972 - 11 games ### RECORDS pts |
| Season INDIVIDUAL Most Return Attem Game Season Career Most Return Yards Game Season Career Highest Return Ave Season Career Most Returns For To Game Last time: Tran Season Career | ### A.9 (1972 - 11 games ### RECORDS pts ### A.9 (1972 - 11 games ### RECORDS ### A.5 (1972 - 11 games ### A.5 (1972 |
| Season INDIVIDUAL Most Return Attem Game Season Career Most Return Yards Game Season Career Highest Return Ave Season Career Most Returns For To Game Last time: Tran Season Career CONSECUTIVE GAME | ### A.9 (1972 - 11 games ### RECORDS pts ### A.9 (1972 - 11 games ### RECORDS ### A.5 (1972 - 11 games ### A.5 (1972 |

VILLW DIC

| <u> </u> | IEWIP13 | | |
|-----------------|--|--------------|--------------|
| Sea | son | | |
| Rk | Player, Year | Att | Yds |
| 1. | Mitch Running, 1995 | | 370 |
| 2. | David Allen, 1998 | | 730 |
| 3. | Aaron Lockett, 2001 | | 344 |
| | Gerald Benton, 1992 | 32 | 272 |
| 5. | David Allen, 1997 | 30 | 403 |
| 6. | Deon Murphy, 2008 | 28 | 283 |
| | David Allen, 1999 | | 390 |
| | Mitch Running, 1994 | | 255 |
| 9. | Andre Coleman, 1993 | | 362 |
| | Michael Smith, 1991 | 2/ | 250 |
| ٠ | 00* | | |
| | eer | | |
| Rk | Player, Years | Att | Yds |
| 1. 2. | David Allen, 1997-2000 | | 1,646 |
| 3. | Michael Smith, 1099-01 | | 625 529 |
| 3. 4. | Michael Smith, 1988-91 Aaron Lockett, 1998-2001 | | 845 |
| 4. | Deon Murphy, 2007-08 | | 737 |
| 6. | Yamon Figurs, 2004-06 | | 553 |
| 7. | James Witherspoon, 1981-85 | | 212 |
| 8. | Veryl Switzer, 1951-53 | | 596 |
| 9. | Jermaine Moreira, 2003-06 | | 335 |
| 10. | Darren Sproles, 2001-04 | 40 | 378 |
| // | חחופר | | |
| | RDAGE | | |
| Sea | son | | |
| Rk | Player, Year | Att | Yds |
| 1. | David Allen, 1998 | | 730 |
| 2. | Aaron Lockett, 2000 | | 501 |
| 3. | Deon Murphy, 2007 | | 454 |
| 4. | David Allen, 1997 | | 403 |
| 5. | David Allen, 1999 | | 390 388 |
| 6. 7. | Terence Newman, 2002 | | 370 |
| 8. | Andre Coleman, 1993 | | 362 |
| 9. | Aaron Lockett, 2001 | | 344 |
| 10. | Yamon Figurs, 2006 | | 323 |
| Car | eer | | |
| Rk | Player, Years | Att | Yds |
| 1. | David Allen, 1997-2000 | 103 | 1,646 |
| 2. | Aaron Lockett, 1998-2001 | 54 | 845 |
| 3. | Deon Murphy, 2007-08 | 54 | 737 |
| 4. | Mitch Running, 1992-95 | | 625 |
| 5. | Veryl Switzer, 1951-53 | | 596 |
| 6. | Yamon Figurs, 2004-06 | | 553 |
| 7. | Tramaine Thompson, 2010-12 | | 535 |
| 8. | Michael Smith, 1988-91 | 59 | 529 |
| 9. 10. | Terence Newman, 1999-2002 Darren Sproles. 2001-04 | | 417 378 |
| | | 40 | 370 |
| 4V | ERAGE | | |
| | SON (min. 1.2 attempts/game) | | |
| Rk | Player, Year Att | Yds | Avg. |
| 1. | Aaron Lockett, 200022 | 501 | 22.8# |
| 2. | David Allen, 1998 | 730 | 22.1# |
| 3. | Tramaine Thompson, 2012 | 316 | 19.8 |
| 4. | Deon Murphy, 200726 | 454 | 17.5 |
| 5. 6 | Terence Newman, 2002 | 388 323 | 14.9 |
| 6. 7. | David Allen, 1999 | 323 390 | 14.7 13.9 |
| 8. | David Allen, 1999 | 403 | 13.4 |
| 9. | Andre Coleman, 1993 | 362 | 13.4 |
| 10. | Howard Gill, 1950 | 187 | 13.4 |
| ٦ _{or} | OOT (min 25 attaments) | | |
| | Cer (min. 25 attempts) | WJ. | Α |
| Rk | Player, Years Att David Allen, 1997-2000 | Yds | Avg. |
| 1. 2. | Aaron Lockett, 1998-200154 | 1,646 845 | 16.0 15.6 |
| 3. | Terence Newman, 1999-2002 | 417 | 15.4 |
| 4. | Veryl Switzer, 1951-53 | 596 | 14.2 |
| 5. | Tramaine Thompson, 2010-1239 | 535 | 13.7 |

| 6. | Deon Murphy, 2007-0854 | 737 | 13 |
|-----|--------------------------|-----|----|
| 7. | Andre Coleman, 1990-9327 | 362 | 13 |
| 8. | Yamon Figurs, 2004-0648 | 553 | 11 |
| 9. | Lamar Chapman, 1996-9925 | 277 | 11 |
| 10. | Chris Canty, 1994-9631 | 340 | 11 |

TOUCHDOWNS

| Gai | me |
|-----|--|
| Yds | Player, Opponent |
| 60 | Ray Rokey, Arizona, 11/29/41 |
| 64 | |
| 93 | Veryl Switzer, Drake, 9/19/53 Veryl Switzer, Colorado, 10/17/53 |
| 93 | Joe Searles, Kentucky, 10/14/61 |
| | |
| | Lawrence Condit, Oklahoma State, 11/21/64 |
| | John Stucky (blk), Missouri, 10/26/68 |
| | |
| | Mack Herron, Oklahoma State, 11/23/68 Henry Hawthorne, Iowa State, 10/17/70 |
| | Leslie Chaves (blk), Tulsa, 9/14/74 |
| | Brad Horchem (blk), Kansas, 10/23/76 |
| 50 | Greg Brown, Florida State, 9/17/77 |
| | Charlie Green, Colorado, 11/11/78 |
| | Grady Newton (blk), Oklahoma, 10/4/86 |
| 36 | |
| | |
| 58 | |
| 94 | Lamar Chapman, Ohio, 9/13/97 |
| 70 | David Allen, Kansas, 11/8/97 |
| 8 | DeAndrea Robinson (blk), Indiana State, 9/5/98 |
| | |
| | David Allen, Northern Illinois, 9/12/98 David Allen, Texas, 9/19/98 |
| | |
| | David Allen, Iowa State, 9/25/99 |
| | |
| 0 | Adrian Beard (blk), Missouri, 11/20/99 |
| | |
| | |
| | Terence Newman, La-Monroe, 9/7/2002 |
| | Danny Morris (blk), LaMonroe, 9/7/2002 |
| | Danny Morris (blk), E. Illinois, 9/14/2002 |
| | Jerad Johnson (blk), Nebraska,11/16/2002 |
| | |
| | |
| | Joe Lawson (blk), Colorado, 10/18/2003 |
| 63. | Darren Sproles, Kansas, 10/25/2003 |
| | Jermaine Moreira, North Texas, 9/24/2005 |
| | |
| 21 | Yamon Figurs, Illinois State, 9/2/2006 Daniel Gonzalez (blk), Oklahoma State, 10/7/2006 |
| 76 | Yamon Figurs, Rutgers, 12/28/2006 |
| | |
| 89 | Jordy Nelson, Texas, 9/29/2007 |
| | Courtney Herndon (blk), Colorado, 10/13/2007 |
| | Jordy Nelson, Baylor, 10/28/2007 Ernie Pierce (blk), Missouri, 11/17/2007 |
| | Ernie Pierce (blk), Montana State, 9/6/2008 |
| | |
| | Deon Murphy, Louisville, 9/17/2008 |
| 18 | Ernie Pierce (blk), Texas Tech, 10/4/2008 |
| | |
| 89 | Tramaine Thompson, Missouri State, 9/1/2012 |
| Se: | ason |
| Rk | Player, Year TDs |
| 1 | Pavid Allen 1998 |

| Rk | Player, Year | TDs |
|----|-------------------------|-----|
| 1. | David Allen, 1998 | |
| 2. | Aaron Lockett. 2000 | |
| 3. | Six players | |
| | Last: Frnie Pierce 2008 | |

Career

| uı | 001 | |
|----|---------------------------|-----|
| Rk | Player, Years | TDs |
| 1. | David Allen, 1997-2000 | |
| 2. | Danny Morris, 2000-03 | |
| | Terence Newman, 1999-2002 | |
| | Aaron Lockett, 1998-2001 | |
| | Vond Suitzer 1051 52 | |

#FAMILY 150



KICKOFF RETURNS TEAM RECORDS

| IEAM RECURDS |
|--|
| Most Returns Game |
| Fewest Returns Game 0, many times Last time: at Colorado, 11/4/2006 Season 18 (1997 - 11 games) |
| Most Return Yards Game |
| 1,396 (2008 - 12 games) |
| Company times |
| Highest Average Per Return Season 29.2 (2012 - 13 games) |
| Lowest Average Per Return Season |
| Most Returns for Touchdowns Game 2, vs. Tennessee Tech, 9/26/2009* Season 4 (2009 - 13 games) |
| Fewest Returns for Touchdowns Season |
| Highest Return Average Per Game Season |
| Lowest Return Average Per Game Season |
| INDIVIDUAL RECORDS |
| Most Return Attempts Game 8, Brandon Banks at Oklahoma, 10/10/2009 Season 39, Brandon Banks (2009) Career .68, Dimitrie Scott (1985-86, 88-89) |
| Most Return Yards Game 197, Aubrey Quarles at North Texas, 11/27/2010 Season 1,127, Brandon Banks (2009) Career 1,625, Brandon Banks (2008-09) |
| Highest Return Average Season |
| Most Returns For Touchdowns Game |
| ATTEMPTS |

| | Aubrey Quarles, 200826 | 547 |
|-----|----------------------------------|-------|
| | Eugene Goodlow, 1978 | 613 |
| | Ossie Cain, 196526 | 454 |
| 7. | Henry Hawthorne, 197023 | 632 |
| 8. | Ossie Cain, 196722 | 410 |
| 9. | Tyler Lockett, 201221 | 688 |
| | William Powell, 201021 | 726 |
| | Darren Sproles, 200421 | 492 |
| Car | eer | |
| Rk | Player, Years Att | Yds |
| 1. | Dimitrie Scott, 1985-86, 88-8968 | 1,297 |
| 2. | Andre Coleman, 1990-9360 | 1,458 |
| 3. | Brandon Banks, 2008-0957 | 1,625 |
| 4. | Ossie Cain, 1965-6756 | 1,037 |
| 5. | Ivan Pearl, 1980-8341 | 665 |
| 6. | James Witherspoon, 1981-8539 | 722 |
| 7. | Tyler Lockett, 2011-1237 | 1,251 |
| 8. | Henry Hawthorne, 1969-7036 | 921 |
| 9. | Darren Sproles, 2001-0435 | 846 |
| | Donald Calhoun, 1971-7335 | 669 |
| | Isaac Jackson, 1971-7335 | 652 |
| | Mack Herron, 1968-6935 | 916 |

YARDAGE

| Rk | Player, Year Att | Yds |
|-----|-------------------------|-------|
| 1. | Brandon Banks, 200939 | 1,127 |
| 2. | William Powell, 201021 | 726 |
| 3. | Tyler Lockett, 201221 | 688 |
| 4. | Henry Hawthorne, 197023 | 632 |
| 5. | Eugene Goodlow, 197826 | 613 |
| 6. | Mack Herron, 196820 | 583 |
| 7. | Tyler Lockett, 201116 | 563 |
| 8. | Dimitrie Scott, 198926 | 551 |
| 9. | Aubrey Quarles, 200826 | 547 |
| 10. | Ivan Pearl, 198330 | 504 |

Career

| vai | 661 | |
|-----|----------------------------------|-------|
| Rk | Player, Years Att | Yds |
| 1. | Brandon Banks, 2008-0957 | 1,625 |
| 2. | Andre Coleman, 1990-9360 | 1,458 |
| 3. | Dimitrie Scott, 1985-86, 88-8968 | 1,297 |
| 4. | Tyler Lockett, 2011-1237 | 1,251 |
| 5. | Ossie Cain, 1965-6756 | 1,037 |
| 6. | Aubrey Quarles, 2009-1044 | 1,006 |
| 7. | Henry Hawthorne, 1969-7036 | 921 |
| 8. | Mack Herron, 1968-6935 | 916 |
| 9. | Darren Sproles, 2001-0435 | 846 |
| 10. | Terence Newman, 1999-200232 | 834 |
| | | |

AVERAGE

Season (min. 1.2 attempts/game)

| | 1.78 | | |
|--|---|--|--|
| Rk | Player, Year Att | Yds | Avg. |
| 1. | Tyler Lockett, 201116 | 563 | 35.2 |
| 2. | William Powell, 201021 | 726 | 34.6 |
| 3. | Tyler Lockett, 201221 | 688 | 32.8 |
| 4. | Mack Herron, 196820 | 583 | 29.2 |
| 5. | Brandon Banks, 200939 | 1,127 | 28.9 |
| 6. | Andre Coleman, 199315 | 434 | 28.9 |
| 7. | Jack Richardson, 196012 | 345 | 28.8 |
| 8. | Aaron Lockett, 200114 | 397 | 28.4 |
| 9. | Brandon Banks, 200818 | 498 | 27.7 |
| 10. | Henry Hawthorne, 197023 | 632 | 27.5 |
| • | | | |
| Gar | eer (Minimum 20 attempts) | | |
| Gar Rk | eer (Minimum 20 attempts) Player, Years Att | Yds | Avg. |
| | • | Yds 726 | Avg. 34.6 |
| Rk | Player, Years Att | | |
| Rk 1. | Player, Years Att William Powell, 2009-1021 | 726 | 34.6 |
| Rk 1. 2. | Player, Years Att William Powell, 2009-10 21 Tyler Lockett, 2011-12 37 | 726 1,251 | 34.6 33.8 |
| Rk 1. 2. 3. | Player, Years Att William Powell, 2009-10 .21 Tyler Lockett, 2011-12 .37 Brandon Banks, 2008-09 .57 | 726 1,251 1,625 | 34.6 33.8 28.5 |
| Rk 1. 2. 3. 4. | Player, Years Att William Powell, 2009-10 .21 Tyler Lockett, 2011-12 .37 Brandon Banks, 2008-09 .57 Mack Herron, 1968-69 .35 | 726 1,251 1,625 916 | 34.6 33.8 28.5 26.2 |
| Rk 1. 2. 3. 4. 5. | Player, Years Att William Powell, 2009-10. 21 Tyler Lockett, 2011-12. 37 Brandon Banks, 2008-09 57 Mack Herron, 1968-69 35 Terence Newman, 1999-2002 32 | 726 1,251 1,625 916 834 | 34.6 33.8 28.5 26.2 26.1 |
| Rk 1. 2. 3. 4. 5. 6. | Player, Years Att William Powell, 2009-10 .21 Tyler Lockett, 2011-12 .37 Brandon Banks, 2008-09 .57 Mack Herron, 1968-69 .35 Terence Newman, 1999-2002 .32 Henry Hawthorne, 1969-70 .36 Leon Patton, 2006-07 .30 Aaron Lockett, 1998-01 .28 | 726 1,251 1,625 916 834 921 | 34.6 33.8 28.5 26.2 26.1 25.6 |
| Rk 1. 2. 3. 4. 5. 6. 7. | Player, Years Att William Powell, 2009-10 .21 Tyler Lockett, 2011-12 .37 Brandon Banks, 2008-09 .57 Mack Herron, 1968-69 .35 Terence Newman, 1999-2002 .32 Henry Hawthorne, 1969-70 .36 Leon Patton, 2006-07 .30 | 726 1,251 1,625 916 834 921 765 | 34.6 33.8 28.5 26.2 26.1 25.6 25.5 |
| Rk 1. 2. 3. 4. 5. 6. 7. | Player, Years Att William Powell, 2009-10 .21 Tyler Lockett, 2011-12 .37 Brandon Banks, 2008-09 .57 Mack Herron, 1968-69 .35 Terence Newman, 1999-2002 .32 Henry Hawthorne, 1969-70 .36 Leon Patton, 2006-07 .30 Aaron Lockett, 1998-01 .28 | 726 1,251 1,625 916 834 921 765 709 | 34.6 33.8 28.5 26.2 26.1 25.6 25.5 25.3 |

TOUCHDOWNS


| Gai | ne |
|-----|---|
| Yds | Player, Opponent |
| 89. | Eldon Zeller, Iowa State, 10/13/51 |
| 99 | Mack Herron, Virginia Tech, 10/5/68 |
| 100 | Mack Herron, Oklahoma, 11/2/68 |
| 47. | Kent Dean, Colorado, 11/17/84 |
| 99 | Gerald Neasman, Kansas, 11/8/97 |
| 97 | |
| 95 | Terence Newman, Eastern Illinois, 9/14/2002 |
| 98 | |
| 88 | Justin McKinney, Florida Atlantic, 9/9/2006 |
| 95 | Leon Patton, Oklahoma State, 10/7/2006 |
| 85 | James Johnson, Kansas, 11/18/2006 |
| 85. | James Johnson, Texas, 9/29/2007 |
| 98 | Brandon Banks, Nebraska, 11/15/2008 |
| 91 | Brandon Banks, Tennessee Tech, 9/26/2009 |
| 92 | Brandon Banks, Tennessee Tech, 9/26/2009 |
| 97. | Brandon Banks, Texas A&M, 10/17/2009 |
| 98 | Brandon Banks, Oklahoma, 10/31/2009 |
| 100 | William Powell, Baylor, 10/23/2010 |
| 92 | Aubrey Quarles, North Texas, 11/27/2010 |
| 100 | Tyler Lockett, Texas Tech, 10/15/2011 |
| 97 | Tyler Lockett, Kansas, 10/22/2011 |
| 96 | Tyler Lockett, North Texas, 9/15/2012 |
| 100 | Tyler Lockett, Oklahoma State, 11/3/2012 |

Season

| Rk | Player, Year | TDs |
|----|---|-----|
| 1. | Brandon Banks, 2009 | 4 |
| 2. | Tyler Lockett, 2012 | 2 |
| | Tyler Lockett, 2011 | 2 |
| | Mack Herron, 1968 | 2 |
| 5. | Several players with | 1 |
| | Last: William Powell, Aubrey Quarles (2010) | |

Career

| Rk | Player, Year | TD |
|----|------------------------|----|
| 1. | Brandon Banks, 2008-09 | ! |
| 2. | Tyler Lockett, 2011-12 | |
| | James Johnson, 2006-07 | |
| | Mack Herron, 1968-69 | |
| 5. | 11 players with | |



Yds

551

..39 1,127

.30 504

Season Rk Player, Year

1. Brandon Banks, 2009

3. Dimitrie Scott, 1989......

2. Ivan Pearl, 1983 ...



MISCELLANEOUS .2012 (11-2) ..2003 (11-4) 2002 (11-2) .2000 (11-3) .1998 (11-2) ..1997 (11-1) **Most Consecutive Wins** Most Conference Wins8 (1998 - 8 games) Most Consecutive Conference Wins Most Losses Most Consecutive Losses Most Conference Losses7, 10 times Last time: 1989 (0-7) Most Consecutive Conference Losses **Most Ties**3 (1920 - 9 games) **Largest Winning Margin**71. vs. Wichita State. 11/20/1909 **Largest Losing Margin** Game76, vs. Oklahoma, 11/7/42 **Largest Come-From-Behind Victories**21, at Iowa State, 9/25/99(7-28 in **3rd** quarter, won 35-28) ...21, at Missouri, 11/6/0421, at Missouri, 11/0/04 ...(0-21 in **2nd** quarter, won 35-24)21, at Oklahoma State, 10/23/99(0-21 in **1st** quarter, won 44-21)(0-17 in **3rd** quarter, won 35-21) **Margin of Victory** Modern Era Rk Game Score 1. vs. Ball State, 9/16/200076-0 2. vs. Louisiana-Monroe, 9/7/2002..... 3. vs. Akron, 9/23/95 4. vs. Northern Illinois, 9/12/98 ...73-7 vs. Indiana State, 9/5/98 vs. Missouri, 11/20/99..... ..66-0 Pre-WWII Era

LONGEST PLAYS

| Game | |
|-------------|--|
| Rush | |
| Pass | 97, Michael Bishop to Aaron Lockett |
| | vs. Louisiana-Monroe, 9/26/98 |
| | 94, David Allen vs. Iowa State, 9/25/99 |
| | 94, Lamar Chapman vs. Ohio, 9/13/97 |
| Field Goal | |
| Kick Return | 100, Tyler Lockett vs. Oklahoma State, 11/3/2012 |
| | 100, Tyler Lockett at Texas Tech, 10/15/2011 |
| | 100, William Powell at Baylor, 10/23/2010 |
| Int Return | 100, Mario Smith vs. Oklahoma, 10/12/96 |
| Fum Return | 67, Don Meek vs. Kansas, 10/18/24 |
| | |
| | , |

| | | 94, Lamar Chapman vs. Uhio, 9/13/97 |
|----------|----------------------|---|
| Field | Goal | 65, Martin Gramatica vs. Northern Illinois, 9/12/98 |
| Kick | Return1 | 100, Tyler Lockett vs. Oklahoma State, 11/3/2012 |
| | | 100, Tyler Lockett at Texas Tech, 10/15/2011 |
| | | 100, William Powell at Baylor, 10/23/2010 |
| Int R | eturn | 100, Mario Smith vs. Oklahoma, 10/12/96 |
| Fum l | Return | 67, Don Meek vs. Kansas, 10/18/24 |
| DXP | | 100, William Price vs. Indiana State, 9/7/91 |
| FII | RST DOW | 21/1 |
| | | |
| MOS | st First Downs | 3 |
| | | 37, vs. Iowa State, 10/24/98 |
| | | 319 (2003 - 15 games) |
| | | [176 rush, 127 pass, 16 penalty] |
| | | 295 (1998 - 12 games) |
| | | [148 rush, 122 pass, 25 penalty] |
| Га | est First Daw | |
| | est First Dow | |
| | | 3, many times |
| | | Last time: vs. Colorado, 10/24/92 |
| Seaso | on | 129 (1985 - 11 games) |
| Mad | t First Dawns | Ducking |
| | st First Downs | _ |
| | | |
| | | 168 (2002 - 13 games) |
| | | 160 (2001 - 11 games) |
| Eou | oct Firet Dow | ne Duchina |
| | est First Dow | _ |
| Seaso | on | 55 (1989 - 11 games) |
| Mar | ot First Downs | Daning |
| | st First Downs | |
| | | 167 (2007 - 12 games) |
| | | |
| | | 127 (2003 - 15 games) |
| Eo. | oot First Daw | no Dossing |
| | est First Dow | • |
| Seaso | on | 45 (1975 - 11 games) |
| N/ | . Final Danna | D. Danalta |
| | st First Downs | - |
| | | 27 (2011 - 13 games) |
| | | 25 (1998 - 12 games) |
| | | 25 (1993 - 11 games) |
| Га | est First Daw | no Du Donaltu |
| | | ns By Penalty |
| Seaso | on | |
| T | C:l. O | a Highe First Davins |
| | • | e Highs First Downs |
| •••• | Game | Total |
| | vs. Iowa State, 10/2 | |
| 2. | | 3/7132 |
| 4. | | 32 |
| 4. 5. | | , 9/30/9531 /27/201230 |
| J. | , . | 1/2008 |
| | | /200830 |
| | | 30/15/200730 |
| | | 10/20/200730 |
| | | 11/17/200130 |
| | | 30 J/2001 |
| | | pe, 9/26/9830 |
| | | 830 |
| | | |
| PF | NALTIES | |
| <u> </u> | <u>.ivaliild</u> | |

LTIMATITES

Score

71-0

75-5

| Most Penalties | |
|----------------|---|
| Game | 18, vs. Kansas, 10/9/99 [162 yards |
| | 17, vs. Oklahoma, 9/20/2001 [139 yards |
| | 17, vs. Western Illinois, 9/8/90 [108 yards |

| | 118 (1998 - 12 games) 101 (1999 - 11 games) |
|-----------------------------|--|
| Fewest Penalties | |
| Season | |
| | |
| Season | .139, vs. Oklahoma, 9/20/2001 [17 flags] 993 (1998 - 12 games) 860 (1999 - 11 games) |
| | |
| FUMBLES | 310 (1960 - 10 games) [35 Flags] |
| | |
| | |
| | 0, many timesLast time: vs. Oregon, 11/1/3/2013 |
| Season | N/A |
| | |
| Season | 29 (1976 - 11 games) |
| Season | |
| OPPONENT HIG | HS |
| Most Rushing Attempts | 88, Oklahoma, 10/27/62 |
| Most Rushing Yards Game | 768, Oklahoma, 10/15/88 |
| Most Passing Attempts Game | 72, Texas Tech, 10/15/2005 |
| Most Pass Completions | 47, Texas Tech, 10/15/2005 |
| Most Passing Yards Game | |
| Most Touchdown Passes | 8, Texas Tech, 10/10/2009 |

Most Total Plays

Most Total Offense

Most Touchdowns

Game.....

Most Points

Game

.....11, Oklahoma, 10/23/7111, Oklahoma, 11/7/42

...105. Colorado. 10/24/92

..829, Oklahoma, 10/15/88

Rk Game

1. vs. Wichita State, 11/20/1909

2. vs. Drury, 10/12/1910



| Most First Downs | Most Passing Yards | Most Passing Touchdowns |
|--|---|---|
| Game | K-State | K-State4, Michael Bishop vs. ULM, 9/26/98 |
| | Opponent | 4, Brian Kavanagh vs. Oklahoma, 10/26/96 |
| Most Interceptions | Most Passing Touchdowns | |
| Game | K-State4, nine times (Last: vs. lowa State, 11/22/2008) | Opponent |
| | Opponent | |
| · , · · · · · · · · · · · · · · · · · · | | Long Pass |
| Most Interception Return Yards | Most Plays | K-State |
| Game | K-State | vs. Louisiana-Monroe, 9/26/98 |
| Most Punts | Most Total Offense | Most Pass Receptions |
| | K-State | K-State15, Jordy Nelson vs. Missouri State, 9/15/2007 |
| Game | Opponent | Opponent |
| | | Mark Danadala a Vanda |
| | Most First Downs | Most Receiving Yards |
| Highest Punt Average | K-State 37, vs. lowa State, 10/24/98 | K-State |
| Game | Most Points | Oppolicit |
| Most Punt Return Yards | K-State | Most Receiving Touchdowns |
| Game277, Oklahoma, 10/16/48 | Opponent | K-State |
| | | 3, Quincy Morgan vs. Ball St., 9/16/2000 |
| Most Kick Return Yards | Most Penalties | 3, John Williams vs. Austin Peay, 9/5/87 |
| Game235, West Virginia, 10/20/2012 | K-State | Most Field Goals |
| | Opponent | K-State |
| OPPONENT INDIVIDUAL HIGHS | | |
| | | 4, Joe Rheem vs. LaLafayette, 9/18/2004 |
| Most Rushing Yards | | 4, Jamie Rheem vs. Utah St., 10/16/99 |
| Game320, Barry Sanders, Oklahoma St., 10/29/88 | Most Penalty Yards | Opponent |
| Most Passing Yards | K-State | Long Field Goal |
| Game | | K-State |
| 0, 000, 100,000, 100,000, 100,000, 100,000, 100,000, 100,000 | Opportunit | |
| Most Total Offense | Most Quarterback Sacks | Most Punts |
| Game 604, Cody Hodges, Texas Tech, 10/15/2005 | K-State | K-State |
| Most Poss Comulations | Opponent: | Opponent |
| Most Pass Completions | Most Interceptions | |
| Game44, Cody Hodges, Texas Tech, 10/15/2005 | K-State6, vs. Western Illinois, 8/30/86 | Highest Punt Average |
| Most Pass Receptions | Opponent | K-State |
| Game17, Lifford Jackson, La. Tech, 10/1/88 | | |
| ., , , , , , , , , , , , , | INDIVIDUAL | Longest Punt |
| Most Yards Receiving | Most Rushing Attempts | K-State |
| Game255, Joel Filani, Texas Tech, 10/15/2005 | K-State43, Darren Sproles vs. Missouri, 11/22/2003 | Longest Punt Return |
| Most Touchdowns | Opponent 48, Troy Davis, Iowa St., 11/23/96 | K-State |
| Most Touchdowns | Most Rushing Yards | |
| Game | K-State | Longest Kickoff Return |
| DCEC CIVUIIIW DECUDUC | Opponent | K-State100, Tyler Lockett vs. Oklahoma State, 11/3/2012 |
| BSFS STADIUM RECORDS | | |
| TEAM | Most Rushing Touchdowns | Most Tackles |
| Most Rushing Attempts | K-State | Most Tackles K-State |
| K-State70, vs. South Dakota, 9/12/81 | | n-state |
| Opponent | орронова | Most Sacks |
| | Longest Rush | K-State |
| Most Rushing Yards | K-State95, John Hubert vs. Missouri State, 9/1/2012 | |
| K-State | | |
| Opponent | Most Pass Attempts | Most Interceptions |
| Most Rushing Touchdowns | K-State | K-State4, Jaime Mendez vs. Temple, 9/26/92 |
| K-State | Opponent | n-state |
| Opponent | Most Pass Completions | |
| | K-State | |
| Most Passing Attempts | Opponent | |
| K-State | | |
| Opponent | Most Dessing Vards | |
| Most Passing Completions | Most Passing Yards | |
| K-State32, vs. Kansas, 10/6/2007 | K-State | |
| Opponent | | |

2012 BIG 12 CHAMPIONS - 153 -



YEAR-BY-YEAR OFFENSE

| | RECORD | | RUSI | HING | | | | PAS | SING | | | T01 | TAL OFFEN | ISE | PUN | IT RETU | RN | KIC | K RETURI | N | IN | T RETURI | I | | PENALTY | | |
|--------------|----------------|------------|--------------|----------|----------------|------------|------------|--------|--------------|--------|----------------|------------|--------------|----------------|----------|------------|----|----------|------------|----|----------|------------|----|------------|------------|------------|--------------|
| YEAR | W-L-T | ATT | YDS | TD | YPG | ATT | CPL | INT | YDS | TD | YPG | PLAYS | YDS | YPG | ATT | YDS | TD | ATT | YDS | TD | INT | YDS | TD | FD | YDS | PTS | PPG |
| 1949 | 2-8-0 | 476 | 2010 | 19 | 201.0 | 178 | 66 | 24 | 1012 | 8 | 101.2 | 654 | 3022 | 302.2 | 25 | 423 | 0 | 33 | 678 | 0 | 15 | 235 | 0 | - | - | 191 | 18.5 |
| 1950 | 1-9-1 | 441 | 1542 | 13 | 140.2 | 197 | 60 | 29 | 859 | 3 | 78.1 | 638 | 2401 | 218.3 | 18 | 241 | 0 | | n/a | | 8 | 82 | 2 | - | - | 122 | 12.2 |
| 1951 | 1-7-1 | 324 | 655 | 6 | 72.7 | 190 | 68 | 22 | 941 | 4 | 104.6 | 514 | 1596 | 177.3 | 25 | 168 | 0 | 42 | 688 | | 17 | 88 | 1 | - | - | 73 | 8.1 |
| 1952 | 1-9-0 | 402 | 919 | 6 | 91.9 | 166 | 70 | 20 | 778 | 5 | 77.8 | 568 | 1697 | 169.7 | 20 | 229 | 1 | | n/a | | 10 | 85 | 0 | - | | 81 | 8.1 |
| 1953 | 6-3-1 | 469 | 2274 | 22 | 227.4 | 102 | 26 | 3 | 610 | 6 | 61.0 | 535 | 2884 | 288.4 | 13 | 305 | 0 | 27 | n/a | ٥ | 14 | 176 | 0 | 1/1 | EOC - | 198 | 19.8 |
| 1954 | 7-3-0 4-6-0 | 490 | 2268 | 19 22 | 226.8 150.3 | 102 97 | 30 | 6 9 | 678 378 | 2 | 67.8 37.8 | 592 | 2946 | 294.6 188.1 | 15 23 | 230 230 | 0 | 27 26 | 478 442 | 0 | 20 | | 1 | 141 | 596 | 191 165 | 19.1 |
| 1955 1956 | 3-7-0 | 466 495 | 1503 1926 | 13 | 192.6 | 117 | 39 | 17 | 656 | 7 | 65.6 | 563 612 | 1881 2582 | 258.2 | 20 | 196 | 0 | 39 | 561 | 0 | 8 | | | 102 | 631 | 143 | 14.3 |
| 1957 | 3-6-1 | 577 | 2262 | 16 | 226.2 | 115 | 44 | 14 | 527 | 1 | 52.7 | 692 | 2789 | 278.9 | 29 | 322 | 0 | 25 | 411 | 0 | 8 | 132 | 0 | 151 | 502 | 124 | 12.4 |
| 1958 | 3-7-0 | 486 | 1534 | 11 | 153.4 | 162 | 84 | 15 | 962 | 3 | 96.2 | 648 | 2496 | 249.6 | 31 | 230 | 0 | 37 | 724 | 0 | 9 | 117 | 0 | 155 | 339 | 110 | 11.0 |
| 1959 | 2-8-0 | 434 | 1218 | 9 | 121.8 | 210 | 92 | 13 | 934 | 5 | 93.4 | 644 | 2152 | 215.2 | 16 | 143 | 0 | 43 | 701 | 0 | 8 | - | - | 132 | 468 | 109 | 10.7 |
| 1960 | 1-9-0 | 313 | 918 | 7 | 91.8 | 163 | 61 | 11 | 644 | 4 | 64.4 | 476 | 1562 | 156.2 | 19 | 114 | 0 | 48 | 990 | 0 | 6 | 79 | 0 | 75 | 310 | 78 | 7.8 |
| 1961 | 2-8-0 | 427 | 845 | 5 | 84.5 | 100 | 36 | 7 | 484 | 3 | 48.4 | 527 | 1329 | 132.9 | 23 | 239 | 0 | 37 | 600 | 0 | 10 | 87 | 0 | 86 | 353 | 58 | 5.8 |
| 1962 | 0-10-0 | 368 | 985 | 4 | 98.5 | 155 | 53 | 15 | 681 | 2 | 68.1 | 523 | 1666 | 166.6 | 18 | 174 | 0 | 43 | 815 | 0 | 8 | 76 | 0 | 102 | 350 | 39 | 3.9 |
| 1963 | 2-7-0 | 376 | 1196 | 7 | 132.9 | 165 | 77 | 10 | 807 | 4 | 80.7 | 541 | 2004 | 222.6 | 24 | 250 | 0 | 31 | 613 | 0 | | n/a | | 118 | 324 | 91 | 10.1 |
| 1964 | 3-7-0 | 444 | 1282 | 7 | 128.2 | 100 | 44 | 12 | 493 | 1 | 49.3 | 544 | 1775 | 177.5 | 28 | 245 | 0 | 27 | 469 | 0 | 8 | - | - | 90 | 540 | 64 | 6.4 |
| 1965 | 0-10-0 | 368 | 745 | 3 | 74.5 | 238 | 83 | 25 | 982 | 2 | 98.2 | 606 | 1727 | 172.7 | 17 | 166 | 0 | 50 | 839 | 0 | 11 | - | - | 108 | 376 | 43 | 4.3 |
| 1966 | 0-9-1 | 406 | 1302 | 6 | 130.2 | 201 | 81 | 21 | 1207 | 3 | 120.7 | 607 | 2509 | 250.9 | 19 | 110 | 0 | 39 | 642 | 0 | | n/a | | - | - | 66 | 6.6 |
| 1967 | 1-9-0 | 380 | 563 | 8 | 56.3 | 221 | 112 | 15 | 1251 | 3 | 125.1 | 601 | 1814 | 181.4 | 24 | 246 | 0 | 34 | 555 | 0 | 11 | 69 | 0 | 110 | 441 | 90 | 9.0 |
| 1968 | 4-6-0 | 386 | 930 | 0 | 93.0 | 304 | 153 | 23 | 1947 | 10 | 194.7 | 680 | 2877 | 287.7 | 25 | 235 | 3 | 35 | 757 | 2 | 15 | 143 | 1 | 99 | 599 | 194 | 19.4 |
| 1969 | 5-5-0 | 446 | 1395 | 29 | 139.5 | 379 | 197 | 19 | 2501 | 14 | 250.1 | 825 | 3896 | 389.6 | 40 | 306 | 0 | 32 | 686 | 0 | 14 | 134 | 0 | 206 | 581 | 319 | 31.9 |
| 1970 | 6-5-0 | 438 | 1245 | 17 | 113.2 | 410 | 196 | 34 | 2441 | 8 | 221.9 | 848 | 3686 | 335.1 | 33 | 232 | 1 | 37 | 843 | 0 | 16 | 245 | 0 | 202 | 766 | 190 | 17.2 |
| 1971 | 5-6-0 | 557 | 1997 | 22 | 181.5 | 337 | 157 | 14 | 1780 | 8 | 161.8 | 894 | 3777 | 343.4 | 22 | 187 | 0 | 45 | 808 | 0 | 11 | 162 | 0 | 212 | 633 | 219 | 19.9 |
| 1972 | 3-8-0 | 408 | 1354 | 10 | 123.1 | 368 | 165 | 30 | 1977 | 12 | 179.7 | 776 | 3331 | 302.8 | 15 | 54 | 0 | 52 | 856 | 0 | 13 | 97 | 1 | 172 | 588 | 169 | 15.4 |
| 1973 1974 | 5-6-0 4-7-0 | 641 | 2443 1918 | 16 15 | 222.1 174.4 | 175 233 | 78 102 | 17 | 1088 1236 | 5 7 | 98.9 112.4 | 816 814 | 3531 3154 | 321.0 286.7 | 18 22 | 95 259 | 0 | 38 | 629 613 | 0 | 15 10 | 201 | 2 | 192 192 | 687 | 176 193 | 16.0 17.5 |
| 1974 | 3-8-0 | 581 536 | 1615 | 8 | 146.8 | 165 | 57 | 9 | 756 | 2 | 68.7 | 701 | 2371 | 215.5 | 17 | 104 | 0 | 42 | 790 | 0 | 6 | 74 | 0 | 139 | 609 582 | 193 | 8.1 |
| 1976 | 1-10-0 | 491 | 1342 | 14 | 122.0 | 229 | 94 | 21 | 1258 | 4 | 114.4 | 720 | 2600 | 236.4 | 18 | 104 | 1 | 48 | 642 | 0 | 11 | 190 | 1 | 154 | 480 | 155 | 14.1 |
| 1977 | 2-9-0 | 499 | 1370 | 10 | 124.5 | 280 | 125 | 23 | 1733 | 5 | 157.5 | 779 | 3103 | 282.1 | 29 | 204 | 1 | 37 | 539 | 0 | 11 | 148 | 1 | 175 | 602 | 131 | 11.9 |
| 1978 | 4-7-0 | 499 | 1680 | 20 | 152.7 | 274 | 141 | 20 | 2019 | 9 | 183.5 | 773 | 3699 | 336.3 | 21 | 196 | 1 | 45 | 926 | 0 | 10 | 159 | 0 | 198 | 473 | 201 | 18.3 |
| 1979 | 3-8-0 | 517 | 1577 | 10 | 143.4 | 266 | 133 | 22 | 1621 | 9 | 147.4 | 783 | 3198 | 290.7 | 15 | 89 | 0 | 26 | 395 | 0 | 10 | 52 | 1 | 180 | 430 | 154 | 14.0 |
| 1980 | 4-7-0 | 479 | 1445 | 12 | 131.4 | 225 | 102 | 18 | 1274 | 4 | 115.8 | 704 | 2719 | 247.2 | 22 | 120 | 0 | 19 | 370 | 0 | 10 | 131 | 0 | 151 | 515 | 129 | 11.7 |
| 1981 | 2-9-0 | 549 | 1678 | 13 | 152.5 | 194 | 91 | 16 | 1260 | 8 | 114.5 | 743 | 2938 | 267.1 | 14 | 76 | 0 | 27 | 478 | 0 | 8 | 38 | 0 | 167 | 607 | 164 | 14.9 |
| 1982 | 6-5-1 | 579 | 1962 | 15 | 178.4 | 238 | 114 | 9 | 1541 | 11 | 140.1 | 817 | 3503 | 318.5 | 27 | 182 | 0 | 19 | 296 | 0 | 19 | 175 | 1 | 197 | 651 | 227 | 20.6 |
| 1983 | 3-8-0 | 500 | 1741 | 16 | 158.3 | 263 | 126 | 20 | 1661 | 8 | 151.0 | 763 | 3402 | 309.3 | 19 | 57 | 0 | 44 | 686 | 0 | 9 | 29 | 0 | 197 | 473 | 186 | 16.9 |
| 1984 | 3-7-1 | 495 | 1671 | 11 | 151.9 | 213 | 97 | 10 | 1091 | 6 | 99.2 | 708 | 2762 | 251.1 | 19 | 104 | 0 | 29 | 599 | 1 | 11 | 305 | 4 | 164 | 574 | 185 | 16.8 |
| 1985 | 1-10-0 | 437 | 940 | 5 | 85.5 | 268 | 118 | 16 | 1274 | 6 | 115.8 | 705 | 2214 | 201.3 | 22 | 246 | 0 | 36 | 601 | 0 | 13 | 96 | 1 | 129 | 545 | 101 | 9.2 |
| 1986 | 2-9-0 | 503 | 1418 | 8 | 128.9 | 248 | 108 | 19 | 1375 | 5 | 125.0 | 751 | 2793 | 253.9 | 22 | 151 | 1 | 45 | 832 | 0 | 20 | 226 | 1 | 154 | 614 | 134 | 12.2 |
| 1987 | 0-10-1 | 427 | 1394 | 5 | 126.7 | 299 | 143 | 17 | 1575 | 10 | 143.2 | 726 | 2969 | 269.9 | 10 | 79 | 0 | 52 | 979 | 0 | 10 | 158 | 1 | 174 | 618 | 135 | 12.3 |
| 1988 | 0-11-0 | 367 | 1182 | 5 | 107.5 | 443 | 227 | 24 | 2578 | 15 | 234.4 | 810 | 3760 | 341.8 | 12 | 99 | 0 | 54 | 920 | 0 | 13 | 136 | 0 | 211 | 565 | 171 | 15.5 |
| 1989 | 1-10-0 | 349 | 657 | 8 | 59.7 | 403 | 213 | 13 | 2289 | 8 | 208.1 | 752 | 2946 | 267.8 | 15 | 135 | 0 | 44 | 859 | 0 | 8 | 81 | 0 | 187 | 499 | 134 | 12.2 |
| 1990 | 5-6-0 | 438 | 1298 | 23 | 118.0 | 346 | 180 | 12 | 2484 | 8 | 225.8 | 784 | 3782 | 343.8 | 23 | 205 | 1 | 35 | 725 | 0 | 19 | 231 | 1 | 201 | 526 | 255 | 23.2 |
| 1991 1992 | 7-4-0 5-6-0 | 469 | 1756 1163 | 21 | 159.6 105.7 | 338 251 | 184 | 16 | 2475 1521 | 12 | 225.0 138.3 | 807 690 | 4231 2684 | 384.6 | 32 35 | 298 | 0 | 33 | 663 | 0 | 12 | 115 301 | 2 | 234 153 | 570 | 263 | 23.9 |
| 1993 | 9-2-1 | 439 | 1168 | 18 20 | 105.7 | 355 | 120 186 | 13 | 2698 | 16 | 245.3 | 765 | 3866 | 244.0 351.5 | 27 | 340 362 | 1 | 24 | 531 | 0 | 21 12 | 92 | 0 | 214 | 676 814 | 195 288 | 17.7 26.2 |
| 1994 | 9-3-0 | 403 | 1386 | 21 | 126.0 | 351 | 205 | 6 | 2614 | 18 | 237.6 | 754 | 4000 | 363.6 | 36 | 336 | 0 | 22 | 524 | 0 | 12 | 118 | 1 | 227 | 655 | 305 | 27.7 |
| 1995 | 10-2-0 | 511 | 1893 | 22 | 172.1 | 300 | 192 | 12 | | 27 | 229.6 | 811 | 4419 | 401.7 | 40 | 495 | 1 | 24 | 487 | 0 | 13 | 147 | 2 | 247 | 659 | 402 | 36.5 |
| 1996 | 9-3-0 | 428 | 1495 | 21 | 135.9 | 304 | 176 | 7 | | | 184.5 | 732 | 3525 | 320.5 | 28 | 284 | 1 | 20 | 487 | 0 | 13 | 215 | 1 | 204 | 666 | 325 | 29.5 |
| 1997 | 11-1-0 | 541 | 2422 | 29 | 220.2 | 204 | 88 | 9 | | 14 | 152.2 | 745 | 4096 | 372.4 | 43 | 560 | 2 | 18 | 470 | 1 | 5 | 41 | 1 | 204 | 644 | 383 | 34.8 |
| 1998 | 11-2-0 | 571 | 2699 | 42 | 224.9 | 316 | 179 | 5 | | 23 | 253.5 | 887 | 5741 | 478.4 | 39 | 832 | 5 | 23 | 531 | 0 | 16 | 142 | 2 | 295 | 993 | 576 | 48.0 |
| 1999 | 11-1-0 | 526 | 2032 | 31 | 184.7 | 256 | 116 | 9 | 2090 | 14 | 190.0 | 782 | 4122 | 374.7 | 43 | 480 | 3 | 30 | 728 | 0 | 21 | 282 | 5 | 203 | 860 | 433 | 39.4 |
| 2000 | 11-3-0 | 595 | 2575 | 42 | 198.1 | 338 | 166 | 13 | 2755 | 19 | 211.9 | 933 | 5330 | 410.0 | 41 | 708 | 4 | 34 | 631 | 0 | 20 | 138 | 1 | 276 | 931 | 514 | 39.5 |
| 2001 | 6-6-0 | 606 | 2835 | 34 | 257.7 | 250 | 110 | 16 | 1497 | 8 | 136.1 | 856 | 4332 | 393.8 | 35 | 379 | 0 | 28 | 690 | 1 | 18 | 188 | 1 | 239 | 721 | 327 | 29.7 |
| 2002 | 11-2-0 | 655 | 3433 | 53 | 264.1 | 223 | 120 | 6 | 2066 | 14 | 158.9 | 878 | 5499 | 423.0 | 50 | 687 | 5 | 21 | 476 | 1 | 20 | 339 | 5 | 273 | 759 | 582 | 44.8 |
| 2003 | 11-4-0 | 688 | 3429 | 42 | 228.6 | 371 | 194 | 17 | 3186 | 25 | 212.4 | 1059 | 6615 | 441.0 | 48 | 530 | 4 | 23 | 506 | 0 | 20 | 156 | 2 | 319 | 726 | 549 | 36.6 |
| 2004 | 4-7-0 | 480 | 2044 | 25 | 185.8 | 314 | 176 | | | | 177.9 | 794 | 4001 | 363.7 | 26 | 171 | 0 | 38 | 840 | 0 | 10 | 155 | 4 | 225 | 498 | 326 | 29.6 |
| 2005 | 5-6-0 | 432 | 1522 | 16 | 138.4 | 318 | 164 | 12 | 2215 | 15 | 201.4 | 750 | 3737 | 339.7 | 31 | 347 | 3 | 36 | 694 | 1 | 8 | 112 | 1 | 192 | 827 | 289 | 26.3 |
| 2006 | 7-6-0 | 372 | 1497 | 16 | 115.2 | 415 | 214 | 20 | 2601 | 10 | 200.1 | 787 | 4098 | 315.2 | 25 | 391 | 3 | 36 | 977 | 3 | 10 | 137 | 1 | 203 | 732 | 296 | 22.8 |
| 2007 | 5-7-0 | 351 | 1593 | 23 | 132.8 | 510 | 322 | 12 | | 21 | 285.4 | 861 | 5018 | 418.2 | 34 | 766 | 5 | 52 | 1026 | 1 | 17 | 103 | 1 | 267 | 903 | 422 | 35.2 |
| 2008 | 5-7-0 | 408 | 1590 | 26 | 132.5 | 425 | 250 | 10 | | 22 | 269.6 | 833 | 4825 | 402.1 | 37 | 428 | 5 | 60 | 1396 | 1 | 10 | 145 | 1 | 250 | 549 | 419 | 34.9 |
| 2009 | 6-6-0 | 504 | 2159 | 22 | 179.9 | 298 | 175 | 8 | 2033 | 7 | 169.4 | 802 | 4192 | 349.3 | 25 | 260 | 0 | 50 | 1316 | 4 | 13 | 131 | 1 | 222 | 723 | 276 | 23.0 |
| 2010 | 7-6-0 | 554 | 2593 | 40 | 199.5 | 293 | 189 | 8 | | 16 | 179.3 | 847 | 4924 | 378.8 | 23 | 189 | 0 | 57 | 1421 | 2 | 13 | 125 | 0 | 250 | 504 | 437 | 33.6 |
| 2011 | 10-3-0 | 606 | 2411 | 34 | 185.5 | 290 | 167 | 6 | | 13 | 151.5 | 896 | 4381 | 337.0 | 19 | 160 | 0 | 50 | 1260 | 2 | 18 | 273 | 3 | 255 | 465 | 413 | 31.8 |
| 2012 | 11-2-0 | 526 | 2522 | 42 | 194.0 | 315 | 203 | 9 | 2696 | 16 | 207.4 | 841 | 5218 | 401.4 | 19 | 360 | 1 | 37 | 1082 | 2 | 18 | 270 | 2 | 282 | 403 | 505 | 38.8 |

Regular season games only by NCAA policy through 2001; Statistics reflect bowl games starting in 2002



YEAR-BY-YEAR DEFENSE

| | RECORD | | RUSI | HING | | | | PAS | SING | | | T01 | TAL DEFEN | ISE | PUN | T RETUR | RN | KIC | K RETURI | N | IN: | T RETURN | | | PENALTY | | |
|--------------|-----------------|------------|--------------|----------|----------------|------------|-----|-----|--------------|------|-------|------------|--------------|----------------|----------|------------|----|----------|------------|-----|-------|------------|----|-----|------------|------------|--------------|
| YEAR | W-L-T | ATT | YDS | TD | YPG | ATT | CPL | INT | | TD | YPG | PLAYS | YDS | YPG | ATT | YDS | | ATT | YDS | TD | INT | | TD | FD | YDS | PTS | PPG |
| 1949 | 2-8-0 | - | - | - | - | - | - | - | - | - | - | - | - | - | - | - | - | - | - | - | - | - | - | - | - | 257 | 25.7 |
| 1950 | 1-9-1 | - | - | - | - | - | - | - | - | - | - | - | - | - | - | - | - | - | - | - | - | - | - | - | - | 355 | 32.3 |
| 1951 | 1-7-1 | - | - | - | - | - | - | - | - | - | - | - | - | - | - | - | - | - | - | - | - | - | - | - | - | 228 | 25.3 |
| 1952 | 1-9-0 | - | - | - | - | - | - | - | - | - | - | - | - | - | - | - | - | - | - | - | - | - | - | - | - | 255 | 25.5 |
| 1953 | 6-3-1 | - | - | - | - | - | - | - | - | - | - | - | - | - | - | - | - | - | - | - | - | - | - | - | - | 116 | 11.6 |
| 1954 | 7-3-0 | - | 1960 | - | 196.0 | 101 | 45 | 6 | 515 | - | 51.5 | - | 2475 | 247.5 | - | - | - | - | - | - | 9 | - | - | 129 | 508 | 154 | 15.4 |
| 1955 | 4-6-0 | - | 1724 | - | 172.4 | 148 | 58 | 20 | 920 | - | 92.0 | - | 2644 | 264.4 | - | - | - | - | - | - | 9 | - | - | 151 | 526 | 191 | 19.1 |
| 1956 | 3-7-0 | - | 2540 | - | 254.0 | 130 | 54 | 8 | 902 | - | 90.2 | - | 3442 | 344.2 | - | - | - | - | - | - | 17 | - | - | 169 | 562 | 259 | 25.9 |
| 1957 | 3-6-1 | - | 2094 | - | 209.4 | 134 | 59 | 8 | 925 | - | 92.5 | - | 3019 | 301.9 | - | - | - | - | - | - | 14 | - | - | 151 | 687 | 166 | 16.6 |
| 1958 | 3-7-0 | - | 1899 | - | 189.9 | 127 | 66 | 9 | 908 | - | 90.8 | - | 2807 | 280.7 | - | - | - | - | - | - | 15 | - | - | 139 | 692 | 192 | 19.2 |
| 1959 | 2-8-0 | - | 2203 | - | 220.3 | 167 | 79 | 8 | 1194 | - | 119.4 | - | 3397 | 339.7 | - | - | - | - | - | - | 13 | - | - | 181 | 525 | 266 | 26.6 |
| 1960 | 1-9-0 | - | 3132 | - | 313.2 | 105 | 53 | 7 | 619 | - | 61.9 | - | 3751 | 375.1 | - | - | - | - | - | - | 11 | - | - | 216 | 514 | 316 | 31.6 |
| 1961 | 2-8-0 | - | 2771 | - | 277.1 | 109 | 42 | 10 | 687 | - | 68.7 | - | 3458 | 345.8 | - | - | - | - | - | - | 7 | - | - | 182 | 525 | 232 | 23.2 |
| 1962 | 0-10-0 | | 3068 | - | 306.8 | 115 | 51 | 8 | 727 | - | 72.7 | - | 3795 | 379.5 | - | - | - | - | - | - | 15 | - | - | 212 | 686 | 283 | 28.3 |
| 1963 | 2-7-0 | - | 2323 | - | 258.1 | 147 | 72 | - | 1006 | - | 111.8 | - | 3329 | 369.9 | - | - | - | - | - | - | 7 | - | - | 185 | 356 | 222 | 24.7 |
| 1964 | 3-7-0 | | 2162 | - | 216.2 | 156 | 71 | 8 | 980 | - | 98.0 | - | 3142 | 314.2 | - | - | - | - | - | - | 12 | - | - | 171 | 511 | 186 | 18.6 |
| 1965 | 0-10-0 | - | 2822 | - | 282.2 | 180 | 83 | 11 | 1078 | - | 107.8 | - | 3900 | 390.0 | - | - | - | - | - | - | 25 | - | - | 206 | 775 | 296 | 29.6 |
| 1966 | 0-9-1 | - | - | - | - | - | - | - | - | - | - | - | - | - | - | - | - | - | - | - | - | - | - | - | - | 226 | 22.6 |
| 1967 | 1-9-0 | - | 2297 | - | 229.7 | 172 | 96 | 11 | 1197 | - | 119.7 | - | 3494 | 349.4 | - | - | - | - | - | - | 15 | - | - | 202 | 657 | 263 | 26.3 |
| 1968 | 4-6-0 | - | 2191 | - | 219.1 | 243 | 107 | 15 | | - | 143.8 | | 3629 | 362.9 | - | - | - | - | - | - | 23 | - | - | 185 | 478 | 247 | 24.7 |
| 1969 | 5-5-0 | - | 1182 | - | 118.2 | 266 | 111 | 14 | 1764 | - | 176.4 | - | 2946 | 294.6 | - | - | - | - | - | - | 19 | - | - | 147 | 510 | 233 | 23.3 |
| 1970 | 6-5-0 | - | 1685 | - | 153.2 | 326 | 148 | | 1664 | - 10 | 151.3 | 770 | 3349 | 304.5 | - 20 | - 040 | 1 | - 07 | | - 1 | 34 | 100 | - | 192 | 861 | 218 | 19.8 |
| 1971 | 5-6-0 | 522 | 2131 | 22 | 193.7 | 250 | 132 | 11 | 1865 | 16 | 169.5 | 772 | 3996 | 363.3 | 29 | 249 | 1 | 27 | 501 | 1 | 14 | 136 | 0 | 214 | 528 | 296 | 26.9 |
| 1972 | 3-8-0 | 684 | 3115 | 35 | 283.2 | 245 | 132 | | 1747 | 11 | 158.8 | 929 | 4862 | 442.0 | 33 | 537 | 4 | 28 | 405 | 0 | 30 | 509 | 4 | 271 | 583 | 407 | 37.0 |
| 1973 | 5-6-0 | 563 | 2581 | 25 | 234.6 | 219 | 108 | 15 | 1442 | 10 | 131.1 | 782 | 4023 | 365.7 | 15 | 62 | 2 | 28 | 574 | 0 | 17 | 214 | 0 | 228 | 573 | 260 | 23.6 |
| 1974 | 4-7-0 | 606 | 2416 | 23 | 219.6 | 189 | 104 | | 1464 | 11 | 133.1 | 795 | 3880 | 352.7 | 22 37 | 388 | 1 | 35 | 597 | 0 | 9 | 160 | 0 | 207 | 635 | 283 | 25.7 |
| 1975 | 3-8-0 | 644 | 2624 | 17 | 238.5 | 202 | 95 | | 1341 | 13 | 121.9 | 846 | 3965 | 360.5 | | 258 | 0 | 23 | 484 | | 16 | 127 | 0 | 217 | 496 | 248 | 22.5 |
| 1976 1977 | 1-10-0 2-9-0 | 688 616 | 2879 2639 | 37 26 | 261.7 239.9 | 199 218 | 94 | 11 | 1165 1466 | 10 | 105.9 | 887 834 | 4044 | 367.6 373.2 | 29 35 | 106 210 | 0 | 25 26 | 529 490 | 0 | 21 23 | 173 154 | 0 | 206 | 790 691 | 347 286 | 31.5 26.0 |
| 1978 | 4-7-0 | 619 | 2688 | 20 | 244.4 | 197 | 102 | | 1591 | 12 | 144.6 | 816 | 4105 4279 | 389.0 | 27 | 180 | 0 | 25 | 384 | 0 | 20 | 136 | 0 | 210 | 578 | 342 | 31.1 |
| 1979 | 3-8-0 | 560 | 2251 | 20 | 204.6 | 227 | 127 | 10 | 1574 | 5 | 143.1 | 787 | 3825 | 347.7 | 22 | 124 | 0 | 27 | 618 | 1 | 22 | 219 | 0 | 214 | 630 | 225 | 20.5 |
| 1980 | 4-7-0 | 626 | 2896 | 17 | 263.3 | 152 | 75 | | 1005 | 8 | 91.4 | 778 | 3901 | 354.6 | 20 | 57 | 0 | 18 | 325 | 1 | 18 | 153 | 0 | 203 | 612 | 212 | 19.3 |
| 1981 | 2-9-0 | 546 | 2293 | 29 | 208.5 | 216 | 129 | 8 | | 9 | 172.7 | 762 | 4193 | 381.2 | 31 | 145 | 0 | 15 | 261 | 0 | 16 | 212 | 1 | 221 | 703 | 297 | 27.0 |
| 1982 | 6-5-1 | 473 | 1952 | 13 | 177.5 | 283 | 137 | 19 | 1508 | 4 | 137.1 | 756 | 3460 | 314.5 | 19 | 118 | 0 | 20 | 357 | 0 | 9 | 149 | 3 | 185 | 561 | 166 | 15.1 |
| 1983 | 3-8-0 | 533 | 2437 | 28 | 221.5 | 262 | 150 | 9 | 2053 | 11 | 186.6 | 795 | 4590 | 417.3 | 27 | 136 | 0 | 19 | 386 | 1 | 20 | 184 | 2 | 244 | 642 | 343 | 31.2 |
| 1984 | 3-7-1 | 599 | 2709 | 35 | 246.3 | 233 | 127 | | 1587 | 8 | 144.3 | 832 | 4296 | 390.5 | 29 | 197 | 0 | 31 | 618 | 0 | 10 | 108 | 1 | 253 | 585 | 330 | 30.0 |
| 1985 | 1-10-0 | 608 | 2569 | 28 | 233.5 | 227 | 114 | 13 | 1557 | 6 | 141.5 | 835 | 4126 | 375.1 | 45 | 356 | 0 | 18 | 335 | 0 | 17 | 127 | 2 | 237 | 636 | 295 | 26.8 |
| 1986 | 2-9-0 | 536 | 2683 | 31 | 243.9 | 261 | 128 | | 1822 | 13 | 165.6 | 797 | 4505 | 409.5 | 41 | 368 | 0 | 22 | 503 | 0 | 20 | 402 | 1 | 227 | 524 | 343 | 31.2 |
| 1987 | 0-10-1 | 639 | 3182 | 40 | 289.3 | 223 | 124 | | 1719 | 11 | 156.3 | 862 | 4901 | 445.5 | 32 | 317 | 0 | 26 | 505 | 0 | 17 | 105 | 1 | 259 | 635 | 421 | 38.3 |
| 1988 | 0-11-0 | 605 | 3449 | 39 | 313.5 | 263 | 134 | 13 | | 17 | 198.1 | 868 | 5629 | 511.7 | 24 | 101 | 0 | 30 | 510 | 0 | 24 | 405 | 2 | 269 | 665 | 448 | 40.7 |
| 1989 | 1-10-0 | 633 | 3306 | 35 | 300.5 | 156 | 95 | 7 | 1422 | 12 | 129.3 | 787 | 4728 | 429.8 | 27 | 266 | 0 | 29 | 554 | 0 | 13 | 156 | 1 | 236 | 657 | 349 | 31.7 |
| 1990 | 5-6-0 | 505 | 2397 | 27 | 217.9 | 306 | 132 | 19 | 2074 | 9 | 188.5 | 811 | 4460 | 405.5 | 34 | 383 | 0 | 43 | 956 | 1 | 12 | 89 | 0 | 238 | 464 | 293 | 26.6 |
| 1991 | 7-4-0 | 486 | 2001 | 15 | 181.9 | 272 | 136 | 12 | | 14 | 169.5 | 758 | 3865 | 351.4 | 20 | 302 | 1 | 44 | 801 | 0 | 17 | 140 | 0 | 198 | 541 | 226 | 20.5 |
| 1992 | 5-6-0 | 531 | 1662 | 17 | 151.1 | 322 | 176 | 21 | | 9 | 190.4 | 853 | 3756 | 341.5 | 47 | 574 | 0 | 22 | 391 | 0 | 13 | 295 | 2 | 215 | 640 | 233 | 21.2 |
| 1993 | 9-2-1 | 482 | 1866 | 13 | 169.6 | 283 | 147 | 12 | 1913 | 10 | 173.9 | 765 | 3779 | 343.6 | 21 | 117 | 0 | 31 | 587 | 0 | 11 | 168 | 1 | 195 | 662 | 210 | 19.1 |
| 1994 | 9-3-0 | 472 | 1842 | 13 | 167.5 | 279 | 130 | 12 | 1596 | 7 | 145.1 | 751 | 3438 | 312.6 | 30 | 235 | 0 | 36 | 647 | 0 | 6 | 81 | 0 | 189 | 649 | 156 | 14.2 |
| 1995 | 10-2-0 | 404 | 1254 | 4 | 114.0 | 269 | 125 | 13 | 1505 | 12 | 136.8 | 673 | 2759 | 250.8 | 16 | 206 | 1 | 41 | 780 | 0 | 12 | 111 | 1 | 154 | 573 | 145 | 13.2 |
| 1996 | 9-3-0 | 493 | 1770 | 10 | 160.9 | 299 | 126 | 13 | 1509 | 9 | 137.2 | 792 | 3279 | 298.1 | 27 | 223 | 0 | 39 | 748 | 0 | 7 | 72 | 0 | 192 | 624 | 172 | 15.6 |
| 1997 | 11-1-0 | 463 | 1429 | 13 | 129.9 | 239 | 99 | 5 | 1369 | 4 | 124.5 | 702 | 2825 | 256.8 | 26 | 184 | 1 | 39 | 748 | 0 | 9 | 168 | 1 | 148 | 559 | 159 | 14.5 |
| 1998 | 11-2-0 | 433 | 1179 | 3 | 98.3 | 326 | 141 | 16 | 2041 | 15 | 170.1 | 759 | 3220 | 268.3 | 9 | 56 | 0 | 48 | 828 | 0 | 5 | 31 | 0 | 178 | 631 | 160 | 13.3 |
| 1999 | 11-1-0 | 378 | 1221 | 13 | 111.0 | 315 | 118 | 21 | 1364 | 5 | 124.0 | 693 | 2585 | 235.0 | 22 | 199 | 0 | 35 | 537 | 0 | 9 | 57 | 0 | 143 | 542 | 144 | 13.1 |
| 2000 | 11-3-0 | 473 | 1276 | 20 | 98.2 | 399 | 204 | 20 | 2241 | 8 | 172.4 | 872 | 3517 | 270.5 | 24 | 113 | 1 | 52 | 824 | 0 | 13 | 75 | 0 | 197 | 720 | 240 | 18.5 |
| 2001 | 6-6-0 | 364 | 1061 | 6 | 96.5 | 320 | 152 | 18 | 1825 | 11 | 165.9 | 684 | 2886 | 262.4 | 31 | 263 | 1 | 38 | 700 | 0 | 16 | 125 | 1 | 179 | 630 | 179 | 16.3 |
| 2002 | 11-2-0 | 446 | 904 | 7 | 69.5 | 418 | 191 | 20 | 2333 | 11 | 179.5 | 864 | 3237 | 249.0 | 27 | 146 | 0 | 69 | 1262 | 0 | 6 | 35 | 0 | 175 | 723 | 154 | 11.8 |
| 2003 | 11-4-0 | 549 | 1627 | 6 | 108.8 | 447 | 224 | 20 | 2619 | 19 | 174.6 | 996 | 4246 | 283.1 | 30 | 171 | 2 | 70 | 1539 | 2 | 17 | 215 | 1 | 232 | 846 | 244 | 16.3 |
| 2004 | 4-7-0 | 394 | 1631 | 23 | 148.3 | 287 | 154 | 10 | 2215 | 19 | 201.4 | 681 | 3846 | 349.6 | 24 | 257 | 1 | 36 | 617 | 0 | 9 | 216 | 1 | 180 | 689 | 337 | 30.6 |
| 2005 | 5-6-0 | 401 | 1418 | 19 | 128.9 | 374 | 208 | 8 | 2536 | 18 | 230.5 | 775 | 3954 | 359.5 | 30 | 295 | 1 | 36 | 630 | 0 | 12 | 146 | 0 | 197 | 688 | 305 | 27.7 |
| 2006 | 7-6-0 | 473 | 1932 | 15 | 148.6 | 384 | 224 | 10 | 2561 | 18 | 197.0 | 857 | 4493 | 345.6 | 25 | 213 | 1 | 35 | 635 | 0 | 20 | 298 | 2 | 239 | 525 | 309 | 23.8 |
| 2007 | 5-7-0 | 464 | 1699 | 16 | 141.6 | 413 | 248 | 17 | 3108 | 27 | 259.0 | 877 | 4807 | 400.6 | 30 | 208 | 0 | 74 | 1588 | 3 | 12 | 164 | 1 | 263 | 694 | 370 | 30.8 |
| 2008 | 5-7-0 | 502 | 2612 | 31 | 217.7 | 424 | 257 | 10 | 3137 | 26 | 261.4 | 926 | 5749 | 479.1 | 23 | 205 | 1 | 45 | 817 | 0 | 10 | 98 | 0 | 302 | 662 | 430 | 35.8 |
| 2009 | 6-6-0 | 362 | 1265 | 10 | 105.4 | 395 | 231 | 13 | 2814 | 25 | 234.5 | 757 | 4079 | 339.9 | 15 | 70 | 1 | 49 | 1024 | 0 | 8 | 97 | 0 | 221 | 733 | 280 | 23.3 |
| | 7-6-0 | 507 | 3008 | 21 | 231.4 | 400 | 221 | 13 | 2786 | 23 | 214.3 | 907 | 5794 | 445.7 | 11 | 67 | 0 | 57 | 1198 | 1 | 8 | 119 | 2 | 282 | 711 | 378 | 29.1 |
| 2010 | 7-0-0 | 007 | | | | | | | | | | | | | | | | | | | | | | | | | |
| 2010 2011 | 10-3-0 | 429 | 1707 | 18 | 131.3 | 478 | 301 | 18 | 3423 | 26 | 263.3 | 907 | 5130 | 394.6 | 19 | 191 | 1 | 60 | 1202 | 0 | 6 | 166 | 0 | 264 | 837 | 363 | 27.9 |



YEAR-BY-YEAR RECORDS

| Year | W-L-T | Pct. | Conf. | Pct. | Finish | H | Overall A | N | AUG | SEP | OCT | NOV | DEC | JAN | Confe H | rence A | Bowl | Final AP Rank | VS. Top 25 | Head Coach |
|--------------|----------------|------|----------------|-------|-------------|----------------|----------------|-------|-------|----------------|----------------|-------|-------|-------|------------|----------------|------|------------------|---------------|---------------------------------|
| 1896 | 0-1-1 | .250 | _ | _ | _ | 0-0-1 | 0-1-0 | 0-0-0 | 0-0-0 | 0-0-0 | 0-0-0 | 0-1-0 | 0-1-1 | 0-0-0 | _ | _ | _ | _ | _ | Ira Pratt |
| 1897 | 1-2-1 | .375 | _ | _ | _ | 1-1-1 | 0-0-1 | 0-0-0 | 0-0-0 | 0-0-0 | 0-0-0 | 1-2-1 | 0-0-0 | 0-0-0 | _ | _ | _ | _ | _ | A.W. Ehrsam |
| 1898 | 1-1-2 | .500 | _ | _ | _ | 1-1-1 | 0-0-1 | 0-0-0 | 0-0-0 | 0-0-0 | 0-0-1 | 1-1-1 | 0-0-0 | 0-0-0 | _ | _ | _ | | _ | O.K. Williamson |
| 1899 | 2-3-0 | .400 | | | | 2-0-0 | 0-3-0 | 0-0-0 | 0-0-0 | 0-0-0 | 1-2-0 | 1-1-0 | 0-0-0 | 0-0-0 | | | _ | | | Albert Hansen |
| 1900 | 2-4-0 | .333 | _ | _ | _ | 1-2-0 | 1-2-0 | 0-0-0 | 0-0-0 | 0-0-0 | 1-2-0 | 1-2-0 | 0-0-0 | 0-0-0 | _ | _ | _ | _ | _ | Fay Moulton |
| 1901 | 3-4-1 | .438 | | | | 2-2-0 | 1-2-1 | 0-0-0 | 0-0-0 | 0-0-0 | 2-1-0 | 1-3-1 | 0-0-1 | 0-0-0 | | _ | | | | Wade Moore |
| 1902 | 2-6-0 | .250 | _ | _ | _ | 2-3-0 | 0-3-0 | 0-0-0 | 0-0-0 | 0-1-0 | 0-3-0 | 2-2-0 | 0-0-0 | 0-0-0 | _ | _ | _ | _ | _ | Cyrus E. Dietz |
| 1903 | 3-4-1 | .438 | | | | 3-3-1 | 0-1-0 | 0-0-0 | 0-0-0 | 0-0-1 | 1-2-0 | 2-2-0 | 0-0-0 | 0-0-0 | | | | | | G.O. Dietz |
| 1904 | 1-6-0 | .143 | _ | _ | _ | 1-3-0 | 0-3-0 | 0-0-0 | 0-0-0 | 0-0-0 | 1-3-0 | 0-3-0 | 0-0-0 | 0-0-0 | _ | _ | _ | _ | _ | Reuben F. Booth |
| 1905 | 6-2-0 | .750 | | | | 5-1-0 | 1-1-0 | 0-0-0 | 0-0-0 | 0-0-0 | 4-1-0 | 2-1-0 | 0-0-0 | 0-0-0 | | | | | | Mike Ahearn |
| 1906 | 5-2-0 | .714 | _ | _ | _ | 4-1-0 | 1-1-0 | 0-0-0 | 0-0-0 | 0-0-0 | 2-1-0 | 3-1-0 | 0-0-0 | 0-0-0 | _ | _ | _ | _ | _ | Mike Ahearn |
| 1907 | 5-3-0 | .625 | | | | 5-2-0 | 0-1-0 | 0-0-0 | 0-0-0 | 0-0-0 | 2-2-0 | 3-1-0 | 0-0-0 | 0-0-0 | | | | | | Mike Ahearn |
| 1908 | 6-2-0 | .750 | _ | _ | _ | 4-1-0 | 2-1-0 | 0-0-0 | 0-0-0 | 0-0-0 | 2-2-0 | 4-0-0 | 0-0-0 | 0-0-0 | _ | _ | _ | _ | _ | Mike Ahearn |
| 1909 | 7-2-0 | .778 | | | | 5-1-0 | 2-1-0 | 0-0-0 | 0-0-0 | 0-0-0 | 3-2-0 | 4-0-0 | 0-0-0 | 0-0-0 | | _ | | | | Mike Ahearn |
| 1910 | 10-1-0 | .909 | _ | _ | _ | 6-0-0 | 4-1-0 | 0-0-0 | 0-0-0 | 1-0-0 | 6-0-0 | 3-1-0 | 0-0-0 | 0-0-0 | _ | _ | _ | _ | _ | Mike Ahearn |
| 1911 | 5-4-1 | .550 | | | | 3-2-1 | 1-2-0 | 1-0-0 | 0-0-0 | 0-0-1 | 1-3-0 | 4-1-0 | 0-0-0 | 0-0-0 | | | | | | Guy Lowman |
| 1912 | 8-2-0 | .800 | _ | _ | _ | 6-0-0 | 2-2-0 | 0-0-0 | 0-0-0 | 1-0-0 | 2-2-0 | 5-0-0 | 0-0-0 | 0-0-0 | _ | _ | _ | _ | _ | Guy Lowman |
| 1913 | 3-4-1 | .438 | 0-2-0 | .000 | 6th | 3-2-0 | 0-2-1 | 0-0-0 | 0-0-0 | 0-0-0 | 1-3-0 | 2-1-1 | 0-0-0 | 0-0-0 | 0-1-0 | 0-1-0 | | | | Guy Lowman |
| 1914 | 1-5-1 | .214 | 0-3-0 | .000 | 7th | 1-3-1 | 0-2-0 | 0-0-0 | 0-0-0 | 0-0-0 | 1-3-1 | 0-2-0 | 0-0-0 | 0-0-0 | 0-1-0 | 0-2-0 | _ | _ | _ | Guy Lowman |
| 1915 | 3-4-1 | .438 | 0-2-1 | .167 | 7th | 2-2-0 | 1-2-1 | 0-0-0 | 0-0-0 | 0-0-0 | 1-3-1 | 2-1-0 | 0-0-0 | 0-0-0 | 0-1-0 | 0-1-1 | | | | John R. Bender |
| 1916 | 6-1-1 | .813 | 1-1-1 | .500 | 4th | 5-0-0 | 1-1-1 | 0-0-0 | 0-0-0 | 1-0-0 | 2-1-1 | 3-0-0 | 0-0-0 | 0-0-0 | 1-0-0 | 0-1-1 | | | | Z.G. Clevenger |
| 1917 | 6-2-0 | .750 | 2-2-0 | .500 | 4th | 5-1-0 | 1-1-0 | 0-0-0 | 0-0-0 | 1-0-0 | 3-0-0 | 2-2-0 | 0-0-0 | 0-0-0 | 1-1-0 | 1-1-0 | | | | Z.G. Clevenger |
| 1918 | 4-1-0 | .800 | _ | | - | 4-0-0 | 0-1-0 | 0-0-0 | 0-0-0 | 1-0-0 | 1-0-0 | 2-1-0 | 0-0-0 | 0-0-0 | _ | _ | | | | Z.G. Clevenger |
| 1919 | 3-5-1 | .388 | 0-3-1 | .125 | 6th | 3-3-1 | 0-2-0 | 0-0-0 | 0-0-0 | 1-0-0 | 2-1-1 | 0-4-0 | 0-0-0 | 0-0-0 | 0-1-1 | 0-2-0 | | | | Z.G. Clevenger |
| 1920 | 3-3-3 | .500 | 0-3-1 | .125 | 8th | 2-2-3 | 1-1-0 | 0-0-0 | 0-0-0 | 0-0-0 | 3-1-1 | 0-4-0 | 0-0-0 | 0-0-0 | 0-2-1 | 0-1-0 | _ | _ | _ | Charles Bachman |
| 1921 | 5-3-0 | .625 | 4-2-0 | .667 | 2nd | 5-0-0 | 0-3-0 | 0-0-0 | 0-0-0 | 0-0-0 | 3-2-0 | 2-1-0 | 0-0-0 | 0-0-0 | 4-0-0 | 0-2-0 | | | | Charles Bachman |
| 1922 | 5-1-2 | .750 | 3-1-2 | .667 | 3rd | 3-0-1 | 2-1-1 | 0-0-0 | 0-0-0 | 0-0-0 | 2-0-2 | 3-1-0 | 0-0-0 | 0-0-0 | 2-1-1 | 1-0-1 | | | | Charles Bachman |
| 1923 | 4-2-2 | .625 | 2-2-2 | .500 | 5th | 3-1-0 | 1-1-2 | 0-0-0 | 0-0-0 | 0-0-0 | 2-0-2 | 2-2-0 | 0-0-0 | 0-0-0 | 1-1-0 | 1-1-2 | | _ | | Charles Bachman |
| 1924 | 3-4-1 | .438 | 1-4-1 | .250 | 8th | 2-3-0 | 1-1-1 | 0-0-0 | 0-0-0 | 0-0-0 | 3-1-0 | 0-3-1 | 0-0-0 | 0-0-0 | 1-3-0 | 0-1-1 | _ | | _ | Charles Bachman |
| 1925 | 5-2-1 | .688 | 3-2-1 | .583 | T3rd C+h | 2-1-1 | 3-1-0 | 0-0-0 | 0-0-0 | 1-0-0 | 2-2-0 | 2-0-1 | 0-0-0 | 0-0-0 | 1-1-1 | 2-1-0 | | | | Charles Bachman |
| 1926 1927 | 5-3-0 3-5-0 | .625 | 2-2-0 2-4-0 | .500 | 6th 8th | 3-1-0 2-2-0 | 2-2-0 1-3-0 | 0-0-0 | 0-0-0 | 0-0-0 1-0-0 | 5-0-0 2-2-0 | 0-3-0 | 0-0-0 | 0-0-0 | 1-1-0 | 1-1-0 1-2-0 | _ | | | Charles Bachman Charles Bachman |
| 1928 | 3-5-0 | .375 | 0-5-0 | .333 | 6th | 2-2-0 | 1-3-0 | 0-0-0 | 0-0-0 | 1-0-0 | 2-2-0 | 0-3-0 | 0-0-0 | 0-0-0 | 0-2-0 | 0-3-0 | | | | A.N. McMillin |
| 1929 | 3-5-0 | .375 | 3-2-0 | .600 | 3rd | 1-2-0 | 2-2-0 | 0-1-0 | 0-0-0 | 0-0-0 | 1-3-0 | 2-2-0 | 0-0-0 | 0-0-0 | 1-2-0 | 2-0-0 | | | | A.N. McMillin |
| 1930 | 5-3-0 | .625 | 3-2-0 | .600 | 3rd | 3-1-0 | 2-2-0 | 0-0-0 | 0-0-0 | 0-0-0 | 1-2-0 | 4-1-0 | 0-0-0 | 0-0-0 | 1-1-0 | 2-1-0 | | | | A.N. McMillin |
| 1931 | 8-2-0 | .800 | 3-2-0 | .600 | 3rd | 3-1-0 | 5-1-0 | 0-0-0 | 0-0-0 | 0-0-0 | 5-0-0 | 2-2-0 | 1-0-0 | 0-0-0 | 1-1-0 | 2-1-0 | | | | A.N. McMillin |
| 1932 | 4-4-0 | .500 | 2-3-0 | .400 | 4th | 4-1-0 | 0-3-0 | 0-0-0 | 0-0-0 | 1-0-0 | 2-3-0 | 1-1-0 | 0-0-0 | 0-0-0 | 2-1-0 | 0-2-0 | | | | A.N. McMillin |
| 1933 | 6-2-1 | .722 | 4-1-0 | .800 | 2nd | 2-1-0 | 4-1-1 | 0-0-0 | 0-0-0 | 1-0-0 | 3-1-0 | 2-1-1 | 0-0-0 | 0-0-0 | 1-1-0 | 3-0-0 | | | | A.N. McMillin |
| 1934 | 7-2-1 | .750 | 4-0-0 | 1.000 | 1st | 4-0-0 | 3-2-1 | 0-0-0 | 0-0-0 | 1-0-0 | 1-2-1 | 5-0-0 | 0-0-0 | 0-0-0 | 3-0-0 | 2-0-0 | _ | _ | | Lynn Waldorf |
| 1935 | 2-4-3 | .389 | 1-2-2 | .400 | 4th | 0-2-1 | 2-2-2 | 0-0-0 | 0-0-0 | 1-0-0 | 0-3-1 | 1-1-2 | 0-0-0 | 0-0-0 | 0-1-1 | 1-1-1 | _ | | _ | Wes Fry |
| 1936 | 4-3-2 | .556 | 2-1-2 | .600 | 3rd | 3-0-1 | 1-3-1 | 0-0-0 | 0-0-0 | 1-0-0 | 2-2-1 | 1-1-1 | 0-0-0 | 0-0-0 | 2-0-1 | 0-1-1 | _ | _ | 0-1-0 | Wes Fry |
| 1937 | 4-5-0 | .444 | 1-4-0 | .200 | T5th | 2-2-0 | 2-3-0 | 0-0-0 | 0-0-0 | 0-0-0 | 2-3-0 | 2-2-0 | 0-0-0 | 0-0-0 | 0-2-0 | 1-2-0 | _ | | 0-1-0 | Wes Fry |
| 1938 | 4-4-1 | .500 | 1-3-1 | .300 | 5th | 2-1-1 | 2-3-0 | 0-0-0 | 0-0-0 | 1-0-0 | 2-2-0 | 1-2-1 | 0-0-0 | 0-0-0 | 1-1-1 | 0-2-0 | _ | _ | 0-1-0 | Wes Fry |
| 1939 | 4-5-0 | .444 | 1-4-0 | .200 | T4th | 2-2-0 | 2-3-0 | 0-0-0 | 0-0-0 | 1-0-0 | 2-2-0 | 1-3-0 | 0-0-0 | 0-0-0 | 0-2-0 | 1-2-0 | _ | _ | 0-2-0 | Wes Fry |
| 1940 | 2-7-0 | .222 | 1-4-0 | .200 | 5th | 2-2-0 | 0-5-0 | 0-0-0 | 0-0-0 | 1-0-0 | 1-3-0 | 0-4-0 | 0-0-0 | 0-0-0 | 1-2-0 | 0-2-0 | _ | _ | 0-1-0 | Hobbs Adams |
| 1941 | 2-5-2 | .333 | 1-3-1 | .300 | 5th | 2-1-1 | 0-4-1 | 0-0-0 | 0-0-0 | 0-0-1 | 0-3-0 | 2-2-1 | 0-0-0 | 0-0-0 | 1-1-0 | 0-2-1 | _ | _ | 0-0-0 | Hobbs Adams |
| 1942 | 3-8-0 | .273 | 2-3-0 | .400 | 4th | 1-3-0 | 2-5-0 | 0-1-0 | 0-0-0 | 1-1-0 | 0-5-0 | 2-2-0 | 0-0-0 | 0-0-0 | 1-2-0 | 1-1-0 | _ | _ | 0-0-0 | Ward Haylett |
| 1943 | 1-7-0 | .125 | 0-5-0 | .000 | 6th | 1-4-0 | 0-3-0 | 0-0-0 | 0-0-0 | 0-0-0 | 1-4-0 | 0-3-0 | 0-0-0 | 0-0-0 | 0-2-0 | 0-3-0 | | _ | 0-0-0 | Ward Haylett |
| 1944 | 2-5-2 | .333 | 1-4-0 | .200 | T5th | 1-2-2 | 1-3-0 | 0-0-0 | 0-0-0 | 0-0-1 | 0-4-0 | 2-1-1 | 0-0-0 | 0-0-0 | 1-2-0 | 0-2-0 | _ | _ | 0-0-0 | Ward Haylett |
| 1945 | 1-7-1 | .167 | 0-5-0 | .000 | 6th | 1-4-0 | 0-3-0 | 0-0-0 | 0-0-0 | 1-0-0 | 0-4-0 | 0-3-0 | 0-0-0 | 0-0-0 | 0-3-0 | 0-2-0 | _ | _ | 0-0-0 | Lud Fiser |
| 1946 | 0-9-0 | .000 | 0-5-0 | .000 | 6th | 0-2-0 | 0-7-0 | 0-0-0 | 0-0-0 | 0-1-0 | 0-3-0 | 0-5-0 | 0-0-0 | 0-0-0 | 0-2-0 | 0-3-0 | _ | _ | 0-1-0 | Hobbs Adams |
| 1947 | 0-10-0 | .000 | 0-5-0 | .000 | 6th | 0-5-0 | 0-5-0 | 0-0-0 | 0-0-0 | 0-2-0 | 0-4-0 | 0-4-0 | 0-0-0 | 0-0-0 | 0-3-0 | 0-2-0 | _ | _ | 0-0-0 | Sam Francis |
| 1948 | 1-9-0 | .100 | 0-6-0 | .000 | 7th | 1-3-0 | 0-5-0 | 0-0-0 | 0-0-0 | 0-1-0 | 1-4-0 | 0-4-0 | 0-0-0 | 0-0-0 | 0-3-0 | 0-3-0 | _ | _ | 0-2-0 | Ralph Graham |
| 1949 | 2-8-0 | .200 | 1-5-0 | .200 | 7th | 2-3-0 | 0-5-0 | 0-0-0 | 0-0-0 | 1-0-0 | 1-4-0 | 0-4-0 | 0-0-0 | 0-0-0 | 1-2-0 | 0-3-0 | _ | | 0-1-0 | Ralph Graham |
| 1950 | 1-9-1 | .150 | 0-6-0 | .000 | 7th | 1-3-0 | 0-6-1 | 0-0-0 | 0-0-0 | 1-2-0 | 0-3-0 | 0-4-0 | 0-0-1 | 0-0-0 | 0-3-0 | 0-3-0 | _ | _ | 0-2-0 | Ralph Graham |
| 1951 | 0-9-0 | .000 | 0-6-0 | .000 | 7th | 0-4-0 | 0-5-0 | 0-0-0 | 0-0-0 | 0-2-0 | 0-4-0 | 0-4-0 | 0-0-0 | 0-0-0 | 0-3-0 | 0-3-0 | _ | _ | 0-1-0 | Bill Meek |
| 1952 | 1-9-1 | .150 | 0-6-0 | .000 | 7th | 1-4-0 | 0-5-0 | 0-0-0 | 0-0-0 | 1-1-0 | 0-4-0 | 0-4-0 | 0-0-0 | 0-0-0 | 0-3-0 | 0-3-0 | _ | _ | 0-2-0 | Bill Meek |
| 1953 | 6-3-1 | .650 | 4-2-0 | .667 | T2nd | 4-1-0 | 2-2-1 | 0-0-0 | 0-0-0 | 1-1-0 | 4-1-0 | 1-1-1 | 0-0-0 | 0-0-0 | 2-1-0 | 2-1-0 | _ | _ | 0-1-0 | Bill Meek |
| _500 | | .500 | | .501 | | | | | | | | | | | | | | | | Siii iiiooli |

156 **#FAMILY** —



| V- · | w | P. | 0 | ъ. | F | | Overall | | AUG | 050 | 00* | no. | BEC | 183* | Confe | | n I | Final AP | VS. | Head |
|--------------|-----------------|------|----------------|-------|-------------|----------------|----------------|-------|-------|----------------|----------------|----------------|-------|-------|----------------|----------------|--------------|------------|----------------|----------------------------|
| Year | W-L-T | Pct. | Conf. | Pct. | Finish | H 210 | A 4 2 0 | N | AUG | SEP | OCT | NOV | DEC | JAN | H 0.1.0 | A 1 2 0 | Bowl | Rank | Top 25 | Coach |
| 1954 1955 | 7-3-0 4-6-0 | .700 | 3-3-0 3-3-0 | .500 | 5th T3rd | 3-1-0 0-4-0 | 4-2-0 4-2-0 | 0-0-0 | 0-0-0 | 2-0-0 0-2-0 | 3-2-0 2-3-0 | 2-1-0 2-1-0 | 0-0-0 | 0-0-0 | 2-1-0 0-3-0 | 1-2-0 3-0-0 | _ | _ | 0-1-0 0-2-0 | Bill Meek Bus Mertes |
| 1956 | 3-7-0 | .300 | 2-4-0 | .333 | T5th | 1-3-0 | 2-4-0 | 0-0-0 | 0-0-0 | 0-2-0 | 1-3-0 | 2-1-0 | 0-0-0 | 0-0-0 | 1-2-0 | 1-2-0 | _ | | 0-2-0 | Bus Mertes |
| 1957 | 3-6-1 | .350 | 2-4-0 | .333 | T5th | 1-3-0 | 2-3-1 | 0-0-0 | 0-0-0 | 1-1-0 | 1-2-1 | 1-3-0 | 0-0-0 | 0-0-0 | 0-3-0 | 2-1-0 | _ | | 0-2-0 | Bus Mertes |
| 1958 | 3-7-0 | .300 | 2-4-0 | .333 | 5th | 2-3-0 | 1-4-0 | 0-0-0 | 0-0-0 | 1-1-0 | 1-3-0 | 1-3-0 | 0-0-0 | 0-0-0 | 1-2-0 | 1-2-0 | _ | _ | 0-1-0 | Bus Mertes |
| 1959 | 2-8-0 | .200 | 1-5-0 | .167 | 7th | 1-4-0 | 1-4-0 | 0-0-0 | 0-0-0 | 1-1-0 | 0-5-0 | 1-2-0 | 0-0-0 | 0-0-0 | 1-2-0 | 0-3-0 | _ | _ | 0-1-0 | Bus Mertes |
| 1960 | 1-9-0 | .100 | 0-7-0 | .000 | 8th | 1-4-0 | 1-5-0 | 0-0-0 | 0-0-0 | 1-1-0 | 0-5-0 | 0-3-0 | 0-0-0 | 0-0-0 | 0-4-0 | 0-3-0 | _ | _ | 0-2-0 | Doug Weaver |
| 1961 | 2-8-0 | .200 | 0-7-0 | .000 | 8th | 1-3-0 | 1-5-0 | 0-0-0 | 0-0-0 | 2-0-0 | 0-4-0 | 0-4-0 | 0-0-0 | 0-0-0 | 0-3-0 | 0-4-0 | _ | _ | 0-1-0 | Doug Weaver |
| 1962 | 0-10-0 | .000 | 0-7-0 | .000 | 8th | 0-4-0 | 0-6-0 | 0-0-0 | 0-0-0 | 0-2-0 | 0-4-0 | 0-4-0 | 0-0-0 | 0-0-0 | 0-4-0 | 0-3-0 | _ | _ | 0-1-0 | Doug Weaver |
| 1963 | 2-7-0 | .222 | 1-5-0 | .167 | 7th | 1-3-0 | 1-4-0 | 0-0-0 | 0-0-0 | 1-1-0 | 0-4-0 | 1-2-0 | 0-0-0 | 0-0-0 | 0-3-0 | 1-2-0 | _ | _ | 0-1-0 | Doug Weaver |
| 1964 | 3-7-0 | .300 | 3-4-0 | .429 | T5th | 2-2-0 | 1-5-0 | 0-0-0 | 0-0-0 | 0-1-0 | 1-4-0 | 2-2-0 | 0-0-0 | 0-0-0 | 2-2-0 | 1-2-0 | _ | _ | 0-1-0 | Doug Weaver |
| 1965 | 0-10-0 | .000 | 0-7-0 | .000 | 8th | 0-4-0 | 0-6-0 | 0-0-0 | 0-0-0 | 0-2-0 | 0-5-0 | 0-3-0 | 0-0-0 | 0-0-0 | 0-3-0 | 0-4-0 | _ | | 0-1-0 | Doug Weaver |
| 1966 | 0-9-1 | .050 | 0-6-1 | .071 | T7th | 0-4-1 | 0-5-0 | 0-0-0 | 0-0-0 | 0-2-0 | 0-4-1 | 0-3-0 | 0-0-0 | 0-0-0 | 0-3-1 | 0-3-0 | _ | _ | 0-1-0 | Doug Weaver |
| 1967 | 1-9-0 | .100 | 0-7-0 | .000 | 8th | 0-4-0 | 1-5-0 | 0-0-0 | 0-0-0 | 1-1-0 | 0-4-0 | 0-4-0 | 0-0-0 | 0-0-0 | 0-3-0 | 0-4-0 | _ | _ | 0-2-0 | Vince Gibson |
| 1968 | 4-6-0 | .400 | 2-5-0 | .286 | T6th | 2-3-0 | 2-3-0 | 0-0-0 | 0-0-0 | 1-1-0 | 1-3-0 | 2-2-0 | 0-0-0 | 0-0-0 | 1-3-0 | 1-2-0 | _ | _ | 0-3-0 | Vince Gibson |
| 1969 | 5-5-0 | .500 | 3-4-0 | .429 | T5th | 2-2-0 | 3-3-0 | 0-0-0 | 0-0-0 | 2-0-0 | 3-1-0 | 0-4-0 | 0-0-0 | 0-0-0 | 2-1-0 | 1-3-0 | | | 1-3-0 | Vince Gibson |
| 1970 | 6-5-0 | .545 | 5-2-0 | .714 | T2nd | 4-1-0 | 2-4-0 | 0-0-0 | 0-0-0 | 1-2-0 | 4-1-0 | 1-2-0 | 0-0-0 | 0-0-0 | 3-1-0 | 2-1-0 | _ | _ | 2-1-0 | Vince Gibson |
| 1971 | 5-6-0 | .455 | 2-5-0 | .286 | T5th | 1-4-0 | 4-2-0 | 0-0-0 | 0-0-0 | 2-1-0 | 1-4-0 | 2-1-0 | 0-0-0 | 0-0-0 | 0-3-0 | 2-2-0 | | | 0-3-0 | Vince Gibson |
| 1972 | 3-8-0 | .273 | 1-6-0 | .143 | 8th | 3-3-0 | 0-5-0 | 0-0-0 | 0-0-0 | 2-2-0 | 1-3-0 | 0-3-0 | 0-0-0 | 0-0-0 | 1-3-0 | 0-3-0 | _ | _ | 0-6-0 | Vince Gibson |
| 1973 | 5-6-0 | .455 | 2-5-0 | .286 | T6th | 3-2-0 | 2-4-0 | 0-0-0 | 0-0-0 | 2-1-0 | 2-2-0 | 1-3-0 | 0-0-0 | 0-0-0 | 1-2-0 | 1-3-0 | | | 0-5-0 | Vince Gibson |
| 1974 | 4-7-0 | .364 | 1-6-0 | .143 | T7th | 4-3-0 | 0-4-0 | 0-0-0 | 0-0-0 | 3-0-0 | 0-4-0 | 1-3-0 | 0-0-0 | 0-0-0 | 1-3-0 | 0-3-0 | _ | _ | 0-4-0 | Vince Gibson |
| 1975 | 3-8-0 | .273 | 0-7-0 | .000 | 8th | 1-4-0 | 2-4-0 | 0-0-0 | 0-0-0 | 3-0-0 | 0-4-0 | 0-4-0 | 0-0-0 | 0-0-0 | 0-3-0 | 0-4-0 | _ | | 0-5-0 | Ellis Rainsberger |
| 1976 | 1-10-0 | .091 | 0-7-0 | .000 | 8th | 1-5-0 | 0-5-0 | 0-0-0 | 0-0-0 | 1-2-0 | 0-5-0 | 0-3-0 | 0-0-0 | 0-0-0 | 0-4-0 | 0-3-0 | _ | _ | 0-6-0 | Ellis Rainsberger |
| 1977 | 2-9-0 | .182 | 0-7-0 | .000 | 8th | 1-4-0 | 1-5-0 | 0-0-0 | 0-0-0 | 1-2-0 | 1-4-0 | 0-3-0 | 0-0-0 | 0-0-0 | 0-3-0 | 0-4-0 | | | 1-2-0 | Ellis Rainsberger |
| 1978 | 4-7-0 | .364 | 3-4-0 | .429 | T5th | 4-2-0 | 0-5-0 | 0-0-0 | 0-0-0 | 1-3-0 | 1-3-0 | 2-1-0 | 0-0-0 | 0-0-0 | 3-1-0 | 0-3-0 | _ | _ | 0-3-0 | Jim Dickey |
| 1979 | 3-8-0 | .375 | 1-6-0 | .143 | 8th | 1-4-0 | 2-4-0 | 0-0-0 | 0-0-0 | 2-1-0 | 1-3-0 | 0-4-0 | 0-0-0 | 0-0-0 | 0-3-0 | 1-3-0 | | | 0-2-0 | Jim Dickey |
| 1980 | 4-7-0 | .364 | 2-5-0 | .286 | T7th | 4-2-0 | 0-5-0 | 0-0-0 | 0-0-0 | 2-1-0 | 0-4-0 | 2-2-0 | 0-0-0 | 0-0-0 | 2-2-0 | 0-3-0 | _ | _ | 0-3-0 | Jim Dickey |
| 1981 | 2-9-0 | .222 | 1-6-0 | .143 | 8th | 2-3-0 | 0-6-0 | 0-0-0 | 0-0-0 | 1-2-0 | 1-4-0 | 0-3-0 | 0-0-0 | 0-0-0 | 1-2-0 | 0-4-0 | | | 0-4-0 | Jim Dickey |
| 1982 | 6-5-1 | .591 | 3-3-1 | .500 | 4th | 5-1-1 | 1-3-0 | 0-1-0 | 0-0-0 | 3-0-0 | 2-2-1 | 1-2-0 | 0-1-0 | 0-0-0 | 2-1-1 | 1-2-0 | Independence | _ | 0-3-0 | Jim Dickey |
| 1983 | 3-8-0 | .273 | 1-6-0 | .143 | 8th | 2-4-0 | 1-4-0 | 0-0-0 | 0-0-0 | 2-2-0 | 0-4-0 | 1-2-0 | 0-0-0 | 0-0-0 | 0-3-0 | 1-3-0 | | | 0-2-0 | Jim Dickey |
| 1984 | 3-7-1 | .318 | 2-4-1 | .357 | T5th | 3-2-0 | 0-5-1 | 0-0-0 | 0-0-0 | 1-3-0 | 1-3-0 | 1-1-1 | 0-0-0 | 0-0-0 | 2-2-0 | 0-2-1 | _ | | 0-3-0 | Jim Dickey |
| 1985 | 1-10-0 | .091 | 1-6-0 | .143 | T7th | 0-7-0 | 1-3-0 | 0-0-0 | 0-0-0 | 0-4-0 | 1-2-0 | 0-4-0 | 0-0-0 | 0-0-0 | 1-3-0 | 1-3-0 | _ | _ | 0-3-0 | Jim Dickey/Lee Moon |
| 1986 | 2-9-0 | .182 | 1-6-0 | .143 | 7th | 2-4-0 | 0-5-0 | 0-0-0 | 1-0-0 | 0-3-0 | 1-2-0 | 0-4-0 | 0-0-0 | 0-0-0 | 1-3-0 | 0-3-0 | _ | _ | 0-2-0 | Stan Parrish |
| 1987 | 0-10-1 | .045 | 0-6-1 | .071 | T7th | 0-5-1 | 0-5-0 | 0-0-0 | 0-0-0 | 0-3-0 | 0-5-0 | 0-2-1 | 0-0-0 | 0-0-0 | 0-2-1 | 0-4-0 | _ | | 0-4-0 | Stan Parrish |
| 1988 | 0-11-0 | .000 | 0-7-0 | .000 | 8th 8th | 0-6-0 | 0-5-0 | 0-0-0 | 0-0-0 | 0-3-0 | 0-5-0 | 0-3-0 | 0-0-0 | 0-0-0 | 0-4-0 | 0-3-0 0-4-0 | _ | _ | 0-4-0 | Stan Parrish |
| 1989 1990 | 1-10-0 5-6-0 | .091 | 0-7-0 2-5-0 | .000 | T6th | 1-5-0 5-1-0 | 0-5-0 0-5-0 | 0-0-0 | 0-0-0 | 1-3-0 3-1-0 | 0-4-0 1-3-0 | 0-3-0 1-2-0 | 0-0-0 | 0-0-0 | 0-3-0 2-1-0 | 0-4-0 | | | 0-2-0 0-2-0 | Bill Snyder |
| 1990 | 7-4-0 | .636 | 4-3-0 | .571 | 4th | 5-1-0 | 2-3-0 | 0-0-0 | 0-0-0 | 3-1-0 | 1-2-0 | 3-1-0 | 0-0-0 | 0-0-0 | 2-1-0 | 2-2-0 | _ | | 0-2-0 | Bill Snyder Bill Snyder |
| 1992 | 5-6-0 | .454 | 2-5-0 | .286 | T6th | 5-0-0 | 0-5-0 | 0-1-0 | 0-0-0 | 2-0-0 | 1-4-0 | 2-1-0 | 0-1-0 | 0-0-0 | 2-0-0 | 0-4-0 | _ | | 0-4-0 | Bill Snyder |
| 1993 | 9-2-1 | .750 | 4-2-1 | .643 | 3rd | 6-0-1 | 2-2-2 | 1-0-0 | 0-0-0 | 4-0-0 | 2-1-1 | 2-1-0 | 1-0-0 | 0-0-0 | 3-0-1 | 1-2-0 | Copper | 20 | 1-1-1 | Bill Snyder |
| 1994 | 9-3-0 | .750 | 5-2-0 | .714 | 3rd | 5-1-0 | 4-1-0 | 0-1-0 | 0-0-0 | 3-0-0 | 2-2-0 | 4-0-0 | 0-1-0 | 0-0-0 | 2-1-0 | 3-1-0 | Aloha | 19 | 1-2-0 | Bill Snyder |
| 1995 | 10-2-0 | .833 | 5-2-0 | .714 | T2nd | 6-1-0 | 3-1-0 | 1-0-0 | 0-0-0 | 4-0-0 | 3-1-0 | 2-1-0 | 1-0-0 | 0-0-0 | 3-1-0 | 2-1-0 | Holiday | 7 | 2-2-0 | Bill Snyder |
| 1996 | 9-3-0 | .750 | 6-2-0 | .750 | 3rd-N | 5-1-0 | 4-1-0 | 0-1-0 | 1-0-0 | 3-0-0 | 3-1-0 | 2-1-0 | 0-0-0 | 0-1-0 | 3-1-0 | 3-1-0 | Cotton | 17 | 0-3-0 | Bill Snyder |
| 1997 | 11-1-0 | .917 | 7-1-0 | .875 | 2nd-N | 6-0-0 | 4-1-0 | 1-0-0 | 0-0-0 | 3-0-0 | 3-1-0 | 4-0-0 | 1-0-0 | 0-0-0 | 4-0-0 | 3-1-0 | Fiesta | 8 | 2-1-0 | Bill Snyder |
| | 11-2-0 | .846 | 8-0-0 | 1.000 | 1st-N | 7-0-0 | 4-0-0 | 0-2-0 | 0-0-0 | 4-0-0 | 4-0-0 | 3-0-0 | 0-2-0 | 0-0-0 | 4-0-0 | 4-0-0 | Alamo | 10 | 3-1-0 | Bill Snyder |
| 1999 | 11-1-0 | .917 | 7-1-0 | .875 | T1st-N | 7-0-0 | 3-1-0 | 1-0-0 | 0-0-0 | 3-0-0 | 5-0-0 | 2-1-0 | 1-0-0 | 0-0-0 | 4-0-0 | 3-1-0 | Holiday | 9 | 1-1-0 | Bill Snyder |
| 2000 | 11-3-0 | .786 | 6-2-0 | .750 | T1st-N | 6-1-0 | 3-1-0 | 2-1-0 | 1-0-0 | 4-0-0 | 2-2-0 | 3-0-0 | 0-1-0 | 1-0-0 | 3-1-0 | 3-1-0 | Cotton | 9 | 2-2-0 | Bill Snyder |
| 2001 | 6-6-0 | .500 | 3-5-0 | .375 | T4th-N | 4-2-0 | 2-3-0 | 0-1-0 | 0-0-0 | 2-1-0 | 1-3-0 | 3-1-0 | 0-1-0 | 0-0-0 | 2-2-0 | 1-3-0 | Insight.com | _ | 0-3-0 | Bill Snyder |
| 2002 | 11-2-0 | .846 | 6-2-0 | .750 | 2nd-N | 7-1-0 | 3-1-0 | 1-0-0 | 1-0-0 | 3-0-0 | 2-2-0 | 4-0-0 | 1-0-0 | 0-0-0 | 3-1-0 | 3-1-0 | Holiday | 7 | 2-1-0 | Bill Snyder |
| 2003 | 11-4-0 | .733 | 6-2-0 | .750 | 1st | 7-1-0 | 3-2-0 | 1-1-0 | 2-0-0 | 2-1-0 | 2-2-0 | 4-0-0 | 1-0-0 | 0-1-0 | 4-0-0 | 2-2-0 | Fiesta | 14 | 2-2-0 | Bill Snyder |
| 2004 | 4-7-0 | .364 | 2-6-0 | .250 | T5th-N | 3-4-0 | 1-3-0 | 0-0-0 | 0-0-0 | 2-1-0 | 1-4-0 | 1-2-0 | 0-0-0 | 0-0-0 | 1-3-0 | 1-3-0 | _ | _ | 0-1-0 | Bill Snyder |
| 2005 | 5-6-0 | .455 | 2-6-0 | .250 | 6th-N | 4-2-0 | 1-4-0 | 0-0-0 | 0-0-0 | 3-0-0 | 1-4-0 | 1-2-0 | 0-0-0 | 0-0-0 | 2-2-0 | 0-4-0 | _ | | 0-1-0 | Bill Snyder |
| 2006 | 7-6-0 | .538 | 4-4-0 | .500 | T2nd-N | 6-2-0 | 1-3-0 | 0-1-0 | 0-0-0 | 3-2-0 | 2-2-0 | 2-1-0 | 0-1-0 | 0-0-0 | 3-1-0 | 1-3-0 | Texas | _ | 1-4-0 | Ron Prince |
| 2007 | 5-7-0 | .417 | 3-5-0 | .375 | 4th-N | 4-2-0 | 1-5-0 | 0-0-0 | 0-0-0 | 3-1-0 | 2-2-0 | 0-4-0 | 0-0-0 | 0-0-0 | 2-2-0 | 1-3-0 | | | 1-2-0 | Ron Prince |
| 2008 | 5-7-0 | .417 | 2-6-0 | .250 | 4th-N | 4-3-0 | 1-4-0 | 0-0-0 | 1-0-0 | 2-1-0 | 1-3-0 | 1-3-0 | 0-0-0 | 0-0-0 | 1-3-0 | 1-2-0 | _ | _ | 0-3-0 | Ron Prince |
| 2009 | 6-6-0 | .500 | 4-4-0 | .500 | t2nd-N | 5-1-0 | 0-5-0 | 1-0-0 | 0-0-0 | 2-2-0 | 3-2-0 | 1-2-0 | 0-0-0 | 0-0-0 | 3-1-0 | 0-3-0 | | | 0-1-0 | Bill Snyder |
| 2010 | 7-6-0 | .538 | 3-5-0 | .375 | t3rd-N | 4-2-0 | 2-3-0 | 1-1-0 | 0-0-0 | 4-0-0 | 1-3-0 | 2-2-0 | 0-1-0 | 0-0-0 | 1-2-0 | 1-3-0 | Pinstripe | _ | 0-3-0 | Bill Snyder |
| 2011 | 10-3-0 | .769 | 7-2-0 | .778 | 2nd | 6-1-0 | 4-1-0 | 0-1-0 | 0-0-0 | 3-0-0 | 4-1-0 | 2-1-0 | 1-0-0 | 0-1-0 | 4-1-0 | 3-1-0 | Cotton | 15 | 2-3-0 | Bill Snyder |
| 2012 | 11-2 | .846 | 8-1 | .889 | t1st | 7-0 | 4-1 | 0-1 | 0-0-0 | 4-0-0 | 4-0-0 | 2-1-0 | 1-0-0 | 0-1-0 | 4-0-0 | 4-1-0 | Fiesta | 12 | 4-1-0 | Bill Snyder |
| | | | | | | | | | | | | | | | | | | YEARS: 117 | ALL-TIME RE | CORD: 486-615-41 (.444) |



| 1896 (0-1-1) | | | | 0 31 | h | Wichita | 11- 6 | W | N 20 | a | Texas A&M | 13-10 | W |
|---|---|-------|---|--|--|--|---|--|---|--|--|--|---|
| Coach : Ira Pr | ratt | | | N 18 | h | Haskell Institute | 60- 0 | W | N 28 | h | Washburn | 21-3 | W |
| N 28 a | Fort Riley* | | L | N 25 | a | Kansas | 0-28 | L | N 16 | h | Colorado | 14-6 | W |
| D 5 h | Fort Riley | 6- 6 | T | N 30 | h | KSTC, Emporia | 10- 0 | W | | | | | |
| * Thanksgivin | ng Day | | | | | | | | 1913 (3-4 | 4-1/0- | 2 Missouri Valley Conference) | | |
| | | | | 1906 (5-2 | 2) | | | | Coach: G | uy Lov | /man | | |
| 1897 (1-2-1) | | | | Coach: M | ike Al | nearn | | | 0 3 | h | Southwestern | 10-13 | L |
| Coach : A.W. E | Ehrsam | | | 0 22 | h | College of Emporia | 35- 0 | W | 0 10 | a | Nebraska | 6-24 | L |
| N 1 h | Chapman H.S | 4- 0 | W | 0 13 | h | Haskell Institute | 10- 5 | W | 0 18 | h | KSTC, Emporia | 33-0 | W |
| N 8 h | Washburn | 0- 4 | L | 0 27 | а | Washburn | 4- 5 | L | 0 25 | h | Kansas | 0-26 | L |
| n/a h | Chapman H.S | 0- 0 | T | N 5 | h | Wichita | 6-12 | L | N 1 | h | Wichita | 30- 7 | W |
| N 20 a | Washburn | 0-36 | L | N 12 | h | Ottawa | 32-11 | W | N 18 | a | Texas | 0-46 | L |
| | | | | N 24 | h | Kansas | 6- 4 | W | N 27 | a | Washburn | 6- 6 | T |
| 1898 (1-1-2) | | | | N 29 | h | KSTC, Emporia | 10- 0 | W | N 8 | h | Texas A&M | 12- 0 | W |
| Coach: O.K. W | lilliamson | | | | | | | | | | | | |
| 0 28 a | Chapman H.S | 0- 0 | T | 1907 (5-3 | 3) | | | | 1914 (1- | 5-1/0- | 3 Missouri Valley Conference) | | |
| N 5 h | Junction City H.S | | W | Coach: M | | nearn | | | Coach: G | | | | |
| N 12 h | Chapman H.S | | T | 0 7 | h | College of Emporia | 46- 0 | W | 0 3 | h | Southwestern | 15- 0 | W |
| N 28 h | Ottawa | | L | 0 12 | h | Haskell Institute | | L | 0 10 | h | KSTC, Emporia | 0- 0 | T |
| | | | | 0 19 | h | K.C. Veterinarians | | W | 0 17 | h | Nebraska | | L |
| 1899 (2-3) | | | | 0 26 | а | Kansas | 10-29 | L | 0 24 | a | Kansas | 0-28 | L |
| Coach: Albert | Hansen | | | N 4 | h | Ottawa | | W | 0 31 | а | Missouri | 3-13 | L |
| 0 14 a | Washburn | 0-24 | L | N 9 | h | Washburn | | L | N 13 | h | Oklahoma | | L |
| 0 16 a | St. Mary's | 0-23 | L | N 18 | h | Wichita | 10- 6 | W | N 25 | h | Washburn | 16-26 | L |
| 0 30 h | Kansas Wesleyan | | W | N 28 | h | KSTC, Emporia | 21- 0 | W | | | | | |
| N 11 h | College of Emporia | | W | | | , . | | | 1915 (3-4 | 4-1/0- | 2-1 Missouri Valley Conference) | | |
| N 30 a | KSTC, Emporia | 0-20 | L | 1908 (6-2 | 2) | | | | | | "Chief" Bender | | |
| | | | | Coach: M | | nearn | | | 0 1 | h | Southwestern | 9- 0 | W |
| 1900 (2-4) | | | | 0 3 | h | Kansas Wesleyan | 28- 5 | W | 0 9 | a | Nebraska | 0-31 | L |
| Coach: Fay G. | Moulton | | | 0 10 | a | Kansas | 6-12 | L | 0 16 | a | KSTC, Emporia | | L |
| 0 22 a | Wichita | 11- 5 | W | 0 20 | h | Oklahoma | | L | 0 23 | h | Kansas [hc] | | L |
| 0 26 a | KSTC, Emporia | | Ĺ | 0 28 | h | Southwestern | | W | 0 30 | a | Missouri | | T |
| 0 29 h | Ottawa | 0-28 | L | N 7 | а | Creighton\$ | 31-0 | W | N 6 | h | Friends | 14- 0 | W |
| N 10 h | KSTC, Emporia | 0-11 | L | N 14 | h | Oklahoma State | 40-10 | W | N 13 | а | Washburn | 6- 0 | W |
| N 17 h | Kansas Weslevan | | W | N 21 | а | Washburn | | W | N 19 | h | Oklahoma | | L |
| N 30 a | St. Mary's | 6-28 | L | N 26 | h | Colorado State | 33-10 | W | | | | | |
| | • | | | \$ First K- | State | game outside state of Kansas | | | 1916 (6- | 1-1/1- | 1-1 Missouri Valley Conference) | | |
| 1901 (3-4-1) | | | | | | | | | Coach: Z. | G. Cle | venger | | |
| Coach: Wade I | Moore | | | 1909 (7-2 | 2) | | | | S 30 | h | Baker | 20- 0 | W |
| 0 7 a | Bethany | 12- 5 | W | Coach: M | ike Al | nearn | | | 0 6 | h | Southwestern | 53- 0 | W |
| 0 14 h | College of Emporia | | W | 0 2 | h | Kansas Wesleyan | 35- 0 | W | 0 11 | а | Nebraska | 0-14 | L |
| 0 21 h | Bethany | | L | 0 9 | a | Missouri | 0- 3 | L | 0 21 | h | KSTC, Emporia | 13-3 | W |
| N 6 h | K.C. Medical College | | L | 0 16 | h | Kansas | | L | 0 28 | а | Kansas | | T |
| N 9 a | KSTC, Emporia | | L | 0 23 | h | Southwestern | | W | N 11 | h | Missouri [hc] | | W |
| N 11 a | College of Emporia | 0-11 | L | 0 30 | а | KSTC, Emporia | | W | N 17 | a | Oklahoma | 14-13 | W |
| | | | | | L. | Creighton | | W | N 23 | h | Washburn | 47- 0 | W |
| N 20 h | Manhattan H.S. | 30-0 | W | N 6 | h | GIEIGIILUII | ებ- ქ | | | | | | |
| N 20 h D 1 a | Manhattan H.S Washington (Kan.) H.S | | W T | N 6 N 13 | n h | | | W | N ZJ | | | | |
| | Manhattan H.S Washington (Kan.) H.S | | | N 13 | | Oklahoma State | 9- 0 | | | 2/2-2 | Missouri Vallev Conference) | | |
| D 1 a | | | | N 13 | h | | 9- 0 71- 0 | W | 1917 (6-2 | | Missouri Valley Conference) venger | | |
| D 1 a | Washington (Kan.) H.S | | | N 13 N 20 | h h | Oklahoma State Wichita | 9- 0 71- 0 | W W | | | | 28- 0 | W |
| D 1 a | Washington (Kan.) H.S | 6- 6 | | N 13 N 20 | h h a | Oklahoma State Wichita | 9- 0 71- 0 | W W | 1917 (6-2 Coach: Z | G. Cle | venger | | W W |
| D 1 a 1902 (2-6) Coach: Cyrus | Washington (Kan.) H.S E. Dietz KSTC, Emporia | 6- 6 | | N 13 N 20 N 25 | h h a | Oklahoma State Wichita Washburn | 9- 0 71- 0 | W W | 1917 (6-2 Coach: Z. S 29 | G. Cle h | venger Baker Oklahoma State | 23- 0 | |
| D 1 a 1902 (2-6) Coach: Cyrus S 27 a | Washington (Kan.) H.S E. Dietz | | T L | N 13 N 20 N 25 1910 (10- | h h a | Oklahoma State Wichita Washburn | 9- 0 71- 0 40- 0 | W W | 1917 (6-: Coach: Z. S. 29 O. 6 | G. Cle h h | venger Baker | 23- 0 7- 6 | W |
| D 1 a 1902 (2-6) Coach: Cyrus S 27 a O 7 a | Washington (Kan.) H.S E. Dietz KSTC, Emporia Kansas Haskell Institute | | T L L | N 13 N 20 N 25 1910 (10- Coach: M | h h a -1) ike Af | Oklahoma State | 9- 0 71- 0 40- 0 | W W W | 1917 (6-2 Coach: Z. S 29 O 6 O 13 | G. Cle h h a | venger Baker Oklahoma State Missouri | 23- 0 7- 6 61- 0 | W |
| D 1 a 1902 (2-6) Coach: Cyrus S 27 a O 7 a O 11 h | Washington (Kan.) H.S E. Dietz KSTC, Emporia Kansas | | T L L | N 13 N 20 N 25 1910 (10- Coach: M S 28 | h h a -1) ike Ah | Oklahoma State | 9- 0 11- 0 40- 0 | W W W | 1917 (6-: Coach: Z. S. 29 0 6 0 13 0 20 | G. Cle h h a h | venger Baker Oklahoma State Missouri Washington (St. Louis) | 23- 0 7- 6 61- 0 0- 9 | W |
| D 1 a 1902 (2-6) Coach: Cyrus S 27 a O 7 a O 11 h O 23 h | Washington (Kan.) H.S E. Dietz KSTC, Emporia Kansas | | T L L L | N 13 N 20 N 25 1910 (10- Coach: M S 28 O 1 | h h a -1) ike Ah h | Oklahoma State | 9- 0 71- 0 40- 0 | W W W | 1917 (6-2 Coach: Z. S. 29 O. 6 O. 13 O. 20 N. 3 | G. Cle h h a h h | venger Baker Oklahoma State Missouri. Washington (St. Louis) Kansas (hc) | 23- 0 7- 6 61- 0 0- 9 7-10 | W |
| D 1 a 1902 (2-6) Coach: Cyrus S 27 a O 7 a O 11 h O 23 h N 1 h | Washington (Kan.) H.S E. Dietz KSTC, Emporia Kansas Haskell Institute Fort Riley Ottawa | | T L L L | N 13 N 20 N 25 1910 (10- Coach: M S 28 O 1 O 8 | h h a -1) ike Ah h h | Oklahoma State Wichita Washburn. Walliam Jewell Haskell Institute KSTC, Emporia Arkansas Drury | 9-0 71-0 40-0 57-0 39-0 22-0 5-0 5-5 | W W W | 1917 (6-2 Coach: Z. S. 29 O. 6 O. 13 O. 20 N. 3 N. 10 | G. Cle h h a h h | venger Baker. Oklahoma State Missouri. Washington (St. Louis) Kansas (Inc) lowa State | | W |
| D 1 a 1902 (2-6) Coach: Cyrus S 27 a 0 7 a 0 11 h 0 23 h N 1 h N 10 a | E. Dietz KSTC, Emporia Kansas | | I L L L L | N 13 N 20 N 25 1910 (10- Coach: M S 28 O 1 O 8 O 15 | h h a -1) ike Ah h h a | Oklahoma State Wichita Washburn. Walliam Jewell Haskell Institute KSTC, Emporia Arkansas Drury | 9-0 71-0 40-0 57-0 39-0 22-0 5-0 5-5 | W W W | 1917 (6-2 Coach: Z. S. 29 O. 6 O. 13 O. 20 N. 3 N. 10 N. 22 | G. Cle h h a h h a | venger Baker Oklahoma State Missouri. Washington (St. Louis) Kansas [hc] lowa State KSTC, Emporia | | W W L L |
| D 1 a 1902 (2-6) Coach: Cyrus S 27 a O 7 a O 11 h N 1 h N 1 h N 10 a N 22 h | Washington (Kan.) H.S. E. Dietz KSTC, Emporia Kansas Haskell Institute Fort Riley Ottawa Bethany Haskell Institute | | T | N 13 N 20 N 25 1910 (10- Coach: M S 28 O 1 O 8 O 15 O 17 | h h a -1) ike Ah h a a | Oklahoma State | 9- 0 71- 0 40- 0 57- 0 39- 0 22- 0 5- 0 5- 5 23- 0 | W W W | 1917 (6-2 Coach: Z. S. 29 O. 6 O. 13 O. 20 N. 3 N. 10 N. 22 N. 29 | G. Cle h h a h h a h | venger Baker Oklahoma State Missouri. Washington (St. Louis) Kansas [hc] lowa State KSTC, Emporia | | W W L L |
| D 1 a 1902 (2-6) Coach: Cyrus S 27 a O 7 a O 11 h O 23 h N 1 h N 10 a N 22 h N 27 h 1903 (3-4-1) | E Dietz KSTC, Emporia Kansas Haskell Institute Fort Riley Ottawa Bethany Haskell Institute Chapman H.S | | T | N 13 N 20 N 25 1910 (10- Coach: M S 28 O 1 O 8 O 15 O 17 O 22 O 29 N 5 | h h a -1) ike Ah h a a h | Oklahoma State Wichita Washburn. Washburn. William Jewell Haskell Institute. KSTC, Emporia Arkansas Drury Missouri School of Mines | 9- 0 71- 0 40- 0 57- 0 39- 0 22- 0 5- 0 75- 5 23- 0 6- 2 | W W W W W W W W | 1917 (6-2 Coach: Z. S. 29 O. 6 O. 13 O. 20 N. 3 N. 10 N. 22 N. 29 1918 (4-2 Coach: Z. | G. Cle h h a h h a h | venger Baker. Oklahoma State Missouri. Washington (St. Louis) Kansas (hc) lowa State KSTC, Emporia Washburn. conference) | 23- 0 7- 6 61- 0 0- 9 7-10 51- 0 38- 0 | W W L L |
| D 1 a 1902 (2-6) Coach: Cyrus S 27 a 0 7 a 0 11 h 0 23 h N 10 a N 22 h N 27 h 1903 (3-4-1) Coach: G.O. Di | Washington (Kan.) H.S. E. Dietz KSTC, Emporia Kansas | | T L L L U W | N 13 N 20 N 25 1910 (10- Coach: M S 28 O 1 O 8 O 15 O 17 O 22 O 29 N 5 N 12 | h h a -1) ike Af h h a a h a | Oklahoma State Wichita Washburn. William Jewell Haskell Institute KSTC, Emporia Arkansas Drury Missouri School of Mines Creighton. Colorado College Wichita | 9- 0 71- 0 40- 0 57- 0 39- 0 22- 0 55- 0 75- 5 23- 0 6- 2 8-15 33- 6 | W W W W W W W W W W | 1917 (6-2 Coach: Z S 29 O 6 O 13 O 20 N 3 N 10 N 22 N 29 1918 (4-2 Coach: Z. S 28 | G. Cle h h a h h a h h G. Cle h | venger Baker Oklahoma State Missouri Washington (St. Louis) Kansas (hc) lowa State KSTC, Emporia Washburn conference) wenger Baker | 23- 0 7- 6 61- 0 0- 9 7- 10 51- 0 38- 0 | W W W L L W W |
| D 1 a 1902 (2-6) Coach: Cyrus S 27 a 0 7 a 0 11 h 0 23 h N 10 a N 22 h N 27 h 1903 (3-4-1) Coach: G.O. Di S 26 h | Washington (Kan.) H.S. E. Dietz KSTC, Emporia Kansas Haskell Institute Fort Riley Ottawa Bethany Haskell Institute Chapman H.S. | | T L L L W W | N 13 N 20 N 25 1910 (10- Coach: M S 28 O 1 O 8 O 15 O 17 O 22 O 29 N 5 N 12 N 18 | h h a -1) ike Af h a a a h h | Oklahoma State Wichita Washburn William Jewell Haskell Institute KSTC, Emporia Arkansas Drury Missouri School of Mines Creighton Colorado College Wichita Baker | 9-0 71-0 40-0 57-0 39-0 5-0 5-0 75-5 23-0 6-2 8-15 33-6 | W W W W W W W W W W W | 1917 (6-2 Coach: Z. S. 29 O. 6 O. 13 O. 20 N. 3 N. 10 N. 22 N. 29 1918 (4- Coach: Z. S. 28 O. 5 | G. Cle h h a h h h G. Cle h h h h h h h h h h h h h h h h h h h | venger Baker. Oklahoma State Wissouri Washington (St. Louis) Kansas [hc] Iowa State KSTC, Emporia Washburn conference) venger Baker Fort Riley | | W W W L W W |
| D 1 a 1902 (2-6) Coach: Cyrus S 27 a 0 7 a 0 11 h 0 23 h N 1 h N 10 a N 22 h N 27 h 1903 (3-4-1) Coach: G.O. Di S 26 h 0 3 a | Washington (Kan.) H.S. E. Dietz KSTC, Emporia Kansas Haskell Institute Fort Riley Ottawa Bethany Haskell Institute Chapman H.S. | | T L L L W W T L | N 13 N 20 N 25 1910 (10- Coach: M S 28 O 1 O 8 O 15 O 17 O 22 O 29 N 5 N 12 | h h a -1) ike Af h h a a h a | Oklahoma State Wichita Washburn. William Jewell Haskell Institute KSTC, Emporia Arkansas Drury Missouri School of Mines Creighton. Colorado College Wichita | 9-0 71-0 40-0 57-0 39-0 5-0 5-0 75-5 23-0 6-2 8-15 33-6 | W W W W W W W W W W | 1917 (6-2 Coach: Z. S. 29 O. 6 O. 13 O. 20 N. 3 N. 10 N. 22 N. 29 1918 (4-2 Coach: Z. S. 28 N. 9 | G. Cle h h a h h h G. Cle h h h | venger Baker Oklahoma State Missouri. Washington (St. Louis) Kansas [hc] Iowa State KSTC, Emporia Washburn. conference) venger Baker Fort Riley Washburn. | | W W W L L W W |
| D 1 a 1902 (2-6) Coach: Cyrus S 27 a 0 7 a 0 11 h 0 23 h N 1 h N 10 a N 22 h N 27 h 1903 (3-4-1) Coach: G.O. Di S 26 h 0 3 a a 0 24 h | Washington (Kan.) H.S. E. Dietz KSTC, Emporia Kansas. Haskell institute Fort Riley. Ottawa Bethany Haskell Institute. Chapman H.S. ietz KSTC, Emporia Kansas Bethany | | T L L L W W | N 13 N 20 N 25 1910 (10: Coach: M S 28 O 15 O 17 O 22 O 29 N 5 N 12 N 18 N 24 | h h a -1) ike Af h a a h h h h | Oklahoma State Wichita Washburn William Jewell Haskell Institute KSTC, Emporia Arkansas Drury Missouri School of Mines Creighton Colorado College Wichita Baker | 9-0 71-0 40-0 57-0 39-0 5-0 5-0 75-5 23-0 6-2 8-15 33-6 | W W W W W W W W W W W | 1917 (6-2 Coach: Z. S 29 0 6 0 13 0 20 N 3 N 10 N 22 N 29 1918 (4- Coach: Z. S 28 0 5 N 9 N 23 | G. Cle h h a h h h f G. Cle h h h | venger Baker. Oklahoma State. Missouri. Washington (St. Louis) Kansas [hc] lowa State. KSTC, Emporia Washburn. conference) venger Baker. Fort Riley Washburn. lowa State. | | W W U L W W W |
| D 1 a 1902 (2-6) Coach: Cyrus S 27 a O 7 a O 11 h O 23 h N 10 a N 22 h N 27 h 1903 (3-4-1) Coach: G.O. Di S 26 h O 3 a O 24 h O 30 h | Washington (Kan.) H.S. E. Dietz KSTC, Emporia Kansas | | T L L L W W | N 13 N 20 N 25 1910 (10- Coach: M S 28 0 1 0 8 0 15 0 17 0 22 0 29 N 5 N 12 N 18 N 24 | h h a ike Af h h a a h h h | Oklahoma State Wichita Washburn. Walliam Jewell Haskell Institute KSTC, Emporia Arkansas Drury Missouri School of Mines Creighton Colorado College Wichita Baker Washburn. | 9-0 71-0 40-0 57-0 39-0 5-0 5-0 75-5 23-0 6-2 8-15 33-6 | W W W W W W W W W W W | 1917 (6-2 Coach: Z. S. 29 O. 6 O. 13 O. 20 N. 3 N. 10 N. 22 N. 29 1918 (4-2 Coach: Z. S. 28 N. 9 | G. Cle h h a h h h G. Cle h h h | venger Baker Oklahoma State Missouri. Washington (St. Louis) Kansas [hc] Iowa State KSTC, Emporia Washburn. conference) venger Baker Fort Riley Washburn. | | W W W L L W W |
| D 1 a 1902 (2-6) Coach: Cyrus S 27 a 0 7 a 0 11 h 0 23 h N 10 a N 22 h N 27 h 1903 (3-4-1) Coach: G.O. Di S 26 h 0 3 a 0 24 h N 7 h | Washington (Kan.) H.S. E. Dietz KSTC, Emporia Kansas Haskell Institute Fort Riley Ottawa Bethany Haskell Institute Chapman H.S. ietz KSTC, Emporia Kansas Bethany Clyde H.S. Washburn | | T L L L L W W | N 13 N 20 N 25 1910 (10: Coach: M S 28 0 1 0 8 0 15 0 17 0 22 0 29 N 5 N 12 N 18 N 24 1911 (5-4 Coach: Gr | h h a -1) ike Af h a a h h h h a a h h h h h L-1) | Oklahoma State Wichita Washburn William Jewell Haskell Institute KSTC, Emporia Arkansas Drury Missouri School of Mines Creighton Colorado College Wichita Baker Washburn | 9- 0 71- 0 40- 0 57- 0 39- 0 22- 0 5- 5- 0 75- 5 23- 0 6- 2 8-15 33- 6 35- 0 33- 0 | W W W W W W W W W W W W | 1917 (6-2 Coach: 7. S 29 O 6 O 13 O 20 N 3 N 10 N 22 N 29 1918 (4-2 Coach: 7. S 28 O 5 N 9 N 23 N 28 | G. Cle h a h h a h h h h h h h h h h h h h h | venger Baker Oklahoma State Missouri. Washington (St. Louis) Kansas (hc) Iowa State KSTC, Emporia Washburn Conference) venger Baker Fort Riley Washburn Iowa State Kansas | | W W U L W W W |
| D 1 a 1902 (2-6) Coach: Cyrus S 27 a 0 7 a 0 11 h 0 23 h N 10 a N 22 h N 27 h 1903 (3-4-1) Coach: G.O. Di S 26 h 0 3 a 0 24 h 0 30 h N 7 h N 14 h | Washington (Kan.) H.S. E. Dietz KSTC, Emporia Kansas Haskell Institute Fort Riley Ottawa Bethany Haskell Institute Chapman H.S. ietz KSTC, Emporia Kansas Bethany Clyde H.S. Washburn Fort Riley | | T L L L W W W | N 13 N 20 N 25 1910 (10: Coach: M S 28 O 1 O 8 O 15 O 17 O 22 O 29 N 5 N 12 N 18 N 24 1911 (5-4 Coach: Ga S | h h a 1) ike Af h a a h h h h a h h h h h | Oklahoma State Wichita Washburn Walliam Jewell Haskell Institute KSTC, Emporia Arkansas Drury Missouri School of Mines Creighton Colorado College Washburn Washburn | 9-0 71-0 40-0 57-0 39-0 5-0 5-0 75-5 23-0 6-2 8-15 33-6 33-0 33-0 | W W W W W W W W U W | 1917 (6-2 Coach: Z. S. 29 O. 6 O. 13 O. 20 N. 3 N. 10 N. 22 N. 29 1918 (4- Coach: Z. S. 28 O. 5 N. 9 N. 23 N. 28 | G. Cle h h a h h h f h h h h h h h h h h h h h | venger Baker. Washington (St. Louis) Washington Was | | W W U L W W W |
| D 1 a 1902 (2-6) Coach: Cyrus S 27 a 0 7 a 0 11 h N 10 a N 22 h N 27 h 1903 (3-4-1) Coach: G.O. Di S 26 h O 3 a O 24 h O 30 h N 7 h N 1 h N 21 h | Washington (Kan.) H.S. E. Dietz KSTC, Emporia Kansas Haskell Institute Fort Riley Ottawa Bethany Haskell Institute. Chapman H.S. ietz KSTC, Emporia Kansas Bethany Clyde H.S. Washburn Fort Riley College of Emporia | | T L L L L W W W W L W L L W L L L L L L | N 13 N 20 N 25 1910 (10: Coach: M S 28 O 15 O 17 O 22 O 29 N 5 N 12 N 18 N 24 1911 (5-4 Coach: Gr | h h a -1) like Ah h a a h h h h h h h h h h h h | Oklahoma State Wichita Washburn Washburn William Jewell Haskell Institute KSTC, Emporia Arkansas Drury Missouri School of Mines Creighton Colorado College Wichita Baker Washburn Vman Southwestern KSTC, Emporia | 9- 0 71- 0 40- 0 57- 0 39- 0 22- 0 5- 0 75- 5 23- 0 6- 2 8-15 33- 6 33- 0 33- 0 | W W W W W W W W W W T L | 1917 (6-2 Coach: Z. S. 29 0. 6 0. 13 0. 20 N. 3 N. 10 N. 22 N. 29 1918 (4-2 Coach: Z. S. 28 0. 5 N. 9 N. 23 N. 28 | G. Cle h h a h h a h h h a h h h f G. Cle h h h a | venger Baker Oklahoma State Missouri. Washington (St. Louis) Kansas [hc] Iowa State KSTC, Emporia Washburn conference) venger Baker Fort Riley Washburn Iowa State Kansas 3-1 Missouri Valley Conference) venger | | W W W L L W W W |
| D 1 a 1902 (2-6) Coach: Cyrus S 27 a 0 7 a 0 11 h 0 23 h N 10 a N 22 h N 27 h 1903 (3-4-1) Coach: G.O. Di S 26 h 0 3 a 0 24 h 0 30 h N 7 h N 14 h | Washington (Kan.) H.S. E. Dietz KSTC, Emporia Kansas Haskell Institute Fort Riley Ottawa Bethany Haskell Institute Chapman H.S. ietz KSTC, Emporia Kansas Bethany Clyde H.S. Washburn Fort Riley | | T L L L W W W | N 13 N 20 N 25 1910 (10- Coach: M S 28 O 15 O 17 O 22 O 29 N 5 N 12 N 18 N 24 1911 (5-4 Coach: G S 30 O 7 O 7 | h h a -1) like Af h a a a h h h h h h h h h h h h h h | Oklahoma State Wichita Washburn Washburn William Jewell Haskell Institute KSTC, Emporia Arkansas Drury Missouri School of Mines Creighton Colorado College Wichita Baker Washburn Washburn Washburn KSTC, Emporia Nebraska | 9- 0 71- 0 40- 0 57- 0 39- 0 22- 0 5- 0 75- 5 23- 0 6- 2 8-15 33- 6 33- 0 35- 0 36- 0 37- 0 39- 0 | W W W W W W W W W T L | 1917 (6-2 Coach: Z. S. 29 O. 6 O. 13 O. 20 N. 3 N. 10 N. 22 N. 29 1918 (4-2 Coach: Z. S. 28 O. 5 N. 9 N. 23 N. 28 | G. Cle h h a h h a h h h a h h h f G. Cle h h h h h h h h h h h h h h h h h h h | venger Baker. Oklahoma State. Missouri. Washington (St. Louis) Kansas [hc] lowa State. KSTC, Emporia Washburn. conference) venger Baker. Fort Riley Washburn. lowa State Kansas 3-1 Missouri Valley Conference) venger Baker. | | W W W L L W W W |
| D 1 a 1902 (2-6) Coach: Cyrus S 27 a 0 7 a 0 11 h 0 23 h N 10 a N 22 h N 27 h 1903 (3-4-1) Coach: G.O. Di S 26 h 0 3 a 0 24 h 0 30 h N 7 h N 14 h N 21 h N 26 h | Washington (Kan.) H.S. E. Dietz KSTC, Emporia Kansas Haskell Institute Fort Riley Ottawa Bethany Haskell Institute. Chapman H.S. ietz KSTC, Emporia Kansas Bethany Clyde H.S. Washburn Fort Riley College of Emporia | | T L L L L W W W W L W L L W L L L L L L | N 13 N 20 N 25 1910 (10- Coach: M S 28 O 1 O 15 O 17 O 22 O 29 N 5 N 12 N 18 N 24 1911 (5-4 Coach: G S 30 O 7 O 14 O 14 O 21 | h h a a -1) ike Af h a a h h h h h h h h h h h | Oklahoma State Wichita Washburn. Washburn. William Jewell Haskell Institute KSTC, Emporia Arkansas Drury Missouri School of Mines Creighton Colorado College Wichita Baker Washburn. Vman Southwestern KSTC, Emporia Nebraska Kansas. | 9- 0 71- 0 40- 0 57- 0 39- 0 22- 0 5- 0 75- 5 23- 0 33- 6 33- 6 35- 0 33- 0 | W W W W W W W T L L L L | 1917 (6-2 Coach: Z. S. 29 O. 6 O. 13 O. 20 N. 3 N. 10 N. 22 N. 29 1918 (4-2 Coach: Z. S. 28 O. 5 N. 9 N. 23 N. 23 N. 28 1919 (3-2 Coach: Z. S. 28 O. 2 | G. Cle h h a h h a h h h a h h h f. Cle h h h a h h h h h h h h h h h h h h h | venger Baker Washington (St. Louis) Washington (St. Louis) Wansas (Inc) Iowa State Washourn Washurn Venger Baker Fort Riley Washburn Iowa State Kansas 3-1 Missouri Valley Conference) venger Baker Camp Funston | | W W W L L W W W W |
| D 1 a 1902 (2-6) Coach: Cyrus S 27 a 0 7 a 0 11 h 0 23 h N 10 a N 22 h N 27 h 1903 (3-4-1) Coach: G.O. Di S 26 h 0 3 a 0 24 h N 7 h N 14 h N 21 h N 26 h | Washington (Kan.) H.S. E. Dietz KSTC, Emporia. Kansas. Haskell Institute Fort Riley. Ottawa Bethany Haskell Institute. Chapman H.S. sietz KSTC, Emporia Kansas Bethany Clyde H.S. Washburn Fort Riley. College of Emporia Haskell Institute. | | T L L L L W W W W L W L L W L L L L L L | N 13 N 20 N 25 1910 (10: Coach: M S 28 O 1 O 8 O 15 O 17 O 22 O 29 N 5 N 12 N 18 N 24 1911 (5-4 Coach: G S 30 O 7 O 10 D 10 D 10 D 10 D 10 D 10 D 10 D 10 D | h h a a -1) ike Af h a a a h h h h h h h h h | Oklahoma State Wichita Washburn Washburn William Jewell Haskell Institute KSTC, Emporia Arkansas Drury Missouri School of Mines Creighton Colorado College Wichita Baker Washburn Woman Southwestern KSTC, Emporia | 9-0 71-0 40-0 57-0 39-0 22-0 5-5 0 75-5 5 23-0 8-15 33-6 35-0 33-0 6-6 0-59 0-69 0-6 | W W W W W W W W W W W W W W W W W W W | 1917 (6-2 Coach: 7. S 29 O 6 O 13 O 20 N 3 N 10 N 22 N 29 1918 (4-2 Coach: 7. S 28 O 5 N 9 N 23 N 28 O 5 S 0 6 O 13 O 20 N 29 O 6 O 6 O 13 O 20 N 3 N 10 O 20 N 29 O 6 O 6 O 6 O 6 O 7 O 7 O 8 O 7 O 8 O 7 O 8 O 8 O 8 O 8 O 8 O 8 O 8 O 8 O 8 O 8 | G. Cle h h a h h a h h h a h h h f. Cle h h h h h h h h h h h h h h h h h h h | venger Baker Oklahoma State Missouri. Washington (St. Louis) Kansas [hc] Iowa State KSTC, Emporia Washburn conference) venger Baker Fort Riley Washburn Iowa State Kansas 3-1 Missouri Valley Conference) venger Baker Camp Funston Missouri | | W W W L L W W W W T |
| D 1 a 1902 (2-6) Coach: Cyrus S 27 a 0 7 a 0 11 h N 10 a N 22 h N 27 h 1903 (3-4-1) Coach: G.O. Di S 26 h O 30 h N 7 h N 14 h N 21 h N 21 h N 26 h 1904 (1-6) Coach: Reube | Washington (Kan.) H.S. E. Dietz KSTC, Emporia Kansas | | T | N 13 N 20 N 25 1910 (10: Coach: M S 28 O 1 O 8 O 15 O 17 O 22 O 29 N 5 N 12 N 18 N 24 1911 (5-4 Coach: G S 30 O 7 O 14 O 21 O 28 N 4 | h h a a -1) ike Af h a a a h h h h h a | Oklahoma State Wichita Washburn | 9-0 71-0 40-0 57-0 39-0 22-0 5-0 75-5 23-0 6-2 8-15 33-6 33-0 33-0 6-6 0-3 0-59 0-6-3 0-59 0-6-3 0-7 | W W W W W W W W W W W W W W W W W W W | 1917 (6-2 Coach: Z. S. 29 O. 6 O. 13 O. 20 N. 3 N. 10 N. 22 N. 29 1918 (4- Coach: Z. S. 28 O. 5 N. 9 N. 23 N. 28 O. 5 Coach: Z. S. 28 O. 3 O. 28 O. 6 O. 6 O. 11 O. 20 O. 6 O. 12 O. 13 O. 14 O. 14 O. 14 O. 15 O. 16 O. | G. Cle h h a h h h h f G. Cle h h h h h h h h h h h h h h h h h h h | venger Baker Oklahoma State Missouri. Washington (St. Louis) Kansas [hc] Iowa State KSTC, Emporia Washburn conference) venger Baker Fort Riley Washburn Iowa State Kansas 3-1 Missouri Valley Conference) venger Baker Camp Funston Missouri. Washington (St. Louis) | | W W W L L W W W W T L |
| D 1 a 1902 (2-6) Coach: Cyrus S 27 a 0 7 a 0 11 h 0 23 h N 10 a N 22 h N 27 h 1903 (3-4-1) Coach: G.O. Di S 26 h 0 30 a 0 24 h 0 30 h N 7 h N 14 h N 21 h N 21 h N 26 h 1904 (1-6) Coach: Reube 0 8 h | Washington (Kan.) H.S. E. Dietz KSTC, Emporia Kansas Haskell Institute Fort Riley. Ottawa Bethany Haskell Institute. Chapman H.S. ietz KSTC, Emporia Kansas Bethany Clyde H.S. Washburn Fort Riley College of Emporia Haskell Institute. | | T | N 13 N 20 N 25 1910 (10- Coach: M S 28 O 15 O 17 O 22 O 29 N 5 N 12 N 18 N 24 1911 (5-4 Coach: G S 30 O 14 O 21 O 28 | h h a -1) like Al h h a a h h h h h h h h h h h h h h h | Oklahoma State Wichita Washburn Washburn William Jewell Haskell Institute KSTC, Emporia Arkansas Drury Missouri School of Mines Creighton Colorado College Wichita Baker Washburn Washburn Vman Southwestern KSTC, Emporia Nebraska Kansas Wichita Baker Creighton Colorado College | 9-0 71-0 40-0 57-0 39-0 22-0 5-0 75-5 23-0 6-2 8-15 33-6 35-0 33-0 6-6 0-3 0-59 0-6 0-3 | W W W W W W W W W W W W W W W W W W W | 1917 (6-2 Coach: Z. S 29 0 6 0 13 0 20 N 3 N 10 N 22 N 29 1918 (4-2 Coach: Z. S 28 0 5 N 9 N 23 N 28 1919 (3-1 Coach: Z. S 28 0 3 0 11 0 18 0 25 | G. Cle h h a h h h a h h h f. Cle h h h h h h h h h h h h h h h h h h h | venger Baker. Oklahoma State | 23-0 7-6 61-0 0-9 7-10 51-0 38-0 22-0 27-7 28-9 11-0 7-13 | W W W L L W W W W T L |
| D 1 a 1902 (2-6) Coach: Cyrus S 27 a 0 7 a 0 11 h 0 23 h N 10 a N 22 h N 27 h 1903 (3-4-1) Coach: G.O. Di S 26 h 0 3 a h N 7 h N 14 h N 21 h N 26 h 1904 (1-6) Coach: Reube 0 8 h 0 22 a | E. Dietz KSTC, Emporia Kansas Haskell Institute Fort Riley Ottawa Bethany Haskell Institute. Chapman H.S ietz KSTC, Emporia Kansas Bethany Clyde H.S Washburn Fort Riley College of Emporia Haskell Institute | | T | N 13 N 20 N 25 1910 (10- Coach: M S 28 O 1 O 17 O 22 O 29 N 5 N 12 N 18 N 24 1911 (5-4 Coach: G S 30 O 7 O 14 O 21 O 28 N 11 N 18 | h h a -1) ike Af h a a a h h h h a h h h h h n | Oklahoma State Wichita Washburn. Washburn. William Jewell Haskell Institute KSTC, Emporia Arkansas Drury Missouri School of Mines Creighton Colorado College Wichita Baker Washburn. wman Southwestern KSTC, Emporia Nebraska Kansas. Wichita Baker Creighton Corieghton Colorado College | 9-0 71-0 40-0 57-0 39-0 22-0 5-0 75-5 23-0 6-2 8-15 33-6 35-0 33-0 6-6 9-5 0-6 9-5 0-6 9-5 | W W W W W W W W W W W W W W W W W W W | 1917 (6-2 Coach: Z. S. 29 O. 6 O. 13 O. 20 N. 3 N. 10 N. 22 N. 29 1918 (4-2 Coach: Z. S. 28 O. 5 N. 9 N. 23 N. 28 O. 28 O. 3 O. 11 O. 25 N. 3 | G. Cle h h a h h h h f G. Cle h h h a h h h h a h h h h a h h h h a a f h h h h | venger Baker Washington (St. Louis) Washburn Washburn Washburn Washburn Washburn Washburn Uowa State Wansas Washburn Washburn Washburn Washburn Uowa State Wansas Washburn Washington (St. Louis) Washington (St. Louis) Fort Hays State Kansas | 23-0 7-6 61-0 0-9 7-10 51-0 38-0 22-0 27-7 28-9 11-0 7-13 | W W W L L W W W W W T L W L |
| D 1 a 1902 (2-6) Coach: Cyrus S 27 a 0 7 a 0 11 h 0 23 h N 10 a N 22 h N 27 h 1903 (3-4-1) Coach: G.O. Di S 26 h 0 3 a 0 24 h N 21 h N 14 h N 21 h N 21 h 1904 (1-6) Coach: Reube 0 8 h 0 22 a 0 28 h | Washington (Kan.) H.S. E. Dietz KSTC, Emporia Kansas Haskell Institute Fort Riley Ottawa Bethany Haskell Institute Chapman H.S. ietz KSTC, Emporia Kansas Bethany Clyde H.S. Washburn Fort Riley College of Emporia Haskell Institute | | T | N 13 N 20 N 25 1910 (10: Coach: M S 28 O 1 O 8 O 15 O 17 O 22 O 29 N 5 N 12 N 18 N 24 1911 (5-4 Coach: G S 30 O 7 O 14 O 21 O 28 N 4 N 118 N 24 | h h a -1) ike Af h a a a h h h h h a h h h h h h h h h | Oklahoma State Wichita Washburn. Washburn. William Jewell Haskell Institute KSTC, Emporia Arkansas Drury Missouri School of Mines Creighton. Colorado College Wichita Baker Washburn. Washburn. Wash KSTC, Emporia Nebraska Kansas. Wichita Baker Creighton Arkansas (at Kansas City) Oklahoma State | 9-0 71-0 40-0 57-0 39-0 22-0 5-0 75-5 23-0 23-0 33-6 35-0 33-0 6-6 9-5 0-3 0-3 12-0 3-0 11-0 | W W W W W W W W W W W W W W W W W W W | 1917 (6-2 Coach: 7. S 29 O 6 O 13 O 20 N 3 N 10 N 22 N 29 1918 (4-2 Coach: 7. S 28 O 5 N 9 N 23 N 28 1919 (3-1 Coach: 7. S 28 O 3 O 11 O 18 O 20 N 19 O 19 O 19 O 19 O 19 O 19 O 19 O 19 O | G. Cle h h a h h h f f G. Cle h h h a h h h h h h h h h h h h h h h | venger Baker Oklahoma State Missouri. Washington (St. Louis) Kansas (Inc) Iowa State KSTC, Emporia Washburn conference) venger Baker Fort Riley Washburn Iowa State Kansas 3-1 Missouri Valley Conference) venger Baker Camp Funston Missouri Washington (St. Louis) Fort Hays State Kansas Haskell Institute. | 23-0 7-6 61-0 0-9 7-10 51-0 38-0 22-0 27-7 27-7 28-9 11-0 7-13 16-0 20-6 6-6 6-6 9-14 12-0 3-16 3-7 | W W W L L W W W W T L W L L |
| D 1 a 1902 (2-6) Coach: Cyrus S 27 a 0 7 a 0 11 h 0 23 h N 10 a N 22 h N 27 h 1903 (3-4-1) Coach: G.O. Di S 26 h 0 3 a 0 24 h N 21 h N 21 h N 26 h 1904 (1-6) Coach: Reube 0 8 h 0 22 a 0 28 h 0 31 h | E. Dietz KSTC, Emporia Kansas Haskell Institute Fort Riley Ottawa Bethany Haskell Institute Chapman H.S ietz KSTC, Emporia Kansas Bethany Clyde H.S Washburn Fort Riley College of Emporia Haskell Institute KSTC, Emporia Kansas Bethany Clyde H.S Washburn Fort Riley College of Emporia Haskell Institute en F. Booth Fort Riley St. Mary's Bethany Fort Hays State | | T | N 13 N 20 N 25 1910 (10- Coach: M S 28 O 1 O 17 O 22 O 29 N 5 N 12 N 18 N 24 1911 (5-4 Coach: G S 30 O 7 O 14 O 21 O 28 N 11 N 18 | h h a -1) ike Af h a a a h h h h a h h h h h n | Oklahoma State Wichita Washburn. Washburn. William Jewell Haskell Institute KSTC, Emporia Arkansas Drury Missouri School of Mines Creighton Colorado College Wichita Baker Washburn. wman Southwestern KSTC, Emporia Nebraska Kansas. Wichita Baker Creighton Corieghton Colorado College | 9-0 71-0 40-0 57-0 39-0 22-0 5-0 75-5 23-0 23-0 33-6 35-0 33-0 6-6 9-5 0-3 0-3 12-0 3-0 11-0 | W W W W W W W W W W W W W W W W W W W | 1917 (6-2 Coach: Z. S. 29 O. 6 O. 13 O. 20 N. 3 N. 10 N. 22 N. 29 1918 (4-2 Coach: Z. S. 28 O. 5 N. 9 N. 23 N. 28 1919 (3-2 Coach: Z. S. 28 O. 3 O. 20 O. 11 O. 20 O. 10 O. 20 N. 3 N. 10 N. 22 N. 29 N. 29 N. 29 N. 29 N. 29 N. 29 N. 20 N. 20 | G. Cle h a h h a h h h a h h h a f-1/0- G. Cle h h h a h a h h a h a h h a | venger Baker Oklahoma State Missouri. Washington (St. Louis) Kansas [hc] Iowa State KSTC, Emporia Washburn conference) venger Baker Fort Riley Washburn Iowa State Kansas 3-1 Missouri Valley Conference) venger Baker Camp Funston Missouri. Washington (St. Louis) Fort Hays State Kansas | 23-0 7-6 61-0 0-9 7-10 51-0 38-0 22-0 27-7 28-9 11-0 7-13 16-0 20-6 6-6 9-14 12-0 3-16 3-7 0-46 | W W W L L W W W T L W L L L L |
| D 1 a 1902 (2-6) Coach: Cyrus S 27 a 0 7 a 0 11 h 0 23 h N 1 h N 10 a N 22 h N 27 h 1903 (3-4-1) Coach: G.O. Di S 26 h 0 30 a 0 24 h 0 30 h N 7 h N 14 h N 21 h N 26 h 1904 (1-6) Coach: Reube 0 8 h 0 22 a 0 28 h 0 31 h N 12 a | Washington (Kan.) H.S. E. Dietz KSTC, Emporia Kansas Haskell Institute Fort Riley Ottawa Bethany Haskell Institute. Chapman H.S. ietz KSTC, Emporia Kansas Bethany Ciyde H.S. Washburn Fort Riley College of Emporia Haskell Institute. | | | N 13 N 20 N 25 1910 (10: Coach: M S 28 O 15 O 17 O 22 O 29 N 5 N 12 N 18 N 24 1911 (5-4 Coach: G S 30 O 14 O 21 O 21 O 24 N 18 N 24 N 11 N 24 N 11 N 18 N 18 N 18 N 18 N 19 N 19 N 19 N 19 N 19 N 19 N 19 N 19 | h h a -1) ike Af h h a a h h h h a h h h h a h h h h a h h h a | Oklahoma State Wichita Washburn. Washburn. William Jewell Haskell Institute KSTC, Emporia Arkansas Drury Missouri School of Mines Creighton. Colorado College Wichita Baker Washburn. Washburn. Wash KSTC, Emporia Nebraska Kansas. Wichita Baker Creighton Arkansas (at Kansas City) Oklahoma State | 9-0 71-0 40-0 57-0 39-0 22-0 5-0 75-5 23-0 23-0 33-6 35-0 33-0 6-6 9-5 0-3 0-3 12-0 3-0 11-0 | W W W W W W W W W W W W W W W W W W W | 1917 (6-2 Coach: 7. S 29 O 6 O 13 O 20 N 3 N 10 N 22 N 29 1918 (4-2 Coach: 7. S 28 O 5 N 9 N 23 N 28 1919 (3-1 Coach: 7. S 28 O 3 O 11 O 18 O 20 N 19 O 19 O 19 O 19 O 19 O 19 O 19 O 19 O | G. Cle h h a h h h f f G. Cle h h h a h h h h h h h h h h h h h h h | venger Baker Oklahoma State Missouri. Washington (St. Louis) Kansas (Inc) Iowa State KSTC, Emporia Washburn conference) venger Baker Fort Riley Washburn Iowa State Kansas 3-1 Missouri Valley Conference) venger Baker Camp Funston Missouri Washington (St. Louis) Fort Hays State Kansas Haskell Institute. | 23-0 7-6 61-0 0-9 7-10 51-0 38-0 22-0 27-7 28-9 11-0 7-13 16-0 20-6 6-6 9-14 12-0 3-16 3-7 0-46 | W W W L L W W W W T L W L L |
| D 1 a 1902 (2-6) Coach: Cyrus S 27 a 0 7 a 0 11 h 0 23 h N 10 a N 22 h N 27 h 1903 (3-4-1) Coach: G.O. Di S 26 h 0 30 h N 7 h N 14 h N 26 h 1904 (1-6) Coach: Reube 0 8 h 0 22 a 0 28 h 0 31 h N 12 a N 18 h | Washington (Kan.) H.S. E. Dietz KSTC, Emporia Kansas Haskell Institute Fort Riley Ottawa Bethany Haskell Institute. Chapman H.S. ietz KSTC, Emporia Kansas Bethany Clyde H.S. Washburn Fort Riley College of Emporia Haskell Institute en E Booth Fort Riley St. Mary's Bethany Fort Hays State Washburn Fort Riley St. Mary's Bethany Fort Hays State Washburn Kansas | | | N 13 N 20 N 25 1910 (10- Coach: M S 28 O 15 O 17 O 29 N 5 N 12 N 18 N 24 1911 (5-4 Coach: G G 30 O 21 O 28 N 14 O 21 O 28 N 14 O 21 O 28 N 18 N 24 N 11 N 18 N 24 N 11 N 18 N 12 N 18 | h h a -1) ike Ah h a a a h h h h a a h h h h a a h h h h a h h a h h a | Oklahoma State Wichita Washburn. Washburn. William Jewell Haskell Institute KSTC, Emporia Arkansas Drury Missouri School of Mines Creighton Colorado College Wichita Baker Washburn. Washburn. Wishita Nebraska Kansas Kansas Wichita Baker Creighton Colorado College Wichita Colorado College Col | 9-0 71-0 40-0 57-0 39-0 22-0 5-0 75-5 23-0 6-2 8-15 33-6 35-0 33-0 6-6 0-3 0-59 0-6 9-5 0-3 12-0 3-0 11-0 6-5 | W W W W W W W W W W W W W W W W W W W | 1917 (6-2 Coach: Z. S. 29 O. 6 O. 13 O. 20 N. 3 N. 10 N. 22 N. 29 1918 (4-2 Coach: Z. S. 28 O. 5 N. 9 N. 23 N. 28 1919 (3-2 Coach: Z. S. 28 O. 3 O. 11 O. 25 N. 1 N. 1 O. 25 N. 1 N. 1 O. 25 N. 1 N. 22 N. 25 N. 2 | G. Cle h h a h h h for Cle h h h a h h h h h h h h h h h h h h h | venger Baker Oklahoma State Missouri. Washington (St. Louis) Kansas [hc] Iowa State KSTC, Emporia Washburn conference) venger Baker Fort Riley Washburn Iowa State Kansas 3-1 Missouri Valley Conference) venger Baker Fort Riley Washburn Iowa State Kansas 4-1 Missouri Missouri Missouri Missouri Missouri Missouri Missouri Missouri Massouri Massouri Mossouri | 23-0 7-6 61-0 0-9 7-10 51-0 38-0 22-0 27-7 28-9 11-0 7-13 16-0 20-6 6-6 9-14 12-0 3-16 3-7 0-46 | W W W L L W W W T L W L L L L |
| D 1 a 1902 (2-6) Coach: Cyrus S 27 a 0 7 a 0 11 h 0 23 h N 1 h N 10 a N 22 h N 27 h 1903 (3-4-1) Coach: G.O. Di S 26 h 0 30 a 0 24 h 0 30 h N 7 h N 14 h N 21 h N 26 h 1904 (1-6) Coach: Reube 0 8 h 0 22 a 0 28 h 0 31 h N 12 a | Washington (Kan.) H.S. E. Dietz KSTC, Emporia Kansas Haskell Institute Fort Riley Ottawa Bethany Haskell Institute. Chapman H.S. ietz KSTC, Emporia Kansas Bethany Ciyde H.S. Washburn Fort Riley College of Emporia Haskell Institute. | | | N 13 N 20 N 25 1910 (10- Coach: M S 28 O 1 O 15 O 17 O 22 O 29 N 5 N 12 N 18 N 24 1911 (5-4 Coach: G O 21 O 28 N 1 N 11 N 18 N 24 N 11 N 24 N 11 N 24 N 11 N 12 Coach: M | h h a -1) ike At h h a a a h h h h a a h h h h a h h a h h a h h h a h h h a h h h a | Oklahoma State Wichita Washburn. Washburn. William Jewell Haskell Institute KSTC, Emporia Arkansas Drury Missouri School of Mines Creighton Colorado College Wichita Baker Washburn. Wman Southwestern KSTC, Emporia Nebraska Kansas Wichita Baker Creighton Colorado College Wichita Colorado College Wichita Colorado College Wichita Colorado College Wichita Baker Washburn. | 9-0 71-0 40-0 40-0 57-0 39-0 22-0 5-0 75-5 23-0 6-2 8-15 33-6 35-0 33-0 6-6 9-5 0-6 9-5 0-3 12-0 3-0 11-0 6-5 | W W W W W W W W W W W W W W W W W W W | 1917 (6-2 Coach: Z. S. 29 O. 6 O. 13 O. 20 N. 3 N. 10 N. 22 N. 29 1918 (4-2 Coach: Z. S. 28 O. 5 N. 9 N. 23 N. 28 O. 3 O. 11 O. 18 O. 25 N. 7 N. 15 N. 7 N. 15 N. 7 | G. Cle h h a h h h a h h h f. Cle h h h a h h h h a h h h h a h h h h a h h h h a h h h h a h h h h a h h h h a h h h h a h h h a h h h a h h h a h h h a h h a h h a h h a h a h b a h a h | venger Baker Oklahoma State Missouri. Washington (St. Louis) Kansas (Inc) Iowa State KSTC, Emporia Washburn conference) venger Baker Fort Riley Washburn Iowa State Kansas 3-1 Missouri Valley Conference) Weshington (St. Louis) Fort Hays State Kansas Haskell Institute Iowa State Oklahoma (Inc) Satisface Oklahoma (Inc) January Valley Conference) | 23-0 7-6 61-0 0-9 7-10 51-0 38-0 22-0 27-7 28-9 11-0 7-13 16-0 20-6 6-6 9-14 12-0 3-16 3-7 0-46 | W W W L L W W W T L W L L L L |
| D 1 a 1902 (2-6) Coach: Cyrus S 27 a 0 7 a 0 11 h 0 23 h N 10 a N 22 h N 27 h 1903 (3-4-1) Coach: G.O. Di S 26 h 0 3 a 0 24 h N 26 h N 7 h N 14 h N 21 h N 26 h 1904 (1-6) Coach: Reube 0 8 h 0 22 a 0 28 h 0 31 h N 12 a N 18 h N 24 a | Washington (Kan.) H.S. E. Dietz KSTC, Emporia Kansas Haskell Institute Fort Riley Ottawa Bethany Haskell Institute. Chapman H.S. ietz KSTC, Emporia Kansas Bethany Clyde H.S. Washburn Fort Riley College of Emporia Haskell Institute en E Booth Fort Riley St. Mary's Bethany Fort Hays State Washburn Fort Riley St. Mary's Bethany Fort Hays State Washburn Kansas | | | N 13 N 20 N 25 1910 (10 Coach: M S 28 0 1 0 15 0 17 0 22 0 29 N 5 N 12 N 18 N 24 1911 (5-4 Coach: G S 30 0 7 0 14 0 21 0 28 N 4 N 11 N 18 N 24 N 30 1912 (8-2 Coach: G Coach: G S 28 | h h h a -1) ike Af h h a a h h h h h a h h h h uy Lov h h a | Oklahoma State Wichita Washburn. Washburn. William Jewell Haskell Institute KSTC, Emporia Arkansas Drury Missouri School of Mines Creighton. Colorado College Wichita Baker Washburn. Washburn. Wash KSTC, Emporia KSTC, Emporia KSTC, Emporia Kansas Wichita Baker Creighton Arkansas (at Kansas City) Oklahoma State Washburn. | 9- 0 71- 0 40- 0 57- 0 40- 0 57- 0 29- 0 5- 0 75- 5 23- 0 23- 0 5- 0 33- 0 6- 6 35- 0 33- 0 0- 3 0- 59 0- 6 9- 5 0- 3 0- 3 11- 0 6- 5 | W W W W W W W W W W W W W W W W W W W | 1917 (6-: Coach: 7. S 29 0 6 0 13 0 20 N 3 N 10 N 22 N 29 1918 (4-: Coach: 7. S 28 0 5 N 9 N 23 N 28 1919 (3-: Coach: 7. S 28 0 5 N 9 N 23 N 28 1919 (3-: Coach: 7. S 28 0 3 0 11 0 18 0 25 N 1 N 7 N 15 N 22 1920 (3-: Coach: 6-: Coach: 6-: Coach: 7. Coach: 7. Coach: 6-: Coach: 7. Coach: | G. Cle h h a h h h a h h h f. Cle h h h a h h h h a h h h h a h h h h a h h h h a h h h h a h h h h a h h h h a h h h h a h h h h a h h h h a h h h h a h h h h h a h | venger Baker Oklahoma State Missouri. Washington (St. Louis) Kansas [hc] Iowa State KSTC, Emporia Washburn conference) venger Baker Fort Riley Washburn Iowa State Kansas 3-1 Missouri Valley Conference) venger Baker Gramp Funston Missouri Washington (St. Louis) Fort Hays State Kansas Haskel Institute Iowa State Iowa St | 23-0 7-6 61-0 0-9 7-10 38-0 22-0 27-7 27-7 28-9 11-0 7-13 16-0 20-6 6-6 9-14 12-0 3-16 3-7 0-46 3-14 | W W W U U U U U U U U U U U U U U U U U |
| D 1 a 1902 (2-6) Coach: Cyrus S 27 a 0 7 a 0 11 h N 10 a N 22 h N 27 h 1903 (3-4-1) Coach: G.O. Di S 26 h O 30 h N 7 h N 14 h N 21 h N 26 h 1904 (1-6) Coach: Reube 0 8 h 0 22 a 0 28 h N 12 a N 18 h N 12 a N 18 h N 24 a | Washington (Kan.) H.S. E. Dietz KSTC, Emporia Kansas. Haskell Institute Fort Riley. Ottawa Bethany Haskell Institute Chapman H.S. ietz KSTC, Emporia Kansas Bethany Clyde H.S. Washburn Fort Riley College of Emporia Haskell Institute In F. Booth Fort Riley St. Mary's Bethany Fort Hays State Washburn Fort Riley St. Mary's Bethany Fort Hays State Washburn Kansas KSTC, Emporia | | | N 13 N 20 N 25 1910 (10: Coach: M S 28 O 15 O 17 O 22 O 29 N 5 N 12 N 18 N 24 1911 (5-4 Coach: G S 30 O 14 O 21 O 21 O 22 O 29 N 5 N 12 N 18 N 24 | h h h a 11) ike Af h h a a h h h h h a h h h h h h h h h | Oklahoma State Wichita Washburn Washburn William Jewell Haskell Institute. KSTC, Emporia Arkansas Drury Missouri School of Mines Creighton Colorado College Wichita Baker Washburn vman Southwestern KSTC, Emporia Nebraska Kansas Wirchita Baker Creighton Colorado College Wichita Baker Washburn vman Southwestern KSTC, Emporia Nebraska Kansas Wirchita Baker Creighton Arkansas (at Kansas City) Oklahoma State Washburn vman (KCAC Champions though not officia Southwestern Haskell Institute | 9-0 71-0 40-0 57-0 39-0 22-0 5-0 5-0 39-0 6-2 8-15 33-6 33-0 33-0 6-6 10-3 0-59 0-6 9-5 0-3 12-0 3-10 11-0 6-5 | W W W W W W W W W W W W W W W W W W W | 1917 (6-2 Coach: Z. S 29 0 6 0 13 0 20 N 30 N 10 N 22 N 29 1918 (4- Coach: Z. S 28 0 5 N 9 N 23 N 28 1919 (3-3 Coach: C. S 28 0 3 0 11 0 18 0 25 N 1 N 15 N 22 | G. Cle h h a h h h a h h h a h h h a h h h a h h h a h h h a h h h h a h h h h h a h | venger Baker Oklahoma State Missouri. Washington (St. Louis) Kansas [hc] Iowa State KSTC, Emporia Washburn conference) venger Baker Fort Riley Washburn Iowa State Kansas 3-1 Missouri Valley Conference) venger Baker Camp Funston Missouri Washington (St. Louis) Fort Hays State Kansas Haskell Institute Iowa State Lowa St | 23-0 | W W W L L W W W L L W L L L L L L L |
| D 1 a 1902 (2-6) Coach: Cyrus S 27 a 0 7 a 0 11 h 0 23 h N 10 a N 22 h N 27 h 1903 (3-4-1) Coach: G.O. Di S 26 h 0 30 h N 7 h N 14 h N 21 h N 26 h 1904 (1-6) Coach: Reube 0 22 a 0 28 h 0 31 h N 12 a N 18 h N 24 a 1905 (6-2) Coach: Mike A | Washington (Kan.) H.S. E. Dietz KSTC, Emporia Kansas Haskell Institute Fort Riley. Ottawa Bethany Haskell Institute. Chapman H.S. ietz KSTC, Emporia Kansas Bethany Clyde H.S. Washburn Fort Riley College of Emporia Haskell Institute. | | T | N 13 N 20 N 25 1910 (10 Coach: M S 28 O 1 5 O 17 O 22 O 29 N 5 N 12 N 18 N 24 1911 (5-4 Coach: G S 30 O 14 O 21 O 28 N 4 N 11 N 18 N 24 N 30 1912 (8-2 Coach: G S 28 O 9 O 12 | h h h a -1) ike Af h h a a h h h a h h h h a h h h h a h h h h a h h h a | Oklahoma State Wichita Washburn Washburn William Jewell Haskell Institute KSTC, Emporia Arkansas Drury Missouri School of Mines Creighton Colorado College Wichita Baker Washburn Washburn Vman Southwestern KSTC, Emporia Nebraska Kansas Wichita Baker Creighton Creighton Southwestern KSTC, Emporia Nebraska Kansas Wichita Baker Creighton Arkansas (at Kansas City) Oklahoma State Washburn Vman (KCAC Champions though not officia | 9-0 71-0 40-0 40-0 57-0 39-0 22-0 5-0 75-5 23-0 6-2 8-15 33-6 35-0 33-0 6-6-6 0-3 0-59 0-6 9-5 0-3 12-0 3-0 11-0 6-5 ally sanctioned) 19-7 21-14 6-30 | W W W W W W W W W W W W W W W W W W W | 1917 (6-2 Coach: Z. S. 29 0. 6 0. 13 0. 20 N. 3 N. 10 N. 22 N. 29 1918 (4-2 Coach: Z. S. 28 0. 5 N. 9 N. 23 N. 28 1919 (3-2 Coach: Z. S. 28 0. 3 0. 11 0. 18 0. 25 N. 1 N. 7 N. 15 N. 22 1920 (3-2 Coach: C. Coach: C. Coach: C. | G. Cle h h a h h h a h h h f G. Cle h h h a h h h h a h h h h h h h h h h | venger Baker Oklahoma State Missouri. Washington (St. Louis) Kansas [hc] Iowa State KSTC, Emporia Washburn conference) Venger Baker Fort Riley Washburn Iowa State Kansas 3-1 Missouri Valley Conference) Venger Baker Camp Funston Missouri Washington (St. Louis) Fort Hays State Kansas Haskel Institute. Iowa State Oklahoma [hc] 3-1 Missouri Valley Conference) Bachman Fort Hays State Camp Funston Bachman Fort Hays State Camp Funston | 23-0 7-6 61-0 0-9 7-10 51-0 38-0 22-0 27-7 28-9 11-0 7-13 16-0 20-6 6-6 9-14 12-0 3-16 3-14 | W W W U L L W W W U L L L W W W W U L L L L |
| D 1 a 1902 (2-6) Coach: Cyrus S 27 a 0 7 a 0 11 h 0 23 h N 10 a N 22 h N 27 h 1903 (3-4-1) Coach: G.O. Di S 26 h 0 30 h N 7 h N 14 h N 26 h 1904 (1-6) Coach: Reube 0 22 a 0 28 h 0 31 h N 12 a 1905 (6-2) Coach: Mike A N 24 a | E. Dietz KSTC, Emporia Kansas Haskell Institute Fort Riley Ottawa Bethany Haskell Institute. Chapman H.S ietz KSTC, Emporia Kansas Bethany Clyde H.S Washburn Fort Riley College of Emporia Haskell Institute refr Riley College of Emporia Haskell Institute in F. Booth Fort Riley St. Mary's Bethany Fort Hays State Washburn Kansas KSTC, Emporia KSTC, Emporia Kansas KSTC, Emporia Ahearn Ottawa | | T | N 13 N 20 N 25 1910 (10- Coach: M S 28 O 1 O 17 O 22 O 29 N 5 N 12 N 18 N 24 1911 (5-4 Coach: G O 21 O 28 N 4 N 11 N 18 N 24 N 11 O 21 O 28 N 11 O 21 O 28 N 5 O 14 O 21 O 28 O 14 O 21 O 28 O 15 O 14 O 21 O 28 O 14 O 21 O 28 O 15 O 16 O 17 O 29 O 18 O 18 O 19 O 19 O 19 O 19 O 19 O 19 O 19 O 19 | h h h a -1) ike Af h h a a h h h a a h h h a h h a h h a h h h a h h h h a h | Oklahoma State Wichita Washburn | 9-0 71-0 40-0 40-0 57-0 39-0 22-0 5-0 75-5 23-0 6-2 8-15 33-6 35-0 33-0 6-6 9-5 9-5 9-5 12-0 3-0 11-0 6-5 ally sanctioned) 19-7 21-14 6-30 | W W W W W W W W W W W W W W W W W W W | 1917 (6-2 Coach: Z. S 29 0 6 0 13 0 20 N 3 N 10 N 22 N 29 1918 (4-2 Coach: Z. S 28 0 5 5 N 9 N 23 N 28 1919 (3-2 Coach: Z. S 28 0 3 0 11 0 12 N 3 10 12 N 12 N 12 N 12 N 13 N 14 Coach: Z. Coach: Z. Coach: Z. Coach: Z. S 18 N 18 N 19 N 19 N 19 N 19 N 19 N 19 N 19 N 19 | G. Cle h h a h h h a h h h a h h h a h h h a h h h a h h h a h | venger Baker Washington (St. Louis) Washington (St. Louis) Washasa (Inc) Iowa State Washburn Washburn Washburn Washburn Washburn Washburn Iowa State Ushaban Washington (St. Louis) Fort Hays State Ushaban Washington (St. Louis) Fort Hays State Oklahoma (Inc) 3-1 Missouri Valley Conference) Bachman Fort Hays State Camp Funston KSTC, Emporia | 23-0 7-6 61-0 0-9 7-10 51-0 38-0 22-0 27-7 28-9 11-0 7-13 16-0 20-6 6-6 6-6 3-14 12-0 3-16 3-14 | W W W L L W W W T L W L L L L L L L L L |
| D 1 a 1902 (2-6) Coach: Cyrus S 27 a 0 7 a 0 11 h 0 23 h N 10 a N 22 h N 27 h 1903 (3-4-1) Coach: G.O. Di S 26 h 0 3 a 0 24 h N 21 h N 26 h 1904 (1-6) Coach: Reube 0 8 h 0 22 a 0 28 h 0 31 h N 12 a 1905 (6-2) Coach: Mike A 0 7 h 0 14 h | Washington (Kan.) H.S. E. Dietz KSTC, Emporia Kansas Haskell Institute Fort Riley Ottawa Bethany Haskell Institute. Chapman H.S. ietz KSTC, Emporia Kansas Bethany Clyde H.S. Washburn Fort Riley College of Emporia Haskell Institute. In F. Booth Fort Riley St. Mary's Bethany Fort Hays State Washburn Fort Hays State Washburn Kansas KSTC, Emporia Haskell Institute. | | T | N 13 N 20 N 25 1910 (10 Coach: M S 28 0 1 0 15 0 17 0 22 0 29 N 5 N 12 N 18 N 24 1911 (5-4 Coach: G S 30 0 7 0 14 0 21 0 28 N 4 N 11 N 18 N 24 N 30 1912 (8-2 Coach: G S 28 0 9 0 12 (9-2 Coach: G S 2 | h h h a 11) ike Alf h h a a h h h a a h h h h a h h a h h a h h h a h a h h a h a h h a h a h h a | Oklahoma State Wichita Washburn Washburn Washburn William Jewell Haskell Institute KSTC, Emporia Arkansas Drury Missouri School of Mines Creighton Colorado College Wichita Baker Washburn Wman Southwestern KSTC, Emporia Nebraska Kansas Wichita Baker Creighton Arkansas (at Kansas City). Oklahoma State Washburn wman (KCAC Champions though not officia Southwestern Haskell Institute Nebraska KSTC, Emporia KSTC, Emporia | 9-0 71-0 40-0 57-0 39-0 22-0 5-0 75-5 23-0 23-0 33-6 35-0 33-0 6-6 9-5 9-5 33-0 33-0 12-0 3-0 11-0 6-5 | W W W W W W W W W W W W W W W W W W W | 1917 (6-2 Coach: Z. S. 29 0 6 0 13 0 20 N 3 N 10 N 22 N 29 1918 (4-2 Coach: Z. S. 28 0 5 S. N 9 N 23 N 28 1919 (3-2 Coach: Z. S. 28 0 3 0 11 0 18 0 25 N 15 N 22 1920 (3-2 Coach: C. Coach: C. S. 28 0 3 0 11 0 18 0 25 0 10 0 15 0 22 | G. Cle h h a h h h a h h h a h h h a h h h a h h h a h h h a h h h a h h h a h h a h h a h h a h h a h h a h h a h h a h h a h a h h a h a h h a h a h b a h a h | venger Baker Oklahoma State Missouri. Washington (St. Louis) Kansas [hc] Iowa State KSTC, Emporia Vashburn Vashburn Vashburn Iowa State Kansas 3-1 Missouri Valley Conference) Venger Baker Baker Fort Riley Washburn Iowa State Kansas 3-1 Missouri Valley Conference) Venger Baker Baker Gamp Funston Missouri Vashington (St. Louis) Fort Hays State Kansas Haskell Institute Iowa State Oklahoma [hc] 3-1 Missouri Valley Conference) Bachman Fort Hays State Camp Funston Kansas Kansas Haskell Institute Iowa State Oklahoma [hc] Camp Funston Creighton | 23-0 7-6 61-0 0-9 7-10 38-0 22-0 27-7 28-9 11-0 7-13 16-0 20-6 6-6 6-6 6-6 3-14 12-0 3-16 3-7 0-46 3-14 | W W W L L W W W T L L L L L L L W W W T W W W T W W T W W T W W T W W T W W T W W T W W T W W T W W T W W T W W T W W W T W W T W W W T W W T W W W T W W T W W W T W W W T W W W T W W W T W W W T W W W W T W |
| D 1 a 1902 (2-6) Coach: Cyrus S 27 a 0 7 a 0 11 h N 10 a N 22 h N 27 h 1903 (3-4-1) Coach: G.O. Di S 26 h 0 30 h N 7 h N 14 h N 21 h N 26 h 1904 (1-6) Coach: Reube 0 8 h 0 22 a 0 28 h 0 31 h N 12 a N 18 h N 24 a 1905 (6-2) Coach: Mike A 0 7 h 0 14 h 0 21 a | E. Dietz KSTC, Emporia Kansas Haskell Institute Cottawa Bethany Haskell Institute Chapman H.S ietz KSTC, Emporia Kansas Bethany Ciyde H.S Washburn Fort Riley College of Emporia Haskell Institute The Booth Fort Riley St. Mary's Bethany Fort Riley St. Mary's Bethany Kansas KSTC, Emporia Kansas KSTC, Emporia Haskell Institute Ahearn Ottawa Washburn Kansas KSTC, Emporia Ahearn Ottawa Washburn Kansas Wesleyan | | T | N 13 N 20 N 25 1910 (10 Coach: M 5 28 0 15 0 17 0 22 0 29 N 5 N 12 N 18 N 24 1911 (5-4 Coach: Grant Gr | h h h a -1) ike Af h h a a h h h h a h h h h h a h h h h | Oklahoma State Wichita Washburn Washburn William Jewell Haskell Institute. KSTC, Emporia Arkansas Drury Missouri School of Mines Creighton Colorado College Wichita Baker Washburn vman Southwestern KSTC, Emporia Nebraska Kansas Wirchita Baker Creighton Creighton Colorado College Wichita Baker Washburn vman Southwestern KSTC, Emporia Nebraska Kansas Wirchita Baker Creighton Arkansas (at Kansas City) Oklahoma State Washburn vman (KCAC Champions though not officia Southwestern Haskell Institute Nebraska KSTC, Emporia KSTC, Emporia KSTC, Emporia Haskell Institute Nebraska KSTC, Emporia KSTC, Emporia Kansas Wichita | 9-0 71-0 40-0 57-0 39-0 22-0 5-0 5-0 39-0 6-2 8-15 33-0 33-0 6-6 9-5 9-5 12-0 3-0 9-5 3-12-0 3-0 9-5 3-12-0 3-0 9-5 3-0 3-0 9-5 3-0 3-0 9-5 3-0 3-0 9-5 3-0 3-0 9-5 3-0 3-0 9-5 3-0 3-0 9-5 3-0 3-0 9-5 3-0 3-0 9-5 3-0 3-0 9-5 3-0 3-0 9-5 3-0 3-0 9-5 3-0 3-0 9-5 3-0 3-0 9-5 3-0 3-0 9-5 3-0 3-0 9-5 3-0 3-0 9-5 3-0 3-0 3-0 9-5 3-0 3-0 3-0 3-0 3-0 3-0 3-0 3-0 3-0 3-0 | W W W W W W W W W W W W W W W W W W W | 1917 (6-2 Coach: Z. S. 29 0. 6 0. 13 0. 20 N. 30 N. 10 N. 22 N. 29 1918 (4-2 Coach: Z. S. 28 0. 5 N. 9 N. 23 N. 28 1919 (3-3 Coach: Z. S. 28 0. 3 0. 11 0. 18 0. 25 N. 1 N. 15 N. 22 1920 (3-3 Coach: C. Coach: C. Coach: C. O. 8 0. 15 0. | G. Cle h h a h h a h h f G. Cle h h h a h h a h h h a h h h a h h h a h h h a h h h a h h h a h h h h a h h h h a h h h h a h h h h a h h h h a h h h h a h | venger Baker Oklahoma State Missouri. Washington (St. Louis) Kansas [hc] Iowa State KSTC, Emporia Washburn conference) venger Baker Fort Riley Washburn Iowa State Kansas 3-1 Missouri Valley Conference) venger Baker Camp Funston Missouri Washington (St. Louis) Fort Hays State Kansas 3-1 Missouri Washington (St. Louis) Fort Hays State Camp Fort Riley Vashington (St. Louis) Fort Hays State Camp Funston Missouri Washington (St. Louis) Fort Hays State Kansas | 23-0 | W W W L L W W W T L W W T L L L L L L L |
| D 1 a 1902 (2-6) Coach: Cyrus S 27 a 0 7 a 0 11 h 0 23 h N 10 a N 22 h N 27 h 1903 (3-4-1) Coach: G.O. Di S 26 h 0 3 a 0 24 h N 21 h N 26 h 1904 (1-6) Coach: Reube 0 8 h 0 22 a 0 28 h 0 31 h N 12 a 1905 (6-2) Coach: Mike A 0 7 h 0 14 h | Washington (Kan.) H.S. E. Dietz KSTC, Emporia Kansas Haskell Institute Fort Riley Ottawa Bethany Haskell Institute. Chapman H.S. ietz KSTC, Emporia Kansas Bethany Clyde H.S. Washburn Fort Riley College of Emporia Haskell Institute. In F. Booth Fort Riley St. Mary's Bethany Fort Hays State Washburn Fort Hays State Washburn Kansas KSTC, Emporia Haskell Institute. | | T | N 13 N 20 N 25 1910 (10 Coach: M S 28 0 1 0 15 0 17 0 22 0 29 N 5 N 12 N 18 N 24 1911 (5-4 Coach: G S 30 0 7 0 14 0 21 0 28 N 4 N 11 N 18 N 24 N 30 1912 (8-2 Coach: G S 28 0 9 0 12 (9-2 Coach: G S 2 | h h h a 11) ike Alf h h a a h h h a a h h h h a h h a h h a h h h a h a h h a h a h h a h a h h a | Oklahoma State Wichita Washburn Washburn Washburn William Jewell Haskell Institute KSTC, Emporia Arkansas Drury Missouri School of Mines Creighton Colorado College Wichita Baker Washburn Wman Southwestern KSTC, Emporia Nebraska Kansas Wichita Baker Creighton Arkansas (at Kansas City). Oklahoma State Washburn wman (KCAC Champions though not officia Southwestern Haskell Institute Nebraska KSTC, Emporia KSTC, Emporia | 9-0 71-0 40-0 57-0 39-0 22-0 5-0 5-0 39-0 6-2 8-15 33-0 33-0 6-6 9-5 9-5 12-0 3-0 9-5 3-12-0 3-0 9-5 3-12-0 3-0 9-5 3-0 3-0 9-5 3-0 3-0 9-5 3-0 3-0 9-5 3-0 3-0 9-5 3-0 3-0 9-5 3-0 3-0 9-5 3-0 3-0 9-5 3-0 3-0 9-5 3-0 3-0 9-5 3-0 3-0 9-5 3-0 3-0 9-5 3-0 3-0 9-5 3-0 3-0 9-5 3-0 3-0 9-5 3-0 3-0 9-5 3-0 3-0 9-5 3-0 3-0 3-0 9-5 3-0 3-0 3-0 3-0 3-0 3-0 3-0 3-0 3-0 3-0 | W W W W W W W W W W W W W W W W W W W | 1917 (6-2 Coach: Z. S. 29 0 6 0 13 0 20 N 3 N 10 N 22 N 29 1918 (4-2 Coach: Z. S. 28 0 5 S. N 9 N 23 N 28 1919 (3-2 Coach: Z. S. 28 0 3 0 11 0 18 0 25 N 15 N 22 1920 (3-2 Coach: C. Coach: C. S. 28 0 3 0 11 0 18 0 25 0 10 0 15 0 22 | G. Cle h h a h h h a h h h a h h h a h h h a h h h a h h h a h h h a h h h a h h a h h a h h a h h a h h a h h a h h a h h a h a h h a h a h h a h a h b a h a h | venger Baker Oklahoma State Missouri. Washington (St. Louis) Kansas [hc] Iowa State KSTC, Emporia Vashburn Vashburn Vashburn Iowa State Kansas 3-1 Missouri Valley Conference) Venger Baker Baker Fort Riley Washburn Iowa State Kansas 3-1 Missouri Valley Conference) Venger Baker Baker Gamp Funston Missouri Vashington (St. Louis) Fort Hays State Kansas Haskell Institute Iowa State Oklahoma [hc] 3-1 Missouri Valley Conference) Bachman Fort Hays State Camp Funston Kansas Kansas Haskell Institute Iowa State Oklahoma [hc] Camp Funston Creighton | 23-0 | W W W L L W W W T L L L L L L L W W W T W W W T W W T W W T W W T W W T W W T W W T W W T W W T W W T W W T W W T W W W T W W T W W W T W W T W W W T W W T W W W T W W W T W W W T W W W T W W W T W W W W T W |



| N 12 | | | | | | | | | | | |
|--|--|--|--|---|----------------------------|---|---|---|--|--|---|
| | h Iowa State [hc] | | | h Kansas [hc] | | L | N 2 | а | Tulsa | | |
| N 19 | h Oklahoma | 7- 7 T | 0 27 | a Oklahoma | 21-33 | L | N 9 | а | Iowa State | 6-0 | W |
| | h Washburn | | | h Missouri | | L | N 16 | h | Oklahoma | | Ĺ |
| N ZU | II Wasiibuiii | 0-0 1 | | | | | | | | | - |
| | | | | a lowa State | | L | N 23 | а | Missouri | /-/ | T |
| 1921 (5-3/4 | 4-2 Missouri Valley Conference) | | N 29 | a Nebraska | 0- 8 | L | | | | | |
| Coach: Cha | arles Bachman | | | | | | 1936 (4-3 | 3-2/2-1 | -2 Rig 6) | | |
| | | 7-3 W | 1929 (3-5/ | 2 Dia C) | | | | | 2 515 07 | | |
| | | | | | | | Coach: W | | F | 10.0 | 141 |
| 0 8 | h Washington (St. Louis) | | | "Bo" McMillin | | | S 26 | h | Fort Hays State | | W |
| 0 15 | a Creighton | 7-14 L | 0 5 | a Purdue | 14-26 | L | 0 3 | а | Oklahoma State | 31-0 | W |
| | h Missouri | 7-5 W | | n Texas A&M (at Dallas) | | Ĺ | 0 10 | h | Missouri | | Ī |
| | | | | | | | | | | | |
| | a Kansas | | | a Kansas | | W | 0 17 | а | Marquette | | L |
| N 5 | h Grinnell | 21-7 W | 0 26 | h Oklahoma [hc] | 13-14 | L | 0 24 | h | Kansas [hc] | 26- 6 | W |
| N 11 | a Iowa State | | N 2 | a Missouri | | W | 0 31 | а | Tulsa | | L |
| | | | | | | | | | | | |
| N 19 | h Oklahoma [hc] | 14-7 W | | h Iowa State | | W | N 7 | а | Oklahoma | | T |
| | | | N 23 | h Nebraska | 6-12 I | L | N 14 | h | Iowa State | 47-7 | W |
| 1922 (5-1-2 | 2/3-1-2 Missouri Valley Conference | ·e) | N 28 | a Marquette | 6-25 | L | N 21 | а | Nebraska (13) | 0-40 | L |
| | arles Bachman | ,,,, | 11 20 | u murquotto | 20 | _ | | u | Nobradia (10) | | - |
| | | | | | | | | | | | |
| 0 7 | h Washburn | 47-0 W | 1930 (5-3/ | 3-2 Big 6) | | | 1937 (4-5 | 5/1-4 E | Rig 6) | | |
| 0 14 | a Washington(St. Louis) | 22-14 W | Coach: A.N. | "Bo" McMillin | | | Coach: W | es Frv | | | |
| 0 21 | a Oklahoma | | | h Washburn | 1/L0 V | W | 0 2 | a | Boston College | 7_21 | 1 |
| | | | | | | | | | | | - |
| | h Kansas [hc] | | | h Kansas [hc] | | L | 0 9 | a | Missouri | | L |
| N 4 | a Missouri | 14-10 W | 0 25 | a Oklahoma | 0- 7 I | L | 0 16 | h | Marquette | 13-0 | W |
| N 11 | h Iowa State | 12-2 W | N 1 | h Missouri | 20-13 V | W | 0 23 | а | Creighton | | W |
| | a Nebraska | | | a West Virginia | | Ľ | 0 30 | h | Oklahoma [hc] | | ï |
| | | | | | | | | | | | - |
| N 30 | h Texas Christian | 45- 0 W | | a Iowa State | 13-0 V | W | N 6 | h | Washburn | 20- / | W |
| | | | N 22 | h Centre College | 27- 0 V | W | N 13 | a | Kansas | 7- 0 | W |
| 1923 (4-2-5 | 2/2-2-2 Missouri Valley Conferenc | ·e) | N 27 | a Nebraska | | W | N 20 | а | Iowa State | 7-13 | L |
| | | .6) | N 21 | a 14601 asna | 10-J V | ** | N 27 | h | | | - |
| | arles Bachman | | | | | | N Z/ | П | Nebraska (11) | U- 3 | L |
| 0 5 | h Washburn | 25- 0 W | 1931 (8-2/ | 3-2 Big 6) | | | | | | | |
| 0 13 | h Creighton | 6-0 W | Coach: A N | "Bo" McMillin | | | 1938 (4-4 | 1-1/1-3 | I-1 Big 6) | | |
| | a Iowa State | | 0 3 | h KSTC, Pittsburg | 20 7 N | W | Coach: W | pe Fru | -0 -/ | | |
| | | | | | | | | , | No album about | 0.01 | |
| | a Kansas | | | a Missouri | | W | 0 1 | а | Northwestern | | L |
| N 3 | h Missouri [hc] | 2-4 L | 0 17 | a Kansas | 13-0 V | W | 0 8 | h | Missouri | 21-13 | W |
| N 10 | a Grinnell | | 0 24 | h Oklahoma | 14- 0 V | W | 0 14 | а | Marquette | 6- 0 | W |
| | | | | | | | | - | | | |
| | h Oklahoma | | | a West Virginia | | W | | a | Indiana | | W |
| N 30 | a Nebraska | 12-34 L | N 7 | a lowa State | 6- 7 | L | 0 29 | h | Kansas [hc] | 7-27 | L |
| | | | N 14 | h Nebraska [hc] | 3-6 | L | N 5 | а | Oklahoma (11) | 0-26 | L |
| 102/ (2 // 1 | 1/1-4-1 Missouri Valley Conferenc | 20) | | h North Dakota State | | W | N 12 | h | lowa State | | Ī |
| | | ·c) | | | | | | | | | |
| | arles Bachman | | | a Washburn | | W | N 19 | h | Washburn | 41-14 | W |
| 0 3 | a Washburn | 23- 0 W | D 5 | a Wichita | 20- 6 V | W | N 24 | a | Nebraska | 7-14 | L |
| | h KSTC, Emporia | | | | | | | | | | |
| | | | 1000 /4 4/ | 0 0 D: - 0) | | | 1000 /4 5 | - /4 4 5 | n' - 0\ | | |
| | h Kansas | | | | | | 1939 (4-5 | | sig b) | | |
| 0 25 | a Missouri | 7-14 L | Coach: A.N. | "Bo" McMillin | | | Coach: W | es Fry | | | |
| N 1 | h Iowa State | 0-21 I | S 24 | h Wichita | 26- 0 V | W | S 30 | h | Fort Hays State | 34- 7 | W |
| | h Drake | | | a Purdue | | L | 0 14 | h | Colorado | | W |
| | | | | | | | | | | | |
| | h Nebraska [hc] | | | a Kansas Wesleyan % | 52-6 V | W | 0 6 | a | Marquette | 3- 0 | W |
| N 26 | | 7_ 7 T | 0 15 | h Missouri | 25- 0 V | W | 0 21 | а | Missouri | 7- 9 | L |
| | a Oklahoma | | | | | | | | Nebraska (10) [hc] | | - 7 |
| 11 20 | a Oklahoma | / / 1 | | | | 1 | | h | | | |
| | | | 0 22 | a Oklahoma | 13-20 | L | 0 28 | h | | | L |
| 1925 (5-2-1 | 1/3-2-1 Missouri Valley Conferenc | | 0 22 0 29 | a Oklahomaa Nebraska | 13-20 0- 6 | L | N 4 | h a | Kansas | 27- 6 | W |
| 1925 (5-2-1 | | | 0 22 0 29 | a Oklahoma | 13-20 0- 6 | | | | | 27- 6 | W L |
| 1925 (5-2 -1 Coach: Cha | -1/3-2-1 Missouri Valley Conferenc arles Bachman | ee) | 0 22 0 29 N 5 | a Oklahoma a Nebraska h Iowa State | 13-20 0- 6 31- 0 | L W | N 4 N 11 | a h | Kansas Oklahoma (6) | 27- 6 10-13 | |
| 1925 (5-2 -1 Coach: Cha S 26 | 1/3-2-1 Missouri Valley Conferenc arles Bachman h KSTC, Emporia | ce) 26-7 W | 0 22 0 29 N 5 N 19 | a Oklahoma | 13-20 0- 6 31- 0 | L | N 4 N 11 N 18 | a h a | Kansas Oklahoma (6) Iowa State | 27- 6 10-13 0-10 | |
| 1925 (5-2 -1 Coach: Cha S 26 O 3 | r.1/3-2-1 Missouri Valley Conferenc arles Bachman h KSTC, Emporiah Oklahoma | 26-7 W | 0 22 0 29 N 5 N 19 | a Oklahoma a Nebraska h Iowa State | 13-20 0- 6 31- 0 | L W | N 4 N 11 | a h | Kansas Oklahoma (6) | 27- 6 10-13 0-10 | |
| 1925 (5-2-1 Coach: Cha S 26 O 3 O 10 | 1/3-2-1 Missouri Valley Conference arles Bachman h KSTC, Emporia h Oklahoma a Drake | | 0 22 0 29 N 5 N 19 % First K-S | a Oklahoma | 13-20 0- 6 31- 0 | L W | N 4 N 11 N 18 | a h a | Kansas Oklahoma (6) Iowa State | 27- 6 10-13 0-10 | |
| 1925 (5-2-1 Coach: Cha S 26 O 3 O 10 | 1/3-2-1 Missouri Valley Conference arles Bachman h KSTC, Emporia h Oklahoma a Drake | | 0 22 0 29 N 5 N 19 % First K-S | a Oklahoma | 13-20 0- 6 31- 0 | L W | N 4 N 11 N 18 N 25 | a h a a | KansasOklahoma (6) | 27- 6 10-13 0-10 | |
| 1925 (5-2-1 Coach: Cha S 26 O 3 O 10 O 17 | 1/3-2-1 Missouri Valley Conference arles Bachman h KSTC, Emporia h Oklahoma a Drake a Kansas | | 0 22 0 29 N 5 N 19 % First K-S | a Oklahoma | 13-20 0- 6 31- 0 | L W | N 4 N 11 N 18 N 25 | a h a a | Kansas Oklahoma (6) Iowa State Boston College | 27- 6 10-13 0-10 | |
| 1925 (5-2-1 Coach: Cha S 26 O 3 O 10 O 17 O 24 | 1/3-2-1 Missouri Valley Conferenc arles Bachman h KSTC, Emporia h Oklahoma a Drake a Kansas h Missouri | 26-7 W | 0 22 0 29 N 5 N 19 % First K-3 | a Oklahoma | | L W L | N 4 N 11 N 18 N 25 1940 (2-7 Coach: Ho | a h a a a 1/1-4 E obbs A | KansasOklahoma (6) | 27- 6 10-13 0-10 7-38 | |
| 1925 (5-2-1 Coach: Cha S 26 O 3 O 10 O 17 O 24 N 7 | 1/3-2-1 Missouri Valley Conference arles Bachman h KSTC, Emporia h Oklahoma a Drake a Kansas h Missouri a Marquette | 26-7 W | 0 22 0 29 N 5 N 19 % First K-3 1933 (6-2- Coach: A.N. | a Oklahoma | | L W | N 4 N 11 N 18 N 25 1940 (2-7 Coach: HG S 28 | a h a a a 7/1-4 E obbs Ad h | Kansas | 27- 6 10-13 0-10 7-38 | |
| 1925 (5-2-1 Coach: Cha S 26 O 3 O 10 O 17 O 24 N 7 N 14 | 1/3-2-1 Missouri Valley Conference arles Bachman h KSTC, Emporia h Oklahoma a Drake a Kansas h Missouri a Marquette h Nebraska [hc] | | 0 22 0 29 N 5 N 19 % First K-S 1933 (6-2- Coach: A.N S 30 0 6 | a Oklahoma | | L W L | N 4 N 11 N 18 N 25 1940 (2-7 Coach: Ho S 28 O 5 | a h a a a 1/1-4 E obbs A | Kansas | 27- 6 10-13 0-10 7-38 | |
| 1925 (5-2-1 Coach: Cha S 26 O 3 O 10 O 17 O 24 N 7 N 14 | 1/3-2-1 Missouri Valley Conference arles Bachman h KSTC, Emporia h Oklahoma a Drake a Kansas h Missouri a Marquette h Nebraska [hc] | | 0 22 0 29 N 5 N 19 % First K-S 1933 (6-2- Coach: A.N S 30 0 6 | a Oklahoma | | L W L | N 4 N 11 N 18 N 25 1940 (2-7 Coach: HG S 28 | a h a a a 7/1-4 E obbs Ad h | Kansas | 27- 6 10-13 0-10 7-38 | |
| 1925 (5-2-1 Coach: Cha S 26 O 3 O 10 O 17 O 24 N 7 N 14 | n/3-2-1 Missouri Valley Conference ardes Bachman h KSTC, Emporia h Oklahoma a Drake a Kansas h Missouri a Marquette h Nebraska [hc] | | 0 22 0 29 N 5 N 19 % First K-3 1933 (6-2- Coach: A.N S 30 0 6 0 14 | a Oklahoma | | L W L W W | N 4 N 11 N 18 N 25 1940 (2-7 Coach: Ho S 28 O 5 O 12 | a h a a 7/1-4 E obbs Ao h a h | Kansas Oklahoma (6) Iowa State Boston College Sig 6) dams KSTC, Emporia Colorado Missouri | | |
| 1925 (5-2-1 Coach: Cha S 26 O 3 O 10 O 17 O 24 N 7 N 14 N 19 | 1/3-2-1 Missouri Valley Conference rates Bachman h KSTC, Emporia | | 0 22 0 29 N 5 N 19 % First K-S 1933 (6-2- Coach: A.N S 30 0 6 0 14 0 21 | a Oklahoma | | L W L W W W | N 4 N 11 N 18 N 25 1940 (2-7 Coach: Ho S 28 O 5 O 12 O 19 | a h a a a 7/1-4 E obbs Ad h a h | Kansas Oklahoma (6) Iowa State Boston College Sig 6) Jams KSTC, Emporia Colorado Missouri Oklahoma | | L L W L L |
| 1925 (5-2-1 Coach: Cha S 26 O 3 O 10 O 17 O 24 N 7 N 14 N 19 | 1/3-2-1 Missouri Valley Conference arles Bachman h KSTC, Emporia | | 0 22 0 29 N 5 N 19 % First K-3 1933 (6-2- Coach: A.N S 30 0 6 0 14 0 21 0 28 | a Oklahoma | | L W L W W W U | N 4 N 11 N 18 N 25 1940 (2-7 Coach: Hc S 28 O 5 O 12 O 19 O 26 | a h a a 7/1-4 E obbs Ac h a h a | Kansas Oklahoma (6) Iowa State Boston College Sig 6) Jams KSTC, Emporia Colorado Missouri Oklahoma Kansas [hc] | | L L W L L |
| 1925 (5-2-1 Coach: Cha S 26 O 3 O 10 O 17 O 24 N 7 N 14 N 19 1926 (5-3/2 Coach: Cha | 1/3-2-1 Missouri Valley Conference arles Bachman h KSTC, Emporia h Oklahoma a Drake a Kansas h Missouri a Marquette h Nebraska [hc] a lowa State 72-2 Missouri Valley Conference) arles Bachman | .ee) | 0 22 0 29 N 5 N 19 % First K-3 1933 (6-2- Coach: A.N S 30 0 6 0 14 0 21 0 28 N 4 | a Oklahoma | | L W L W W W L W T | N 4 N 11 N 18 N 25 1940 (2-7 Coach: Hc S 28 O 5 O 12 O 19 O 26 N 2 | a h a a a 7/1-4 E obbs Ad h a h | Kansas Oklahoma (6) lowa State Boston College Sig 6) dams KSTC, Emporia Colorado Missouri Oklahoma Kansas [hc] Michigan State | 27- 6 10-13 0-10 7-38 21-16 6- 7 13-24 0-14 20- 0 0-32 | L L W L L |
| 1925 (5-2-1 Coach: Cha S 26 O 3 O 10 O 17 O 24 N 7 N 14 N 19 1926 (5-3/2 Coach: Cha | 1/3-2-1 Missouri Valley Conference arles Bachman h KSTC, Emporia | .ee) | 0 22 0 29 N 5 N 19 % First K-3 1933 (6-2- Coach: A.N S 30 0 6 0 14 0 21 0 28 N 4 | a Oklahoma | | L W L W W W U | N 4 N 11 N 18 N 25 1940 (2-7 Coach: Hc S 28 O 5 O 12 O 19 O 26 | a h a a 7/1-4 E obbs Ac h a h a | Kansas Oklahoma (6) Iowa State Boston College Sig 6) Jams KSTC, Emporia Colorado Missouri Oklahoma Kansas [hc] | 27- 6 10-13 0-10 7-38 21-16 6- 7 13-24 0-14 20- 0 0-32 | L L W L L W |
| 1925 (5-2-) Coach: Cha S 26 O 3 O 10 O 17 O 24 N 7 N 14 N 19 1926 (5-3// Coach: Cha O 2 | 1/3-2-1 Missouri Valley Conference arles Bachman h KSTC, Emporia h Oklahoma a Drake a Kansas h Missouri a Marquette h Nebraska (hc) a lowa State (2-2 Missouri Valley Conference) arles Bachman h Texas | 26-7 W | 0 22 0 29 N 5 N 19 % First K-3 1933 (6-2- Coach: A.N S 30 0 6 0 14 0 21 0 28 N 4 N 11 | a Oklahoma | | L W U W W W U U W T | N 4 N 11 N 18 N 25 1940 (2-7 Coach: Hc S 28 O 5 O 12 O 19 O 26 N 2 N 9 | a h a a a 7/1-4 E obbs Ad h a h a h a | Kansas Oklahoma (6) Iowa State Boston College Sig 6) Jams KSTC, Emporia Colorado Missouri Oklahoma Kansas [hc] Michigan State South Carolina | | L L W L L W |
| 1925 (5-2-1 Coach: Cha S 26 O 3 O 10 O 17 O 24 N 7 N 14 N 19 1926 (5-3// Coach: Cha O 2 O 9 | 1/3-2-1 Missouri Valley Conference arles Bachman h KSTC, Emporia h Oklahoma a Drake a Kansas h Missouri a Marquette h Nebraska [hc] a lowa State //2-2 Missouri Valley Conference) arles Bachman h Texas a Creighton | 26-7 W | 0 22 0 29 N 5 N 19 % First K-3 1933 (6-2- Coach: A.N S 30 0 6 0 14 0 21 0 28 N 4 N 11 N 18 | a Oklahoma a Nebraska h Iowa State h Kansas [hc] tate night game, Salina, Kan. I/4-1 Big 6) "Bo" McMillin h KSTC, Emporia a Washington (St. Louis) a Missouri h Nebraska [hc] a Kinsas a Michigan State a lowa State h Oklahoma | | L W L W W W U U W T W | N 4 N 11 N 18 N 25 1940 (2-1 Coach: Ho S 28 O 5 O 12 O 19 O 26 N 2 N 9 N 16 | a h a a //1-4 E bbbs Ac h a h a h a | Kansas Oklahoma (6) Iowa State Boston College slig 6) dams KSTC, Emporia Colorado Missouri Oklahoma Kansas (hc] Michigan State South Carolina Iowa State | 27- 6 10-13 0-10 7-38 21-16 6- 7 13-24 0-14 20- 0 0-32 13-20 0-12 | |
| 1925 (5-2-1 Coach: Cha S 26 O 3 O 10 O 17 O 24 N 7 N 14 N 19 1926 (5-3// Coach: Cha O 9 O 16 | 1/3-2-1 Missouri Valley Conference rarles Bachman h KSTC, Emporia | 26-7 W | 0 22 0 29 N 5 N 19 % First K-S 1933 (6-2- Coach: A.N S 30 0 6 0 14 0 21 0 28 N 4 N 11 N 18 N 30 | a Oklahoma | | L W U W W W U U W T | N 4 N 11 N 18 N 25 1940 (2-7 Coach: Hc S 28 O 5 O 12 O 19 O 26 N 2 N 9 | a h a a a 7/1-4 E obbs Ad h a h a h a | Kansas Oklahoma (6) Iowa State Boston College Sig 6) Jams KSTC, Emporia Colorado Missouri Oklahoma Kansas [hc] Michigan State South Carolina | 27- 6 10-13 0-10 7-38 21-16 6- 7 13-24 0-14 20- 0 0-32 13-20 0-12 | L L W L L W |
| 1925 (5-2-1 Coach: Cha S 26 O 3 O 10 O 17 O 24 N 7 N 14 N 19 1926 (5-3// Coach: Cha O 9 O 16 | 1/3-2-1 Missouri Valley Conference arles Bachman h KSTC, Emporia h Oklahoma a Drake a Kansas h Missouri a Marquette h Nebraska [hc] a lowa State 72-2 Missouri Valley Conference) arles Bachman h Texas a Creighton h Kansas [hc] a Oklahoma | 26-7 W | 0 22 0 29 N 5 N 19 % First K-S 1933 (6-2- Coach: A.N S 30 0 6 0 14 0 21 0 28 N 4 N 11 N 18 N 30 | a Oklahoma a Nebraska h Iowa State h Kansas [hc] tate night game, Salina, Kan. I/4-1 Big 6) "Bo" McMillin h KSTC, Emporia a Washington (St. Louis) a Missouri h Nebraska [hc] a Kinsas a Michigan State a lowa State h Oklahoma | | L W L W W W U U W T W | N 4 N 11 N 18 N 25 1940 (2-1 Coach: Ho S 28 O 5 O 12 O 19 O 26 N 2 N 9 N 16 | a h a a //1-4 E bbbs Ac h a h a h a | Kansas Oklahoma (6) Iowa State Boston College slig 6) dams KSTC, Emporia Colorado Missouri Oklahoma Kansas (hc] Michigan State South Carolina Iowa State | 27- 6 10-13 0-10 7-38 21-16 6- 7 13-24 0-14 20- 0 0-32 13-20 0-12 | |
| 1925 (5-2-1 Coach: Cha S 26 O 3 O 10 O 17 O 24 N 7 N 14 N 19 1926 (5-3/C Coach: Cha O 2 O 16 O 23 | 1/3-2-1 Missouri Valley Conference rarles Bachman h KSTC, Emporia | 26-7 W | 0 22 0 29 N 5 N 19 % First K-3 1933 (6-2- Coach: A.N S 30 0 6 0 14 0 21 0 28 N 4 N 11 N 18 N 30 | a Oklahoma a Nebraska h Iowa State h Kansas Ihcl Ctate night game, Salina, Kan. 1/4-1 Big 6) "Bo" McMillin h KSTC, Emporia a Washington (St. Louis) a Missouri h Nebraska [hc] a Kansas a Michigan State a lowa State b Oklahoma a Texas Tech | | L W L W W W U U W T W | N 4 N 11 N 18 N 25 1940 (2-7 Coach: Ho S 28 O 5 O 12 O 19 O 26 N 2 N 9 N 16 N 30 | a h a a a ///1-4 E h a h a h a h a h a | Kansas Oklahoma (6) Iowa State Boston College Sig 6) Jams KSTC, Emporia Colorado Missouri Oklahoma Kansas [hc] Michigan State South Carolina Iowa State Nebraska (8) | 27- 6 10-13 0-10 7-38 21-16 6- 7 13-24 0-14 20- 0 0-32 13-20 0-12 | |
| 1925 (5-2-1 Coach: Cha S 26 O 3 O 10 O 17 O 24 N 7 N 14 N 19 1926 (5-3/2 Coach: Cha O 2 O 9 O 16 O 2 O 9 O 12 O 3 O 3 O 10 O 17 O 2 O 3 O 10 O 17 O 2 O 3 O 3 O 10 O 17 O 2 O 3 O 3 O 10 O 17 O 2 O 3 O 3 O 3 O 3 O 3 O 3 O 3 O 3 O 3 O 3 | n/3-2-1 Missouri Valley Conference ardes Bachman h KSTC, Emporia h Oklahoma a Drake a Kansas h Missouri a Marquette h Nebraska [hc] a lowa State 72-2 Missouri Valley Conference) ardes Bachman h Texas a Creighton h Kansas [hc] a Oklahoma h Arkansas | 26-7 W 16-0 W 0-19 L 14-7 W 0-3 L 2-0 W 12-7 W 13-3 W 12-0 W 15-12 W 16-7 W | 0 22 0 29 N 5 N 19 % First K-3 1933 (6-2- Coach: AN S 30 0 6 0 14 0 21 0 28 N 4 N 11 N 18 N 30 | a Oklahoma a Nebraska h Iowa State h Kansas [hc] Yate night game, Salina, Kan. 1/4-1 Big 6) "Bo" McMillin h KSTC, Emporia a Washington (St. Louis) a Missouri h Nebraska [hc] a Kansas a Michigan State a lowa State h Oklahoma a Texas Tech | | L W L W W W U U W T W | N 4 N 11 N 18 N 25 1940 (2-7 Coach: Hc S 28 O 5 O 19 O 26 N 2 N 9 N 16 N 30 | a h a a a 7/1-4 E h a h a h a h a h a a h a a h a | Kansas Oklahoma (6) Iowa State Boston College Jams KSTC, Emporia Colorado Missouri Oklahoma Kansas Ihc] Michigan State South Carolina Iowa State Nebraska (8) | 27- 6 10-13 0-10 7-38 21-16 6- 7 13-24 0-14 20- 0 0-32 13-20 0-12 | |
| 1925 (5-2-1 Coach: Cha S 26 O 3 O 10 O 17 O 24 N 7 N 14 N 19 1926 (5-3/: Coach: Cha O 2 O 9 O 16 O 23 O 30 N 6 | 1/3-2-1 Missouri Valley Conference arles Bachman h KSTC, Emporia h Oklahoma a Drake a Kansas h Missouri a Marquette h Nebraska (hc) a lowa State (2-2 Missouri Valley Conference) arles Bachman h Texas a Creighton h Kansas (hc) a Oklahoma h Arkansas a Marquette | 26-7 W 16-0 W 0-19 L 14-7 W 2-0 W 0-2-0 W 12-7 W 13-3 W 12-0 W 15-12 W 16-7 W 16-7 W 16-14 L | 0 22 0 29 N 5 N 19 % First K-3 1933 (6-2- Coach: A.N S 30 0 6 0 14 0 21 0 28 N 4 N 11 N 18 N 30 | a Oklahoma | | L W L W W W U U W T W | N 4 N 11 N 18 N 25 1940 (2-1 Coach: Hc S 28 O 5 O 19 O 26 N 2 N 9 N 16 N 30 | a h a a a a a a a a a a a a a a a a a a | Kansas Oklahoma (6) Iowa State Boston College Sig 6) Jams KSTC, Emporia Colorado Missouri Oklahoma Kansas [hc] Michigan State South Carolina Iowa State Nebraska (8) J-1 Big 6) Jams | 27- 6 10-13 0-10 7-38 21-16 6- 7 13-24 0-14 20-0 0-32 13-20 0-12 0-20 | |
| 1925 (5-2-1 Coach: Cha S 26 O 3 O 10 O 17 O 24 N 7 N 14 N 19 1926 (5-3// Coach: Cha O 2 O 2 O 2 O 16 O 23 O 30 N 6 N 13 | 1/3-2-1 Missouri Valley Conference arles Bachman h KSTC, Emporia h Oklahoma a Drake a Kansas h Missouri a Marquette h Nebraska (hc) a lowa State ('2-2 Missouri Valley Conference) arles Bachman h Texas a Creighton h Kansas (hc) a Oklahoma h Arkansas a Marquette a Nebraska | 26-7 W 16-0 W 16-0 W 14-7 W 2-0 W 2-0 W 0-12-7 W 12-7 W 13-3 W 12-0 W 27-0 W 15-12 W 16-7 W 0-14 L 0-3 L | 0 22 0 29 N 5 N 19 % First K-3 1933 (6-2- Coach: A.N S 30 0 6 0 14 0 21 0 28 N 4 N 11 N 18 N 30 | a Oklahoma a Nebraska h Iowa State h Kansas [hc] tate night game, Salina, Kan. /4-1 Big 6) "Bo" McMillin h KSTC, Emporia a Washington (St. Louis) a Missouri h Nebraska [hc] a Kinsas a Michigan State a lowa State h Oklahoma a Texas Tech 2-1/5-0 Big 6) nn "Pappy" Waldorf ce Champions | | L W L W W W U U W T W | N 4 N 11 N 18 N 25 1940 (2-7 Coach: Ho S 28 O 12 O 19 O 26 N 2 N 9 N 16 N 30 | a h a a a l//1-4 E l l l l l l l l l l l l l l l l l l | Kansas Oklahoma (6) Iowa State Boston College Sig 6) Jams KSTC, Emporia Colorado Missouri Oklahoma Kansas (hc) Michigan State South Carolina Iowa State Nebraska (8) 1-1 Big 6) Jams Fort Hays State | 27-6 10-13 0-10 7-38 21-16 6-7 13-24 0-14 20-0 0-32 13-20 0-12 0-20 | |
| 1925 (5-2-1 Coach: Cha S 26 O 3 O 10 O 17 O 24 N 7 N 14 N 19 1926 (5-3// Coach: Cha O 2 O 2 O 9 O 16 O 23 O 30 N 6 N 13 | 1/3-2-1 Missouri Valley Conference arles Bachman h KSTC, Emporia h Oklahoma a Drake a Kansas h Missouri a Marquette h Nebraska (hc) a lowa State (2-2 Missouri Valley Conference) arles Bachman h Texas a Creighton h Kansas (hc) a Oklahoma h Arkansas a Marquette | 26-7 W 16-0 W 16-0 W 14-7 W 2-0 W 2-0 W 0-12-7 W 12-7 W 13-3 W 12-0 W 27-0 W 15-12 W 16-7 W 0-14 L 0-3 L | 0 22 0 29 N 5 N 19 % First K-3 1933 (6-2- Coach: A.N S 30 0 6 0 14 0 21 0 28 N 4 N 11 N 18 N 30 | a Oklahoma | | L W L W W W U U W T W | N 4 N 11 N 18 N 25 1940 (2-1 Coach: Hc S 28 O 5 O 19 O 26 N 2 N 9 N 16 N 30 | a h a a a a a a a a a a a a a a a a a a | Kansas Oklahoma (6) Iowa State Boston College Sig 6) Jams KSTC, Emporia Colorado Missouri Oklahoma Kansas [hc] Michigan State South Carolina Iowa State Nebraska (8) J-1 Big 6) Jams | 27-6 10-13 0-10 7-38 21-16 6-7 13-24 0-14 20-0 0-32 13-20 0-12 0-20 | |
| 1925 (5-2-1 Coach: Cha S 26 O 3 O 10 O 17 O 24 N 7 N 14 N 19 1926 (5-3// Coach: Cha O 2 O 2 O 2 O 16 O 23 O 30 N 6 N 13 | 1/3-2-1 Missouri Valley Conference arles Bachman h KSTC, Emporia h Oklahoma a Drake a Kansas h Missouri a Marquette h Nebraska (hc) a lowa State ('2-2 Missouri Valley Conference) arles Bachman h Texas a Creighton h Kansas (hc) a Oklahoma h Arkansas a Marquette a Nebraska | 26-7 W 16-0 W 16-0 W 14-7 W 2-0 W 2-0 W 0-12-7 W 12-7 W 13-3 W 12-0 W 27-0 W 15-12 W 16-7 W 0-14 L 0-3 L | 0 22 0 29 N 5 N 19 % First K-3 1933 (6-2- Coach: A.N S 30 0 6 0 14 0 21 0 28 N 4 N 11 N 18 N 30 | a Oklahoma a Nebraska h Iowa State h Kansas Ihcl Ctate night game, Salina, Kan. 1/4-1 Big 6) "Bo" McMillin h KSTC, Emporia a Washington (St. Louis) a Missouri h Nebraska [hc] a Kansas a Michigan State a lowa State b Oklahoma a Texas Tech 2-1/5-0 Big 6) mn "Pappy" Waldorf c Champions h Fort Hays State | | L W L W W W U U W T W | N 4 N 11 N 18 N 25 1940 (2-7 Coach: Hc S 28 O 5 O 12 O 19 O 26 N 2 N 9 N 16 N 30 1941 (2-5 Coach: Hc S 28 O 5 | a h a a a l//1-4 E l l l l l l l l l l l l l l l l l l | Kansas Oklahoma (6) Iowa State Boston College slig 6) dams KSTC, Emporia Colorado Missouri Oklahoma Kansas (hc) Michigan State South Carolina Iowa State Nebraska (8) I-1 Big 6) dams Fort Hays State Northwestern | 27-6 10-13 0-10 7-38 21-16 6-7 13-24 0-14 20-0 0-32 0-32 0-20 0-10 0-0 3-51 | L L L W L L L L |
| 1925 (5-2-1 Coach: Cha S 26 O 3 O 10 O 17 O 24 N 7 N 14 N 19 1926 (5-3// Coach: Cha O 2 O 9 O 16 O 23 O 30 N 6 N 7 | 1/3-2-1 Missouri Valley Conference arles Bachman h KSTC, Emporia h Oklahoma a Drake a Kansas h Missouri a Marquette h Nebraska [hc] a lowa State 72-2 Missouri Valley Conference) arles Bachman h Texas a Creighton h Kansas [hc] a Oklahoma h Arkansas A Marquette a Nebraska h lowa State | 26-7 W 16-0 W 16-0 W 14-7 W 2-0 W 2-0 W 0-12-7 W 12-7 W 13-3 W 12-0 W 27-0 W 15-12 W 16-7 W 0-14 L 0-3 L | 0 22 0 29 N 5 N 19 % First K-3 1933 (6-2- Coach: AN S 30 0 6 0 14 0 21 0 28 N 4 N 11 N 18 N 30 1934 (7- Coach: L) Conferer S 29 0 6 | a Oklahoma a Nebraska h Iowa State h Kansas Ihcl State night game, Salina, Kan. 1/4-1 Big 6) "McMillin h KSTC, Emporia a Washington (St. Louis) a Missouri h Nebraska [hc] a Kansas a Michigan State a lowa State h Oklahoma a Texas Tech 2-1/5-0 Big 6) mn "Pappy" Waldorf ce Chamjons h Fort Hays State a Manhattan (N.Y.) Collelge | | L W L W W W U U W T W | N 4 N 11 N 12 N 25 1940 (2-7 Coach: Hc S 28 O 5 O 12 O 19 O 26 N 2 N 9 N 16 N 30 1941 (2-5 Coach: Hc S 27 O 4 | h a a a l/1-4 E bbbs Ac h a h a h a h a h a h a h a h a h a a h a a h a | Kansas Oklahoma (6) Iowa State Boston College Sig 6) Jams KSTC, Emporia Colorado Missouri Oklahoma Kansas Ihcl Michigan State Nebraska (8) I-1 Big 6) Jams Fort Hays State Nothwestern Missouri | 27-6 10-13 0-10 0-10 7-38 21-16 6-7 13-24 0-14 0-14 0-12 0-20 0-32 13-20 0-12 0-20 | L L L L L L L L |
| 1925 (5-2-1 Coach: Cha S 26 O 3 O 10 O 17 O 24 N 7 N 14 N 19 1926 (5-3/2 Coach: Cha O 2 O 9 O 16 O 23 O 30 N 6 N 13 N 26 | 1/3-2-1 Missouri Valley Conference arles Bachman h KSTC, Emporia h Oklahoma a Drake a Kansas h Missouri h Mesouri a Marquette h Nebraska [hc] a lowa State 72-2 Missouri Valley Conference) arles Bachman h Texas a Creighton h Kansas [hc] a Oklahoma h Arkansas a Marquette a Nebraska h lowa State | 26-7 W 16-0 W 16-0 W 14-7 W 2-0 W 2-0 W 0-12-7 W 12-7 W 13-3 W 12-0 W 27-0 W 15-12 W 16-7 W 0-14 L 0-3 L | 0 22 0 29 N 5 N 19 % First K-3 1933 (6-2- Coach: AN S 30 0 6 0 14 0 21 0 28 N 4 N 11 N 18 N 30 1934 (7- Coach: L) Conferer S 22 0 6 0 12 | a Oklahoma a Nebraska h Iowa State h Kansas [hc] Nate night game, Salina, Kan. 1/4-1 Big 6) "Bo" McMillin h KSTC, Emporia a Washington (St. Louis) a Missouri h Nebraska [hc] a Kansas a Michigan State a lowa State h Oklahoma a Texas Tech 2-1/5-0 Big 6) mn "Pappy" Waldorf ce Champions h Fort Hays State a Manhattan (N.Y.) Colllege a Marquette | | L W L W W W U U W T W | N 4 N 11 N 18 N 25 1940 (2-7 Coach: Hc S 28 O 5 O 12 O 19 O 26 N 2 N 9 N 16 N 30 1941 (2-5 Coach: Hc S 27 O 4 O 11 O 18 | h a a a //1-4 E bbbs An h a h a h a h a h a h a h a h a h a h | Kansas Oklahoma (6) Iowa State Boston College Sig 6) Jams KSTC, Emporia Colorado Missouri Oklahoma Kansas [hc] Michigan State Nebraska (8) J-1 Big 6) Jams Fort Hays State Northwestern Missouri Missouri Michigan State Nebraska (8) J-1 Big 6) | 27-6 10-13 0-10 0-10 7-38 21-16 6-7 13-24 0-14 20-0 0-32 13-20 0-12 0-20 0-0 0-0 0-0 0-0 0-0 0-0 0-0 0-0 | |
| 1925 (5-2-1 Coach: Cha S 26 O 3 O 10 O 17 O 24 N 7 N 14 N 19 1926 (5-3/: Coach: Cha O 2 O 9 O 16 O 23 O 30 N 6 N 13 N 26 | arles Bachman h KSTC, Emporia a Drake a Kansas h Missouri h Nebraska (hc) a lowa State (2-2 Missouri Valley Conference) arles Bachman h Texas a Creighton h Kansas (hc) a lowa State (2-4 Missouri Valley Conference) arles Bachman h Texas a Creighton h Kansas (hc) a Oklahoma h Arkansas a Marquette a Nebraska h lowa State | 26-7 W 16-0 W 0-19 L 14-7 W 2-0 W 0-0-3 L 2-0 W 12-7 W 12-7 W 15-12 W 16-7 W 16-7 W 10-3 L 2-3 L | 0 22 0 29 N 5 N 19 % First K-3 1933 (6-2- Coach: A.N. S 30 0 6 0 14 0 21 0 28 N 4 N 11 N 18 N 30 1934 (7- Coach: L) Conferer S 29 0 6 0 12 0 20 | a Oklahoma a Nebraska h Iowa State h Kansas Ihcl State night game, Salina, Kan. 1/4-1 Big 6) "McMillin h KSTC, Emporia a Washington (St. Louis) a Missouri h Nebraska [hc] a Kansas a Michigan State a lowa State h Oklahoma a Texas Tech 2-1/5-0 Big 6) mn "Pappy" Waldorf ce Chamjons h Fort Hays State a Manhattan (N.Y.) Collelge | | L W L W W W U U W T W | N 4 N 11 N 18 N 25 1940 (2-7 Coach: Ho S 28 O 5 O 12 O 19 O 26 N 2 Coach: Ho N 30 1941 (2-5 Coach: Ho S 27 O 4 O 18 N 8 | h a a a l/1-4 E bbbs Ac h a h a h a h a h a h a h a h a h a a h a a h a | Kansas Oklahoma (6) Iowa State Boston College Sig 6) Jams KSTC, Emporia Colorado Missouri Oklahoma Kansas [hc] Michigan State South Carolina Iowa State Nebraska (8) I-1 Big 6) Jams Fort Hays State Northwestern Missouri Oklahoma South Carolina Oklahoma South Carolina Oklahoma South Carolina | 27-6 10-13 0-10 0-10 7-38 21-16 6-7 13-24 0-14 20-0 0-32 13-20 0-12 0-20 0-0 3-51 0-35 0-16 3-0 | L L L L L L L L |
| 1925 (5-2-1 Coach: Cha S 26 O 3 O 10 O 17 O 24 N 7 N 14 N 19 1926 (5-3/: Coach: Cha O 2 O 9 O 16 O 23 O 30 N 6 N 13 N 26 1927 (3-5/: Coach: Cha | arles Bachman h KSTC, Emporia a Drake a Kansas h Missouri h Nebraska (hc) a lowa State (2-2 Missouri Valley Conference) arles Bachman h Texas a Creighton h Kansas (hc) a lowa State (2-4 Missouri Valley Conference) arles Bachman h Texas a Creighton h Kansas (hc) a Oklahoma h Arkansas a Marquette a Nebraska h lowa State | 26-7 W 16-0 W 0-19 L 14-7 W 2-0 W 0-0-3 L 2-0 W 12-7 W 12-7 W 15-12 W 16-7 W 16-7 W 10-3 L 2-3 L | 0 22 0 29 N 5 N 19 % First K-3 1933 (6-2- Coach: A.N S 30 0 6 0 14 0 21 0 28 N 4 N 11 N 18 N 30 1934 (7- Coach: L) Conferer S 29 0 6 0 12 0 20 | a Oklahoma a Nebraska h Iowa State h Kansas [hc] Nate night game, Salina, Kan. 1/4-1 Big 6) "Bo" McMillin h KSTC, Emporia a Washington (St. Louis) a Missouri h Nebraska [hc] a Kansas a Michigan State a lowa State h Oklahoma a Texas Tech 2-1/5-0 Big 6) mn "Pappy" Waldorf ce Champions h Fort Hays State a Manhattan (N.Y.) Colllege a Marquette | | L W L W W W U U W T W | N 4 N 11 N 18 N 25 1940 (2-7 Coach: Hc S 28 O 5 O 12 O 19 O 26 N 2 N 9 N 16 N 30 1941 (2-5 Coach: Hc S 27 O 4 O 11 O 18 | h a a a //1-4 E bbbs An h a h a h a h a h a h a h a h a h a h | Kansas Oklahoma (6) Iowa State Boston College Sig 6) Jams KSTC, Emporia Colorado Missouri Oklahoma Kansas [hc] Michigan State South Carolina Iowa State Nebraska (8) I-1 Big 6) Jams Fort Hays State Northwestern Missouri Oklahoma South Carolina Oklahoma South Carolina Oklahoma South Carolina | 27-6 10-13 0-10 0-10 7-38 21-16 6-7 13-24 0-14 20-0 0-32 13-20 0-12 0-20 0-0 3-51 0-35 0-16 3-0 | |
| 1925 (5-2-1 Coach: Cha S 26 O 3 O 10 O 17 O 24 N 7 N 14 N 19 1926 (5-3/: Coach: Cha O 2 O 9 O 16 O 23 O 30 N 6 N 13 N 26 1927 (3-5/: Coach: Cha S 24 | 1/3-2-1 Missouri Valley Conference arles Bachman h KSTC, Emporia h Oklahoma a Drake a Kansas h Missouri a Marquette h Nebraska [hc] a lowa State (2-2 Missouri Valley Conference) arles Bachman h Texas a Creighton h Kansas [hc] a Oklahoma h Arkansas a Marquette a Nebraska h lowa State | 26-7 W 16-0 W 0-19 L 14-7 W 0-3 L 2-0 W 12-7 W 13-3 W 12-0 W 27-0 W 15-12 W 16-7 W 30-6 W | 0 22 0 29 N 5 N 19 % First K-3 1933 (6-2- Coach: A.N. S 30 0 6 0 14 0 21 0 28 N 4 N 11 N 18 N 30 1934 (7- Coach: Ly Conferer S 29 0 6 0 12 0 28 0 6 0 6 0 14 0 21 0 21 0 28 0 6 0 6 0 6 0 14 0 21 0 21 0 28 0 6 0 6 0 6 0 6 0 7 0 8 0 8 0 9 0 6 0 6 0 7 0 8 0 9 0 9 0 9 0 9 0 9 0 9 0 9 0 9 0 9 0 9 | a Oklahoma a Nebraska h lowa State h Kansas Ihcl Ctate night game, Salina, Kan. 1/4-1 Big 6) "Bo" McMillin h KSTC, Emporia a Washington (St. Louis) a Missouri h Nebraska [hc] a Kansas a Michigan State a lowa State h Oklahoma a Texas Tech 2-1/5-0 Big 6) mm "Pappy" Waldorf ce Champions h Fort Hays State a Marquette a Marquette a Marquette h Kansas [hc] a Tulsa | | L W L W W W U U W T W | N 4 N 11 N 18 N 25 1940 (2-1 Coach: Ho S 28 O 5 28 O 12 O 19 O 26 N 2 N 9 N 16 N 30 1941 (2-5 Coach: Ho S 27 O 4 O 11 O 4 O 11 O 4 O 11 O 4 O 11 O 18 O 18 O 18 O 18 O 18 O 18 O 18 | a h a a a a a a a a a a a a a a a a a a | Kansas Oklahoma (6) Iowa State Boston College Sig 6) Jams KSTC, Emporia Colorado Missouri Oklahoma Kansas Ihcl Michigan State South Carolina Iowa State Nebraska (8) I-1 Big 6) Jams Fort Hays State Northwestern Missouri Oklahoma South Carolina Kansas | 27-6 10-13 -0-10 -7-38 21-16 -6-7 13-24 -0-14 -20-0 -0-32 -3-20 -0-12 -0-20 0-0 3-51 -0-35 -0-16 -3-0 -16-20 | L L L W L L L L L |
| 1925 (5-2-1 Coach: Cha S 26 O 3 O 10 O 17 O 24 N 7 N 14 N 19 1926 (5-3// Coach: Cha O 2 O 9 O 16 O 23 O 30 N 6 N 13 N 26 N 13 N 26 | nt/3-2-1 Missouri Valley Conference artes Bachman h KSTC, Emporia h Oklahoma a Drake a Kansas h Missouri a Marquette h Nebraska [hc] a lowa State 72-2 Missouri Valley Conference) artes Bachman h Texas a Creighton h Kansas [hc] a Oklahoma h Arkansas a Marquette a Nebraska h lowa State | 26-7 W 16-0 W 0-19 L 14-7 W 0-3 L 2-0 W 12-7 W 13-3 W 12-0 W 27-0 W 15-12 W 16-7 W 16-7 W 16-7 W 16-7 W 16-7 W 17-12 W 18-12 W 18-13 W 18-14 W 18-15 W | 0 22 0 29 N 5 N 19 % First K-3 1933 (6-2- Coach: A.N S 30 0 6 0 14 0 21 0 28 N 4 N 11 N 30 1934 (7- Coach: Ly Conferer S 29 0 6 0 12 0 20 0 27 N 3 | a Oklahoma a Nebraska h lowa State h Kansas Ihcl Ctate night game, Salina, Kan. 1/4-1 Big 6) "Bo" McMillin h KSTC, Emporia a Washington (St. Louis) a Missouri h Nebraska [hc] a Kansas a Michigan State a lowa State h Oklahoma a Texas Tech 2-1/5-0 Big 6) nn "Pappy" Waldorf ce Champiors h Fort Hays State a Manhattan (N.Y.) Colllege a Marquette h Kansas [hc] a Tulsa a Washburn | | L W L W W W U U W T W | N 4 N 11 N 18 N 25 1940 (2-7 Coach: Hc S 28 O 5 O 12 O 19 O 26 N 2 N 9 N 16 N 30 1941 (2-5 Coach: Hc S 27 O 5 O 7 O 11 O 11 O 18 N 8 N 15 N 25 | a h a a h a a 7/1-4 E bbbs A h a h a h a h a h a h a h a h a h a h | Kansas Oklahoma (6) lowa State Boston College Sig 6) Jams KSTC, Emporia Colorado Missouri Oklahoma Kansas [hc] Michigan State South Carolina lowa State Nebraska (8) 1-1 Big 6) Jams Fort Hays State Northwestern Missouri Oklahoma Kansas [hc] Michigan State Nebraska (8) South Carolina South Carolina South Carolina Kansas Invasouri Oklahoma South Carolina Kansas Lowa State | | |
| 1925 (5-2-1 Coach: Cha S 26 O 3 O 10 O 17 O 24 N 7 N 14 N 19 1926 (5-3/: Coach: Cha O 2 O 9 O 16 N 13 N 26 1927 (3-5/: Coach: Cha S 24 O 25 O 27 | 1/3-2-1 Missouri Valley Conference arles Bachman h KSTC, Emporia h Oklahoma a Drake a Kansas h Missouri a Marquette h Nebraska [hc] a lowa State 72-2 Missouri Valley Conference) arles Bachman h Texas a Creighton h Kansas [hc] a Oklahoma h Arkansas a Marquette a Nebraska h lowa State 72-4 Missouri Valley Conference) arles Bachman h Fort Hays State a Missouri a Missouri a Kansas | 26-7 W 16-0 W 0-19 L 14-7 W 0-3 L 2-0 W 12-7 W 13-3 W 12-0 W 15-12 W 16-7 W 15-12 W 27-0 W 15-12 W 27-0 W 15-12 W 30-6 W 30-6 W 6-13 L 13-2 W | 0 22 0 29 N 5 N 19 % First K-3 1933 (6-2- Coach: AN S 30 0 6 0 14 0 21 0 28 N 4 N 11 N 18 N 30 1934 (7- Coach: Ly Conferer S 29 0 6 0 12 0 20 0 22 N 3 N 10 N 10 N 10 N 10 N 10 N 10 N 10 N 10 | a Oklahoma a Nebraska h lowa State h Kansas (hc) Yate night game, Salina, Kan. 1/4-1 Big 6) "Bo" McMillin h KSTC, Emporia a Washington (St. Louis) a Missouri. h Nebraska (hc) a lowa State a lowa State h Oklahoma a Texas Tech 2-1/5-0 Big 6) mn "Pappy" Waldorf ce Chamjions h Fort Hays State a Marquette h Kansas (hc) a Marquette h Kansas (hc) a Tulsa a Washburn h Missouri. | | L W L W W W U U W T W | N 4 N 11 N 18 N 25 1940 (2-7 Coach: Hc S 28 O 5 O 12 O 19 O 26 N 2 N 9 N 16 N 30 1941 (2-5 Coach: Hc S 27 O 4 O 11 O 18 N 8 N 15 N 8 N 15 N 22 N 29 | a h a a a l//1-4 E a a l//1-4 E a a h a a h a a h a a a h a a a h h a a a a h h a a a a a a a a a a a a a h | Kansas Oklahoma (6) Iowa State Boston College Jig 6) Jams KSTC, Emporia Colorado Missouri Oklahoma Kansas Ihc] Michigan State Nebraska (8) I-1 Big 6) Jams Fort Hays State Northwestern Missouri Missouri Michigan State Nebraska (8) I-1 Big 6) Jams Fort Hays State Northwestern Missouri Oklahoma South Carolina Kansas Iowa State Iowa Iowa State Iowa Iowa State Iowa Iowa Iowa Iowa Iowa Iowa Iowa Iowa | 27-6 10-13 0-10 0-10 7-38 21-16 6-7 13-24 0-14 20-0 0-32 13-20 0-12 0-20 0-10 13-21 13-20 13-2 | |
| 1925 (5-2-1 Coach: Cha S 26 O 3 O 10 O 17 O 24 N 7 N 14 N 19 1926 (5-3/: Coach: Cha O 2 O 9 O 16 N 13 N 26 1927 (3-5/: Coach: Cha S 24 O 25 O 27 | nt/3-2-1 Missouri Valley Conference artes Bachman h KSTC, Emporia h Oklahoma a Drake a Kansas h Missouri a Marquette h Nebraska [hc] a lowa State 72-2 Missouri Valley Conference) artes Bachman h Texas a Creighton h Kansas [hc] a Oklahoma h Arkansas a Marquette a Nebraska h lowa State | 26-7 W 16-0 W 0-19 L 14-7 W 0-3 L 2-0 W 12-7 W 13-3 W 12-0 W 15-12 W 16-7 W 15-12 W 27-0 W 15-12 W 27-0 W 15-12 W 30-6 W 30-6 W 6-13 L 13-2 W | 0 22 0 29 N 5 N 19 % First K-3 1933 (6-2- Coach: AN S 30 0 6 0 14 0 21 0 28 N 4 N 11 N 18 N 30 1934 (7- Coach: L) Conferer S 29 0 6 0 12 0 20 0 22 N 3 N 1934 (7- Coach: L) | a Oklahoma a Nebraska h lowa State h Kansas Ihcl Ctate night game, Salina, Kan. 1/4-1 Big 6) "Bo" McMillin h KSTC, Emporia a Washington (St. Louis) a Missouri h Nebraska [hc] a Kansas a Michigan State a lowa State h Oklahoma a Texas Tech 2-1/5-0 Big 6) nn "Pappy" Waldorf ce Champiors h Fort Hays State a Manhattan (N.Y.) Colllege a Marquette h Kansas [hc] a Tulsa a Washburn | | L W L W W W U U W T W | N 4 N 11 N 18 N 25 1940 (2-7 Coach: Hc S 28 O 5 O 12 O 19 O 26 N 2 N 9 N 16 N 30 1941 (2-5 Coach: Hc S 27 O 5 O 7 O 11 O 11 O 18 N 8 N 15 N 25 | a h a a h a a 7/1-4 E bbbs A h a h a h a h a h a h a h a h a h a h | Kansas Oklahoma (6) lowa State Boston College Sig 6) Jams KSTC, Emporia Colorado Missouri Oklahoma Kansas [hc] Michigan State South Carolina lowa State Nebraska (8) 1-1 Big 6) Jams Fort Hays State Northwestern Missouri Oklahoma Kansas [hc] Michigan State Nebraska (8) South Carolina South Carolina South Carolina Kansas Invasouri Oklahoma South Carolina Kansas Lowa State | 27-6 10-13 0-10 0-10 7-38 21-16 6-7 13-24 0-14 20-0 0-32 13-20 0-12 0-20 0-10 13-21 13-20 13-2 | |
| 1925 (5-2-1 Coach: Cha S 26 O 3 O 10 O 17 O 24 N 7 N 14 N 19 1926 (5-3/: Coach: Cha O 2 O 9 O 16 O 23 O 30 N 6 N 13 N 26 S 24 O 10 O 2 O 2 O 3 O 3 O 10 O 17 O 2 O 3 O 10 O 17 O 2 O 3 O 3 O 10 O 17 O 2 O 3 O 10 O 17 O 2 O 3 O 3 O 10 O 17 O 2 O 3 O 10 O 10 O 10 O 2 O 3 O 10 O 1 | 1/3-2-1 Missouri Valley Conference | 26-7 W 16-0 W 16-0 W 10-19 L 14-7 W 2-0-3 L 2-0 W 12-7 W 12-7 W 15-12 W 15-12 W 16-7 W 16-7 W 17-12 W 18-13 L 18-3 L 18-14 L 18-15 L 18-16 W 18-16 L 18-18 L | 0 22 0 29 N 5 N 19 % First K-3 1933 (6-2- Coach: A.N S 30 0 6 0 14 0 21 0 28 N 4 N 11 N 18 N 30 1934 (7- Coach: Ly Conferer S 29 0 6 0 12 0 20 0 27 N 3 N 10 N 10 N 10 N 11 N 12 N 12 N 12 N 13 N 14 N 15 N 16 N 16 N 17 N 18 N 18 N 19 N 19 N 19 N 19 N 19 N 19 N 19 N 19 | a Oklahoma a Nebraska h Iowa State h Kansas [hc] State night game, Salina, Kan. I/4-1 Big 6) "Bo" McMillin h KSTC, Emporia a Washington (St. Louis) a Missouri h Nebraska [hc] a Kansas a Michigan State a lowa State h Oklahoma a Texas Tech 2-1/5-0 Big 6) "mn "Pappy" Waldorf ce Champions h Fort Hays State a Manhattan (N.Y.) Colllege a Marquette h Kansas [hc] a Washburn h Missouri a Washburn h Missouri a Oklahoma | | L W L W W W U U W T W | N 4 N 11 N 18 N 25 1940 (2-7 Coach: Hc S 28 O 5 O 12 O 19 O 26 N 2 N 9 N 16 N 30 1941 (2-5 Coach: Hc S 27 O 4 O 11 O 18 N 8 N 15 N 8 N 15 N 22 N 29 | a h a a a l//1-4 E a a l//1-4 E a a h a a h a a h a a a h a a a h h a a a a h h a a a a a a a a a a a a a h | Kansas Oklahoma (6) Iowa State Boston College Jig 6) Jams KSTC, Emporia Colorado Missouri Oklahoma Kansas Ihc] Michigan State Nebraska (8) I-1 Big 6) Jams Fort Hays State Northwestern Missouri Missouri Michigan State Nebraska (8) I-1 Big 6) Jams Fort Hays State Northwestern Missouri Oklahoma South Carolina Kansas Iowa State Iowa Iowa State Iowa Iowa State Iowa Iowa Iowa Iowa Iowa Iowa Iowa Iowa | 27-6 10-13 0-10 0-10 7-38 21-16 6-7 13-24 0-14 20-0 0-32 13-20 0-12 0-20 0-10 13-21 13-20 13-2 | |
| 1925 (5-2-1 Coach: Cha S 26 O 3 O 10 O 17 O 24 N 7 N 14 N 19 1926 (5-3/: Coach: Cha O 2 O 9 O 16 O 23 O 30 N 6 N 13 N 26 1927 (3-5/: Coach: Cha S 24 O 1 O 22 O 22 O 22 O 22 | arles Bachman h KSTC, Emporia a Drake a Kansas h Missouri h Nebraska (hc) a lowa State (2-2 Missouri Valley Conference) arles Bachman h Texas a Creighton h Kansas (hc) a Oklahoma b Arkansas a Marquette h Nebraska (hc) a lowa State (2-2 Missouri Valley Conference) arles Bachman h Texas a Creighton h Kansas (hc) a Oklahoma b Arkansas a Marquette a Nebraska h lowa State (2-4 Missouri Valley Conference) arles Bachman h Fort Hays State a Missouri a Kansas h Oklahoma a lowa State | 26-7 W 16-0 W 16-0 W 10-19 L 14-7 W 2-0 W 0-0-3 L 2-0 W 0-0 T 12-7 W 15-12 W 15-12 W 16-7 W 27-0 W 27-0 W 27-0 W 27-0 W 15-12 W 16-7 W 30-6 H 30-6 W 40-6-13 L 31-3 U 20-14 L 31-3 U 30-14 L | 0 22 0 29 N 5 N 19 % First K-3 1933 (6-2- Coach: A.N. S 30 0 6 0 14 0 21 0 28 N 4 N 11 N 18 N 30 1934 (7- Coach: L) Conferer S 29 0 6 6 0 12 0 20 0 27 N 3 N 10 N 10 N 10 N 10 N 10 N 10 N 10 N 10 | a Oklahoma a Nebraska h lowa State h Kansas Incl State night game, Salina, Kan. 1/4-1 Big 6) "Bo" McMillin h KSTC, Emporia a Washington (St. Louis) a Missouri h Nebraska (Incl a Kansas a Michigan State a lowa State h Oklahoma a Texas Tech 2-1/5-0 Big 6) mm "Aappy" Waldorf ce Champions h Fort Hays State a Mantattan (IN.Y) Colllege a Marquette h Kansas (Incl a Tulsa u Washburn h Missouri a Oklahoma h lowa State | | L W L W W W U U W T W | N 4 N 11 N 18 N 25 1940 (2-7 Coach: Ho S 28 O 12 O 19 O 26 N 2 O 19 N 16 N 30 1941 (2-5 Coach: Ho S 27 O 4 O 11 O 18 N 8 N 15 N 22 N 29 N 1 | a h a a h a a ///1-4 E b b h a h a a h a h a h a h a h a h h a h h a h h a | Kansas Oklahoma (6) lowa State Boston College Sig 6) dams KSTC, Emporia Colorado Missouri Oklahoma Kansas (hc) Michigan State South Carolina lowa State Nebraska (8) 1-1 Big 6) dams Fort Hays State Northwestern Missouri Oklahoma South Carolina South Carolina In Big 6) dams Fort Hays State Northwestern Missouri Oklahoma South Carolina Kansas lowa State Kansas Nebraska (hc) | 27-6 10-13 0-10 0-10 7-38 21-16 6-7 13-24 0-14 20-0 0-32 13-20 0-12 0-20 0-10 13-21 13-20 13-2 | |
| 1925 (5-2-1 Coach: Cha S 26 O 3 O 10 O 17 O 24 N 7 N 14 N 19 1926 (5-3/Coach: Cha O 2 O 9 O 16 O 23 O 30 N 6 N 13 N 26 N 13 N 26 N 26 O 10 O 17 O 24 O 16 O 27 O 27 O 27 N 11 | 1/3-2-1 Missouri Valley Conference arles Bachman h KSTC, Emporia h Oklahoma a Drake a Kansas h Missouri a Marquette h Nebraska [hc] a lowa State 72-2 Missouri Valley Conference) arles Bachman h Texas a Creighton h Kansas [hc] a Oklahoma h Arkansas a Marquette a Nebraska h lowa State | 26-7 W | 0 22 0 29 N 5 N 19 % First K-3 1933 (6-2- Coach: A.N S 30 0 6 0 14 0 21 0 28 N 4 N 11 N 18 N 30 1934 (7- Coach: Ly Conferer S 29 0 6 0 12 0 20 0 27 N 3 N 10 N 10 N 10 N 11 N 12 N 12 N 12 N 13 N 14 N 15 N 16 N 16 N 17 N 18 N 18 N 19 N 19 N 19 N 19 N 19 N 19 N 19 N 19 | a Oklahoma a Nebraska h Iowa State h Kansas [hc] State night game, Salina, Kan. I/4-1 Big 6) "Bo" McMillin h KSTC, Emporia a Washington (St. Louis) a Missouri h Nebraska [hc] a Kansas a Michigan State a lowa State h Oklahoma a Texas Tech 2-1/5-0 Big 6) "mn "Pappy" Waldorf ce Champions h Fort Hays State a Manhattan (N.Y.) Colllege a Marquette h Kansas [hc] a Washburn h Missouri a Washburn h Missouri a Oklahoma | | L W L W W W U U W T W | N 4 N 11 N 18 N 25 1940 (2-7 Coach: Ho S 28 O 5 28 O 12 O 19 O 26 N 9 N 9 N 16 N 30 1941 (2-5 Coach: Ho S 27 O 4 O 11 O 18 N 8 N 15 N 22 N 29 N 1 | a h a a a l//1-4 E A A A A A A A A A A A A A A A A A A | Kansas Oklahoma (6) lowa State Boston College Sig 6) Jams KSTC, Emporia Colorado Missouri Oklahoma Ksansas [hc] Michigan State South Carolina lowa State Nebraska (8) 1-1 Big 6) Jams Fort Hays State Northwestern Missouri Oklahoma South Carolina lowa State Northwestern Missouri Oklahoma South Carolina Lova State Northwestern Missouri Oklahoma South Carolina Konsas Lowa State Arizona Nebraska [hc] | 27-6 10-13 0-10 0-10 7-38 21-16 6-7 13-24 0-14 20-0 0-32 13-20 0-12 0-20 0-10 13-21 13-20 13-2 | |
| 1925 (5-2-1 Coach: Cha S 26 0 3 0 10 0 17 0 24 N 7 N 14 N 19 1926 (5-3/C Coach: Cha 0 2 0 9 0 16 0 23 0 30 N 6 N 13 N 26 1927 (3-5/C Coach: Cha 0 2 0 1 0 27 0 27 0 27 N 11 | arles Bachman h KSTC, Emporia a Drake a Kansas h Missouri h Nebraska (hc) a lowa State (2-2 Missouri Valley Conference) arles Bachman h Texas a Creighton h Kansas (hc) a Oklahoma b Arkansas a Marquette h Nebraska (hc) a lowa State (2-2 Missouri Valley Conference) arles Bachman h Texas a Creighton h Kansas (hc) a Oklahoma b Arkansas a Marquette a Nebraska h lowa State (2-4 Missouri Valley Conference) arles Bachman h Fort Hays State a Missouri a Kansas h Oklahoma a lowa State | 26-7 W | 0 22 0 29 N 5 N 19 % First K-3 1933 (6-2- Coach: A.N. S 30 0 6 0 14 0 21 0 28 N 4 N 11 N 18 N 30 1934 (7- Coach: L) Conferer S 29 0 6 6 0 12 0 20 0 27 N 3 N 10 N 10 N 10 N 10 N 10 N 10 N 10 N 10 | a Oklahoma a Nebraska h lowa State h Kansas Incl State night game, Salina, Kan. 1/4-1 Big 6) "Bo" McMillin h KSTC, Emporia a Washington (St. Louis) a Missouri h Nebraska (Incl a Kansas a Michigan State a lowa State h Oklahoma a Texas Tech 2-1/5-0 Big 6) mm "Aappy" Waldorf ce Champions h Fort Hays State a Mantattan (IN.Y) Colllege a Marquette h Kansas (Incl a Tulsa u Washburn h Missouri a Oklahoma h lowa State | | L W L W W W U U W T W | N 4 N 11 N 18 N 25 1940 (2-7 Coach: Ho S 28 O 12 O 19 O 26 N 2 O 19 N 16 N 30 1941 (2-5 Coach: Ho S 27 O 4 O 11 O 18 N 8 N 15 N 22 N 29 N 1 | a h a a a l//1-4 E A A A A A A A A A A A A A A A A A A | Kansas Oklahoma (6) lowa State Boston College Sig 6) Jams KSTC, Emporia Colorado Missouri Oklahoma Ksansas [hc] Michigan State South Carolina lowa State Nebraska (8) 1-1 Big 6) Jams Fort Hays State Northwestern Missouri Oklahoma South Carolina lowa State Northwestern Missouri Oklahoma South Carolina Lova State Northwestern Missouri Oklahoma South Carolina Konsas Lowa State Arizona Nebraska [hc] | 27-6 10-13 0-10 0-10 7-38 21-16 6-7 13-24 0-14 20-0 0-32 13-20 0-12 0-20 0-10 13-21 13-20 13-2 | |
| 1925 (5-2-1 Coach: Cha S 26 O 3 O 10 O 17 O 24 N 7 N 14 N 19 1926 (5-3// Coach: Cha O 2 O 9 O 16 N 13 N 26 1927 (3-5// Coach: Cha S 24 O 2 O 2 O 2 O 2 O 2 O 2 O 2 O 2 | 1/3-2-1 Missouri Valley Conference arles Bachman h KSTC, Emporia h Oklahoma a Drake a Kansas h Missouri a Marquette h Nebraska [hc] a lowa State 72-2 Missouri Valley Conference) arles Bachman h Texas a Creighton h Kansas [hc] a Oklahoma h Arkansas a Marquette a Nebraska h lowa State 72-4 Missouri Valley Conference) arles Bachman h Texas a Creighton h Kansas [hc] a Oklahoma h Arkansas a Marquette a Nebraska h lowa State 72-4 Missouri Valley Conference) arles Bachman h Fort Hays State a Missouri a Kansas h Oklahoma a lowa State a Iexas h Nebraska [hc] | 26-7 W 16-0 W 0-19 L 14-7 W 0-3 L 2-0 W 0-0-0 T 12-7 W 13-3 W 12-0 W 27-0 W 15-12 W 16-7 W 15-12 W 16-7 W 17-12 L 13-2 W 20-14 W 20-14 W 20-14 W 20-14 W 20-14 U 20-14 W 20-14 U 20-14 W 20-33 L 30-6 S | 0 22 0 29 N 5 N 19 % First K-3 1933 (6-2-Coach: A.N. S 30 0 6 0 14 0 21 0 28 N 4 N 11 N 18 N 30 1934 (7-Coach: L) Conferer S 29 0 6 0 12 0 20 0 27 N 3 N 10 N 17 N 24 N 29 | a Oklahoma a Nebraska h lowa State h Kansas (hc) Citate night game, Salina, Kan. 1/4-1 Big 6) Bo" McMillin h KSTC, Emporia a Washington (St. Louis) a Missouri. h Nebraska (hc) a Kansas a Michigan State a lowa State h Oklahoma a Texas Tech 2-1/5-0 Big 6) mn "Pappy" Waldorf ce Champions h Fort Hays State a Manhattan (N.Y.) College a Marquette h Kansas (hc) a Tulsa a Washburn h Missouri a Oklahoma h lowa State a Nebraska | | L W L W W W U U W T W | N 4 N 11 N 18 N 25 1940 (2-7 Coach: Hc S 28 O 5 O 12 O 19 O 26 N 2 N 9 N 16 N 30 1941 (2-5 Coach: Hc S 27 O 4 O 11 O 18 N 8 N 15 N 22 N 29 N 1 1942 (3-6 Coach: Wc | a h a a a h b a a h h a a h h a a a h h a a a h h a a a h h a a a h h a a a h h a a a h h a a a h h h a a a h h h a a a a h h h a a a a h h h a a a a h h h a a a a h h h a a a a h h h a a a a h h h a a a a h h h a a a a b h h a a a a | Kansas Oklahoma (6) Iowa State Boston College Sig 6) Jams KSTC, Emporia Colorado Missouri Oklahoma Kansas [hc] Michigan State South Carolina Iowa State Nebraska (8) I-1 Big 6) Jams Fort Hays State Northwestern Missouri Oklahoma South Carolina Iowa State Nethaska (8) I-1 Big 6) Jams Fort Hays State Northwestern Missouri Oklahoma South Carolina Kansas Iowa State Io | 27-6 10-13 0-10 0-10 7-38 21-16 6-7 13-24 0-14 0-14 20-0 0-32 13-20 0-12 0-20 0-20 13-20 0-12 13-20 0-16 3-51 0-16 3-0-16 3-0-16 3-10 16-20 12-12 21-28 12-6 | |
| 1925 (5-2-1 Coach: Cha S 26 O 3 O 10 O 17 O 24 N 7 N 14 N 19 1926 (5-3// Coach: Cha O 2 O 9 O 16 N 13 N 26 1927 (3-5// Coach: Cha S 24 O 2 O 2 O 2 O 2 O 2 O 2 O 2 O 2 | 1/3-2-1 Missouri Valley Conference arles Bachman h KSTC, Emporia h Oklahoma a Drake a Kansas h Missouri a Marquette h Nebraska [hc] a lowa State 72-2 Missouri Valley Conference) arles Bachman h Texas a Creighton h Kansas [hc] a Oklahoma h Arkansas a Marquette a Nebraska h lowa State 72-4 Missouri Valley Conference) arles Bachman h Texas a Creighton h Kansas [hc] a Oklahoma h Arkansas a Marquette a Nebraska h lowa State 72-4 Missouri Valley Conference) arles Bachman h Fort Hays State a Missouri a Kansas h Oklahoma a lowa State a Iexas h Nebraska [hc] | 26-7 W 16-0 W 0-19 L 14-7 W 0-3 L 2-0 W 0-0-0 T 12-7 W 13-3 W 12-0 W 27-0 W 15-12 W 16-7 W 15-12 W 16-7 W 17-12 L 13-2 W 20-14 W 20-14 W 20-14 W 20-14 W 20-14 U 20-14 W 20-14 U 20-14 W 20-33 L 30-6 S | 0 22 0 29 N 5 N 19 % First K-3 1933 (6-2- Coach: AN S 30 0 6 0 14 0 21 0 28 N 4 N 11 N 18 N 30 1934 (7- Coach: Ly Conferer S 29 0 6 0 12 0 20 0 20 0 22 N 3 N 3 N 3 N 3 N 3 N 3 N 3 N 3 N 3 N 3 | a Oklahoma a Nebraska h lowa State h Kansas [hc] Yate night game, Salina, Kan. I/4-1 Big 6) "Bo" McMillin h KSTC, Emporia a Washington (St. Louis) a Missouri. h Nebraska [hc] a lowa State a lowa State h Oklahoma a Texas Tech 2-1/5-0 Big 6) mn "Pappy" Waldorf ce Champions h Fort Hays State a Manhattan (N.Y.) Colllege. a Marquette h Kansas [hc] a Tulsa a Washburn h Missouri. a Oklahoma h lowa State a Washburn h Missouri. a Oklahoma h lowa State a Nebraska | | L W L W W W U U W T W | N 4 N 11 N 18 N 25 1940 (2-7 Coach: Hc S 28 O 5 O 12 O 19 O 26 N 2 N 9 N 16 N 30 1941 (2-5 Coach: Hc S 27 O 4 N 8 N 15 N 22 N 8 N 15 N 22 N 9 N 1 1942 (3-8 Coach: Hc S 27 S 27 S 27 S 29 S 1 | h a a a l l l l l l l l l l l l l l l l | Kansas Oklahoma (6) lowa State Boston College Sig 6) Jams KSTC, Emporia Colorado Missouri Oklahoma Kansas [hc] Michigan State Nebraska (8) J-1 Big 6) Jams Fort Hays State Northwestern Missouri Oklahoma South Carolina Lowa State Nebraska (8) J-1 Big 6) Jams Fort Hays State Northwestern Missouri Oklahoma South Carolina Kansas lowa State Arizona Nebraska [hc] Investaska [hc] Inve | 27- 6 10-13 0-10 0-10 7-38 21-16 6- 7 13-24 0-14 20-0 0-32 13-20 0-12 0-20 0-16 3-51 0-16 3-0 16-20 12-12 21-28 12- 6 | U L L L L L L L L L L W L L L L W L L L L W W L T L W W M M M M M M M M M M M M M M M M M |
| 1925 (5-2-1 Coach: Cha S 26 O 3 O 10 O 17 O 24 N 7 N 14 N 19 1926 (5-3/2) Coach: Cha O 2 O 9 O 16 O 23 O 30 N 6 N 13 N 26 1927 (3-5/2) Coach: Cha S 24 O 1 O 27 O 22 O 27 N 11 N 19 N 24 | 1/3-2-1 Missouri Valley Conference arles Bachman h KSTC, Emporia h Oklahoma a Drake a Kansas h Missouri a Marquette h Nebraska (hc) a lowa State (2-2 Missouri Valley Conference) arles Bachman h Texas a Creighton h Kansas (hc) a Oklahoma h Arkansas a Marquette a Nebraska h lowa State (2-4 Missouri Valley Conference) arles Bachman h Fort Hays State a Missouri a Missouri a Missouri a Kansas h Oklahoma a lowa State 1 Evas h Oklahoma a lowa State a Texas h Nebraska (hc) h Oklahoma a lowa State b Nebraska (hc) h Oklahoma a lowa State b Nebraska (hc) h Oklahoma | 26-7 W 16-0 W 0-19 L 14-7 W 0-3 L 2-0 W 0-0-0 T 12-7 W 13-3 W 12-0 W 27-0 W 15-12 W 16-7 W 15-12 W 16-7 W 17-12 L 13-2 W 20-14 W 20-14 W 20-14 W 20-14 W 20-14 U 20-14 W 20-14 U 20-14 W 20-33 L 30-6 S | 0 22 0 29 N 5 N 19 % First K-3 1933 (6-2- Coach: A.N S 30 0 6 0 14 0 21 0 28 N 4 N 11 N 18 N 30 1934 (7- Coach: Ly Conferer S 29 0 6 0 12 0 20 0 27 N 3 N 17 N 24 N 29 | a Oklahoma a Nebraska h Iowa State h Kansas [hc] Nate night game, Salina, Kan. 1/4-1 Big 6) "Bo" McMillin h KSTC, Emporia a Washington (St. Louis) a Missouri h Nebraska [hc] a Kinsas a Michigan State a lowa State h Oklahoma a Texas Tech 2-1/5-0 Big 6) "mn "Pappy" Waldorf ce Champions h Fort Hays State a Manhattan (N.Y.) Colllege a Marquette h Kansas [hc] a Washburn h Kinsouri a Oklahoma h Iowa State a Washburn h Missouri a Oklahoma h Iowa State a Nebraska 3/1-2-2 Big 6) Fry | | L W L W W W W L L W T T W W W L L | N 4 N 11 N 18 N 25 1940 (2-7 Coach: Hc S 28 O 5 O 12 O 19 O 26 N 2 N 9 N 16 N 30 1941 (2-5 Coach: Hc S 27 O 4 O 11 N 8 N 15 N 22 N 1 1942 (3-8 Coach: W S 19 S 26 | h a a a lobbbs Adh a a h a a h a a h a a h a a h a a h h a a a h h a a a h h h a a a h h a a a h h a a a h h a a a a h a a a a h a | Kansas Oklahoma (6) Iowa State Boston College Sig 6) Jams KSTC, Emporia Colorado Missouri Oklahoma Kansas Ihcl Michigan State South Carolina Iowa State Nebraska (8) J-1 Big 6) Jams Fort Hays State Northwestern Missouri Oklahoma South Carolina Oklahoma South Carolina Nebraska [hc] Nebraska [hc] In Big 6) Jams Fort Hays State Northwestern Missouri Oklahoma South Carolina Kansas Iowa State Arizona Nebraska [hc] Isig 6) | 27-6 10-13 0-10 0-10 7-38 21-16 6-7 13-24 0-14 20-0 0-32 13-20 0-12 0-20 0-16 3-51 0-16 3-0 16-20 12-12 21-28 12-6 37-6 0-64 | L L U W L L L L U W L L L U W L T L U W L T L U W L T L U W L T L W U M L T L W W L W W L W W L W W L W W W L W W W L W W W W L W W W W L W |
| 1925 (5-2-1 Coach: Cha S 26 0 3 0 10 0 17 0 24 N 7 N 14 N 19 1926 (5-3/C Coach: Cha 0 2 0 9 0 16 0 23 0 30 N 6 0 23 0 30 N 6 0 23 0 30 N 26 1927 (3-5/C Coach: Cha 0 2 0 9 1927 (3-5/C Coach: Cha 0 2 0 1 0 1 0 27 0 2 0 2 0 1 0 1 0 2 0 2 0 1 0 2 0 3 0 3 0 3 0 3 0 3 0 3 0 3 0 1 0 2 0 2 0 9 0 1 1 1 2 2 0 9 0 1 0 2 0 2 0 1 0 2 0 2 0 1 0 2 0 3 0 3 0 3 0 3 0 3 0 3 0 3 0 3 | 1/3-2-1 Missouri Valley Conference arles Bachman h KSTC, Emporia h Oklahoma a Drake a Kansas h Missouri a Marquette h Nebraska [hc] a lowa State 72-2 Missouri Valley Conference) arles Bachman h Texas a Creighton h Kansas [hc] a Oklahoma h Arkansas h Texas (2-4 Missouri Valley Conference) arles Bachman h Fort Hays State Marquette A Nebraska h lowa State 72-4 Missouri Valley Conference) arles Bachman h Fort Hays State A Missouri A Kansas h Missouri A Kansas h Oklahoma a lowa State 1 Evas A Missouri A Kansas h Oklahoma a lowa State 1 Evas A Nebraska [hc] h Oklahoma State A Nebraska [hc] h Oklahoma State | 26-7 W 16-0 W 0-19 L 14-7 W 0-3 L 2-0 W 0-0-0 T 12-7 W 13-3 W 12-0 W 27-0 W 15-12 W 16-7 W 15-12 W 16-7 W 17-12 L 13-2 W 20-14 W 20-14 W 20-14 W 20-14 W 20-14 U 20-14 W 20-14 U 20-14 W 20-33 L 30-6 S | 0 22 0 29 N 5 N 19 % First K-3 Coach: A.N S 30 0 6 0 14 0 21 0 28 N 4 N 11 N 18 N 30 1934 (7- Coach: Ly Conferer S 29 0 6 0 12 0 22 0 20 0 27 N 3 N 10 N 10 N 10 N 10 N 17 N 24 N 29 | a Oklahoma a Nebraska h lowa State h Kansas [hc] Kate night game, Salina, Kan. 1/4-1 Big 6) "Bo" McMillin h KSTC, Emporia a Washington (St. Louis) a Missouri h Nebraska [hc] a Kansas a Michigan State a lowa State h Oklahoma a Texas Tech 2-1/5-0 Big 6) mn "Pappy" Waldorf ce Champions h Fort Hays State a Marquette h Kansas [hc] a Tulsa a Washburn h Missouri a Oklahoma h lowa State a Nebraska Al-1-2-2 Big 6) Fry a Duquesne | | L W L W W W U U W T W | N 4 N 11 N 18 N 25 1940 (2-7 Coach: Ho S 28 O 5 25 O 12 O 19 O 26 N 2 O 19 N 9 N 16 N 30 1941 (2-8 Coach: Ho S 27 O 4 O 11 N 8 N 15 N 22 N 29 N 1 1942 (3-8 Coach: W S 19 S 26 O 3 | h a a a l l l l l l l l l l l l l l l l | Kansas Oklahoma (6) lowa State Boston College Sig 6) dams KSTC, Emporia Colorado Missouri Oklahoma Kansas (hc) Michigan State South Carolina lowa State Nebraska (8) I-1 Big 6) dams Fort Hays State Northwestern Missouri Oklahoma South Carolina lowa State Northwestern Missouri Oklahoma South Carolina Kansas lowa State Northwestern Missouri Oklahoma South Carolina Kansas Lowa State Arizona Nebraska (hc) Sig 6) | 27-6 10-13 0-10 0-10 7-38 21-16 6-7 13-24 0-14 20-0 0-32 13-20 0-12 0-20 0-0 3-51 0-16 3-0 16-20 12-12 21-28 12-6 37-6 0-64 7-21 | L L L W L L L L W L L L W W L T L W W M M M M M M M M M M M M M M M M M |
| 1925 (5-2-1 Coach: Cha S 26 0 3 0 10 0 17 0 24 N 7 N 14 N 19 1926 (5-3/C Coach: Cha 0 2 0 9 0 16 0 23 0 30 N 6 0 23 0 30 N 6 0 23 0 30 N 26 1927 (3-5/C Coach: Cha 0 2 0 9 1927 (3-5/C Coach: Cha 0 2 0 1 0 1 0 27 0 2 0 2 0 1 0 1 0 2 0 2 0 1 0 2 0 3 0 3 0 3 0 3 0 3 0 3 0 3 0 1 0 2 0 1 0 2 0 2 0 2 0 1 0 2 0 2 0 3 0 3 0 3 0 3 0 3 0 3 0 3 0 3 | 1/3-2-1 Missouri Valley Conference arles Bachman h KSTC, Emporia h Oklahoma a Drake a Kansas h Missouri a Marquette h Nebraska (hc) a lowa State (2-2 Missouri Valley Conference) arles Bachman h Texas a Creighton h Kansas (hc) a Oklahoma h Arkansas a Marquette a Nebraska h lowa State (2-4 Missouri Valley Conference) arles Bachman h Fort Hays State a Missouri a Missouri a Missouri a Kansas h Oklahoma a lowa State 1 Evas h Oklahoma a lowa State a Texas h Nebraska (hc) h Oklahoma a lowa State b Nebraska (hc) h Oklahoma a lowa State b Nebraska (hc) h Oklahoma | 26-7 W 16-0 W 0-19 L 14-7 W 0-3 L 2-0 W 0-0-0 T 12-7 W 13-3 W 12-0 W 27-0 W 15-12 W 16-7 W 15-12 W 16-7 W 17-12 L 13-2 W 20-14 W 20-14 W 20-14 W 20-14 W 20-14 U 20-14 W 20-14 U 20-14 W 20-33 L 30-6 S | 0 22 0 29 N 5 N 19 % First K-3 Coach: A.N S 30 0 6 0 14 0 21 0 28 N 4 N 11 N 18 N 30 1934 (7- Coach: Ly Conferer S 29 0 6 0 12 0 22 0 20 0 27 N 3 N 10 N 10 N 10 N 10 N 17 N 24 N 29 | a Oklahoma a Nebraska h Iowa State h Kansas [hc] Nate night game, Salina, Kan. 1/4-1 Big 6) "Bo" McMillin h KSTC, Emporia a Washington (St. Louis) a Missouri h Nebraska [hc] a Kinsas a Michigan State a lowa State h Oklahoma a Texas Tech 2-1/5-0 Big 6) "mn "Pappy" Waldorf ce Champions h Fort Hays State a Manhattan (N.Y.) Colllege a Marquette h Kansas [hc] a Washburn h Kinsouri a Oklahoma h Iowa State a Washburn h Missouri a Oklahoma h Iowa State a Nebraska 3/1-2-2 Big 6) Fry | | L W L W W W W L L W T T W W W L L | N 4 N 11 N 18 N 25 1940 (2-7 Coach: Hc S 28 O 5 O 12 O 19 O 26 N 2 N 9 N 16 N 30 1941 (2-5 Coach: Hc S 27 O 4 O 11 N 8 N 15 N 22 N 1 1942 (3-8 Coach: W S 19 S 26 | h a a a lobbbs Adh a a h a a h a a h a a h a a h a a h h a a a h h a a a h h h a a a h h a a a h h a a a h h a a a a h a a a a h a | Kansas Oklahoma (6) Iowa State Boston College Sig 6) Jams KSTC, Emporia Colorado Missouri Oklahoma Kansas Ihcl Michigan State South Carolina Iowa State Nebraska (8) J-1 Big 6) Jams Fort Hays State Northwestern Missouri Oklahoma South Carolina Oklahoma South Carolina Nebraska [hc] Nebraska [hc] In Big 6) Jams Fort Hays State Northwestern Missouri Oklahoma South Carolina Kansas Iowa State Arizona Nebraska [hc] Isig 6) | 27-6 10-13 0-10 0-10 7-38 21-16 6-7 13-24 0-14 20-0 0-32 13-20 0-12 0-20 0-0 3-51 0-16 3-0 16-20 12-12 21-28 12-6 37-6 0-64 7-21 | L L W L L L L L W L T L L W L T L W W L W W L W W L W W W L W W W L W W W L W W W W L W W W W W L W |
| 1925 (5-2-1 Coach: Cha S 26 O 3 O 10 O 17 O 24 N 7 N 14 N 19 1926 (5-3/) Coach: Cha O 2 O 9 O 16 O 23 O 30 N 6 N 13 N 26 1927 (3-5/) Coach: Cha S 24 O 1 O 27 O 27 O 22 O 27 O 27 O 27 O 24 O 18 O 20 O 16 O 23 O 30 O 16 O 23 O 30 N 6 N 13 N 26 O 27 O 27 | 1/3-2-1 Missouri Valley Conference artes Bachman h KSTC, Emporia h Oklahoma a Drake a Kansas h Missouri a Marquette h Nebraska [hc] a lowa State 72-2 Missouri Valley Conference) artes Bachman h Texas a Creighton h Kansas [hc] a Oklahoma h Arkansas a Marquette a Nebraska h lowa State 72-4 Missouri Valley Conference) artes Bachman h Texas a Creighton h Kansas [hc] a Oklahoma h Arkansas a Marquette a Nebraska h lowa State 72-4 Missouri Valley Conference) artes Bachman h Fort Hays State a Missouri a Kansas h Oklahoma a lowa State a Texas h Nebraska [hc] h Oklahoma | 26-7 W 16-0 W 0-19 L 14-7 W 0-3 L 2-0 W 12-7 W 12-7 W 13-3 W 12-0 W 27-0 W 15-12 W 16-7 W 15-12 W 27-1 W 15-12 W 16-7 W 17-1 U 18-2 U 18-2 U 18-2 U 18-2 U | 0 22 0 29 N 5 N 19 % First K-3 Coach: A.N S 30 0 6 0 14 0 21 0 28 N 4 N 11 N 30 1934 (7- Coach: Ly Conferer S 29 0 6 0 12 0 20 0 20 0 27 N 3 N 10 N 10 N 17 N 24 N 24 N 24 N 24 N 27 N 27 N 27 N 28 N 29 N 30 N 10 N 10 N 10 N 10 N 10 N 10 N 10 N 1 | a Oklahoma a Nebraska h lowa State h Kansas [hc] Citate night game, Salina, Kan. 1/4-1 Big 6) "McMillin h KSTC, Emporia a Washington (St. Louis) a Missouri h Nebraska [hc] a Kansas a Michigan State a lowa State h Oklahoma a Texas Tech 2-1/5-0 Big 6) mn "Pappy" Waldorf ce Champions h Fort Hays State a Marquette h Kansas [hc] a Tulsa a Washburn h Missouri a Oklahoma h lowa State a Washburn h Missouri a Oklahoma h lowa State a Nebraska 3/1-2-2 Big 6) Fry a Duguesne h Fort Hays State a Nebraska | | | N 4 N 11 N 18 N 25 1940 (2-7 Coach: Hc S 28 O 5 O 12 O 19 O 26 N 2 N 9 N 16 N 30 1941 (2-5 Coach: Hc S 27 O 4 O 11 O 18 N 8 N 15 N 22 N 29 N 1 1942 (3-6 Coach: W S 19 S 26 Coach: W S 19 S 20 O 3 O 3 O 10 | h a a a a a a a a a a a a a a a a a a a | Kansas Oklahoma (6) lowa State Boston College Sig 6) Jams KSTC, Emporia Colorado Missouri Oklahoma Kansas (hc] Michigan State Nebraska (8) 1-1 Big 6) Jams Fort Hays State Northwestern Missouri Oklahoma South Carolina lowa State Nebraska (8) 1-1 Big 6) Jams Fort Hays State Northwestern Missouri Oklahoma South Carolina Kansas lowa State Arizona Nebraska (lnc) Ibig 6) Jett Kansas Lowa State Nebraska (lnc) Lowa State Arizona Nebraska (lnc) Lowa State Lowa State Lowa State Lowa State Arizona Nebraska (lnc) Lowa State Lowa State Lowa State Lowa State Arizona Nebraska (lnc) Lowa State Lowa | 27-6 10-13 0-10 0-10 7-38 21-16 6-7 13-24 0-14 0-14 0-12 0-20 0-32 13-20 0-12 0-20 0-12 0-20 3-51 0-16 3-51 0-16 3-10 16-20 12-12 21-28 12-6 37-6 0-64 7-21 0-33 | L L U W L L L L U W L L L U W L T L U W L T L U W L T L U W L T L W U M L T L W W L W W L W W L W W L W W W L W W W L W W W W L W W W W L W |
| 1925 (5-2-1 Coach: Cha S 26 O 3 O 10 O 17 O 24 N 7 N 14 N 19 1926 (5-3/2 Coach: Cha O 2 O 9 O 16 N 13 N 26 1927 (3-5/2 Coach: Cha S 24 O 1 O 2 O 2 O 2 O 2 O 2 O 2 O 2 O 2 | 1/3-2-1 Missouri Valley Conference arles Bachman h KSTC, Emporia h Oklahoma a Drake a Kansas h Missouri a Marquette h Nebraska [hc] a lowa State /2-2 Missouri Valley Conference) arles Bachman h Texas a Creighton c Kansas [hc] a Oklahoma h Arkansas [hc] a Nebraska b Nebraska c Teighton | 26-7 W 16-0 W 0-19 L 14-7 W 0-3 L 2-0 W 12-7 W 13-3 W 12-0 W 27-0 W 15-12 W 0-14 L 0-3 L 2-3 L 30-6 W 6-13 L 13-2 W 20-14 W 7-12 L 7-41 L 0-33 L 18-25 L | 0 22 0 29 N 5 N 19 % First K-3 Coach: A.N. S 30 0 6 0 14 0 21 0 28 N 4 N 11 N 18 N 30 1934 (7- Coach: L) Conferer S 29 0 6 0 12 0 20 0 27 N 3 N 10 N 17 N 24 N 29 1935 (2-4-3 Coach: Wes S 27 0 5 0 11 | a Oklahoma a Nebraska h lowa State h Kansas [hc] Yate night game, Salina, Kan. 1/4-1 Big 6) "Bo" McMillin h KSTC, Emporia a Washington (St. Louis) a Missouri. h Nebraska [hc] a lowa State a lowa State h Oklahoma a Texas Tech 2-1/5-0 Big 6) mn "Pappy" Waldorf ce Champions h Fort Hays State a Marquette h Kansas [hc] a Tulsa a Marquette h Kansas [hc] a Washburn h Missouri. a Oklahoma h lowa State a Washburn h Missouri. a Oklahoma h lowa State a Nebraska 3/1-2-2 Big 6) Fry a Duquesne. h Fort Hays State a Duquesne. h Fort Hays State a Nebraska | | | N 4 N 11 N 18 N 25 1940 (2-7 Coach: Hc S 28 O 5 O 12 O 19 O 26 N 2 N 9 N 16 N 30 1941 (2-5 Coach: Hc S 27 O 4 N 8 N 15 N 8 N 15 N 22 N 29 N 1 1942 (3-8 Coach: Hc Coach: Hc S 27 O 4 S 27 O 4 S 27 O 4 S 27 O 11 O 18 N 8 N 15 S 27 O 4 O 11 O 18 N 8 N 15 S 27 O 4 O 11 O 18 N 8 N 15 S 27 O 4 O 11 O 17 | a h a a a l/1-4 E A A A A A A A A A A A A A A A A A A | Kansas Oklahoma (6) lowa State Boston College Sig 6) Jams KKSTC, Emporia Colorado Missouri Oklahoma Kansas [hc] Michigan State Nebraska (8) I-1 Big 6) Jams Fort Hays State Northwestern Missouri Oklahoma South Carolina Oklahoma South Carolina Northwestern Missouri Oklahoma South Carolina Kansas lowa State Nebraska [hc] Sig 6) //ett Kansas Wesleyan Texas Fort Riley Duquesne (at Philadelphia) Missouri Missouri Missouri Okladeli Okladeli Duquesne (at Philadelphia) Missouri Missouri Missouri Okladeli Okladeli Okladeli Missouri Okladeli Okla | 27-6 10-13 0-10 0-10 7-38 21-16 6-7 13-24 0-14 20-0 0-32 13-20 0-12 0-20 0-16 3-51 0-16 3-6-7 12-12 21-28 12-6 37-6 0-64 7-21 0-33 2-46 | L L U W L L L L U W L L L U W L T L U W L T L U W L T L U W L T L W U M L T L W W L W W L W W L W W L W W W L W W W L W W W W L W W W W L W |
| 1925 (5-2-1 Coach: Cha S 26 O 3 O 10 O 17 O 24 N 7 N 14 N 19 1926 (5-3/2 Coach: Cha O 2 O 9 O 16 N 13 N 26 1927 (3-5/2 Coach: Cha S 24 O 1 O 27 O 22 O 27 O 1 O 1 O 27 O 22 O 27 O 1 O 1 O 27 O 24 O 1 O 25 Coach: Cha O 2 O 1 O 2 O 2 O 3 O 3 O 3 O 2 O 2 O 2 O 2 O 2 O 1 O 2 O 2 O 2 O 1 O 1 O 2 O 2 O 2 O 2 O 1 O 1 O 2 O 2 O 2 O 1 O 1 O 2 O 2 O 2 O 2 O 2 O 2 O 2 O 2 | 1/3-2-1 Missouri Valley Conference arles Bachman h KSTC, Emporia h Oklahoma a Drake a Kansas h Missouri h Nebraska [hc] a lowa State (2-2 Missouri Valley Conference) arles Bachman h Texas a Creighton h Kansas [hc] a Oklahoma h Arkansas a Marquette a Nebraska [hc] a lowa State (2-4 Missouri Valley Conference) arles Bachman h Fort Hays State a Missouri a Missouri a Missouri a Missouri a Kansas h Oklahoma h Fort Hays State a Missouri a Kansas h Oklahoma a lowa State 1 Evas h Oklahoma a lowa State a Texas h Oklahoma b Nebraska [hc] h Nebraska [hc] h Oklahoma b Kansas h Oklahoma b Kansas h Oklahoma b Kansas h Oklahoma b Kansas h Oklahoma State b Nebraska [hc] h Oklahoma State b Oklahoma State b Oklahoma State c Otal Missouri b Nebraska [hc] b Nebraska [hc] b Oklahoma State c Otal Missouri b Nebraska [hc] b Oklahoma State c Otal Missouri b Nebraska [hc] b Oklahoma State | 26-7 W 16-0 W 0-19 L 14-7 W 0-3 L 2-0 W 12-7 W 13-3 W 12-0 W 27-0 W 15-12 W 0-14 L 0-3 L 2-3 L 30-6 W 6-13 L 13-2 W 20-14 W 7-12 L 7-41 L 0-33 L 18-25 L | 0 22 0 29 N 5 N 19 % First K-3 1933 (6-2- Coach: A.N S 30 0 6 0 14 0 21 0 28 N 4 N 11 N 18 N 30 1934 (7- Coach: Ly Conferer S 29 0 6 0 12 0 20 0 27 N 3 N 10 N 17 N 24 N 29 | a Oklahoma a Nebraska h lowa State h Kansas [hc] Citate night game, Salina, Kan. 1/4-1 Big 6) "McMillin h KSTC, Emporia a Washington (St. Louis) a Missouri h Nebraska [hc] a Kansas a Michigan State a lowa State h Oklahoma a Texas Tech 2-1/5-0 Big 6) mn "Pappy" Waldorf ce Champions h Fort Hays State a Marquette h Kansas [hc] a Tulsa a Washburn h Missouri a Oklahoma h lowa State a Washburn h Missouri a Oklahoma h lowa State a Nebraska 3/1-2-2 Big 6) Fry a Duguesne h Fort Hays State a Nebraska | | | N 4 N 11 N 18 N 25 1940 (2-7 Coach: Hc S 28 O 5 O 12 O 19 O 26 N 2 N 9 N 16 N 30 1941 (2-5 Coach: Hc S 27 O 4 O 11 O 18 N 8 N 15 N 22 N 29 N 1 1942 (3-6 Coach: W S 19 S 26 Coach: W S 19 S 20 O 3 O 3 O 10 | h a a a a a a a a a a a a a a a a a a a | Kansas Oklahoma (6) lowa State Boston College Sig 6) Jams KSTC, Emporia Colorado Missouri Oklahoma Kansas (hc] Michigan State Nebraska (8) 1-1 Big 6) Jams Fort Hays State Northwestern Missouri Oklahoma South Carolina lowa State Nebraska (8) 1-1 Big 6) Jams Fort Hays State Northwestern Missouri Oklahoma South Carolina Kansas lowa State Arizona Nebraska (lnc) Ibig 6) Jett Kansas Lowa State Nebraska (lnc) Lowa State Arizona Nebraska (lnc) Lowa State Lowa State Lowa State Lowa State Arizona Nebraska (lnc) Lowa State Lowa State Lowa State Lowa State Arizona Nebraska (lnc) Lowa State Lowa | 27-6 10-13 0-10 0-10 7-38 21-16 6-7 13-24 0-14 20-0 0-32 13-20 0-12 0-20 0-16 3-51 0-16 3-6-7 12-12 21-28 12-6 37-6 0-64 7-21 0-33 2-46 | L L W L L L L L W L T L L W L T L W W L W W L W W L W W W L W W W L W W W L W W W W L W W W W W L W |



| N 7 | | Oklahoma | 0.76 | 1 | N 10 | l. | Oldohama Ctata | 1/100 1 | 0 6 | o Oklohomo (1) | 0.00 |
|---|---|--|---|-------------|---|--|--|---|--|--|-----------------------------|
| N / | а | | | L | N 12 | II | Oklahoma State | | | a Oklahoma (1) | |
| N 14 | a | Indiana | | L | N 19 | a | Tulsa | | 0 13 | a Nebraska | |
| N 21 | h | Iowa State | 7- 6 | W | N 24 | а | Missouri | 27-34 L | 0 20 | h Missouri | 6-20 L |
| N 28 | a | Nebraska | | W | | | | | 0 27 | a Wyoming | |
| N 20 | а | INCUI dona | 13- 0 | VV | | | | | | | |
| | | | | | 1950 (1- | -9-1/0- | ·6 Big 7) | | N 3 | h Kansas | 15-20 L |
| 1943 (1 | -7/0-5 | Big 6) | | | Coach: F | Ralph G | raham | | N 10 | a Marquette | 41-14 W |
| Coach: | | | | | | h | | 55- 0 W | N 17 | | |
| | | | | | S 16 | | Baker | | | h lowa State [hc] | |
| 0 2 | h | Washburn | 13-7 | W | S 23 | a | Washington | 7-33 L | N 24 | a Michigan State (10) | 17-38 L |
| 0 9 | а | Missouri | 14-47 | L | S 30 | а | Colorado | 6-34 I | | | |
| | - | | | - | | - | | | 1057 (0.0 | 1 (0 4 D: 7) | |
| 0 16 | h | William Jewell | | L | 0 7 | a | Marquette | | | ·1/2-4 Big 7) | |
| 0 23 | h | Oklahoma | 0-37 | L | 0 14 | h | Missouri | 7-28 L | Coach: Bu | s Mertes | |
| 0 30 | a | Kansas | | ī | 0 21 | a | Oklahoma (2) | | S 21 | a Wyoming | 7 12 |
| | | | | L | | _ | | | | | |
| N 6 | h | Nebraska [hc] | 7-13 | L | N 4 | h | lowa State [hc] | 7-13 L | S 28 | h Brigham Young | 36- 7 W |
| N 12 | h | Washburn | 6-13 | 1 | N 11 | а | Nebraska (16) | 21_49 I | 0 5 | h Nebraska | 7-14 I |
| | | | | - | | u | | | | | |
| N 20 | a | lowa State | U-48 | L | N 18 | h | Kansas | /-4/ L | 0 12 | a Pacific | |
| | | | | | N 25 | a | Oklahoma State | 0-41 L | 0 19 | h Colorado [hc] | 14-42 L |
| 10////2 | 5 2/1 | -4 Big 6) | | | D 2 | a | Wichita | | 0 26 | a lowa State | |
| | | | | | υZ | а | WICHILA | 0-0 1 | | | |
| Coach: | Ward Ha | aylett | | | | | | | N 2 | h Oklahoma (2) | |
| S 30 | h | Wichita | 6-6 | T | 1951 (0- | -9/0-6 | Big 7) | | N 9 | a Kansas | 7-13 I |
| 0 7 | h | Missouri | | 1 | Coach: E | | | | N 16 | a Missouri | |
| | | | | L | | | | 00.04 | | | |
| 0 14 | a | Michigan State | | L | S 22 | h | Cincinnati | 20-34 L | N 23 | a Michigan State (1) | 9-2/ L |
| 0 21 | а | Oklahoma | 0-68 | L | S 29 | а | lowa | 0-16 I | | | |
| 0 28 | h | lowa State | | Ī | 0 6 | h | Nebraska (forfeit) | | 1958 (3-7, | /2 / Dia 7) | |
| | | | | - | 0 0 | | | | | | |
| N 4 | a | Wichita | 15- 0 | W | 0 13 | a | Iowa State | b-32 L | Coach: Bu | s Mertes | |
| N 11 | h | Kansas [hc] | 18-14 | W | 0 20 | h | Colorado [hc] | 7-20 I | S 20 | h Wyoming | 17-14 W |
| N 18 | h | Olathe NAS | | Ï | 0 27 | a | Kansas | | S 27 | a Colorado | |
| | | | | | | u | | | | | |
| N 25 | a | Nebraska | 0-35 | L | N 3 | h | Oklahoma (17) | | 0 4 | h Utah State | |
| | | | | | N 10 | а | Tulsa | 26-42 I | 0 11 | a Nebraska | 23- 6 W |
| 1945 (1 | _7 /N F | Rin 6) | | | N 17 | a | Missouri (forfeit) | | 0 18 | h Missouri [hc] | |
| | | | | | N 1/ | a | missuali (inigif) | U-1 L | | | |
| Coach: | Lud Fise | er | | | | | | | 0 25 | a Oklahoma (9) | |
| S 29 | h | Wichita | 13- 6 | W | 1952 (1- | 9/N-R | Big 7) | | N 1 | h Kansas | 12-21 I |
| 0 6 | h | | | | Coach: | | | | N 8 | a Oklahoma State | |
| | | Olathe NAS | | L | | | | | | | |
| 0 13 | a | Marquette | 13-55 | L | S 20 | h | Bradley | 21- 7 W | N 15 | h Iowa State | 14-6 W |
| 0 20 | h | Missouri | | L | S 27 | а | Cincinnati | 6-13 I | N 22 | a Michigan State | 7-26 I |
| | | | | - | | _ | | | III LL | a michigan otate | 7 20 E |
| 0 27 | h | Oklahoma | | L | 0 4 | h | Missouri [hc] | | | | |
| N 3 | а | lowa State | 13-40 | L | 0 11 | a | Nebraska | 14-27 L | 1959 (2-8, | ′1-5 Big 7) | |
| N 10 | h | Nebraska [hc] | 0-24 | L | 0 18 | а | Tulsa | 7-26 I | Coach: Bu | | |
| | | | | - | | u | | | | | 0.10 |
| N 17 | a | Kansas | U-Z/ | L | 0 25 | а | Oklahoma (3) | | S 19 | h Wichita | |
| | | | | | N 1 | h | Kansas (9) | 6-26 L | S 26 | a South Dakota State | 28-12 W |
| 1946 (0 | 1_9/0_5 | Rig 6) | | | N 8 | h | Wyoming | | 0 3 | h Oklahoma State | 21_27 I |
| | | | | | | | | | | | |
| Coach: | HODDS F | | | | N 15 | а | Colorado | | 0 10 | h Colorado | |
| S 28 | а | Hardin-Simmons | 7-21 | L | N 22 | h | Iowa State | 0-27 L | 0 17 | a Kansas | 14-33 L |
| 0 5 | а | Nebraska | 0-31 | 1 | | | | | 0 24 | a lowa State | 0-26 I |
| | | NGULASNA | U-J1 | L | | | | | 0 4 | u 10110 0000111111111111111111111111111 | |
| | | | | | | | | | | | |
| 0 12 | a | Missouri | 0-26 | L | 1953 (6- | 3-1/4 | 2 Big 7) | | 0 31 | a lowa | 0-53 L |
| 0 12 | - | | | - | | | | | 0 31 N 7 | a lowah Oklahoma (18) [hc] | 0-53 L 0-36 I |
| 0 12 0 19 | a | Oklahoma (13) | 7-28 | L | Coach: E | Bill Mee | ek | 50.0 W | N 7 | h Oklahoma (18) [hc] | 0-36 L |
| 0 12 0 19 N 2 | a h | Oklahoma (13)lowa State | 7-28 7-13 | - | Coach: E S 19 | Bill Mee h | ek Drake | | N 7 N 14 | h Oklahoma (18) [hc] a Missouri | 0-36 L |
| 0 12 0 19 | a | Oklahoma (13) | 7-28 7-13 | - | Coach: E | Bill Mee | ek | | N 7 | h Oklahoma (18) [hc] | 0-36 L |
| 0 12 0 19 N 2 N 9 | a h a | Oklahoma (13)lowa StateSan Francisco | 7-28 7-13 6-38 | L L L | Coach: 6 S 19 S 26 | Bill Mee h a | ek Drake Colorado State | 13-14 L | N 7 N 14 | h Oklahoma (18) [hc] a Missouri | 0-36 L |
| 0 12 0 19 N 2 N 9 N 16 | a h a h | Oklahoma (13)lowa StateSan FranciscoKansas [hc] | 7-28 7-13 6-38 0-34 | L L L | Coach: 6 S 19 S 26 O 3 | Bill Mee h a h | ek Drake Colorado State Nebraska | 13-14 L 27-0 W | N 7 N 14 N 21 | h Oklahoma (18) [hc] a Missourih Nebraska | 0-36 L |
| 0 12 0 19 N 2 N 9 N 16 N 23 | a h a | Oklahoma (13) Iowa State | | L L L | Coach: F S 19 S 26 O 3 O 10 | Bill Med h a h a | ek Drake Colorado State Nebraska lowa State | 27-0 W 20-12 W | N 7 N 14 N 21 1960 (1-9 , | h Oklahoma (18) [hc] | 0-36 L |
| 0 12 0 19 N 2 N 9 N 16 | a h a h | Oklahoma (13)lowa StateSan FranciscoKansas [hc] | | L L L | Coach: 6 S 19 S 26 O 3 | Bill Mee h a h | ek Drake Colorado State Nebraska | 27-0 W 20-12 W | N 7 N 14 N 21 | h Oklahoma (18) [hc] | 0-36 L |
| 0 12 0 19 N 2 N 9 N 16 N 23 | a h a h | Oklahoma (13) Iowa State | | L L L | S 19 S 26 O 3 O 10 O 17 | Bill Mee h a h a h | ek Drake Colorado State Nebraska lowa State Colorado | | N 7 N 14 N 21 1960 (1-9, Coach: Do | h Oklahoma (18) [hc] | 0-36 L 0-26 L 29-14 W |
| 0 12 0 19 N 2 N 9 N 16 N 23 N 30 | a h a h a a | Oklahoma (13) lowa State San Francisco Kansas (hc) | | L L L | S 19 S 26 O 3 O 10 O 17 O 24 | Bill Mee h a h a h h | ek Drake Colorado State Nebraska Iowa State Colorado Wichita | | N 7 N 14 N 21 1960 (1-9, Coach: Do S 17 | h Oklahoma (18) [hc] | |
| 0 12 0 19 N 2 N 9 N 16 N 23 N 30 | a h a h a a | Oklahoma (13) | | L L L | Coach: 8 S 19 S 26 O 3 O 10 O 17 O 24 O 31 | Bill Mee h a h a h h | ek Drake Colorado State Nebraska Iowa State Colorado Wichita Oklahoma (9) [hc] | | N 7 N 14 N 21 1960 (1-9, Coach: Do S 17 S 24 | h Oklahoma (18) [hc] | |
| 0 12 0 19 N 2 N 9 N 16 N 23 N 30 | a h a h a a | Oklahoma (13) | | L L L | S 19 S 26 O 3 O 10 O 17 O 24 | Bill Mee h a h a h h | ek Drake Colorado State Nebraska Iowa State Colorado Wichita | | N 7 N 14 N 21 1960 (1-9, Coach: Do S 17 | h Oklahoma (18) [hc] | |
| 0 12 0 19 N 2 N 9 N 16 N 23 N 30 | a h a h a a J-10/0-5 Sam Fra | Oklahoma (13) Iowa State San Francisco Kansas Ihcl New Mexico Arizona 5 Big 6) ancis | 7-28 7-13 6-38 0-34 7-14 7-28 | L L L | Coach: B S 19 S 26 O 3 O 10 O 17 O 24 O 31 N 7 | Bill Mee h a h a h h h | ek Drake Colorado State Nebraska Iowa State Colorado Wichita Oklahoma (9) [hc] Kansas | | N 7 N 14 N 21 1960 (1-9, Coach: Do S 17 S 24 O 1 | h Oklahoma (18) [hc] | |
| 0 12 0 19 N 2 N 9 N 16 N 23 N 30 1947 (0 Coach: S 20 | a h a h a a D-10/0-5 Sam Fra h | Oklahoma (13) | 7-28 7-13 6-38 0-34 7-14 7-28 | | Coach: 8 S 19 S 26 O 3 O 10 O 17 O 24 O 31 N 7 N 14 | Bill Mee h a h a h h h a | ek Drake Colorado State Nebraska lowa State Colorado Wichita Oklahoma (9) [hc] Kansas. Missouri | | N 7 N 14 N 21 1960 (1-9, Coach: Do S 17 S 24 O 1 O 8 | h Oklahoma (18) [hc] | |
| 0 12 0 19 N 2 N 9 N 16 N 23 N 30 1947 (0 Coach: S 20 S 26 | a h a h a a I-10/0-5 Sam Fra h a | Oklahoma (13) | 7-28 7-13 6-38 0-34 7-14 7-28 at Memorial) .0-12 | L L L | Coach: B S 19 S 26 O 3 O 10 O 17 O 24 O 31 N 7 | Bill Mee h a h a h h h | ek Drake Colorado State Nebraska Iowa State Colorado Wichita Oklahoma (9) [hc] Kansas | | N 7 N 14 N 21 1960 (1-9, Coach: Do S 17 S 24 O 1 O 8 O 15 | h Oklahoma (18) [hc] | |
| 0 12 0 19 N 2 N 9 N 16 N 23 N 30 1947 (0 Coach: S 20 | a h a h a a D-10/0-5 Sam Fra h | Oklahoma (13) | 7-28 7-13 6-38 0-34 7-14 7-28 at Memorial) .0-12 | | Coach: 8 S 19 S 26 O 3 O 10 O 17 O 24 O 31 N 7 N 14 | Bill Mee h a h a h h h a | ek Drake Colorado State Nebraska lowa State Colorado Wichita Oklahoma (9) [hc] Kansas. Missouri | | N 7 N 14 N 21 1960 (1-9, Coach: Do S 17 S 24 O 1 O 8 | h Oklahoma (18) [hc] | |
| 0 12 0 19 N 2 N 9 N 16 N 23 N 30 1947 (0 Coach: S 20 S 26 0 4 | a h a h a a)-10/0-5 Sam Fra h a h | Oklahoma (13) | 7-28 7-13 6-38 0-34 7-14 7-28 2 at Memorial) .0-12 6-20 18-20 | | Coach: E S 19 S 26 O 3 O 10 O 17 O 24 O 31 N 7 N 14 N 21 | Bill Mee h a h a h h a a | Prake Drake Colorado State Nebraska Dowa State Colorado Wichita Oklahoma (9) [hc] Kansas Missouri Arizona | | N 7 N 14 N 21 1960 (1-9, Coach: Do S 17 S 24 O 1 O 8 O 15 O 22 | h Oklahoma (18) [hc] | |
| 0 12 0 19 N 2 N 9 N 16 N 23 N 30 1947 (0 Coach: S 20 S 26 0 4 0 10 | a h a h a a)-10/0-5 Sam Fra h a h | Oklahoma (13) lowa State | 7-28 7-13 6-38 0-34 7-14 7-28 2 at Memorial) .0-12 6-20 18-20 13-49 | | Coach: E S 19 S 26 O 3 O 10 O 17 O 24 O 31 N 7 N 14 N 21 1954 (7- | Bill Mee h a h a h h a a a | Pek Drake Delarate Nebraska Dowa State Colorado State Dowa State Colorado Wichita Dklahoma (9) [hc] Kansas Missouri Arizona Big 7) | | N 7 N 14 N 21 1960 (1-9, Coach: Do S 17 S 24 O 1 O 8 O 15 O 22 O 29 | h Oklahoma (18) [hc] | |
| 0 12 0 19 N 2 N 9 N 16 N 23 N 30 1947 (0 Coach: S 20 S 26 0 4 0 10 0 18 | a h a h a a J-10/0-5 Sam Fra h a h | Oklahoma (13) Iowa State San Francisco Kansas Ihcl New Mexico Arizona 5 Big 6) ancis Oklahoma State (First night game Texas-El Paso New Mexico Boston College Missouri | 7-28 7-13 6-38 0-34 7-14 7-28 e at Memorial) .0-12 6-20 13-49 7-47 | | Coach: E S 19 S 26 O 3 O 10 O 17 O 24 O 31 N 7 N 14 N 21 1954 (7- Coach: E | Bill Mee h a h a h h h a a h a a a a | Drake Colorado State Nebraska lowa State Colorado Wichita Oklahoma (9) [hc] Kansas Missouri Arizona Big 7) | | N 7 N 14 N 21 1960 (1-9, Coach: Do S 17 S 24 O 1 O 8 O 15 O 22 O 29 N 5 | h Oklahoma (18) [hc] a Missouri h Nebraska (0-7 Big 8) ug Weaver h South Dakota State h Kansas (7) a Colorado a Nebraska h Missouri (6) d Oklahoma a Minnesota (6) h Oklahoma State [hc] | |
| 0 12 0 19 N 2 N 9 N 16 N 23 N 30 1947 (0 Coach: S 20 S 26 0 4 0 10 | a h a h a a)-10/0-5 Sam Fra h a h | Oklahoma (13) lowa State | 7-28 7-13 6-38 0-34 7-14 7-28 e at Memorial) .0-12 6-20 13-49 7-47 | | Coach: E S 19 S 26 O 3 O 10 O 17 O 24 O 31 N 7 N 14 N 21 1954 (7- | Bill Mee h a h a h h a a a | Pek Drake Delarate Nebraska Dowa State Colorado State Dowa State Colorado Wichita Dklahoma (9) [hc] Kansas Missouri Arizona Big 7) | | N 7 N 14 N 21 1960 (1-9, Coach: Do S 17 S 24 O 1 O 8 O 15 O 22 O 29 | h Oklahoma (18) [hc] | |
| 0 12 0 19 N 2 N 9 N 16 N 23 N 30 1947 (0 Coach: S 206 0 4 0 10 0 18 0 25 | a h a h a a D-10/0-5 Sam Fra h a h a h | Oklahoma (13) Iowa State San Francisco Kansas [hc] New Mexico Arizona 55 Big 6) ancis Oklahoma State (First night game Texas-El Paso New Mexico Boston College Missouri Nebraska [hc] | 7-28 7-13 6-38 0-34 7-14 7-28 at Memorial) .0-12 6-20 18-20 13-49 7-47 | | Coach: E S 19 S 26 O 3 O 10 O 17 O 24 O 31 N 7 N 14 N 21 1954 (7- Coach: E S 18 | Bill Med h a h a h h a a a Bill Med | Price Programme | | N 7 N 14 N 21 1960 (1-9, Coach: Do S 17 S 24 O 1 O 8 O 15 O 22 O 29 N 5 N 12 | h Oklahoma (18) [hc] a Missouri h Nebraska (0-7 Big 8) ug Weaver h South Dakota State A Colorado a Nebraska h Missouri (6) a Oklahoma a Minnesota (6) h Oklahoma State [hc] h lowa State | |
| 0 12 0 19 N 2 N 9 N 16 N 23 N 30 1947 (0 Coach: S 26 0 4 0 10 0 18 0 25 N 1 | a h a h a a D-10/0-5 Sam Fra h a h a h | Oklahoma (13) | 7-28 7-13 6-38 0-34 7-14 7-28 at Memorial) .0-12 6-20 18-20 13-49 7-47 7-14 .0-55 | | Coach: E S 19 S 26 O 3 O 10 O 17 O 24 O 31 N 7 N 14 N 21 1954 (7- Coach: E S 18 S 25 | h h a h a h h h a h h a h h h h a a a a | Prake Drake Colorado State Nebraska State Colorado State Colorado Wichita Oklahoma (9) [hc] Kansas Missouri Arizona Big 7) | | N 7 N 14 N 21 1960 (1-9, Coach: Do S 17 S 24 O 1 O 8 O 15 O 22 O 29 N 5 | h Oklahoma (18) [hc] a Missouri h Nebraska (0-7 Big 8) ug Weaver h South Dakota State h Kansas (7) a Colorado a Nebraska h Missouri (6) d Oklahoma a Minnesota (6) h Oklahoma State [hc] | |
| 0 12 0 19 N 2 N 9 N 16 N 23 N 30 1947 (0 Coach: S 20 S 26 0 4 0 10 0 18 0 25 N 1 | a h a a a D-10/0-5 Sam Fra h a h a h | Oklahoma (13) | 7-28 7-13 6-38 0-34 7-14 7-28 2 at Memorial) .0-12 6-20 18-20 13-49 7-47 7-14 0-55 | | Coach: E S 19 S 26 O 3 O 10 O 17 O 24 O 31 N 7 N 14 N 21 1954 (7- Coach: E S 18 S 25 O 2 | h h a h h h h h h a a a a a sill Mee | Prake Drake Colorado State Nebraska State Colorado State Colorado Wichita Oklahoma (9) [hc] Kansas Missouri Arizona Missouri Colorado State Colorado State Colorado State Wyoming Missouri Misso | | N 7 N 14 N 21 1960 (1-9, Coach: Do S 17 S 24 O 1 O 8 O 15 O 22 O 29 N 5 N 12 N 19 | h Oklahoma (18) [hc] a Missouri h Nebraska (70-7 Big 8) ug Weaver h South Dakota State h Kansas (7) a Nebraska h Missouri (6) a Oklahoma a Minnesota (6) h Oklahoma State [hc] h lowa State a Arizona | |
| 0 12 0 19 N 2 N 9 N 16 N 23 N 30 1947 (0 Coach: S 26 0 4 0 10 0 18 0 25 N 1 | a h a h a a D-10/0-5 Sam Fra h a h a h | Oklahoma (13) | 7-28 7-13 6-38 0-34 7-14 7-28 2 at Memorial) .0-12 6-20 18-20 13-49 7-47 7-14 0-55 | | Coach: E S 19 S 26 O 3 O 10 O 17 O 24 O 31 N 7 N 14 N 21 1954 (7- Coach: E S 18 S 25 O 2 O 9 | h h a h a h h h a h h a h h h h a a a a | Prake Drake Colorado State Nebraska State Colorado State Colorado Wichita Oklahoma (9) [hc] Kansas Missouri Arizona Big 7) | | N 7 N 14 N 21 1960 (1-9, Coach: Do S 17 S 24 O 1 O 8 O 15 O 22 O 29 N 5 N 12 N 19 | h Oklahoma (18) [hc] a Missouri h Nebraska (9-7 Big 8) ug Weaver h South Dakota State h Kansas (7) a Colorado a Nebraska h Missouri (6) a Oklahoma a Minnesota (6) h Oklahoma State [hc] h lowa State a Arizona (9-7 Big 8) | |
| 0 12 0 19 N 2 N 9 N 16 N 23 N 30 1947 (0 Coach: S 20 S 26 O 4 O 10 O 18 O 25 N 1 N 8 N 15 | a h a a a D-10/0-5 Sam Fra h a h a h | Oklahoma (13) Iowa State San Francisco Kansas Ihcl New Mexico Arizona 5 Big 6) ancis Oklahoma State (First night game Texas-El Paso New Mexico Boston College Missouri Nebraska [hc] Kansas Oklahoma Iowa State | 7-28 7-13 6-38 0-34 7-14 7-28 e at Memorial) .0-12 6-20 18-20 13-49 7-47 7-14 0-55 13-27 | | Coach: E S 19 S 26 O 3 O 10 O 17 O 24 O 31 N 7 N 14 N 21 1954 (7- Coach: E S 18 S 25 O 2 O 9 | h h a h h h h h h a a a a a sill Mee | Drake Colorado State Nebraska lowa State Colorado Wichita Oklahoma (9) (hc) Kansas Missouri Arizona Big 7) ek Colorado State Wyoming Missouri Nebraska | | N 7 N 14 N 21 1960 (1-9, Coach: Do S 17 S 24 O 1 O 8 O 15 O 22 O 29 N 5 N 12 N 19 | h Oklahoma (18) [hc] a Missouri h Nebraska (9-7 Big 8) ug Weaver h South Dakota State h Kansas (7) a Colorado a Nebraska h Missouri (6) a Oklahoma a Minnesota (6) h Oklahoma State [hc] h lowa State a Arizona (9-7 Big 8) | |
| 0 12 0 19 N 2 N 9 N 16 N 23 N 30 1947 (0 Coach: S 20 S 26 0 4 0 10 0 18 0 25 N 1 | a h a a a 1-10/0-5 Sam Fra h a h a h | Oklahoma (13) | 7-28 7-13 6-38 0-34 7-14 7-28 e at Memorial) .0-12 6-20 18-20 13-49 7-47 7-14 0-55 13-27 | | Coach: 6 S 19 S 26 O 3 O 10 O 17 O 24 O 31 N 7 N 14 N 21 1954 (7- Coach: 6 S 18 S 25 O 2 O 9 O 16 | h h a h h a h h h h h a a a a sill Mere h h a a a h h h a a a h h h a a h h a a h a a h a a a h a a a a a h a | ck Drake Colorado State Nebraska Iowa State Colorado Wichita Oklahoma (9) [hc] Kansas Missouri Arizona Big 7) sk Colorado State Wyoming Missouri Missouri New Colorado State Wyoming Missouri Missouri Missouri Nebraska Tulsa | | N 7 N 14 N 21 1960 (1-9, Coach: Do S 17 S 24 O 1 O 8 O 15 O 22 O 29 N 5 N 12 N 19 1961 (2-8, Coach: Do Coach: Do | h Oklahoma (18) [hc] a Missouri h Nebraska (0-7 Big 8) ug Weaver h South Dakota State h Kansas (7) a Colorado a Nebraska h Missouri (6) a Oklahoma a Minnesota (6) h Oklahoma State [hc] h lowa State a Arizona (0-7 Big 8) ug Weaver | |
| 0 12 0 19 N 2 N 9 N 16 N 23 N 30 1947 (0 Coach: S 20 S 26 O 4 O 10 O 18 O 25 N 1 N 8 N 15 N 29 | h h a h a a 1-10/0-5 Sam Fra h a h a h a h a a h a | Oklahoma (13) Iowa State San Francisco Kansas [hc] New Mexico Arizona Oklahoma State (First night game Texas-El Paso New Mexico Boston College Missouri Nebraska [hc] Kansas Oklahoma Iowa State Florida | 7-28 7-13 6-38 0-34 7-14 7-28 e at Memorial) .0-12 6-20 18-20 13-49 7-47 7-14 0-55 13-27 | | Coach: E S 19 S 26 O 3 O 10 O 17 O 24 O 31 N 7 N 14 N 21 1954 (7- Coach: E S 25 O 2 O 9 O 16 O 23 | h h a h h a h h h h h a a a a h h h a a a a h h a a a h h a a a h a a a a a a a a a a a h | Price Programme | | N 7 N 14 N 21 1960 (1-9, Coach: Do S 17 S 24 O 1 O 8 O 15 O 22 O 29 N 5 N 12 N 19 1961 (2-8, Coach: Do S 23 | h Oklahoma (18) [hc] a Missouri h Nebraska (0-7 Big 8) ug Weaver h South Dakota State a Colorado a Nebraska h Missouri (6) a Oklahoma a Oklahoma a Arizona (0-7 Big 8) ug Weaver h Indiana | |
| 0 12 0 19 N 2 N 9 N 16 N 23 N 30 1947 (0 Coach: S 20 S 26 O 4 O 10 O 18 O 25 N 1 N 8 N 15 | h h a h a a 1-10/0-5 Sam Fra h a h a h a h a a h a | Oklahoma (13) Iowa State San Francisco Kansas [hc] New Mexico Arizona Oklahoma State (First night game Texas-El Paso New Mexico Boston College Missouri Nebraska [hc] Kansas Oklahoma Iowa State Florida | 7-28 7-13 6-38 0-34 7-14 7-28 e at Memorial) .0-12 6-20 18-20 13-49 7-47 7-14 0-55 13-27 | | Coach: 6 S 19 S 26 O 3 O 10 O 17 O 24 O 31 N 7 N 14 N 21 1954 (7- Coach: 6 S 18 S 25 O 2 O 9 O 16 | h h a h h a h h h h h a a a a sill Mere h h a a a h h h a a a h h h a a h h a a h a a h a a a h a a a a a h a | ck Drake Colorado State Nebraska Iowa State Colorado Wichita Oklahoma (9) [hc] Kansas Missouri Arizona Big 7) sk Colorado State Wyoming Missouri Missouri New Colorado State Wyoming Missouri Missouri Missouri Nebraska Tulsa | | N 7 N 14 N 21 1960 (1-9, Coach: Do S 17 S 24 O 1 O 8 O 15 O 22 O 29 N 5 N 12 N 19 1961 (2-8, Coach: Do Coach: Do | h Oklahoma (18) [hc] a Missouri h Nebraska (0-7 Big 8) ug Weaver h South Dakota State h Kansas (7) a Colorado a Nebraska h Missouri (6) a Oklahoma a Minnesota (6) h Oklahoma State [hc] h lowa State a Arizona (0-7 Big 8) ug Weaver | |
| 0 12 0 19 N 2 N 9 N 16 N 23 N 30 1947 (0 Coach: S 20 S 26 O 4 O 10 O 18 N 15 N 29 | a h a h a a 1-10/0-5 Sam Fra h a h h a a | Oklahoma (13) Iowa State San Francisco Kansas [hc] New Mexico Arizona 55 Big 6) ancis Oklahoma State (First night game Texas-El Paso New Mexico Boston College Missouri Kebraska [hc] Kansas Oklahoma Iowa State Florida Big 7) | 7-28 7-13 6-38 0-34 7-14 7-28 e at Memorial) .0-12 6-20 18-20 13-49 7-47 7-14 0-55 13-27 | | Coach: E S 19 S 26 O 3 O 10 O 17 O 24 O 31 N 7 N 14 N 21 1954 (7- Coach: E S 25 O 2 O 9 O 16 O 23 O 30 | Bill Mere h a h a h h h a h h a h h h a a h h h a a a a h | Prake Colorado State Nebraska Oklahoma (9) [hc] Kanssas Oklahoma (9) [hc] Kansas Oklahoma (1) Kansas | | N 7 N 14 N 21 1960 (1-9, Coach: Do S 17 S 24 O 1 O 8 O 15 O 22 O 29 N 5 N 12 N 19 1961 (2-8, Coach: Do S 23 S 23 S 30 | h Oklahoma (18) [hc] a Missouri h Nebraska (70-7 Big 8) ug Weaver h South Dakota State h Kansas (7) a Colorado a Nebraska h Missouri (6) a Oklahoma a Minnesota (6) h Iowa State a Arizona (70-7 Big 8) ug Weaver h Indiana a Air Force | |
| 0 12 0 19 N 2 N 9 N 16 N 23 N 30 1947 (0 Coach: S 20 S 26 O 4 O 10 O 18 O 25 N 1 N 8 N 15 N 29 | a h a h a a 1-10/0-5 Sam Fra h a h h a a | Oklahoma (13) Iowa State San Francisco Kansas Ihcl New Mexico Arizona 5 Big 6) ancis Oklahoma State (First night game Texas-El Paso New Mexico Boston College Missouri Nebraska (hc) Kansas Oklahoma Iowa State Florida Big 7) Graham | 7-28 7-13 6-38 0-34 7-14 7-28 e at Memorial) .0-12 6-20 18-20 13-49 7-47 7-14 0-55 13-27 .0-14 7-25 | | Coach: E S 19 S 26 O 3 O 10 O 17 O 24 N 7 N 14 N 21 1954 (7- Coach: E S 18 S 25 O 2 O 9 O 16 O 23 N 6 | Bill Mere h a h a h h h a h h a h h a h h a a a a H a h a h | Drake Drake Drake Colorado State Nebraska Iowa State Colorado Wichita Oklahoma (9) (hc) Kansas Missouri Arizona Big 7) sk Colorado State Wyoming Missouri Nebraska Tulsa Oklahoma (1) Kansas Drake | | N 7 N 14 N 21 1960 (1-9, Coach: Do S 17 S 24 O 1 O 8 O 15 O 22 O 29 N 5 N 12 N 19 1961 (2-8, Coach: Do S 23 S 23 S 30 O 7 | h Oklahoma (18) [hc] a Missouri h Nebraska (0-7 Big 8) ug Weaver h South Dakota State h Kansas (7) a Colorado a Nebraska a Nebraska h Missouri (6) a Oklahoma a Minnesota (6) h Oklahoma State [hc] h lowa State a Arizona (0-7 Big 8) ug Weaver h Indiana a Air Force h Nebraska | |
| 0 12 0 19 N 2 N 9 N 16 N 23 N 30 1947 (0 Coach: S 20 S 26 O 4 O 10 O 18 O 25 N 1 N 8 N 15 N 29 | h a h a a l-10/0-5 Sam Fra h a h a h a h a h a h A a h A a h A a a l-9/0-6 Ralph G | Oklahoma (13) Iowa State San Francisco Kansas Ihcl. New Mexico Arizona 5 Big 6) ancis Oklahoma State (First night game Texas-El Paso New Mexico Boston College Missouri Nebraska (hcl. Kánsas Oklahoma Iowa State Florida Big 7) Traham Illinois | 7-28 7-13 6-38 0-34 7-14 7-28 e at Memorial) .0-12 6-20 13-49 7-47 7-14 0-55 13-27 0-14 7-25 | | Coach: E S 19 S 26 O 3 O 10 O 17 O 24 O 31 N 7 N 14 N 21 1954 (7 Coach: E S 18 S 25 O 2 O 9 O 16 O 23 O 30 O 3 | Bill Mere h a h a h h h h h a a h h h a a a a h a h h h h a h a h | Drake Colorado State Nebraska lowa State Colorado Wichita Oklahoma (9) [hc] Kansas Missouri Arizona Big 7) k Colorado State Wyoming Missouri Nebraska Tulsa Oklahoma (1) Kansas Drake Lowa State [hc] | | N 7 N 14 N 21 1960 (1-9, Coach: Do S 17 S 24 O 1 O 8 O 15 O 22 O 29 N 5 N 12 N 19 1961 (2-8, Coach: Do S 23 S 30 O 7 O 14 | h Oklahoma (18) [hc] a Missouri h Nebraska (0-7 Big 8) ug Weaver h South Dakota State h Kansas (7) a Colorado a Nebraska h Missouri (6) d Missouri (6) a Missouri (6) h Oklahoma a Minnesota (6) h Oklahoma State [hc] h lowa State a Arizona (0-7 Big 8) ug Weaver h Indiana a Air Force h Nebraska a Kentucky | |
| 0 12 0 19 N 2 N 9 N 16 N 23 N 30 1947 (0 Coach: S 20 S 26 O 4 O 10 O 18 O 25 N 1 N 8 N 15 N 29 | a h a h a a 1-10/0-5 Sam Fra h a h h a a | Oklahoma (13) Iowa State San Francisco Kansas Ihcl New Mexico Arizona 5 Big 6) ancis Oklahoma State (First night game Texas-El Paso New Mexico Boston College Missouri Nebraska (hc) Kansas Oklahoma Iowa State Florida Big 7) Graham | 7-28 7-13 6-38 0-34 7-14 7-28 e at Memorial) .0-12 6-20 13-49 7-47 7-14 0-55 13-27 0-14 7-25 | | Coach: E S 19 S 26 O 3 O 10 O 17 O 24 N 7 N 14 N 21 1954 (7- Coach: E S 18 S 25 O 2 O 9 O 16 O 23 N 6 | Bill Mere h a h a h h h a h h a h h a h h a a a a H a h a h | Drake Drake Drake Colorado State Nebraska Iowa State Colorado Wichita Oklahoma (9) (hc) Kansas Missouri Arizona Big 7) sk Colorado State Wyoming Missouri Nebraska Tulsa Oklahoma (1) Kansas Drake | | N 7 N 14 N 21 1960 (1-9, Coach: Do S 17 S 24 O 1 O 8 O 15 O 22 O 29 N 5 N 12 N 19 1961 (2-8, Coach: Do S 23 S 23 S 30 O 7 | h Oklahoma (18) [hc] a Missouri h Nebraska (0-7 Big 8) ug Weaver h South Dakota State h Kansas (7) a Colorado a Nebraska a Nebraska h Missouri (6) a Oklahoma a Minnesota (6) h Oklahoma State [hc] h lowa State a Arizona (0-7 Big 8) ug Weaver h Indiana a Air Force h Nebraska | |
| 0 12 0 19 N 2 N 9 N 16 N 23 N 30 1947 (0 Coach: S 20 S 26 O 4 O 10 O 18 O 25 N 1 N 8 N 1 S 20 S 26 O 4 O 10 O 25 N 29 | a h a h a h a a 3 1-10/0-5 Sam Fra h a h a h a h a h a h a h a h a h a h | Oklahoma (13) Iowa State San Francisco Kansas [hc] New Mexico Arizona State Oklahoma State (First night game Texas-El Paso New Mexico Boston College Missouri Nebraska [hc] Kansas Oklahoma Iowa State Florida Big 7) Graham Illinois Iowa State Illinois Iowa State Iowa State Illinois Iowa State | 7-28 7-13 6-38 0-34 7-14 7-28 2 at Memorial) .0-12 6-20 18-20 13-49 7-47 7-14 0-55 13-27 0-14 7-25 | | Coach: E S 19 S 26 O 3 O 10 O 17 O 24 O 31 N 7 N 14 N 21 1954 (7 Coach: E S 18 S 25 O 2 O 9 O 16 O 23 O 30 O 3 | Bill Mere h a h a h h h h h a a h h h a a a a h a h h h h a h a h | Drake Colorado State Nebraska lowa State Colorado Wichita Oklahoma (9) [hc] Kansas Missouri Arizona Big 7) k Colorado State Wyoming Missouri Nebraska Tulsa Oklahoma (1) Kansas Drake Lowa State [hc] | | N 7 N 14 N 21 1960 (1-9, Coach: Do S 17 S 24 O 1 O 8 O 15 O 22 O 29 N 5 N 12 N 19 1961 (2-8, Coach: Do S 23 S 30 O 7 O 14 O 21 | h Oklahoma (18) [hc] a Missouri h Nebraska (0-7 Big 8) ug Weaver b South Dakota State. h Kansas (7) a Colorado a Nebraska h Missouri (6) a Oklahoma a Minnesota (6) h Oklahoma State [hc] h lowa State a Arizona (0-7 Big 8) ug Weaver h Indiana a Air Force h Indiana a Kentucky. h Colorado (9) [hc]. | |
| 0 12 0 19 N 2 N 9 N 16 N 23 N 30 1947 (0 Coach: S 20 O 4 O 10 O 18 O 25 N 1 N 8 N 15 N 29 1948 (1 Coach: S 20 O 4 O 10 O 10 O 25 N 20 O 25 O 25 O 20 O 25 O 20 O 25 O 20 O 25 O 25 O 25 O 25 O 25 O 25 O 25 O 25 | a h a h a h a a 3 3 3 1-10/0-5 Sam Fra h a h a h a h h a h h a h h a h h h a h | Oklahoma (13) Iowa State San Francisco San Francisco Kansas Ihcl New Mexico Arizona Oklahoma State (First night game Texas-El Paso New Mexico Boston College Missouri Nebraska (hc) Kansas Oklahoma Iowa State IParida Illinois Illinois Illinois Illinois Iowa State Arkansas State | 7-28 7-13 6-38 0-34 7-14 7-28 8 at Memorial) .0-12 6-20 18-20 13-49 7-47 7-14 0-55 13-27 0-14 7-25 | | Coach: E S 19 S 26 O 3 O 10 O 17 O 24 O 31 N 7 N 14 N 21 1954 (7- Coach: E S 18 S 25 O 2 O 9 O 16 O 23 O 30 N 6 N 13 N 20 | Bill Mere h a h a h h a h h a a h h a a a a H a h a h | Prake Colorado State Nebraska Oklahoma (9) [hc] Kansas Kassuri Arizona Missouri Nebraska Uklahoma (9) [hc] Kansas Missouri Arizona Missouri Arizona Missouri Arizona Missouri Missouri Missouri Missouri Missouri Nebraska Tulsa Oklahoma (1) Kansas Drake Lowa State [hc] Colorado . | | N 7 N 14 N 21 1960 (1-9, Coach: Do S 17 S 24 O 1 O 8 O 15 O 22 O 29 N 5 N 12 N 19 1961 (2-8, Coach: Do S 23 S 30 O 7 O 14 O 21 O 28 | h Oklahoma (18) [hc] a Missouri h Nebraska (0-7 Big 8) ug Weaver h South Dakota State. h Kansas (7) a Colorado a Nebraska h Missouri (6) a Oklahoma a Oklahoma a Arizona (0-7 Big 8) ug Weaver h Indiana a Air Force h Nebraska a Air Force h Nebraska a Kentucky b Colorado (9) [hc] a lowa State a Kentucky b Colorado (9) [hc] a lowa State a lowa State | |
| 0 12 0 19 N 2 N 9 N 16 N 23 N 30 1947 (0 Coach: S 20 S 26 O 4 O 10 O 18 O 25 N 1 N 8 N 15 N 29 1948 (1 Coach: S 20 O 25 O 2 O 2 O 2 O 2 O 2 O 2 O 2 O 2 O 2 O 2 | a h a h a h a a 3 1-10/0-5 Sam Fra h a h a h a h a h a h a h a h a h a h | Oklahoma (13) Iowa State San Francisco Kansas [hc] New Mexico Arizona State Oklahoma State (First night game Texas-El Paso New Mexico Boston College Missouri Nebraska [hc] Kansas Oklahoma Iowa State Florida Big 7) Graham Illinois Iowa State Illinois Iowa State Iowa State Illinois Iowa State | 7-28 7-13 6-38 0-34 7-14 7-28 8 at Memorial) .0-12 6-20 18-20 13-49 7-47 7-14 0-55 13-27 0-14 7-25 | | Coach: E S 19 S 26 O 3 O 10 O 17 O 24 O 31 N 7 N 14 N 21 1954 (7 Coach: E S 18 S 25 O 2 O 9 O 16 O 23 O 30 O 3 | Bill Mere h a h a h h a h h a a h h a a a a H a h a h | Prake Colorado State Nebraska Oklahoma (9) [hc] Kansas Kassuri Arizona Missouri Nebraska Uklahoma (9) [hc] Kansas Missouri Arizona Missouri Arizona Missouri Arizona Missouri Missouri Missouri Missouri Missouri Nebraska Tulsa Oklahoma (1) Kansas Drake Lowa State [hc] Colorado . | | N 7 N 14 N 21 1960 (1-9, Coach: Do S 17 S 24 O 1 O 8 O 15 O 22 O 29 N 5 N 12 N 19 1961 (2-8, Coach: Do S 20 S 20 S 20 O 7 O 14 O 21 O 28 N 4 | h Oklahoma (18) [hc] a Missouri h Nebraska (9-7 Big 8) ug Weaver h South Dakota State h Kansas (7) a Colorado a Nebraska a Nebraska h Missouri (6) a Oklahoma a Oklahoma State [hc] h lowa State a Arizona (9-7 Big 8) ug Weaver h Indiana a Air Force h Nebraska a Kentucky h Colorado (9) [hc] a lowa State a Inforce h Nebraska a Kentucky clorado (9) [hc] a lowa State a lowa State a lowa State a Kentucky h Colorado (9) [hc] a lowa State b Oklahoma | |
| 0 12 0 19 N 2 N 9 N 16 N 23 N 30 1947 (0 Coach: S 20 O 4 O 10 O 18 O 25 N 1 N 8 N 15 N 29 1948 (1 Coach: S 20 O 4 O 10 O 10 O 25 N 20 O 25 O 25 O 20 O 25 O 20 O 25 O 20 O 25 O 25 O 25 O 25 O 25 O 25 O 25 O 25 | a h a h a h a a 3 3 3 1-10/0-5 Sam Fra h a h a h a h h a h h a h h a h h h a h | Oklahoma (13) Iowa State San Francisco San Francisco Kansas Ihcl New Mexico Arizona Oklahoma State (First night game Texas-El Paso New Mexico Boston College Missouri Nebraska (hc) Kansas Oklahoma Iowa State IParida Illinois Illinois Illinois Illinois Iowa State Arkansas State | 7-28 7-13 6-38 0-34 7-14 7-28 e at Memorial) .0-12 6-20 18-20 13-49 7-47 7-14 0-55 13-27 0-14 7-25 | | Coach: E S 19 S 26 O 3 O 10 O 17 O 24 O 31 N 7 N 14 N 21 1954 (7- Coach: E S 18 S 25 O 2 O 9 O 16 O 23 O 30 N 6 N 13 N 20 | Bill Mere h a h a h h a h h a a h h a a a a Bill Mere h a a h a h a a h a h a a | Drake Drake Drake Drake Colorado State Nebraska Iowa State Colorado Wichita Oklahoma (9) (hc) Kansas Missouri Arizona Big 7) sk Colorado State Wyoming Missouri Nebraska Tulsa Drake Iowa State (hc) Colorado Big 7) | | N 7 N 14 N 21 1960 (1-9, Coach: Do S 17 S 24 O 1 O 8 O 15 O 22 O 29 N 5 N 12 N 19 1961 (2-8, Coach: Do S 23 S 30 O 7 O 14 O 21 O 28 | h Oklahoma (18) [hc] a Missouri h Nebraska (0-7 Big 8) ug Weaver h South Dakota State. h Kansas (7) a Colorado a Nebraska h Missouri (6) a Oklahoma a Oklahoma a Arizona (0-7 Big 8) ug Weaver h Indiana a Air Force h Nebraska a Air Force h Nebraska a Kentucky b Colorado (9) [hc] a lowa State a Kentucky b Colorado (9) [hc] a lowa State a lowa State | |
| 0 12 0 19 N 2 N 9 N 16 N 23 N 30 1947 (0 Coach: S 20 S 26 O 4 O 10 O 18 O 25 N 1 N 29 1948 (1 Coach: S 20 O 4 O 10 O 25 O 2 O 2 O 2 O 2 O 2 O 2 O 2 O 2 O 2 O 2 | a h a h a a h a a 1-10/0-5 Sam Fra h a h a h a h h a h a h a h a h a a h a a h a a h a a a | Oklahoma (13) Iowa State San Francisco Kansas Ihcl New Mexico Arizona 5 Big 6) ancis Oklahoma State (First night game Texas-El Paso New Mexico Boston College Missouri Nebraska (hcl Kansas Oklahoma Iowa State Florida Big 7) Graham Illinois Iowa State Arkansas State Oklahoma (20) Colorado Colorado San Francisco Mexico Mexico Mexico Mexico Mexico Missouri Missouri Mexico Missouri Missou | 7-28 7-13 6-38 0-34 7-14 7-28 2 at Memorial)0-12 6-20 13-49 7-47 7-14 0-55 13-27 0-14 7-25 | | Coach: E S 19 S 26 O 3 O 10 O 17 O 24 O 31 N 7 N 14 N 21 1954 (7- Coach: E S 18 S 25 O 2 O 9 O 16 O 23 O 30 N 6 N 13 N 20 1955 (4- Coach: E Coach: E | Bill Mere h a h a h h a h h a a h h a a a Bill Mere h a a h a h a a h a h a h a h a h a h | Drake Drake Colorado State Nebraska lowa State Colorado Wichita Oklahoma (9) [hc] Kansas Missouri Arizona Big 7) ek Colorado State Wyoming Missouri Nebraska Tulsa Oklahoma (1) Kansas Drake Lowa State [hc] Colorado Big 7) rtes | | N 7 N 14 N 21 1960 (1-9, Coach: Do S 17 S 24 O 1 O 8 O 15 O 22 O 29 N 5 N 12 N 19 1961 (2-8, Coach: Do S 23 S 30 O 7 O 14 O 21 O 28 N 4 N 11 | h Oklahoma (18) [hc] a Missouri h Nebraska (0-7 Big 8) ug Weaver h South Dakota State h Kansas (7) a Colorado a Nebraska h Missouri (6) a Oklahoma a Minnesota (6) h Oklahoma State [hc] h lowa State a Arizona (0-7 Big 8) ug Weaver h Indian a Air Force h Nebraska a Kentucky h Colorado (9) [hc] a lowa State a Iowa State a Kentucky h Colorado (9) [hc] a lowa State h Oklahoma a Kansas | |
| 0 12 0 19 N 2 N 9 N 16 N 23 N 30 1947 (0 Coach: S 20 S 26 O 4 O 10 O 18 O 25 N 1 N 8 N 15 N 29 1948 (1 Coach: S 20 O 2 O 2 O 2 O 2 O 2 O 3 O 3 O 3 O 3 O 3 O 3 O 3 O 3 O 3 O 3 | a h a h a a 1-10/0-5 Sam Fra a h a h a a h h a h a h a h a h a h a | Oklahoma (13) Iowa State San Francisco Kansas (hc) New Mexico Arizona 5 Big 6) ancis Oklahoma State (First night game Texas-El Paso New Mexico Boston College Missouri Nebraska (hc) Kansas Oklahoma Iowa State Florida Illinois Iowa State Arkansas State Oklahoma (20) Colorado Missouri (8) (hc) | 7-28 7-13 6-38 0-34 7-14 7-28 at Memorial) .0-12 6-20 18-20 13-49 7-47 7-14 0-55 13-27 0-14 7-25 | | Coach: E S 19 S 26 O 3 O 10 O 17 O 24 O 31 N 7 N 14 N 21 1954 (7 Coach: E S 18 S 25 O 2 O 9 O 16 O 23 O 30 N 6 N 13 N 20 1955 (4 Coach: E S 17 | Bill Mere h a h a h h a h h a a h h a a a a Bill Mere h a a a h a a h a h a h a h a h a h a | Drake | 13-14 L 27-0 W 20-12 W 28-14 W 21-0 W 0.34 L 7-0 W 6-16 L 26-26 T 29-0 W 21-13 W 7-35 L 7-3 W 20-13 W 20-13 W 10-21 L 28-6 W 12-7 W 14-38 L | N 7 N 14 N 21 1960 (1-9, Coach: Do S 17 S 24 O 1 O 8 O 15 O 22 O 29 N 5 N 12 N 19 1961 (2-8, Coach: Do S 23 S 30 O 7 O 14 O 21 O 28 N 4 N 11 N 18 | h Oklahoma (18) [hc] a Missouri h Nebraska (0-7 Big 8) ug Weaver h South Dakota State h Kansas (7) a Colorado a Nebraska h Missouri (6) a Oklahoma a Minnesota (6) h Oklahoma State [hc] h lowa State a Arizona (0-7 Big 8) ug Weaver h Indiana a Air Force h Nebraska a Kentucky h Colorado (9) [hc] a lowa State h Nebraska a Kentucky h Colorado (9) [hc] a lowa State h Oklahoma a Kentucky h Colorado (9) [hc] a lowa State h Oklahoma a Kansas a Missouri | |
| 0 12 0 19 N 2 N 9 N 16 N 23 N 30 1947 (0 Coach: S 20 S 26 O 4 O 18 O 25 N 1 N 8 N 15 N 29 1948 (1 Coach: S 20 O 4 O 18 O 25 N 29 O 25 O 2 O 2 O 9 O 16 O 2 O 3 O 16 O 3 O 16 O 3 O 16 O 3 O 16 O 3 O 3 O 3 O 3 O 3 O 3 O 3 O 3 O 3 O 3 | a h a h a a h a a 1-10/0-5 Sam Fra h a h a h a h h a h a h a h a h a a h a a h a a h a a a | Oklahoma (13) Iowa State San Francisco San Francisco Kansas [hc] New Mexico Arizona Oklahoma State (First night game Texas-El Paso New Mexico Boston College Missouri Nebraska [hc] Kansas Oklahoma Iowa State Horida Illinois Illin | 7-28 7-13 6-38 0-34 7-14 7-28 8 at Memorial) .0-12 6-20 18-20 13-49 7-47 7-14 0-55 13-27 0-14 7-25 | | Coach: E S 19 S 26 O 3 O 10 O 17 O 24 O 31 N 7 N 14 N 21 1954 (7- Coach: E S 18 S 25 O 2 O 9 O 16 O 23 O 30 N 6 N 13 N 20 1955 (4- Coach: E S 24 | Bill Mere h a h a h h a h h a a h h a a a Bill Mere h a a h a h a a h a h a h a h a h a h | Price | | N 7 N 14 N 21 1960 (1-9, Coach: Do S 17 S 24 O 1 O 8 O 15 O 22 O 29 N 5 N 12 N 19 1961 (2-8, Coach: Do S 23 S 30 O 7 O 14 O 21 O 28 N 4 N 11 | h Oklahoma (18) [hc] a Missouri h Nebraska (0-7 Big 8) ug Weaver h South Dakota State h Kansas (7) a Colorado a Nebraska h Missouri (6) a Oklahoma a Minnesota (6) h Oklahoma State [hc] h lowa State a Arizona (0-7 Big 8) ug Weaver h Indian a Air Force h Nebraska a Kentucky h Colorado (9) [hc] a lowa State a Iowa State a Kentucky h Colorado (9) [hc] a lowa State h Oklahoma a Kansas | |
| 0 12 0 19 N 2 N 9 N 16 N 23 N 30 1947 (0 Coach: S 20 S 26 O 4 O 18 O 25 N 1 N 8 N 15 N 29 1948 (1 Coach: S 20 O 4 O 18 O 25 N 29 O 25 O 2 O 2 O 9 O 16 O 2 O 3 O 16 O 3 O 16 O 3 O 16 O 3 O 16 O 3 O 3 O 3 O 3 O 3 O 3 O 3 O 3 O 3 O 3 | a h a h a a 1-10/0-5 Sam Fra a h a h a a h h a h a h a h a h a h a | Oklahoma (13) Iowa State San Francisco San Francisco Kansas [hc] New Mexico Arizona Oklahoma State (First night game Texas-El Paso New Mexico Boston College Missouri Nebraska [hc] Kansas Oklahoma Iowa State Horida Illinois Illin | 7-28 7-13 6-38 0-34 7-14 7-28 8 at Memorial) .0-12 6-20 18-20 13-49 7-47 7-14 0-55 13-27 0-14 7-25 | | Coach: E S 19 S 26 O 3 O 10 O 17 O 24 O 31 N 7 N 14 N 21 1954 (7 Coach: E S 18 S 25 O 2 O 9 O 16 O 23 O 30 N 6 N 13 N 20 1955 (4 Coach: E S 17 | Bill Mere h a h a h h a h h a a h h a a a a Bill Mere h a a a h a a h a h a h a h a h a h a | Price | | N 7 N 14 N 21 1960 (1-9, Coach: Do S 17 S 24 O 1 O 8 O 15 O 22 O 29 N 5 N 12 N 19 1961 (2-8, Coach: Do S 23 S 30 O 7 O 14 O 21 O 28 N 4 N 11 N 18 | h Oklahoma (18) [hc] a Missouri h Nebraska (0-7 Big 8) ug Weaver h South Dakota State h Kansas (7) a Colorado a Nebraska h Missouri (6) a Oklahoma a Minnesota (6) h Oklahoma State [hc] h lowa State a Arizona (0-7 Big 8) ug Weaver h Indiana a Air Force h Nebraska a Kentucky h Colorado (9) [hc] a lowa State h Nebraska a Kentucky h Colorado (9) [hc] a lowa State h Oklahoma a Kentucky h Colorado (9) [hc] a lowa State h Oklahoma a Kansas a Missouri | |
| 0 12 0 19 N 2 N 9 N 16 N 23 N 30 1947 (0 Coach: S 20 S 26 O 4 O 10 O 18 O 25 N 1 I N 8 N 15 N 29 1948 (1 Coach: S 20 O 2 O 2 O 2 O 2 O 2 O 2 O 2 O 3 O 2 O 3 O 2 O 3 O 3 O 3 O 4 O 4 O 5 O 6 O 6 O 7 O 7 O 8 O 7 O 7 O 7 O 8 O 7 O 7 O 7 O 8 O 7 O 7 O 7 O 7 O 7 O 7 O 7 O 7 O 7 O 7 | a h a h a a h 1-10/0-5 Sam Fra a h a h a h a h a h h a h a h a h a h | Oklahoma (13) Iowa State San Francisco Kansas Ihcl New Mexico Arizona 5 Big 6) ancis Oklahoma State (First night game Texas-El Paso New Mexico Boston College Missouri Nebraska [hc] Kansas Oklahoma Iowa State Florida Big 7) Graham Illinois Iowa State Oklahoma (20) Colorado Missouri (8) [hc] Missouri (9) [hc] Missouri (10) | 7-28 7-13 6-38 0-34 7-14 7-28 2 at Memorial) .0-12 6-20 18-20 13-49 7-47 7-14 0-55 13-27 0-14 7-25 | | Coach: f S 19 S 26 O 3 O 10 O 17 O 24 O 31 N 7 N 14 N 21 1954 (7- Coach: f S 18 S 25 O 9 O 16 O 23 O 9 O 16 O 23 N 6 N 13 N 20 1955 (4- Coach: f S 17 S 24 O 1 | Bill Med h a h h a a a a a sill Med h a a a h h a a a h h a a h h a a h h | Drake Drake Drake Drake Colorado State Nebraska Iowa State Colorado Wichita Oklahoma (9) (hc) Kansas Missouri Arizona Big 7) sk Colorado State Wyoming Missouri Nebraska Tulsa Drake Iowa State (hc) Colorado Big 7) rtes Wyoming Iowa State (hc) Loorado Big 7) rtes Wyoming Iowa Nebraska | | N 7 N 14 N 21 1960 (1-9, Coach: Do S 17 S 24 O 1 O 8 O 15 O 22 O 29 N 5 N 12 N 19 1961 (2-8, Coach: Do S 23 S 30 O 7 O 14 O 21 O 28 N 4 N 11 N 18 N 25 | h Oklahoma (18) [hc] a Missouri h Nebraska (0-7 Big 8) ug Weaver h South Dakota State h Kansas (7) a Colorado a Nebraska Missouri (6) a Oklahoma a Minnesota (6) h Oklahoma State [hc] h lowa State a Arizona (0-7 Big 8) ug Weaver h Indiana a Air Force h Nebraska a Kentucky h Colorado (9) [hc] a lowa State a Kentucky h Colorado (9) [hc] a lowa State a Kansas a Missouri a Missouri a Missouri a Oklahoma State | |
| 0 12 0 19 N 2 N 9 N 16 N 23 N 30 1947 (0 Coach: S 20 S 26 O 4 O 10 O 18 O 25 N 1 N 8 N 15 N 29 1948 (1 Coach: S 25 O 2 O 2 O 2 O 2 O 3 O 2 O 2 O 3 O 2 O 3 O 3 O 3 O 3 O 3 O 3 O 3 O 3 O 3 O 3 | a h a h a a a h a a a h a a a h a a a h a a a h a a a h a a a h a a a h a a a h a a a h a a a h a a a a h a a a a h a a a a h a | Oklahoma (13) Iowa State San Francisco Kansas Ihcl New Mexico Arizona 5 Big 6) ancis Oklahoma State (First night game Texas-El Paso New Mexico Boston College Missouri Nebraska Ihcl Kansas Oklahoma Iowa State Florida Big 7) Graham Illinois Iowa State Arkansas State Oklahoma (20) Colorado Missouri (8) Ihcl Nebraska Missouri (8) Ihcl Nesaska Missouri (8) Ihcl Nebraska Missouri (8) Ihcl Nebraska Missouri (8) Ihcl Nebraska Missouri (8) Ihcl Nebraska Missass Oklahoma State | 7-28 7-13 6-38 0-34 7-14 7-28 e at Memorial) .0-12 6-20 18-20 13-49 7-47 7-14 0-55 13-27 0-14 7-25 0-20 37-6 0-40 0-20 37-6 0-42 7-51 7-49 0-32 14-20 6-42 | | Coach: E S 19 S 26 O 3 O 10 O 17 O 24 O 31 N 7 N 14 N 21 1954 (7- Coach: E S 18 S 25 O 2 O 9 O 16 O 23 O 30 O 30 O 30 O 30 O 30 O 30 Coach: E S 17 S 24 O 1 N 8 | Bill Mere h a h h h h h a a a a a d h a h h a a a h a h | Drake. Colorado State Nebraska lowa State. Colorado Wichita Oklahoma (9) (hc) Kansas. Missouri Arizona Big 7) ek Colorado State Wyoming. Missouri Nebraska Tulsa Oklahoma (1) Kansas Drake Lowa State (hc) Colorado Wyoming. Missouri Nebraska Tulsa Oklahoma (1) Kansas Drake Lowa State (hc) Colorado Whoming. Missouri Nebraska Marquette | | N 7 N 14 N 21 1960 (1-9, Coach: Do S 17 S 24 O 1 O 8 O 15 O 22 O 29 N 5 N 12 N 19 1961 (2-8, Coach: Do S 23 S 30 O 7 O 14 O 21 O 28 N 4 N 11 N 18 N 25 | h Oklahoma (18) [hc] a Missouri h Nebraska (9-7 Big 8) ug Weaver h South Dakota State h Kansas (7) a Colorado a Nebraska a Nebraska h Missouri (6) a Oklahoma a Oklahoma State [hc] h lowa State a Arizona (9-7 Big 8) ug Weaver h Indiana a Air Force h Nebraska a Kentucky h Colorado (9) [hc] a lowa State a Ir Force h Nebraska a Kentucky h Colorado (9) [hc] a lowa State a Missouri a Missouri a Nissouri a Oklahoma a Kansas a Missouri a Oklahoma State | |
| 0 12 0 19 N 2 N 9 N 16 N 23 N 30 1947 (0 Coach: S 20 S 26 O 4 O 10 O 18 O 25 N 1 I N 8 N 15 N 29 1948 (1 Coach: S 20 O 2 O 2 O 2 O 2 O 2 O 2 O 2 O 3 O 2 O 3 O 2 O 3 O 3 O 3 O 4 O 4 O 5 O 6 O 6 O 7 O 7 O 8 O 7 O 7 O 7 O 8 O 7 O 7 O 7 O 8 O 7 O 7 O 7 O 7 O 7 O 7 O 7 O 7 O 7 O 7 | a h a h a a h 1-10/0-5 Sam Fra a h a h a h a h a h h a h a h a h a h | Oklahoma (13) Iowa State San Francisco Kansas Ihcl New Mexico Arizona 5 Big 6) ancis Oklahoma State (First night game Texas-El Paso New Mexico Boston College Missouri Nebraska [hc] Kansas Oklahoma Iowa State Florida Big 7) Graham Illinois Iowa State Oklahoma (20) Colorado Missouri (8) [hc] Missouri (9) [hc] Missouri (10) | 7-28 7-13 6-38 0-34 7-14 7-28 e at Memorial) .0-12 6-20 18-20 13-49 7-47 7-14 0-55 13-27 0-14 7-25 0-20 37-6 0-40 0-20 37-6 0-42 7-51 7-49 0-32 14-20 6-42 | | Coach: f S 19 S 26 O 3 O 10 O 17 O 24 O 31 N 7 N 14 N 21 1954 (7- Coach: f S 18 S 25 O 9 O 16 O 23 O 9 O 16 O 23 N 6 N 13 N 20 1955 (4- Coach: f S 17 S 24 O 1 | Bill Med h a h h a a a a a sill Med h a a a h h a a a h h a a h h a a h h | Drake Drake Drake Drake Colorado State Nebraska Iowa State Colorado Wichita Oklahoma (9) (hc) Kansas Missouri Arizona Big 7) sk Colorado State Wyoming Missouri Nebraska Tulsa Drake Iowa State (hc) Colorado Big 7) rtes Wyoming Iowa State (hc) Loorado Big 7) rtes Wyoming Iowa Nebraska | | N 7 N 14 N 21 1960 (1-9, Coach: Do S 17 S 24 O 1 O 8 O 15 O 22 O 29 N 5 N 12 N 19 1961 (2-8, Coach: Do S 23 S 30 O 7 O 14 O 21 O 28 N 4 N 11 N 18 N 25 | h Oklahoma (18) [hc] a Missouri h Nebraska (9-7 Big 8) ug Weaver h South Dakota State h Kansas (7) a Colorado a Nebraska a Nebraska h Missouri (6) a Oklahoma a Oklahoma State [hc] h lowa State a Arizona (9-7 Big 8) ug Weaver h Indiana a Air Force h Nebraska a Kentucky h Colorado (9) [hc] a lowa State a Ir Force h Nebraska a Kentucky h Colorado (9) [hc] a lowa State a Missouri a Missouri a Nissouri a Oklahoma a Kansas a Missouri a Oklahoma State | |
| 0 12 0 19 N 2 N 9 N 16 N 23 N 30 1947 (0 Coach: S 20 S 26 O 4 O 10 O 18 O 25 N 1 N 8 N 15 N 29 1948 (1 Coach: S 25 O 2 O 2 O 2 O 2 O 3 O 2 O 2 O 3 O 2 O 2 O 3 O 2 O 3 O 2 O 3 O 2 O 3 O 3 O 3 O 3 O 3 O 3 O 3 O 3 O 3 O 3 | a h a h a a a h a a a h a a a h a a a h a a a h a a a h a a a h a a a h a a a h a a a h a a a h a a a a h a a a a h a a a a h a | Oklahoma (13) Iowa State San Francisco Kansas Ihcl New Mexico Arizona 5 Big 6) ancis Oklahoma State (First night game Texas-El Paso New Mexico Boston College Missouri Nebraska Ihcl Kansas Oklahoma Iowa State Florida Big 7) Graham Illinois Iowa State Arkansas State Oklahoma (20) Colorado Missouri (8) Ihcl Nebraska Missouri (8) Ihcl Nesaska Missouri (8) Ihcl Nebraska Missouri (8) Ihcl Nebraska Missouri (8) Ihcl Nebraska Missouri (8) Ihcl Nebraska Missass Oklahoma State | 7-28 7-13 6-38 0-34 7-14 7-28 e at Memorial) .0-12 6-20 18-20 13-49 7-47 7-14 0-55 13-27 0-14 7-25 0-20 37-6 0-40 0-20 37-6 0-42 7-51 7-49 0-32 14-20 6-42 | | Coach: E S 19 S 26 O 3 O 10 O 17 O 24 O 31 N 7 N 14 N 21 1954 (7 Coach: E S 18 S 25 O 2 O 9 O 16 O 23 O 30 O 30 N 6 N 13 N 20 1955 (4 Coach: E S 17 S 24 O 1 N 8 O 15 | Bill Med h a h h h h h a a a a h a h h a h a h | Drake Colorado State Nebraska Oklahoma (9) [hc] Kansas Missouri Arizona Big 7) ek Colorado State Wyoming Nebraska Iusa Oklahoma (1) Kansas Tusa Iusa Oklahoma (1) Kansas Tusa Iusa Oklahoma (1) Kansas Drake Iowa State [hc] Colorado Big 7) rtes Wyoming Mebraska Iusa Iusa Iusa Iusa Oklahoma (1) Kansas Tusa Iusa Iusa Oklahoma (1) Kansas Tusa Iusa Oklahoma (1) Kansas Tusa Iusa Oklahoma (1) Kansas Iusa Iusa Oklahoma (2) Medical Wyoming Iowa Nebraska Marquette Colorado (20) | | N 7 N 14 N 21 1960 (1-9, Coach: Do S 17 S 24 O 1 O 8 O 15 O 22 O 29 N 5 N 12 N 19 1961 (2-8, Coach: Do S 23 S 30 O 7 O 14 O 21 O 28 N 4 N 11 N 18 N 25 1962 (0-1 Coach: Do | h Oklahoma (18) [hc] a Missouri h Nebraska (0-7 Big 8) ug Weaver h South Dakota State h Kansas (7) a Colorado a Nebraska h Missouri (6) a Oklahoma a Minesota (6) h Oklahoma State [hc] h lowa State h Iddiana (70-7 Big 8) ug Weaver h Indiana a Air Force h Nebraska a Kentucky h Colorado (9) [hc] a lowa State a Kentucky h Colorado (9) [hc] a lowa State h Oklahoma a Kansas a Missouri a Missouri a Oklahoma a Kansas a Missouri a Oklahoma State 1/0-7 Big 8) ug Weaver | |
| 0 12 0 19 N 2 N 9 N 16 N 23 N 30 1947 (0 Coach: S 20 S 26 O 4 O 10 O 18 O 25 N 1 N 8 N 15 N 29 1948 (1 Coach: S 20 O 4 O 10 O 18 O 25 O 2 O 9 O 16 O 2 O 2 O 9 O 16 O 18 O 17 O 18 O 18 O 18 O 19 O | a h a h a a 1-10/0-1 Sam Fra h a h a h a h a h a h a h a h a h a h | Oklahoma (13) Iowa State San Francisco Kansas [hc] New Mexico Arizona State Oklahoma State (First night game Texas-El Paso New Mexico Boston College Missouri Nebraska [hc] Kansas Oklahoma Iowa State Florida Big 7) Graham Illinois Iowa State Arkansas State Oklahoma (20) Colorado Missouri (8) [hc] Nebraska [hc] Kansas Oklahoma Iowa State Florida Big 7) Graham Illinois Iowa State Oklahoma (20) Colorado Missouri (8) [hc] Nebraska Kansas Oklahoma (20) Nebraska Kansas Oklahoma State Nasas Oklahoma State | 7-28 7-13 6-38 0-34 7-14 7-28 e at Memorial) .0-12 6-20 18-20 13-49 7-47 7-14 0-55 13-27 0-14 7-25 0-20 37-6 0-40 0-20 37-6 0-42 7-51 7-49 0-32 14-20 6-42 | | Coach: E S 19 S 26 O 3 O 10 O 17 O 24 O 31 N 7 N 14 N 21 1954 (7- Coach: E S 18 S 25 O 2 O 9 O 16 O 23 O 30 N 6 N 13 N 20 1955 (4- Coach: T S 24 O 1 N 8 O 15 O 22 | Bill Mere h a h h h h h a a a Bill Mere h a h a h a h a h a h a h a h a h a h | Por Colorado State Drake | 13-14 L 27-0 W 20-12 W 28-14 W 21-0 W 0-34 L 7-0 W 6-16 L 26-26 T 29-0 W 21-13 W 7-35 L 7-3 W 20-13 W 20-13 W 12-7-3 W 12-7-3 W 12-7-3 U 12-7 W 14-38 L 12-7 W 14-38 L | N 7 N 14 N 21 1960 (1-9, Coach: Do S 17 S 24 O 1 0 8 O 15 O 22 O 29 N 5 N 12 N 19 1961 (2-8, Coach: Do S 23 S 30 O 7 O 14 O 21 O 28 N 4 N 11 N 18 N 25 1962 (0-1 Coach: Do S 22 | h Oklahoma (18) [hc] a Missouri h Nebraska (0-7 Big 8) ug Weaver h South Dakota State. h Kansas (7) a Colorado a Nebraska h Missouri (6) a Oklahoma a Minnesota (6) h Oklahoma State [hc] h lowa State a Arizona (0-7 Big 8) ug Weaver h Indiana a Air Force h Nebraska a Kentucky. h Colorado (9) [hc] a lowa State a Kansas a Kansas a Missouri a Oklahoma State b Oklahoma State colorado (9) [hc] a lowa State b Oklahoma State colorado (9) [hc] a lowa State b Oklahoma State colorado (9) [hc] a lowa State b Oklahoma State colorado (9) [hc] colorado (9) [hc | |
| 0 12 0 19 N 2 N 9 N 16 N 23 N 30 1947 (0 Coach: S 20 S 26 O 4 O 10 O 18 O 25 N 1 N 8 N 15 N 29 1948 (1 Coach: S 20 O 4 O 10 O 18 O 25 N 9 O 16 O 23 O 30 O 30 O 16 O 23 O 30 O 3 | a h a h a a h l a a h h a a h h a a h h a a h h a a h h a a h h a a h h a a h h a a a h h a a a h h a a a h h a a a h h a a a h h a a a b h a a b h a a b h a a b h a a b h a a b h a a b h a a b h a a b h a a b h a a b h a a b h a a b h a a b h a a b b a b b a b b b b | Oklahoma (13) Iowa State San Francisco Kansas Ihcl. New Mexico Arizona Oklahoma State (First night game Texas-El Paso New Mexico Boston College Missouri Nebraska [hc] Kansas Oklahoma Iowa State Horida Illinois Iowa State Arkansas State Oklahoma (20) Colorado Missouri (8) [hc] Nebraska Kansas Oklahoma (20) Colorado Missouri (8) [hc] Nebraska Kansas Oklahoma (20) Colorado Missouri (8) [hc] Nebraska Kansas Oklahoma State Kansas Oklahoma (20) Colorado Missouri (8) [hc] Nebraska Kansas Oklahoma State Washington (St. Louis) | 7-28 7-13 6-38 0-34 7-14 7-28 e at Memorial) .0-12 6-20 18-20 13-49 7-47 7-14 0-55 13-27 0-14 7-25 0-20 37-6 0-40 0-20 37-6 0-42 7-51 7-49 0-32 14-20 6-42 | | Coach: E S 19 S 26 O 3 O 10 O 17 O 24 O 31 N 7 N 14 N 21 1954 (7- Coach: E S 18 S 25 O 2 O 9 O 16 O 23 O 30 N 6 N 13 N 20 1955 (4- Coach: E S 17 S 17 S 17 S 17 S 24 O 1 N 8 O 15 O 22 O 29 | 33/3-33 of h h h h h h h h h h h h h h h h h h | Price | | N 7 N 14 N 21 1960 (1-9, Coach: Do S 17 S 24 O 1 O 8 O 15 O 22 O 29 N 5 N 12 N 19 1961 (2-8, Coach: Do S 23 S 30 O 7 O 14 O 21 O 28 N 4 N 11 N 18 N 25 1962 (0-1 Coach: Do S 22 S 29 | h Oklahoma (18) [hc] a Missouri h Nebraska (0-7 Big 8) ug Weaver h South Dakota State h Kansas (7) a Colorado a Nebraska h Missouri (6) a Oklahoma a Nebraska h Oklahoma State [hc] h lowa State a Arizona (0-7 Big 8) ug Weaver h Indiana a Kir Force h Nebraska a Kentucky h Colorado (9) [hc] a lowa State a Kansas a Kansas a Kansas a Kansas a Missouri a Oklahoma State b Oklahoma a Kansas a Kansas a Missouri a Oklahoma State b Oklahoma a Kansas a Missouri a Oklahoma State b Oklahoma a Indiana a Indiana a Indiana a Indiana a Indiana a Indiana a Colorado | |
| 0 12 0 19 N 2 N 9 N 16 N 23 N 30 1947 (0 Coach: S 20 S 26 O 4 O 10 O 18 O 25 N 1 N 8 N 15 N 29 1948 (1 Coach: S 20 O 4 O 10 O 18 O 25 O 2 O 9 O 16 O 2 O 2 O 9 O 16 O 18 O 17 O 18 O 18 O 18 O 19 O | a h a h a a h l a a h h a a h h a a h h a a h h a a h h a a h h a a h h a a h h a a a h h a a a h h a a a h h a a a h h a a a h h a a a b h a a b h a a b h a a b h a a b h a a b h a a b h a a b h a a b h a a b h a a b h a a b h a a b h a a b h a a b b a b b a b b b b | Oklahoma (13) Iowa State San Francisco Kansas Ihcl. New Mexico Arizona Oklahoma State (First night game Texas-El Paso New Mexico Boston College Missouri Nebraska [hc] Kansas Oklahoma Iowa State Horida Illinois Iowa State Arkansas State Oklahoma (20) Colorado Missouri (8) [hc] Nebraska Kansas Oklahoma (20) Colorado Missouri (8) [hc] Nebraska Kansas Oklahoma (20) Colorado Missouri (8) [hc] Nebraska Kansas Oklahoma State Kansas Oklahoma (20) Colorado Missouri (8) [hc] Nebraska Kansas Oklahoma State Washington (St. Louis) | 7-28 7-13 6-38 0-34 7-14 7-28 e at Memorial) .0-12 6-20 18-20 13-49 7-47 7-14 0-55 13-27 0-14 7-25 0-20 37-6 0-40 0-20 37-6 0-42 7-51 7-49 0-32 14-20 6-42 | | Coach: E S 19 S 26 O 3 O 10 O 17 O 24 O 31 N 7 N 14 N 21 1954 (7- Coach: E S 18 S 25 O 2 O 9 O 16 O 23 O 30 N 6 N 13 N 20 1955 (4- Coach: T S 24 O 1 N 8 O 15 O 22 | Bill Mere h a h h h h h a a a Bill Mere h a h a h a h a h a h a h a h a h a h | Por Colorado State Drake | | N 7 N 14 N 21 1960 (1-9, Coach: Do S 17 S 24 O 1 0 8 O 15 O 22 O 29 N 5 N 12 N 19 1961 (2-8, Coach: Do S 23 S 30 O 7 O 14 O 21 O 28 N 4 N 11 N 18 N 25 1962 (0-1 Coach: Do S 22 | h Oklahoma (18) [hc] a Missouri h Nebraska (0-7 Big 8) ug Weaver h South Dakota State. h Kansas (7) a Colorado a Nebraska h Missouri (6) a Oklahoma a Minnesota (6) h Oklahoma State [hc] h lowa State a Arizona (0-7 Big 8) ug Weaver h Indiana a Air Force h Nebraska a Kentucky. h Colorado (9) [hc] a lowa State a Kansas a Kansas a Missouri a Oklahoma State b Oklahoma State colorado (9) [hc] a lowa State b Oklahoma State colorado (9) [hc] a lowa State b Oklahoma State colorado (9) [hc] a lowa State b Oklahoma State colorado (9) [hc] colorado (9) [hc | |
| 0 12 0 19 N 2 N 9 N 16 N 23 N 30 1947 (0 Coach: S 20 S 26 O 4 O 10 O 18 O 25 N 1 N 8 N 15 N 29 1948 (1 Coach: S 25 O 2 O 9 O 16 O 23 O 30 N 6 N 25 N 29 O 16 O 23 O 30 N 6 O 25 O 25 O 25 O 25 O 25 O 30 O 30 | a h a h a a h a a h a a h a a h a a h a a h a a h a a h a a h a a h a a h a a h a a h a a a h a a a c -8/1-5 Ralph G | Oklahoma (13) Iowa State San Francisco Kansas Ihcl. New Mexico Arizona 5 Big 6) ancis Oklahoma State (First night game Texas-El Paso New Mexico Boston College Missouri Nebraska Ihcl Kansas Oklahoma Iowa State Florida Big 7) Graham Illinois Iowa State Oklahoma Colorado Missouri (8) Missouri (9) Graham Illinois Iowa State Oklahoma COO Colorado Missouri (8) Missouri (| 7-28 7-13 6-38 0-34 7-14 7-28 e at Memorial) .0-12 6-20 18-20 13-49 7-47 7-14 0-55 13-27 0-14 7-25 0-40 0-20 37-6 0-42 7-51 7-49 0-32 14-20 6-42 7-21 | | Coach: f S 19 S 26 O 3 O 10 O 17 O 24 O 31 N 7 N 14 N 21 1954 (7- Coach: f S 18 S 25 O 9 O 16 O 23 O 30 N 6 N 13 N 20 1955 (4- Coach: f S 17 S 24 O 1 N 8 O 15 O 22 O 29 N 5 | Bill Med h a h a h h a a a a a a a h a a a h a a a h a a a h a a a h a a a h a a a h a a a a h a a a a h a | Drake | | N 7 N 14 N 21 1960 (1-9, Coach: Do S 17 S 24 O 1 O 8 O 15 O 22 O 29 N 5 N 12 N 19 1961 (2-8, Coach: Do S 23 S 30 O 7 O 14 O 21 O 28 N 4 N 11 N 18 N 25 1962 (0-1 Coach: Do S 22 S 29 O 6 | h Oklahoma (18) [hc] a Missouri h Nebraska (9-7 Big 8) ug Weaver h South Dakota State h Kansas (7) a Colorado a Nebraska Nebraska Nebraska h Missouri (6) a Oklahoma a Minnesota (6) h Oklahoma State [hc] h lowa State a Arizona (9-7 Big 8) ug Weaver h Indiana a Air Force h Nebraska a Kentucky h Colorado (9) [hc] a lowa State a Missouri a Missouri a Missouri a Missouri a Indiana a Kansas a Missouri a Indiana a Indiana a Kansas a Missouri a Oklahoma State 10-7 Big 8) ug Weaver a Indiana a Colorado a Colorado a Washington (8) | |
| 0 12 0 19 N 2 N 9 N 16 N 23 N 30 1947 (0 Coach: S 20 O 4 O 10 O 18 O 25 N 1 N 8 N 15 N 29 1948 (1 Coach: S 25 O 2 O 9 O 10 O 25 N 1 N 29 1948 (1 Coach: S 25 O 4 O 10 O 18 O 25 N 1 N 29 1948 (1 Coach: S 25 O 2 O 3 O 3 O 4 O 10 O 25 N 1 N 29 1948 (1 Coach: S 25 O 2 O 9 O 10 O 23 O 30 N 25 N 25 N 25 O 2 O 30 O 30 | -9/0-6 -9/0-6 -9/0-6 -9/0-6 -9/0-6 -9/0-6 -9/0-6 -9/0-6 -9/0-6 -9/0-6 -9/0-6 -9/0-6 -9/0-6 -9/0-6 -9/0-6 -9/0-6 | Oklahoma (13) Iowa State San Francisco Kansas (hc) New Mexico Arizona 5 Big 6) ancis Oklahoma State (First night game Texas-El Paso New Mexico Boston College Missouri Nebraska (hc) Kansas Oklahoma Iowa State Florida Big 7) Traham Illinois Iowa State Arkansas State Oklahoma (20) Colorado Missouri (8) (hc) Nebraska Kansas Massuri (8) (hc) Nebraska Kansas Washington (St. Louis) Big 7) Traham Fort Hays State | 7-28 7-13 6-38 0-34 7-14 7-28 e at Memorial) .0-12 6-20 13-29 13-49 7-47 7-14 0-55 13-27 0-14 7-25 | | Coach: E S 19 S 26 O 3 O 10 O 17 O 24 O 31 N 7 N 14 N 21 1954 (7- Coach: E S 18 S 25 O 2 O 9 O 16 O 23 O 30 O 3 | Bill Med h a h a h h h h a a a a Bill Med h a h a h a h a h a a h h a h a h a h | Drake Drake Colorado State Nebraska lowa State Colorado Wichita Oklahoma (9) [hc] Kansas Missouri Arizona Big 7) ek Colorado State Wyoming Missouri Nebraska Tulsa Oklahoma (1) Kansas Drake Lowa State [hc] Colorado Big 7) tes Wyoming Missouri Nebraska Tulsa Oklahoma (1) Kansas Drake Lowa State [hc] Colorado Sig 7) tes Wyoming Lowa State Owa Nebraska Marquette Colorado (20) Lowa State Oklahoma (1) [hc] Kansas Missouri Missouri Missouri | | N 7 N 14 N 21 1960 (1-9, Coach: Do S 17 S 24 O 1 O 8 O 15 O 22 O 29 N 5 N 12 N 19 1961 (2-8, Coach: Do S 23 S 30 O 7 O 14 O 21 O 28 N 4 N 11 N 18 N 25 1962 (0-1 Coach: Do S 22 S 29 O 6 O 13 | h Oklahoma (18) [hc] a Missouri h Nebraska (0-7 Big 8) ug Weaver h South Dakota State h Kansas (7) a Colorado a Nebraska h Missouri (6) a Oklahoma a Oklahoma a Minnesota (6) h Oklahoma State [hc] h lowa State a Arizona (0-7 Big 8) ug Weaver h Indian a Air Force h Nebraska a Kentucky h Colorado (9) [hc] a lowa State a Kentucky h Colorado (9) [hc] a lowa State a Kentucky h Colorado (9) [hc] a lowa State b Oklahoma a Kansas a Missouri a Oklahoma State (0-7 Big 8) ug Weaver a Indiana a Colorado a Colorado a Washington (8) h Missouri | |
| 0 12 0 19 N 2 N 9 N 16 N 23 N 30 1947 (0 Coach: S 20 S 26 O 4 O 10 O 18 O 25 N 1 N 8 N 15 N 29 1948 (1 Coach: S 25 O 2 O 9 O 10 O 23 O 30 N 6 N 25 N 25 N 10 N 25 N 29 O 10 O 24 O 24 O 10 O 24 O 24 O 24 O 10 O 24 O 24 O 24 O 10 O 24 O 25 O 2 O 30 O 30 | a h a h a a h h a a h h a a h h a a h h a a h h a a h h a a h h a a h h a a h h a a h h a a h h a a h h a a h h h a a h h a a h h h a a h h h a h h a h h a h h a h h a h h a h h a h h a h h a h h a h h a h h a h h a h h a h h a a h h h h h h h h h | Oklahoma (13) Iowa State San Francisco Kansas Ihcl. New Mexico. Arizona 5 Big 6) ancis Oklahoma State (First night game Texas-El Paso New Mexico. Boston College Missouri Nebraska (hcl. Kansas Oklahoma Iowa State Florida Big 7) Graham Illinois Iowa State Oklahoma (20) Colorado Missouri (8) (hcl. Nebraska Kansas Oklahoma (20) Colorado Missouri (8) (hcl. Nebraska Kansas Oklahoma (20) Colorado Missouri (8) (hcl. Nebraska Kansas Oklahoma State Washington (St. Louis) | 7-28 7-13 6-38 0-34 7-14 7-28 8 at Memorial) .0-12 6-20 18-20 13-49 7-47 7-14 0-55 13-27 0-14 7-25 | | Coach: f S 19 S 26 O 3 O 10 O 17 O 24 O 31 N 7 N 14 N 21 1954 (7- Coach: f S 18 S 25 O 9 O 16 O 23 O 30 N 6 N 13 N 20 1955 (4- Coach: f S 17 S 24 O 1 N 8 O 15 O 22 O 29 N 5 | Bill Med h a h a h h a a a a a a a h a a a h a a a h a a a h a a a h a a a h a a a h a a a a h a a a a h a | Drake | | N 7 N 14 N 21 1960 (1-9, Coach: Do S 17 S 24 O 1 O 8 O 15 O 22 O 29 N 5 N 12 N 19 1961 (2-8, Coach: Do S 23 S 30 O 7 O 14 O 21 O 28 N 4 N 11 N 18 N 25 1962 (0-1 Coach: Do S 22 S 29 O 6 O 13 O 20 | h Oklahoma (18) [hc] a Missouri h Nebraska (0-7 Big 8) ug Weaver h South Dakota State. h Kansas (7) a Colorado a Nebraska h Missouri (6) a Oklahoma a Minnesota (6) h Oklahoma State [hc] h lowa State a Arizona (0-7 Big 8) ug Weaver h Indiana a Air Force h Nebraska a Kentucky. h Colorado (9) [hc] a lowa State a Kentucky. h Colorado (9) [hc] a lowa State b Nebraska a Kentucky. h Colorado (9) [hc] a lowa State b Nebraska a Kentucky. h Colorado (9) [hc] a lowa State b Nebraska a Kentucky. h Colorado (9) [hc] a lowa State b Oklahoma a Kansas a Missouri a Oklahoma State b Oklahoma State b Oklahoma State c Olorado a Washington (8) h Missouri a Nebraska | |
| 0 12 0 19 N 2 N 9 N 16 N 23 N 30 1947 (0 Coach: S 20 O 4 O 10 O 18 O 25 N 1 N 8 N 15 N 29 1948 (1 Coach: S 25 O 2 O 9 O 10 O 25 N 1 N 29 1948 (1 Coach: S 25 O 4 O 10 O 18 O 25 N 1 N 29 1948 (1 Coach: S 25 O 2 O 3 O 3 O 4 O 10 O 25 N 1 N 29 1948 (1 Coach: S 25 O 2 O 9 O 10 O 23 O 30 N 25 N 25 N 25 O 2 O 30 O 30 | -9/0-6 -9/0-6 -9/0-6 -9/0-6 -9/0-6 -9/0-6 -9/0-6 -9/0-6 -9/0-6 -9/0-6 -9/0-6 -9/0-6 -9/0-6 -9/0-6 -9/0-6 -9/0-6 | Oklahoma (13) Iowa State San Francisco Kansas (hc) New Mexico Arizona 5 Big 6) ancis Oklahoma State (First night game Texas-El Paso New Mexico Boston College Missouri Nebraska (hc) Kansas Oklahoma Iowa State Florida Big 7) Traham Illinois Iowa State Arkansas State Oklahoma (20) Colorado Missouri (8) (hc) Nebraska Kansas Massuri (8) (hc) Nebraska Kansas Washington (St. Louis) Big 7) Traham Fort Hays State | 7-28 7-13 6-38 0-34 7-14 7-28 8 at Memorial) .0-12 6-20 18-20 13-49 7-47 7-14 0-55 13-27 0-14 7-25 | | Coach: E S 19 S 26 O 3 O 10 O 17 O 24 O 31 N 7 N 14 N 21 1954 (7- Coach: E S 18 S 25 O 2 O 9 O 16 O 23 O 30 O 3 | Bill Med h a h a h h h h a a a a Bill Med h a h a h a h a h a a h h a h a h a h | Drake Drake Colorado State Nebraska lowa State Colorado Wichita Oklahoma (9) [hc] Kansas Missouri Arizona Big 7) ek Colorado State Wyoming Missouri Nebraska Tulsa Oklahoma (1) Kansas Drake Lowa State [hc] Colorado Big 7) tes Wyoming Missouri Nebraska Tulsa Oklahoma (1) Kansas Drake Lowa State [hc] Colorado Sig 7) tes Wyoming Lowa State Owa Nebraska Marquette Colorado (20) Lowa State Oklahoma (1) [hc] Kansas Missouri Missouri Missouri | | N 7 N 14 N 21 1960 (1-9, Coach: Do S 17 S 24 O 1 O 8 O 15 O 22 O 29 N 5 N 12 N 19 1961 (2-8, Coach: Do S 23 S 30 O 7 O 14 O 21 O 28 N 4 N 11 N 18 N 25 1962 (0-1 Coach: Do S 22 S 29 O 6 O 13 | h Oklahoma (18) [hc] a Missouri h Nebraska (0-7 Big 8) ug Weaver h South Dakota State h Kansas (7) a Colorado a Nebraska h Missouri (6) a Oklahoma a Oklahoma a Minnesota (6) h Oklahoma State [hc] h lowa State a Arizona (0-7 Big 8) ug Weaver h Indian a Air Force h Nebraska a Kentucky h Colorado (9) [hc] a lowa State a Kentucky h Colorado (9) [hc] a lowa State a Kentucky h Colorado (9) [hc] a lowa State b Oklahoma a Kansas a Missouri a Oklahoma State (0-7 Big 8) ug Weaver a Indiana a Colorado a Colorado a Washington (8) h Missouri | |
| 0 12 0 19 N 2 N 9 N 16 N 23 N 30 1947 (0 Coach: S 20 O 4 O 10 O 18 O 25 N 15 N 29 1948 (1 Coach: S 25 O 2 O 9 O 16 O 23 O 30 N 25 N 25 N 29 O 16 O 23 O 30 O | a h a h a a h h a a h h a a h h a a h h a a h h a a h h a a h h a a h h a a h h a a h h a a h h h a a h h h a a h h h a h h a h h a h h a h h a h h a h h a h h a h h a h h a h h a h h a h h a h h a h h a h h a h h a h h a h h a h h h h h h h h h h | Oklahoma (13) Iowa State San Francisco Kansas Incl. New Mexico Arizona Oklahoma State (First night game Texas-El Paso New Mexico Boston College Missouri Nebraska (Incl. Kansas Oklahoma Iowa State Florida Big 7) Graham Illinois Iowa State Arkansas State Oklahoma (20) Colorado Missouri (8) (Incl. Nebraska Kansas Oklahoma (20) Colorado Surassas Oklahoma (20) Colorado Nebraska Kansas Oklahoma State Washington (St. Louis) Big 7) Graham Fort Hays State Colorado Nebraska | 7-28 7-13 6-38 0-34 7-14 7-28 e at Memorial) .0-12 6-20 18-20 13-49 7-47 7-14 0-55 13-27 0-14 7-25 | | Coach: E S 19 S 26 O 3 O 10 O 17 O 24 O 31 N 7 N 14 N 21 1954 (7- Coach: E S 18 S 25 O 2 O 9 O 16 O 23 O 30 N 6 O 23 O 30 N 6 Coach: T S 24 O 1 N 8 O 15 O 22 O 29 N 5 N 12 N 19 | Bill Med h a h a h h h h h a a a sill M a h a a h a a h a a h a a h a a h a a h a a h a a h a a h a a h a a h a a h a a h a a a h a a a h a a a h a a a h a a a a h a a a a h a a a a h a | Drake Colorado State Nebraska lowa State Colorado Wichita Oklahoma (9) [hc] Kansas Missouri Arizona Big 7) sk Colorado State Wyoming Missouri Nebraska Tulsa Oklahoma (1) Kansas Drake lowa State [hc] Colorado Big 7) rtes Wyoming Wassas Usa Uklahoma (1) Kansas Drake Lowa State [hc] Colorado Big 7) rtes Wyoming Lowa State (hc] Colorado Missouri Nebraska Marquette Colorado (20) Lowa State Oklahoma (1) [hc] Kansas Missouri Missouri Oklahoma State Missouri Oklahoma State Missouri Oklahoma State Missouri Oklahoma State | | N 7 N 14 N 21 1960 (1-9, Coach: Do S 17 S 24 O 15 O 22 O 29 N 5 N 12 N 19 1961 (2-8, Coach: Do S 23 S 30 O 7 O 14 O 21 O 28 N 4 N 11 N 18 N 25 1962 (0-1 Coach: Do S 22 S 29 O 6 O 13 O 20 O 27 | h Oklahoma (18) [hc] a Missouri h Nebraska (0-7 Big 8) ug Weaver h South Dakota State. h Kansas (7) a Colorado a Nebraska h Missouri (6) a Oklahoma a Minnesota (6) h Oklahoma State [hc] h lowa State a Arizona (0-7 Big 8) ug Weaver h Indiana a Air Force h Nebraska a Kentucky. h Colorado (9) [hc] a lowa State b Oklahoma a Air Force h Nebraska a Kentucky. h Colorado (9) [hc] a lowa State b Oklahoma a Air Force h Nebraska a Kentucky. h Colorado (9) [hc] a lowa State b Oklahoma a Air Souri a Oklahoma b Oklahoma c Colorado a Washington (8) h Missouri a Nebraska a Nebraska a Colorado a Washington (8) h Missouri a Nebraska a Oklahoma | |
| 0 12 0 19 N 2 N 9 N 16 N 23 N 30 1947 (0 Coach: S 20 S 26 O 4 O 10 O 18 O 25 N 1 N 8 N 15 N 29 1948 (1 Coach: S 25 O 2 O 9 O 16 O 23 O 30 N 6 N 2 N 25 N 29 O 16 O 23 O 25 O 2 O 2 O 2 O 2 O 3 O 3 O 4 O 10 O 25 O 2 O 2 O 2 O 3 O 3 O 4 O 10 O 25 O 2 O 2 O 2 O 3 O 3 O 3 O 4 O 25 O 4 O 10 O 25 O 2 O 2 O 2 O 3 O 3 O 3 O 4 O 25 O 2 O 3 O 3 O 4 O 25 O 4 O 25 O 2 O 9 O 16 O 23 O 30 O 16 O 23 O 30 O 16 O 25 O 2 O 9 O 16 O 23 O 16 O 25 O 2 O 9 O 16 O 25 O 16 O 26 O 16 O 27 O 16 O 17 O 18 O 18 O 19 O | a h a h a a h a a h h h h h a a h h h h h a a h h h h h a a h h h h h a a h h h h h a a h h h h h a h h h h h a h h h h h a h h h h h a h | Oklahoma (13) Iowa State San Francisco Kansas Ihcl New Mexico Arizona 5 Big 6) ancis Oklahoma State (First night game Texas-El Paso New Mexico Boston College Missouri Nebraska (hc) Kansas Illinois Ill | 7-28 7-13 6-38 0-34 7-14 7-28 e at Memorial) .0-12 6-20 18-20 13-49 7-47 7-14 0-55 13-77 0-14 7-25 | | Coach: f S 19 S 26 O 3 O 10 O 17 O 24 O 31 N 7 N 14 N 21 1954 (7- Coach: f S 18 S 25 O 9 O 16 O 23 O 30 N 6 N 13 N 20 1955 (4- Coach: f S 17 S 24 N 8 O 15 O 29 N 5 N 12 N 19 | 33/3-3 h a h a h h h a h h h a a a a | Drake Colorado State Nebraska lowa State Colorado Wichita Oklahoma (9) (hc) Kansas Missouri Arizona Big 7) Ek Colorado State Wyoming Missouri Nebraska Tulsa Oklahoma (1) Kansas Drake lowa State [hc] Colorado Big 7) rtes Wyoming Wyoming Iowa State [hc] Colorado Colorado Big 7) rtes Wyoming Iowa Marquette Colorado (20) Iowa State Oklahoma (1) [hc] Kansas Missouri Nebraska Marquette Colorado (20) Iowa State Oklahoma (1) [hc] Kansas Missouri Oklahoma State Oklahoma State Big 7) | | N 7 N 14 N 21 1960 (1-9, Coach: Do S 17 S 24 O 1 O 8 O 15 O 22 O 29 N 5 N 12 N 19 1961 (2-8, Coach: Do S 23 S 30 O 7 O 14 O 21 O 28 N 4 N 11 N 18 N 25 1962 (0-1 Coach: Do S 22 S 29 O 6 O 13 O 20 O 27 N 3 | h Oklahoma (18) [hc] a Missouri h Nebraska (9-7 Big 8) ug Weaver h South Dakota State h Kansas (7) a Colorado a Nebraska a Nebraska h Missouri (6) a Oklahoma a Minnesota (6) h Oklahoma State [hc] h lowa State a Arizona (9-7 Big 8) ug Weaver h Indiana a Air Force h Nebraska a Kentucky h Colorado (9) [hc] a lowa State a Indiana a Kentucky h Oklahoma a Kentucky h Colorado (9) [hc] a lowa State a Missouri a Washington (8) h Missouri a Nebraska a Washington (8) h Missouri a Nebraska a Washington (8) h Missouri a Nebraska a Nebraska a Colorado a Washington (8) h Missouri a Nebraska a Oklahoma a Nebraska a Oklahoma a Nebraska a Oklahoma a Nebraska a Oklahoma b Missouri a Nebraska | |
| 0 12 0 19 N 2 N 9 N 16 N 23 N 30 1947 (0 Coach: S 20 O 4 O 10 O 18 O 25 N 1 N 8 N 15 N 29 1948 (1 Coach: S 25 O 2 O 9 O 16 O 23 O 30 N 25 N 25 N 25 O 2 O 2 O 2 O 2 O 2 O 3 O 3 O 3 O 3 O 3 O 3 O 4 O 10 O 25 O 2 O 2 O 3 O 3 O 3 O 3 O 3 O 3 O 3 O 3 | -9/0-6 A Balph G B B B B B B B B B B B B B B B B B B | Oklahoma (13) Iowa State San Francisco New Mexico Arizona 5 Big 6) ancis Oklahoma State (First night game Texas-El Paso New Mexico New Texas New Texas New Texas New Texas New Texas Nissouri Nebraska (10) Colorado Missouri (8) (hcl Nebraska Nexasas Oklahoma (20) Colorado Missouri (8) (hcl Nebraska Nexasas Nexasas Oklahoma State Washington (St. Louis) Big 7) Graham Fort Hays State Colorado Nebraska Nexaska | 7-28 7-13 6-38 0-34 7-14 7-28 e at Memorial) .0-12 6-20 18-20 13-49 7-47 7-14 0-55 13-27 0-14 7-25 | | Coach: E S 19 S 26 O 3 O 10 O 17 O 24 O 31 N 7 N 14 N 21 1954 (7- Coach: E S 18 S 25 O 2 O 9 O 16 O 23 O 30 O 3 | Bill Med h a h a h h h h a a a a Bill Med h a h a h a h a h a a h a h a h a h a | Drake | | N 7 N 14 N 21 1960 (1-9, Coach: Do S 17 S 24 O 1 O 8 O 15 O 22 O 29 N 5 N 12 N 19 1961 (2-8, Coach: Do S 23 S 30 O 7 O 14 O 21 O 28 N 4 N 11 N 18 N 25 1962 (0-1 Coach: Do S 22 S 29 O 26 O 13 O 20 O 27 N 3 N 10 | h Oklahoma (18) [hc] a Missouri h Nebraska (9-7 Big 8) ug Weaver h South Dakota State h Kansas (7) a Colorado a Nebraska Nebraska h Missouri (6) a Oklahoma a Minnesota (6) h Oklahoma State [hc] h lowa State a Arizona (9-7 Big 8) ug Weaver h Indiana a Air Force h Nebraska a Kentucky h Colorado (9) [hc] a lowa State a Kentucky h Oklahoma a Kansas a Missouri a Oklahoma a Washington (8) h Missouri a Nebraska a Colorado a Vashington (8) h Missouri a Nebraska a Nebraska a Colorado a Colorado a Washington (8) h Missouri a Nebraska a Nebraska a Nebraska a Colorado a Nebraska a Nissouri a Nebraska a Nissouri a Nebraska a Nissas a Arizona | |
| 0 12 0 19 N 2 N 9 N 16 N 23 N 30 1947 (0 Coach: S 20 S 26 O 4 O 10 O 18 O 25 N 1 N 8 N 15 N 29 1948 (1 Coach: S 25 O 2 O 9 O 16 O 23 O 30 N 6 N 2 N 25 N 29 O 16 O 23 O 25 O 2 O 2 O 2 O 2 O 3 O 3 O 4 O 10 O 25 O 2 O 2 O 2 O 3 O 3 O 4 O 10 O 25 O 2 O 2 O 2 O 3 O 3 O 3 O 4 O 25 O 4 O 10 O 25 O 2 O 2 O 2 O 3 O 3 O 3 O 4 O 25 O 2 O 3 O 3 O 4 O 25 O 4 O 25 O 2 O 9 O 16 O 23 O 30 O 16 O 23 O 30 O 16 O 25 O 2 O 9 O 16 O 23 O 16 O 25 O 2 O 9 O 16 O 25 O 16 O 26 O 16 O 27 O 16 O 17 O 18 O 18 O 19 O | a h a h a a h a a h h h h h a a h h h h h a a h h h h h a a h h h h h a a h h h h h a a h h h h h a h h h h h a h h h h h a h h h h h a h | Oklahoma (13) Iowa State San Francisco Kansas Ihcl New Mexico Arizona 5 Big 6) ancis Oklahoma State (First night game Texas-El Paso New Mexico Boston College Missouri Nebraska (hc) Kansas Illinois Ill | 7-28 7-13 6-38 0-34 7-14 7-28 e at Memorial) .0-12 6-20 18-20 13-49 7-47 7-14 0-55 13-27 0-14 7-25 | | Coach: f S 19 S 26 O 3 O 10 O 17 O 24 O 31 N 7 N 14 N 21 1954 (7- Coach: f S 18 S 25 O 9 O 16 O 23 O 30 N 6 N 13 N 20 1955 (4- Coach: f S 17 S 24 N 8 O 15 O 29 N 5 N 12 N 19 | 33/3-3 h a h a h h h a h h h a a a a | Drake Colorado State Nebraska lowa State Colorado Wichita Oklahoma (9) (hc) Kansas Missouri Arizona Big 7) Ek Colorado State Wyoming Missouri Nebraska Tulsa Oklahoma (1) Kansas Drake lowa State [hc] Colorado Big 7) rtes Wyoming Wyoming Iowa State [hc] Colorado Colorado Big 7) rtes Wyoming Iowa Marquette Colorado (20) Iowa State Oklahoma (1) [hc] Kansas Missouri Nebraska Marquette Colorado (20) Iowa State Oklahoma (1) [hc] Kansas Missouri Oklahoma State Oklahoma State Big 7) | | N 7 N 14 N 21 1960 (1-9, Coach: Do S 17 S 24 O 1 O 8 O 15 O 22 O 29 N 5 N 12 N 19 1961 (2-8, Coach: Do S 23 S 30 O 7 O 14 O 21 O 28 N 4 N 11 N 18 N 25 1962 (0-1 Coach: Do S 22 S 29 O 6 O 13 O 20 O 27 N 3 | h Oklahoma (18) [hc] a Missouri h Nebraska (9-7 Big 8) ug Weaver h South Dakota State h Kansas (7) a Colorado a Nebraska a Nebraska h Missouri (6) a Oklahoma a Minnesota (6) h Oklahoma State [hc] h lowa State a Arizona (9-7 Big 8) ug Weaver h Indiana a Air Force h Nebraska a Kentucky h Colorado (9) [hc] a lowa State a Indiana a Kentucky h Oklahoma a Kentucky h Colorado (9) [hc] a lowa State a Missouri a Washington (8) h Missouri a Nebraska a Washington (8) h Missouri a Nebraska a Washington (8) h Missouri a Nebraska a Nebraska a Colorado a Washington (8) h Missouri a Nebraska a Oklahoma a Nebraska a Oklahoma a Nebraska a Oklahoma a Nebraska a Oklahoma b Missouri a Nebraska | |

60 — #FAMILY



| | 5 Big 8) | | | | h (18) Oklahoma (11) [hc]* | | | a Kansas | | _ |
|--|--|---|--|---|--|--|--|--|---|---|
| Coach: Doug | | 04.7 | | | a (12) Missouri (14) | | | h Nebraska (3) | | - |
| S 21 h | Brigham Young | | W | | a (15) Oklahoma State | | | a Oklahoma State | | _ |
| S 28 a | San Jose State | | L | 10 | h Nebraska (17) | | N 22 | a Colorado (9) | 7-33 L | - |
| 0 5 h | Colorado | | L | | a Colorado | 32-45 L | 4070 /4 40 | (0.7.0) | | |
| 0 12 a | Missouri | | L | ^ FIRST WIN | over a ranked opponent | | 1976 (1-10 | | | |
| 0 19 h | Nebraska | | L | 1070 (0.5) | (F. O. D.' O.) | | | s Rainsberger | 10.0 11 | |
| 0 26 h | Oklahoma (7) [hc] | | L | 1970 (6-5/ | | | | h Brigham Young | | |
| N 2 a | Kansas | | L | Coach: Vin | h Utah State | 27.0 W | 0 10 | a Texas A&M (11) | | |
| N 9 a N 16 a | Texas Tech | | L W | 0 12 | | | | h Wake Forest | | |
| N 16 a | lowa State Oklahoma State (canceled) | 21-10 | VV | | a Kentucky | | | a Florida Stateh Missouri (9) | | - |
| | Okianoma State (canceled) | | | | | | | | | - |
| 1004/27/2 | 4 D:~ 0\ | | | | h Colorado (8)h Kansas | | | a Nebraska (3)h Kansas | | - |
| 1964 (3-7/3-4 | | | | | | | | | | - |
| Coach: Doug V | | 7 17 | | | a lowa State | | | a lowa State a Oklahoma (17) | | - |
| S 19 a 0 3 a | Wisconsin | | W | 0 | a Oklahomah Missouri (17) | | | h Oklahoma State (17) [hc] | | - |
| 0 3 a | Colorado Missouri | | I. | | h Oklahoma State [hc] | | | h Colorado (15) | | |
| 0 10 II | Nebraska (6) | | Ĺ | | a (20) Nebraska (4) | | N 20 | II GOIDIAUO (13) | 20-JJ L | - |
| 0 17 a | Oklahoma | | Ĺ | | a Florida State | | 1977 (2-9/ | 0.7 Dia 0) | | |
| 0 24 a | Kansas [hc] | | Ĺ | IV ZZ | a FIUTIUA STATE | /-31 L | | s Rainsberger | | |
| N 7 a | Arizona State | | Ĺ | 1071 /5 6/ | 2 5 Dia 0\ | | | | 0.20 1 | |
| N / a | lowa State | | W | 1971 (5-6/ Coach: Vin | | | | a Brigham Youngh Florida State | | - |
| N 21 h | Oklahoma State | | W | | h Utah State | 7-10 L | | a Wichita State | | |
| N 28 a | New Mexico | | I. | | a Tulsa | | | h Mississippi St. (18) (forfeit) | | |
| N 20 a | New Mexico | /- 9 | L | | h Brigham Young | | 0 1 | h Nebraska (9) | | |
| 1965 (0-10/0 | 7 Dia 0) | | | | a Colorado (6) | 21-31 L | 0 0 | a Oklahoma State | | |
| | | | | | a Kansas | | | a Missouri | | - |
| Coach: Doug V | | 7 10 | | | h lowa State [hc] | | | h Oklahoma (4) | | - |
| S 24 a | Indiana Brigham Young | | L | | h Oklahoma (2) | | | a Kansas | | - |
| 0 2 h | Colorado | | Ĺ | | a Missouri | | | h Iowa State [hc] | | - |
| 0 2 II | Missouri | | Ĺ | | a Oklahoma State | | | a Colorado | | - |
| 0 9 a | Nebraska (2) | | Ĺ | | h Nebraska (1) | | N 19 | a 60101au0 | U-ZƏ L | - |
| 0 10 II | Oklahoma [hc] | | Ĺ | | a Memphis State | | 1978 (4-7/ | 2 4 Dia 0) | | |
| 0 23 II | Kansas | | Ĺ | IN ZU | a wellipilis state | 20-Z1 W | Coach: Jim | | | |
| N 6 h | Cincinnati | | į. | 1972 (3-8/ | 1_6 Rig 8) | | | a Arizona | n_31 I | |
| N 13 a | Iowa State | | Ĺ | Coach: Vin | | | | h Auburn | | - |
| N 20 a | Oklahoma State | | Ī | | h Tulsa | 21-13 W | | a Tulsa | | |
| N ZU a | Okianonia State | 7-31 | L | | a Brigham Young | | | h Air Force | | |
| 1966 (0-9-1/0 | N_6_1 Rig 8) | | | | a Arizona State (10) | | | h Oklahoma State | | |
| Coach: Doug | | | | | h Tampa | | 0 , | a Nebraska (8) | | |
| S 17 a | Army | 6-21 | 1 | | h Colorado (12) | | | h Missouri (13) [hc] | | - |
| S 24 h | New Mexico | | L I | | h Kansas | | | a Oklahoma (1) | | - |
| | | | L | | | | | | | - |
| Λ 1 2 | Colorado (20) | 0-10 | | n 21 | a lowa Stata (20) | 22-25 I | N A | a Inwa Stata | | |
| 0 1 a | Colorado (20) | | L | | a lowa State (20) | | | a lowa State | | |
| 0 8 h | Missouri | 0-27 | Ĺ | 0 28 | a Oklahoma (8) | 0-52 L | N 11 | h Colorado | 20-10 V | V |
| 0 8 h 0 15 a | Missouri Nebraska (6) | 0-27 10-21 | L L | 0 28 N 4 | a Oklahoma (8)h Missouri (16) | 0-52 L 14-31 L | N 11 | | 20-10 V | V |
| 0 8 h 0 15 a 0 22 a | Missouri Nebraska (6) Cincinnati | 0-27 10-21 14-28 | L L | 0 28 N 4 N 11 | a Oklahoma (8) | 0-52 L 14-31 L 14-45 L | N 11 N 18 | h Coloradoh Kansas | 20-10 V | V |
| 0 8 h 0 15 a 0 22 a 0 29 h | Missouri Nebraska (6) Cincinnati Kansas [hc] | 0-27 10-21 14-28 3- 3 | L L | 0 28 N 4 N 11 | a Oklahoma (8)h Missouri (16) | 0-52 L 14-31 L 14-45 L | N 11 N 18 1979 (3-8/ | h Coloradoh Kansas | 20-10 V | V |
| 0 8 h 0 15 a 0 22 a 0 29 h N 5 a | Missouri | 0-27 10-21 14-28 3-3 6-37 | L L L T | 0 28 N 4 N 11 N 18 | a Oklahoma (8) | 0-52 L 14-31 L 14-45 L | N 11 N 18 1979 (3-8/ Coach: Jim | h Colorado | 20-10 W | V |
| 0 8 h 0 15 a 0 22 a 0 29 h N 5 a N 12 h | Missouri Nebraska (6) Cincinnati Kansas (hc) Oklahoma Iowa State | 0-27 10-21 14-28 3-3 6-37 13-30 | L L T L | 0 28 N 4 N 11 N 18 | a Oklahoma (8) | 0-52 L 14-31 L 14-45 L | N 11 N 18 1979 (3-8/ Coach: Jim S 15 | h Colorado | 20-10 W36-20 W | V |
| 0 8 h 0 15 a 0 22 a 0 29 h N 5 a | Missouri | 0-27 10-21 14-28 3-3 6-37 13-30 | L L L T | 0 28 N 4 N 11 N 18 1973 (5-6/ Coach: Vine | a Oklahoma (8) | 0-52 L 14-31 L 14-45 L 7-59 L | N 11 N 18 1979 (3-8/ Coach: Jim S 15 S 22 | h Colorado | 20-10 W36-20 W | V V |
| 0 8 h 0 15 a 0 22 a 0 29 h N 5 a N 12 h N 19 h | Missouri Nebraska (6) Cincinnati Kansas Incl Oklahoma Jowa State Oklahoma State | 0-27 10-21 14-28 3-3 6-37 13-30 | L L T L | 0 28 N 4 N 11 N 18 1973 (5-6/ Coach: Vin S 15 | a Oklahoma (8) | 0-52 L14-31 L14-45 L7-59 L | N 11 N 18 1979 (3-8/ Coach: Jim S 15 S 22 S 29 | h Colorado | 20-10 W | V V |
| 0 8 h 0 15 a 0 22 a 0 29 h N 5 a N 12 h N 19 h | Missouri Nebraska (6) Cincinnati Kansas Itcl Oklahoma Iowa State Oklahoma State Oklahoma State | 0-27 10-21 14-28 3-3 6-37 13-30 | L L T L | 0 28 N 4 N 11 N 18 1973 (5-6/ Coach: Vin S 15 S 22 | a Oklahoma (8) | 0-52 L14-31 L14-45 L7-59 L | N 11 N 18 1979 (3-8/ Coach: Jim S 15 S 22 S 29 O 6 | h Colorado | 20-10 W36-20 W18-26 L22-16 W19-6 W6-9 L | V V |
| 0 8 h 0 15 a 0 22 a 0 29 h N 5 a N 12 h N 19 h 1967 (1-9/0-7 | Missouri Nebraska (6) Cincinnati Kansas (hc) Oklahoma Iowa State Oklahoma State Oklahoma State | 0-27 10-21 14-28 3-3 6-37 13-30 6-21 | | 0 28 N 4 N 11 N 18 1973 (5-6/Coach: Vin S 15 S 22 S 29 | a Oklahoma (8) | 0-52 L14-31 L14-45 L7-59 L | N 11 N 18 1979 (3-8/ Coach: Jim S 15 S 22 S 29 O 6 O 13 | h Colorado | | V V |
| 0 8 h 0 15 a 0 22 a 0 29 h N 5 a N 12 h N 19 h 1967 (1-9/0-7 Coach: Vince S 23 a | Missouri Nebraska (6) Cincinnati Kansas [hc] Oldahoma lowa State Oklahoma State 7 Big 8) Gibson Colorado State | | L L T L | 0 28 N 4 N 11 N 18 1973 (5-6/ Coach: Vint S 15 S 22 S 29 O 6 | a Oklahoma (8) | 0-52 L14-31 L14-45 L7-59 L | N 11 N 18 1979 (3-8/ Coach: Jim S 15 S 22 S 29 O 6 O 13 O 20 | h Colorado | | V V |
| 0 8 h 0 15 a 0 22 a 0 29 h N 5 a N 12 h N 19 h 1967 (1-9/0-7 | Missouri Nebraska (6) Cincinnati Kansas (hc) Oklahoma lowa State Oklahoma State 7 Big 8) Gibson Colorado State Virginia Tech | | L L T L L | 0 28 N 4 N 11 N 18 1973 (5-6/ Coach: Vinu S 15 S 22 S 29 O 6 O 13 | a Oklahoma (8) | 0-52 L14-31 L14-45 L7-59 L | N 11 N 18 1979 (3-8/ Coach: Jim S 15 S 22 S 29 O 6 O 13 O 20 O 27 | h Colorado | | V V |
| 0 8 h 0 15 a 0 22 a 0 29 h N 5 a N 12 h N 19 h 1967 (1-9/0- Coach: Vince S 23 a S 30 h 0 7 h | Missouri Nebraska (6). Cincinnati Kansas Ihcl Oklahoma lowa State Oklahoma State Oklahoma State Virginia Tech Nebraska (7). | | L L T L L | 0 28 N 4 N 11 N 18 1973 (5-6/ Coach: Vin: S 15 S 22 S 29 O 6 O 13 O 20 | a Oklahoma (8) | | N 11 N 18 1979 (3-8/ Coach: Jim S 15 S 22 S 29 O 6 O 13 O 20 O 27 N 3 | h Colorado | 20-10 W 36-20 W 18-26 L 22-16 W 19-6 W 6-9 L 6-38 L 19-3 W 28-36 L | V V |
| 0 8 h 0 15 a 0 22 a 0 29 h N 5 a N 12 h N 19 h 1967 (1-9/0-7 Coach: Vince S 23 a | Missouri Nebraska (6) Cincinnati Kansas (hc) Oklahoma Iowa State Oklahoma State Oklahoma State 7 Big 8) Gibson Colorado State Virginia Tech Nebraska (7) Iowa State | | L L T L L | 0 28 N 4 N 11 N 18 1973 (5-6/ Coach: Vind S 15 S 22 S 29 O 6 O 13 O 20 O 27 | a Oklahoma (8) | | N 11 N 18 1979 (3-8/ Coach: Jim S 15 S 22 S 29 O 6 O 13 O 20 O 27 N 3 N 10 | h Colorado | | V V V V L L |
| 0 8 h 0 15 a 0 22 a 0 29 h N 5 a N 12 h N 19 h 1967 (1-9/0- Coach: Vince S 23 a S 30 h 0 7 h 0 14 a | Missouri Nebraska (6). Cincinnati Kansas Ihcl Oklahoma lowa State Oklahoma State Oklahoma State Virginia Tech Nebraska (7). | | L L T L L | 0 28 N 4 N 11 N 18 1973 (5-6) Coach: Vim S 15 S 22 S 29 O 6 O 13 O 20 O 27 N 3 | a Oklahoma (8) | | N 11 N 18 1979 (3-8/ Coach: Jim S 15 S 22 S 29 O 6 O 13 O 20 O 27 N 3 N 10 N 17 | h Colorado | | V V V V L L |
| 0 8 h 0 15 a 0 22 a 0 29 h N 5 a N 12 h N 19 h 1967 (1-9/0-7 Coach: Vince S 23 a S 30 h 0 7 h 0 14 a 0 21 h | Missouri Nebraska (6) Cincinnati Kansas [hc] Oklahoma lowa State Oklahoma State Oklahoma State Virginia Tech Nebraska (7) Owa State Oklahoma Ihc] | | L L T L L | 0 28 N 4 N 11 N 18 1973 (5-6) Coach: Vim S 15 S 22 S 29 O 6 O 13 O 20 O 27 N 3 | a Oklahoma (8) | | N 11 N 18 1979 (3-8/ Coach: Jim S 15 S 22 S 29 O 6 O 13 O 20 O 27 N 3 N 10 N 17 | h Colorado | | V V V V L L |
| 0 8 h 0 15 a 0 22 a 0 29 h N 5 a N 12 h N 19 h 1967 (1-9/0-7 Coach: Vince S 23 a S 30 h 0 7 h 0 14 a 0 21 h 0 28 a | Missouri Nebraska (6). Cincinnati. Kansas (hc). Oklahoma lowa State Oklahoma State Virginia Tech Nebraska (7). lowa State Oklahoma Inc). Arkansas (at Little Rock, Ark.) | | L L T L L | 0 28 N 4 N 11 N 18 1973 (5-6/ Coach: Vin S 15 S 22 S 29 O 6 O 13 O 20 O 27 N 3 N 10 N 17 | a Oklahoma (8) | | N 11 N 18 1979 (3-8/ Coach: Jim S 15 S 22 S 29 O 6 O 13 O 20 O 27 N 3 N 10 N 17 | h Colorado | | V V V V L L |
| 0 8 h 0 15 a 0 22 a 0 29 h N 5 h N 12 h N 19 h 1967 (1-9/0 Coach: Visco S 23 on h 0 7 h 0 14 a 0 21 h 0 22 h N 4 a | Missouri Nebraska (6) Cincinnati Kansas (hc) Oklahoma lowa State Oklahoma State Orlorado State Virginia Tech Nebraska (7) Lowa State Oklahoma finc) Arkansas (at Little Rock, Ark.) Kansas | 0-27 10-21 14-28 3-3-3 6-37 13-30 6-21 17-7 3-15 14-16 0-17 7-46 16-17 6-28 | L L T L L | O 28 N 4 N 11 N 18 1973 (5-6/ Coach: Vim S 15 S 22 S 29 O 6 O 13 O 20 O 27 N 3 N 10 N 17 N 24 | a Oklahoma (8) h Missouri (16) h Oklahoma State [hc] a Nebraska (5). 2-5 Big 8) ce Gibson a Florida (14) h Tulsa a Tampa h Memphis State a Kansas (19) h lowa State h Oklahoma (3) [hc] a Missouri (12) a Oklahoma State h Nebraska (10) a Colorado | | N 11 N 18 1979 (3-8/ Coach: Jim S 15- S 22 S 29 O 6 O 13 O 20 O 27 N 3 N 10 N 17 N 24 | h Colorado | | V V V V L L |
| 0 8 h 0 15 a 0 22 a 0 29 h N 5 a N 12 h N 19 h 1967 (1-9/0- Coach: Vince S 23 a S 30 h 0 7 h 0 14 a 0 21 h 0 28 a N 11 a | Missouri Nebraska (6) Crincinnati Kansas Ihci Oklahoma Iowa State Oklahoma State Oklahoma State 7 Big 8) Gibson Colorado State Virginia Tech Nebraska (7) Iowa State Oklahoma Ihci Arkansas (at Little Rock, Ark.) Kansas Missouri | 0-27 10-21 14-28 3-3-3 6-37 13-30 6-21 17-7 3-15 14-16 0-17 7-46 7-28 16-17 6-28 6-24 | L L L L L L L L L | 0 28 N 4 N 11 N 18 1973 (5-6/ Coach: Vin S 15 S 22 S 29 O 6 O 13 O 20 O 27 N 3 N 10 N 17 | a Oklahoma (8) h Missouri (16) h Oklahoma State [hc] a Nebraska (5). 2-5 Big 8) ce Gibson a Florida (14) h Tulsa a Tampa h Memphis State a Kansas (19) h lowa State h Oklahoma (3) [hc] a Missouri (12) a Oklahoma State h Nebraska (10) a Colorado | | N 11 N 18 1979 (3-8/ Coach: Jim S 15 S 22 S 29 O 6 O 13 O 20 O 27 N 3 N 10 N 17 N 24 1980 (4-7/ Coach: Jim | h Colorado | | V V V V L L |
| 0 8 h 0 15 a 0 22 a 0 29 h N 5 a N 12 h N 19 h 1967 (1-9/0-7 Coach: Vince S 23 a S 30 h 0 14 a 0 21 h 0 28 a N 4 a N 11 a N 11 a N 18 h | Missouri Nebraska (6) Cincinnati Kansas (hc) Oklahoma Iowa State Oklahoma State 7 Big 8) Gibson Colorado State Virginia Tech Nebraska (7) Iowa State Oklahoma Inc) Arkansas (at Little Rock, Ark.) Kansas Missouri Colorado (19) | 0-27 10-21 14-28 3-3-3 6-37 13-30 6-21 17-7 3-15 14-16 0-17 7-46 7-28 16-17 6-28 6-24 | L L T L L L L L L | O 28 N 4 N 11 N 18 1973 (5-6/ Coach: Vim S 15 S 22 S 29 O 6 O 13 O 20 O 27 N 3 N 10 N 17 N 24 | a Oklahoma (8) h Missouri (16) h Oklahoma State [hc] a Nebraska (5) 2-5 Big 8) ce Gibson a Florida (14) h Tulsa a Tampa h Memphis State a Kansas (19) h Owa State h Oklahoma (3) [hc] a Missouri (12) a Oklahoma State h Nebraska (10) a Colorado | | N 11 N 18 1979 (3-8/ Coach: Jim S 15 S 22 S 29 O 6 O 13 O 20 O 27 N 3 N 10 N 17 N 24 1980 (4-7/ Coach: Jim S 13 S 20 | h Colorado | | VVV |
| 0 8 h 0 15 a 0 22 a 0 29 h N 5 a N 12 h N 19 h 1967 (1-9/0-7 Coach: Vince S 23 a S 30 h 0 14 a 0 21 h 0 28 a N 4 a N 11 a N 11 a N 18 h | Missouri Nebraska (6). Cincinnati. Kansas (hc) Oklahoma lowa State. Oklahoma State Oklahoma State Virginia Tech Nebraska (7). lowa State. Oklahoma Inc) Arkansas (at Little Rock, Ark.) Kansas Missouri Colorado (19) Oklahoma State | 0-27 10-21 14-28 3-3-3 6-37 13-30 6-21 17-7 3-15 14-16 0-17 7-46 7-28 16-17 6-28 6-24 | L L T L L L L L L | 0 28 N 4 N 11 N 18 1973 (5-6/ Coach: Vin S 15 S 22 O 6 O 13 O 20 O 27 N 3 N 10 N 17 N 24 1974 (4-1/ Coach: Vin | a Oklahoma (8) h Missouri (16) h Oklahoma State [hc] a Nebraska (5) 2-5 Big 8) ce Gibson a Florida (14) h Tulsa a Tampa h Memphis State a Kansas (19) h Owa State h Oklahoma (3) [hc] a Missouri (12) a Oklahoma State h Nebraska (10) a Colorado | | N 11 N 18 1979 (3-8/ Coach: Jim S 15 S 22 S 29 O 6 O 13 O 20 O 27 N 3 N 10 N 17 N 24 1980 (4-7/ Coach: Jim S 13 S 20 | h Colorado | | V V V V V V V V V V V V V V V V V V V |
| 0 8 h 0 15 a 0 22 a 0 29 h N 5 a N 12 h N 19 h 1967 (1-9/0- Coach: Vince S 23 a S 30 h 0 7 h 0 14 a 0 21 h 0 28 a N 11 a N 18 h N 25 a 1968 (4-6/2- Coach: Vince | Missouri Nebraska (6) Cincinnati Kansas Ihc] Oklahoma lowa State Oklahoma State 7 Big 8) Gibson Colorado State Virginia Tech Nebraska (7) lowa State Oklahoma [hc] Arkansas (at Little Rock, Ark.) Kansas Missouri Colorado (19) Oklahoma State | 0-27 10-21 14-28 3-3-3 6-37 13-30 6-21 17-7 3-15 14-16 0-17 7-46 7-28 16-17 6-28 6-40 14-49 | L L T L L L L L L | O 28 N 4 N 11 N 18 1973 (5-6/ Coach: Vin S 15 S 22 S 29 O 6 O 13 O 20 O 27 N 3 N 10 N 17 N 24 1974 (4-7/ Coach: Vin S 14 S 21 | a Oklahoma (8) | | N 11 N 18 1979 (3-8/ Coach: Jim S 15 S 22 S 29 O 6 O 13 O 20 O 27 N 3 N 10 N 17 N 24 1980 (4-7/ Coach: Jim S 13 S 20 S 27 O 4 | h Colorado h Kansas | | V V V V V V V V V V V V V V V V V V V |
| 0 8 h 0 15 a 0 22 a 0 29 h N 5 a N 12 h N 19 h 1967 (1-9/0 Coach: Vince S 23 a S 30 h 0 7 h 0 21 h 0 28 a N 41 a N 41 a N 41 a N 18 h N 25 a 1968 (4-6/2 Coach: Vince | Missouri Nebraska (6) Cincinnati Kansas (hc) Oklahoma Iowa State Oklahoma State 7 Big 8) Gibson Colorado State Virginia Tech Nebraska (7) Iowa State Oklahoma Ihc] Arkansas (at Little Rock, Ark.) Kansas Missouri Colorado (19) Oklahoma State | | L L T L L L L L L | 0 28 N 4 N 11 N 18 1973 (5-6/ Coach: Vin S 15 S 22 S 29 O 6 O 13 O 20 O 27 N 3 N 10 N 17 N 24 1974 (4-7/ Coach: Vin S 14 S 28 | a Oklahoma (8) h Missouri (16) h Oklahoma State [hc] a Nebraska (5) 2-5 Big 8) ce Gibson a Florida (14) h Tulsa a Tampa h Memphis State a Kansas (19) h Owa State h Oklahoma (3) [hc] a Missouri (12) a Oklahoma State h Nebraska (10) ce Gibson h Tulsa h Tulsa h Nebraska (10) ce Gibson h Tulsa h Wichita State h Pacific | | N 11 N 18 1979 (3-8/ Coach: Jim S 15 S 22 S 29 O 6 O 13 O 20 O 27 N 3 N 10 N 17 N 24 1980 (4-1/ Coach: Jim S 13 S 20 S 27 O 4 O 11 | h Colorado h Kansas | | VVVVVVVVVVVVVVVVVVVVVVVVVVVVVVVVVVVVVVV |
| 0 8 h 0 15 a 0 22 a 0 29 h N 5 a N 12 h N 19 h 1967 (1-9/0- Coach: Vince S 23 a S 30 h 0 7 h 0 14 a 0 21 h 0 28 a N 11 a N 18 h N 25 a 1968 (4-6/2- Coach: Vince | Missouri Nebraska (6) Cincinnati Kansas [hc] Oklahoma lowa State Oklahoma State 7 Big 8) Gibson Colorado State Virginia Tech Nebraska (7) lowa State Oklahoma Ihc] Arkansas (at Little Rock, Ark.) Kansas Missouri Colorado (19) Oklahoma State 5 Big 8) Gibson Colorado State # (20) Penn State (4) | | | O 28 N 4 N 11 N 18 1973 (5-6/ Coach: Vin S 15 S 22 O 6 O 13 O 20 O 27 N 3 N 10 N 17 N 24 1974 (4-7/ Coach: Vin S 14 S 21 S 28 O 5 | a Oklahoma (8) h Missouri (16) h Oklahoma State [hc] a Nebraska (5) 2-5 Big 8) ce Gibson a Florida (14) h Tulsa a Tampa h Memphis State a Kansas (19) h Oklahoma (3) [hc] a Missouri (12) a Oklahoma (3) [hc] a Colorado 1-6 Big 8) ce Gibson h Tulsa h Memphis State a Kansas (19) h Oklahoma (3) [hc] a Missouri (12) a Oklahoma (3) [hc] a Tulsa h Nebraska (10) a Colorado | | N 11 N 18 1979 (3-8/ Coach: Jim S 15 S 22 S 29 O 6 O 13 O 20 O 27 N 3 N 10 N 17 N 24 1980 (4-7/ Coach: Jim S 13 S 20 S 27 O 4 O 11 O 18 | h Colorado h Kansas | | VVVVVVVVVVVVVVVVVVVVVVVVVVVVVVVVVVVVVVV |
| 0 8 h 0 15 a 0 22 a 0 29 h N 12 h N 19 h 1967 (1-9/0- Coach: Vince S 23 a S 30 h 0 7 h 0 14 a N 11 a N 11 a N 11 a N 11 a N 18 h 1968 (4-6/2-1 Coach: Vince S 21 h S 28 a 0 5 a | Missouri Nebraska (6). Crincinnati. Kansas Ihcl. Oklahoma lowa State. Oklahoma State. Oklahoma State. 7 Big 8) Gibson Colorado State. Virginia Tech. Nebraska (7). lowa State. Oklahoma Ihcl. Arkansas (at Little Rock, Ark.) Kansas Missouri Colorado (19) Oklahoma State. 5 Big 8) Gibson Colorado State. | 0-27 10-21 14-28 3-3-3 6-37 13-30 6-21 17-7 3-15 14-16 0-17 7-26 16-17 6-28 6-40 14-49 | | O 28 N 4 N 11 N 18 1973 (5-6/ Coach: Vin S 15 S 22 S 29 O 6 O 13 O 20 O 27 N 3 N 10 N 17 N 24 1974 (4-7/ Coach: Vin S 14 S 21 S 28 O 5 O 12 | a Oklahoma (8) h Missouri (16) h Oklahoma State [hc] a Nebraska (5) 2-5 Big 8) ce Gibson a Florida (14) h Tulsa a Tampa h Memphis State a Kansas (19) h Iowa State h Oklahoma (3) [hc] a Missouri (12) a Oklahoma State h Nebraska (10) a Colorado 1-6 Big 8) ce Gibson h Tulsa H Wichita State h Wichita State h Pacific a Misssispipi State h Pacific a Misssispipi State h Kansas (19) | | N 11 N 18 1979 (3-8/ Coach: Jim S 15 S 22 S 29 O 6 O 13 O 20 O 27 N 3 N 10 N 17 N 24 1980 (4-7/ Coach: Jim S 13 S 20 S 27 O 4 O 11 O 18 | h Colorado h Kansas | 20-10 W 36-20 W 18-26 L 22-16 W 19-6 9 L 3-7 L 6-38 L 19-3 W 28-36 L 12-21 L 15-42 L 5-42 L 24-3 W 31-7 W 0-3 L 21-35 L | V V V V V V V V V V V V V V V V V V V |
| 0 8 h 0 15 a 0 22 a 0 29 h N 5 a N 12 h N 19 h 1967 (1-9/0- Coach: Vince S 23 a S 30 h 0 7 h 0 14 a 0 21 h 0 28 a N 11 a N 18 h N 25 a 1968 (4-6/2- Coach: Vince S 21 h S 28 a 0 5 a 0 12 h | Missouri Nebraska (6). Crincinnati. Kansas Ihc] Oklahoma Iowa State. Oklahoma State. Oklahoma State. Oklahoma State. Virginia Tech. Nebraska (7). Iowa State. Oklahoma Ihc] Arkansas (at Little Rock, Ark.) Kansas Missouri Colorado (19) Oklahoma State. | 0-27 10-21 14-28 3-3-3 6-37 13-30 6-21 17-7 3-15 14-16 0-17 7-46 7-28 16-17 6-28 6-40 14-49 | | O 28 N 4 N 11 N 18 1973 (5-6/ Coach: Vin S 15 S 22 S 29 O 6 O 13 O 20 O 27 N 3 N 10 N 17 N 24 1974 (4-7/ Coach: Vin S 21 S 28 O 5 O 12 O 19 | a Oklahoma (8) h Missouri (16) h Oklahoma State [hc] a Nebraska (5) 2-5 Big 8) ce Gibson a Florida (14) h Tulsa a Tampa h Memphis State a Kansas (19) h lowa State h Oklahoma (3) [hc] a Missouri (12) a Oklahoma State h Nebraska (10) a Colorado 11-6 Big 8) ce Gibson h Tulsa h Wichita State h Pacific a Mississippi State | | N 11 N 18 1979 (3-8/ Coach: Jim S 15 S 22 S 29 O 6 O 13 O 20 O 27 N 3 N 10 N 17 N 24 1980 (4-7/ Coach: Jim S 13 S 20 S 27 O 4 O 11 O 18 O 25 N 1 | h Colorado h Kansas 1-6 Big 8) Dickey a Auburn h Oregon State a Air Force h Tulsa h lowa State (hc) h Oklahoma (9) a Missouri a Kansas h Nebraska (2) a Oklahoma State a Colorado 1-6 Big 8) Dickey a LSU h South Dakota h Arkansas State a Tulsa a lowa State a Oklahoma (17) h Missouri (16) (hc) h Kansas (16) (hc) | | VVV |
| 0 8 h 0 15 a 0 22 a 0 29 h N 5 a N 12 h N 19 h 1967 (1-9/0-7 Coach: Vince S 23 a S 30 h 0 14 a 0 21 h 0 28 a N 11 a N 18 h N 11 a N 18 h N 25 a 1968 (4-6/2-3 Coach: Vince S 21 h S 28 a O 5 a O 12 h O 12 h O 19 a | Missouri Nebraska (6). Crincinnati. Kansas Ihc] Oklahoma Iowa State. Oklahoma State. Oklahoma State. Virginia Tech Nebraska (7). Iowa State. Oklahoma Ihc] Arkansas (at Little Rock, Ark.) Kansas. Missouri Colorado (19) Oklahoma State. | 0-27 10-21 14-28 3-3-3 6-37 13-30 6-21 17-7 3-15 14-16 0-17 7-46 7-28 6-28 6-40 14-49 21-0 9-25 9-25 34-19 14-23 | | O 28 N 4 N 11 N 18 1973 (5-6/ Coach: Vin S 15 S 22 S 29 O 6 O 13 O 20 O 27 N 3 N 10 N 17 N 24 1974 (4-7/ Coach: Vin S 14 S 28 O 5 O 12 O 19 O 26 | a Oklahoma (8) h Missouri (16) h Oklahoma State [hc] a Nebraska (5). 2-5 Big 8) ce Gibson a Florida (14) h Tulsa a Tampa h Memphis State a Kansas (19) h lowa State h Oklahoma (3) [hc] a Missouri (12) a Oklahoma State h Nebraska (10) a Colorado 11-6 Big 8) ce Gibson h Tulsa h Wichita State h Wichita State h Wichita State h Ransa (19) h Tulsa h Kansas (19) h Tulsa h Kansas (19) h Tulsa h Wichita State h Ransa (19) h State h Ransa (19) h Tulsa h Wichita State h Ransa (19) a lowa State | | N 11 N 18 1979 (3-8/ Coach: Jim S 15 S 22 S 29 O 6 O 13 O 20 O 27 N 3 N 10 N 17 N 24 1980 (4-7/ Coach: Jim S 13 S 20 S 27 O 4 O 11 O 18 O 25 N 1 N 8 | h Colorado h Kansas | | VVV |
| 0 8 h 0 15 a 0 22 a 0 29 h N 5 a N 12 h N 19 h 1967 (1-9/0-7 Coach: Vince S 23 a S 30 h 0 7 h 0 21 h 0 28 a N 4 a 0 21 h 0 28 a N 118 h N 18 h N 25 a 1968 (4-6/2-7 Coach: Vince S 21 h S 28 a 0 5 a 0 12 h S 28 a 0 12 h Coach: Vince S 21 h Coach: Vince S 22 h | Missouri Nebraska (6). Crincinnati Kansas (hc) Oklahoma Iowa State. Oklahoma State. Oklahoma State Virginia Tech Iowa State Oklahoma State Virginia Tech Oklahoma Ihcl Arkansas (at Little Rock, Ark.) Kansas Missouri Colorado (19) Oklahoma State. | | | O 28 N 4 N 11 N 18 1973 (5-6/ Coach: Vin S 15 S 22 O 6 O 13 O 20 O 27 N 3 N 10 N 17 N 24 1974 (4-7/ Coach: Vin S 14 S 21 S 28 O 5 O 12 O 12 O 12 O 26 N 2 | a Oklahoma (8) h Missouri (16) h Oklahoma State [hc] a Nebraska (5) 2-5 Big 8) ce Gibson a Florida (14) h Tulsa a Florida (14) h Memphis State a Kansas (19) h Iowa State h Oklahoma (3) [hc] a Missouri (12) a Oklahoma State h Nebraska (10) ce Gibson h Tulsa Tulsa Italia Missississipi State h Wichita State h Pacific a Mississippi State h Kansas (19) h Wichita State h Pacific a Mississippi State h Kansas (19) a lowa State h Walahoma (19) a lowa State h Walahoma (19) a lowa State h Kansas (19) a lowa State a Oklahoma (2) h Missouri | | N 11 N 18 1979 (3-8/Coach: Jim S 15 S 22 S 29 O 6 O 13 O 20 O 27 N 3 N 10 N 17 N 24 1980 (4-7/Coach: Jim S 13 S 20 S 27 O 4 O 11 O 18 O 25 N 1 N 8 N 15 | h Colorado h Kansas | | V V V V V V V V V V V V V V V V V V V |
| 0 8 h 0 15 a 0 22 a 0 29 h N 5 a N 12 h N 19 h 1967 (1-9/0-7 Coach: Vince S 23 a S 30 h 0 7 h 0 21 h 0 21 h 0 28 a N 4 a N 11 a h N 18 h N 25 a 1968 (4-6/2-7 Coach: Vince S 28 a 0 5 a 0 12 h 0 19 h | Missouri Nebraska (6). Crincinnati. Kansas Ihcl Oklahoma lowa State Oklahoma State. 7 Big 8) Gibson Colorado State Virginia Tech Nebraska (7). lowa State. Oklahoma Incl Arkansas (at Little Rock, Ark.) Kansas Missouri Colorado (19) Oklahoma State. 5 Big 8) Gibson Colorado State (20) Penn State (4) Virginia Tech lowa State. Oklahoma State. Missouri Colorado State | 0-27 10-21 14-28 3-3-3 6-37 13-30 6-21 17-7 3-15 14-16 0-17 7-46 6-28 6-40 14-49 21-0 9-25 34-19 14-23 14-37 20-56 20-35 | | O 28 N 4 N 11 N 18 1973 (5-6/ Coach: Vin S 15 S 22 O 6 O 13 O 20 O 27 N 3 N 10 N 17 N 24 1974 (4-7/ Coach: Vin S 14 S 21 S 28 O 5 O 12 O 19 O 26 N 2 N 9 | a Oklahoma (8) h Missouri (16) h Oklahoma State [hc] a Nebraska (5) 2-5 Big 8) ce Gibson a Florida (14). h Tulsa a Tampa h Memphis State a Kansas (19) h Iowa State h Oklahoma (3) [hc] a Missouri (12) a Colorado 1-6 Big 8) ce Gibson h Tulsa a Mississippi State h Webraska (10) a Colorado 1-6 Big 8) ce Gibson h Tulsa h Wichita State h Pacific a Misssissippi State h Kansas (19) a lowa State h Wichita State h Missouri h Missouri h Missouri h Missouri h Missouri | | N 11 N 18 1979 (3-8/ Coach: Jim S 15 S 22 S 29 O 6 6 O 13 O 20 O 27 N 3 N 10 N 17 N 24 1980 (4-7/ Coach: Jim S 13 S 20 S 27 O 4 O 11 O 18 O 25 N 1 N 8 N 15 N 22 | h Colorado h Kansas 1-6 Big 8) Dickey a Auburn h Oregon State a Air Force h Iulsa h Iowa State Ihc] h Owa State Ihc] h Nebraska (2) a Missouri a Kansas h Nebraska (2) a Oklahoma State a Colorado 1-6 Big 8) Dickey a LSU h South Dakota h Arkansas State a Iulsa a Iulsa a Iulsa a Iulsa a Oklahoma (17) h Missouri (16) Ihc] h Kansas (forfeit) | | V V V V V V V V V V V V V V V V V V V |
| 0 8 h 0 15 a 0 22 a 0 29 h N 5 a N 12 h N 19 h 1967 (1-9/0- Coach: Vince S 23 a S 30 h 0 7 h 0 14 a 0 21 h 0 28 a N 11 a N 18 h N 25 a 1968 (4-6/2-1 Coach: Vince S 21 h S 28 a O 12 h O 19 a O 19 a N 9 a | Missouri Nebraska (6). Crincinnati. Kansas Ihc] Oklahoma Iowa State. Oklahoma State. Oklahoma State. Virginia Tech. Nebraska (7). Iowa State. Oklahoma Ihc] Arkansas (at Little Rock, Ark.) Kansas Missouri Colorado (19) Oklahoma State. Colorado (29) Oklahoma State. Colorado (19) Oklahoma State. Colorado (19) Oklahoma State. Colorado State # (20) Penn State (4) Virginia Tech. Iowa State. Colorado Missouri If (1) Oklahoma State. Colorado Missouri Italia India Indi | 0-27 10-21 14-28 3-3-3 6-37 13-30 6-21 17-7 3-15 14-16 0-17 7-46 6-28 6-40 14-49 21-0 21-0 34-19 14-23 14-37 20-56 20-35 12-0 | | O 28 N 4 N 11 N 18 1973 (5-6) Coach: Vin S 15 S 22 S 29 O 6 O 13 O 20 O 27 N 3 N 10 N 17 N 24 1974 (4-7) Coach: Vin S 21 S 28 O 5 C 20 O 12 O 19 O 26 N 2 N 9 N 16 | a Oklahoma (8) h Missouri (16) h Oklahoma State [hc] a Nebraska (5) 2-5 Big 8) ce Gibson a Florida (14). h Tulsa a Tampa h Memphis State a Kansas (19) h lowa State h Oklahoma (3) [hc] a Missouri (12) a Oklahoma State h Nebraska (10) a Colorado 1-6 Big 8) ce Gibson h Tulsa h Wichita State h Racific a Mississippi State h Racific a Mississippi State h Racific a Mississippi State h Ransas (19) a lowa State h Racific a Mississippi State h Ransas (19) a lowa State h Ransas (19) a lowa State h Ransas (19) a lowa State h Kansas (19) a lowa State a Oklahoma (2) h Missouri h Oklahoma (2) h Oklahoma State (17) [hc] a Nebraska (6) | | N 11 N 18 1979 (3-8/ Coach: Jim S 15 S 22 S 29 O 6 6 O 13 O 20 O 27 N 3 N 10 N 17 N 24 1980 (4-7/ Coach: Jim S 13 S 20 S 27 O 4 O 11 O 18 O 25 N 1 N 8 N 15 N 22 | h Colorado h Kansas | | V V V V V V V V V V V V V V V V V V V |
| 0 8 h 0 15 a 0 22 a 0 29 h N 5 a N 12 h N 19 h 1967 (1-9/0- Coach: Vince S 23 a S 30 h 0 29 h 0 14 a 0 21 h 0 28 a N 11 a N 18 h N 25 a 1968 (4-6/2-1 Coach: Vince S 21 h S 28 a 0 5 a 1968 (4-6/2-1 Coach: Vince S 21 h N 25 a 1968 (4-6/2-1 Coach: Vince S 21 h N 25 a 1968 (4-6/2-1 Coach: Vince S 21 h N 25 a 1968 (4-6/2-1 Coach: Vince S 21 h S 28 a O 5 a O 12 h O 19 a O 26 h N 2 a N 9 a N 16 h | Missouri Nebraska (6). Crincinnati Kansas (hc) Oklahoma Lowa State. Oklahoma State. Oklahoma State. Virginia Tech Nebraska (7). Lowa State. Oklahoma Incl Arkansas (at Little Rock, Ark.) Kansas Missouri Colorado (19) Oklahoma State. Kansas | 0-27 10-21 14-28 3-3-3 6-37 13-30 6-21 17-7 3-15 14-16 0-17 7-46 7-28 6-40 14-49 21-0 9-25 34-19 14-23 14-37 20-56 20-35 12-0 29-38 | | O 28 N 4 N 11 N 18 1973 (5-6) Coach: Vin S 15 S 22 S 29 O 6 O 13 O 20 O 27 N 3 N 10 N 17 N 24 1974 (4-7) Coach: Vin S 21 S 28 O 5 O 12 O 19 O 26 N 2 N 9 N 16 | a Oklahoma (8) h Missouri (16) h Oklahoma State [hc] a Nebraska (5) 2-5 Big 8) ce Gibson a Florida (14). h Tulsa a Tampa h Memphis State a Kansas (19) h Iowa State h Oklahoma (3) [hc] a Missouri (12) a Colorado 1-6 Big 8) ce Gibson h Tulsa a Mississippi State h Webraska (10) a Colorado 1-6 Big 8) ce Gibson h Tulsa h Wichita State h Pacific a Misssissippi State h Kansas (19) a lowa State h Wichita State h Missouri h Missouri h Missouri h Missouri h Missouri | | N 11 N 18 1979 (3-8/ Coach: Jim S 15 S 22 S 29 O 6 6 O 13 O 20 O 27 N 3 N 10 N 17 N 24 1980 (4-7/ Coach: Jim S 13 S 20 S 27 O 4 O 11 O 18 O 25 N 1 N 8 N 15 N 22 | h Colorado h Kansas 1-6 Big 8) Dickey a Auburn h Oregon State a Air Force h Iulsa h Iowa State Ihc] h Owa State Ihc] h Nebraska (2) a Missouri a Kansas h Nebraska (2) a Oklahoma State a Colorado 1-6 Big 8) Dickey a LSU h South Dakota h Arkansas State a Iulsa a Iulsa a Iulsa a Iulsa a Oklahoma (17) h Missouri (16) Ihc] h Kansas (forfeit) | | V V V V V V V V V V V V V V V V V V V |
| 0 8 h 0 15 a 0 22 a 0 29 a N 5 a N 12 h N 19 h 1967 (1-9/0 Coach: Vince S 23 a S 30 h 0 7 h 0 28 a N 4 a N 21 h N 11 a N 18 h N 25 a 1968 (4-6/2 Coach: Vince S 21 h 0 28 a N 4 a N 11 a N 18 h N 25 a 1968 (4-6/2 Coach: Vince S 21 h 0 28 a N 4 a N 11 a N 18 h N 25 a | Missouri Nebraska (6). Crincinnati Kansas (hc) Oklahoma Iowa State Oklahoma State Oklahoma State Virginia Tech Nebraska (7) Iowa State Oklahoma Inc) Arkansas (at Little Rock, Ark.) Kansas Missouri Colorado State Useria (19) Oklahoma State (20) Penn State (4) Virginia Tech Iowa State Colorado (19) Oklahoma State Colorado State (20) Penn State (4) Virginia Tech Iowa State Colorado Missouri (14) Oklahoma Nebraska Kansas (7) Ihcl Oklahoma State | 0-27 10-21 14-28 3-3-3 6-37 13-30 6-21 17-7 3-15 14-16 0-17 7-46 7-28 6-40 14-49 21-0 9-25 34-19 14-23 14-37 20-56 20-35 12-0 29-38 | | 0 28 N 4 N 11 N 18 1973 (5-6/ Coach: Vini S 15 S 22 S 29 O 6 O 13 O 20 O 27 N 3 N 10 N 17 N 24 1974 (4-7/ Coach: Vini S 14 S 21 S 28 O 5 O 12 O 19 O 26 N 2 N 9 N 16 N 23 | a Oklahoma (8) h Missouri (16) h Oklahoma State [hc] a Nebraska (5). 2-5 Big 8) ce Gibson a Florida (14) h Tulsa a Tampa h Memphis State a Kansas (19) h Iowa State h Oklahoma (3) [hc] a Missouri (12) a Oklahoma State h Nebraska (10) a Colorado 1-6 Big 8) ce Gibson h Tulsa h Wichita State h Sississippi State h Ransas (19) a Oklahoma (2) h Missouri h Missouri h Oklahoma (2) h Missouri h Oklahoma (2) h Missouri h Oklahoma (2) h Missouri h Oklahoma State | | N 11 N 18 1979 (3-8/ Coach: Jim S 15 S 22 S 29 O 6 6 O 13 O 20 O 27 N 3 N 10 N 17 N 24 1980 (4-7/ Coach: Jim S 13 S 20 S 27 O 4 O 11 O 18 O 25 N 1 N 8 N 15 N 22 | h Colorado h Kansas 1-6 Big 8) Dickey a Auburn h Oregon State a Air Force h Tulsa h lowa State (hc) h Oklahoma (9) a Missouri a Kansas h Nebraska (2) a Oklahoma State a Colorado 1-6 Big 8) Dickey a LSU h South Dakota h Arkansas State a Tulsa a lowa State a Oklahoma (17) h Missouri (16) (hc) h Kansas (forfeit) @ a Nebraska (5) h Oklahoma State h Arkansas State a Iulsa a lowa State a Nebraska (5) h Missouri (16) (hc) h Kansas (forfeit) @ a Nebraska (5) h Oklahoma State h Colorado | | V V V V V V V V V V V V V V V V V V V |
| 0 8 h 0 15 a 0 22 a 0 29 a N 5 a N 12 h N 19 h 1967 (1-9/0 Coach: Vince S 23 a S 30 h 0 7 h 0 28 a N 4 a N 21 h N 11 a N 18 h N 25 a 1968 (4-6/2 Coach: Vince S 21 h 0 28 a N 4 a N 11 a N 18 h N 25 a 1968 (4-6/2 Coach: Vince S 21 h 0 28 a N 4 a N 11 a N 18 h N 25 a | Missouri Nebraska (6). Crincinnati Kansas (hc) Oklahoma Lowa State. Oklahoma State. Oklahoma State. Virginia Tech Nebraska (7). Lowa State. Oklahoma Incl Arkansas (at Little Rock, Ark.) Kansas Missouri Colorado (19) Oklahoma State. Kansas | 0-27 10-21 14-28 3-3-3 6-37 13-30 6-21 17-7 3-15 14-16 0-17 7-46 7-28 6-40 14-49 21-0 9-25 34-19 14-23 14-37 20-56 20-35 12-0 29-38 | | O 28 N 4 N 11 N 18 1973 (5-6/ Coach: Vin S 15 S 22 O 6 O 13 O 20 O 27 N 3 N 10 N 17 N 24 1974 (4-7/ Coach: Vin S 14 S 21 S 28 O 5 O 12 O 19 O 26 N 2 N 9 N 16 N 23 | a Oklahoma (8) h Missouri (16) h Oklahoma State [hc] a Nebraska (5) 2-5 Big 8) ce Gibson a Florida (14) h Tulsa a Tampa h Memphis State a Kansas (19) h Oklahoma (3) [hc] a Missouri (12) a Oklahoma (3) [hc] a Missouri (12) a Oklahoma State h Nebraska (10) ce Gibson h Tulsa h Wichita State h Pacific a Mississippi State h Ransas (19) h Wichita State h Pacific a Mississippi State h Ransas (19) h Wichita State h Pacific a Mississippi State h Ransas (19) a Oklahoma (2) h Missouri h Oklahoma (2) h Missouri h Oklahoma State (17) [hc] a Nebraska (6) h Colorado | | N 11 N 18 1979 (3-8/ Coach: Jim S 15 S 22 S 29 O 6 O 13 O 20 O 27 N 3 N 10 N 17 N 24 1980 (4-7/ Coach: Jim S 13 S 20 S 27 O 4 O 11 O 18 O 25 N 1 N 8 N 15 N 22 | h Colorado h Kansas | | VVV |
| 0 8 h 0 15 a 0 22 a 0 29 h N 5 a N 12 h N 19 h 1967 (1-9/0- Coach: Vince S 23 a S 30 h 0 14 a 0 21 h 0 28 a N 11 a N 18 h N 25 a 1968 (4-6/2- Coach: Vince S 21 h 0 12 h 0 19 a 0 12 h 0 19 a 0 12 h 0 19 a 0 10 19 a N 10 19 a | Missouri Nebraska (6). Crincinnati. Kansas Ihcl Oklahoma Iowa State Oklahoma State. Oklahoma State. 7 Big 8) Gibson Colorado State Virginia Tech Nebraska (7). Iowa State. Oklahoma Ihcl Arkansas (at Little Rock, Ark.) Kansas Missouri Colorado (19) Oklahoma State. 20) Penn State (4) Virginia Tech Iowa State. Colorado Missouri (14) Oklahoma State. Colorado Missouri (14) Oklahoma Nebraska Missouri (14) Oklahoma State. | 0-27 10-21 14-28 3-3-3 6-37 13-30 6-21 17-7 3-15 14-16 0-17 7-46 7-28 6-40 14-49 21-0 9-25 34-19 14-23 14-37 20-56 20-35 12-0 29-38 | | O 28 N 4 N 11 N 18 1973 (5-6/ Coach: Vin S 15 S 22 S 29 O 6 O 13 O 20 O 27 N 3 N 10 N 17 N 24 1974 (4-7/ Coach: Vin S 21 S 28 O 5 O 12 O 19 O 26 N 2 N 9 N 16 N 23 1975 (3-8/ Coach: Elli: | a Oklahoma (8) h Missouri (16) h Oklahoma State [hc] a Nebraska (5) 2-5 Big 8) ce Gibson a Florida (14) h Tulsa a Tampa h Memphis State a Kansas (19) h Iowa State h Oklahoma (3) [hc] a Missouri (12) a Colorado 1-6 Big 8) ce Gibson h Tulsa a Missippi State h Nebraska (10) a Colorado 1-6 Big 8) ce Gibson h Tulsa h Wichita State h Pacific a Mississippi State h Kansas (19) a lowa State h Pacific a Mississippi State h Kansas (19) a lowa State h Pacific a Mississippi State h Kansas (19) a lowa State h Kansas (19) b Rainsberger | | N 11 N 18 1979 (3-8/ Coach: Jim S 15 S 22 S 29 O 6 O 13 O 20 O 27 N 3 N 10 N 17 N 24 1980 (4-7/ Coach: Jim S 13 S 20 S 27 O 4 O 11 O 18 O 25 N 1 N 8 N 15 N 22 | h Colorado h Kansas | 20-10 W 36-20 W 18-26 L 22-16 W 19-6 W 19-6 W 19-6 S 6-9 L 19-3 W 28-36 L 19-3 W 28-36 L 12-21 L 15-42 L 15-42 L 24-3 W 31-7 W | V V V V V V V V V V V V V V V V V V V |
| 0 8 h 0 15 a 0 22 a 0 29 h N 5 a N 12 h N 19 h 1967 (1-9/0-Coach: Vince S 23 a S 30 h 0 14 a 0 21 h 0 28 a N 11 a N 18 h N 25 a 1968 (4-6/2-1 Coach: Vince S 21 h 0 28 a N 11 a N 18 h N 25 a 1968 (4-6/2-1 Coach: Vince S 21 h S 28 a 0 12 h 0 19 a 0 12 h 0 19 a 0 26 h N 2 a N 9 a N 16 h N 9 a N 16 h N 23 h #First Gam. | Missouri Nebraska (6). Crincinnati Kansas (hc] Oklahoma Lowa State. Oklahoma State. Oklahoma State. Oklahoma State. Oklahoma State. Virginia Tech Nebraska (7). Lowa State. Oklahoma Incl Arkansas (at Little Rock, Ark.) Kansas Colorado (19) Oklahoma State. Colorado (19) Oklahoma State. Colorado State # (20) Penn State (4) Virginia Tech Lowa State. Colorado Missouri Colorado (19) Oklahoma State. Colorado Missouri (14) Oklahoma State. Colorado Missouri (14) Oklahoma State. Colorado Missouri (14) Oklahoma State. Colorado Missouri (14) Oklahoma State. Colorado Missouri (15) Oklahoma State. Colorado Missouri (16) Oklahoma State. Colorado | 0-27 10-21 14-28 3-3-3 6-37 13-30 6-21 17-7 3-15 14-16 0-17 7-46 7-28 6-40 14-49 21-0 9-25 34-19 14-23 14-37 20-56 20-35 12-0 29-38 | | O 28 N 4 N 11 N 18 1973 (5-6/ Coach: Vin S 15 S 22 S 29 O 6 O 10 O 27 N 3 N 10 N 17 N 24 1974 (4-7/ Coach: Vin S 21 S 28 O 5 O 12 S 24 S 21 S 28 O 5 O 12 S 28 O 12 S 28 O 5 O 12 S 28 | a Oklahoma (8) h Missouri (16) h Oklahoma State [hc] a Nebraska (5). 2-5 Big 8) ce Gibson a Florida (14) h Tulsa a Tampa h Memphis State a Kansas (19) h lowa State h Oklahoma (3) [hc] a Missouri (12) a Oklahoma State h Nebraska (10) a Colorado (1-6 Big 8) ce Gibson h Tulsa h Wichita State h Pacific a Mississippi State h Ransas (19) a Oklahoma State h Nebraska (10) a Colorado (1-6 Big 8) ce Gibson h Tulsa h Wichita State h Pacific a Mississippi State h Ransas (19) a lowa State a Oklahoma (2) h Missouri h Colahoma State (17) [hc] a Nebraska (6) h Colorado (0-7 Big 8) s Rainsberger a Tulsa | | N 11 N 18 1979 (3-8/ Coach: Jim S 15 S 22 S 29 O 6 O 13 O 20 O 27 N 3 N 10 N 17 N 24 1980 (4-7/ Coach: Jim S 13 S 20 S 27 O 4 O 11 O 18 O 25 N 1 N 8 N 15 N 22 | h Colorado h Kansas 1-6 Big 8) Dickey a Auburn h Oregon State a Air Force h Tulsa h lowa State (Inc) h Oklahoma (9) a Missouri a Kansas h Nebraska (2) a Oklahoma State a Colorado 1-6 Big 8) Dickey a LSU h South Dakota h Arkansas State a Iulsa a lowa State a Nebraska (17) h Missouri (16) (Inc) h Kansas (forfeit) @ a Nebraska (5) h Oklahoma State b Nebraska (5) h Oklahoma State c Iulsa a lowa State c Iulsa a lowa State c Iulsa b Nebraska (5) c Nebras | | V V |
| 0 8 h 0 15 a 0 22 a 0 29 h N 5 a N 12 h N 19 h 1967 (1-9/0 Coach: Vince S 23 a S 30 h 0 14 a 0 21 h 0 28 a N 11 a N 18 h N 25 a 1968 (4-6/2-3 Coach: Vince S 21 h S 28 a 0 5 a 0 12 h O 12 h O 19 a O 19 a N 2 a N 2 a N 2 a N 9 a N 16 h N 2 a N 16 h N 23 h # First Game | Missouri Nebraska (6). Crincinnati Kansas (hc) Oklahoma Iowa State Oklahoma State Oklahoma State Virginia Tech Nebraska (7) Iowa State Oklahoma Ihc) Arkansas (at Little Rock, Ark.) Kansas Missouri Colorado (19) Oklahoma State Colorado State (20) Penn State (4) Virginia Tech Iowa State Oklahoma (19) Oklahoma State Colorado (19) Oklahoma State Colorado (19) Oklahoma State (20) Penn State (4) Virginia Tech Iowa State Colorado Missouri Iowa State Colorado Missouri Iowa State Colorado Missouri (14) Oklahoma Nebraska Kensas (7) Ihcl Oklahoma State e at KSU Stadium 4 Big 8) Gibson | 0-27 10-21 14-28 3-3-3 6-37 13-30 6-21 17-7 3-15 14-16 0-17 7-46 7-28 6-28 6-40 14-49 21-0 9-25 34-19 14-23 14-37 20-56 20-35 12-0 29-38 21-14 | | O 28 N 4 N 11 N 18 1973 (5-6/ Coach: Vini S 15 S 22 S 29 O 6 O 13 O 20 O 27 N 3 N 10 N 17 N 24 1974 (4-7/ Coach: Vini S 14 S 21 S 28 O 5 O 19 O 26 N 2 N 9 N 16 N 23 1975 (3-8/ Coach: Elli: S 13 S 20 | a Oklahoma (8) h Missouri (16) h Oklahoma State [hc] a Nebraska (5). 2-5 Big 8) ce Gibson a Florida (14) h Tulsa a Tampa h Memphis State a Kansas (19) h lowa State h Oklahoma (3) [hc] a Missouri (12) a Oklahoma State h Nebraska (10) ce Gibson h Tulsa h Wichita State a Kansas (19) h Nebraska (10) a Oklahoma State h Nebraska (10) a Colorado 71-6 Big 8) ce Gibson h Tulsa h Wichita State h Pacific a Mississippi State h Kansas (19) a lowa State h Kansas (19) a lowa State h Wichita State h Pacific a Mississippi State h Kansas (19) a lowa State a Oklahoma State (17) [hc] a Nebraska (6) h Colorado 70-7 Big 8) s Rainsberger a Tulsa h Wichita State | | N 11 N 18 1979 (3-8/ Coach: Jim S 15 S 22 S 29 O 6 O 13 O 20 O 27 N 3 N 10 N 17 N 24 1980 (4-7/ Coach: Jim S 13 S 20 S 27 O 4 O 11 O 18 O 25 N 1 N 8 N 15 N 22 | h Colorado h Kansas | | V V |
| 0 8 h 0 15 a 0 22 a 0 29 h N 5 a N 12 h N 19 h 1967 (1-9/0 Coach: Vince S 23 a S 30 h 0 7 h 0 21 h 0 28 a N 4 a 0 21 h 0 28 a N 4 a N 18 h N 25 a 1968 (4-6/2 Coach: Vince S 21 in h S 28 a 0 12 | Missouri Nebraska (6). Crincinnati Kansas (bc) Oklahoma Iowa State. Oklahoma State. Oklahoma State Virginia Tech Nebraska (7). Iowa State. Oklahoma Incl Arkansas (at Little Rock, Ark.) Kansas (at Little Rock, Ark.) Kansas Missouri Colorado (19) Oklahoma State. Olorado (19) Oklahoma State. Olorado (19) Oklahoma State. Oklahoma State. Oklahoma State. Oklahoma State. Oklahoma Nebraska Kansas (7) Incl. Oklahoma State. | | | O 28 N 4 N 11 N 18 1973 (5-6/ Coach: Vini S 15 S 22 S 29 O 6 O 13 O 20 O 27 N 3 N 10 N 17 N 24 1974 (4-7/ Coach: Vini S 14 S 21 O 20 O 26 N 2 N 9 N 16 N 23 1975 (3-8/ Coach: Elli: S 13 S 20 S 20 S 27 | a Oklahoma (8) h Missouri (16) h Oklahoma State [hc] a Nebraska (5). 2-5 Big 8) ce Gibson a Florida (14) h Tulsa a Tampa h Memphis State a Kansas (19) h Iowa State h Oklahoma (3) [hc] a Missouri (12) a Oklahoma State h Nebraska (10) a Colorado 1-6 Big 8) ce Gibson h Tulsa h Wichita State h Sansas (19) h Julsa h Wichita State h Ransas (19) h Ushahoma (2) h Missouri h Oklahoma (2) h Missouri h Oklahoma (2) h Missouri h Oklahoma State (17) [hc] a Nebraska (6) h Colorado 0-7 Big 8) s Rainsberger a Tulsa h Wichita State h Colorado 0-7 Big 8) s Rainsberger a Tulsa h Wichita State h Lusa h Lusa h Lusa h Wichita State a Wake Forest | | N 11 N 18 1979 (3-8/ Coach: Jim S 15 S 22 S 29 O 6 O 13 O 20 O 27 N 3 N 10 N 17 N 24 1980 (4-1/ Coach: Jim S 13 S 20 S 27 O 4 O 11 O 18 O 25 N 1 N 8 N 15 N 22 | h Colorado h Kansas | | V V |
| 0 8 h 0 15 a 0 22 a 0 29 h N 5 a N 12 h N 19 h 1967 (1-9/0- Coach: Vince S 23 a S 30 h O 7 h O 14 a O 21 h O 28 a N 11 a N 18 h N 25 a 1968 (4-6/2- Coach: Vince S 21 h O 12 h O 12 h O 19 a O 12 h O 19 a O 12 h O 19 a O 10 h First Gam 1969 (5-5/3- Coach: Vince S 27 a S 20 a | Missouri Nebraska (6). Crincinnati Kansas Ihcl. Oklahoma lowa State. Oklahoma State 7 Big 8) Gibson Colorado State Virginia Tech Nebraska (7) lowa State Oklahoma Ihcl Arkansas (at Little Rock, Ark.) Kansas Missouri Colorado (19) Oklahoma State 5 Big 8) Gibson Colorado State # (20) Penn State (4) Virginia Tech lowa State Colorado Oklahoma State Colorado Missouri (14) Oklahoma Nebraska Missouri (14) Oklahoma Nebraska Kansas (7) Ihcl Oklahoma State e at KSU Stadium 4 Big 8) Gibson Baylor Arizona | 0-27 10-21 14-28 3-3-3 6-37 13-30 6-21 17-7 3-15 14-16 0-17 7-26 6-28 16-17 6-28 6-40 14-49 21-0 9-25 34-19 14-23 14-37 14-37 12-36 20-35 20-35 21-14 | | O 28 N 4 N 11 N 18 1973 (5-6/ Coach: Vini S 15 S 22 S 29 O 6 O 13 O 20 O 27 N 3 N 10 O 20 O 27 N 3 N 10 O 20 O 27 N 24 1974 (4-7/ Coach: Vini S 21 S 28 O 5 O 12 O 19 O 26 N 2 O 19 O 26 N 2 O 19 O 26 N 2 O 19 O 26 S 14 S 21 S 28 O 5 S 27 Coach: Elli S 13 S 20 S 27 O 4 | a Oklahoma (8) h Missouri (16) h Oklahoma State [hc] a Nebraska (5) 2-5 Big 8) ce Gibson a Florida (14) h Tulsa a Tampa h Memphis State a Kansas (19) h Iowa State h Oklahoma (3) [hc] a Missouri (12) a Colorado 1-6 Big 8) ce Gibson h Tulsa a Nebraska (10) a Colorado 1-6 Big 8) ce Gibson h Tulsa h Wichita State h Ransas (19) h Iowa State h Nebraska (10) a Colorado 1-7 Big 8) ce Gibson h Tulsa h Wichita State h Pacific a Mississippi State kansas (19) a Iowa State h Pacific a Mississippi State h Ransas (19) a Iowa State h Pacific a Mississippi State h Ransas (19) a Iowa State h Pacific a Mississippi State h Ransas (19) a Iowa State h Ransas (19) a Iowa State h Ransas (19) a Iowa State h Missouri h Oklahoma State (17) [hc] a Nebraska (6) h Colorado 10-7 Big 8) s Rainsberger a Tulsa h Wichita State a Wake Forest h Texas A&M (6) | | N 11 N 18 1979 (3-8/ Coach: Jim S 15 S 22 S 29 O 6 O 13 O 20 O 27 N 3 N 10 N 17 N 24 1980 (4-1/ Coach: Jim S 13 S 20 S 27 O 4 O 11 O 18 O 25 N 1 N 8 N 15 N 22 | h Colorado h Kansas 1-6 Big 8) Dickey a Auburn h Oregon State a Air Force h Tulsa h lowa State Inc h Oklahoma (9) a Missouri a Kansas h Nebraska (2) a Oklahoma State a Colorado 1-6 Big 8) Dickey a LSU h South Dakota h Arkansas State a Tulsa a lowa State a Oklahoma (17) h Missouri (16) Inc h Kansas (5) h Oklahoma State a Iulsa a lowa State a Tulsa a lowa State b Arkansas State a Tulsa a lowa State b Colorado b Iater awarded 1-0 victory by forfeit 1-6 Big 8) Dickey b South Dakota a Washington (15) h Drake a Washington (15) h Drake a Tulsa a Missouri (13) | | V V |
| 0 8 h 0 15 a 0 22 a 0 29 h N 5 a N 12 h N 19 h 1967 (1-9/0- Coach: Vince S 23 a S 30 h 0 7 h 0 14 a 0 21 h 0 28 a N 11 a N 18 h N 25 a 1968 (4-6/2- Coach: Vince S 21 h 0 19 a 0 12 h 0 19 a 0 12 h 0 19 a N 16 h N 23 h # First Gam. 1969 (5-5/3- Coach: Vince S 20 a S 20 a S 27 a O 4 h | Missouri Nebraska (6) Crincinnati Kansas Itc] Oklahoma Iowa State Oklahoma State Oklahoma State Virginia Tech Nebraska (7) Iowa State Oklahoma Itc] Arkansas (at Little Rock, Ark.) Kansas Missouri Colorado (19) Oklahoma State (20) Penn State (4) Virginia Tech Iowa State Oklahoma Incl Arkansas (4) Colorado (19) Oklahoma State (20) Penn State (4) Virginia Tech Iowa State (20) Penn State (4) Virginia Tech Iowa State (20) Penn State (4) Virginia Tech Iowa State Colorado Missouri (14) Oklahoma Nebraska Kansas (7) Ihcl Oklahoma State e at KSU Stadium 4 Big 8) Gibson Baylor Arizona Penn State (2) | 0-27 10-21 14-28 3-3-3 6-37 13-30 6-21 17-7 3-15 14-16 0-17 7-46 6-28 6-40 14-49 21-0 21-0 3-29-38 21-14 48-15 42-27 14-17 | - L L L L L L L L L L L L L L L L L L L | O 28 N 4 N 11 N 18 1973 (5-6) Coach: Vin S 15 S 22 S 29 O 6 O 12 O 27 N 3 N 10 N 17 N 24 1974 (4-7) Coach: Vin S 21 S 28 O 5 Coach: Vin S 21 S 28 O 5 O 12 O 19 O 26 N 2 N 9 N 16 N 23 1975 (3-8) Coach: Ellit S 13 S 20 S 27 O 4 O 11 | a Oklahoma (8) h Missouri (16) h Oklahoma State [hc] a Nebraska (5) 2-5 Big 8) ce Gibson a Florida (14) h Tulsa a Tampa h Memphis State a Kansas (19) h lowa State h Oklahoma (3) [hc] a Missouri (12) a Oklahoma State h Nebraska (10) a Colorado 11-6 Big 8) ce Gibson h Tulsa h Wichita State h Pacific a Missouri (12) a Oklahoma State (10) a Colorado 10-6 Big 8) ce Gibson h Tulsa h Wichita State h Pacific a Missouri (12) a Oklahoma State (10) a Colorado 10-7 Big 8) s Rainsberger a Tulsa h Wichita State a Oklahoma (2) h Missouri h Oklahoma State (17) [hc] a Nebraska (6) h Colorado 10-7 Big 8) s Rainsberger a Tulsa h Wichita State h Wichita State h Oklahoma State (17) [hc] a Nebraska (6) h Colorado 10-7 Big 8) s Rainsberger a Tulsa h Wichita State | | N 11 N 18 1979 (3-8/ Coach: Jim S 15 S 22 S 29 O 6 O 13 O 20 O 27 N 3 N 10 N 17 N 24 1980 (4-7/ Coach: Jim S 13 S 20 O 4 O 11 O 18 O 25 N 1 N 8 N 15 N 22 | h Colorado h Kansas 1-6 Big 8) Dickey a Auburn h Oregon State a Air Force h Tulsa h lowa State (hc) h Oklahoma (9) a Missouri a Kansas h Nebraska (2) a Oklahoma State a Colorado 1-6 Big 8) Dickey a LSU h South Dakota h Arkansas State a Tulsa a lowa State a Tulsa b Nebraska (5) h Oklahoma State a Tulsa c Oklahoma Clar b Arkansas (orfeit) c Oklahoma State a Tulsa a lowa State b Nebraska (5) h Oklahoma State c Oklahoma Clar b Kansas (forfeit) c Nebraska (5) b Oklahoma State b Colorado c Later awarded 1-0 victory by forfeit 1-6 Big 8) Dickey h South Dakota a Washington (15) b Drake a Tulsa a Missouri (15) h Drake a Tulsa a Missouri (13) h Nebraska (19) | | V V V V V V V V V V V V V V V V V V V |
| 0 8 h 0 15 a 0 22 a 0 29 h N 5 a N 12 h N 19 h 1967 (1-9/0- Coach: Vince S 23 a S 30 h O 7 h O 14 a O 21 h O 28 a N 11 a N 18 h N 25 a 1968 (4-6/2- Coach: Vince S 21 h O 12 h O 12 h O 19 a O 12 h O 19 a O 12 h O 19 a O 10 h First Gam 1969 (5-5/3- Coach: Vince S 27 a S 20 a | Missouri Nebraska (6). Crincinnati Kansas Ihcl. Oklahoma lowa State. Oklahoma State 7 Big 8) Gibson Colorado State Virginia Tech Nebraska (7) lowa State Oklahoma Ihcl Arkansas (at Little Rock, Ark.) Kansas Missouri Colorado (19) Oklahoma State 5 Big 8) Gibson Colorado State # (20) Penn State (4) Virginia Tech lowa State Colorado Oklahoma State Colorado Missouri (14) Oklahoma Nebraska Missouri (14) Oklahoma Nebraska Kansas (7) Ihcl Oklahoma State e at KSU Stadium 4 Big 8) Gibson Baylor Arizona | 0-27 10-21 14-28 3-3-3 6-37 13-30 6-21 17-7 3-15 14-16 0-17 7-46 7-28 6-40 14-49 21-0 9-25 34-19 14-23 14-37 20-56 20-35 12-0 29-38 21-14 | | O 28 N 4 N 11 N 18 1973 (5-6/ Coach: Vin S 15 S 22 S 29 O 6 O 12 O 27 N 3 N 10 N 17 N 24 1974 (4-7/ Coach: Vin S 21 S 28 O 5 O 12 S 28 O 5 O 12 S 28 O 5 S 14 S 21 S 28 O 5 S 14 S 21 S 28 S 27 O 12 S 28 O 5 O 12 S 27 O 12 S 28 O 5 O 12 S 27 O 4 O 11 O 18 | a Oklahoma (8) h Missouri (16) h Oklahoma State [hc] a Nebraska (5) 2-5 Big 8) ce Gibson a Florida (14) h Tulsa a Tampa h Memphis State a Kansas (19) h Iowa State h Oklahoma (3) [hc] a Missouri (12) a Colorado 1-6 Big 8) ce Gibson h Tulsa a Nebraska (10) a Colorado 1-6 Big 8) ce Gibson h Tulsa h Wichita State h Ransas (19) h Iowa State h Nebraska (10) a Colorado 1-7 Big 8) ce Gibson h Tulsa h Wichita State h Pacific a Mississippi State kansas (19) a Iowa State h Pacific a Mississippi State h Ransas (19) a Iowa State h Pacific a Mississippi State h Ransas (19) a Iowa State h Pacific a Mississippi State h Ransas (19) a Iowa State h Ransas (19) a Iowa State h Ransas (19) a Iowa State h Missouri h Oklahoma State (17) [hc] a Nebraska (6) h Colorado 10-7 Big 8) s Rainsberger a Tulsa h Wichita State a Wake Forest h Texas A&M (6) | | N 11 N 18 1979 (3-8/ Coach: Jim S 15 S 22 S 29 O 6 O 13 O 20 O 27 N 3 N 10 N 17 N 24 1980 (4-7/ Coach: Jim S 13 S 20 S 27 O 4 O 11 O 18 O 25 N 1 N 8 N 15 N 22 | h Colorado h Kansas 1-6 Big 8) Dickey a Auburn h Oregon State a Air Force h Tulsa h lowa State Inc h Oklahoma (9) a Missouri a Kansas h Nebraska (2) a Oklahoma State a Colorado 1-6 Big 8) Dickey a LSU h South Dakota h Arkansas State a Tulsa a lowa State a Oklahoma (17) h Missouri (16) Inc h Kansas (5) h Oklahoma State a Iulsa a lowa State a Tulsa a lowa State b Arkansas State a Tulsa a lowa State b Colorado b Iater awarded 1-0 victory by forfeit 1-6 Big 8) Dickey b South Dakota a Washington (15) h Drake a Washington (15) h Drake a Tulsa a Missouri (13) | | V V |



| N 7 | | | | | | | | | | | | |
|--|------------------------------|-------------|---|---|---|---|---|---|--|---|---|---|
| N / | h Oklahoma (17) | 21-28 L | L | 0 31 | a | Oklahoma State (12) | | L | 0 30 h | | | W |
| N 14 | a Oklahoma State | | L | N 7 | h | Kansas | | T | N 6 a | (18) Iowa State | 23-27 | L |
| N 21 | a Colorado | | L | N 14 | a | Iowa State | | Ĺ | N 13 h | | | W |
| | | | | N 21 | h | Colorado | | Ĺ | N 20 a | | | W |
| 1982 (6-5 | 5-1/3-3-1 Big 8) | | | 21 | | | ті | - | | l (Tucson. Ariz.) | | ** |
| Coach: Jir | | | | 1988 (0- | 11/0-7 | Rig 8) | | | D 29 n | | 52-17 | W |
| S 11 | h Kentucky | 23-9 V | V | Coach: S | | | | | D 20 II | (50) 113011118 | UL 11 | ** |
| S 18 | h South Dakota | | | S 3 | tan ran a | Tulsa | 0_25 | 1 | 1994 (9-3/5- | 2 Rig 8) | | |
| S 25 | | | | S 10 | a h | | | L | | | | |
| | h Wichita State | | | | | lowa (17) | | L | Coach: Bill Sr | | IIDI | |
| 0 2 | a Arizona State (13) | | | S 17 | a | Tulane | | L | | gs: 19th-AP, 16th-CNN/USA Today Coaches, | | |
| 0 9 | h Missouri [hc] | | • | 0 1 | h | Louisiana Tech [hc] | | L | S 3 h | Louisiana-Lafayette | | W |
| 0 16 | a Nebraska (6) | | _ | 0 8 | h | Missouri | | L | S 17 h | Rice | | W |
| 0 23 | h Kansas | | V | 0 15 | а | Oklahoma (10) | 24-70 | L | S 24 h | | | W |
| 0 30 | a lowa State | 9-3 V | V | 0 22 | h | Nebraska (5) | 3-48 | L | 0 6 a | (19) Kansas | 21-13 | W |
| N 6 | a Oklahoma (14) | 10-24 L | L | 0 29 | h | Oklahoma State (12) | 27-45 | L | 0 15 h | (16) Nebraska (2) | 6-17 | L |
| N 13 | h Oklahoma State | | | N 5 | а | Kansas | | L | 0 22 a | | | L |
| N 20 | h Colorado | | | N 12 | h | lowa State | | Ī | 0 29 a | | | W |
| | dence Bowl (Shreveport, La.) | | | N 19 | a | Colorado | | ĩ | N 5 h | | | W |
| D 11 | n Wisconsin | 3-14 L | ı | 11 10 | u | Olorado | 1 1 00 | - | N 12 a | | | W |
| D 11 | II WIGONIGHT | | _ | 1989 (1- | 10/0.7 | Dig 9) | | | N 19 h | | | W |
| 1002 (2.0 | 0/1 C Dia 0\ | | | | | | | | N 26 a | (, | | W |
| | 8/1-6 Big 8) | | | Coach: B | | | 0.01 | | | | 42-3 | VV |
| Coach: Jir | | 00.00 | | S 9 | a | Arizona State | | L | | (Honolulu, Hawaii) | 7.10 | |
| S 3 | h Long Beach | | L | S 16 | h | Northern Iowa | | L | D 25 n | (11) Boston College | /-12 | L |
| S 10 | a Kentucky | | | S 23 | h | Northern Illinois | | L | | | | |
| S 17 | h Texas Christian | | | S 30 | h | North Texas State | | W | 1995 (10-2/5 | | | |
| S 24 | h Wyoming | 27-25 V | V | 0 7 | a | Nebraska (4) | 7-58 | L | Coach: Bill Sr | nyder | | |
| 0 1 | h Oklahoma (9) | 10-29 L | L | 0 14 | a | Oklahoma State | | L | | ngs: 7th-AP and UPI, 6th-CNN/USA Today Coa | | |
| 0 15 | a Kansas | 3-31 L | L | 0 21 | h | Missouri | 9-21 | L | S 2 h | Temple | 34-7 | W |
| 0 22 | a Missouri | 0-38 L | L | 0 28 | h | Kansas [hc] | 16-21 | L | S 9 a | (21) Cincinnati | 23-21 | W |
| 0 29 | h Nebraska (1) | | L | N 4 | a | Iowa State | | L | S 23 h | | | W |
| N 5 | a Oklahoma State | | _ | N 11 | a | Oklahoma | | L | S 30 h | | | W |
| N 12 | h Iowa State [hc] | | | N 18 | h | Colorado (2) | | ĩ | 0 7 h | (13) Missouri | | W |
| N 12 | a Colorado | | | . 10 | " | 00.07440 (E) | 1 JJ | - | 0 / II | | | W |
| 11 13 | a outoradu | 21-J0 L | - | 1990 (5- | G/2 5 E | Rin 8) | | | 0 14 a | (8) Nebraska (2) | | 1.0 |
| 1004/27 | 7 1/2 / 1 Dia 9\ | | | | | | | | 0 21 a 0 28 h | | | L |
| | 7-1/2-4-1 Big 8) | | | Coach: B | | | 27.0 | W | | (14) Nalisas (0) | 41-/ 40 10 | W |
| Coach: Jir | , | 44.00 | | \$ 8 | h | Western Illinois | | W | N 4 h | (=, = (==, [] | | W |
| S 8 | a Vanderbilt | | L | S 15 | h | New Mexico State | | W | N 11 a | | | W |
| S 15 | h Tennessee Tech | | | S 22 | a | Northern Illinois | | L | N 18 h | | 17-27 | L |
| S 22 | a Texas Christian | | _ | S 29 | h | New Mexico | | W | | l (San Diego, Calif.) | | |
| S 29 | a Oklahoma (7) | 6-24 L | L | 0 6 | h | Nebraska (8) | | L | D 29 n | (10) Colorado St. (25) | 54-21 | W |
| 0 6 | a South Carolina | 17-49 L | L | 0 13 | h | Oklahoma State | 23-17 | W | | | | |
| 0 13 | h Kansas | | V | 0 20 | a | Missouri | | L | 1996 (9-3/6- | 2 Big 12) | | |
| 0 20 | h Missouri [hc] | | L | 0 27 | a | Kansas | | L | Coach: Bill Sr | | | |
| 0 27 | a Nebraska (4) | | _ | N 3 | h | lowa State [hc] | | W | | gs: 17th-AP, 17th-CNN/USA Today Coaches | | |
| | | | _ | | a | Oklahoma | | ï | A 31 h | | 21-14 | W |
| | n Uklanoma State (7) | h=1/1 I | | | u | VINUINVIII | / "J"t | i i | | | | |
| N 3 | h Oklahoma State (7) | | _ | | 2 | | 2 61 | | ç 7 h | (21) Indiana Stata | | |
| N 3 N 10 | a lowa State | 7-7 T | Γ | N 10 | a | Colorado (2) | 3-64 | L | S 7 h | (21) Indiana State | | W |
| N 3 | | 7-7 T | Γ | N 17 | _ | Colorado (2) | 3-64 | L | S 14 h | (17) Cincinnati | 35-0 | W |
| N 3 N 10 N 17 | a lowa Stateh Colorado | 7-7 T | Γ | N 17 | 4/4-3 E | Colorado (2) | 3-64 | L | S 14 h S 21 a | (17) Cincinnati(16) Rice | 35-0 34-7 | |
| N 3 N 10 N 17 | a lowa State | 7-7 T | Γ | N 17 1991 (7-4 Coach: B | 4/4-3 E Bill Snyd | Colorado (2) | | L | S 14 h S 21 a O 5 h | (17) Cincinnati(16) Rice(16) Nebraska (6) | 35-0 34-7 3-39 | W W L |
| N 3 N 10 N 17 1985 (1-1 Coach: Jir | a lowa State | 7-7 T | Γ | N 17 1991 (7-4 Coach: B S 7 | 4/4-3 E Sill Snyd | Colorado (2) | 26-25 | W | S 14 h S 21 a O 5 h O 12 a | (17) Cincinnati (16) Rice | 35-0 34-7 3-39 35-10 | W W L |
| N 3 N 10 N 17 1985 (1-1 Coach: Jir S 7 | a lowa State | 7-7 T38-6 W | T V | N 17 1991 (7-4 Coach: B S 7 S 14 | 4/4-3 E fill Snyd h h | Colorado (2) | 26-25 41- 7 | W | S 14 h S 21 a O 5 h O 12 a O 19 a | (17) Cincinnati (16) Rice (16) Nebraska (6) (22) Missouri (21) Texas A&M | 35-0 34-7 3-39 35-10 23-20 | W W L W |
| N 3 N 10 N 17 1985 (1-1 Coach: Jir S 7 S 14 | a lowa State | 7-7 T38-6 W | T V | N 17 1991 (7-4 Coach: B S 7 S 14 S 21 | 4/4-3 E Sill Snyd h h | Colorado (2) | 26-25 41- 7 34-17 | W W | S 14 h S 21 a O 5 h O 12 a O 19 a O 26 h | (17) Cincinnati (16) Rice (16) Nebraska (6) (22) Missouri (21) Texas A&M (16) Oklahoma | 35-0 34-7 3-39 35-10 23-20 42-35 | W W L W W |
| N 3 N 10 N 17 1985 (1-1 Coach: Jir S 7 S 14 Interim C | a lowa State | | T V | N 17 1991 (7-4 Coach: B S 7 S 14 S 21 S 28 | 4/4-3 E till Snyd h h h | Colorado (2) | 26-25 41- 7 34-17 3-56 | W W L | S 14 h S 21 a O 5 h O 12 a O 19 a O 26 h N 9 a | (17) Cincinnati | 35-0 34-7 3-39 35-10 23-20 42-35 38-12 | W W L W |
| N 3 N 10 N 17 1985 (1-1 Coach: Jir S 7 S 14 | a lowa State | | T V | N 17 1991 (7-4 Coach: B S 7 S 14 S 21 | 4/4-3 E Sill Snyd h h | Colorado (2) | 26-25 41- 7 34-17 3-56 | W W | S 14 h S 21 a O 5 h O 12 a O 19 a O 26 h | (17) Cincinnati | 35-0 34-7 3-39 35-10 23-20 42-35 38-12 | W W L W W |
| N 3 N 10 N 17 1985 (1-1 Coach: Jir S 7 S 14 Interim C | a lowa State | | T V | N 17 1991 (7-4 Coach: B S 7 S 14 S 21 S 28 | 4/4-3 E till Snyd h h h | Colorado (2) | 26-25 41- 7 34-17 3-56 16-12 | W W L | S 14 h S 21 a O 5 h O 12 a O 19 a O 26 h N 9 a | (17) Cincinnati | 35-0 34-7 3-39 35-10 23-20 42-35 38-12 | W W L W W |
| N 3 N 10 N 17 1985 (1-1 Coach: Jir S 7 S 14 Interim C S 21 | a lowa State | | T V | N 17 1991 (7-4 Coach: B S 7 S 14 S 21 S 28 O 12 | 4/4-3 E Bill Snyd h h h a | Colorado (2) | 26-25 41- 7 34-17 3-56 16-12 | W W L W | S 14 h S 21 a O 5 h O 12 a O 19 a O 26 h N 9 a N 16 a N 23 h | (17) Cincinnati | 35-0 34-7 3-39 35-10 23-20 42-35 38-12 | W L W W W L |
| N 3 N 10 N 17 1985 (1-1 Coach: Jir S 7 S 14 Interim C S 21 S 28 O 5 | a lowa State | | T V | N 17 1991 (7-4 Coach: B S 7 S 14 S 21 S 28 O 12 O 19 O 26 | 4/4-3 E bill Snyd h h h a h | Colorado (2) Sig 8) er Indiana State. Idaho State Northern Illinois Washington (4) Kasas Ihcl. Nebraska (9) Colorado (16) | 26-25 41-7 3-56 16-12 31-38 0-10 | W W L W | S 14 h S 21 a O 5 h O 12 a O 19 a O 26 h N 9 a N 16 a N 23 h Cotton Bowl | (17) Cincinnati (16) Rice. (16) Nebraska (6) (22) Missouri (21) Texas A&M (16) Oklahoma (13) Kansas (9) Colorado (6) (14) Iowa State [hc] (Dallas, Texas) | 35-0 34-7 3-39 35-10 23-20 42-35 38-12 0-12 35-20 | W L W W W L |
| N 3 N 10 N 17 1985 (1-1 Coach: Jir S 7 S 14 Interim C S 21 S 28 O 5 O 19 | a lowa State | | | N 17 1991 (7-4 Coach: B S 7 S 14 S 21 S 28 O 12 O 19 O 26 N 2 | 4/4-3 E bill Snyd h h h a h a | Colorado (2) Sig 8) er Indiana State. Idaho State Northern Illinois Washington (4) Kansas Ihcl Nebraska (9). Colorado (16) Oklahoma (21) | 26-25 41- 7 34-17 3-56 16-12 31-38 0-10 | W W L W L L | S 14 h S 21 a O 5 h O 12 a O 19 a O 26 h N 9 a N 16 a N 23 h | (17) Cincinnati (16) Rice. (16) Nebraska (6) (22) Missouri (21) Texas A&M (16) Oklahoma (13) Kansas (9) Colorado (6) (14) Iowa State [hc] (Dallas, Texas) | 35-0 34-7 3-39 35-10 23-20 42-35 38-12 0-12 35-20 | W L W W W L |
| N 3 N 10 N 17 1985 (1-1 Coach: Jir S 7 S 14 Interim C S 21 S 28 O 5 O 19 O 26 | a lowa State | | | N 17 1991 (7-4 Coach: B S 7 S 14 S 21 S 28 O 12 O 19 O 26 N 2 N 9 | 4/4-3 Edill Snydh hhh ha ha haa | Colorado (2) er Indiana State Idaho State Northern Illinois Washington (4) Kansas Ihcl Nebraska (9) Colorado (16) Oklahoma (21) Iowa State | 26-25 34-17 3-56 16-12 31-38 0-10 7-28 | W W L W L L | S 14 h S 21 a O 5 h O 12 a O 26 h N 9 a N 16 a N 23 h Cotton Bowl J 1 n | (17) Cincinnati | 35-0 34-7 3-39 35-10 23-20 42-35 38-12 0-12 35-20 | W L W W W L |
| N 3 N 10 N 17 1985 (1-1 Coach: Jir S 7 S 14 Interim C S 21 S 28 O 5 O 19 O 26 N 2 | a lowa State | | T N L L L L L L | N 17 1991 (7-4 Coach: B S 7 S 14 S 21 S 28 O 12 O 19 O 26 N 2 N 9 N 16 | 4/4-3 E bill Snyd h h a h a h a h | Colorado (2) | 26-25 41-7 3-56 16-12 31-38 0-10 7-28 37-7 | W W L W L L U | S 14 h S 21 a O 5 h O 12 a O 19 a O 26 h N 9 a N 16 a N 23 h Cotton Bowl J 1 n | (17) Cincinnati | 35-0 34-7 3-39 35-10 23-20 42-35 38-12 0-12 35-20 | W L W W W L |
| N 3 N 10 N 17 1985 (1-1 Coach: Jir S 7 S 14 Interim C S 21 S 28 O 5 O 19 O 26 N 2 N 9 | a lowa State | | | N 17 1991 (7-4 Coach: B S 7 S 14 S 21 S 28 O 12 O 19 O 26 N 2 N 9 | 4/4-3 Edill Snydh hhh ha ha haa | Colorado (2) er Indiana State Idaho State Northern Illinois Washington (4) Kansas Ihcl Nebraska (9) Colorado (16) Oklahoma (21) Iowa State | 26-25 41-7 3-56 16-12 31-38 0-10 7-28 37-7 | W W L W L L | S 14 h S 21 a O 5 h O 12 a O 19 a O 26 h N 9 a N 16 a N 23 h Cotton Bowl J 1 n 1997 (11-1/7 Coach: Bill Sr | (17) Cincinnati (16) Rice. (16) Nebraska (6) (22) Missouri (21) Texas A&M (16) Oklahoma (13) Kansas (9) Colorado (6) (14) Iowa State [hc] (Dallas, Texas) (14) Brigham Young (5) | 35-0 34-7 3-39 35-10 23-20 42-35 38-12 0-12 35-20 | W L W W W L |
| N 3 N 10 N 17 1985 (1-1 Coach: Jir S 7 S 14 Interim C S 21 S 28 O 5 O 19 O 26 N 2 N 9 N 16 | a lowa State | | | N 17 1991 (7- Coach: B S 7 S 14 S 21 S 28 O 12 O 19 O 26 N 2 N 9 N 16 N 23 | 4/4-3 E Sill Snyd h h a h a h a h a | Colorado (2) Sig 8) er Indiana State. Idaho State Northern Illinois Washington (4) Kansas Ihcl. Nebraska (9) Colorado (16) Oklahoma (21) Iowa State Missouri Oklahoma State. | 26-25 41-7 3-56 16-12 31-38 0-10 7-28 37-7 | W W L W L L U | S 14 h S 21 a O 5 h O 12 a O 19 a O 26 h N 9 a N 16 Cotton Bowl J 1 n 1997 (11-1/7 Coach: Bill Sr Final Rankin, | (17) Cincinnati (16) Rice. (16) Nebraska (6) | 35-0 34-7 3-39 35-10 23-20 42-35 38-12 0-12 35-20 15-19 | W L W W W L |
| N 3 N 10 N 17 1985 (1-1 Coach: Jir S 7 S 14 Interim C S 21 S 28 O 5 O 19 O 26 N 2 N 9 | a lowa State | | | N 17 1991 (7-4 Coach: B S 7 S 14 S 28 O 12 O 19 O 26 N 2 N 9 N 16 N 23 | 4/4-3 E fill Snyd h h h a h a h a h a | Colorado (2) Sig 8) er Indiana State. Idaho State Northern Illinois Washington (4) Kasas Ihcl. Nebraska (9) Colorado (16) Oklahoma (21) Iowa State Missouri. Oklahoma State. | 26-25 41-7 3-56 16-12 31-38 0-10 7-28 37-7 | W W L W L L U | S 14 h S 21 a O 5 h O 12 a O 26 h N 9 a N 16 a N 23 a N 20 a N 20 a N 20 a Total Rowl J 1 n 1997 (11-1/7 Coach: Bill Sr Final Rankin, S 6 a | (17) Cincinnati (16) Rice. (16) Nebraska (6) (22) Missouri (21) Texas A&M (16) Oklahoma (13) Kansas (9) Colorado (6) (14) Iowa State [hc] (14) Brigham Young (5) (15) Big 12) nyder (18) Sth-AP, 7th-ESPW/USA Today Coaches (21) Northern Illinois | 35-0 34-7 3-39 35-10 23-20 42-35 38-12 0-12 35-20 15-19 | W L W W W L |
| N 3 N 10 N 17 1985 (1-1 Coach: Jir S 7 S 14 Interim C S 21 S 28 O 5 O 19 O 26 N 2 N 9 N 16 N 23 | a lowa State | | | N 17 1991 (7-4 Coach: B S 7 S 14 S 21 S 28 O 12 O 19 O 26 N 2 N 9 N 16 N 23 1992 (5-6 Coach: B | 4/4-3 E 4/4-3 E 5 6/2-5 E 6/2-5 E | Colorado (2) Sig 8) er Indiana State | 26-25 | W W L W L L W W | S 14 h S 21 a O 5 h O 12 a O 19 a O 26 h N 9 a N 16 a N 23 h Cotton Bowl J 1 1997 (11-1/7 Coach: BillS Final Rankin S 13 h | (17) Cincinnati (16) Rice (16) Nebraska (6) (22) Missouri (21) Texas A&M (16) Oklahoma (13) Kansas (9) Colorado (6) (14) Iowa State [hc] (14) Brigham Young (5) (14) Brigham Young (5) (14) Big 12) nyder gs: 8th-AP, 7th-ESPW/USA Today Coaches (21) Northern Illinois (20) Ohio | 35-0 34-7 3-39 35-10 23-20 42-35 38-12 0-12 35-20 15-19 | W W W W L W W W W W W W W W W W W W W W |
| N 3 N 10 N 17 1985 (1-1 Coach: Jir S 7 S 14 Interim C S 21 S 28 O 5 O 26 N 2 N 9 N 16 N 23 1986 (2-9 | a lowa State | | | N 17 1991 (7-4 Coach: B S 7 S 14 S 21 S 28 O 12 O 19 N 2 N 9 N 16 N 23 1992 (5-6 Coach: B S 19 | 4/4-3 E iill Snyd h h h a h h a h h a h h a h h a h h a h | Colorado (2) Sig 8) er Indiana State. Idaho State Idaho State Vorthern Illinois Washington (4) Kansas Ihcl Nebraska (9) Colorado (16) Oklahoma (21) Iowa State Missouri Oklahoma State Sig 8) er | 26-25 41-7 34-17 3-56 16-12 31-38 | W W L W L L W W | S 14 h S 21 a O 5 l O 12 a O 19 a O 26 h N 9 a N 16 a N 23 h Cotton Bowl J 1 n 1997 (11-1/7 Coach: Bill Sr Final Rankin, S 6 a S 13 h S 27 h | (17) Cincinnati (16) Rice. (16) Nebraska (6) (22) Missouri (21) Texas A&M (16) Oklahoma (13) Kansas (9) Colorado (6) (14) Iowa State [hc] (Dallas, Texas) (14) Brigham Young (5) (14) Brigham Young (5) (15) Big 12) nyder (21) Northern Illinois (20) Ohio (18) Bowling Green | 35-0 34-7 3-39 35-10 23-20 42-35 38-12 0-12 35-20 15-19 | W L W W W L |
| N 3 N 10 N 17 1985 (1-1 Coach: Jir S 7 S 14 Interim Ci S 21 S 28 O 5 O 19 O 26 N 2 N 9 N 16 N 23 1986 (2-9 Coach: Sta | a lowa State | | T V V L L L L L L L L L L L L L L L L L | N 17 1991 (7 Coach: B S 7 S 14 S 21 S 28 O 12 O 19 O 26 N 2 N 9 N 16 N 23 1992 (5 Coach: B S 19 S 26 | 4/4-3 E iill Snyd h h h a h h a h h a h h a h h a h | Colorado (2) Sig 8) er Indiana State. Idaho State. Idaho State. Washington (4) Kansas Ihc. Nebraska (9) Colorado (16) Oklahoma (21) Iowa State Missouri. Oklahoma State. | 26-25 41-7 34-17 3-56 16-12 31-38 | W W L W L L W W W | S 14 h S 21 a O 5 h O 12 a O 19 a O 26 h N 9 a N 16 Cotton Bowl J 1 n 1997 (11-1/7 Coach: Bill Sr Final Rankin S 6 a S 13 h S 27 h O 4 a | (17) Cincinnati (16) Rice. (16) Nebraska (6) (22) Missouri (21) Texas A&M (16) Oklahoma (13) Kansas (9) Colorado (6) (14) Iowa State [hc] (<i>Oballas, Texas</i>) (14) Brigham Young (5) 1-1 Big 12) nyder gs: 8th-AP, 7th-ESPWUSA Today Coaches (21) Northern Illinois (20) Ohio (18) Bowling Green (17) Nebraska (3) | 35-0 34-7 3-39 35-10 23-20 42-35 38-12 0-12 35-20 15-19 | W W W W L W W W L |
| N 3 N 10 N 17 1985 (1-1 Coach: Jir S 7 14 Interim C S 21 S 28 O 19 O 26 N 2 N 9 N 16 N 23 1986 (2-9 Coach: Sta | a lowa State | | T V V L L L L L L L L L L L L L L L L L | N 17 1991 (7 Coach: B S 7 S 14 S 21 S 28 O 19 O 26 N 2 N 9 N 16 N 23 1992 (5 Coach: B S 19 S 26 O 3 | 4/4-3 E iill Snyd h h h a h h a h h a h h a h h a h h a h | Colorado (2) Sig 8) er Indiana State. Idaho State Northern Illinois Washington (4) Kansas Ihcl. Nebraska (9) Colorado (16) Oklahoma (21) Iowa State Missouri. Oklahoma State. | 26-25 | W W L W L L W W | S 14 h S 21 a O 5 h O 12 a O 19 a O 26 h N 9 a N 16 a N 23 h Cotton Bowl J 1 n 1997 (11-1/7 Coach: Bill Sr Final Rankin S 6 a S 13 h S 27 h O 4 a O 11 h | (17) Cincinnati (16) Rice. (16) Nebraska (6) (22) Missouri (21) Texas A&M (16) Oklahoma (13) Kansas (9) Colorado (6) (14) Iowa State [hc] (19) Brigham Young (5) (14) Brigham Young (5) (14) Brigham Young (5) (15) Northern Illinois (20) Ohio (18) Bowling Green (17) Nebraska (3) (22) Missouri | 35-0 34-7 3-39 35-10 23-20 42-35 38-12 0-12 35-20 15-19 47-7 23-20 26-56 41-11 | W W W W L W W W L W W W L W W W W L W |
| N 3 N 10 N 17 1985 (1-1 Coach: Jir S 7 S 14 Interim Ci S 21 S 28 O 5 O 19 O 26 N 2 N 9 N 16 N 23 1986 (2-9 Coach: Sta | a lowa State | | T V V L L L L L L L L L L L L L L L L L | N 17 1991 (7 Coach: B S 7 S 14 S 21 S 28 O 12 O 19 O 26 N 2 N 9 N 16 N 23 1992 (5 Coach: B S 19 S 26 | 4/4-3 E iill Snyd h h h a h h a h h a h h a h h a h | Colorado (2) Sig 8) er Indiana State. Idaho State. Idaho State. Washington (4) Kansas Ihc. Nebraska (9) Colorado (16) Oklahoma (21) Iowa State Missouri. Oklahoma State. | 26-25 | W W L W L L W W W | S 14 h S 21 a O 5 h O 12 a O 19 a O 26 h N 9 a N 16 Cotton Bowl J 1 n 1997 (11-1/7 Coach: Bill St Final Rankin S 6 a S 13 h S 27 h O 4 a | (17) Cincinnati (16) Rice. (16) Nebraska (6) (22) Missouri (21) Texas A&M (16) Oklahoma (13) Kansas (9) Colorado (6) (14) Iowa State [hc] (19allas, Texas) (14) Brigham Young (5) 1-1 Big 12) nyder ggs: 8th-AP, 7th-ESPN/USA Today Coaches (21) Northern Illinois (20) Ohio (18) Bowling Green (17) Nebraska (3) (22) Missouri | 35-0 34-7 3-39 35-10 23-20 42-35 38-12 0-12 35-20 15-19 47-7 23-20 26-56 41-11 | W W W W L W W W L |
| N 3 N 10 N 17 1985 (1-1 Coach: Jir S 7 Interim C S 21 S 28 O 19 O 26 N 2 N 9 N 16 N 23 1986 (2-9 Coach: Sta | a lowa State | | | N 17 1991 (7 Coach: B S 7 S 14 S 21 S 28 O 19 O 26 N 2 N 9 N 16 N 23 1992 (5 Coach: B S 19 S 26 O 3 | 4/4-3 E | Colorado (2) Sig 8) er Indiana State. Idaho State Northern Illinois Washington (4) Kansas Ihcl. Nebraska (9) Colorado (16) Oklahoma (21) Iowa State Missouri. Oklahoma State. | 26-25 41-7 3-56 -16-12 -31-38 -0-10 -7-28 -37-7 -32-0 -36-26 -27-12 -35-14 -19-0 -7-31 | W W L W L L W W W | S 14 h S 21 a O 5 h O 12 a O 19 a O 26 h N 9 a N 16 a N 23 h Cotton Bowl J 1 n 1997 (11-1/7 Coach: Bill Sr Final Rankin S 6 a S 13 h S 27 h O 4 a O 11 h | (17) Cincinnati (16) Rice. (16) Nebraska (6) (22) Missouri (21) Texas A&M (16) Oklahoma (13) Kansas (9) Colorado (6) (14) Iowa State [hc] (14) Brigham Young (5) (14) Brigham Young (5) (15) Big 12) nyder gs: 8th-AP, 7th-ESPW/USA Today Coaches (21) Northern Illinois (20) Ohio (18) Bowling Green (17) Nebraska (3) (22) Missouri (20) Texas A&M (14) [hc] | 35-0 34-7 3-39 35-10 23-20 42-35 38-12 0-12 35-20 15-19 47-7 23-20 58-0 26-56 26-56 4-11 36-17 | W W W W L W W W L W W W L W W W W L W |
| N 3 N 10 N 17 1985 (1-1 Coach: Jir S 7 S 14 Interim C S 21 S 28 O 5 O 19 O 26 N 2 N 9 N 16 N 23 N 1986 (2-9 Coach: Sta A 30 S 6 | a lowa State | | | N 17 1991 (7-6 Coach: B S 7 S 14 S 21 S 28 O 12 O 19 O 26 N 2 N 9 N 16 N 23 1992 (5-6 Coach: B S 19 S 26 O 3 O 10 | 4/4-3 E | Colorado (2) Sig 8) er Indiana State | | W W L U U W W W W | S 14 h S 21 a O 5 h O 12 a O 26 h N 9 a N 16 a N 23 h Cotton Bowl J 1 n 1997 (11-1/7 Coach: Bill Sr Final Rankin S 6 a S 13 h S 27 h O 4 a O 11 h O 18 h | (17) Cincinnati (16) Rice. (16) Nebraska (6) (22) Missouri (21) Texas A&M (16) Oklahoma (13) Kansas (19) Colorado (6) (14) Iowa State (hc) (18) Brigham Young (5) (19) Brigham Young (5) (19) Brigham Young (5) (21) Northern Illinois (20) Ohio (18) Bowling Green (17) Nebraska (3) (22) Missouri (20) Texas A&M (14) [hc] (14) Oklahoma | 35-0 34-7 3-39 35-10 23-20 42-35 38-12 0-12 35-20 15-19 47-7 23-20 58-0 26-56 41-11 36-17 26-7 | W W W W L W W W W W W W W W W W W W W W |
| N 3 N 10 N 17 1985 (1-1 Coach: Jir S 7 S 14 Interim C S 21 S 28 O 5 O 26 N 2 N 9 N 16 N 23 1986 (2-9 Coach: Sta A 30 S 6 S 13 S 20 | a lowa State | | T N L L L L L L L L L L L L L L L L L L | N 17 1991 (7 Coach: B S 7 S 14 S 21 S 28 O 12 O 19 O 26 N 2 N 9 N 16 N 23 1992 (5 Coach: B S 26 O 3 O 10 O 17 O 24 | 4/4-3 E A A/4-3 E A A/4-3 E A A/4-3 E A A/4-3 E A A A A A A A A A A A A A A A A A A | Colorado (2) Sig 8) er Indiana State. Idaho State Idaho State Washington (4) Kansas Ihcl Nebraska (9) Colorado (16) Oklahoma (21) Iowa State Missouri. Oklahoma State Sig 8) er Montana Temple New Mexico State Kansas Utah State Colorado (9) | | W W L L W W W W W L L L L L L L L L L L | S 14 h S 21 a O 5 h O 12 a O 26 h N 9 a N 16 a N 23 h Cotton Bowl J 1 n 1997 (11-1/7 Coach: Bill Sr Final Rankin, S 6 a S 13 h O 4 a O 11 h O 18 h O 25 a N 1 a | (17) Cincinnati (16) Rice. (16) Nebraska (6) (22) Missouri (21) Texas A&M (16) Oklahoma (13) Kansas (9) Colorado (6) (14) Olorado (6) (14) Olorado (7) (14) Brigham Young (5) (14) Brigham Young (5) (14) Brigham Young (5) (15) Northern Illinois (20) Ohio (18) Bowling Green (17) Nebraska (3) (22) Missouri (20) Texas A&M (14) [hc] (14) Oklahoma (13) Texas Tech | 35-0 34-7 3-39 35-10 23-20 42-35 38-12 0-12 35-20 15-19 47-7 23-20 58-0 26-56 41-11 36-17 26-7 13-2 | W W W W W W W W W W W W W W W W W W W |
| N 3 N 10 N 17 1985 (1-1 Coach: Jir S 7 I 14 Interim C S 21 S 28 O 19 O 26 N 2 N 9 N 16 N 23 1986 (2-9 Coach: Sta A 30 S 6 S 14 S 28 O 19 O 26 N 2 N 16 N 2 S 16 S 17 S 18 S 18 S 18 S 18 S 18 S 18 S 18 S 18 | a lowa State | | | N 17 1991 (7 Coach: B S 7 S 14 S 21 S 28 O 19 O 26 N 2 N 9 N 16 N 23 1992 (5 Coach: B S 19 S 26 O 3 O 10 O 17 O 24 O 31 | 4/4-3 E A A/4-3 E A A/4-3 E A A/4-3 E A A A A A A A A A A A A A A A A A A | Colorado (2) Sig 8) er Indiana State. Idaho State Northern Illinois Washington (4) Kansas Ihc.]. Nebraska (9). Colorado (16) Oklahoma (21) Iowa State Missouri. Oklahoma State. Sig 8) er Montana Temple New Mexico State Kansas Utah State Utah State Colorado (9) Oklahoma | | W W L L W W W W W L L L L L L L L L L L | S 14 h S 21 a O 5 h O 12 a O 19 a O 26 h N 9 a N 16 Cotton Bowl J 1 n 1997 (11-1/7) Coach: Bill Sr Final Rankin, S 6 a S 13 h S 27 h O 4 a O 11 h O 18 h O 28 a N 1 a | (17) Cincinnati (16) Rice. (16) Nebraska (6) (22) Missouri (21) Texas A&M (16) Oklahoma (13) Kansas (9) Colorado (6) (14) Iowa State [hc] (Dallas, Texas) (14) Brigham Young (5) 1-1 Big 12) nyder gs: 8th-AP, 7th-ESPN/USA Today Coaches (21) Northern Illinois (20) Ohio (18) Bowling Green (17) Nebraska (3) (22) Missouri (20) Texas A&M (14) [hc] (14) Oklahoma (13) Texas Tech (11) Kansas | 35-0 34-7 3-39 35-10 23-20 42-35 38-12 0-12 35-20 15-19 47- 7 23-20 25-8-0 26-56 41-11 36-17 26- 7 13- 2 48-16 | W W W W W W W W W W W W W W W W W W W |
| N 3 N 10 N 17 1985 (1-1 Coach: Jir S 7 14 Interim C S 21 S 28 O 5 O 19 O 26 N 2 N 9 N 16 N 23 1986 (2-9 Coach: Sta A 30 S 6 S 13 S 28 O 5 N 2 N 2 N 14 N 16 N 23 | a lowa State | | | N 17 1991 (7- Coach: B S 7 S 14 S 21 O 19 O 26 N 2 N 9 N 16 N 23 1992 (5- Coach: B S 19 S 26 O 3 O 10 O 17 O 24 N 5 | 4/4-3 E | Colorado (2) Sig 8) er Indiana State | | W W L L L W W W W L L L L W W W W L L L L W W W W W L L L L W | S 14 h S 21 a O 5 h O 12 a O 26 h N 9 a N 16 a N 23 h Cotton Bowl J 1 n 1997 (11-1/7 Coach: Bill Sr Final Rankin S 6 a S 13 h S 27 h O 4 a O 11 h O 18 h O 25 a N 1 a N 8 h N 15 h | (17) Cincinnati (16) Rice. (16) Nebraska (6) (22) Missouri (21) Texas A&M (16) Oklahoma (13) Kansas (9) Colorado (6) (14) Iowa State [hc] (14) Brigham Young (5) (14) Brigham Young (5) (14) Brigham Young (5) (15) Brigham Young (7) (16) Brigham Young (8) (17) Northern Illinois (20) Ohio (18) Bowling Green (17) Nebraska (3) (22) Missouri (20) Texas A&M (14) [hc] (14) Oklahoma (13) Texas Tech (11) Kansas (10) Colorado | 35-0 34-7 3-39 35-10 23-20 42-35 38-12 0-12 35-20 15-19 47-7 23-20 26-56 41-11 36-17 26-7 13-2 48-16 37-20 | W W W W W W W W W W W W W W W W W W W |
| N 3 N 10 N 17 1985 (1-1 Coach: Jir S 7 S 14 Interim C S 21 S 28 O 5 O 19 O 26 N 2 N 9 N 16 N 23 N 9 S 14 S 24 S 28 O 5 S 13 S 28 O 5 S 13 S 28 O 19 O 26 N 2 N 2 N 2 N 2 N 2 N 2 N 2 N 2 N 2 N 2 | a lowa State | | T N L L L L L L L L L L L L L L L L L L | N 17 1991 (7- Coach: B S 7 S 14 S 21 S 28 O 12 O 19 O 26 N 2 N 9 N 16 N 23 1992 (5- Coach: B S 19 S 26 O 3 O 10 O 17 O 24 O 31 N 5 N 14 | 4/4-3 E | Colorado (2) Sig 8) er Indiana State | | W U U U U U U U U U U U U U U U U U U U | S 14 h S 21 a O 5 h O 12 a O 26 h N 9 a N 16 a N 23 h Cotton Bowl J 1 n 1997 (11-1/7 Coach: Bill Sr Final Rankin S 6 a S 13 h S 27 h O 4 a O 11 h O 18 h O 25 a N 1 a N 8 h O 25 a N 1 a N 8 h N 1 5 h N 22 a | (17) Cincinnati (16) Rice. (16) Nebraska (6) (22) Missouri (21) Texas A&M (16) Oklahoma (13) Kansas (9) Colorado (6) (14) Iowa State (hc) (18) Brigham Young (5) (19) Brigham Young (5) (19) Brigham Young (5) (19) Wider (19) Wide | 35-0 34-7 3-39 35-10 23-20 42-35 38-12 0-12 35-20 15-19 47-7 23-20 26-56 41-11 36-17 26-7 13-2 48-16 37-20 | W W W W W W W W W W W W W W W W W W W |
| N 3 N 10 N 17 1985 (1-1 Coach: Jir S 7 S 14 Interim C S 21 S 28 O 5 O 26 N 2 N 9 N 16 N 23 1986 (2-9 Coach: Sta A 30 S 5 S 13 S 20 O 4 O 26 S 13 S 13 S 13 S 14 S 15 S 16 S 16 S 16 S 16 S 16 S 16 S 16 S 16 | a lowa State | | T N L L L L L L L N L L L L L L L L L L | N 17 1991 (7- Coach: B S 7 S 14 S 21 S 28 O 12 O 19 O 26 N 2 N 9 N 16 N 23 1992 (5- Coach: B S 19 S 26 O 30 O 17 O 24 O 31 N 5 N 14 N 21 | 4/4-3 E 4/4-3 E 4/4-3 E 6/4-3 E 6/2-5 | Colorado (2) Sig 8) er Indiana State Idaho State Idaho State Vorthern Illinois Washington (4) Kansas Ihcl Nebraska (9). Colorado (16) Oklahoma (21) Iowa State Missouri Oklahoma State Sig 8) er Montana Temple New Mexico State Kansas Utah State Utah State Utah State Lorado (9) Oklahoma Iowa State [hc] Missouri Oklahoma Oklahoma Oklahoma Oklahoma Iowa State [hc] Missouri Oklahoma State | | W W L L L W W W W L L L L W W W W L L L L W W W W W L L L L W | S 14 h S 21 a O 5 h O 12 a O 26 h N 9 a N 16 a N 23 h Cotton Bowl J 1 n 1997 (11-1/7 Coach: Bill Sr Final Rankin S 6 a S 13 h O 4 a O 11 h O 18 b O 25 a N 1 a N 8 h N 152 a Fiesta Bowl | (17) Cincinnati (16) Rice. (16) Nebraska (6) (22) Missouri (21) Texas A&M (16) Oklahoma (13) Kansas (9) Colorado (6) (14) Iowa State [hc] (19) Brigham Young (5) (14) Brigham Young (5) (14) Brigham Young (5) (15) Morthern Illinois (20) Ohio (18) Bowling Green (17) Nebraska (3) (22) Missouri (20) Texas A&M (14) [hc] (14) Oklahoma (13) Texas Tech (11) Kansas (10) Colorado (9) Iowa State (Tempe, Ariz.) | 35-0 34-7 3-39 35-10 23-20 42-35 38-12 0-12 35-20 15-19 47-7 23-20 58-0 26-56 41-11 36-17 26-7 13-2 48-16 37-20 28-3 | W W W W W W W W W W W W W W W W W W W |
| N 3 N 10 N 17 1985 (1-1 Coach: Jir S 7 14 Interim C S 21 S 28 O 19 O 26 N 2 N 16 N 23 1986 (2-9 N 16 N 23 1986 (2-9 O 4 O 18 O 5 O 4 O 18 O 5 O 19 N 16 N 23 | a lowa State | | T N L L L L L L L N L L L L L L L L L L | N 17 1991 (7 Coach: B S 7 S 14 S 21 S 28 O 12 O 19 O 26 N 2 N 9 N 16 N 23 1992 (5 Coach: B S 26 O 3 O 10 O 17 O 24 O 31 N 5 N 14 Coca Coc | 4/4-3 E 4/4-3 E 6/2-5 E 6/2-5 E 6/2-5 E 6 A 6 A 6 A 6 A 6 A 6 A 6 A 6 A 6 A 6 | Colorado (2) Sig 8) er Indiana State. Idaho State Northern Illinois Washington (4) Kansas Ihc]. Nebraska (9) Colorado (16) Oklahoma (21) Iowa State Missouri. Oklahoma State. Sig 8) er Montana Temple New Mexico State Kansas Utah State Colorado (9) Oklahoma Itale Illiahoma Itale Illiahoma Itale Illiahoma Itale Illiahoma Illiaho | 26-25 | W W L L W W W W L L L W W W W L L L W W W W L L L W | S 14 h S 21 a O 5 h O 12 a O 26 h N 9 a N 16 a N 23 h Cotton Bowl J 1 n 1997 (11-1/7 Coach: Bill Sr Final Rankin S 6 a S 13 h S 27 h O 4 a O 11 h O 18 h O 25 a N 1 a N 8 h O 25 a N 1 a N 8 h N 1 5 h N 22 a | (17) Cincinnati (16) Rice. (16) Nebraska (6) (22) Missouri (21) Texas A&M (16) Oklahoma (13) Kansas (9) Colorado (6) (14) Iowa State (hc) (Dallas, Texas) (14) Brigham Young (5) (14) Brigham Young (5) (14) Brigham Young (5) (15) Big 12) nyder (28) Arth-AP, 7th-ESPWUSA Today Coaches (21) Northern Illinois (20) Ohio (18) Bowling Green (17) Nebraska (3) (22) Missouri (20) Texas A&M (14) (hc) (14) Oklahoma (13) Texas Tech (11) Kansas (10) Colorado (9) Iowa State (Tempe, Ariz.) | 35-0 34-7 3-39 35-10 23-20 42-35 38-12 0-12 35-20 15-19 47-7 23-20 58-0 26-56 41-11 36-17 26-7 13-2 48-16 37-20 28-3 | W W W W W W W W W W W W W W W W W W W |
| N 3 N 10 N 17 1985 (1-1 Coach: Jir S 7 S 14 Interim C S 21 S 28 O 5 O 19 O 26 N 2 N 9 N 16 N 23 1986 (2-9 Coach: Sta A 30 S 6 S 13 S 6 S 13 S 6 S 13 S 7 N 16 N 23 | a lowa State | | | N 17 1991 (7- Coach: B S 7 S 14 S 21 S 28 O 12 O 19 O 26 N 2 N 9 N 16 N 23 1992 (5- Coach: B S 19 S 26 O 30 O 17 O 24 O 31 N 5 N 14 N 21 | 4/4-3 E 4/4-3 E 4/4-3 E 6/4-3 E 6/2-5 | Colorado (2) Sig 8) er Indiana State Idaho State Idaho State Vorthern Illinois Washington (4) Kansas Ihcl Nebraska (9). Colorado (16) Oklahoma (21) Iowa State Missouri Oklahoma State Sig 8) er Montana Temple New Mexico State Kansas Utah State Utah State Utah State Lorado (9) Oklahoma Iowa State [hc] Missouri Oklahoma Oklahoma Oklahoma Oklahoma Iowa State [hc] Missouri Oklahoma State | 26-25 | W U U U U U U U U U U U U U U U U U U U | S 14 h S 21 a O 5 h O 12 a O 26 h N 9 a N 16 A Cotton Bowl J 1 n 1997 (11-1/7 Coach: Bill St Final Rankin, S 6 a S 13 h S 27 a O 11 h O 18 h O 25 a N 1 a N 1 a N 1 a N 1 a N 1 b N 22 a Fiesta Bowl D 31 n | (17) Cincinnati (16) Rice. (16) Nebraska (6) (22) Missouri (21) Texas A&M (16) Oklahoma (13) Kansas (9) Colorado (6) (14) Iowa State [hc] (19allas, Texas) (14) Brigham Young (5) 1-1 Big 12) nyder gs: 8th-AP, 7th-ESPN/USA Today Coaches (21) Northern Illinois (20) Ohio (18) Bowling Green (17) Nebraska (3) (22) Missouri (20) Texas A&M (14) [hc] (14) Oklahoma (13) Texas Tech (11) Kansas (10) Colorado (9) Iowa State (Tempe, Ariz.) (10) Syracuse (14) | 35-0 34-7 3-39 35-10 23-20 42-35 38-12 0-12 35-20 15-19 47-7 23-20 58-0 26-56 41-11 36-17 26-7 13-2 48-16 37-20 28-3 | W W W W W W W W W W W W W W W W W W W |
| N 3 N 10 N 17 1985 (1-1 Coach: Jir S 7 Interim C: S 21 S 28 O 5 O 19 O 26 N 2 N 9 N 16 N 23 1986 (2-9 Coach: Sta A 30 S 6 S 13 S 20 O 4 O 18 O 28 N 18 N 18 N 18 N 18 N 18 N 18 N 18 N 1 | a lowa State | | | N 17 1991 (7- Coach: B S 7 S 14 S 21 O 12 O 19 O 26 N 2 O 19 N 16 N 23 1992 (5- Coach: B S 19 S 26 O 3 O 10 O 17 O 24 O 31 N 5 N 14 N 21 Cocc Col | 4/4-3 E A/4-3 | Colorado (2) Sig 8) er Indiana State Idaho State Idaho State Washington (4) Kansas Ihcl Nebraska (9) Colorado (16) Oklahoma (21) Iowa State Missouri Oklahoma State Sig 8) er Montana Temple New Mexico State Kansas Utah State Colorado (9) Oklahoma Iowa State Itah State Colorado (9) Oklahoma Iowa State Ivan | 26-25 | W W L L W W W W L L L W W W W L L L W W W W L L L W | S 14 h S 21 a O 5 h O 12 a O 26 h N 9 a N 16 a N 23 h Cotton Bowl J 1 n 1997 (11-1/7 Coach: Bill Sr Final Rankin S 6 a S 13 h S 27 h O 4 a O 11 h O 18 h O 25 a N 1 a N 8 h N 15 h N 22 a Fiesta Bowl D 31 n | (17) Cincinnati (16) Rice. (16) Nebraska (6) (22) Missouri (21) Texas A&M (16) Oklahoma (13) Kansas (9) Colorado (6) (14) Iowa State [hc] (14) Brigham Young (5) (14) Brigham Young (5) (14) Brigham Young (5) (15) Brigham Young (7) (16) Brigham Young (8) (17) Northern Illinois (18) Bowling Green (17) Nebraska (3) (22) Missouri (20) Texas A&M (14) [hc] (14) Oklahoma (13) Texas Tech (11) Kansas (10) Colorado (9) Iowa State (Tempe, Ariz.) (10) Syracuse (14) | 35-0 34-7 3-39 35-10 23-20 42-35 38-12 0-12 35-20 15-19 47-7 23-20 58-0 26-56 41-11 36-17 26-7 13-2 48-16 37-20 28-3 | W W W W W W W W W W W W W W W W W W W |
| N 3 N 10 N 17 1985 (1-1 Coach: Jir S 7 S 14 Interim C S 21 S 28 O 5 O 19 O 26 N 2 N 9 N 16 N 23 1986 (2-9 Coach: Sta A 30 S 6 S 13 S 6 S 13 S 6 S 13 S 7 N 16 N 23 | a lowa State | | | N 17 1991 (7- Coach: B S 7 S 14 S 21 O 12 O 19 O 26 N 2 O 19 N 16 N 23 1992 (5- Coach: B S 19 S 26 O 3 O 10 O 17 O 24 O 31 N 5 N 14 N 21 Cocc Col | 4/4-3 E A/4-3 | Colorado (2) Sig 8) er Indiana State. Idaho State Northern Illinois Washington (4) Kansas Ihc]. Nebraska (9) Colorado (16) Oklahoma (21) Iowa State Missouri. Oklahoma State. Sig 8) er Montana Temple New Mexico State Kansas Utah State Colorado (9) Oklahoma Itale Illiahoma Itale Illiahoma Itale Illiahoma Itale Illiahoma Illiaho | 26-25 | W W L L W W W W L L L W W W W L L L W W W W L L L W | S 14 h S 21 a O 5 h O 12 a O 26 h N 9 a N 16 A Cotton Bowl J 1 n 1997 (11-1/7 Coach: Bill St Final Rankin, S 6 a S 13 h S 27 a O 11 h O 18 h O 25 a N 1 a N 1 a N 1 a N 1 a N 1 b N 22 a Fiesta Bowl D 31 n | (17) Cincinnati (16) Rice. (16) Nebraska (6) (22) Missouri (21) Texas A&M (16) Oklahoma (13) Kansas (9) Colorado (6) (14) Iowa State [hc] (14) Brigham Young (5) (14) Brigham Young (5) (14) Brigham Young (5) (15) Brigham Young (7) (16) Brigham Young (8) (17) Northern Illinois (18) Bowling Green (17) Nebraska (3) (22) Missouri (20) Texas A&M (14) [hc] (14) Oklahoma (13) Texas Tech (11) Kansas (10) Colorado (9) Iowa State (Tempe, Ariz.) (10) Syracuse (14) | 35-0 34-7 3-39 35-10 23-20 42-35 38-12 0-12 35-20 15-19 47-7 23-20 58-0 26-56 41-11 36-17 26-7 13-2 48-16 37-20 28-3 | W W W W W W W W W W W W W W W W W W W |
| N 3 N 10 N 17 1985 (1-1 Coach: Jir S 7 S 14 Interim C S 21 S 28 O 5 O 19 O 26 N 2 N 9 N 23 1986 (2-9 Coach: Sta A 30 S 6 S 13 S 20 O 19 O 19 O 19 O 19 O 19 O 19 O 19 O 19 | a lowa State | | | N 17 1991 (7- Coach: B S 7 S 14 S 21 O 12 O 19 O 26 N 2 O 19 N 16 N 23 1992 (5- Coach: B S 19 S 26 O 3 O 10 O 17 O 24 O 31 N 5 N 14 N 21 Cocc Col | 4/4-3 E | Colorado (2) Sig 8) er Indiana State Idaho State Northern Illinois Washington (4) Kansas Ihcl Nebraska (9). Colorado (16) Oklahoma (21) Iowa State Missouri Oklahoma State Sig 8) er Montana Temple New Mexico State Kansas Utah State Colorado (9) Oklahoma Iowa State Icl Missouri Oklahoma State Vanasas Utah State Colorado (9) Oklahoma Iowa State Ihcl Missouri Oklahoma State Incl Iowa | 26-25 | W W L L W W W W L L L W W W W L L L W W W W L L L W | S 14 h S 21 a O 5 h O 12 a O 26 h N 9 a N 16 a N 23 h Cotton Bowl J 1 n 1997 (11-1/7 Coach: Bill Sr Final Rankin, S 6 a S 13 h S 27 h O 4 a O 11 h O 18 h O 25 a N 1 a N 8 h N 15 a N 8 h N 15 22 a Fiesta Bowl D 31 n 1998 (11-2/8 Coach: Bill Sr Coach: Bill Sr | (17) Cincinnati (16) Rice. (16) Nebraska (6) (22) Missouri (21) Texas A&M (16) Oklahoma (13) Kansas (9) Colorado (6) (14) Iowa State [hc] (14) Brigham Young (5) (14) Brigham Young (5) (14) Brigham Young (5) (15) Brigham Young (7) (16) Brigham Young (8) (17) Northern Illinois (18) Bowling Green (17) Nebraska (3) (22) Missouri (20) Texas A&M (14) [hc] (14) Oklahoma (13) Texas Tech (11) Kansas (10) Colorado (9) Iowa State (Tempe, Ariz.) (10) Syracuse (14) | 35-0 34-7 3-39 35-10 23-20 42-35 38-12 0-12 35-20 15-19 47-7 23-20 58-0 26-56 41-11 36-17 26-7 13-2 48-16 37-20 28-3 | W W W W W W W W W W W W W W W W W W W |
| N 3 N 10 N 17 1985 (1-1 Coach: Jir S 7 S 14 Interim C S 21 S 28 O 5 O 19 O 26 N 2 N 9 N 23 N 9 N 23 N 23 S 6 S 6 S 13 S 20 O 19 O 19 O 19 O 19 O 19 O 19 O 19 O 19 | a lowa State | | | N 17 1991 (7- Coach: B S 7 S 14 S 21 S 28 O 12 O 19 O 26 N 2 N 9 N 16 N 23 1992 (5- Coach: B S 19 S 26 O 3 O 10 O 17 O 24 O 31 N 5 N 14 N 21 Coca Col D 5 | 4/4-3 E 4/4-3 E 6/4-3 E 6/2-5 | Colorado (2) Sig 8) er Indiana State Idaho State Northern Illinois Washington (4) Kansas Ihcl Nebraska (9). Colorado (16) Oklahoma (21) Iowa State Missouri Oklahoma State Sig 8) er Montana Temple New Mexico State Kansas Utah State Colorado (9) Oklahoma Iowa State Icl Missouri Oklahoma State Vanasas Utah State Colorado (9) Oklahoma Iowa State Ihcl Missouri Oklahoma State Incl Iowa | 26-25 | W W L L W W W W L L L W W W W L L L W W W W L L L W | S 14 h S 21 a O 5 h O 12 a O 26 h N 9 a N 16 a N 23 h Cotton Bowl J 1 n 1997 (11-1/7 Coach: Bill Sr Final Rankin, S 6 a S 13 h S 27 h O 4 a O 11 h O 18 h O 18 h O 15 h N 1 a N 8 h N 15 h N 22 a N 8 h N 15 h N 22 a Fiesta Bowl D 31 n 1998 (11-2/8 Coach: Bill Sr Big 12 North | (17) Cincinnati (16) Rice. (16) Nebraska (6) (22) Missouri (21) Texas A&M (16) Oklahoma (13) Kansas (9) Colorado (6) (14) Iowa State [hc] (19) Brigham Young (5) (14) Brigham Young (5) (14) Brigham Young (5) (15) Big 12) nyder (20) Tokas A&M (16) Oklahoma (17) Nebraska (3) (22) Missouri (20) Texas A&M (14) [hc] (14) Oklahoma (13) Texas Tech (11) Kansas (10) Colorado (9) Iowa State (Tempe, Ariz.) (10) Syracuse (14) (3-0 Big 12) nyder | 35-0 34-7 3-39 35-10 23-20 42-35 38-12 0-12 35-20 15-19 47-7 23-20 58-0 26-56 41-11 36-17 26-7 13-2 48-16 37-20 28-3 | W W W W W W W W W W W W W W W W W W W |
| N 3 N 10 N 17 1985 (1-1 Coach: Jir S 7 14 Interim C: S 21 S 28 O 19 O 26 N 2 N 9 O 26 N 2 N 9 O 33 1986 (2-9 Coach: Sta S 6 S 13 S 0 S 6 S 13 S 0 S 14 O 19 O 25 N 16 N 23 D 19 O 19 O 25 N 16 N 23 D 19 O 19 O 25 N 16 N 2 D 19 O 19 O 25 N 16 N 23 D 19 O 19 O 25 N 16 N 23 D 18 O 25 N 18 O 25 N 18 O 25 N 18 O 25 N 2 D 18 O 25 N 18 O 25 N 2 D 18 O 25 N 18 O 25 N 18 O 25 N 18 O 25 N 2 D 18 O 25 N 15 N 15 N 15 N 15 N 22 D 1987 (0-16 Coach: Sta | a lowa State | | | N 17 1991 (7- Coach: B S 7 S 14 S 21 S 28 O 19 O 26 N 2 N 9 N 16 N 23 1992 (5- Coach: B S 26 O 3 O 17 O 24 O 31 N 5 N 14 Coca Co D 5 | 4/4-3 E 4/4-3 E 6/4-3 E 6/2-5 | Colorado (2) Sig 8) er Indiana State. Idaho State Northern Illinois Washington (4) Kansas Ihcl. Nebraska (9). Colorado (16) Oklahoma (21) Iowa State Missouri. Oklahoma State Sig 8) er Montana Temple New Mexico State Kansas Utlah State Colorado (9) Oklahoma Illinois New Mexico State Kansas Utlah State Colorado (9) Oklahoma Iowa State [hc] Missouri Oklahoma State ! I (Tokyo, Japan) Nebraska (11) 2-1 Big 8) er 20th-AP, 18th-CNN/USA Today Coaches, UPI | | W W L L W W W W L L L W L L W L L L W L L L L W L L L W L L W L L L W L L W L L W L L W L L W L W L L W L W L L W L W L L W L W L W L W L W L W L W L W L W L W L W L W L W L W L W L W L W L W W L W W L W W L W W L W W L W W L W | S 14 h S 21 a O 5 h O 12 a O 26 h N 9 a N 16 a N 23 h Cotton Bowl J 1 n 1997 (11-1/7 Coach: Bill Sr Final Rankin, S 6 a S 13 h S 27 h O 4 a O 11 h O 18 h O 18 h O 15 h N 1 a N 8 h N 15 h N 22 a N 8 h N 15 h N 22 a Fiesta Bowl D 31 n 1998 (11-2/8 Coach: Bill Sr Big 12 North | (17) Cincinnati (16) Rice. (16) Nebraska (6) (22) Missouri (21) Texas A&M (16) Oklahoma (13) Kansas (9) Colorado (6) (14) Iowa State [hc] (Oallas, Texas) (14) Brigham Young (5) I-1 Big 12) nyder gs: 8th-AP, 7th-ESPW/USA Today Coaches (21) Northern Illinois (20) Ohio (18) Bowling Green (17) Nebraska (3) (22) Missouri (20) Texas A&M (14) [hc] (14) Oklahoma (13) Texas Tech (11) Kansas (10) Colorado (9) Iowa State (Tempe, Ariz.) (10) Syracuse (14) 3-0 Big 12) nyder (Division Champions gs: 10th-AP, 9th-ESPW/USA Today Coaches | 35-0 34-7 3-39 35-10 23-20 42-35 38-12 0-12 35-20 15-19 47-7 23-20 58-0 26-56 41-11 36-17 26-7 13-2 48-16 37-20 28-3 35-18 | W W W W W W W W W W W W W W W W W W W |
| N 3 N 10 N 17 1985 (1-1 Coach: Jir S 7 14 Interim C S 21 S 28 O 5 O 19 O 26 N 2 N 9 N 16 N 23 1986 (2-9 Coach: Sta A 30 S 6 S 13 S 20 O 4 O 18 O 25 N 1 N 8 N 15 N 22 1987 (0-1 Coach: Sta S 5 | a lowa State | | | N 17 1991 (7-Coach: B S 7 S 14 S 21 S 28 S 7 S 14 S 21 S 28 S 7 S 14 S 21 | 4/4-3 E 4/4-3 E 6/2-5 | Colorado (2) Sig 8) er Indiana State | | W W L L L W W W L L L L W W L L L L W W L L L L W W L W L L L W L W L W W L W W M M M M | S 14 h S 21 a O 5 h O 12 a O 5 h O 19 a O 26 h N 9 a N 16 a N 23 h Cotton Bowl J 1 n 1997 (11-1/7 Coach. Bill Sr Final Rankin. S 6 a S 13 h S 27 a O 11 h O 18 h O 25 a N 1 a N 15 h N 22 a Fiesta Bowl D 31 n 1998 (11-2/8 Coach. Bill Sr Big 12 North Final Rankin. S 5 h | (17) Cincinnati (16) Rice. (16) Nebraska (6) (22) Missouri (21) Texas A&M (16) Oklahoma (13) Kansas (9) Colorado (6) (14) Iowa State [hc] (14) Brigham Young (5) (14) Brigham Young (5) (14) Brigham Young (5) (14) Brigham Young (5) (15) Morthern Illinois (20) Ohio (18) Bowling Green (17) Nebraska (3) (22) Missouri (20) Texas A&M (14) [hc] (14) Oklahoma (13) Texas Tech (11) Kansas (10) Colorado (9) Iowa State (Tempe, Ariz.) (10) Syracuse (14) (3-0 Big 12) nyder 10 Division Champions 10 Colorado 10 Division Champions | 35-0 34-7 3-39 35-10 23-20 42-35 38-12 0-12 35-20 15-19 47- 7 23-20 26-56 41-11 36-17 26- 7 13- 2 48-16 37-20 28- 3 35-18 | W W W W W W W W W W W W W W W W W W W |
| N 3 N 10 N 17 1985 (1-1 Coach: Jir S 7 Interim C S 21 S 28 O 5 O 19 O 26 N 2 N 9 N 16 N 23 N 9 N 23 N 9 N 23 N 9 N 16 S 30 S 30 S 30 S 30 S 30 S 13 S 20 O 19 O 19 O 19 O 19 O 19 O 19 O 19 O 19 | a lowa State | | | N 17 1991 (7- Coach: B S 7 S 14 S 21 S 28 O 12 O 19 O 26 N 2 N 9 N 16 N 23 1992 (5- Coach: B S 19 S 26 O 3 O 10 O 17 O 24 O 31 N 5 N 14 N 21 Coca Col D 5 1993 (9- Coach: B Final Rai S 4 S 4 | 4/4-3 E 4/4-3 E 6/4-3 E 6/2-5 | Colorado (2) Sig 8) er Indiana State Idaho State Northern Illinois Washington (4) Kansas Ihcl Nebraska (9) Colorado (16) Oklahoma (21) Iowa State Missouri Oklahoma State Sig 8) er Montana Temple New Mexico State Kansas Utah State Colorado (9) Oklahoma Lolowa State Ihcl Missouri Oklahoma State Yeansas Utah State Colorado (9) Oklahoma State Ihcl Missouri Oklahoma State (17 (Ny. Japan) Nebraska (11) 2-1 Big 8) er 2-20th-AP, 18th-CNIV,USA Today Coaches, UPI New Mexico State Western Kentucky | | W W L L L W W W L L L W W W W W W W W W | S 14 h S 21 a O 5 h O 12 a O 26 h N 9 a N 16 a N 23 h Cotton Bowl J 1 n 1997 (11-1/7 Coach: Bill Sr Final Rankin, S 6 a S 13 h S 27 h O 4 a O 11 h O 18 h N 25 a N 1 a N 8 h N 15 a N 8 h N 15 a Fiesta Bowl D 31 n 1998 (11-2/8 Coach: Bill Sr Big 12 North Final Rankin, S 5 il 2 h | (17) Cincinnati (16) Rice. (16) Nebraska (6) (22) Missouri (21) Texas A&M (16) Oklahoma (13) Kansas (9) Colorado (6) (14) Iowa State [hc] (19) Brigham Young (5) (14) Brigham Young (5) (14) Brigham Young (5) (14) Brigham Young (5) (15) Big 12) nyder (28) Northern Illinois (29) Ohio (18) Bowling Green (17) Nebraska (3) (22) Missouri (20) Texas A&M (14) [hc] (14) Oklahoma (13) Texas Tech (11) Kansas (10) Colorado (9) Iowa State (Tempe, Ariz.) (10) Syracuse (14) (3-0 Big 12) nyder (15) Northern Illinois (16) Iodiana State (6) Indiana State | 35-0 34-7 3-39 35-10 23-20 42-35 38-12 0-12 35-20 15-19 47-7 23-20 58-0 26-56 41-11 36-17 26-7 13-2 48-16 37-20 28-3 35-18 | WWWWWWWWWWWWWWWWWWWWWWWWWWWWWWWWWWWWWW |
| N 3 N 10 N 17 1985 (1-1 Coach: Jir S 7 S 14 Interim C S 21 S 28 O 5 O 19 O 26 N 2 N 9 N 13 O 5 O 3 O 4 O 25 N 1 N 8 N 2 O 4 O 25 N 1 N 2 O 25 N 2 O | a lowa State | | T N L L L L L L N L L L L L L L L L L L | N 17 1991 (7- Coach: B S 7 S 14 S 21 S 26 N 2 N 9 N 16 N 23 1992 (5- Coach: B S 19 S 26 O 30 O 10 O 17 O 24 O 31 N 5 N 14 N 21 Coca Col D 5 1993 (9- Coach: B Final Rai S 4 S 11 S 18 | 4/4-3 E A/4-3 | Colorado (2) Sig 8) er Indiana State | | W W L L L W W W L L L W W L L L W W W W | S 14 h S 21 a O 5 h O 12 a O 26 h N 9 a N 16 a N 23 h Cotton Bowl J 1 n 1997 (11-1/7 Coach: Bill Sr Final Rankin, S 6 a S 13 h O 11 h O 18 a N 1 a N 1 a N 1 a N 1 a N 1 a Fiesta Bowl D 31 n 1998 (11-2/8 Coach: Bill Sr Big 12 North Final Rankin, S 5 h S 19 h | (17) Cincinnati (16) Rice. (16) Nebraska (6) (22) Missouri (21) Texas A&M (16) Oklahoma (13) Kansas (9) Colorado (6) (14) Iowa State [hc] (14) Brigham Young (5) (14) Brigham Young (5) (14) Brigham Young (5) (14) Brigham Young (5) (15) Morthern Illinois (20) Ohio (18) Bowling Green (17) Nebraska (3) (22) Missouri (20) Texas A&M (14) [hc] (14) Oklahoma (13) Texas Tech (11) Kansas (10) Colorado (9) Iowa State (Tempe, Ariz.) (10) Syracuse (14) (3-0 Big 12) (4) Oklahoma (5) Order AP 9th-ESPM/USA Today Coaches (6) Indiana State (6) Texas (6) Texas (6) Texas | 35-0 34-7 3-39 35-10 23-20 42-35 38-12 0-12 35-20 15-19 47-7 23-20 58-0 26-56 41-11 36-17 26-7 13-2 48-16 37-20 28-3 35-18 | WWWWWWWWWWWWWWWWWWWWWWWWWWWWWWWWWWWWWW |
| N 3 N 10 N 17 1985 (1-1 Coach: Jir S 7 14 Interim C: S 21 S 28 0 19 0 26 N 2 N 9 0 26 N 2 N 9 0 26 N 2 N 9 0 4 0 18 0 23 1986 (2-9 Coach: Sta A 30 S 6 S 13 S 20 0 4 0 18 0 25 N 15 N 2 1987 (0-1 Coach: Sta S 5 S 19 0 3 | a lowa State | | T N L L L L L L N L L L L L N L L L L L | N 17 1991 (7-Coach: B 5 7 8 14 8 21 8 28 9 19 0 19 0 26 N 2 N 9 16 N 23 1992 (5-Coach: B 5 26 0 3 0 10 0 17 0 24 0 31 N 5 N 14 N 21 Coca Col D 5 1993 (9-Coach: B Final Rai S 4 8 11 8 18 8 25 | 4/4-3 E 4/4-3 E h h h a h a a h a a a h a a a h a a a h a a a h a a a h a a a h a a a h h a a a a a a a a a a a a a | Colorado (2) Sig 8) er Indiana State. Idaho State Idaho State Washington (4) Kansas Ihcl. Nebraska (9). Colorado (16) Oklahoma (21) Iowa State Sig 8) er Montana Temple New Mexico State Kansas Utah State Utah State Utah State Itah State | | W W L L L W W W L L L W L W L L W W W W | S 14 h S 21 a O 5 h O 12 a O 5 h O 12 a O 26 h N 9 a N 16 a N 23 h Cotton Bowl J 1 n 1997 (11-1/7 Coach: Bill Sr Final Rankin, S 6 a S 13 h O 4 a O 11 h O 18 h O 18 h N 15 a N 1 a N 8 h N 15 a Fiesta Bowl D 31 n 1998 (11-2/8 Coach: Bill Sr Big 12 North Final Rankin, S 5 h S 12 h S 19 h S 26 h | (17) Cincinnati (16) Rice. (16) Nebraska (6) (22) Missouri (21) Texas A&M (16) Oklahoma (13) Kansas (9) Colorado (6) (14) Iowa State [hc] (Oallas, Texas) (14) Brigham Young (5) I-1 Big 12) nyder gs: 8th-AP, 7th-ESPWUSA Today Coaches (21) Northern Illinois (20) Ohio (18) Bowling Green (17) Nebraska (3) (22) Missouri (20) Texas A&M (14) [hc] (14) Oklahoma (13) Texas Tech (11) Kansas (10) Colorado (9) Iowa State (Tempe, Ariz.) (10) Syracuse (14) 3-0 Big 12) nyder Division Champions gs: 10th-AP, 9th-ESPWUSA Today Coaches (6) Indiana State (5) Northern Illinois (5) Texas (5) Louisiana-Monroe | 35-0 34-7 3-39 35-10 23-20 42-35 38-12 0-12 35-20 | W W W W W W W W W W W W W W W W W W W |
| N 3 N 10 N 17 1985 (1-1 Coach: Jir S 7 14 Interim C S 21 S 28 O 5 O 19 O 26 N 2 N 9 N 16 N 23 1986 (2-9 Coach: Sta A 30 S 6 S 13 S 6 S 13 S 0 4 O 18 O 25 N 1 N 2 1987 (0-1 Coach: Sta S 5 S 19 S 20 O 3 O 3 O 10 | a lowa State | | T N L L L L L L L L L L L L L L L L L L | N 17 1991 (7-Coach: B S 7 S 14 S 21 S 28 S 12 S 28 S 12 S 28 S 19 S 26 S 2 | 4/4-3 E ill Snyd h h h a h h a a h h a a h h a a h h a a h h a a h h a a h h a a a h h a a a h h a a a h h a a a h h a a a h h a a h h a a h h a a h h a a h h a a h h a h h a h h a h h a h h h a h h h h h h h h h h | Colorado (2) Sig 8) er Indiana State | | W W L L L W W W W L L L W W W W L L L W | S 14 h S 21 a O 5 h O 12 a O 5 h O 12 a O 26 h N 9 a N 16 a N 23 h Cotton Bowl J 1 n 1997 (11-1/7 Coach: Bill Sr Final Rankin, S 6 a S 13 h S 27 h O 4 a O 11 h O 18 h O 22 a Fiesta Bowl D 31 n 1998 (11-2/8 Coach: Big 12 h S 12 h S 12 h S 12 h S 26 h O 10 a | (17) Cincinnati (16) Rice (16) Nebraska (6) (22) Missouri (21) Texas A&M (16) Oklahoma (13) Kansas (9) Colorado (6) (14) Iowa State [hc] (Dallas, Texas) (14) Brigham Young (5) 1-1 Big 12) nyder gs: 8th-AP, 7th-ESPN/USA Today Coaches (21) Northern Illinois (20) Ohio (18) Bowling Green (17) Nebraska (3) (22) Missouri (20) Texas A&M (14) [hc] (14) Oklahoma (13) Texas Tech (11) Kansas (10) Colorado (9) Iowa State (Tempe, Ariz.) (10) Syracuse (14) 3-0 Big 12) nyder (10) Syracuse (14) 3-0 Big 12) nyder (15) Northern Illinois (5) Texas (5) Northern Illinois (5) Texas (5) Colorado (14) | 35-0 34-7 3-39 35-10 23-20 42-35 38-12 0-12 35-20 15-19 47- 7 23-20 26-56 41-11 36-17 26- 7 13- 2 48-16 37-20 28- 3 35-18 | W W W W W W W W W W W W W W W W W W W |
| N 3 N 10 N 17 1985 (1-1 Coach: Jir S 7 14 Interim C S 21 S 28 O 19 O 26 N 2 N 9 O 5 O 5 O 5 O 5 O 5 O 19 O 26 N 2 N 9 O 4 O 18 O 23 S 6 S 10 S 6 S 10 S 10 S 10 S 10 S 10 S 10 S 10 S 10 | a lowa State | | T N L L L L L L L L L L L L L L L L L L | N 17 1991 (7-Coach: B 5 7 8 14 8 21 8 28 9 19 0 19 0 26 N 2 N 9 16 N 23 1992 (5-Coach: B 5 26 0 3 0 10 0 17 0 24 0 31 N 5 N 14 N 21 Coca Col D 5 1993 (9-Coach: B Final Rai S 4 8 11 8 18 8 25 | 4/4-3 E 4/4-3 E h h h a h a a h a a a h a a a h a a a h a a a h a a a h a a a h a a a h h a a a a a a a a a a a a a | Colorado (2) Sig 8) er Indiana State. Idaho State Idaho State Washington (4) Kansas Ihcl. Nebraska (9). Colorado (16) Oklahoma (21) Iowa State Sig 8) er Montana Temple New Mexico State Kansas Utah State Utah State Utah State Itah State | | W W L L L W W W L L L W L W L L W W W W | S 14 h S 21 a O 5 h O 12 a O 5 h O 12 a O 26 h N 9 a N 16 a N 23 h Cotton Bowl J 1 n 1997 (11-1/7 Coach: Bill Sr Final Rankin, S 6 a S 13 h O 4 a O 11 h O 18 h O 18 h N 15 a N 1 a N 8 h N 15 a Fiesta Bowl D 31 n 1998 (11-2/8 Coach: Bill Sr Big 12 North Final Rankin, S 5 h S 12 h S 19 h S 26 h | (17) Cincinnati (16) Rice. (16) Nebraska (6) (22) Missouri (21) Texas A&M (16) Oklahoma (13) Kansas (19) Colorado (6) (14) Iowa State (hc) ((Dallas, Texas) (14) Brigham Young (5) 1-1 Big 12) nyder gs. 8th-AP, 7th-ESPW/USA Today Coaches (21) Northern Illinois (20) Ohio (18) Bowling Green (17) Nebraska (3) (22) Missouri (20) Texas A&M (14) (hc) (14) Oklahoma (13) Texas Tech (11) Kansas (10) Colorado (9) Iowa State (Tempe, Ariz.) (10) Syracuse (14) 3-0 Big 12) nyder Division Champions gs: 10th-AP, 9th-ESPW/USA Today Coaches (6) Indiana State (5) Northern Illinois (5) Texas (5) Louisiana-Monroe (5) Colorado (14) (4) Oklahoma State | 35-0 34-7 3-39 35-10 23-20 42-35 38-12 0-12 35-20 15-19 47- 7 23-20 26-56 41-11 36-17 26- 7 13- 2 48-16 37-20 28- 3 35-18 | W W W W W W W W W W W W W W W W W W W |

52 — #FAMILY



| 31 a 7 a | (4) Kansas | 54-6 | W | 2003 (11-4/ | (6_2 Rig 12) | | | 2008 (5-7/2-6 | Rig 12) | |
|--|---|--|---|---|--|---------------------------------------|---|--|--|---|
| | (4) Baylor | | W | Coach: Bill S | | | | Coach: Ron Pr | | |
| , a | (2) Nebraska (11) | | W | | erence Champions | | | A 30 h | North Texas | 45-6 |
| 21 a | (2) Missouri (19) | | W | | | 00 | | S 6 h | | |
| | | 31-23 | VV | | ngs: 14th-AP, 13th-ESPN/USA Today Coach | | | | Montana State | |
| | nionship Game (St. Louis, Mo.) | | | | n (7) California# | | W | S 17 a | Louisville | |
| 5 n | | 33-36 (201) | L | | h (7) Troy State | | W | S 27 h | Louisiana | |
| nmo Bowl (S | San Antonio, Texas) | | | S 6 I | h (7) McNeese State | 55-14 | W | 0 4 h | Texas Tech (7) | 28-58 |
| 29 n | (4) Purdue | 34-37 | L | S 13 I | h (7) Massachusetts | 38- 7 | W | 0 11 a | Texas A&M | 44-30 |
| | | | | S 20 I | h (6) Marshall | 20-27 | L | 0 18 a | Colorado | 13-14 |
| te. Kansas S | State earned its first No. 1 ranking in so | chool history from N | Inv 8- | | a (16) Texas (13) | | Ē | 0 25 h | Oklahoma (4) | |
| | ESPN/USA Today Coaches Poll. | shoot motory from m | 01.0 | 0 11 | | | Ĺ | N 1 a | Kansas | |
| v. 29 III LIIU E | ESFIN/ USA IUUAY UUACIIES FUII. | | | | | | | | | |
| 00 (44 4 77) | 4.00 | | | | h Colorado | | W | N 8 a | Missouri (13) | |
| 99 (11-1/7- | | | | | h Kansas | | W | N 15 h | Nebraska | |
| ach: Bill Sny | yder | | | N 1 I | h Baylor [hc] | 38-10 | W | N 22 h | Iowa State | 38-30 |
| 12 North D | Division Co-Champions | | | N 8 a | a Iowa State | 45-0 | W | | | |
| al Ranking. | ys: 6th-AP, 6th-ESPN/USA Today Coaches | S | | N 15 a | a Nebraska (18) | 38-9 | W | 2009 (6-6/4-4 | Riσ 12) | |
| 11 h | (17) Temple | | W | | h (19) Missouri | | W | Coach: Bill Sn | | |
| 18 h | (16) Texas-El Paso | | W | | mpionship Game (Kansas City, Mo.) | | | S 5 h | Massachusetts | 21 17 |
| | | | | | | 05.7 | 11/ | | | |
| 25 a | (15) Iowa State | | W | D 6 | | 35- / | W | S 12 a | Louisiana | |
| 2 a | (13) Texas (15) | | W | | (Tempe, Ariz.) | | | S 19 a | UCLA | |
| 9 h | (9) Kansas | 50- 9 | W | J 2 i | n (8) Ohio State (7) | 28-35 | L | S 26 h | Tennessee Tech | 49-7 |
| 16 h | (9) Utah State | 40- 0 | W | # BCA Clas | ssic (Kansas City, Mo.) | | | 0 3 n | Iowa State (Kansas City, Mo.) | 24-23 |
| 23 a | (7) Oklahoma State | | W | 2011 0100 | | | | 0 10 a | Texas Tech | |
| | | | | | | | | 0 10 u | | |
| 30 h | (6) Baylor [hc] | | W | 0001117 | P: . 10) | | | 0 1/ !! | Texas A&M | |
| 6 h | (6) Colorado | | W | 2004 (4-7/2-6 | | | | 0 24 h | Colorado [hc] | |
| 13 a | (5) Nebraska (7) | | L | Coach: Bill Sny | vder . | | | 0 31 a | Oklahoma (22) | 30-42 |
| 20 h | (9) Missouri | | W | S 4 h | (12) Western Kentucky | 27-13 | W | N 7 h | Kansas | |
| | (San Diego, Calif.) | | ** | S 11 h | (13) Fresno State | | Ë | N 14 h | Missouri | |
| | | 04.00 | W | | | | | | | |
| 29 n | (7) Washington | 24-20 | W | S 18 h | Louisiana-Lafayette | | W | N 21 a | Nebraska | 3-1/ |
| | | | | 0 2 a | Texas A&M | 30-42 | L | | | |
| 0 (11-3/6-2 | -2 Big 12) | | | 0 9 a | Kansas | 28-31 | L | 2010 (7-6/3-5 | i Big 12) | |
| ch: Bill Sny | | | | 0 16 h | Oklahoma (2) | | Ĺ | Coach: Bill Sn | | |
| | Division Co-Champions | | | 0 10 II | Nebraska | | W | S 4 h | UCLA | 21.00 |
| | | | | | | | | | | |
| | ys: 9th-AP, 8th-ESPN/USA Today Coache: | | | 0 30 h | Texas Tech [hc] | | L | S 11 h | Missouri State | |
| 26 n | (8) Iowa# (Kansas City, Mo.) | 27- 7 | W | N 6 a | Missouri | 35-24 | W | S 18 n | Iowa State | 27-20 |
| 2 h | (8) Louisiana Tech | | W | N 13 a | Colorado | 31-38 | L | S 25 h | UCF | 17-13 |
| 16 h | (7) Ball State | | W | N 20 h | Iowa State | | Ĺ | 0 7 h | Nebraska (6) | |
| | | | | N ZU II | IUWa State | 23-37 | L | | | |
| 23 h | (4) North Texas | | W | | | | | 0 14 a | Kansas | |
| 30 a | (5) Colorado | 44-21 | W | 2005 (5-6/2-6 | Big 12) | | | 0 23 a | Baylor | 42-47 |
| 7 a | (4) Kansas | 52-13 | W | Coach: Bill Sny | vder . | | | 0 30 h | Oklahoma State (20) | 14-24 |
| 14 h | (2) Oklahoma (8) | | ï | S 3 h | Florida International | 35-21 | W | N 6 h | Texas | |
| 21 h | | | W | S 10 a | Marshall | | W | N 13 a | Missouri (20) | |
| | (10) Texas Tech [hc] | | | | | | | | | |
| 28 a | (10) Texas A&M | | L | S 24 h | North Texas | | W | N 20 a | Colorado | |
| 4 h | (19) Iowa State | 56-10 | W | 0 1 a | Oklahoma | 21-43 | L | N 27 a | North Texas | 49-41 |
| 11 h | (16) Nebraska (4) | 29-28 | W | 0 8 h | Kansas | 12-3 | W | New Fra Pins | tripe Bowl (Bronx, NY) | |
| | (9) Missouri | | W | 0 15 a | Texas Tech (13) | | Ë | D 30 n | Syracuse | 24.20 |
| 18 a | | 20-24 | VV | | | | | D 30 II | Syracuse | 34-30 |
| | nionship Game (Kansas City, Mo.) | | | 0 22 h | Texas A&M | | L | | | |
| 2 n | | 24-27 | L | 0 29 h | Colorado [hc] | | L | 2011 (10-3/7 | -2 Big 12) | |
| | (Dallas, Texas) | | | N 5 a | Iowa State | 17-45 | L | Coach: Bill Sn | vder | |
| 1 n | (11) Tennessee (21) | 35-21 | W | N 12 a | Nebraska | 25-27 | L | | rs: 15th-AP, 16th-ESPN/USA Today Coach | es 8th RCS |
| - " | (11) 10111100000 (21) 1111111111111111 | | | N 19 h | Missouri | | W | S 3 h | Eastern Kentucky | |
| 1 /C C/2 E | : D:= 10\ | | | N 1J II | MISSOUII | | ** | S 17 h | Kent State | |
| 1 (6-6/3-5 | | | | / / | | | | 0 1/ 11 | | |
| ch: Bill Sny | yder | | | 2006 (7-6/4-4 | | | | S 24 a | Miami | |
| | | | | | | | | 0 1 h | Baylor (17) | |
| 8 a | | | W | Coach: Ron Pri | | | | | | |
| 8 a´ | | | W | Coach: Ron Pri S 2 h | | 24-23 | W | 0 8 h | (20) Missouri | |
| 8 a´ 15 h | (12) Lousiana Tech | ppd | | S 2 h | Illinois State | | | | | 24-17 |
| 8 a 15 h 22 h | (12) Lousiana Tech(12) New Mexico State | ppd 64- 0 | W | S 2 h S 9 h | Illinois StateFlorida Atlantic | 45-0 | W | 0 15 a | (17) Texas Tech | 24-17 41-34 |
| 8 a 15 h 22 h 29 a | (12) Lousiana Tech | ppd 64- 0 37-38 | | S 2 h S 9 h S 16 h | Illinois State Florida Atlantic Marshall | 45-0 23-7 | W | 0 15 a 0 22 a | (17) Texas Tech(12) Kansas | 24-17 41-34 59-21 |
| 8 a 15 h 22 h 29 a 6 h | (12) Lousiana Tech(12) New Mexico State(11) Oklahoma (3)(12) Colorado | ppd 64- 0 37-38 6-16 | W L L | S 2 h S 9 h S 16 h S 23 h | Illinois State Florida Atlantic Marshall Louisville (8) | 45-0 23-7 6-24 | W W L | 0 15 a 0 22 a 0 29 h | (17) Texas Tech(12) Kansas(9) Oklahoma (8) | 24-17 41-34 59-21 17-58 |
| 8 a 15 h 22 h 29 a 6 h 13 a | (12) Lousiana Tech | ppd 64- 0 37-38 6-16 | W | S 2 h S 9 h S 16 h | Illinois State Florida Atlantic Marshall Louisville (8) | 45-0 23-7 6-24 3-17 | W | 0 15 a 0 22 a | (17) Texas Tech | 24-17 41-34 59-21 17-58 45-52 |
| 8 a 15 h 22 h 29 a 6 h 13 a | (12) Lousiana Tech(12) New Mexico State(11) Oklahoma (3)(12) Colorado | | W L L | S 2 h S 9 h S 16 h S 23 h | Illinois State Florida Atlantic Marshall Louisville (8) | 45-0 23-7 6-24 3-17 | W W L | 0 15 a 0 22 a 0 29 h | (17) Texas Tech(12) Kansas(9) Oklahoma (8) | 24-17 41-34 59-21 17-58 45-52 |
| 8 a 1 15 h 22 h 29 a 6 h 13 a 20 h | (12) Lousiana Tech | | W L L L | S 2 h S 9 h S 16 h S 23 h S 30 a O 7 h | Illinois State | 45-0 23-7 6-24 3-17 31-27 | W W L | 0 15 a 0 22 a 0 29 h N 5 a N 12 h | (17) Texas Tech | 24-17 41-34 59-21 17-58 45-52 53-50 |
| 8 a 1 15 h 22 h 29 a 6 h 13 a 20 h 27 h | (12) Lousiana Tech | | W L L L | S 2 h S 9 h S 16 h S 23 h S 30 a O 7 h O 14 h | Illinois State | 45-0 6-24 3-17 31-27 3-21 | W W L L | 0 15 a 0 22 a 0 29 h N 5 a N 12 h N 19 a | (17) Texas Tech | 24-17 41-34 59-21 17-58 45-52 53-50 17-13 |
| 8 a 15 h 22 h 29 a 6 h 13 a 20 h 27 h 3 a | (12) Lousiana Tech | ppd 64- 0 37-38 6-16 19-38 24-31 40- 6 42- 3 | W L L L W | S 2 h S 9 h S 16 h S 23 h S 30 a O 7 h O 14 h O 21 a | Illinois State | | W W L L W | 0 15 a 0 22 a 0 29 h N 5 a N 12 h N 19 a D 3 h | (17) Texas Tech | 24-17 41-34 59-21 17-58 45-52 53-50 17-13 |
| 8 a 15 h 22 h 229 a 6 h 13 a 220 h 227 h 3 a 10 a | (12) Lousiana Tech | ppd 64- 0 37-38 6-16 19-38 24-31 40- 6 42- 3 21-31 | W L L L W W | S 2 h S 9 h S 16 h S 23 h S 30 a O 7 h O 14 h O 21 a O 28 h | Illinois State Florida Atlantic Marshall Louisville (8) Baylor Oklahoma State Nebraska (21) Missouri (24) Iowa State [hc] | | W W L L W L | 0 15 a 0 22 a 0 29 h N 5 a N 12 h N 19 a D 3 h ATET COTTON 1 | (17) Texas Tech | 24-17 41-34 59-21 17-58 45-52 53-50 17-13 30-23 |
| 8 a 1 h 15 h 122 h 129 a 6 h 13 a 120 h 127 h 13 a 110 | (12) Lousiana Tech | ppd 64- 0 37-38 6-16 19-38 24-31 40- 6 42- 3 21-31 | W L L L W | S 2 h S 9 h S 16 h S 23 h S 30 a O 7 h O 14 h O 21 a | Illinois State | | W W L L W | 0 15 a 0 22 a 0 29 h N 5 a N 12 h N 19 a D 3 h | (17) Texas Tech | 24-17 41-34 59-21 17-58 45-52 53-50 17-13 30-23 |
| 8 a 15 h 222 h 229 a 6 h 13 a 200 h 27 h 3 a 10 a 17 h | (12) Lousiana Tech | ppd 64- 0 37-38 6-16 19-38 24-31 40- 6 42- 3 21-31 40- 7 | W L L L W W | S 2 h S 9 h S 16 h S 23 h S 30 a O 7 h O 14 h O 21 a O 28 h N 4 a | Illinois State Florida Atlantic Marshall Louisville (8) Baylor Oklahoma State Nebraska (21) Missouri (24) Iowa State [hc] Colorado | | W W L L W L | 0 15 a 0 22 a 0 29 h N 5 a N 12 h N 19 a D 3 h ATET COTTON 1 | (17) Texas Tech | 24-17 41-34 59-21 17-58 45-52 53-50 17-13 30-23 |
| 8 a 15 h 222 h 29 a 6 6 h 113 a 200 h 27 h 3 a 110 a 117 h 24 h | (12) Lousiana Tech | ppd 64- 0 37-38 6-16 19-38 24-31 40- 6 42- 3 21-31 40- 7 | W L L L W W U | S 2 h S 9 h S 16 h S 23 h S 30 a O 7 h O 14 h O 21 a O 28 h N 4 a N 11 h | Illinois State | | W W L L W L W W W | 0 15 a 0 22 a 0 29 h N 5 a N 12 h N 19 a D 3 h AT&T Cotton I J 6 n | (17) Texas Tech | 24-17 41-34 59-21 17-58 45-52 53-50 17-13 30-23 |
| 8 a 15 h 22 h 29 a 6 h 13 a 20 h 27 h 3 a 10 a 17 h 24 h | (12) Lousiana Tech | | W L L L W W U L | S 2 h S 9 h S 16 h S 23 h S 30 a O 7 h O 14 h O 21 a O 28 h N 4 a N 11 h N 18 a | Illinois State Florida Atlantic Marshall Louisville (8) | | W W L L W L | 0 15 a 0 22 a 0 29 h N 5 a N 12 h N 19 a D 3 h AT&T Cotton I J 6 n | (17) Texas Tech | 24-17 41-34 59-21 17-58 45-52 53-50 17-13 30-23 |
| 8 a 15 h 22 h 29 a 6 h 13 a 20 h 27 h 3 a 10 a 17 h 24 h | (12) Lousiana Tech | | W L L L W W U | S 2 h S 9 h S 16 h S 23 h S 30 a O 7 h O 14 h O 21 a O 28 h N 4 a N 11 h N 18 a Texas Bowl (H | Illinois State | | W W L L W L W W W | 0 15 a 0 22 a 0 29 h N 5 a N 12 h N 19 a D 3 h AT&T Cotton J 6 n | (17) Texas Tech | |
| 8 a 115 h 122 h 129 a 6 h 13 a 20 h 127 h 3 a 110 a 117 h 124 h 129 n 1 | (12) Lousiana Tech | | W L L L W W U L | S 2 h S 9 h S 16 h S 23 h S 30 a O 7 h O 14 h O 21 a O 28 h N 4 a N 11 h N 18 a | Illinois State Florida Atlantic Marshall Louisville (8) | | W W L L W L W W W | 0 15 a 0 22 a 0 29 h N 5 a N 12 h N 19 a D 3 h ATET COTON I J 6 n 2012 (10-3/7 Coach: Bill Sn Final Ranking | (17) Texas Tech | |
| 8 a 15 h 22 h 29 a 6 h 13 a 20 h 27 h 3 a 10 a 17 h 24 h ght.com B 29 n | (12) Lousiana Tech | | W L L L W W U L | S 2 h S 9 h S 16 h S 23 h S 30 a O 7 h O 14 h O 21 a O 28 h N 4 a N 11 h N 18 a Texas Bowl (H | Illinois State | | W W L L W L W W W | 0 15 a 0 22 a 0 29 h N 5 a N 12 h N 19 a D 3 h AT&T Cotton J 6 n | (17) Texas Tech | |
| 8 a 15 h 22 h 29 a 6 h 13 a 20 h 27 h 3 a 10 a 17 h 24 h ght.com B 29 n 6 (11-2/6-2 | (12) Lousiana Tech | | W L L L W W U L | S 2 h S 9 h S 16 h S 23 h S 30 a O 7 h O 14 h O 21 a N 4 a N 11 h N 18 a Texas Bowl (H.) | Illinois State Florida Atlantic Marshall Louisville (8) Baylor Oklahoma State Nebraska (21) Missouri (24) Iowa State [hc] Colorado Texas (4) Kansas Iowaton, Texas) Rutgers (16) | | W W L L W L W W W | 0 15 a 0 22 a 0 29 h N 5 a N 12 h N 19 a D 3 h ATEL Cotton I J 6 Coach: Bill Sn Final Ranking S 1 h | (17) Texas Tech | |
| 8 a a 15 h 22 h 29 a 6 6 h 13 a a 20 h 27 h 3 a 10 a 17 h 24 h Both.com B. 29 n Cath.sign.com B. 2 (11-2/6-; ch: Bill Sny | (12) Lousiana Tech | | W L L L W W U L | S 2 h S 9 h S 16 h S 23 h S 30 a O 7 h O 14 h O 21 a O 28 h N 11 h N 18 a Texas Bowl (H, D 28 n | Illinois State Florida Atlantic Marshall Louisville (8) Baylor Oklahoma State Nebraska (21) Missouri (24) Iowa State Ihc Colorado Texas (4) Kansas Iouston, Texas) Rutgers (16) Big 12) | | W W L L W L W W W | 0 15 a 0 22 a 0 29 h N 5 a N 12 h N 19 a D 3 h ATET Cotton I J 6 n 2012 (10-3/T Coach: Bill Sn Final Ranking S 8 h | (17) Texas Tech | |
| 3 a 1.5 h 2.2 h 2.2 h 2.2 h 3.3 a 3.2 h 3.3 a 3.2 h 3.3 a 3.3 a 3.3 h 3.4 h 3. | (12) Lousiana Tech | | W L L L W W L W | S 2 h S 9 h S 16 h S 23 h S 30 a O 7 h O 14 h O 21 a O 28 h N 11 h N 18 a Texas Bowl (H D 28 n | Illinois State Florida Atlantic Marshall Louisville (8) Baylor Oklahoma State Nebraska (21) Missouri (24) Iowa State [hc] Colorado Texas (4) Kansas Ouston, Texas) Rutgers (16) Big 12) Ince | | W W L L W L W W W | 0 15 a 0 22 a 0 29 h N 5 a N 12 h N 19 a D 3 h AT&T Cotton I J 6 n 2012 (10-3/7- Coach: Bill Sn Final Rankin, S 1 h S 8 h S 15 h | (17) Texas Tech | |
| 8 a a 15 h 222 h 229 a 66 h 13 a a 200 h 27 h 3 a 117 h 24 h 24 h 29 n P 2 (11-2/6-2 th: Bill Snyl I Ranking. 18 h 18 | (12) Lousiana Tech (12) New Mexico State (11) Oklahoma (3) (12) Colorado (24) Texas Tech Texas A&M. Kansas Ihcl Iowa State Nebraska (2) Louisiana Tech Missouri Bowl (Phoenix, Ariz.) Syracuse (18) 2-2 Big 12) yet Western Kentucky. | | W L L L W W U W | S 2 h S 9 h S 16 h S 23 h S 30 a O 7 h O 14 h O 21 h N 4 a N 11 h N 18 a Texas Bowl (H D 28 n | Illinois State Florida Atlantic Marshall Louisville (8) Baylor Oklahoma State Nebraska (21) Missouri (24) Iowa State (hcl Colorado Texas (4) Kansas Bouston, Texas) Rutgers (16) Big 12) nnce Auburn (14) | | W W L L W W W W L | 0 15 a 0 22 a 0 29 h N 5 a N 12 h N 19 a D 3 h AT&T Coton J 6 n 2012 (10-3/7- Coach: Bill Sn Final Ranking S 1 h S 8 h S 15 h S 29 a | (17) Texas Tech | |
| 3 a a 1.5 h | (12) Lousiana Tech | | W L L L W W L W | S 2 h S 9 h S 16 h S 23 h S 30 a O 7 h O 14 h O 21 a N 11 h N 18 a Texas Bowl (H) D 28 h Coach: Ron Pri S 8 h | Illinois State Florida Atlantic Marshall Louisville (8) Baylor Oklahoma State Nebraska (21) Missouri (24) Iowa State [hc] Colorado Texas (4) Kansas Ouston, Texas) Rutgers (16) Big 12) Ince | | W W L L W L W W W | 0 15 a 0 22 a 0 29 h N 5 a N 12 h N 19 a D 3 h ATET Cotton J 6 n 2012 (10-3/T Coach: Bill Sn Final Ranking S 1 h S 8 h S 15 9 a 0 6 h | (17) Texas Tech | |
| 8 a a 15 h 222 h 229 a 26 h 13 a 220 h 13 a 220 h 27 h 3 a 110 a 117 h 24 h 24 h 24 h 25 y 1 Ranking: 17 h 17 h 18 h 17 h 18 h 17 h 18 h 19 | (12) Lousiana Tech (12) New Mexico State (11) Oklahoma (3) (12) Colorado (24) Texas Tech Texas A&M. Kansas Ihcl Iowa State Nebraska (2) Louisiana Tech Missouri Bowl (Phoenix, Ariz.) Syracuse (18) 2-2 Big 12) yet Western Kentucky. | | W L L L W W U W | S 2 h S 9 h S 16 h S 23 h S 30 a O 7 h O 14 h O 21 h N 4 a N 11 h N 18 a Texas Bowl (H D 28 n | Illinois State Florida Atlantic Marshall Louisville (8) Baylor Oklahoma State Nebraska (21) Missouri (24) Iowa State (hcl Colorado Texas (4) Kansas Bouston, Texas) Rutgers (16) Big 12) nnce Auburn (14) | | W W L L W W W W L | 0 15 a 0 22 a 0 29 h N 5 a N 12 h N 19 a D 3 h AT&T Coton J 6 n 2012 (10-3/7- Coach: Bill Sn Final Ranking S 1 h S 8 h S 15 h S 29 a | (17) Texas Tech | |
| 8 a a 15 h 222 h 229 a 6 h 13 a 20 h 27 h 3 a 10 a 117 h 24 h 24 h 25 h: Bill Sny I Ranking. 18 h 17 h 14 h 14 h | (12) Lousiana Tech | | W L L L W W W L L W W W W W W W W W W W | S 2 h S 9 h S 16 h S 23 h S 30 a O 7 h O 14 h O 21 a O 28 h N 4 a N 11 h N 18 a Texas Bowl (H D 28 n Coach: Ron Pri S 1 a S 8 h S 15 h | Illinois State Florida Atlantic Marshall Louisville (8) Baylor Oklahoma State Nebraska (21) Missouri (24) Illowa State [hc] Colorado Texas (4) Kansas Pouston, Texas) Rutgers (16) Big 12) nce Auburn (14) San Jose State Missouri State | | W W L L W W W W L L | 0 15 a 0 22 a 0 29 h N 5 a N 12 h N 19 a D 3 h ATET Cotton I J 6 n 2012 (10-3/7 Coach: Bill Sn Final Ranking S 8 h S 15 h S 29 a 0 6 h 0 13 a | (17) Texas Tech | |
| 8 a a 15 h 22 h 229 a 66 h 13 a 200 h 27 h 3 a 10 a 17 h 24 h h 27 h 31 Sny 11 Ranking. 31 h 7 h 14 h 121 h | (12) Lousiana Tech | | W L L L W W W L W W W W W W W W W W W W | S 2 h S 9 h S 16 h S 23 h S 30 a O 7 h O 14 h O 21 a O 28 h N 11 h N 18 a Texas Bowl (H, D 28 n PT (5-7/3-5 Coach: Ron Pri S 1 a S 8 h S 15 h S 29 a | Illinois State Florida Atlantic Marshall Louisville (8) Baylor Oklahoma State Nebraska (21) Missouri (24) Iowa State [hc] Colorado Texas (4) Kansas Jouston, Texas) Rutgers (16) Big 12) nce Auburn (14) San Jose State Missouri State Texas (7) | | W W L L W W W W L L | 0 15 a 0 22 a 0 29 h N 5 a N 12 h N 19 a D 3 h ATET Cotton I J 6 n 2012 (10-3/7- Coach: Bill Sn Final Rankin S 1 h S 15 h S 29 a 0 6 13 a 0 20 a | (17) Texas Tech | |
| 8 a a 15 h 15 h 16 h 17 h 18 | (12) Lousiana Tech | ppd 64-0 37-38 68-0 68-13 27-20 31-35 | W L L L W W W W W W W W W L L | S 2 h S 9 h S 16 S 23 h S 23 h S 30 a O 7 h O 14 h O 28 h N 4 a N 11 h N 18 a Texas Bowl (H , D 28 n 2007 (5-7/3-5 Coach: Ron Pri S 1 a S 8 h S 15 h S 29 a O 6 h | Illinois State Florida Atlantic Marshall Louisville (8) Baylor Oklahoma State Nebraska (21) Missouri (24) Iowa State Ihel Colorado Texas (4) Kansas Ouston, Texas Rutgers (16) Big 12) nce Auburn (14) San Jose State Missouri State Illinois State Illinois State Missouri State Illinois State Il | | W U L U W W U L U W W W U L U W W W U L U W W W U L U W W W U U U W W W W U U U W W W W U U U W W W W U U U W W W W U U U W W W W U U U W W W W U U U W W W W U U U W W W W U U U W W W W U U U W W W W U U U W W W W U U U W W W W U U U W W W W U U U W W W W U U U W W W W U U U W W W W U U U W W W W U U U W W W U U U W W W W U U U W W W W U U U W W W W U U U W W W W U U U W W W U U U W W W W U U U W W W U U W W W U U U W W W W U U U W W W U U W W W W U U W W W W U U W W W W U U W W W W U U W W W W U U W W W W U W W W W U W W W W U W W W W U W W W W U W W W W W W U W | 0 15 a 0 22 a 0 29 h N 5 a N 12 h N 19 a D 3 h AT&T Cotton I J 6 n 2012 (10-3/7- Coach: Bill Sn Final Rankin, S 1 h S 8 h S 15 h S 29 a 0 6 h 0 13 a 0 20 a 0 27 h | (17) Texas Tech | |
| 8 a a 15 h 15 h 16 h 17 h 18 | (12) Lousiana Tech | ppd 64-0 37-38 68-0 68-13 27-20 31-35 | W L L L W W W L W W W W W W W W W W W W | S 2 h S 9 h S 16 h S 23 h S 30 a O 7 h O 14 h O 21 a O 28 h N 11 h N 18 a Texas Bowl (H, D 28 n PT (5-7/3-5 Coach: Ron Pri S 1 a S 8 h S 15 h S 29 a | Illinois State Florida Atlantic Marshall Louisville (8) Baylor Oklahoma State Nebraska (21) Missouri (24) Iowa State [hc] Colorado Texas (4) Kansas Jouston, Texas) Rutgers (16) Big 12) nce Auburn (14) San Jose State Missouri State Texas (7) | | W W L L W W W W L L | 0 15 a 0 22 a 0 29 h N 5 a N 12 h N 19 a D 3 h ATET Cotton I J 6 n 2012 (10-3/7- Coach: Bill Sn Final Rankin S 1 h S 15 h S 29 a 0 6 13 a 0 20 a | (17) Texas Tech | |
| 8 a a 15 h 122 h 122 h 123 a 13 a 14 a 14 a 15 a 16 a 17 h 12 a 16 a 17 h 12 a 16 a 17 h 12 a 16 a 16 a 17 h 12 a 16 a 17 h 14 h 12 1 h 15 a 12 h | (12) Lousiana Tech (12) New Mexico State (11) Oklahoma (3) (12) Colorado (24) Texas Tech Texas A&M. Kansas Ihcl Iowa State Nebraska (2) Lousiana Tech Missouri. Bowl (Phoenix, Ariz.) Syracuse (18) vder sts: 7th-AP, 6th-ESPWUSA Today Coaches Western Kentucky. Lousiana-Monroe Eastern Illinois (25) Southern California (11) (13) Colorado (19) Oklahoma State | | W L L L W W W W W W W W W L L | S 2 h S 9 h S 16 h S 23 h S 30 a O 7 h O 14 h O 21 a N 11 h N 18 a Texas Bowl (H 2007 (5-7/3-5 Coach: Ron pri S 1 a S 8 h S 15 h S 29 a O 6 h | Illinois State Florida Atlantic Marshall Louisville (8) Baylor Oklahoma State Nebraska (21) Missouri (24) Illinois State (hc) Colorado Texas (4) Kansas Ouston, Texas) Rutgers (16) Big 12) Ince Auburn (14) San Jose State Missouri State Texas (7) Kansas Colorado | | W U L W W W L L W W W L W | 0 15 a 0 22 a 0 29 h N 5 a N 12 h N 19 a D 3 h AT&T Coton I J 6 n 2012 (10-3/7- Coach: Bill Sn Final Ranking S 1 h S 8 h S 15 h S 29 a 0 6 h 0 13 a 0 20 a 0 27 h N 3 h | (17) Texas Tech | 24-17 41-34 59-21 17-58 45-52 53-50 17-13 30-23 16-29 h BCS 51-9 52-13 36-35 56-16 27-21 55-24 44-30 |
| 8 a a 15 h 22 h 29 a 6 h 13 a 20 h 27 h 3 a 10 a 17 h 24 h ght.com B 29 n C (11-2/6-; Ch: Bill Sny 13 n h 14 h 21 h 5 a 12 h 19 h | (12) Lousiana Tech | | W L L L W W W L W W W L L W W W L L W W W W L L W W W W L L W L W L L W L W L L W L W L L W L W L L W L W L L W L L W L W L L W L | S 2 h S 9 h S 16 h S 23 0 a O 7 h O 14 h O 21 a N 11 h N 18 a Texas Bowl (H) D 28 h Coach: Ron Pri S 1 a S 8 h S 15 h S 29 a O 63 h O 13 h O 20 a | Illinois State Florida Atlantic Marshall Louisville (8) Baylor Oklahoma State Nebraska (21) Missouri (24) Illinois State (1) Indiscouri (24) Illinois State (1) Ransas Indiscouri (24) Illinois State (1) I | | W W L L W W W L L W W W L W L W W W L W L W W W L W L W W L W W L W L W L W L W L W L W W L W L W L W L W L W L W W L W L W W L W L W W L W L W W L W L W W L W L W W L W L W W L W L W W W L W L W W W L W W L W W W L W W L W W W L W W L W W W L W W L W W L W W W L W W L W W W L W W L W W W L W W L W W W L W W L W W W L W W L W W W L W W W L W W W L W W W L W W W L W W W L W W L W W W L W W W L W W W L W W W L W W W L W W W L W W W L W W W L W W W L W W W L W W W L W W W W L W W W W L W W W W L W W W W L W W W W W L W W W W W L W | 0 15 a 0 22 a 0 29 h N 5 a N 12 h N 19 a D 3 h ATAT Cotton I J 6 S 8 h S 15 h S 8 h S 15 h S 20 6 h O 13 a O 20 a O 27 h N 3 h N 10 a | (17) Texas Tech | 24-17 41-34 59-21 17-58 45-52 53-50 17-13 30-23 16-29 <i>h BCS</i> 51-9 52-13 35-21 36-35 56-16 27-21 55-14 44-30 23-10 |
| 8 a 15 h 15 h 122 h 129 a 16 h 13 a 10 a 17 h 17 h 17 h 18 h 18 h 18 h 19 h 19 h 19 h 19 h 19 | (12) Lousiana Tech | | W L L W W W L W W W L W W L W W L W W L W W L W W L W W L W W L W L W W W L W W M L W W M L W M M M M | S 2 h S 9 h S 16 h S 23 h S 30 a O 7 h O 14 h O 21 a O 28 h N 11 h N 18 a Texas Bowl (H) D 28 n Texas Bowl (H) D 28 n S 1 a S 29 a O 6 h O 13 h O 29 a O 6 h | Illinois State Florida Atlantic Marshall Louisville (8) Baylor Oklahoma State Nebraska (21) Missouri (24) Iowa State Ihcl Colorado Texas (4) Kansas Iouston, Texas) Rutgers (16) Big 12) nce Auburn (14) San Jose State Missouri State Texas (7) Kansas Colorado Oklahoma State Baylor | | W W L L W W W L L W W W L W L W W W L W L W W W L W L W W W L W L W W W L W L W W W L W | 0 15 a 0 22 a 0 29 h N 5 a N 12 h N 19 a D 3 h ATET Cotton I J 6 n 2012 (10-3/7 Coach: Bill Sn Final Ranking S 8 h S 15 h S 29 a O 6 a O 13 a O 20 a O 27 h N 3 h N 10 a N 17 a | (17) Texas Tech | |
| 8 a a 15 h 122 h 129 a 6 h 13 a 20 h 120 h 13 a 10 a 17 h 124 h 127 ch: Bill Sny J Ranking: 31 h 7 h 121 h 12 h 12 h 12 h 12 h 12 h 1 | (12) Lousiana Tech | | W L L L W W W L W W W L L W W W L L W W W W L L W W W W L L W L W L L W L W L L W L W L L W L W L L W L W L L W L L W L W L L W L | S 2 h S 9 h S 16 h S 23 0 a O 7 h O 14 h O 21 a N 11 h N 18 a Texas Bowl (H) D 28 h Coach: Ron Pri S 1 a S 8 h S 15 h S 29 a O 63 h O 13 h O 20 a | Illinois State Florida Atlantic Marshall Louisville (8) Baylor Oklahoma State Nebraska (21) Missouri (24) Illinois State (1) Indiscouri (24) Illinois State (1) Ransas Indiscouri (24) Illinois State (1) I | | W W L L W W W L L W W W L W L W W W L W L W W W L W L W W L W W L W L W L W L W L W L W W L W L W L W L W L W L W W L W L W W L W L W W L W L W W L W L W W L W L W W L W L W W L W L W W W L W L W W W L W W L W W W L W W L W W W L W W L W W W L W W L W W L W W W L W W L W W W L W W L W W W L W W L W W W L W W L W W W L W W L W W W L W W W L W W W L W W W L W W W L W W W L W W L W W W L W W W L W W W L W W W L W W W L W W W L W W W L W W W L W W W L W W W L W W W L W W W W L W W W W L W W W W L W W W W L W W W W W L W W W W W L W | 0 15 a 0 22 a 0 29 h N 5 a N 12 h N 19 a D 3 h ATAT Cotton I J 6 S 8 h S 15 h S 8 h S 15 h S 20 6 h O 13 a O 20 a O 27 h N 3 h N 10 a | (17) Texas Tech | |
| 8 a a 15 h 22 h 229 a 6 h 13 a 20 h 27 h 3 a 10 a 117 h 24 h ght.com B 29 n 2 (11-2/6-2 h: Bill Sny of Ranking: 31 h 14 h 21 h 5 a 12 h 19 h 26 a | (12) Lousiana Tech (12) New Mexico State (11) Oklahoma (3) (12) Colorado (24) Texas Tech Texas A&M. Kansas Ihcl Iowa State Nebraska (2) Louisiana Tech Missouri Sowl (Phoenix, Ariz.) Syracuse (18) 22 Big 12) yder yzs 7th-AP, 6th-ESPN/USA Today Coache: Western Kentucky. Louisiana-Monroe Eastern Illinois (25) Southern California (11) (13) Colorado (19) Oklahoma State (17) Texas (8) (20) Baylor (14) Kansas | ppd 64-0 37-38 6-16 19-38 24-31 40-6 40-7 24-3 32-26 33-26 33-35 44-9 14-17 44-10 66-0 | W L L W W W L W W W L W W L W W L W W L W W L W W L W W L W W L W L W W W L W W M L W W M L W M M M M | S 2 h S 9 h S 16 h S 23 h S 30 a O 7 h O 14 h O 21 a O 28 h N 11 h N 18 a Texas Bowl (H) D 28 n Texas Bowl (H) D 28 n S 1 a S 29 a O 6 h O 13 h O 29 a O 6 h | Illinois State Florida Atlantic Marshall Louisville (8) Baylor Oklahoma State Nebraska (21) Missouri (24) Iowa State Ihcl Colorado Texas (4) Kansas Iouston, Texas) Rutgers (16) Big 12) nce Auburn (14) San Jose State Missouri State Texas (7) Kansas Colorado Oklahoma State Baylor | | W W L L W W W L L W W W L W L W W W L W L W W W L W L W W W L W L W W W L W L W W W L W | 0 15 a 0 22 a 0 29 h N 5 a N 12 h N 19 a D 3 h ATET Cotton I J 6 n 2012 (10-3/7- Coach: Bill Sn Final Rankin, S 1 h S 8 h S 15 h S 29 a 0 6 a 0 27 h N 3 h N 10 a D 1 h | (17) Texas Tech | |
| 8 a a 15 h 15 h 16 h 17 h 18 h 18 h 19 h 19 h 19 h 19 h 19 h 19 | (12) Lousiana Tech (12) New Mexico State (11) Oklahoma (3) (12) Colorado (24) Texas Tech Texas A&M. Kansas Ihcl Iowa State Nebraska (2) Louisiana Tech Missouri Bowl (Phoenix, Ariz.) Syracuse (18) 22 Big 12) yet Western Kentucky. Louisiana-Monroe Eastern Illinois (25) Southern California (11) (13) Colorado (19) Oklahoma State (17) Texas (8) (20) Baylor (14) Kansas (12) Iowa State (21) Ihcl | | W L L W W W W W W W L W W W W W W W W W | S 2 h S 9 h S 16 h S 23 h S 30 a O 7 h O 14 h O 21 h N 4 a N 11 h N 18 a Texas Bowl (H 2007 (5-7/3-5 Coach: Ron Pa S 8 h S 15 h S 29 a O 6 h O 13 h | Illinois State Florida Atlantic Marshall Louisville (8) Baylor Oklahoma State Nebraska (21) Missouri (24) Illinois State (hc) Colorado Texas (4) Kansas Ouston, Texas) Rutgers (16) Big 12) nnce Auburn (14) San Jose State Missouri State Texas (7) Kansas Colorado Oklahoma State Baylor Iowa State Nebraska | | W U L W L U W W W L W L W L W L W L W L | 0 15 a 0 22 a 0 29 h N 5 a N 12 h N 19 a D 3 h AT&T Cotton I J 6 n 2012 (10-3/7- Coach: Bill Sn Final Rankinin S 1 h S 15 h S 29 a 0 6 h 0 13 a 0 20 a 0 27 h N 3 h N 10 a N 17 h Fiesta Bowl (| (17) Texas Tech | 24-17 41-34 59-21 17-58 45-52 53-50 17-13 30-23 16-29 h BCS 51-9 52-13 36-35 56-16 27-21 27-21 44-30 23-10 24-52 42-24 |
| 8 a a 15 h 22 h 29 a 6 h 13 a 20 h 27 h 3 a 10 a 17 h 24 h 27 h 3 a 10 a 17 h 24 h 27 h 37 h 14 h 21 h 5 a 12 h 19 h 26 a 2 a h 16 h | (12) Lousiana Tech (12) New Mexico State (11) Oklahoma (3) (12) Colorado (24) Texas Tech Texas A&M Kansas Ihcl Iowa State Nebraska (2) Louisiana Tech Missouri Bowl (Phoenix, Ariz.) Syracuse (18) Veter Statem Kentucky. Louisiana-Monroe Eastern Illinois (25) Southern California (11) (13) Colorado (19) Oklahoma State (17) Texas (8) (20) Baylor (14) Kansas (12) Iowa State (21) Ihcl (11) Nebraska | | W L L W W W W W L L W W W W W W W W W W | S 2 h S 9 h S 16 h S 23 h S 30 a O 7 h O 14 h O 21 a O 28 h N 4 a N 11 h N 18 a Texas Bowl (H D 28 h S 15 h S 29 a O 13 h O 20 a O 27 h | Illinois State Florida Atlantic Marshall Louisville (8) Baylor Oklahoma State Nebraska (21) Missouri (24) Iowa State Ihcl Colorado Texas (4) Kansas Ouston, Texas) Rutgers (16) Big 12) mce Auburn (14) San Jose State Missouri State Texas (7) Kansas Colorado Oklahoma State Baylor Iowa State Baylor Iowa State I | | W W L L W W W L W L W L W L L L L L W W W L L L L L L W W L W L L L L L L W W M L W L L L L | 0 15 a 0 22 a 0 29 h N 5 a N 12 h N 19 a D 3 h AT&T Cotton I J 6 n 2012 (10-3/7- Coach: Bill Sn Final Rankinin S 1 h S 15 h S 29 a 0 6 h 0 13 a 0 20 a 0 27 h N 3 h N 10 a N 17 h Fiesta Bowl (| (17) Texas Tech | 24-17 41-34 59-21 17-58 45-52 53-50 17-13 30-23 16-29 h BCS 51-9 52-13 36-35 56-16 27-21 27-21 44-30 23-10 24-52 42-24 |
| 8 a a 15 h 22 h 229 a 66 h 13 a 200 h 27 h 3 a 100 a 17 h 24 h 29 n n 2 (11-2/6-2 h Bill Snyn) | (12) Lousiana Tech (12) New Mexico State (11) Oklahoma (3) (12) Colorado (24) Texas Tech Texas A&M. Kansas Ihcl Iowa State Nebraska (2) Louisiana Tech Missouri Bowl (Phoenix, Ariz.) Syracuse (18) 22 Big 12) yet Western Kentucky. Louisiana-Monroe Eastern Illinois (25) Southern California (11) (13) Colorado (19) Oklahoma State (17) Texas (8) (20) Baylor (14) Kansas (12) Iowa State (21) Ihcl | | W L L W W W W W W W L W W W W W W W W W | S 2 h S 9 h S 16 h S 23 h S 30 a O 7 h O 14 h O 21 h N 4 a N 11 h N 18 a Texas Bowl (H 2007 (5-7/3-5 Coach: Ron Pa S 8 h S 15 h S 29 a O 6 h O 13 h | Illinois State Florida Atlantic Marshall Louisville (8) Baylor Oklahoma State Nebraska (21) Missouri (24) Illinois State (hc) Colorado Texas (4) Kansas Ouston, Texas) Rutgers (16) Big 12) nnce Auburn (14) San Jose State Missouri State Texas (7) Kansas Colorado Oklahoma State Baylor Iowa State Nebraska | | W U L W L U W W W L W L W L W L W L W L | 0 15 a 0 22 a 0 29 h N 5 a N 12 h N 19 a D 3 h AT&T Cotton I J 6 n 2012 (10-3/7- Coach: Bill Sn Final Rankinin S 1 h S 15 h S 29 a 0 6 h 0 13 a 0 20 a 0 27 h N 3 h N 10 a N 17 h Fiesta Bowl (| (17) Texas Tech | 24-17 41-34 59-21 17-58 45-52 53-50 17-13 30-23 16-29 h BCS 51-9 52-13 36-35 56-16 27-21 27-21 44-30 23-10 24-52 42-24 |



1982 INDEPENDENCE BOWL

WISCONSIN 14, KANSAS STATE 3

INDEPENDENCE STADIUM • SHREVEPORT, LA. DECEMBER 11, 1982 • 49,523



Wisconsin quarterback Randy Wright tossed two touchdown passes and the Badgers overcame an early Kansas State lead for a hard-earned 14-3 victory over the Wildcats in the seventh annual Independence Bowl before an announced crowd of 49 523

The low-scoring game was played in cold and wet conditions as a 23 mile-per-hour wind dropped temperatures to 10 below zero and made things difficult for both offenses.

After a scoreless first quarter, K-State took the game's first lead with 7:10 left in the second period when Steve Willis booted a 29-yard field goal after defensive end Bob Daniels recovered a fumble at the Badger 18-yard line.

The Wildcats' lead was short-lived, however. On Wisconsin's ensuing drive, the Badgers marched 79 yards in eight plays, scoring a touchdown on a 16-yard pass from Wright to Michael Jones for a 7-3 halftime lead.

Wisconsin struck again midway through the third quarter, when game offensive MVP Wright connected with Tim Stracka on an 87-yard pass for a 14-3 Badger advantage.

K-State drove deep into Wisconsin territory on its next two possessions, but was unable to score. One opportunity ended when a Wildcat pass was intercepted in the Badger end zone while the other was stymied at the Wisconsin 26-yard line when K-State could not convert on fourth down.

Darrell Ray Dickey completed just 13 of 35 passes for 127 yards and one interception on the game for 1982 Big Eight Coach of the Year Jim Dickey's Wildcat squad.

| FINAL SCORE | 1 | 2 | 3 | 4 | | F |
|--------------|---|---|---|---|---|----|
| Kansas State | 0 | 3 | 0 | 0 | _ | 3 |
| Wisconsin | 0 | 7 | 7 | 0 | _ | 14 |

SECOND QUARTER

KS - FG Willis 29 yd, 7:10

UW - Jones 16 yd pass from Wright (Rohde kick), 4:51

THIRD QUARTER

UW - Stracka 87 yd pass from Wright (Rohde kick), 14:47

K-STATE STATISTICAL LEADERS

| Att. | Yds. | TD |
|---------|---|--|
| 10 | 31 | 0 |
| 11 | 25 | 0 |
| A-C-I | Yds. | TD |
| 35-13-1 | 127 | 0 |
| Rec. | Yds. | TD |
| 4 | 30 | 0 |
| 3 | 51 | 0 |
| | 10 11 A-C-I 35-13-1 Rec. 4 | 10 31 11 25 A-C-I Yds. 35-13-1 127 Rec. Yds. 4 30 |

1993 COPPER BOWL

[20] KANSAS STATE 52, WYOMING 17

ARIZONA STADIUM • TUCSON, ARIZ. December 29, 1993 • 49,075



Kansas State put the finishing touches on one of the finest football seasons in school history with a 52-17 domination of Wyoming before 49,075 in the 1993 Copper Bowl.

Wyoming took a quick 3-0 lead on a 35-yard field goal, but K-State put its high-powered offense into overdrive and scored on its first three possessions. J.J. Smith put K-State on the board with a two-yard TD run and Tate Wright added a 22-yard field goal before K-State drove 76 yards on its third possession to take a 16-3 edge on a Chad May TD plunge.

All-American Andre Coleman closed out the first half with a 68-yard punt return to put K-State ahead 24-10 at the break then blew things open with a 61-yard touchdown catch just 54 seconds into the third quarter.

Freshman All-American Kevin Lockett put K-State ahead 38-10 midway through the third quarter with a 30-yard touchdown reception before reserve running back Leon Edwards added a 13-yard touchdown run and cornerback Kenny McEntyre provided the game's crowning moment with a 37-yard interception return for a score.

| FINAL SCORE | 1 | 2 | 3 | 4 | | F |
|--------------|---|----|----|----|---|----|
| Kansas State | 9 | 15 | 14 | 14 | _ | 52 |
| Wyoming | 3 | 7 | 0 | 7 | _ | 17 |

FIRST QUARTER

WY - FG Sorensen 35 yd, 8:13

KS - Smith 2 yd run (kick failed), 5:37

KS - FG Wright 22 yd, 0:00

SECOND QUARTER

KS - May 2 yd run (Wright kick), 10:08

WY - Christopherson 3 yd run (Sorenson kick), 3:38

KS - Coleman 68 yd punt return (May run), 1:07

THIRD QUARTER

KS - Coleman 61 yd pass from May (Wright kick), 14:06

KS - Lockett 30 yd pass from May (Wright kick), 7:41

FOURTH QUARTER

WY - Pratt 14 yd pass from Gustin (Sorensen kick), 11:54

KS - Edwards 13 vd run (Claassen kick), 9:11

KS - McEntyre 37 yd int. return (Wright kick), 6:09

K-STATE STATISTICAL LEADERS

| N-STATE STATISTICAL LEADERS | | | |
|-----------------------------|---------|------|----|
| Rushing | Att. | Yds. | TD |
| J.J. Smith | 20 | 133 | 1 |
| Leon Edwards | 9 | 65 | 1 |
| Passing | A-C-I | Yds. | TD |
| Chad May | 28-19-0 | 275 | 2 |
| Receiving | Rec. | Yds. | TD |
| Andre Coleman | 8 | 144 | 1 |
| Mitch Running | 5 | 50 | 0 |
| | | | |

1994 ALOHA BOWL

BOSTON COLLEGE 12, [11] KANSAS STATE 7

ALOHA STADIUM • HONOLULU, HAWAII DECEMBER 25, 1994 • 44,862



Kansas State played Boston College to a defensive standoff in the 1994 Aloha Bowl, but the Wildcat offense never got on track and fell 12-7 before 44,862 at Aloha Stadium.

The Eagles sacked K-State quarterback Chad May eight times, including a four-hit effort by end Mike Mamula, who was named the game's most valuable player.

BC couldn't distance itself from the Wildcats despite a 51-yard bolt by David Green on the game's second play. That carry led to an early 7-0 cushion for the Eagles but would be their only touchdown of the day.

K-State's lone score came with eight seconds left in the first quarter when Joe Gordon crashed the middle of BC's line and blocked a punt by Jeff Beckley. Chris Sublette recovered the ball on the first hop in the end zone and the game was tied, 7-7.

However, BC would answer with its own end zone patrol later in the half when Mamula applied the biggest of his hits on May for a safety with 2:37 left

The Wildcats reached the BC 19 on their ensuing drive, but Eric Shorter intercepted a dropped pass in the flat on third-and-15 with 19 seconds left in the half.

Still, a defense that featured punter Eric Hardy, Gordon and a pair of 10-tackle performances from Chuck Marlowe and Mario Smith kept the Wildcats within striking distance until the end.

BC could only tack on a 35-yard field goal by David Gordon with 1:18 remaining in the second half.

| FINAL SCORE | 1 | 2 | 3 | 4 | | F |
|----------------|---|---|---|---|---|----|
| Kansas State | 7 | 0 | 0 | 0 | _ | 7 |
| Boston College | 7 | 2 | 0 | 3 | _ | 12 |

FIRST QUARTER

BC - Smith 2 yd run (Gordon kick), 10:35

KS - Sublette blocked punt return (Gramatica kick), 0:08

SECOND QUARTER

BC - Safety, May tackled by Mamula in endzone, 2:37

FOURTH QUARTER

BC - FG Gordon 35, 1:18

| K-STATE STATISTICAL LEADERS | | | |
|-----------------------------|---------|------|----|
| Rushing | Att. | Yds. | TD |
| J.J. Smith | 9 | 18 | 0 |
| Leon Edwards | 4 | 7 | 0 |
| Passing | A-C-I | Yds. | TD |
| Chad May | 31-13-2 | 185 | 0 |
| Receiving | Rec. | Yds. | TD |
| Kevin Lockett | 5 | 99 | 0 |
| Mitch Running | 3 | 39 | 0 |



1995 HOLIDAY BOWL

[10] KANSAS STATE 54, [25] COLORADO STATE 21

JACK MURPHY STADIUM • SAN DIEGO, CALIF. December 29, 1995 • 51,051



For the second time in three years, Kansas State ran roughshod over the Western Athletic Conference's best as the Wildcats outran, outplayed and outscored Colorado State for a 54-21 win in front of 51,051 fans in the 1995 Plymouth Holiday Bowl at Jack Murphy Stadium.

K-State began the scoring on an Eric Hickson 4-yard run with 11:21 left in the first quarter. After CSU responded with a touchdown to knot the score at 7-7, it was all K-State.

The Wildcats outscored the Rams, 19-0, in the second quarter by virtue of an interception return by safety Mario Smith and a blocked punt. Brian Kavanagh, who would earn the game's Offensive MVP award, came in for the injured Matt Miller in the second quarter and immediately put the ball in the end zone.

Kavanagh completed 18-of-24 passes for 242 yards and a Holiday Bowl-record tying four touchdowns. The junior signal-caller tossed scoring strikes to Brian Lojka, Tyson Schwieger, Kevin Lockett and Mitch Running.

On the defensive side of the ball, Mario Smith's pair of interceptions earned him MVP honors.

| FINAL SCORE | 1 | 2 | 3 | 4 | | F |
|----------------|---|----|----|---|---|----|
| Kansas State | 7 | 19 | 21 | 7 | _ | 54 |
| Colorado State | 7 | 0 | 14 | 0 | _ | 21 |

FIRST QUARTER

 $\ensuremath{\mathsf{KS}}$ - Hickson 4 yd run (Gramatica kick), $11{:}21$

CS - Blake 2 yd run (McDougal kick), 6:30

SECOND QUARTER

KS - Lawrence 5 yd run (kick failed), 9:21

KS - Kelly 18 yd run (pass failed), 6:37

KS - Lojka 12 yd pass from Kavanagh (Gramatica kick), 2:36

THIRD QUARTER

 $\ensuremath{\mathsf{KS}}$ - Schwieger 18 yd pass from Kavanagh (Gramatica kick), $10{:}46$

CS - Watson 3 yd run (McDougal kick), 8:03

KS - Lawrence 5 yd run (Gramatica kick), 6:24

CS - Washington 12 yd run (McDougal kick), 4:12

KS - Lockett 4 yd pass from Kavanagh (Gramatica kick), 00:50

FOURTH QUARTER

KS - Running 33 yd pass from Kavanagh (Gramatica kick), 7:46

K-STATE STATISTICAL LEADERS

| Att. | Yds. | TD |
|---------|---|--|
| 20 | 103 | 1 |
| A-C-I | Yds. | TD |
| 24-18-1 | 242 | 4 |
| 8-6-0 | 82 | 0 |
| Rec. | Yds. | TD |
| 6 | 126 | 1 |
| 6 | 55 | 0 |
| | 20 A-C-I 24-18-1 8-6-0 Rec. 6 | 20 103 A-C-I Yds. 24-18-1 242 8-6-0 82 Rec. Yds. 6 126 |

1997 COTTON BOWL

[5] BYU 19, [14] KANSAS STATE 15

COTTON BOWL • DALLAS, TEXAS January 1, 1997 • 71,928



An estimated 45,000 K-State fans descended on Dallas to watch the Wildcats in their first-ever New Year's Day Bowl and were witness to one of the most exciting games of the bowl season.

After taking a 15-5 lead following a 72-yard touchdown pass from Brian Kavanagh to Kevin Lockett, BYU quarterback Steve Sarkisian tossed two fourth-quarter touchdowns to lead No. 5 BYU to a 19-15 Cotton Bowl victory.

Following Sarkisian's 28-yard scoring strike to Kealaluhi with 3:39 remaining in the game, Kavanagh drove the Wildcats to the BYU 12-yard line with about one minute remaining. But Kavanagh's pass to Jimmy Dean was picked off at the 3-yard line by Omarr Morgan to preserve BYU's win.

The game's first score came when Cotton Bowl Defensive MVP Shay Muirbrook tackled Kavanagh in the end zone for a safety in the first quarter. After the free kick, BYU scored again on an Ethan Pochman 39-yard field goal.

K-State had a hard time getting on track until the final play of the first half when Kavanagh heaved a Hail Mary into the end zone, where, after the ball was deflected by a BYU defender, K-State's Andre Anderson scooped the ball in for a touchdown. Following the PAT that gave K-State a 7-5 lead, a penalty on BYU forced the teams to return from the locker room, giving Wildcats a shot for two points. Mike Lawrence made it pay off giving K-State an 8-5 halftime lead.

| FINAL SCORE | 1 | 2 | 3 | 4 | | F |
|--------------|---|---|---|----|---|----|
| Kansas State | 0 | 8 | 7 | 0 | _ | 15 |
| BYU | 5 | 0 | 0 | 14 | _ | 19 |

FIRST QUARTER

 $\ensuremath{\mathsf{BY}}$ - Safety, Kavanagh tackled by Muirbrook in end zone, 3.34

BY - FG Pochman 39 yd, 1:50

SECOND QUARTER

KS - Anderson 41 yd pass from Kavanagh (Lawrence run), 0:00

THIRD QUARTER

KS - Lockett 72 yd pass from Kavanagh (Rheem kick), 9:10

FOURTH QUARTER

BY - Dye 41 yd pass from Sarkisian (Pochman kick), 10:55

BY - Kealaluhi 28 yd pass from Sarkisian (Pochman kick), 3:39

K-STATE STATISTICAL LEADERS

| N-STATE STATISTICAL LEADERS | | | |
|-----------------------------|---------|------|----|
| Rushing | Att. | Yds. | TD |
| Michael Lawrence | 23 | 54 | 0 |
| Brian Kavanagh | 8 | -18 | 0 |
| Passing | A-C-I | Yds. | TD |
| Brian Kavanagh | 28-14-2 | 233 | 2 |
| Receiving | Rec. | Yds. | TD |
| Kevin Lockett | 7 | 135 | 1 |
| Andre Anderson | 2 | 50 | 1 |
| | | | |

1997 FIESTA BOWL

[9] KANSAS STATE 35, [14] SYRACUSE 18

SUN DEVIL STADIUM • TEMPE, ARIZ. DECEMBER 31, 1997 • 69,367



Kansas State capped one of its best seasons in school history with a 35-18 win over No. 14 Syracuse in the 1997 Fiesta Rowl

Wildcat quarterback Michael Bishop stole the show by throwing for four touchdowns on 14-of-23 passing for 317 yards.

Darnell McDonald was on the receiving end of seven Bishop passes and turned them into a school-record 206 yards and three scores. His 77-yard reception in the fourth quarter was the longest in Fiesta Bowl history.

After allowing Syracuse to jump out to a 3-0 lead on the first of Nate Trout's three field goals, Bishop led the Wildcats to three consecutive TDs in the second quarter.

The first came following a failed fake field goal attempt by Syracuse, culminating in a 19-yard pass to McDonald. Bishop followed with a 12-yard TD dash on K-State's next possession, and wrapped up the first-half scoring with a 28-yard completion to Justin Swift on a tight end screen.

Syracuse scored 12 points in the final 2:18 to close within 21-15 at the half. Following a scoreless third quarter, Bishop and the Wildcats put away the Orangemen behind 77-yard and 41-yard touchdowns to McDonald.

Bishop was named the Offensive Player of the Game, while Travis Ochs was Named Defensive Player of the Game.

| FINAL SCORE | 1 | 2 | 3 | 4 | | F |
|--------------|---|----|---|----|---|----|
| Kansas State | 0 | 21 | 0 | 14 | _ | 35 |
| Syracuse | 3 | 12 | 0 | 3 | _ | 18 |

FIRST QUARTER

SU - FG Trout 27 yd, 10:24

SECOND QUARTER

KS - McDonald 19 vd pass from Bishop (Gramatica kick), 11:02

KS - Bishop 12 yd run (Gramatica kick), 7:42

KS - Swift 28 yd pass from Bishop (Gramatica kick), 2:18

SU - Brown 24 yd run (Trout kick), 1:49

SU - Safety, ball batted out of end zone, 1:19

SU - FG Trout 33 yd, 0:00

FOURTH QUARTER

KS - McDonald 77 yd pass from Bishop (Gramatica kick), 13:08

SU - FG Trout 40 yd, 9:59

KS - McDonald 41 yd pass from Bishop (Gramatica kick), 3:17

| Rushing | Att. | Yds. | TD |
|------------------|---------|------|----|
| Michael Bishop | 15 | 77 | 1 |
| Eric Hickson | 7 | 26 | 0 |
| Passing | A-C-I | Yds. | TD |
| Michael Bishop | 23-14-1 | 317 | 4 |
| Receiving | Rec. | Yds. | TD |
| Darnell McDonald | 7 | 206 | 3 |
| Justin Swift | 5 | 98 | 1 |



1998 ALAMO BOWL

PURDUE 37. [4] KANSAS STATE 34

ALAMODOME • SAN ANTONIO, TEXAS DECEMBER 29, 1998 • 60,780



With more than 30,000 purple-clad fans cheering the Wildcats on, unranked Purdue shocked No. 4 Kansas State, 37-34, in the sixth annual Builders Square Alamo Bowl.

After a scoreless first quarter, the teams exploded for 71 points over the final three periods. Purdue was the first to get things going, taking a 17-7 halftime lead courtesy of a pair of Drew Brees TD passes and a 25-vard Travis Dorsch field goal.

Fumble recoveries in the end zone by both squads and another Dorsch field goal with four seconds to go in the third staked Purdue to a 27-13 lead heading into the final stanza.

But the Wildcats put together a furious rally over the final 15 minutes. David Allen scored from three yards out to get things going before Michael Bishop hit Darnell McDonald for an Alamo Bowl record 88-yard touchdown strike that pulled the Cats within a field goal at 30-27. Then, with just 1:24 left in the game, Bishop connected with Justin Swift for a 2-yard touchdown and a 34-30 K-State lead.

Brees then engineered an 80-yard drive that ended with a 24-yard pass to Isaac Jones to put the Boilermakers ahead for good at 37-34 with 30 seconds remaining.

| FINAL SCORE | 1 | 2 | 3 | 4 | | F |
|--------------|---|----|----|----|---|----|
| Kansas State | 0 | 7 | 6 | 21 | _ | 34 |
| Purdue | 0 | 17 | 10 | 10 | _ | 37 |

SECOND QUARTER

PU - Daniels 5 yd pass from Brees (Dorsch kick), 14:47

PU - FG Dorsch 25 yd, 13:03

KS - McDonald 1 yd pass from Bishop (Gramatica kick), 9:49

PU - Jones 30 yd pass from Brees (Dorsch kick), 8:36

THIRD QUARTER

KS - Havick O yd fumble return (kick failed), 8:06

PU - Nugent 0 yd fumble return (Dorsch kick), 0:52

PU - FG Dorsch 26 yd, 0:04

FOURTH QUARTER

KS - Allen 3 yd run (Gramatica kick), 11:59

PU - FG Dorsch 37 vd, 6:44

KS - McDonald 88 vd pass from Bishop (Gramatica kick), 6:23

KS - Swift 2 yd pass from Bishop (Gramatica kick), 1:24

PU - Jones 24 yd pass from Brees (Dorsch kick), 0:30


K-STATE STATISTICAL LEADERS

| W-STATE STATISTICAL CLADENS | | | |
|-----------------------------|--------|------|----|
| Rushing | Att. | Yds. | TD |
| David Allen | 13 | 83 | 1 |
| Eric Hickson | 7 | 35 | 0 |
| Passing | A-C-I | Yds. | TD |
| Michael Bishop | 24-9-4 | 182 | 3 |
| Receiving | Rec. | Yds. | TD |
| Darnell McDonald | 5 | 124 | 2 |
| Gavin Peries | 1 | 52 | 0 |
| | | | |

1999 HOLIDAY BOWL

[7] KANSAS STATE 24. WASHINGTON 20

QUALCOMM STADIUM . SAN DIEGO, CALIF. DECEMBER 29, 1998 • 57,118



Kansas State used a stiff defense and three rushing touchdowns by quarterback Jonathan Beasley to defeat Washington, 24-20, in the 1999 Holiday Bowl.

Trailing 20-17 late in the third quarter, the Wildcats embarked on a 20-play. 92-vard drive that took 9 minutes. 54 seconds off the clock to score the eventual game-winning touchdown. The drive was set up after senior Lamar Chapman picked off Marques Tuiasosopo.

K-State took a 17-13 lead on its first possession of the second half, scoring on an 11-yard run by Beasley, the game's Offensive MVP. The Huskies struck back with Maurice Shaw scoring on a 5-yard run to cap a 73-yard drive.

The first half was a back-and-forth affair that saw the Huskies take a 13-10 lead into the locker room.

Washington got on the board first when John Anderson booted his first of two first-half field goals just 3:32 into the contests. K-State quickly responded as Beasley drove the Cats 47 yards on the ensuing possession, calling his own number from one yard out to cap the eight-play drive.

A 41-yard Jamie Rheem field goal pushed K-State's lead to 10-6, but the Huskies would put the half's final points on the board on a Pat Conniff 3-yard TD run.

| FINAL SCORE | 1 | 2 | 3 | 4 | F |
|--------------|---|---|---|---|------|
| Kansas State | 7 | 3 | 7 | 7 | 24 |
| Washington | 6 | 7 | 7 | 0 | — 20 |

FIRST QUARTER

UW - FG Anderson 39 yd, 11:24

KS - Beasley 1 yd run (Rheem kick), 9:08

UW - FG Anderson 47 yd, 5:10

SECOND QUARTER

KS - FG Rheem 41 yd, 12:01

UW - Coniff 3 yd run (Anderson kick), 8:48

THIRD QUARTER

KS - Beasley 3 yd run (Rheem kick), 13:01

UW - Shaw 5 yd run (Anderson kick), 2:28

FOURTH QUARTER

KS - Beasley 1 yd run (Rheem kick), 5:58

| K-STATE STATISTICAL LEADERS | | | |
|-----------------------------|---------|------|----|
| Rushing | Att. | Yds. | TD |
| Jonathan Beasley | 20 | 48 | 3 |
| Frank Murphy | 8 | 42 | 0 |
| Passing | A-C-I | Yds. | TD |
| Jonathan Beasley | 31-15-1 | 216 | 0 |
| Receiving | Rec. | Yds. | TD |
| Quincy Morgan | 8 | 104 | 0 |
| Martez Wesley | 3 | 54 | 0 |
| | | | |

2001 COTTON BOWL

[11] KANSAS STATE 35, [21] TENNESSEE 21

COTTON BOWL • DALLAS, TEXAS JANUARY 1, 2001 • 63,465



Jonathan Beasley threw two touchdowns and rushed for another as Kansas State rolled to a 35-21 win over Tennessee in the 65th annual Southwestern Bell Cotton Bowl Classic.

Beasley, the game's Offensive MVP, had touchdown passes of 56 and 10 yards to Quincy Morgan to key a rally in the second quarter. The touchdown throws, which came three minutes apart. turned a 7-7 tie into a 21-7 Wildcat lead.

Tennessee pulled within seven points before halftime when Jabari Greer scored on a 78-yard interception return.

But Kansas State got two touchdown runs from Josh Scobey in the third quarter to regain its cushion. Scobey finished with 147 yards on a career-high 28 carries, the most yards ever by a Wildcat in a bowl game.

Travis Henry's 81-yard run late in the game was the final Volunteers score. Henry finished with 180 yards on 17 carries.

Beasley totaled 210 yards on a 13-for-27 passing. He also rushed for 98 yards on 17 carries and put the Wildcats on the scoreboard first with a 14-yard run late in the first quarter.

Senior defensive end Chris Johnson was the Defensive MVP after leading the Wildcats with four tackles, including two sacks of Tennessee QB Casey Clausen, who completed just seven passes while tossing three interceptions.

| FINAL SCORE | 1 | 2 | 3 | 4 | | F |
|--------------|---|----|----|---|---|----|
| Kansas State | 7 | 14 | 14 | 0 | _ | 35 |
| Tennessee | 0 | 14 | 0 | 7 | _ | 21 |

FIRST QUARTER

KS - Beasley 14 yd run (Rheem kick), 5:46

SECOND QUARTER

UT - Martin 17 yd pass from Clausen (Walls kick), 14:26

KS - Morgan 56 yd pass from Beasley (Rheem kick), 13:36

KS - Morgan 10 yd pass from Beasley (Rheem kick), 10:33

UT - Greer 78 yd interception return (Walls kick), 4:13

THIRD QUARTER

KS - Scobey 12 yd run (Rheem kick), 13:18

KS - Scobey 6 yd run (Rheem kick), 10:14

FOURTH QUARTER

UT - Henry 81 yd run (Walls kick), 2:44

| Att. | Yds. | TD |
|---------|---|--|
| 28 | 147 | 2 |
| 17 | 98 | 1 |
| A-C-I | Yds. | TD |
| 27-13-1 | 210 | 2 |
| Rec. | Yds. | TD |
| 7 | 145 | 2 |
| 3 | 22 | 0 |
| | 28 17 A-C-I 27-13-1 Rec. 7 | 28 147 17 98 A-C-I Yds. 27-13-1 210 Rec. Yds. 7 145 |



2001 INSIGHT.COM BOWL

[18] SYRACUSE 26, KANSAS STATE 3

BANKONE BALLPARK • PHOENIX, ARIZ. December 29, 2001 • 40,028



Syracuse running back James Mungro rushed for 112 yards and three touchdowns to lead Syracuse to a 26-3 victory over Kansas State in the 2001 Insight.com Bowl at Phoenix's Bank One Ballpark

Mungro scored on runs of 65, 1 and 1 yard to pace the Orange offense. SU added touchdown in the fourth quarter on a 52-yard pass from Robin Anderson to Johnnie Morant.

Junior Marc Dunn led the Wildcats with 151 yards passing in relief of starter Ell Roberson. Dunn completed 12-of-25 passes with one interception. Roberson was 2-for-15 for 70 yards for the Wildcats, who were sacked five times.

Mungro opened the scoring on his 65-yard run midway through the first quarter.

Kansas State responded just two minutes later with a 29yard field goal by freshman Joe Rheem. The drive was sparked by a 47-yard pass from Roberson to Aaron Lockett and a 27yard carry by Scobey.

Syracuse took advantage of a fumble deep in Wildcat territory early in the second quarter. Mungro scored from the 1-yard line to convert the turnover, but the extra-point was blocked by Josh Buhl.

On the next play from scrimmage, Willie Ford got the first of his two interceptions to set up the Orangemen again. Two plays later, Mungro went over from the 1-yard line again, but Buhl again blocked the extra-point.

| FINAL SCORE | 1 | 2 | 3 | 4 | | F |
|--------------|---|----|---|---|---|----|
| Kansas State | 3 | 0 | 0 | 0 | _ | 3 |
| Syracuse | 7 | 12 | 0 | 7 | _ | 26 |

FIRST QUARTER

SU - Mungro 65 yd run (Barber kick), 6:38

KS - FG Rheem 29 yd, 4:03

SECOND QUARTER

SU - Mungro 1 yd run (Barber kick), 11:39

SU - Mungro 1 yd run (Barber kick), 10:47

FOURTH QUARTER

SU - Morant 52 yd pass from Anderson (Barber kick), 3:22


K-STATE STATISTICAL LEADERS

| Rushing | Att. | Yds. | TD |
|---------------|---------|------|----|
| Josh Scobey | 10 | 46 | 0 |
| Ell Roberson | 9 | 9 | 0 |
| Passing | A-C-I | Yds. | TD |
| Marc Dunn | 25-12-1 | 151 | 0 |
| Ell Roberson | 15-2-1 | 70 | 0 |
| Receiving | Rec. | Yds. | TD |
| Aaron Lockett | 4 | 83 | 0 |
| Brandon Clark | 4 | 38 | 0 |

2002 HOLIDAY BOWL

[6] KANSAS STATE 34. ARIZONA STATE 27

QUALCOMM STADIUM • SAN DIEGO, CALIF. December 27, 2002 • 58,717



Derrick Evans caught a 10-yard touchdown pass from EII Roberson with 1:15 left in the game to lift Kansas State to its first and only lead as the Wildcats defeated Arizona State, 34-27, in the 2002 Pacific Life Holiday Bowl.

Evans' catch completed a K-State comeback from deficits of 10-0, 20-7 and 27-20. Roberson, voted the Offensive MVP of the game, rushed for 63 yards, including touchdowns of 32, 3 and 1 yards, and totaled 215 yards through the air on 11-for-28 passing.

Roberson's 32-yard sprint came with just 54 seconds left in the second half and pulled the Wildcats within 20-14. Just 31 seconds earlier, Mike Barth converted on a 39-yard field goal to give ASU its largest lead of the game at 20-7.

K-State tied the game at 20-20 early in the fourth quarter when Roberson went in from three yards out. But Sun Devil quarterback Andrew Walter, who threw for 293 yards on 28-for-57 passing, found Mike Williams for a 10-yard score to put ASU back ahead on its next possession.

The Wildcats responded with an 80-yard drive on its next opportunity, setting up Roberson's 1-yard touchdown dive that tied the game again at 27-27 with 6:41 left, then forced a Sun Devil punt that Terence Newman returned 27 yards. From there, K-State needed just seven plays to cover 59 yards for the gamewinning touchdown.

| FINAL SCORE | 1 | 2 | 3 | 4 | | F |
|---------------|---|----|---|----|---|----|
| Kansas State | 0 | 14 | 0 | 20 | _ | 34 |
| Arizona State | 0 | 20 | 0 | 7 | _ | 27 |

SECOND QUARTER

AS - Taplin 6 yd pass from Walter (Barth kick), 11:36

AS - FG Barth 26 yd, 9:19

KS - Sproles 41 yd run (Rheem kick), 8:17

AS - Hill 9 yd run (Barth kick), 3:00

AS - FG Barth 39 vd, 1:25

KS - Roberson 32 yd run, (Rheem kick), 0:54

FOURTH QUARTER

KS - Roberson 3 yd run (run failed), 12:16

AS - Williams 10 yd pass from Walter (Barth kick), 10:30

KS - Roberson 1 yd run (Rheem kick), 6:41

 $\mbox{KS}\mbox{-}\mbox{Evans}$ 10 yd pass from Roberson (Rheem kick), $1{:}15$

K-STATE STATISTICAL LEADERS

| U-STATE STATISTICAL LEADERS | | | |
|-----------------------------|---------|------|----|
| Rushing | Att. | Yds. | TD |
| Darren Sproles | 21 | 118 | 1 |
| Ell Roberson | 18 | 63 | 3 |
| Passing | A-C-I | Yds. | TD |
| Ell Roberson | 28-11-0 | 215 | 1 |
| Receiving | Rec. | Yds. | TD |
| James Terry | 5 | 90 | 0 |
| Terence Newman | 3 | 47 | 0 |
| | | | |

2004 FIESTA BOWL

[7] OHIO STATE 35, [8] KANSAS STATE 28

SUN DEVIL STADIUM • TEMPE, ARIZ. January 2, 2004 • 73,425



Kansas State started slowly but finished with a fury in the 33rd Annual Tostitos Fiesta Bowl. But it wasn't enough to overcome a 21-point third-quarter deficit as the Wildcats lost a hard fought 35-28 decision to Ohio State in their first ever BCS bowl game at Sun Devil Stadium.

Trailing 35-14 heading into the fourth quarter, Ayo Saba scored from three yards out and closed the game to 14 points. Ell Roberson's second rushing touchdown with just 2:47 to go then pulled K-State within a touchdown.

After recovering the ensuing on-sides kick, the Wildcats were flagged for being offsides, forcing a re-kick. This time the Buckeys recovered at the K-State 36.

But the Wildcats held and got the ball back at their own 10yard line with 1:12 to play. A 21-yard completion to Davin Dennis moved the ball to the K-State 26. On the next play Roberson connected with Jermaine Moreira for 26 yards to the OSU 48 to get Kansas State within striking distance.

However, Roberson's desperation pass from midfield was batted down at the 2, allowing Ohio State to escape with its second straight Fiesta Bowl victory.

| FINAL SCORE | 1 | 2 | 3 | 4 | | F |
|--------------|----|---|----|----|---|----|
| Kansas State | 0 | 7 | 7 | 14 | _ | 28 |
| Ohio State | 14 | 7 | 14 | 0 | _ | 35 |

FIRST QUARTER

OS - Hollins 7 yd blocked punt return (Nugent kick), 6:41

OS - Holmes 6 yd pass from Krenzel (Nugent kick), 2:49

SECOND QUARTER

OS - Jenkins 17 yd pass from Krenzel (Nugent kick), 6:49

KS - Sproles 6 yd run (Rheem kick), 3:01

THIRD QUARTER

KS - Roberson 14 yd run (Rheem kick), 8:59

OS - Jenkins 8 yd pass from Krenzel (Nugent kick), 4:53

OS - Holmes 31 yd pass from Krenzel (Nugent kick), 00:37

FOURTH QUARTER

KS - Saba 3 yd run (Rheem kick), 13:25

KS - Roberson 1 yd run (Rheem kick), 2:47

| Rushing | Att. | Yds. | TD |
|----------------|---------|------|----|
| Darren Sproles | 13 | 38 | 1 |
| Ell Roberson | 16 | 32 | 2 |
| Passing | A-C-I | Yds. | TD |
| Ell Roberson | 51-20-1 | 294 | 0 |
| Receiving | Rec. | Yds. | TD |
| Davin Dennis | 7 | 113 | 0 |
| James Terry | 4 | 58 | 0 |



2006 TEXAS BOWL

[16] RUTGERS 37, KANSAS STATE 10

RELIANT STADIUM • HOUSTON, TEXAS DECEMBER 28, 2006 • 52,210



Kansas State hung with No. 16 Rutgers for 30 minutes, but the Scarlet Knights scored 20 unanswered points in the second half to hand the Wildcats a 37-10 loss in the inagural Texas Bowl before 52,210 fans at Reliant Stadium.

Ray Rice, the Texas Bowl MVP, rushed for 170 yards and a touchdown and Tim Brown caught two TD passes, for the Scarlet Knights, who claimed their first bowl victory in 137 seasons of intercollegiate football.

Brown's two TD catches came in the opening period and staked Rutgers to a quick 14-0 lead.

Kansas State answered with a 44-yard field goal by Jeff Snodgrass and a 76-yard punt return for a touchdown by Yamon Figurs that was the longest in K-State bowl history to close the gap to 14-10 midway through the second quarter.

But Jeremy Ito connected on a 37-yard field goal to close the half and linebacker Quintero Frierson returned an interception 27 yards for a touchdown on the first play from scrimmage of the second half to put Rutgers ahead 24-10.

Rice sprinted 46-yards for his lone touchdown of the game on the Scarlet Knights' next posssession before Ito closed out the scoring with a pair of fourth-quarter field goals for the final margin.

| FINAL SCORE | 1 | 2 | 3 | 4 | | F |
|--------------|----|----|----|---|---|----|
| Rutgers | 14 | 3 | 14 | 6 | _ | 37 |
| Kansas State | 0 | 10 | 0 | 0 | _ | 10 |

FIRST QUARTER

RU - Brown 14 yd pass from Teel (Ito kick), 7:12

RU - Brown 49 yd pass from Teel (Ito kick), 2:42

SECOND QUARTER

KS - FG Snodgrass 44 yd, 13:32

KS - Figurs 76 yd punt return (Snodgrass kick), 9:37

RU - FG Ito 37 yd, 0:49

THIRD QUARTER

RU - Frierson 27 yd interception return (Ito kick), 14:27

 \mbox{RU} - Rice 46 yd run (Ito kick), $11{:}41$

FOURTH QUARTER

RU - FG Ito 23 yd, 14:51 RU - FG Ito 21 yd, 8:06

| K-STATE STATISTICAL LEADERS | | | |
|-----------------------------|---------|------|----|
| Rushing | Att. | Yds. | TD |
| James Johnson | 6 | 20 | 0 |
| Leon Patton | 6 | 14 | 0 |
| Passing | A-C-I | Yds. | TD |
| Josh Freeman | 21-10-2 | 129 | 0 |
| Receiving | Rec. | Yds. | TD |
| Jordy Nelson | 4 | 81 | 0 |
| Rashaad Norwood | 2 | 40 | 0 |

2010 PINSTRIPE BOWL

SYRACUSE 36, KANSAS STATE 34

YANKEE STADIUM • BRONX, NY DECEMBER 30, 2010 • 38,274



The first Pinstripe Bowl turned into a home run derby.

Delone Carter ran for 198 yards and two touchdowns, Marcus Sales caught three long TD passes and Syracuse got some help from a celebration penalty on Kansas State to beat the Wildcats 36-34 on Thursday at Yankee Stadium.

Adrian Hilburn slipped a tackle and raced to a 30-yard touchdown catch with 1:13 remaining to pull Kansas State within two. Hilburn saluted the crowd behind the visitor's dugout and was flagged 15 yards for unsportsmanlike conduct, which pushed the 2-point conversion attempt back to the 17-yard line.

Carson Coffman overthrew Aubrey Quarles in the end zone, and when Kansas State (7-6) couldn't come up with the onside kick, Syracuse (8-5) only had to take a knee to win a bowl game for the first time since 2001.

Daniel Thomas ran for three touchdowns for Kansas State, which was making its first bowl appearance since 2006.

In a bowl season filled with blowouts so far, the first bowl game in New York in 48 years turned out to be a hit.

| FINAL SCORE | 1 | 2 | 3 | 4 | | F |
|--------------|---|---|----|----|---|----|
| Kansas State | 7 | 7 | 7 | 13 | _ | 34 |
| Syracuse | 7 | 7 | 13 | 9 | _ | 36 |

FIRST QUARTER

KS - Thomas 51 yd run (Cherry kick, 14:32, 1st)

SU - Sales 52 yd pass from Nassib (Krautman kick, 3:17, 1st)

SECOND QUARTER

SU - Sales 36 yd pass from Nassib (Krautman kick, 9:35, 2nd)

KS - Thomas 10 yd run (Cherry kick, 1:51, 2nd)

THIRD QUARTER

SU - Carter 7 yd run (Krautman kick, 12:11, 3rd)

KS - Harper 10 yd pass from Coffman (Cherry kick, 6:33, 3rd)

SU - Carter 15 yd run (Krautman kick failed, 2:11, 3rd)

FOURTH QUARTER

KS - Thomas 1 yd run (Cherry kick, 11:03, 4th)

SU - Sales 44 yd pass from Nassib (pass failed, 7:52, 4th)

SU - Krautman 40 yd field goal (3:08, 4th)

KS - Hilburn 30 yd pass from Coffman (pass failed, 1:13, 4th)

K-STATE STATISTICAL LEADERS

| I OTHE OTHER CONTROL CENDERO | | | | |
|------------------------------|---------|------|----|--|
| Rushing | Att. | Yds. | TD | |
| Daniel Thomas | 22 | 90 | 3 | |
| Carson Coffman | 8 | 26 | 0 | |
| Passing | A-C-I | Yds. | TD | |
| Carson Coffman | 23-17-1 | 228 | 2 | |
| Receiving | Rec. | Yds. | TD | |
| Adrian Hilburn | 5 | 84 | 1 | |
| Chris Harper | 5 | 56 | 1 | |
| Aubrey Quarles | 4 | 75 | 0 | |
| | | | | |

2012 COTTON BOWL

ARKANSAS 29, KANSAS STATE 16

COWBOYS STADIUM • ARLINGTON, TEXAS January 6, 2012 • 80,956



Junior Kansas State quarterback Collin Klein tied the Big 12 single-season for rushing touchdowns and the NCAA single season record by a quarterback but the No. 8 Wildcats came up short in the 2012 AT&T Cotton Bowl Classic in a 29-16 loss to No. 6 Arkansas

Kansas State (10-3) was trying to match its school record with 11 victories, but still finished a surprising season in Snyder's second Wildcats turnaround. K-State won 11 games six times during a seven-year span in Snyder's first tenure before his three-year retirement, and almost reached that mark again in his third season back.

The Cotton Bowl was the only non-BCS game with both teams in the top 10 of the Bowl Championship Series standings — Arkansas came in sixth, Kansas State eighth. It also is the only bowl featuring the SEC vs. the Big 12, the top two conferences in the BCS computer rankings.

| FINAL SCORE | 1 | 2 | 3 | 4 | | F |
|--------------|---|----|---|---|---|----|
| Kansas State | 0 | 9 | 7 | 9 | _ | 16 |
| Arkaneae | 3 | 16 | 7 | 3 | | 29 |

FIRST QUARTER

UA - Hocker 26 yd field goal (4:19, 1st)

SECOND QUARTER

UA - Adams 51 yd punt return (14:27, 2nd)

UA - Hocker 22 yd field goal (9:20, 2nd)

UA - Wright 45 yd pass from Wilson (4:10, 2nd)

KS - Malone PAT return (4:10, 2nd)

 $\ensuremath{\mathsf{KS}}$ - McDonald 3 yd pass from Klein (0:26, 2nd)

THIRD QUARTER

KS - Klein 6 yd run (11:38, 3rd)

UA - Hamilton 9 yd pass from Wilson (3:57, 3rd)

FOURTH QUARTER

UA - Hocker 30 yd field goal (3:30, 4th)

K-STATE STATISTICAL LEADERS

| Rushing | Att. | Yds. | TD |
|-------------------|---------|------|----|
| Collin Klein | 24 | 42 | 1 |
| John Hubert | 12 | 37 | 0 |
| Passing | A-C-I | Yds. | TD |
| Collin Klein | 30-16-1 | 173 | 1 |
| Receiving | Rec. | Yds. | TD |
| Sheldon Smith | 5 | 50 | 0 |
| Tramaine Thompson | 3 | 57 | 0 |
| Brodrick Smith | 2 | 29 | 0 |
| Torell Miller | 2 | 22 | 0 |
| Chris Harper | 1 | 11 | 0 |
| Travis Tannahill | 1 | 6 | 0 |
| Andre McDonald | 1 | 3 | 1 |

#FAMILY



2013 COTTON BOWL

OREGON 35. KANSAS STATE 17

UNIVERSITY OF PHOENIX STADIUM • GLENDALE, AZ JANUARY 3. 2013 • 70.242



De'Anthony Thomas returned the opening kickoff 94 yards for the first of his two touchdowns, Marcus Mariota accounted for three scores, and No. 5 Oregon raced past No. 7 Kansas State 35-17 at the Fiesta Bowl on Thursday night.

Oregon (12-1) jumped out to a 15-0 lead behind Thomas' opening return and 23-yard touchdown catch in the first quarter

Kansas State (11-2) tried to bull its way behind Heisman Trophy finalist Collin Klein, only to get overwhelmed by the speedy Ducks, who got some help with an obscure 1-point safety on a blocked extra-point kick.

Mariota added a 24-yard touchdown pass to Kenjon Barner in the second quarter and ran for a 2-yard score in the third to give Oregon its second straight BCS bowl win after beating Wisconsin in last year's Rose Bowl.

Klein threw two interceptions and had 30 yards rushing on 13 carries.

| FINAL SCORE | 1 | 2 | 3 | 4 | | F |
|--------------|----|----|----|---|---|----|
| Oregon | 15 | 7 | 10 | 3 | _ | 35 |
| Kansas State | 0 | 10 | 0 | 7 | _ | 17 |

FIRST QUARTER

- UO Thomas 94 yd kickoff return (14:48, 1st)
- UO- Thomas 23 yd pass from Mariota (3:46, 1st)

SECOND QUARTER

- KS Klein 6 yd run (13:26, 2nd)
- KS Cantele 25 yd FG (5:21, 2nd)
- UO Barner 24 yd pass from Mariota (0:14, 2nd)

THIRD QUARTER

- UO Maldonado 33 yd FG (11:01, 3rd)
- U0 Mariota 2 yd run (8:03, 3rd)

FOURTH QUARTER

- KS Hubert 10 yd pass from Klein (11:35, 4th)
- UO Maldonado 24 yd FG (2:27, 4th)

K-STATE STATISTICAL LEADERS

| Rushing | Att. | Yds. | TD |
|-------------------|---------|------|----|
| John Hubert | 17 | 55 | 0 |
| Collin Klein | 13 | 30 | 1 |
| Angelo Pease | 7 | 47 | 0 |
| Passing | A-C-I | Yds. | TD |
| Collin Klein | 32-17-2 | 151 | 1 |
| Receiving | Rec. | Yds. | TD |
| Chris Harper | 8 | 71 | 0 |
| Tyler Lockett | 4 | 35 | 0 |
| John Hubert | 2 | 16 | 1 |
| Angelo Pease | 1 | 12 | 0 |
| Tramaine Thompson | 1 | 12 | 0 |
| Travis Tannahill | 1 | 5 | 0 |

ALL-AMERICANS

CONSENSUS FIRST TEAM

- 1977 Gary Spani, LB (UPI, Kodak, Football News, Kickoff Magazine)
- 1992 **Sean Snyder**, P (AP, Kodak, Athlon's)
- 1993 Jaime Mendez, FS (AP, Kodak, Football News, NFL Draft Report, Athlon's)
- 1995 **Chris Canty**, CB (AP, UPI, FWAA, Football News, NFL Draft Report)
- 1996 Chris Canty, CB (AP, FWAA, Walter Camp, AFCA, The Sporting News, Football News)
- 1997 Martin Gramatica, PK (AP, FWAA, The Sporting News, Football News)
- 1998 David Allen, PR (AP, FWAA, The Sporting News)
- 1999 Mark Simoneau, LB (AP. FWAA, AFCA, The Sporting News, Walter Camp)
- 2002 **Terence Newman**, CB (AP, FWAA, AFCA, The Sporting News, Walter Camp)
- 2007 Jordy Nelson, WR (AP, FWAA, AFCA, Walter Camp)

FIRST TEAM

- .922 Ray Hahn, G (Grantland Rice)
- 931 Henry Cronkite, E (UP, New York Sun, N.Y. World Telegram, NEA, Illustrated Football Annual, Frank O'Neill, N.Y. Journal, Charles Parker, College Humor Dr. Jacy Lockert)
- 1934 **George Maddox**, T (All-America Board, Bill Corum, Illustrated Football Annual)
- 953 Veryl Switzer, HB (Professional Football Coaches Association)
- 970 Clarence Scott, CB (The Sporting News, Look Magazine)
- 1976 Gary Spani, LB (Football News)
- 1977 Gary Spani, LB (UPI, Kodak, Football News, Kickoff Magazine)
- 1992 Sean Snyder, P (Associated Press, Kodak, Athlon's)
- 1993 Jaime Mendez, FS (Associated Press, Kodak, Football News, NFL Draft Report, Athlon's); Thomas Randolph, CB (NFL Draft Report)
- 1994 Chad May, QB (NFL Draft Report)
- 1995 Chris Canty, CB (Associated Press, UPI, FWAA, Football News, NFL Draft Report); Tim Colston, DT (Walter Camp, AFCA, NFL Draft Report)
- 1996 Chris Canty, CB (Walter Camp, Associated Press, FWAA, Football News, AFCA, The Sporting News, American Football Quarterly)
- 1997 Martin Gramatica, PK (Associated Press, The Sporting News, FWAA, Football News, American Football Quarterly)
- 1998 David Allen, PR (Associated Press, FWAA, The Sporting News); Michael Bishop, QB (Football News, The Sporting News); Martin Gramatica, PK (AFCA, Walter Camp); Jeff Kelly, LB (Associated Press, FWAA)
- 1999 David Allen, PR (AFCA); Mark Simoneau, LB (Associated Press, FWAA, The Sporting News, AFCA, Walter Camp, All-American Football Foundation)
- 2000 Mario Fatafehi, DT (Football News); Quincy Morgan, WR (Football News); Jamie Rheem, PK (Football News, AFCA)
- 2002 Terence Newman, CB (Associated Press, The Sporting News, FWAA, AFCA, College Football News, Walter Camp, CNNSL.com, CBSsportsline.com); Nick Leckey, OL (CBSSportsline.com)
- 2003 Darren Sproles, RB (Associated Press, Sports Illustrated, College Football News, Rivals.com); Josh Buhl, LB (Sporting News); Nick Leckey, OL (ESPN.com)
- 2007 Jordy Nelson, WR (Associated Press, Sports Illustrated, FWAA, AFCA, ESPN.com, Rivals.com, Walter Camp, CNNSl.com, CBSsportsline.com)
- 2010 Corey Adams, LS (Phil Steele)
- 2011 Tyler Lockett, KR (Walter Camp)
- 2012 Arthur Brown, LB (FWAA)

SECOND TEAM

- 925 H. Randels, E (Al Demaree); Zerlindon Pearson, T (Charles Crowley N.Y. Times)
- 1931 Henry Cronkite, E (Associated Press, Grantland Rice, NANA-Walter Trumball, INS-Hearst)
- 1933 Ralph Graham, FB (NEA)
- 1934 George Maddox, T (Dr. Lacy Lockert)
- 1951 Veryl Switzer, CB (Associated Press)
- 1952 **Veryl Switzer**, HB (Newspaper Enterprise Association)
- 1970 Michael Kuhn, DE (Sporting News)
- 1977 Gary Spani, LB (Newspaper Enterprise Association)
- 1993 Thomas Randolph, CB (Associated Press); Andre Coleman, KR (NFL Draft Report); Jaime Mendez, FS (UPI)
- 1994 Barrett Brooks, OT (NFL Draft Report)
- 1995 Tim Colston, DT (Associated Press, UPI); Percell Gaskins, LB (Football News, NFL Draft Report)
- 1997 **Todd Weiner**, OT (The Sporting News)
- 1998 Jarrod Cooper, SS (The Sporting News); Martin Gramatica, PK (The Sporting News, Associated Press); Jeff Kelly, LB (The Sporting News); Mark Simoneau, LB (Associated Press)
- 1999 David Allen, PR (Associated Press, Sporting News); Lamar Chapman, FS (The Sporting News); Mark Simoneau, LB (Football News)
 - Mario Fatafehi, DT (Associated Press, College Football News); Aaron Lockett, All-Purnose (Associated Press): Jamie Rheem. PK (Associated Press)

- 2003 Darren Sproles, RB (Sporting News); Josh Buhl, LB (Associated Press, Sports Illustrated, College Football News); Nick Leckey, OL (Sports Illustrated)
 - Naniel Thomas RR (Rivals)
- 2011 Tyler Lockett, KR (Sports Illustrated); Nigel Malone, DB (Walter Camp)
- 2012 Collin Klein, QB (Walter Camp, Associated Press, Sports Illustrated, CB-SSports.com & Scout.com); Arthur Brown, LB (Associated Press, Walter Camp, Sports Illustrated, CBSSports.com & Scout.com); Ty Zimmerman (CBSSports.com)

THIRD TEAM

- 927 **Ted Fleck**, E (Walter Eckersall)
- 1931 Henry Cronkite, E (Bill Cunningham, Central Press)
- 1932 Ralph Graham, FB (Lawrence Perry)
- 1933 Ralph Graham, FB (Dr. Lacy Lockert)
- 1936 Maurice "Red" Elder, B (Red Williamson); Rolla Holland, G (NEA)
- 1971 Mo Latimore, G (UPI)
- 1977 **Gary Spani**, LB (Associated Press)
- 1990 Michael Smith, WR (Football News)
- 1991 Michael Smith, WR (AP); Sean Snyder, P (Football News)
- 1993 Andre Coleman, KR (Associated Press); Quentin Neujahr, C (NFL Draft Report)
- 1994 **Tim Colston**, DT (Associated Press); **Jim Hmielewski**, OT (NFL Draft Re-
- 1995 Tim Colston, DT (NFL Draft Report); Percell Gaskins, LB (Associated Press); Kevin Lockett, WR (NFL Draft Report); Chuck Marlowe, FS (NFL Draft Report)
- 1996 Kevin Lockett WR (Associated Press)
- 1998 Michael Bishop, QB (Associated Press); Darnell McDonald, WR (Associated Press); Ryan Young, OT (The Sporting News)
- 1999 Lamar Chapman, FS (Football News); Darren Howard, DE (Associated Press); Jamie Rheem, PK (Associated Press, The Sporting News, Football Naves)
- 2000 Randall Cummins, C (College Football News); Quincy Morgan, WR (The Sporting News); Jamie Rheem, PK (The Sporting News)
- 2001 **Ben Leber**, LB (Associated Press); **Andy Eby**, OL (Football News)
- 2007 Deon Murphy, PR (College Football News)
- 2009 Brandon Banks, KR (Sporting News)
- 2010 William Powell, KR (Rivals)
- 2011 Arthur Brown, LB (Phil Steele); Nigel Malone, DB (Associated Press, Phil Steele)
- 2012 **Ty Zimmerman**, DB (Associated Press)

HONORABLE MENTION

- 1970 Clarence Scott, CB (AP, UPI)
- 1987 Matt Wallerstedt, LB (Associated Press)
- 1989 Michael Smith, WR (AP, UPI)
- 1992 Sean Snyder, P (UPI)
- 993 Chad May, QB (UPI); Thomas Randolph, CB (UPI); Kenny McEntyre, CB (NFL Draft Report)
- 1994 Chad May, QB (UPI, Football News); Tim Colston, DT (UPI, Football News); J.J. Smith, RB (UPI, NFL Draft Report)
- 1995 Joe Gordon, CB (NFL Draft Report); Kevin Lockett, WR (UPI, Football News); Matt Miller, QB (NFL Draft Report)
- 2001 Aaron Lockett, KR (CNNSI.com)
- Darren Sproles, RB (College Football News); Terence Newman, PR (College Football News)
- 2003 Ell Roberson, QB (College Football News); James Terry, WR (College Football News)
- 2006 Ian Campbell, DE (CNN/SI.com)
- 2007 Deon Murphy, PR (Sl.com)
- 2008 Josh Freeman, QB (Pro Football Weekly)
- 2010 William Powell, KR (Phil Steele, Sports Illustrated); Daniel Thomas, RB (Sports Illustrated)
- 2011 Arthur Brown, LB (Sports Illustrated); Collin Klein, QB (Sports Illustrated); Nigel Malone, DB (Sports Illustrated)
- 2012 Anthony Cantele, PK (Sports Illustrated); Tyler Lockett, KR (Sports Illustrated); Nigel Malone, DB (Sports Illustrated); Travis Tannahill, TE (Sports Illustrated); Ty Zimmerman, DB (Sports Illustrated)

PLAYBOY MAGAZINE AII-AMERICANS

- 1970 Mike Kolich, DB
- 1996 Chris Canty, DB
- 1998 Martin Gramatica, PK
- 2000 David Allen, PR 2001 Aaron Lockett, PR
- 2002 Nick Leckey, OL 2004 Darren Sproles, RB



PLAYER AWARDS

Heisman Trophy

1970 Lynn Dickey, QB (10th) Chad May, QB (11th) 1994 1998 Michael Bishop, QB (2nd) Darren Sproles, RB (5th)

Collin Klein, QB (3rd) 2012

Maxwell Award

1998 Michael Bishop, QB (Finalist)

Darren Sproles, RB (preseason candidate)

Collin Klein, QB (1 of 3 finalists)

Associated Press Player of Year

2003 Darren Sproles, RB (3rd)

Walter Camp Award

2012 Collin Klein, QB (1 of 5 finalists); Arthur Brown, LB (preseason candidate); Nigel Malone, DB (preseason candidate)

Davey O'Brien Award

Nation's most outstanding quarterback

Chad May (1 of 10 finalists) Matt Miller (1 of 10 finalists) Michael Bishop (Winner) Collin Klein (1 of 3 finalists) 2012

Johnny Unitas Award

Nation's most outstanding quarterback

1994 Chad May (1 of 6 finalists) Michael Bishop (1 of 4 finalists)

2012 Collin Klein (national winner - 1 of 5 finalists)

Manning Award

2012 Collin Klein (1 of 10 finalists)

Doak Walker Award

Nation's most outstanding running back

1992 Eric Gallon (preseason candidate) 1993 J.J. Smith (preseason candidate) 1994 J.J. Smith (preseason candidate) Mike Lawrence (preseason candidate) 1998 Eric Hickson (preseason candidate)

David Allen (preseason candidate) 2000

Josh Scobey (preseason candidate) 2001

2003 Darren Sproles (runner-up)

Darren Sproles (preseason candidate)

Daniel Thomas (midseason candidate) 2009

Daniel Thomas (semifinalist)

John Hubert (preseason candidate)

Biletnikoff Award

Nation's most outstanding receiver

1994 Kevin Lockett (1 of 18 candidates) Kevin Lockett (1 of 18 candidates) Kevin Lockett (1 of 10 semifinalists) 1996

Darnell McDonald (candidate) 1998

1999 Aaron Lockett (candidate)

2000 Quincy Morgan (1 of 10 semifinalists); Aaron Lockett (candidate)

Aaron Lockett (preseason candidate) 2006 Jordy Nelson (preseason candidate)

Jordy Nelson (1 of 3 finalists)

John Mackey Award

Nation's most outstanding tight end

2004 Brian Casey (preseason candidate) Jeron Mastrud (midseason candidate)

Lombardi Award

Nation's most outstanding lineman

1995 Tim Colston, DT (semifinalist) Nick Leckey, G (preseason candidate) 2003 Nick Leckey, C (preseason candidate)

Jermaine Berry, DT (preseason candidate) 2004 2006 Greg Wafford, OL (preseason candidate)

2007 lan Campbell, DE (preseason candidate) lan Campbell, DE (preseason candidate)

2012 Arthur Brown, LB (preseason candidate)

Outland Trophy

Nation's most outstanding interior lineman

Randall Cummins, C (candidate) 2002 Tank Reese, DT (candidate) 2003 Nick Leckey, C (candidate) Jeromey Clary, OT (candidate) 2005

Rimington Trophy

Nation's most outstanding center

Nick Leckey, C (finalist) Jordan Bedore (candidate) Wade Weibert (candidate) B.J. Finney (candidate)

Burlsworth Trophy

2012 B.J. Finney (semifinalist)

Bronko Nagurski Award

Nation's outstanding defensive player by the FWAA

Chris Canty, CB (1 of 5 finalists) Chris Canty, CB (1 of 5 finalists) 1996 Jeff Kelly, LB (Finalist, runner-up) 1998 2002 Terence Newman, CB (1 of 5 finalists) Brandon Archer, LB (preseason candidate) 2006 2007 lan Campbell, DE (preseason candidate) 2008 lan Campbell, DE (preseason candidate) 2011 Arthur Brown LB (preseason candidate)

Arthur Brown, LB (preseason candidate); Allen Chapman, DB (preseason 2012 candidate); Nigel Malone, DB (preseason candidate)

Football News Defensive Player of the Year

1995 Percell Gaskins, LB (1 of 7 finalists)

Chris Canty, CB (semifinalist) 1996 1999 Mark Simoneau, LB (semifinalist)

2000 Mario Fatafehi, DT (1 of 15 semifinalists)

Maxwell Defensive Award

Nation's most outstanding defensive player

1996 Chris Canty, CB (1 of 3 finalists)

Ted Hendricks Award

Nation's most outstanding defensive end

lan Campbell (semifinalist) lan Campbell (preseason candidate)

lan Campbell (preseason and midseason candidate)

Meshak Williams (preseason candidate)

Bednarik Award

Chris Canty (semifinalist)

Arthur Brown, LB (1 of 16 semifinalists); Nigel Malone, DB (preseason candidate)

Lott IMPACT Trophy

College Football's Defensive Player of the Year who best exemplifies Integrity, Maturity, Performance, Academic, Community & Tenacity

2012 Arthur Brown (1 of 4 finalists)

Butkus Award

Nation's most outstanding linebacker

Brooks Barta (preseason candidate) 1992 1994 Percell Gaskins (preseason candidate) Percell Gaskins (1 of 10 semifinalists) 1996 Travis Ochs (preseason candidate)

Travis Ochs (preseason candidate); Mark Simoneau (preseason candi-1997

1998 Travis Ochs (preseason candidate); Mark Simoneau (preseason candidate); Jeff Kelly (semifinalist)

1999 Mark Simoneau (runner-up)

2000 Ben Leber (preseason candidate)

Ben Leber (preseason candidate); Terry Pierce (preseason candidate) 2001

2002 Terry Pierce (preseason candidate)

2003 Josh Buhl (semifinalist)

2004 Ted Sims (preseason candidate)

2005 Brandon Archer (preseason candidate)

2006 Brandon Archer (preseason candidate) Arthur Brown, LB (preseason candidate)

2011 2012 Arthur Brown, LB (preseason candidate)

Jim Thorpe Award

Nation's most outstanding defensive back

Jaime Mendez, FS (preseason candidate) Jaime Mendez, FS (1 of 8 semifinalists) 1995 Chris Canty, CB (1 of 3 finalists) Chris Canty, CB (1 of 3 finalists) 1996 2000 Jarrod Cooper, SS (preseason candidate) Terence Newman, CB (1 of 10 semifinalists) 2002 Terence Newman, CB (Winner) (Pictured Above) Nigel Malone, DB (1 of 10 semifinalists) 2011

Nigel Malone; DB (1 of 15 semifinalists)

Touchdown Club of Columbus Defensive Back of the Year

1996 Chris Canty, CB

Lou Groza Award

Nation's most outstanding place-kicker

Martin Gramatica, PK (winner) Martin Gramatica, PK (runner-up) 1999 Jamie Rheem, PK (runner-up) 2000 Jamie Rheem, PK (runner-up) 2004 Joe Rheem, PK (semifinalist) Brooks Rossman , PK (candidate) Anthony Cantele, PK (semifinalist)

Ray Guy Award Nation's most outstanding punter

Tim Reyer, P (preseason candidate) Tim Rever P (semifinalist) Ryan Doerr, P (preseason candidate)

Mosi Tatupu Award

Nation's most outstanding special teams player

Martin Gramatica, PK (1 of 12 finalists) Martin Gramatica, PK (1 of 12 finalists) David Allen, PR (1 of 6 finalists) Aaron Lockett, KR (1 of 10 finalists)

COACHING AWARDS

National Coach of the Year

1991 Bill Snyder (ESPN)

Bill Snyder (CNN) 1994

1998 Bill Snyder (Bear Bryant Award, Walter Camp Foundation, Bobby Dodd Foundation, Associated Press, Schutt Sports Group)

Bill Snyder (Woody Hayes, Sporting News, Rivals, CBSSports)

Bill Snyder (Bobby Dodd Foundation)

National Coach of the Year Finalist

Bill Snyder (Kodak, FWAA, Bear Bryant)

1995 Bill Snyder (Football News, FWAA, Bear Bryant)

1998 Bill Snyder (FWAA, Football News)

Bill Snyder (Liberty Mutual, Bryant, Eddie Robinson) 2011

2012 Bill Snyder (Eddie Robinson, Maxwell, Bryant, Liberty Mutual, Bobby Bowden Award)

National Coach of the Year Semifinalist

Bill Snyder (Football News) Bill Snyder (Football News)

Playboy Magazine Coach of the Year

1970 Vince Gibson 1998 Bill Snyder

District Coach of the Year

Bill Snyder (Kodak, AFCA) 1993 Bill Snyder (AFCA) 1999 Bill Snyder (AFCA)



BOWL GAME AWARDS

1993 Copper Bowl

Andre Coleman, WR (Offensive MVP); Kenny McEntyre, CB (Defensive MVP)

1994 Aloha Bowl

Joe Gordon, CB (K-State MVP)

1995 Holiday Bowl

Brian Kavanagh, QB (Offensive MVP); Mario Smith, FS (Defensive MVP)

1997 Cotton Bowl

Kevin Lockett, WR (Co-Offensive MVP)

1997 Fiesta Bowl

Michael Bishop, QB (Offensive MVP); Travis Ochs, LB (Defensive MVP)

1998 Alamo Bowl

Jarrod Cooper, SS (Sportsmanship Award)

1999 Holiday Bowl

Jonathan Beasley, QB (Offensive MVP); Darren Howard, DE (Defensive MVP)

2001 Cotton Bowl

Jonathan Beasley, QB (Offensive MVP); Chris Johnson, DE (Defensive MVP)

2001 Insight.com Bowl

Terry Pierce, LB (Sportsmanship Award)

2002 Holiday Bowl

FII Roberson, QB (Offensive MVP)

2004 Fiesta Bowl

Darren Sproles, RB (Sportsmanship Award)

POSTSEASON ALL-STAR GAMES

Senior Bowl

- 1964 Ralph McFillen, E: Joe Provenzano, T
- Dan Lankas, LB 1968
- 1970 Mack Herron, HB; Lynn Larson, T
- Lynn Dickey, QB; Oscar Gibson, LB; Henry Hawthorne, HB; Clarence Scott CR
- Steve Beryle, C; Mo Latimore, OG
- Isaac Jackson, RB 1974
- Steve Clark, DF 1981
- 1985 Barton Hundley, DB
- Elijah Alexander, DE 1991
- Sean Snyder, P
- 1993 Jaime Mendez, FS
- Chad May, QB; J.J. Smith, RB; Barrett Brooks, OT 1994
- 1995 Percell Gaskins, LB
- 1996 Jason Johnson, C; Kevin Lockett, WR
- Michael Bishop, QB; Martin Gramatica, PK
- Darren Howard, DE; Mark Simoneau, LB 1999
- David Allen, RB; Jarrod Cooper, SS; Quincy Morgan, WR; Jamie Rheem, PK; 2000 Mario Fatafehi, DT
- 2001 Jon McGraw, FS; Ben Leber, LB
- 2003 Nick Leckey, C; Bryan Hickman, LB
- 2004 Darren Sproles, RB
- 2006 Thomas Clayton, RB
- 2007 Jordy Nelson, WR
- 2010 Daniel Thomas, RB
- Chris Harper, WR; Arthur Brown, LB

East-West Shrine Game

- 1934 Ralph Graham, FB
- 1935 George Maddox, T
- Ralph Churchill, E
- 1937 Maurice Elder, FB 1939 Bill Beezley, G; Don Crumbaker, E
- 1940 Bill Beezley, G; Don Crumbaker, E
- 1941 Bernard Weiner, G
- 1950 Rollin Prather, E
- 1954 Veryl Switzer, HB
- 1955 Corky Taylor, HB
- 1956 Jim Furey, C

- 1971 Ron Dickerson, DHB; Dean Shaternick, T
- Gary Spani, LB 1977
- 1985
- 1991 Michael Smith, WR
- 1993 Jaime Mendez, FS; Thomas Randolph, CB; Quentin Neujahr, C
- Chad May, QB; Barrett Brooks, OT. 1994
- 1995
- Kevin Lockett, WR; Mario Smith, S
- 1999 Lamar Chanman ES

- 2006 Brandon Archer, LB; Quintin Echols, DT
- 2009 Jeffrey Fitzgerald, DE, Jeron Mastrud, TE

Hula Bowl

- 1971 Mike Montgomery, FB; Dean Shaternick, OT

- Andre Coleman, WR (MVP) 1993

- 1998
- 2000 Jonathan Beasley, QB; Dyshod Carter, CB; Randall Cummins, C
- 2001 Aaron Lockett, WR; Josh Scobey, RB; Jerry Togiai, DT
- 2003 Josh Buhl, LB; Jesse Keaulana-Kamakea, OL; Travis Wilson, FB
- 2006 Yamon Figurs, WR
- Rob Jackson, DE; Justin McKinney, DB 2007

Villages Gridiron Classic

- Eric Hickson, RB; Justin Swift, TE; Gerald Neasman, CB; Travis Ochs, LB
- Frank Murphy, RB; Damion McIntosh, OL; Darren Howard, DE 1999
- Monty Beisel, DE; Chris Johnson, DE
- 2001 Rock Cartwright, FB; Josh Scobey, RB; Jerry Togiai, DT
- 2002 Tank Reese, DT; Henry Bryant, DE
- 2003
- Jermaine Berry, DT; Brian Casey, TE; Jon Doty, OT

IntaJuice North South All-Star Classic

2006 Zach Diles, LB

College All-Star Game

- George Maddox, T
- Veryl Switzer, HB 1954

- 1971 Ron Dickerson, CB; Clarence Scott, CB

Blue-Gray Game

- Tom O'Boyle, G
- 1955 Douglas Roether, FB
- 1968 Dan Lankas, LB
- 1970 Manuel Barrera, DE: Charlie Collins, FL: John Stucky, MG


- 1973 Ron Coppenbarger, S; John Goerger, WR; Dennis Morrison, QB
- Steve Grogan, QB; David Hernandez, OT
- 1979 Eddy Whitley, TE
- Steve Clark, DE 1980
 - Darrell Dickey, QB; Will Cokeley, LB; Greg Best, CB; Dan Ruzich, LB
- 1983 Reggie Singletary, DT
- 1984
- 1988 Mark Porter, PK
- 1989
- 1991 1992

- 1980 Eddy Whitley, TE
- Barton Hundley, DB
- Tim Colston, DT; Percell Gaskins, LB
- Todd Weiner, OT; Kendyl Jacox, C
- 1998 Michael Bishop, QB; Martin Gramatica, PK; Darnell McDonald, WR
- Dyshod Carter, CB; Shad Meier, TE; Jamie Rheem, PK; 2000
- Jonathan Beasley, QB 2001 Andy Eby, OL
- Rashad Washington, DB 2003 2004 Cedrick Williams, DB
- 2005 Jeromev Clarv. OL

- 1978 Gary Spani, LB
- James Walker, DE
- 1983 Reggie Singletary, DT
- 1994 Jim Hmielewski, OT
- 1996 Joe Gordon, CB
- Michael Bishop, QB

- 1964 Willis Crenshaw, FB
- 1970 Lynn Larson, T

- 1953
- Jim Carver, OT: Mike Kolich, DHB: Mike Kuhn, DE 1971
- 1972 Keith Best, LB; Steve Beyrle, C; Johnny Robertson, DHB
- Isaac Jackson, RB; Fred Rothwell, C; Henry Childs, TE
- 1975
- 1982
- Eric Bailey, TE
- Maurice Henry, DE
- Michael Smith, WR; Russ Campbell, TE Sean Snyder, P; Eric Gallon, RB



- Japan Bowl
- 1978 Gary Spani, LB

Michael Smith, WR; Russ Campbell, TE

Challenge Bowl William Fisher, LB; Charlie Green, SE; Chester Jeffery, DT;

Dan Manucci, QB

- Coaches' All-America Game
- Willis Crenshaw FR 1964 1971 Clarence Scott, DHB
- 1972 Rill Rutler HR
- North-South Shrine Bowl
- 1953
- Ed Pence, E; Ken Gowdy, C; Bob Balderson, FB; Earl Meyer, T 1954 Ron Marciniak, G
- Mack Herron, HB; Lynn Larson, T Lynn Dickey, QB; Oscar Gibson, LB; Mike Montgomery, FB;
- Clarence Scott, CB; Ron Yankowski, DT Bill Butler, HB: Mo Latimore, OG

1974 Isaac Jackson, RB; Fred Rothwell, C

Paradise Bowl

2002 Thomas Barnet, T; Marc Dunn, QB Texas vs. the Nation/NFLPA All-Star Game

- 2008 Ian Campbell, DE
- 2010 Corey Adams, LS
- All-America Bowl

1973

1974

- 1969 Dave Iones FL
- Mack Herron, HB; Lynn Larson, T Mike Kuhn, DE; Ron Dickerson, DHB

Isaac Jackson, RB: Bill Brittain, OG

Larry Anding, T; Joe Colquitt, LB; Johnny Robertson, DHB 1972 Joe Brandt, P; John Goerger, WR

Steve Grogan, QB

Note: Year listed is the regular season in which the senior played.





FIRST TEAM

Missouri Valley Conference

- 1912 Jacob Holmes, T 1913 Fred Loomis, T; Art Burkholder, G
- Lee Randels, E
- Lee Randels, E; Eddie Wells, B 1916
- 1917 Carl Roda, G
- 1918 Joe Bogue, E; Johnnie Clarke, B; Ike Gatz, G; Cliff Gallagher, B;
- Dewey Huston, G; Ding Burton, B
- 1919 Dewey Huston, G; Carl Roda, G
- 1920 Dewey Huston, G
- 1922 Ray Hahn, G; Ralph Nichols, T
- 1923 Art Stark, B
- Lyle Munn F 1924
- H.L. McGee, G 1925
- 1926 Jerry Krysl, T
- Ted Fleck, E; George Lyon, C

Big Six Conference

- 1929 Orin Tackwell, T; K.C. Bauman, G
- 1930 Henry Cronkite, E; Alex Nigro, B
- Henry Cronkite, E; Elden Auker, B; Ralph Graham, B 1931
- Dougal Russell, B; Ralph Graham, B 1932
- 1933 Dougal Russell, B; Ralph Graham, B; Homer Hanson, G
- 1934 Ralph Churchill, E; George Maddox, T; Leo Ayres, B; Oren Stoner, B; Maurice Elder, B; Gene Sundgren, G
- 1935 Paul Flenthrope, T; Rolla Holland, G; Leo Ayres, B
- Rolla Holland, G; Maurice Elder, B 1936
- 1937 Anthony Krueger, T; Howard Cleveland, B; Elmer Hackney, B
- 1938 Shirley Davis, T; Elmer Hackney, B
- Don Crumbaker, E; Bernard Weiner, T; Bill Beezley, G
- Bernard Weiner, T
- 1941 Frank Barnhart, E; Lyle Wilkins, B
- Russell Hardin, G 1945

Big Seven Conference

- 1950 Harold Robinson, C
- Tom O'Boyle, G; Veryl Switzer, B 1951
- 1952 Veryl Switzer, B
- Veryl Switzer, B; Ed Pence, E; Tom O'Boyle, G
- 1954 Ron Nery, T; Ron Marciniak, G; Corky Taylor, B
- Ron Nery, T; Doug Roether, B 1955
- Fllis Rainsberger, G 1956
- Don Zadnik, E; Jack Keelan, T; Ellis Rainsberger, C 1957

Big Eight Conference

- Dave Noblitt. G 1958
- 1959 John Stolte, T
- Bill Matan, DE; Bob Mitts, MG
- 1965 Bill Matan, DE
- 1966 Danny Lankas, LB
- Danny Lankas, LB; Dave Jones, E 1967
- 1968 Dave Jones, F.
- Lynn Dickey, QB; Mack Herron, HB; Manuel Barrera, DE;
- John Stucky, MG
- 1970 Lynn Dickey, QB; Mike Kuhn, DE; Ron Yankowski, DT; Oscar Gibson, LB; Clarence Scott, DHB
- 1971 Mo Latimore, OG
- 1973 Bill Brittain, OG; Isaac Jackson, HB
- 1975 Gary Spani, LB
- 1976 Gary Spani, LB

- 1977 Gary Spani, LB
- Charlie Green, SE 1978
- 1979 James Walker, DE
- James Walker, DE 1980
- 1981 Reggie Singletary, DT
- 1982 Mike Wallace, SE; Greg Best, CB; Reggie Singletary, DT
- Reggie Singletary, DT 1983
- 1984 Barton Hundley, DB
- 1985 Barton Hundley, DB
- 1989 Michael Smith, WR
- 1991 Michael Smith, WR; Brooks Barta, LB; Jaime Mendez, FS Defensive Newcomer of the Year: Sean Snyder
- 1992 Sean Snyder, P. Jaime Mendez, FS
- 1993 Jaime Mendez, FS; Thomas Randolph, CB; Quentin Neujahr, C; Andre Coleman, WR; Chad May, QB
- Tim Colston, DT; Tyson Schwieger, WR; Chad May, QB; Joe Gordon, CB; Chuck Marlowe, FS; Nyle Wiren, DE; Barrett Brooks, OT
- Defensive Freshman of the Year: Chris Canty Chris Canty, CB; Tim Colston, DT; Percell Gaskins, LB; Joe Gordon, CB; Kevin Lockett, WR; Chuck Marlowe, SS

Defensive Freshman of the Year: Travis Ochs Defensive Player of the Year: Tim Colston

BIG 12 CONFERENCE

Coaches and/or AP teams

1996

1st Team: Chris Canty, CB; Nyle Wiren, DE; Mario Smith, FS (Coaches); Kevin Lockett, WR.

2nd Team: Jason Johnson, C; Mario Smith, FS (AP); Brian Kavanagh, QB (AP). 3rd Team: Todd Weiner, OT; Ryan Young, OT; Travis Ochs, LB (AP).

Defensive Freshman of the Year: Mark Simoneau

1997

1st Team: Todd Weiner, OT; Martin Gramatica, PK; Jeff Kelly, LB; Mark Simoneau, LB (AP); Kendyl Jacox, C (Coaches).

2nd Team: Michael Bishop, QB (Coaches); Kendyl Jacox, C (AP); Darren Howard, DE; Jerome Evans, DT (Coaches); Mark Simoneau, LB (Coaches); Lamar Chapman, FS (Coaches); David Allen, PR (Coaches); Travis Ochs, LB (AP).

3rd Team: Ryan Young, OT (Coaches); Gavin Peries, WR (Coaches); James Garcia, P (Cnaches)

Offensive Newcomer of the Year: Michael Bishop Defensive Newcomer of the Year: Jeff Kelly

1st Team: Michael Bishop, QB; Ryan Young, OT; Darnell McDonald, WR; Martin Gramatica, PK; David Allen, PR; Jeff Kelly, LB; Darren Howard, DE; Jarrod Cooper, SS; Lamar Chapman, FS (Coaches); Mark Simoneau, LB (AP).

2nd Team: Damion McIntosh, DT (Coaches); Mark Simoneau, LB (Coaches); Lamar Chapman, FS (AP); Travis Ochs, LB (AP).

Defensive Player of the Year: Jeff Kelly

1st Team: Quincy Morgan, WR; Randall Cummins, C (Coaches); Jamie Rheem, PK; David Allen, PR; Darren Howard, DE; Mark Simoneau, LB; Lamar Chapman, FS. 2nd Team (Coaches): Aaron Lockett, WR; Mario Fatafehi, DT; Jarrod Cooper, SS. Defensive Player of the Year: Mark Simoneau Defensive Newcomer of the Year: Mario Fatafehi

1st Team: Quincy Morgan, WR; Aaron Lockett, PR; Jamie Rheem, PK; Mario Fatafehi, DL; Randall Cummins, OL (Coaches); Jerametrius Butler, DB (Coaches); Monty Beisel, DL (AP).

2nd Team: Ben Leber, LB; Milford Stephenson, OL (Coaches); Dyshod Carter, CB; Monty Beisel, DE (Coaches); Chris Johnson, DL (AP); Randall Cummins, C (AP); Jerametrius Butler (AP).

3rd Team (Coaches): Jonathan Beasley, QB; Josh Scobey, RB; Chris Johnson, DE. Defensive Newcomer of the Year: Derrick Yates

Defensive Freshman of the Year: Terry Pierce

2001

1st Team: Ben Leber, LB.

2nd Team: Josh Scobey, RB; Tank Reese, DL (Coaches); Terence Newman, DB (Coaches); Aaron Lockett, KR (Coaches).

3rd Team (Coaches only): Nick Leckey, OL: Henry Bryant, DE: Jon McGraw, DB. Defensive Newcomer of the Year: Tank Reese

2002

1st Team: Nick Leckey, C; Terence Newman, CB (both)/KR (Coaches); Tank Reese, DT; Terry Pierce, LB.

2nd Team: Darren Sproles, RB; Thomas Barnett, OL; Henry Bryant, DE (Coaches); Andrew Shull, DE (AP); Josh Buhl, LB (AP).

3rd Team (Coaches only): Taco Wallace, WR; Ell Roberson, QB; Andrew Shull, DE; Josh Buhl, LB; Travis Brown, P.

Defensive Player of the Year: Terence Newman

2003

1st Team: Josh Buhl, LB; Nick Leckey, OL; Darren Sproles, RB. 2nd Team: Bryan Hickman, LB (AP); Ryan Lilja, OL; Justin Montgomery, DL (Coaches); Andrew Shull, DE; James Terry, WR; Rashad Washington, DB. 3rd Team (Coaches only): Randy Jordan, DB; Joe Rheem, PK; Ell Roberson, QB.

2004

1st Team: Darren Sproles, AP (AP).

2nd Team: Darren Sproles, RB; Brian Casey, TE (Coaches); Jeromey Clary, OL Honorable Mention: Brandon Archer, LB (AP); Jermaine Berry, DL; Brian Casey, TE (AP); Jeromey Clary, OL (AP); Jon Doty, OL (AP); Kevin Huntley, DL (Coaches), Mike Johnson (AP); Derek Marso, DL (Coaches), Tim Reyer, P (Coaches); Joe Rheem, PK.

2005

2nd Team: Jeromey Clary, OL.

Honorable Mention: Brandon Archer, LB; Victor Mann, FB (Coaches); Jordy Nelson, WR; Marcus Watts, DB.

2006

1st Team: Brandon Archer, LB (AP); Ian Campbell, DE; Yamon Figurs, KR/PR (Coaches)

2nd Team: Brandon Archer, LB (Coaches); Marcus Watts, DB (Coaches) Honorable Mention: Yamon Figurs, WR (AP); Zach Diles; Quintin Echols, DT (AP); Rob Jackson (Coaches); Jermaine Moreira, WR (Coaches); Rashaad Norwood, TE (AP); Leon Patton, RB; Jeff Snodgrass, PK (Coaches); Greg Wafford, OL; Kyle Williams, DB (Coaches).

2007

1st Team: Jordy Nelson, WR, Tim Reyer, P (Both); Ian Campbell, DE (Coaches). 2nd Team: Justin McKinney, DB (Coaches); James Johnson, RB, Brooks Rossman, K, Ian Campbel, DE (AP).

Honorable Mention: Justin McKinney, DB (AP); Alesana Alesana, OL, Chris Carney, DB, Josh Freeman, QB, Rob Jackson, DE, Deon Murphy, WR/PR, Jordy Nelson, PR, Mike Pooschke, FB, Logan Robinson, OL, Brooks Rossman, K, Reggie Walker, LB. Offensive Newcomer of the Year: Deon Murphy

Defensive Newcomer of the Year: Gary Chandler

2008

2nd Team: Ian Campbell, DE (Coaches).

Honorable Mention: Brandon Banks, WR/PR/KR; Jordan Bedore, OL; Eric Childs, DL; Brandon Harold, DL; Joshua Moore, DB; Brooks Rossman, K; Nick Stringer, OL

Offensive Newcomer of the Year: Brandon Banks

2009

1st Team: Daniel Thomas, RB (Both), Brandon Banks, WR (AP)/PR/KR (Both); Nick Stringer, OL (Coaches).

2nd Team: Brandon Banks, WR (Coaches); Nick Stringer, OL (AP).

Honorable Mention: Tysyn Hartman, DB (Both); Jeron Mastrud, TE (AP); Jeffrey Fitzgerald, DE (Coaches); Joshua Moore, DB (Coaches).

Offensive Newcomer of the Year: Daniel Thomas (Both)

1st Team: William Powell, KR (Coaches), Daniel Thomas, RB (AP), 2nd Team: Daniel Thomas, RB (Coaches); Zach Kendall, OL (Both), Wade Weibert, OL (AP), Ty Zimmerman, DB (Coaches).



Honorable Mention: Josh Cherry, K (Coaches), David Garrett, DB (AP), Stephen Harrison, DB (Both); William Powell, KR (AP), Aubrey Quarles, WR (Coaches), Terrance Sweeney, DB (Coaches, Ty Zimmerman, DB (AP).

201

1st Team: Clyde Aufner, OL (Coaches); Arthur Brown, LB (Both); Ray Kibble, DL (Coaches); Collin Klein, All-Purpose (AP); Nigel Malone, DB (Coaches).

2nd Team: Clyde Aufner, OL (AP); Zach Hanson, OL (Coaches); Tysyn Hartman, DB (Coaches); Tyler Lockett, KR/PR (Both); Nigel Malone, DB (AP).

Honorable Mention: Clyde Aufner (Offensive Lineman of the Year); Anthony Cantele, PK (Coaches); B.J. Finney, OL (AP); David Garrett, DB (Both); Zach Hanson, OL (AP); Ray Kibble (Defensive Lineman of the Year); Collin Klein, QB (Offensive Player of the Year); Emmanuel Lamur, LB (AP); Tyler Lockett (Special Teams Player of the Year); Meshak Williams, DE (AP); Ty Zimmerman, DB (Coaches).

2012

1st Team: Collin Klein, QB (Both); John Hubert, RB (Coaches); Travis Tannahill, TE (Both); Cornelius Lucas, OL (Coaches); Meshak Williams, DE (Both); Arthur Brown, LB (Both); Ty Zimmerman, DB (Both); BJ Finney, OL (AP).

2nd Team: Anthony Cantele (Both); Adam Davis, DE (Both); Chris Harper, WR (Coaches); Tyler Lockett, All-Purpose (AP); Cornelius Lucas, OL (AP); Vai Lutui, DL (Coaches); Nigel Malone, DB (AP).

Honorable Mention: Jarell Childs, LB (Both); Ryan Doerr, P (Both); B.J. Finney, OL (Coaches - Offensive Lineman of the Year); Chris Harper, WR (AP); John Hubert, RB (AP); Tyler Lockett, WR (Both - Special Teams Player of the Year); Jared Loomis, LB (Coaches, Scholar-Athlete of the Year); Tavon Rooks, OL (AP); Tramaine Thompson, PR (Coaches); Cody Whitehair, OL (Coaches); Braden Wilson, FB (AP).

Offensive Player of the Year: Collin Klein Defensive Player of the Year: Arthur Brown Defensive Lineman of the Year: Meshak Williams


CONFERENCE PLAYER OF THE WEEK

Big Eight - Offensive

| 11/6/71 | Dennis Morrison (Oklahoma St.) |
|----------|------------------------------------|
| 10/20/73 | Isaac Jackson (Iowa State) |
| 11/23/74 | Steve Grogan (Colorado) |
| 11/6/76 | Wendell Henrikson (Oklahoma) |
| 9/16/78 | Dan Manucci (Auburn) |
| 11/11/78 | L.J. Brown (Colorado) |
| 10/27/79 | Darrell Dickey (Missouri) |
| 10/31/81 | Mark Hundley (Iowa State) |
| 10/29/83 | Stan Weber (Nebraska) |
| 10/26/85 | Gerald Alphin (Missouri) |
| 10/1/89 | Michael Smith (North Texas) |
| 9/18/90 | Patrick Jackson (New Mexico State) |
| 10/14/91 | Paul Watson (Kansas) |
| 9/28/92 | Eric Gallon (Temple) |
| 11/8/92 | Eric Gallon (Iowa State) |
| 9/27/93 | J.J. Smith (UNLV) |
| 10/18/93 | Chad May (Nebraska) |
| 11/15/93 | Andre Coleman (Missouri) |
| 11/22/93 | Chad May (Oklahoma State) |
| 10/9/94 | Chad May (Kansas) |
| 11/7/94 | Chad May (Iowa State) |
| 11/28/94 | J.J. Smith (UNLV) |
| 9/9/95 | Kevin Lockett (Cincinnati) |
| 11/4/95 | Matt Miller (Oklahoma) |

Big 12 - Offensive

| 8 | |
|------------|--------------------------------------|
| 10/19/98 | Michael Bishop (Oklahoma State) |
| 11/2/98 | Michael Bishop (Kansas) |
| 11/16/98 | Michael Bishop (Nebraska) |
| 10/25/99 | Jonathan Beasley (Oklahoma State) |
| 9/25/2000 | Jonathan Beasley (North Texas) |
| 9/8/2001 | Josh Scobey (USC) |
| 10/27/2001 | Josh Scobey (Kansas) |
| 11/3/2001 | Josh Scobey (Iowa State) |
| 11/15/2003 | Ell Roberson (Nebraska) |
| 11/22/2003 | Darren Sproles (Missouri) |
| 9/18/2004 | Darren Sproles (Louisiana-Lafayette) |
| 9/24/2005 | Parrish Fisher (North Texas) |
| 11/4/2006 | Josh Freeman (Colorado) |
| 11/11/2006 | Josh Freeman (Texas) |
| 10/1/2007 | Jordy Nelson (Texas) |
| 9/2/2008 | Josh Freeman (North Texas) |
| 10/5/2009 | Grant Gregory (Iowa State) |
| 9/7/2010 | Daniel Thomas (UCLA) |
| 11/14/2011 | Collin Klein (Texas A&M) |
| 9/10/2012 | Collin Klein (Miami) |
| 10/22/2012 | Collin Klein (West Virginia) |
| 10/29/2012 | Collin Klein (Texas Tech) |
| | |



Big Eight - Defensive

| 9/12/70 | Michael Kuhn (Utah State) |
|----------|-------------------------------|
| 11/7/70 | Michael Kuhn (Oklahoma State) |
| 11/2/74 | Gary Spani (Missouri) |
| 9/13/75 | Carl Pennington (Tulsa) |
| 11/8/75 | Gary Spani (Nebraska) |
| 11/20/76 | Gary Spani (Colorado) |
| 9/17/77 | Gary Spani (Florida State) |
| 9/15/79 | Brad Horchem (Auburn) |
| 9/11/82 | Reggie Singletary (Kentucky) |
| 10/30/82 | Jim Bob Morris (Iowa State) |
| 10/1/84 | Barton Hundley (Oklahoma) |
| 10/20/86 | Grady Newton (Kansas) |
| 9/30/89 | Maurice Henry (North Texas) |
| 10/1/90 | Brooks Barta (New Mexico) |
| 9/9/91 | William Price (Indiana State) |
| 10/14/91 | Brooks Barta (Kansas) |
| 10/21/91 | C.J. Masters (Nebraska) |
| 11/1/93 | Dirk Ochs (Oklahoma) |
| 10/23/94 | Tim Colston (Colorado) |
| 10/30/94 | Chris Canty (Oklahoma) |
| 11/21/94 | Laird Veatch (Oklahoma State) |
| 10/7/95 | Dirk Ochs (Missouri) |
| 10/28/95 | Tim Colston (Kansas) |
| 11/4/95 | Chris Canty (Oklahoma) |
| 11/18/95 | Chris Canty (Colorado) |

Big 12 - Defensive

| 9/2/96 | Nyle Wiren (Texas Tech) |
|------------|------------------------------------|
| 9/23/96 | Chris Canty (Rice) |
| 11/11/96 | Nyle Wiren (Kansas) |
| 10/13/97 | Mark Simoneau (Missouri) |
| 10/20/97 | Jeff Kelly (Texas A&M) |
| 11/10/97 | Jarrod Cooper (Kansas) |
| 9/21/98 | Jeff Kelly (Texas) |
| 9/13/99 | Darren Howard (Temple) |
| 10/4/99 | Mark Simoneau (Texas) |
| 10/11/99 | Mark Simoneau (Kansas) |
| 11/8/99 | Mark Simoneau (Colorado) |
| 11/22/99 | Dyshod Carter (Missouri) |
| 8/26/2000 | Monty Beisel (Iowa) |
| 11/4/2000 | Monty Beisel (Iowa State) |
| 11/18/2000 | Chris Johnson (Missouri) |
| 9/14/2002 | Terence Newman (Eastern Illinois) |
| 9/21/2002 | Terry Pierce (Southern California) |
| 11/9/2002 | Bobby Walker (Iowa State) |
| 9/13/2003 | Josh Buhl (Massachusetts) |
| 11/15/2003 | Bryan Hickman (Nebraska) |
| 9/2/2006 | lan Campbell (Illinois State) |
| 10/1/2007 | lan Campbell (Texas) |
| 9/8/2008 | Courtney Herndon (Montana State) |
| 9/26/2011 | Tre Walker (Miami) |
| 10/3/2011 | Arthur Brown (Baylor) |
| 10/22/2012 | Arthur Brown (West Virginia) |
| 11/5/2012 | Allen Chapman (Oklahoma State) |
| 11/12/2012 | Meshak Williams (TCU) |
| | |

Big 12 - Special Teams

| 9/15/97 | Lamar Chapman (Ohio) |
|------------|-------------------------------------|
| 10/20/97 | David Allen (Texas A&M) |
| 11/17/97 | Martin Gramatica (Colorado) |
| 9/14/98 | Martin Gramatica (Northern Illinois |
| 9/21/98 | David Allen (Texas) |
| 10/12/98 | Martin Gramatica (Colorado) |
| 9/27/99 | David Allen (Iowa State) |
| 10/4/99 | David Allen (Texas) |
| 10/18/99 | Jamie Rheem (Utah State) |
| 9/2/2000 | Aaron Lockett (Louisiana Tech) |
| 9/16/2000 | Aaron Lockett (Ball State) |
| 11/18/2000 | Aaron Lockett (Missouri) |
| 9/22/2001 | Aaron Lockett (New Mexico State) |
| 9/7/2002 | Terence Newman (Louisiana-Monro |
| 11/23/2002 | Terence Newman (Missouri) |
| 10/25/2003 | Darren Sproles (Kansas) |
| 10/7/2006 | Leon Patton (Oklahoma State) |
| 10/28/2006 | Brandon Archer (Iowa State) |
| 11/11/2006 | Yamon Figurs (Texas) |
| 10/15/2007 | Brooks Rossman (Colorado) |
| 10/20/2008 | Brooks Rossman (Colorado) |
| 11/17/2008 | Brandon Banks (Nebraska) |
| 9/28/2009 | Brandon Banks (Tennessee Tech) |
| 10/5/2009 | Emmanuel Lamur (Iowa State) |
| 11/2/2009 | Brandon Banks (Oklahoma) |
| 11/16/2009 | Josh Cherry (Missouri) |
| 9/7/2010 | Anthony Cantele (UCLA) |
| 9/20/2010 | William Powell (Iowa State) |
| 10/3/2011 | Anthony Cantele (Baylor) |
| 10/17/2011 | Raphael Guidry (Texas Tech) |
| 10/24/2011 | Tyler Lockett (Kansas) |
| 11/7/2011 | Tyler Lockett (Oklahoma State) |
| 11/14/2011 | Anthony Cantele (Texas A&M) |
| 12/5/2011 | Anthony Cantele (Iowa State) |
| 9/15/2012 | Tyler Lockett (North Texas) |
| 9/29/2012 | Ryan Doerr (Oklahoma) |
| 11/3/2012 | Tyler Lockett (Oklahoma State) |
| | |

Big Eight Coach of the Year

| 1970 | Vince Gibson |
|------|-----------------------------------|
| 1982 | Jim Dickey |
| 1990 | Bill Snyder (AP, Co-Big 8 Coaches |
| 1991 | Bill Snyder (AP, Co-Big 8 Coaches |
| 1993 | Bill Snyder (AP, Co-Big 8 Coaches |
| | |

Big 12 Coach of the Year

| 1998 | Bill Snyder (AP, Big 12 Coaches) |
|------|----------------------------------|
| 2002 | Bill Snyder (Big 12 Coaches) |
| 2011 | Bill Snyder (AP, Big 12 Coaches) |



CoSIDA Academic All-Americans

1953 Ken Gowdy, C 1956 Ellis Rainsberger, G 1966 David Langford, T 1970 John Acker, DE 1974 Don Lareau, LB

1975 Floyd Dorsey, OG 1977 Floyd Dorsey, OG 1981 Darren Gale, DB

Darren Gale, SS; Mark Hundley, TB 1982

1984 Stan Weber, QB 1985 Troy Faunce, P 1986 Trov Faunce, P 1987 Matt Garver, OG Brooks Barta, LB 1992

Kevin Lockett, WR (1st); Jason Johnson, C (2nd) 1995 Kevin Lockett, WR (1st); Jason Johnson, C (1st) 1996

2000 Jon McGraw, FS (1st)

2001 Jon McGraw, FS (1st); Andy Eby, OL (2nd)

2003 Ryan Lilja, OL (2nd) 2008 Jeron Mastrud (2nd) Jeron Mastrud (2nd) 2009 2011 Tysyn Hartman (1st)

National Football Foundation Postgraduate Scholarship

Russ Campbell, TE Brooks Barta, LB 1992 1996 Jason Johnson, C

Tysyn Hartman, DB (Campbell Trophy Finalist) 2011

CFA National Scholar-Athlete

Brooks Barta, LB (1st team) 1992 1993 Quentin Neujahr, C (1st team) Laird Veatch, LB (1st team); Matt McEwen, DE (1st team) 1995 Kevin Lockett, WR (1st team): Dirk Ochs, DE (1st team) 1996 Kevin Lockett, WR (1st team) Jason Johnson, C (1st team) Tysyn Hartman, DB (1st team)

NFF Hampshire Honor Society

Darrin Seiwert, TE

2010 Jeron Mastrud, TE; Adrian Stryker, DB Corey Adams, LS; Kevin Rohleder, LB 2011

Tysyn Hartman, DB; Alex Hrebec, LB; Payton Kirk, DE; 2012

Jordan Voelker DF

ARA National Sportsmanship Award

Jeron Mastrud, TE

Hitachi/CFA Promise of Tomorrow Scholarship

1992 Matt Garber OR 1993 Tom Byers, FS

Honda National Scholar-Athlete of the Year

1994 Laird Veatch, LB (finalist)

K-State Outstanding Scholar-Athlete

Brooks Barta, LB Russ Campbell, TE 1990 1991 Russ Campbell, TE 1992 Brooks Barta, LB 1993 Quentin Neuiahr C 1994 Matt McEwen, DE; Jason Johnson, C 1995 Matt McEwen, DE

Jason Johnson, C; Kevin Lockett, WR 1996

1997 Jarrett Grosdidier, TE 1998 Travis Ochs 1B

Brice Libel, WR; Monty Beisel, DE 2000 2001 Jon McGraw, FS

Andy Klocke, LB 2002 2003 Ryan Lilja, OL 2004 Brian Casev TF Jeromey Clary, OL 2005 2006 Blake Seiler, DT 2007 Logan Robinson, OL 2008 Jeron Mastrud, TE 2009 Jeron Mastrud, TE 2010 Alex Hrehec, LR 2011 Tysyn Hartman, DB

First Team Academic All-Big Eight

Frank Rodman, T. 1954

Frank Rodman, T; Charles Zickefoose, C. 1955 1956 Ellis Rainsberger, G; Ken Nesmith, B.

1957 Richard Corbin, B. 1959 Max Falk, B.

1963 Joe Provenzano, T.

Doug Dusenbury, B; Dave Langford, T. 1964

1965 Dave Langford, T; Jim Grechus, DHB.

Gary Pankratz, FB; Dave Langford, T; Mitch Borota, DHB. 1966 1967 Mike Goyne, T; Danny Lankas, LB; Mitch Borota, DHB.

1968 Dave Jones, E; John Stucky, MG; Alan Steelman, LB.

1969 John Stucky MG

Dave Creswell, OT; John Acker, DE. 1970

1971 Bill Brittain, OT; Joe Colquitt, LB. Ron Coppenbarger, DB; Joe Brandt, P. 1972

1973 Steve Grogan, QB.

Steve Grogan, QB; David Spare, P; Don Lareau, LB. 1974

1975 Floyd Dorsey, OG; Perry Viers, DE; Glenn Plotkin, OG. 1976

Floyd Dorsey, OG; John Hafferty, C; Dennis Frazee, DB. Floyd Dorsey, OG; Paul Coffman, TE 1977

John Hafferty, OG; Don Birdsey, K; Tom Faerber, LB. 1978

John Liebe, SE; Keith Dearring, RB; Duane Dirk, DE; Tom Faerber, LB; 1979 Brad Horchem, DB: Don Birdsev, K.

1980 Steve Schuster, CB; Jeff Stevens, OT.

1981 Darren Gale, DB; Mark Hundley, RB; Jeff Stevens, OT.

Darren Gale, SS; Mark Hundley, TB; Bob Daniels, DT. 1982

1983 Darrel Wild, SE: Stan Weber, QB: Scott Fulhage, P.

Stan Weber, QB; Scott Fulhage, P; Bob Daniels, LB; Les Miller, DT; Brad 1984 Lambert, DB: Scott Wentzel, DB

1985 Andy Harding, OG; Brad Lambert, DB; Ray Wilson, FB.

1986 Todd Moody, TB.

1987 Matt Garver, OG; Dan Goldner, DT; Brad Lambert, DB; Matt Wallerstedt I R 1988 Russ Campbell, TE; Jeff Allison, LB; Jim Oehm, DT; Danny Needham, DE; Alan Smith, DT; Shane Pouch, P. 1989 Brooks Barta, LB; Russ Campbell, TE. 1990 Brooks Barta, LB; Russ Campbell, TE. Brooks Barta, LB: Russ Campbell, TE: Quentin Neuiahr, C. 1991 1992 Brooks Barta, LB; Quentin Neujahr, C; Tom Byers, FS. 1993 Kevin Lockett, WR; Quentin Neujahr, C; Warren Claassen, PK; Laird Veatch, LB; John Butler, DE. Ross Greenwood, OG; Jason Johnson, C; Kevin Lockett, WR; Laird Veatch, LB; Matt McEwen, DE. 1995 Ross Greenwood, OG; Jason Johnson, C; Kevin Lockett, WR; Brian Lojka.

TE; Matt McEwen, DE; Dirk Ochs, DE; Travis Ochs, LB.

Academic All-Big 12 Selections

First Team: Kevin Lockett, WR; Jason Johnson, C; Jarrett Grosdidier, TE. Honorable Mention: Jonathan Beasley, QB; Blake Frigon, C; James Garcia, P; Ross Greenwood, OG; Travis Ochs, LB; Casey Wehrman, LB.

1997 First Team: Jarrett Grosdidier, TE; Jacob Havick, DB; Brice Libel, WR; Travis Ochs, LB; Casey Wehrman, LB; J.W. Wight, WR. Honorable Mention: Troy Hackney, WR.

1998 First Team: Steve Altobello, DE; Monty Beisel, DE; Brice Libel, WR;

Jonathan McGraw, S; Travis Ochs, LB. Honorable Mention: Jacob Havick, DB; Troy Hackney, WR.

1999 First Team: Steve Altobello, DE; Dan Divilbiss, C; Andy Eby, OL; Andy Klocke, LB; Brice Libel, WR; Jon McGraw, S; Ryan Payne, FB. Second Team: Chris Bailes, OL; Monty Beisel, DE; Jarvis Miller, DL; Grant Reves, OL; Jamie Rheem, PK.

First Team: Steve Altobello, DE; Monty Beisel, DE; Zac Burton, QB; Dan Divilbiss, OL; Andy Eby, OL; C.W. Klebe, DL; Andy Klocke, LB; Brice Libel, WR; Jon McGraw, FS; Terry Pierce, LB.

Second Team: Eric Everley, DL; Neil Gosch, LS; Jason Kazar, LB; Grant Reves, OL; Jamie Rheem, PK; Mike Ronsick, P/K; Nick Warren, TE.

First Team: Brian Casey, TE; Andy Eby, OL; Neil Gosch, LS; Andy Klocke, LB; Jon McGraw, FS; Terry Pierce, LB; Mike Ronsick, P. Second Team: Chris Devore, WR; Marc Dunn, QB; Nick Hoheisel, FB;

Chad Wallerstedt LB

First Team: Andy Klocke, LB; Chris Post, DB; Ryan Lilja, OL, Terry 2002 Pierce, LB; Brain Casey, TE; Ryan Schmuecker, OL. Second Team: Marc Dunn, QB; Eric Everley, DT; Ted Sims, LB.

2003 First Team: Ryan Lilja, OL; Brain Casey, TE; David Rose, DB; Jeromey Clary, OL.

Second Team: Travis Horchem DR

First Team: Brian Casey, TE; Jeromey Clary, OL; Dylan Meier, QB; Mar-2004 cus Perry, LB; David Rose, DB; Blake Seiler, DE.

Second Team: Blaine Clark, DB.

2005 First Team: Jeromey Clary, OL: Allan Eyridge, QB: John McCardle, DB: Brad Rooker, OL: Blake Seiler, DE.

> Second Team: Marcus Perry, LB; Logan Robinson, OL; Gerard Spexarth, OL; Jacob Voegeli, OL.

First Team: John McCardle, RB; Donald Raymer, TE; Blake Seiler, DT. Second Team: Logan Robinson, OL; Brad Rooker, OL.

2007 First Team: Steve Cline, DT: John McCardle, RB: Jeron Mastrud, TE: Logan Robinson, OL

Second Team: Marcus Perry, LB; Brooks Rossman, K; Tim Schwerdt, K; Trevor Viers, OL.

2008 First Team: Corey Adams, LS; Alex Hrebec, LB; Tysyn Hartman, DB; Jeron Mastrud, TE: Darrin Seiwert, TE.

First Team: Corey Adams, LS; Ryan Doerr, P; Jeffrey Fitzgerald, DE; 2009 Gabe Gantz, TE; Tysyn Hartman, DB; Alex Hrebec, LB; Collin Klein, QB/WR; Kevin Rohleder, LB; Adrian Stryker, DB.

Second Team: Logan Dold, DB; Payton Kirk, DE; Matt Wykes, WR First Team: Corey Adams, LS; Logan Dold, DB; Gabe Gantz, TE; Lucas Hamm, FB; Tysyn Hartman, DB; Kevin Rohleder, LB; Jordan Voelker, DE. Second Team: Colten Freeze, OL; Jay Hanley, FB; Rodney Kenner, WR;

Payton Kirk, DE; Collin Klein, QB; William Powell, RB; Jarett Wright, LB. First Team: Logan Dold, DB; Laton Dowling, DE; Tysyn Hartman, DB; Brian Hertzog, LB; Alex Hrebec, LB; Payton Kirk, DE; Jared Loomis, LB; Zach Nemechek, TE; Curry Sexton, WR; Travis Tannahill, TE; Jordan Voelker- DF

Second Team: Cole Bachamp, WR; Colten Freeze, OL; Zach Hanson, OL; Collin Klein, QB; Jonathan Truman, LB.

First Team: Weston Hiebert, DB; Jared Loomis, LB; Zach Nemechek, FB; Curry Sexton, WR

Second Team: Collin Klein, QB; Kyle Klein, WR; Tyler Lockett, WR.





RETIRED NUMBER 11

The No. 11 jersey of quarterbacks Lynn Dickey and Steve Grogan was retired by Kansas State to honor the pair, who each donned the number while leading the Wildcats during some of the school's most successful football seasons. It is the only time in school history that a number has been retired in any sport.



11 • LYNN DICKEY

Quarterback 1968-70

Lynn Dickey, a native of Osawatomie, Kan., spent most of his NFL career with the Green Bay Packers but also played several seasons with the Houston Oilers. He threw for more than 21,000 yards with the Packers, including 4,458 yards in 1983 which at the time ranked second in NFL history.

Dickey still holds numerous K-State passing records and ranks third on the Big Eight's all-time list with 6,208 career passing yards. He is also second on K-State's all-time total offense chart.

Dickey was chosen as the first-team quarterback on the alltime Big Eight football team in 1995 and is a charter member of the K-State Sports Hall of Fame (1990). He was inducted into the State of Kansas Sports Hall of Fame in 1997.

LYNN DICKEY'S CAREER STATISTICS

| College (1968-70, 3 seasons) | Att | Comp | Pct. | Yards | TD | Int |
|------------------------------|------|-------|------|--------|-----|-----|
| Kansas State | .994 | 501 | .504 | 6,208 | 29 | 64 |
| | | | | | | |
| NFL (1971-85, 15 seasons) | | | | | | |
| Houston | .294 | 145 | .493 | 1,953 | 8 | 28 |
| Green Bay2 | .831 | 1,602 | .566 | 21,369 | 133 | 151 |
| NFL TOTALS3 | ,125 | 1,747 | .559 | 23,322 | 141 | 179 |
| | , | , | | , | | |



11 • STEVE GROGAN

Quarterback 1972-74

Grogan retired from the NFL following the 1990 season after an illustrious career with the New England Patriots.

Grogan held nearly every New England career passing record, including yards (26,886) and touchdowns (182). He joined the team as a rookie in 1975 and led the franchise to its first Super Bowl appearance in 1986.

A native of Ottawa, Kan., Grogan still stands ninth on K-State's career list for total offense and 11th in passing yards.

Grogan is a member of the K-State Sports Hall of Fame (1995) and was inducted into the State of Kansas Sports Hall of Fame in 1999.

STEVE GROGAN'S CAREER STATISTICS

| College (1972-74, 3 seasons Kansas State | | | |
|---|--|--|--|
| NFL (1975-90, 16 seasons) New England | | | |

COLLEGE FOOTBALL HALL OF FAME

MARK SIMONEAU Linebacker 1996-1999

Former K-State Consensus All-American Mark Simoneau will become just the second Wildcat football player and first under head coach Bill Snyder to be elected



to the Hall of Fame. He will be enshrined in December as a member of the Class of 2012.

Simoneau was a Consensus All-American and the Big 12 Defensive Player of the Year in 1999 en route to being the runner-up for the Butkus Award that same season. A K-State Ring of Honor inductee and a four-year starter for Snyder, Simoneau led the Wildcats to a 42-7 record during his career while totaling 400 career tackles and a school-record 251 unassisted stops. K-State also collected a 28-4 Big 12 record during Simoneau's career, won two Big 12 North titles and appeared in four straight bowl games.

GARY SPANI Linebacker 1974-77

Gary Spani became the first Kansas State player to be inducted to the College Football Hall of Fame in 2002. A member of the K-State Sports Hall of Fame (2000)



and the Kansas Sports Hall of Fame (2004), Spani was Kansas State's first-ever consensus All-America in 1977, and also was a three-time All-Big-8 Conference selection.

Spani led the Wildcats in tackles three straight season and was twice named the team's most valuable player. To this day, he continues to dominate the Kansas State career record book as the program's all-time leader in career tackles (543), assisted tackles (343) and assists in a season (110).

Following graduation in 1978, Spani was chosen in the third round of the National Football League draft by the Kansas City Chiefs. He went on to play all nine years of his career with the Chiefs and led the organization in tackles four straight seasons.

CHARLES BACHMAN Head Coach 1920-27

Charles Bachman, who coached the K-State football team from 1920-27, was inducted into the College Football Hall of Fame on Jan. 8, 1978. Bachman began his



coaching career at Great Lakes Naval Station in 1918 and led that team to the 1918 Rose Bowl title and the national championship. He moved to Northwestern University in 1919 before joining the Wildcats in 1920. A member of the K-State Sports Hall of Fame (1995), Bachman's eight-year won-loss record at K-State was 33-23-9.

"PAPPY" WALDORF Head Coach 1934

Lynn O. "Pappy" Waldorf coached K-State to its first football championship in 1934 while posting a 7-2-1 record in the Big Six Conference with wins over Okla-



homa, Nebraska and Kansas. He was elected into the National Football Foundation Hall of Fame in 1966. A graduate of Syracuse, his coaching career included stops at Oklahoma City University (13-5-3, 1926-27), as assistant at Kansas in 1928, at Oklahoma A&M (34-10-7, 1929-33), Kansas State (7-2-1, 1934), Northwestern (49-45-7, 1935-46) and California (67-32-4, 1947-56).



Alexander, Elijah - Tampa Bay Buccaneers 1992, Denver Broncos 1993-95, Indianapolis Colts 1996-98; Cleveland Browns 1999; Oakland Raiders 2000-01. Allen, David - San Francisco 49ers 2001, Minnesota Vikings 2002, Jacksonville

Jaguars 2003-04, St. Louis Rams 2005, Calgary Stampeders 2006.

Allen, Dennis - Winnipeg Blue Bombers 1986-87.

Alphin, Gerald - Montreal Alouettes 1987, Ottawa Roughriders 1988-89, New Orleans Saints 1990-91, Winnipeg Blue Bombers 1993-95, Baltimore Stallions

Archer, Brandon - Indianapolis Colts 2007, Denver Broncos 2008

В

Bailey, Eric - Philadelphia Eagles 1987.

Banks, Brandon - Washington Redskins 2010-12.

Beasley, Jonathan - Saskatchewan Roughriders 2001-02, Wichita Stealth 2004. Beisel, Monty - Kansas City Chiefs 2001-04, New England Patriots 2005, Arizona Cardinals 2006-08, Kansas City Chiefs 2009, Arizona Cardinals 2010

Bennett, Monte - New Orleans Saints 1981, Oakland Invaders 1983-85, Arizona Outlaws 1986, San Diego Chargers 1987.

Benton, Gerald - British Columbia Lions 1994, Birmingham Fire 1995.

Best, Greg - Pittsburgh Steelers 1983, Cleveland Browns 1984, Pittsburgh Gladiators 1987-88, New York Knights 1988-89.

Best, Keith - Kansas City Chiefs 1972

Bishop, Michael - New England 1999-2000, Frankfurt Galaxy 2001, Toronto Argonauts 2002-08, Grand Rapids Rampage 2004-05, Chicago Rush 2006, Kansas City Brigade 2007.

Blanchard, Joe - Edmonton Eskimos 1950-54. Bradley, Ray - New Jersey Generals 1984.

Brooks, Barrett - Philadelphia Eagles 1995-98, Detroit Lions 1999-2001, Denver Broncos 2002, New York Giants 2003, Pittsburgh Steelers 2004-06.

Brown, Arthur - Baltimore Ravens 2013

Brown, Bryce - Philadelphia Eagles 2012-13.

Brown, Ron - Winnipeg Blue Bombers 1995.

Brown, Greg - Philadelphia Eagles 1981-86, Atlanta Falcons 1987.

Brown, Larry - Washington Redskins 1969-76.

Bryant, Henry - Austin Wranglers 2005-06, New Orleans VooDoo 2007.

Buhl, Josh - Cleveland Browns 2004, Tampa Bay Buccaneers 2005, Denver Broncos 2006, Saskatchewan Roughriders 2007.

Burks, Dralinn - San Diego Chargers 2003.

Bushby, Thomas - Cincinnati Reds 1934, Philadelphia Eagles 1935.

Butler, Bill - New Orleans Saints 1972-74.

Butler, Jerametrius - St. Louis Rams 2001-06, Washington Redskins 2007.

Calhoun, Don - Buffalo Bills 1974-75, New England Patriots 1975-81, Philadelphia Eagles 1982, New Jersey Generals 1984.

Campbell, Bryan - San Jose Sabercats 1995.

Campbell, Ian - St. Louis Rams 2009.

Campbell, Russ - Pittsburgh Steelers 1992.

Canty, Chris - New England Patriots 1997-98, Seattle Seahawks, 1999-2000, New Orleans Saints 2000, Tulsa Talons 2005, Rio Grande Valley Dorados 2006-07.

Carter, Dyshod - Cleveland Browns 2001-02, 2005; New England Patriots 2003, Arizona Cardinals 2004, 2006.

Cartwright, Rock - Washington Redskins 2002-09, Oakland Raiders 2010-11; San Francisco 49ers 2012

Casey, Brian - Atlanta Falcons 2005.

Chapman, Allen - Indianapolis Colts 2013

Chapman, Lamar - Cleveland Browns 2000-02.

Childs, Henry - Atlanta Falcons 1974, New Orleans Saints 1974-80, Los Angeles Rams 1981, Green Bay Packers 1984.

Clark, Steve - New England Patriots 1981.

Clary, Jeromey - San Diego Chargers 2006-13.

Clayton, Thomas - San Francisco 49ers 2007-09, New England Patriots 2010. Coffman, Paul - Green Bay Packers 1978-85, Kansas City Chiefs 1986-87, Minnesota Vikings 1988.

Cokeley, Will - Michigan Panthers 1983-84, Memphis Showboats 1985-86, Buffalo Bills 1987.

Coleman, Andre - San Diego Chargers 1994-97, Pittsburgh Steelers 1997-98. Colston, Tim - Carolina Panthers 1996-97, Portland Forest Dragons 1998, Nashville

Cooper, Jarrod - Carolina Panthers 2001-04, Oakland Raiders 2005-08.

Coppenbarger, Ron - Jacksonville Sharks 1974.

Crenshaw, Willis - St. Louis Cardinals 1964-69, Denver Broncos 1970.

Crews, Tyrone - British Columbia Lions 1981-87. Cronkite, Henry - Brooklyn Dodgers 1934. Cullars, Willie - Philadelphia Eagles 1974.



Darnell, Lawrence - Pittsburgh Americans 1937.

Davis, Daniel - Indianapolis Colts 2004.

Dennis, Davin - San Jose Saber Cats 2008

Dickey, Lynn - Houston Oilers 1971, 1973-75, Green Bay Packers 1976-77, 79-85. Diles, Zac - Houston Texans 2007-11, Tennessee Titans 2012, Kansas City Chiefs

Doerr, Ryan - Denver Broncos 2013.

Douglass, Robert - Pittsburgh Americans, New York Yankees 1937, Pittsburgh Pirates 1938

Doty, Jon - Carolina Panthers 2005, Cologne Centurions 2006, New England Patriots 2006

Dunn, Marc - Kansas City Chiefs, 2003-04, Berlin Thunder 2004.

Eby, Andy - St. Louis Rams 2003-04.

Echols, Quintin - Indianapolis Colts 2007 Elder, Maurice - Los Angeles Bulldogs 1937.

Epps, Jack - Kansas City Chiefs 1987.

Evans, Jay Dale - Denver Broncos 1961.

Evans, Jerome - Carolina Panthers 1998, Arizona Rattlers 2004.

Everley, Eric - San Jose SaberCats 2004.

Faggins, DeMarcus - Houston Texans 2002-09.

Fatafehi, Mario - Arizona Cardinals 2001-02, Carolina Panthers 2003, Denver Broncos 2004-05, Hamilton Tiger-Cats 2006.

Feather, E.E. - Cleveland Bulldogs 1927, Detroit Wolverines 1928, New York Giants 1929-30, Staten Island Stapletons 1931, New York Giants 1931-33, Cincinnati Reds 1934

Figurs, Yamon - Baltimore Ravens 2007-09, Oakland Raiders 2010.

Flenthrope, Donald - New York Yankees 1936.

Fogle, DeShawn - Philadelphia Eagles 1997-98

Freeman, Josh - Tampa Bay Buccaneers 2009-13.

Fulhage, Scott - Cincinnati Bengals 1987-88, Atlanta Falcons 1989-92. Furey, James - Calgary Stampeders 1958-60, New York Titans 1961, British Columbia Lions 1962

Gaskins, Percell - St. Louis Rams 1996-97, Carolina Panthers 1998.

George, Tearrius - Dallas Cowboys 2008, Miami Dolphins 2009.

Goodlow, Eugene - Winnipeg Blue Bombers 1980-82, New Orleans Saints 1983-86, Ottawa Rough Riders 1989.

Goolsby, Brian - Oklahoma Wranglers 2000-01, Orlando Predators 2002, Wichita Stealth 2003, Grand Rapids Rampage 2004.

Gordon, Ira - San Diego Chargers 1970-1975.

Gordon, Joe - St. Louis Rams 1997.


Gramatica, Martin - Tampa Bay Buccaneers 1999-2004, Indianapolis Colts 2004, Dallas Cowboys 2006-07, New Orleans Saints 2008-09.

Green, Rogerick - Tampa Bay Buccaneers 1992, 1994, Jacksonville Jaguars 1995, Barcelona Dragons 1997, Nashville Kats 1998.

Grogan, Steve - New England Patriots 1975-90.







Hackney, Elmer - Philadelphia Eagles 1940, Pittsburgh Steelers 1941, Detroit Lions

Hahn, Raymond - Hammond Pros 1926.

Hall, Joe - Kansas City 2003-05, Oakland Raiders 2006.

Hanson, Homer - Cincinnati Reds 1934, Chicago Cardinals 1935, Philadelphia Eagles 1935, Chicago Cardinals 1936.

Harper, Chris - Seattle Seahawks 2013

Hartman, Tysyn - Kansas City Chiefs 2012-13.

Hartshorn, Larry - Chicago Cardinals 1955.

Henry, Maurice - Philadelphia Eagles 1990, San Antonio Riders 1992, Ottawa Rough Riders, 1993.

Herron, Mack - Winnipeg Blue Bombers 1970-72, New England Patriots 1973-75, Atlanta Falcons 1975.

Hickman, Bryan - Cleveland Browns 2004.

Hill, Thomas - Green Bay Packers 2004.

Holloman, Cliff - Wichita Stealth 2004, Oklahoma City Yard Dawgz 2005-07. Hoppock, Doug - Denver Gold 1983, Chicago Blitz 1984, Kansas City Chiefs 1987.

Houchin, Thomas - Indianapolis Colts 2004-05, Cologne Centurions 2006. Howard, Darren - New Orleans Saints 2000-05, Philadelphia Eagles 2006-09.

Hurd, Jeff - Dallas Cowboys 1987, Dallas Desperados 1990-91.

Humphrey, Kevin - Toronto Argonauts 1987.

Huntley, Kevin - Oakland Raiders 2006-07, Washington Redskins 2008.





Jackson, Pat - New York/New Jersey Knights 1992, Toronto Argonauts 1993-94. Jackson, Rob - Washington Redskins 2008-13.

Jacox, Kendyl - San Diego Chargers 1998-2002, New Orleans 2003-05. Johnson, Clyde - Kansas City Chiefs 1997, Chicago Bears 1998 Johnson, Damian - New York Giants 1986-89, New England Patriots 1990. Johnson, James - Cincinnati Bengals 2008-09, Pittsburgh Steelers 2010. Johnson, Jason - Indianapolis Colts 1997-1999.

Johnson, Mike - Kansas City Chiefs 2005, Amsterdam Admirals 2006, Indianapolis Colts 2006.

Jolley, Alvin - Akron Pros 1922, Dayton Triangles 1923, Oorang Indians 1923, Buffalo Bisons 1929, Brooklyn Dodgers 1930, Cleveland Indians 1931.

Jones, David - Cleveland Browns 1969-71.

Jones, Willie - Houston Oilers 1967, Cincinnati Bengals 1968, 1970-71.

Jordan, Randy - San Diego Chargers 2004.

Jordan, Tony - Phoenix Cardinals 1989-90.

Kazar, Jason - Berlin Thunder 2004

Kelly, Jeff - Atlanta Falcons 1999-2002; Jacksonville Jaguars 2003, Toronto Argonauts 2006.

Koenning, Vic - Oklahoma Outlaws 1984, Arizona Outlaws 1985-86. Krysl, Jerry - Cleveland Indians 1927.

Kuhn, Mike - Winnipeg Blue Bombers 1972-73, Detroit Wheels 1974.

Lamur, Emmanuel - Cincinnati Bengals 2012-13.

Larson, Lynn - Baltimore Colts 1971, British Columbia Lions 1972.

Latimore, Mo - Calgary Stampeders 1972-75.

Leber, Ben - San Diego Chargers 2002-05, Minnesota Vikings 2006-10. Leckey, Nick - Arizona Cardinals 2004-07, St. Louis Rams 2008, New Orleans Saints

LeGault, Leonard - Saskatchewan Roughriders 1957-62.

Lilja, Ryan - Indianapolis Colts 2004-09, Kansas City Chiefs 2010-12.

Lloyd, Ricky - Winnipeg Bluebombers 2004.

Lockett, Aaron - San Fransisco 49ers 2003, Ottawa Renegades 2004, British Columbia Lions 2005-06.

Lockett, Kevin - Kansas City Chiefs 1997-2000, Washington Redskins 2001-02, Jacksonville Jaguars 2003.

Lyon, George - New York Giants 1929, Portsmouth Spartans 1930, Chicago Bears 1931, Cleveland Indians 1931, Brooklyn Dodgers 1932, St. Louis Gunners 1934, Brooklyn Tigers 1936.

Maddox, George - Green Bay Packers 1935.

Madison, L.E. - Chicago Bruisers 1988. Madison, Tony - Ft. Wayne Fusion 2007.

Magee, Travon - Tennessee Valley Vipers 2006.

Malone, Nigel - Pittsburgh Steelers 2013.

Mann, Victor - Lubbock Renegades 2007.

Manucci, Dan - Buffalo Bills 1979-80, Toronto Argonauts 1981-82, Arizona Wranglers 1983, Buffalo Bills 1987.

Marciniak, Ron - Washington Redskins 1955.

Martin, Matt - Tennessee Titans 2002-04, Tampa Bay Buccaneers 2005.

Mastrud, Jeron - Tampa Bay Buccaneers 2010, Miami Dolphins 2011-12, Oakland Raiders 2013.

Matan, William - New York Giants 1966.

May, Chad - Minnesota Vikings 1995-96, Arizona Cardinals 1997, Frankfurt Galaxy 1997, Cincinnati Bengals 1998, Arizona Rattlers 1999-2001.


McBride, Derrick - St. Louis Stampede 1996.

McCloud, Jerry - Austin Wranglers 2004, Oklahoma City Yard Dawgz 2005, Bakersfield Blitz 2006

McDonald, Darnell - Tampa Bay Buccaneers 1999, Detroit Fury 2003, Calgary Stampeders 2004, Montreal Alouettes 2005.

McEntyre, Kenny - London Monarchs 1996, St. Louis Rams 1997, Orlando Predators 1998-2006, Kansas City Brigade 2007-08.

McGee, Harry - Cleveland Bulldogs 1927, Staten Island Stapletons 1929, Newark Tornadoes 1930, Staten Island Stapletons 1932.



McGill, James - Toronto Argonauts 2005

McGraw, Jon - New York Jets 2002-04, Detroit Lions 2005-06, Kansas City Chiefs 2007-11.

McIntosh, Damion - San Diego Chargers 2000-03, Miami Dolphins 2004-06, Kansas City Chiefs 2007-09.

McKinney, Justin - St. Louis Rams 2008.

Meier, Shad - Tennessee Titans 2001-03, New Orleans Saints 2005.

Moore, Joshua - Chicago Bears 2010-11, Denver Broncos 2012.

Morgan, Quincy - Cleveland Browns 2001-04, Dallas Cowbovs 2004, Pittsburgh Steelers 2005, Denver Broncos 2006-07.

Montgomery, Justin - Rhein Fire 2005. Montgomery, Mike - San Diego Chargers 1971, Dallas Cowboys 1972-73, Houston Oilers 1974.

Morris, Jim Bob - San Antonio Gunslingers 1984-86, Green Bay Packers 1987.

Morrison, Dennis - San Francisco 49ers 1974. Munn, Lyle - Kansas City Cowboys 1925-26, Cleveland Bulldogs 1927, Detroit Wolverines 1928, New York Giants 1929.

Murphy, Frank - Chicago Bears 2000, Tampa Bay Buccaneers 2001, Houston Texans 2003, Tampa Bay Buccaneers 2004-05, Miami Dolphins 2006, Toronto Argonauts 2007.

Nery, Ron - Los Angeles Chargers 1960, San Diego Chargers 1961-62, Denver Broncos 1963, Houston Oilers 1963.

Neujahr, Quentin - Los Angeles Raiders 1994, Cleveland Browns 1995, Baltimore Ravens 1996-97, Jacksonville Jaguars 1998-2000.

Neasman, Gerald - Peoria Pirates 2004.

Nelson, Jordy - Green Bay Packers 2008-13.

Newman, Terence - Dallas Cowboys 2003-11, Cincinnati Bengals 2012-13. Nichols, Ralph - Hartford Blues 1926.

Oltmanns, Chris - Jacksonville Jaguars 1997. Osborn, Mike - Philadelphia Eagles 1978.

Patton, Marcus - Tulsa Talons 2006.

Pearson, Madison - Chicago Bears 1929-34, Chicago Cardinals 1935-36.

Pfeifer, Ralph - Edmonton Eskimos 1958.

Pierce, Terry - Denver Broncos 2003-05, Houston Texans 2006

Pease, Angelo - Green Bay Packers 2013. Powell, William - Arizona Cardinals 2012-13. Prather, Rollin - Edmonton Eskimos 1950-54.

Raemer, Norbert - Brooklyn Dodgers 1942.

Randels, Horace - Kansas City Cowboys 1926, Cleveland Bulldogs 1927, Detroit Wolverines 1928.

Randolph, Thomas - New York Giants 1994-97, Cincinnati Bengals 1998, Indianapolis Colts 1999.

Reese, Tank - Kansas City Chiefs 2003, Indianapolis Colts 2004.

Rheem, Jamie - Frankfurt Galaxy 2004. Rheem, Joe - Buffalo Bills 2005.

Roberson, Ell - Montreal Alouettes 2004-05.

Roland, Justin - Philadelphia Eagles 2008, San Francisco 49ers 2009.

Romero, Raymond - Philadelphia Eagles 1951.

Rothwell, Fred - Detroit Lions 1974.

Running, Mitch - Carolina Panthers 1997, Indianapolis Colts 1998, Toronto Argonauts 1999.

Russell, Dougal - Chicago Cardinals 1934-39, Cleveland Rams 1939.

Scobey, Josh - Arizona Cardinals 2002-04, Seattle Seahawks 2005-06, Buffalo Bills

Scott, Clarence - Cleveland Browns 1971-83.

Searles, Joe - New York Giants 1967.

Sears, Richard - Kansas City Cowboys 1924.

Shaffer, Leland - New York Giants 1935-43, 1945.

Shull, Andrew - Detroit Lions 2004-05.

Simeta, Mike - Atlanta Falcons 1983, Birmingham Stallions 1985, Memphis Showhoats 1986

Simoneau, Mark - Atlanta Falcons 2000-02, Philadelphia Eagles 2003-05, New Orleans Saints 2006-10.

Singletary, Reggie - Michigan Panthers 1984, Denver Gold 1985.

Smith, J.J. - Kansas City Chiefs 1995-96.

Smith, Mario - Saskatchewan Roughriders 1999

Smith, Michael - Kansas City Chiefs 1992, Calgary Stampeders 1994.

Snyder, Sean - Phoenix Cardinals 1993, San Diego Chargers 1994.

Spani, Gary - Kansas City Chiefs 1978-86.

Sproles, Darren - San Diego Chargers 2005-10, New Orleans Saints 2011-13.

Stephenson, Milford - San Francisco 49ers 2001.

Strozier, Art - San Diego Chargers 1970-71. Stucky, John - British Columbia Lions 1970.

Swift, Justin - Houston Texans 2003; Atlanta Falcons 2004.

Switzer, Marvin - Buffalo Bills 1978.

Switzer, Veryl - Green Bay Packers 1954-55, Calgary Stampeders 1958, Montreal Alouettes 1959-61.

Tackwell, Charles - Minneapolis Redjackets 1930, Frankford Yellowjackets 1930-31, Chicago Bears 1931-33, Cincinnati Reds 1933-34.

Tannahill, Travis - Cleveland Browns 2013

Taylor, Cecil (Corky) - Los Angeles Rams 1955, 1957.

Terry, James - San Diego Chargers 2004, Calgary Stampeders 2005.

Thomas, Daniel - Miami Dolphins 2011-13. Thompson, Bobby - Winnipeg Blue Bombers 1979-81.

Togiai, Jerry - Atlanta Falcons 2002.

Tuggle, Justin - Houston Texans 2013 Tuttle, John - San Antonio Wings 1975.

Wade, Dewey - San Francisco 49ers 1956

Walker, Bobby - Rhein Fire 2004.

Walker, James - Kansas City Chiefs 1983.

Walker, Reggie - Arizona Cardinals 2009-13. Wallace, Taco - Seattle Seahawks 2003-04, 2006, Green Bay Packers 2005,

Edmonton Eskimos 2007. Washington, Rashad - New York Jets 2004-07.

Webber, Howard - Kansas City Cowboys 1924-25, Cleveland Bulldogs 1925, Hartford Blues, New York Giants, Kansas City Cowboys 1926, Cleveland Bulldogs 1927. Green Bay Packers 1928. Providence Steamroller 1930. Newark Tornadnes 1930

Weiner, Bernard - Brooklyn Dodgers 1942.

Weiner, Todd - Seattle Seahawks 1998-2001, Atlanta Falcons 2002-08.

Welch, John - Chicago Bruisers 1989.

Williams, Cedrick - Houston Texans 2005, Calgary Stampeders 2006-07.

Williams, George - New Jersey Gladiators 2002, Las Vegas Gladiators 2003, Manchester Wolves 2004, Central Valley Coyotes 2005.

Williams, Melvin - New Orleans Saints 2003-04, Miami Dolphins 2004, San Francisco 49ers 2004, Washington Redskins 2005, New Orleans VooDoo 2007-08.

Williams, Meshak - Baltimore Ravens 2013.

Wilson, Braden - Kansas City Chiefs 2013.

Wilson, Travis - San Diego Chargers 2004, Pittsburgh Steelers 2005, Nashville Kats 2006, Kansas City Chiefs 2006.

Wiren, Nyle - Tampa Bay Storm 1998-2007.

Yankowski, Ron - St. Louis Cardinals 1971-80.

Yniguez, Paul - Birmingham Fire 1990-91.

Young, Ryan - New York Jets 1999-2001, Houston Texans 2002, Dallas Cowboys 2003.

Zickefoose, Charles - Calgary Stampeders 1957-58.

Players on NFL rosters as of July 1, 2013 in bold



- 178 -

| Year | Name, Pos., NFL Team | Rd | Overall | | Dean Shaternick, T, San Francisco | 5th | 114 | 2002 | Jon McGraw, FS, New York Jets | 2nd | 57 |
|--------------|---|--|---|------|---|--------------------|--|--|---|---|--|
| 1937 | Maurice Elder, B, Boston | 3rd | 26 | | Ron Dickerson, DB, Miami | 7th | 178 | | Ben Leber, LB, San Diego | 3rd | 71 |
| | Rolla Holland, G, Boston | | 66 | | Russell Harrison, RB, L.A. Rams | | 331 | | DeMarcus Faggins, CB, Houston | | 173 |
| | Paul Fanning, T, Philadelphia | | 81 | | · · · · · · · · · · · · · · · · · · · | | | | Josh Scobey, RB, Arizona | | 185 |
| | , and rammo, 1, 1 massipma | | 01 | 1972 | Bill Butler, RB, New Orleans | 5th | 111 | | Aaron Lockett, WR, Tampa Bay | | 254 |
| 1940 | Elmer Hackney, B, Philadelphia | 11th | 102 | 1072 | Joe Colquitt, DE, Pittsburgh | | 159 | | Rock Cartwright, FB, Washington | | 257 |
| 1340 | Don Crumbaker, E, Philadelphia | | 142 | | Mo Latimore, G, N.Y. Jets | | 194 | | Nock dartwright, 1 b, Washington | / UI | 231 |
| | | | 193 | | | | | 2002 | Torongo Nouman, CD, Dollag | 1.4 | Е |
| | Bill Beezley, T, Philadelphia | ZUlli | 193 | | Steve Beyrle, G, New England | | 195 | 2003 | Terence Newman, CB, Dallas | | 5 |
| 4044 | D : W: TD II | 1111 | 00 | | John Robertson, DB, N.Y. Giants | 11tn | 262 | | Terry Pierce, LB, Denver | | 51 |
| 1941 | Bernie Weiner, T, Brooklyn | 11th | 98 | | | | | | Melvin Williams, New Orleans | | 155 |
| | | | | 1973 | Rick Fergerson, WR, Pittsburgh | | 336 | | Taco Wallace, Seattle | 7th | 224 |
| 1944 | Mike Zeleznak, B, Boston | 11th | 131 | | Dennis Morrison, QB, San Francisco | 14th | 357 | | | | |
| | Jack Bortka, B, Chicago Bears | 22nd | 249 | | | | | 2004 | Nick Leckey, C, Arizona | 6th | 167 |
| | | | | 1974 | Henry Childs, TE, Atlanta | 5th | 109 | | Rashad Washington, DB, New York Jets | 7th | 236 |
| 1945 | Earl Haury, T, Brooklyn | 9th | 100 | | Willie Cullars, DE, Philadelphia | 7th | 167 | | | | |
| | Jim Ungles, B, Pittsburgh | | 155 | | Don Calhoun, RB, Buffalo | 10th | 249 | 2005 | Darren Sproles, RB, San Diego | 4th | 130 |
| | Mike Vargon, E, Chicago Bears | | 238 | | Bill Brittain, C, Philadelphia | | 271 | | | | |
| | | | | | Fred Rothwell, C, Detroit | | 325 | 2006 | Jeromey Clary, OL, San Diego | 6th | 187 |
| 1946 | Dale Cowan, T, L.A. Rams | 29th | 290 | | John Wells, G, Detroit | | 377 | 2000 | Jordinoj Glary, GE, Gan Diogo | | 107 |
| 1040 | Daic dowaii, i, E.M. Naiiid | | 230 | | Isaac Jackson, RB, Cincinnati | | 385 | 2007 | Yamon Figurs, WR, Baltimore Ravens | 3rd | 74 |
| 1040 | Dellie Death of E. Deltieren | 1046 | 1154 | | ISAAC JACKSUII, ND, UIICIIIIIAU | 1JUI | 303 | 2007 | | | |
| 1948 | Rollin Prather, E, Baltimore | | 115* | 1075 | 01 0 00 11 5 1 1 | FII | 110 | | Thomas Clayton, RB, San Francisco | | 186 |
| | Mike Zeleznak, B, N.Y. Yankees | ZƏLN | 176* | 1975 | Steve Grogan, QB, New England | | 116 | | Zach Diles, LB, Houston Texans | /tn | 218 |
| | | | | | John Tuttle, WR, Cincinnati | | 401 | | | | |
| 1950 | Rollin Prather, E, Chicago Bears | 7th | 87 | | Lee Chaves, DB, Detroit | 16th | 406 | 2008 | Jordy Nelson, WR, Green Bay | | 36 |
| | | | | | | | | | Rob Jackson, DE, Washington | 7th | 242 |
| 1953 | Jack McShulski, E, N.Y. Giants | 13th | _ | 1976 | Ira Gordon, G, Tampa Bay | (expansion) | | | | | |
| | | | | | • | | | 2009 | Josh Freeman, QB, Tampa Bay | 1st | 17 |
| 1954 | Veryl Switzer, B, Green Bay | 1st | 4 | 1978 | Gary Spani, LB, Kansas City | 3rd | 58 | | | | |
| | , , , | | | • | y -1 - 7 - 7 J | | | 2010 | Joshua Moore, DB, Chicago | 5th | 141 |
| 1955 | Corky Taylor, B, L.A. Rams | 2nd | 18 | 1979 | Dan Manucci, QB. Buffalo | 5th | 116 | 2010 | | | 7 17 |
| 1000 | Ron Marciniak, G, Washington | | 79 | 13/3 | Charlie Green, WR, Baltimore | | 306 | 2011 | Daniel Thomas, RB, Miami | 2nd | 68 |
| | Tom Ebert, E, Cleveland | | 228 | | oname ureen, WN, Dammille | 12111 | 300 | 2011 | Daniel Hivinas, ND, Milalii | LIIU | UO |
| | Dewey Wade, E, San Francisco | | 228 297 | 1000 | Eddy Whitley TE Delti | 1111 | 200 | 2012 | Drugg Draum DD Dhilad-I-l-:- | 711 | 220 |
| | Dewey wade, E, San Francisco | ZƏLN | 297 | 1980 | Eddy Whitley, TE, Baltimore | 11tn | 280 | 2012 | Bryce Brown, RB, Philadelphia | /tn | 229 |
| | | | | | | | | | | | |
| 1956 | Ron Nery, T, NY Giants | | 80 | 1981 | Steve Clark, DT, New England | 5th | 130 | 2013 | Arthur Brown, LB, Baltimore | | 56 |
| | Jim Furey, C, Cleveland | | 156 | | | | | | Chris Harper, WR, Seattle | | 123 |
| | Jim Rusher, E, Baltimore | 29th | 342 | 1982 | Eugene Goodlow, WR, New Orleans | 3rd | 66 | | Braden Wilson, FB, Kansas City | 6th | 204 |
| | | | | | | | | | | | |
| 1958 | Ralph Pfeifer, B, Detroit | 7th | 82 | 1986 | Barton Hundley, DB, Chicago Bears | 10th | 277 | * AFC; | ^ Redshirt Draft | | |
| | John Keelan, T, Chicago Cardinals | 9th | 97 | | Tim Stone, T, Cincinnati | 11th | 289 | | | | |
| | Gene Keady, B, Pittsburgh | 19th | 222 | | | | | | | | |
| | Ted Stahura, T, San Francisco | 30th | 358 | 1988 | Tony Jordan, RB, Phoenix | 5th | 132 | | WILDCATS IN FIRST 100 | PICKS | |
| | , ,, | | | | ,,, | | | Year | Name, Pos., NFL Team | Rd | Pick |
| 1959 | John Stolte, T, Philadelphia | 29th | 339 | 1990 | Maurice Henry, LB, Detroit | 6th | 147 | 1954 | Veryl Switzer, B, Green Bay | | 4 |
| | John George, I, I maddipina | | 000 | | | | 117 | 2003 | Terence Newman, Dallas | | 5 |
| 1960 | John Littlejohn, B, Green Bay (NFL) | 16th | 185 | 1992 | Rogerick Green, CB, Tampa Bay | 5th | 118 | 1971 | Clarence Scott, DB, Cleveland | | 14 |
| 1300 | | | | 1332 | | | 179 | 2009 | | | 17 |
| | John Littlejohn, HB, Buffalo (AFL) | | _ | | Russ Campbell, TE, Pittsburgh | | | | Josh Freeman, QB, Tampa Bay | | |
| | Joe Vader, E, Dallas Texans (AFL) | | _ | | Elijah Alexander, LB, Tampa Bay | 1Utn | 254 | 1955 | Corky Taylor, B, Los Angeles Rams | | 18 |
| 4004 | D. F. D.O. I. : (NEL) | 011 | 70 | 4004 | T. D. III OD 11/10: 1 | 0.1 | 47 | 1937 | Maurice Elder, B, Boston | | 26 |
| 1961 | Dale Evans, B, St. Louis (NFL) | | 78 | 1994 | Thomas Randolph, CB, NY Giants | | 47 | 1997 | Chris Canty, CB, New England | | 29 |
| | Dale Evans, HB, Denver (AFL) | | _ | | Andre Coleman, WR, San Diego | 3rd | 70 | 2001 | Quincy Morgan, WR, Cleveland | | 33 |
| | Cedric Price, E, Dallas Texans (AFL) | 30th | _ | | | | | 2000 | Darren Howard, DE, New Orleans | | 33 |
| | | | | 1995 | Barrett Brooks, OT, Philadelphia | | 58 | 2008 | Jordy Nelson, WR, Green Bay | | 36 |
| 1963 | Willis Crenshaw, B, St. Louis | 9th | 114 | | Chad May, QB, Minnesota | 4th | 111 | 1994 | Thomas Randolph, CB, New York Giants | 2nd | 47 |
| | | | | | | | | 1997 | Kevin Lockett, WR, Kansas City | 2nd | 47 |
| 1964 | Joe Provenzano, T, Detroit | 17th | 229 | 1996 | Percell Gaskins, LB, St. Louis | 4th | 105 | 1998 | Todd Weiner, OT, Seattle | 2nd | 47 |
| | | | | | | | | 2003 | Terry Pierce, LB, Denver | | 51 |
| 1965 | Ron Barlow, FB, NY Jets (AFL) | 7th ^ | _ | 1997 | Chris Canty, CB, New England | 1st | 29 | 2013 | Arthur Brown, LB, Baltimore | | 56 |
| | Doug Dusenbury, K, Pittsburgh | | 214 | | Kevin Lockett, WR, Kansas City | | 47 | 1971 | Lynn Dickey, QB, Houston | | 56 |
| | Don Barlow, T, Dallas | | 271 | | ,,, oity | | | 2002 | Jon McGraw, FS, New York Jets | | 57 |
| | , Juliu | | 211 | 1998 | Todd Weiner, OT, Seattle | 2nd | 47 | 1995 | Barrett Brooks, OT, Philadelphia | | 58 |
| 1966 | Bill Matan, E, NY Giants (NFL) | 0+h | 110 | 1000 | rodu fromoi, of, deathe | LIIU | 47 | 1995 | | | 58 |
| 1300 | | | 118 | 1000 | Martin Cramatica DV Tames Dec | 2-4 | 0.0 | | Gary Spani, LB, Kansas City | | |
| | Bill Matan, DE, Miami (AFL) | | 071 | 1999 | Martin Gramatica, PK, Tampa Bay | | 80 | 1971 | Mike Montgomery, RB, San Diego | | 65 |
| | Willie Jones, DE, St. Louis | 18th | 271 | | Jeff Kelly, LB, Atlanta | | 198 | 1937 | Rolla Holland, G, Boston | | 66 |
| | | | | | Ryan Young, OT, New York Jets | | 223 | 1982 | Eugene Goodlow, WR, New Orleans | | 66 |
| 46- | | 1 C1L | 421 | | Michael Bishop, QB, New England | | 227 | 2000 | Mark Simoneau, LB, Atlanta | | 67 |
| 1968 | Danny Lankas, LB, St. Louis | 10[[] | | | Justin Swift, TE, Denver | 7th | 238 | 2011 | Daniel Thomas, RB, Miami | 01 | 68 |
| | | | | | | | | | | | |
| 1968 1969 | Danny Lankas, LB, St. Louis | | 121 | | Darnell McDonald, WR, Tampa Bay | | 240 | 1993 | Andre Coleman, WR, San Diego | 3rd | 70 |
| | | 5th | | | | | | | | 3rd | 70 71 |
| | Cornelius Davis, RB, Minnesota | 5th | 121 | 2000 | | 7th | | 1993 | Andre Coleman, WR, San Diego | 3rd 3rd | |
| | Cornelius Davis, RB, Minnesota Larry Brown, RB, Washington Dave Jones, FL, Cleveland | 5th 8th 11th | 121 191 280 | 2000 | Darnell McDonald, WR, Tampa Bay Darren Howard, DE, New Orleans | 7th 2nd | 240 | 1993 2002 | Andre Coleman, WR, San Diego Ben Leber, LB, San Diego Yamon Figurs, WR, Baltimore | 3rd 3rd 3rd | 71 |
| | Cornelius Davis, RB, MinnesotaLarry Brown, RB, Washington | 5th 8th 11th | 121 191 | 2000 | Darnell McDonald, WR, Tampa Bay Darren Howard, DE, New Orleans Mark Simoneau, LB, Atlanta | 7th 2nd 3rd | 240 33 67 | 1993 2002 2006 1970 | Andre Coleman, WR, San Diego | 3rd 3rd 3rd 4th | 71 74 79 |
| 1969 | Cornelius Davis, RB, Minnesota Larry Brown, RB, Washington | 5th 8th 11th 15th | 121 191 280 378 | 2000 | Darnell McDonald, WR, Tampa Bay Darren Howard, DE, New Orleans Mark Simoneau, LB, Atlanta Damion McIntosh, OL, San Diego | 7th2nd3rd3rd | 240 33 67 83 | 1993 2002 2006 1970 1955 | Andre Coleman, WR, San Diego Ben Leber, LB, San Diego | 3rd 3rd 3rd 4th 7th | 71 74 79 79 |
| | Cornelius Davis, RB, Minnesota Larry Brown, RB, Washington. Dave Jones, FL, Cleveland Bob Coble, P, Chicago Bears Lynn Larson, T, Chicago Bears | 5th 8th 11th 15th | 121 191 280 378 | 2000 | Darnell McDonald, WR, Tampa Bay | 7th2nd3rd3rd5th | 240 33 67 83 146 | 1993 2002 2006 1970 1955 1999 | Andre Coleman, WR, San Diego Ben Leber, LB, San Diego. Yamon Figurs, WR, Baltimore. Lynn Larson, T, Chicago Bears. Ron Marciniak, G, Washington. Martin Gramatica, PK, Tampa Bay | 3rd 3rd 3rd 4th 7th 3rd | 71 74 79 79 80 |
| 1969 | Cornelius Davis, RB, Minnesota Larry Brown, RB, Washington. Dave Jones, FL, Cleveland | 5th11th15th4th6th | 121 191 280 378 79 131 | 2000 | Darnell McDonald, WR, Tampa Bay Darren Howard, DE, New Orleans Mark Simoneau, LB, Atlanta Damion McIntosh, OL, San Diego | 7th2nd3rd3rd5th | 240 33 67 83 | 1993 2002 2006 1970 1955 1999 1956 | Andre Coleman, WR, San Diego Ben Leber, LB, San Diego Yamon Figurs, WR, Baltimore Lynn Larson, T, Chicago Bears Mon Marciniak, G, Washington Martin Gramatica, PK, Tampa Bay Ron Nery, T, New York Giants | 3rd 3rd 3rd 4th 7th 3rd | 71 74 79 79 80 80 |
| 1969 | Cornelius Davis, RB, Minnesota Larry Brown, RB, Washington. Dave Jones, FL, Cleveland | 5th8th11th15th4th6th6th | 121 191 280 378 79 131 143 | | Darnell McDonald, WR, Tampa Bay | 7th2nd3rd3rd5th6th | 240 33 67 83 146 170 | 1993 2002 2006 1970 1955 1999 1956 1937 | Andre Coleman, WR, San Diego Ben Leber, LB, San Diego | 3rd3rd4th7th3rd7th3rd7th3rd | 71 74 79 79 80 80 81 |
| 1969 | Cornelius Davis, RB, Minnesota Larry Brown, RB, Washington. Dave Jones, FL, Cleveland. Bob Coble, P, Chicago Bears Lynn Larson, T, Chicago Bears Manuel Barrera, LB, Pittsburgh Mack Herron, RB, Atlanta. Ira Gordon, T, Philadelphia. | 5th 8th 11th 15th 4th 6th 6th 8th | 121 191 280 378 79 131 143 190 | 2000 | Darnell McDonald, WR, Tampa Bay | 7th2nd3rd3rd5th6th | 240 33 67 83 146 170 | 1993 2002 2006 1970 1955 1999 1956 1937 1958 | Andre Coleman, WR, San Diego Ben Leber, LB, San Diego Yamon Figurs, WR, Baltimore Lynn Larson, T, Chicago Bears Ron Marciniak, G, Washington Martin Gramatica, PK, Tampa Bay Ron Nery, T, New York Giants Paul Fanning, T, Philadelphia Ralph Pfeifer, B, Detroit | 3rd 3rd 3rd 4th 7th 3rd 7th 9th 7th | 71 74 79 79 80 80 81 82 |
| 1969 | Cornelius Davis, RB, Minnesota Larry Brown, RB, Washington. Dave Jones, FL, Cleveland. Bob Coble, P, Chicago Bears Lynn Larson, T, Chicago Bears Manuel Barrera, LB, Pittsburgh Mack Herron, RB, Atlanta Ira Gordon, T, Philadelphia Charles Collins, WR, St. Louis | 5th8th11th15th4th6th6th8th12th | 121 191 280 378 79 131 143 190 292 | | Darrell McDonald, WR, Tampa Bay | | 240 33 67 83 146 170 33 90 | 1993 2002 2006 1970 1955 1999 1956 1937 1958 2000 | Andre Coleman, WR, San Diego Ben Leber, LB, San Diego Yamon Figurs, WR, Baltimore Lynn Larson, T, Chicago Bears Ron Marciniak, G, Washington Martin Gramatica, PK, Tampa Bay Ron Nery, T, New York Giants Paul Fanning, T, Philadelphia Ralph Pfeifer, B, Detroit Damion McIntosh, OL, San Diego | 3rd3rd3rd4th7th3rd7th9th7th3rd | 71 74 79 79 80 80 81 82 83 |
| 1969 | Cornelius Davis, RB, Minnesota Larry Brown, RB, Washington. Dave Jones, FL, Cleveland. Bob Coble, P, Chicago Bears Lynn Larson, T, Chicago Bears Manuel Barrera, LB, Pittsburgh Mack Herron, RB, Atlanta. Ira Gordon, T, Philadelphia. | 5th8th11th15th4th6th6th8th12th | 121 191 280 378 79 131 143 190 | | Darrell McDonald, WR, Tampa Bay | | 240 33 67 83 146 170 33 90 107 | 1993 2002 2006 1970 1955 1999 1956 1937 1958 2000 1950 | Andre Coleman, WR, San Diego Ben Leber, LB, San Diego Yamon Figurs, WR, Baltimore Lynn Larson, T, Chicago Bears Ron Marciniak, G, Washington Martin Gramatica, PK, Tampa Bay Ron Nery, T, New York Giants Paul Fanning, T, Philadelphia Ralph Pfeifer, B, Detroit Damion McIntosh, OL, San Diego Rollin Prather, E, Chicago Bears | 3rd 3rd 3rd 4th 4th 3rd 7th 9th 3rd 7th 3rd 7th | 71 74 79 79 80 80 81 82 83 |
| 1969 1970 | Cornelius Davis, RB, Minnesota Larry Brown, RB, Washington. Dave Jones, FL, Cleveland | 5th8th11th15th4th6th6th8th12th16th | 121 191 280 378 79 131 143 190 292 413 | | Darnell McDonald, WR, Tampa Bay | | 240 33 67 83 146 170 33 90 107 133 | 1993 2002 2006 1970 1955 1999 1956 1937 1958 2000 1950 2001 | Andre Coleman, WR, San Diego Ben Leber, LB, San Diego Yamon Figurs, WR, Baltimore Lynn Larson, T, Chicago Bears Ron Marciniak, G, Washington Martin Gramatica, PK, Tampa Bay Ron Nery, T, New York Giants Paul Fanning, T, Philadelphia Ralph Pfeifer, B, Detroit Damion McIntosh, OL, San Diego Rollin Prather, E, Chicago Bears Shad Meier, TE, Tennessee | 3rd3rd3rd4th7th3rd7th9th7th3rd7th3rd | 71 74 79 79 80 80 81 82 83 87 |
| 1969 | Cornelius Davis, RB, Minnesota Larry Brown, RB, Washington. Dave Jones, FL, Cleveland. Bob Coble, P, Chicago Bears Lynn Larson, T, Chicago Bears Manuel Barrera, LB, Pittsburgh Mack Herron, RB, Atlanta Ira Gordon, T, Philadelphia Charles Collins, WR, St. Louis | 5th8th11th15th4th6th6th8th12th16th | 121 191 280 378 79 131 143 190 292 413 | | Darnell McDonald, WR, Tampa Bay | | 240 33 67 83 146 170 33 90 107 | 1993 2002 2006 1970 1955 1999 1956 1937 1958 2000 1950 | Andre Coleman, WR, San Diego Ben Leber, LB, San Diego Yamon Figurs, WR, Baltimore. Lynn Larson, T, Chicago Bears Ron Marciniak, G, Washington Martin Gramatica, PK, Tampa Bay Ron Nery, T, New York Giants Paul Fanning, T, Philadelphia Ralph Pfeifer, B, Detroit Damion McIntosh, OL, San Diego Rollin Prather, E, Chicago Bears Shad Meier, TE, Tennessee John Keelan, T, Chicago Cardinals | 3rd 3rd 3rd 4th 7th 3rd 7th 9th 7th 3rd 7th 3rd 7th 9th 7th 3rd 7th | 71 74 79 79 80 80 81 82 83 87 90 |
| 1969 1970 | Cornelius Davis, RB, Minnesota Larry Brown, RB, Washington. Dave Jones, FL, Cleveland | | 121 191 280 378 79 131 143 190 292 413 14 56 | | Darnell McDonald, WR, Tampa Bay | | 240 33 67 83 146 170 33 90 107 133 | 1993 2002 2006 1970 1955 1999 1956 1937 1958 2000 1950 2001 | Andre Coleman, WR, San Diego Ben Leber, LB, San Diego Yamon Figurs, WR, Baltimore. Lynn Larson, T, Chicago Bears Ron Marciniak, G, Washington Martin Gramatica, PK, Tampa Bay Ron Nery, T, New York Giants Paul Fanning, T, Philadelphia Ralph Pfeifer, B, Detroit Damion McIntosh, OL, San Diego Rollin Prather, E, Chicago Bears Shad Meier, TE, Tennessee John Keelan, T, Chicago Cardinals Bernie Weiner, T, Brooklyn | 3rd 3rd 3rd 4th 7th 3rd 7th 9th 7th 3rd 7th 9th 1th | 71 74 79 79 80 80 81 82 83 87 |
| 1969 1970 | Cornelius Davis, RB, Minnesota Larry Brown, RB, Washington. Dave Jones, FL, Cleveland Bob Coble, P, Chicago Bears Lynn Larson, T, Chicago Bears Manuel Barrera, LB, Pittsburgh Mack Herron, RB, Atlanta. Ira Gordon, T, Philadelphia. Charles Collins, WR, St. Louis Randy Ross, LB, Kansas City Clarence Scott, DB, Cleveland | | 121 191 280 378 79 131 143 190 292 413 | | Darnell McDonald, WR, Tampa Bay | | 240 33 67 83 146 170 33 90 107 133 143 | 1993 2002 2006 1970 1955 1999 1956 1937 1958 2000 1950 2001 1958 | Andre Coleman, WR, San Diego Ben Leber, LB, San Diego Yamon Figurs, WR, Baltimore. Lynn Larson, T, Chicago Bears Ron Marciniak, G, Washington Martin Gramatica, PK, Tampa Bay Ron Nery, T, New York Giants Paul Fanning, T, Philadelphia Ralph Pfeifer, B, Detroit Damion McIntosh, OL, San Diego Rollin Prather, E, Chicago Bears Shad Meier, TE, Tennessee John Keelan, T, Chicago Cardinals | 3rd 3rd 3rd 4th 7th 3rd 7th 9th 7th 3rd 7th 9th 1th | 71 74 79 79 80 80 81 82 83 87 90 |

#FAMILY



| | DE |
|---|--|
| Abramowitz, Alan 1984 | |
| Acker, Delton W. 1971-72 | |
| Acker, John L. 1968-69-70 Adams, Carlos 1982-83 | |
| Adams, Corey 2007-08-09-10 | |
| Adams, Troy 1985 | |
| Addeo, Anthony G. 1954-55-56 | |
| Agnew, Merrill 1912-13-14 | |
| Akin, Delmar 1896 | |
| Albacker, Carl 1952 | QB |
| Alesana, Alesana 2007-08 | 0L |
| Alexander, David L. 1965-66 | |
| Alexander, Donald R. 1969-70-71 | |
| Alexander, Elijah, 1988-89-90-91 | |
| Alexander, H.E. 1915 | |
| Alexander, Heath 2008 | LB |
| Allen, David 1997-98-99-2000 | |
| Allen, Dennis 1982-83 | |
| Allen, Martin W. 1966-67 | |
| Allen, Richard D. 1955 Allison, Jeff 1988 | |
| Alphin, Gerald 1983-84-85 | |
| Alstatt, Brett 2005-07-08 | |
| Alsup, Carlos 2002, 2005-06 | |
| Altobello, Steve 1999-2000 | |
| Anders, Donnie 2003, 2005-06 | |
| Anderson, Andre 1994, 96 | |
| Anderson, C. 1900 | |
| Anderson, Don 1987 | 0L |
| Anderson, Gary 1979-80 | |
| Anderson, John L. 1966 | E |
| Anderson, Joseph M. 1924-27 | QB |
| Anderson, Kenneth 1984 | FS |
| Anderson, Larry R. 1964-65 | |
| Anderson, Marvin 1952 | T |
| Anderson, W.M. 1897 | _ |
| Anding, Larry C. 1970-71 | |
| Andrews, John 1974-75-76 | |
| Archer, Brandon 2003-04-05-06 | |
| Argo, Matt 1991 | ۲۲ |
| Armstrong, Richard 1934 Arreguin, Max M. 1968-69-70 | UD/W |
| Art, Oren 1943 | UD/ N |
| Ashbrook, W.H. 1897 | |
| Ast, David 1983-84-85 | CR |
| Atkins, Dana Mac 1944-47-48-49 | |
| Atterberry, DeDe 1979 | |
| Aubuchon, Martin W. 1963-65 | |
| Aufner, Clyde 2008-09-10-11 | |
| Auker, Elden L. 1929-30-31 | HB |
| Austin, Lon D. 1966-67-68 | |
| Austin, Mark 1987-88 | WR |
| Avery, H.P. 1896-98 | |
| Axline, A.A. 1920-22-23 | НВ/Р |
| Aye, J.M. 1917C | 0 P / D |
| Ayers, Leo 1934-35-36 | QB/P |
| В | |
| Bachamp, Cole 2010-11 | MD |
| Bachamp, cole 2010-11 Bagshaw, Craig 1989 | |
| Bailey, Arthur 1974 | ΛR |
| Bailey, Eric R. 1982-83-84 | |
| Bailey, Gregory F. 1970 | |
| | |
| Baird, C.O. 1898 | G |
| Baird, C.O. 1898 | |
| Baird, C.O. 1898 Baird, H.E. 1915 Balderston, Robert E. 1951-53 | FB |
| Baird, C.O. 1898 Baird, H.E. 1915 Balderston, Robert E. 1951-53 | FB |
| Baird, C.O. 1898 Baird, H.E. 1915 Balderston, Robert E. 1951-53 Balducci, Richard K. 1965-66-67 Baldwin, Bryan 2004-05-06-07 | FB E |
| Baird, C.O. 1898 Baird, H.E. 1915 | FB E |
| Baird, C.O. 1898 Baird, H.E. 1915 Balderston, Robert E. 1951-53 Balducci, Richard K. 1965-66-67 Baldwin, Bryan 2004-05-06-07 Balkoom, Brandon 2006-07-08 Ballard, Charles R. 1962-65 | FB E DB |
| Baird, C.O. 1898 Baird, H.E. 1915 Balderston, Robert E. 1951-53 Balducci, Richard K. 1965-66-67 Baldwin, Bryan 2004-05-06-07 Balkom, Brandon 2006-07-08 Ballard, Charles R. 1962-65 Ballard, J. J. W. 1923-24-25 | FBFB |
| Baird, C.O. 1898 Baird, H.E. 1915. Balderston, Robert E. 1951-53 Balducci, Richard K. 1965-66-67 Baldwin, Bryan 2004-05-06-07 Balkcom, Brandon 2006-07-08 Ballard, J.W. 1923-24-25 Bamberger, Chris 2007-08. | |
| Baird, C.O. 1898 Baird, H.E. 1915. Balderston, Robert E. 1951-53 Balducci, Richard K. 1965-66-67 Baldwin, Bryan 2004-05-06-07 Balkcom, Brandon 2006-07-08 Ballard, Charles R. 1962-65 Ballard, J.W. 1923-24-25 Bamberger, Chris 2007-08 Bandry, Alva 1945 | |
| Baird, C.O. 1898 Baird, H.E. 1915 Balderston, Robert E. 1951-53 Balducci, Richard K. 1965-66-67 Baldwin, Bryan 2004-05-06-07 Balkcom, Brandon 2006-07-08 Ballard, Charles R. 1962-65 Ballard, J.W. 1923-24-25 Bamberger, Chris 2007-08 Bandy, Alva 1945 Banks, Brandon 2008-09 | |
| Baird, C.O. 1898 Baird, H.E. 1915 Balderston, Robert E. 1951-53 Balducci, Richard K. 1965-66-67 Baldwin, Bryan 2004-05-06-07 Balkom, Brandon 2006-07-08 Ballard, Charles R. 1962-65 Ballard, J.W. 1923-24-25 Bamberger, Chris 2007-08 Bands, May 1945 Banks, Brandon 2008-09 Banks, Gree V. 1958 | |
| Baird, C.O. 1898 Baird, H.E. 1915. Balderston, Robert E. 1951-53 Balducci, Richard K. 1965-66-67 Baldwin, Bryan 2004-05-06-07 Balkcom, Brandon 2006-07-08 Ballard, J.W. 1923-24-25 Bamberger, Chris 2007-08 Bandy, Alva 1945 Banks, Gree V. 1958 Banks, Orev V. 1958 Barber, Adrian 1983 | FB FB FB FF |
| Baird, C.O. 1898 Baird, H.E. 1915. Balderston, Robert E. 1951-53 Balducrs, Richard K. 1965-66-67 Baldwin, Bryan 2004-05-06-07 Balkcom, Brandon 2006-07-08 Ballard, Charles R. 1962-65 Ballard, J.W. 1923-24-25 Bamberger, Chris 2007-08 Bandy, Alva 1945 Banks, Gree V. 1958 Banks, Oree V. 1958 Barber, Adrian 1983 Barger, Phillip G. 1961 | FB |
| Baird, C.O. 1898 Baird, H.E. 1915 Balderston, Robert E. 1951-53 Balducci, Richard K. 1965-66-67 Baldowin, Bryan 2004-05-06-07 Balkoon, Brandon 2006-07-08 Balkard, Alardes R. 1962-65 Ballard, J.W. 1923-24-25 Bamberger, Chris 2007-08 Bandy, Alva 1945 Banks, Brandon 2008-09 Banks, Oree V. 1958 Barber, Adrian 1983 Barber, Adrian 1983 Barger, Phillip G. 1961 Barlow, Ronald L. 1963-64 | FB |
| Baird, C.O. 1898 Baird, H.E. 1915 Balderston, Robert E. 1951-53 Balducci, Richard K. 1965-66-67 Baldwin, Bryan 2004-05-06-07 Balkom, Brandon 2006-07-08 Ballard, Charles R. 1962-65 Ballard, J.W. 1923-24-25 Bamberger, Chris 2007-08 Bands, Brandon 2008-09 Banks, Brandon 2008-09 Banks, Oree V. 1958 Barber, Adrian 1983 Barger, Phillip G. 1961 Barlow, Ronald L. 1963-64 Barnes, Benjamin F. 1914 | FB |
| Baird, C.O. 1898 Baird, H.E. 1915. Balderston, Robert E. 1951-53 Balducci, Richard K. 1965-66-67 Baldwin, Bryan 2004-05-06-07 Balkcom, Brandon 2006-07-08 Ballard, Charles R. 1962-65 Ballard, J.W. 1923-24-25 Bamberger, Chris 2007-08 Bandy, Alva 1945 Banks, Brandon 2008-09 Banks, Brandon 2008-09 Banks, Brandon 2008-09 Banks, Brandon 2008-09 Barber, Adrian 1983 Barger, Phillip G. 1961 Barfow, Ronald L. 1963-64 Barnes, Benjamin F. 1914 Barnes, J. Bert 1914-15-16. | FB |
| Baird, C.O. 1898 Baird, H.E. 1915. Balderston, Robert E. 1951-53 Balducci, Richard K. 1965-66-67 Baldwin, Bryan 2004-05-06-07 Balkcom, Brandon 2006-07-08 Ballard, Charles R. 1962-65 Ballard, JW. 1923-24-25 Bamberger, Chris 2007-08 Bandy, Alva 1945 Banks, Gree V. 1958 Barber, Adrian 1983 Barger, Phillip G. 1961 Barlow, Ronald L. 1963-64 Barnes, J Bent 1914-15-16. Barnes, Thomas K. 1966 | FB |
| Baird, C.O. 1898 Baird, H.E. 1915 Balderston, Robert E. 1951-53 Balducci, Richard K. 1965-66-67 Baldwin, Bryan 2004-05-06-07 Balkcom, Brandon 2006-07-08 Ballard, Charles R. 1962-65 Ballard, J.W. 1923-24-25 Bamberger, Chris 2007-08 Bandy, Alva 1945 Banks, Brandon 2008-09 Banks, Orae V. 1958 Barber, Adrian 1983 Barber, Adrian 1983 Barger, Phillip G. 1961 Barlow, Ronald L. 1963-64 Barnes, Benjamin F. 1914 Barnes, J. Bert 1914-15-16. Barnes, Thomas K. 1966 Barnest, Dantes 2012 | FB |
| Baird, C.O. 1898 Baird, R.L. 1915 Balderston, Robert E. 1951-53 Balducci, Richard K. 1965-66-67 Baldwin, Bryan 2004-05-06-07 Balkom, Brandon 2006-07-08 Ballard, D.M. 1923-24-25 Bamberger, Chris 2007-08 Bands, Alva 1945 Banks, Brandon 2008-09 Banks, Oree V. 1958 Barber, Adrian 1983 Barger, Phillip G. 1961 Barlow, Ronald L. 1963-64 Barnes, Benjamin F. 1914 Barnes, J. Bert 1914-15-16 Barnest, Thomas K. 1966 Barnett, Toante 2012 | FB |
| Baird, C.O. 1898 Baird, H.E. 1915 Balderston, Robert E. 1951-53 Balducci, Richard K. 1965-66-67 Baldwin, Bryan 2004-05-06-07 Balkcom, Brandon 2006-07-08 Ballard, Charles R. 1962-65 Ballard, J.W. 1923-24-25 Bamberger, Chris 2007-08 Bands, Brandon 2008-09 Banks, Brandon 2008-09 Banks, Brandon 2008-09 Banks, Gree V. 1958 Barber, Adrian 1983 Barger, Phillip G. 1961 Barrlow, Ronald L. 1963-64 Barnes, Benjamin F. 1914 Barnes, J. Bert 1914-15-16. Barnes, Thomas K. 1966 Barnett, T. J. 1898 Barnett, T. J. 1898 Barnett, T. J. 1898 Barnett, T. J. 1898 Barnett, T. Homas 1998-99-2000-02 | FB |
| Baird, C.O. 1898 Baird, H.E. 1915 Balderston, Robert E. 1951-53 Balducci, Richard K. 1965-66-67 Baldwin, Bryan 2004-05-06-07 Balkcom, Brandon 2006-07-08 Ballard, Charles R. 1962-65 Ballard, J.W. 1923-24-25 Bamberger, Chris 2007-08 Bandy, Alva 1945 Banks, Brandon 2008-09 Banks, Orae V. 1958 Barber, Adrian 1983 Barber, Adrian 1983 Barger, Phillip G. 1961 Barlow, Ronald L. 1963-64 Barnes, Benjamin F. 1914 Barnes, J. Bert 1914-15-16. Barnes, Thomas K. 1966 Barnett, Dante 2012 Barnett, T. J. 1898 Barnett, Thomas 1998-99-2000-02 Barnhart, Frank 1939-40-010 | FB |
| Baird, C.O. 1898 Baird, I.E. 1915 Baird, R.E. 1915 Balderston, Robert E. 1951-53 Balducci, Richard K. 1965-66-67 Baldwin, Bryan 2004-05-06-07 Balkonn, Brandon 2006-07-08 Ballard, Charles R. 1962-65 Ballard, J.W. 1923-24-25 Bamberger, Chris 2007-08 Banks, Oracle S. 1962-65 Banberger, Chris 2007-08 Banks, Oracle V. 1958 Barber, Adrian 1983 Barber, Adrian 1983 Barber, Adrian 1983 Barber, Phillip G. 1961 Barnow, Ronald L. 1963-64 Barnes, Benjamin F. 1914 Barnes, J. Bert 1914-15-16 Barnes, Thomas K. 1966 Barnett, Dante 2012 Barnett, Thomas 1998-99-2000-02 Barnhart, Frank 1939-40-41 Barr, Kenneth 1950-51-52 | FB E.E. S. |
| Baird, C.O. 1898 Baird, H.E. 1915 Balderston, Robert E. 1951-53 Balducci, Richard K. 1965-66-67 Baldwin, Bryan 2004-05-06-07 Balkcom, Brandon 2006-07-08 Ballard, Charles R. 1962-65 Ballard, J.W. 1923-24-25 Bamberger, Chris 2007-08 Bands, Brandon 2008-09 Banks, Brandon 2008-09 Banks, Brandon 2008-09 Banks, Gree V. 1958 Barber, Adrian 1983 Barger, Phillip G. 1961 Barrlow, Ronald L. 1963-64 Barnes, Benjamin F. 1914 Barnes, J. Bert 1914-15-16. Barnes, Thomas K. 1966 Barnett, T. J. 1898 Barnett, T. J. 1898 Barnett, T. J. 1898 Barnett, T. J. 1898 Barnett, T. Homas 1998-99-2000-02 | FB |

| Bartley, Derrill 1946HB |
|--|
| Bascom, George S. 1945 Bassetti, Eugene L. 1959G/FB |
| Dasseu, Eugene L. 1959 |
| Bastian, Bob 1977QB Batdorf, Harold G. 1973DT |
| Bates, Harry P. 1907-08-09-10 |
| Bates, L. 1909 |
| Bates, Roman 1979-80 |
| Batten, Clifford 1943QB |
| Bauman, K.C. 1927-28-29 |
| Bayer, Henry B. 1914-15-16T |
| Baziel, Dewayne 1986-87LB |
| Beach, Ira 1901 |
| Bean, Geo. F. 1901 |
| Beard, Adrian 1998-99 |
| Becker, Robert H. 1961-63-64 |
| Bedore, Jordan 2005-06-07-08 |
| Beeler, Don 1934-36-37G/HB |
| Beezley, Bill 1937-38-39 |
| Beffa, Robert N. 1964-65 |
| Beisel, Monty 1997-98-99-2000DE |
| Bennett, Monte 1977-78-79-80DT |
| Benoit, Eric 2008-09 |
| Bentley, Arthur 1910T |
| Bentley, Hal 1981E |
| Benton, Gerald 1991-92WR |
| Benton, Kerry 1979-80G |
| Berger, Zeno 1941E |
| Berard, Josh 2009-10LB |
| Bernard, Lawrence 1914E |
| Bernbeck, Thane 1999-2000DB |
| Berry, Jermaine 2003-04DL Berry, Joel H. 1949 |
| Berry, Robert J. 1942-46-47G |
| Bertrand, Robert 1951E |
| Bessert, Bob 1983-84-85-86 |
| Best, Greg L. 1978-80-81-82CB |
| Best, Keith A. 1969-70-71LB |
| Beyrle, Steve J. 1969-70-71 |
| Biggs, J. 1901 |
| Birdsey, Donald 1977-78-79-80P |
| Bishop, Michael 1997-98QB |
| Black, Darryl 1977-78-79-80FL |
| Black, Keith 1997-98DB |
| Blackbourne, Doug 1987-88DT |
| Blackwell, Denby L. 1962-63-64E |
| Blackwell, Reggie 1989-90-91-92DE |
| Blades, Eric 1986-87WR |
| Blaine, Dan 1931-32-33 |
| Blake, Cool 1905-07E Blanchard, Joseph E. 1947-48-49T |
| Blanke, Jack 1937-38QB |
| Blaylock, Ronald D. 1959-60QB |
| Bletscher, Rudolph 1955-56 |
| Bliss, Charles D. 1949 |
| Bogina, August 1944-45G |
| Bogue, Doug A. 1980-82-83QB |
| Bogue, Gary 1975-76 |
| Bogue, J.A. 1917-18-19 |
| Bogue, Richard J. 1946-47-49-50E |
| Bokenkroger, William 1928E |
| Bolick, Mark P. 1965HB |
| Bonds, Rondell 1988DT |
| Bonugli, Joseph 2012DB |
| Boone, Joe 1989-90-91LB |
| Borota, Milan J. 1965-66-67DB |
| Borre, LeRoy B. 1963G Bortka, John 1941-42 |
| Boss, Matt 2005OL |
| Boswell, Craig 2008 |
| Bowen, Ronald L. 1967-68DE |
| Bowlby, R. 1908 |
| Bowling, Chuck 1978-79 |
| Bowman, David 1988RB |
| Bowman, Phillip B. 1943 |
| Boyd, Javonta 2011-12DL |
| Boyd, Richard 1989-90FB |
| Boyd, Richard D. 1957-58 |
| Boydston, Brent 2000OL |
| Bradford, Emmett 1987-88 |
| Brame, Da'Von 1999-2000LB |
| Branch, Clarence 1947E |
| Brandley, C.A. 1922HB Brandt, Joseph R. 1971-72TE/P |
| Brandt, Joseph R. 1971-72Brandt, Robert G. 1973-74 |
| Branson, Carl E. 1965T |
| Branson, Richard L. 1962-63-64 |
| Breen, Emmett 1931-32HB |
| Brettschneider, Thomas 1959-60-62 |
| Bridges, William A. 1969 |
| Brings Pohort A 1027-28 FR |

| Briney, Nick 2012 | |
|---|------|
| Brinery, Earl B. 1914 | |
| Brion, C.W. 1925-26 | |
| Brite, Jared 2000-01-02-03 | |
| Brittain, Billy A. 1971-72-73 | |
| Britz, Travis 2013 Brock, James 1937-38-39 | |
| Brodman, Wayne E. 1970 | |
| Brokenicky, Cole 2007 | |
| Brookover, Paul E. 1930 | |
| Brooks, Barrett 1991-92-93-94 | |
| Brooks, David 1988 | WI |
| Brouhard, Leo P. 1969-70-71 | D |
| Brown, Antonio J. (Toney) 1982 | |
| Brown, Arthur 2011-12 | |
| Brown, Carl J. 1961-62-64 | |
| Brown, Clark 1986 | RI |
| Brown, David J. 1971-72-73 | DI |
| Brown, Ernest Lane 1950-51-52 | |
| Brown, Gordon 1994-95 | |
| Brown, H.L. 1921 | HE |
| Brown, I.E. 1904-05-06-07 | |
| Brown, Ira 1905-06-07 | |
| Brown, John 1922 | 14/1 |
| Brown, Lamark 2007-08-09 | |
| Brown, Lawrence 1967-68 | |
| Brown, L.J. 1978-79-80 Brown, Pete 1980-82 | |
| Brown, Prizell 2009-10 | |
| Brown, Ron 1994 | |
| Brown, Terry D. 1971-72-73 | |
| Brown, Tony 1976-77-78 | |
| Brown, Travis 1999-2000-01-02 | P/I |
| Brown, William E. 1922 | , |
| Bruhin, Michael J. 1967-68 | DE |
| Brumley, Keith 1972-73 | |
| Bryan, Harold L. 1946-47-48 | FI |
| Bryan, Lewis J. 1921 | |
| Bryant, Henry 2001-02 | |
| Bryant, Marquel 2012 | DI |
| Bryant, Theopilis 1973-74-75-76 | N(|
| Buchan, D. 1909 | DI |
| Buchanan, Tim 1978-79 | |
| Buhl, Josh 2000-01-02-03 Bulman, Andrew 2002, 2004 | |
| Burch, Steve 2005 | |
| Burkholder, Arthur L. 1911-12-13 | |
| Burks, Dralinn 2001-02 | |
| Burnett, Everett 1997-98 | |
| Burns, Morgan 2012 | |
| Burns, Oran 1934-36 | |
| Burris, Lynn E. 1949-50 | HE |
| Burtin, Hartzell 1918-19-20-21 | |
| Burton, Zac 2000 | |
| Bush, Rick 1995 | |
| Bush, Mike 1996 | |
| Bushby, Tom B. 1931-32-33 | |
| Bussey, Malcom 1976-77 Butcher, Archie W. 1923-24 | |
| Butler, Jerametrius 1998-99-2000 | |
| Butler, John 1990-91-92-93 | |
| Butler, Matt 2002-03-04-05 | |
| Butler, Ray 1977-78 | |
| Butler, Troy 2009-10 | |
| Butler, William E. 1969-70-71 | |
| Byers, Henry 1914 | |
| Byers, Tom 1990-91-92-93 | F |
| | |
| <u>C</u> | |
| Cafferty, Danny M. 1971 | |
| Cage, Marcellous 2005 | |
| Cain, Osmond 1965-66-67 | |
| Cairl, John F. 1963-64-65 | |
| Calhoun, Donald C. 1971-72-73 | |
| Calvin, Daniel 2008-09 Campbell, Bryan 1993 | |
| Campbell, Donnie E. 1982-83-84 | |
| Campbell, Ian 2005-06-07-08 | |
| Campbell, Russ 1988-89-90-91 | |
| Cantele, Anthony 2010-11-12 | |
| Canty, Chris 1994-95-96 | |
| Carbone, Ronald E. 1959-60 | |
| Cardarelli, Augustus C. 1934-35 | |
| Carlson, John W. 1955-56-57 | (|
| Carney, Chris 2006-07-08-09 | DE |
| Carrier, Alax 2001-02 | |
| Carrington, William C. 1954-55-56 | |
| Carter, Dyshod 1997-98-99-2000 | |
| Carter, George 1951 | |
| Cartwright, Rock 2000-01 | |
| Carson, Alton 1974-75 | |
| | |

| ase, Glenn I. 1937-38 | |
|---|-----|
| asey, Brian 2002-03-04ashman, Gerald 1951-52-53 | |
| astille, Dwayne 1984-85-86 | |
| astillo, Victor C. 1965-66 | |
| ataldo, Nunzio A. 1958 | |
| ave, Russell 1905-06ave, Russell 1905-06ave, W.B. 1907 | FB |
| ave, w.b. 1907 hambliss, Dave 1974-75-76 | .DT |
| hambliss, Gordon A. 1972-73-74 | |
| handler, Gary 2007-08 | |
| handler, John A. 1980-82-83 | |
| handler, Vic 1974-75-76hannell, Glen L. 1949-50 | |
| hapin, Christopher H. 1971 | |
| hapman, Allan 2011-12 | |
| hapman, Lamar 1996-97-98-99 | |
| harles, Marlon 1996-97-98 | .RB |
| hase, L.E. 1901 haves, Leslie S. 1973 | DR |
| heatham, Ray 2006-07-08 | |
| herry, John 1975-76-77 | |
| herry, Josh 2007-08-09-10 | |
| heves, David 1974hilds, Eric 2006-07-08-09 | |
| hilds, Henry 1971-72-73 | |
| hilds, Jarell 2009-10-11-12 | |
| hristensen, John L. 1963-64 | |
| hristenson, Dennis 1976 | |
| hristian, Robert V. 1906-07-08-10hristiansen, Galen 1947-49 | |
| hristlieb, Craig 1985-86 | |
| hristopolus, Thomas 1947 | |
| hurchill, Ralph 1933-34-35 | |
| laassen, Warren 1990-91-92-93 | |
| labaugh, Oscar 1950-51lair, Ronald K. 1952-53 | |
| larington, Charles 1970-72-73 | |
| lark, Blaine 2003-04 | .DB |
| lark, Brandon 1998-2000-01 | WR |
| lark, John Allen 1916-17 lark, Lorne 2004 | тг |
| lark S.P. 1907 | |
| lark, Steve 1978-79-80 | .DT |
| larke C.H. 1901 | |
| larke, John A. 1916-17 | .QB |
| lary, Jeromey 2002-03-04-05lary, William J. 1944 | |
| lawson, Kyle W. 1982-83-84 | DT |
| lay, Keith 1979 | .CB |
| laybon, Chris 1998-99-2000 | |
| layton, Eric 1990, 1991, 1993 | |
| leland, R.E. 1919-20-21 | |
| lelland, G. Lynn 1913 | |
| lements, Joe Bob 1995-96-97-98 | |
| lements, Verne 1922 | |
| lerihan, Patrick J. 1973-74 leveland, Howard W. 1935-36-37 | |
| lifford, Kerry F. 1955-56 | |
| liggett, Don 1984-85 | SS |
| line, Steve 2005-06-07 | |
| lowers, Richard 1944 | |
| obb, Chris 1988-89-90Q oble, Robert J. 1966-67-68Q | |
| ochrane, Owen L. 1924-25-26 | |
| ochrun, Benny K. 1960-61-62 | |
| offman, Carson 2007-08-09-10 | |
| offman, Paul 1975-76-77okeley, Will H. 1980-82 | |
| ole, (Bud) Roy Everett 1948-49 | LD |
| ole, Tim 1979-80 | .LB |
| oleman, Andre 1990-91-92-93 | |
| oleman, Ernie 1980-81oleman, Jonathan 2012 | |
| oleman, Toney 2005 | |
| olley, A.R. 1904 | |
| ollins, 1899 | |
| ollins, Charles 1968-69 | |
| ollins, Richard V. 1943 ollins, Scott 1994-95 | |
| olquitt, Joe H. 1969-70-71 | |
| olston, Tim 1992-93-94-95 | .DT |
| ompton, Steve 1986 | |
| ondit, Gerald L. 1962-63-64 ondit, Lawrence E. 1962-63-64 | |
| onley, David 1995-96-98 | |
| onley, John F. 1946-47-48 | |
| | |
| onverse, Verne 1946-47-48 | |
| onverse, Verne 1946-47-48 onwell, Herman H. 1906 onwell, Kenneth 1935 | Т |



| Cook, William F. 1941 | |
|--|--|
| Cooley, A. Ralph 1904-05-10 | G |
| Cooper, James K. 1961-63 | F |
| | |
| Cooper, Jarrod 1997-98-99-2000 | |
| Cooper, John 2003 | |
| Cooper, Thomas A. 1961 | QB |
| Cooper, William 2012 | 0L |
| Coppenbarger, Ronnie 1970-71-72 | DR |
| | |
| Copping, Farley D. 1898 | |
| Corbin, Richard W. 1955-56-57 | QB |
| Cordelli, Anthony M. (Tito) 1954-56 | |
| | |
| Corrigan, Lawrence T. 1961-62-63 | |
| Corrigan, Richard E. 1959-60-61 | T |
| Cottle, Charles F. 1963-64-65 | FR |
| Cotton, Brent 1985-86-87 | |
| | |
| Couch, James 1974-76 | FB |
| Cowan, Dale 1943-44-45-46 | T |
| Cowan, Jered 2003 | DΙ |
| | |
| Cowell, E.R. 1919-20 | |
| Cowell, Warren C. 1919-20-21 | FB |
| Cowings, Todd 1986-87 | WR |
| | |
| Cox, Clayton 2007 | |
| Cox, Kerwin 1975-76 | WR |
| Cox, Michael 1980-81-82 | TF |
| Coxen, Harry H. 1912-14 | |
| | |
| Crandell, Paul H. 1953 | t |
| Crawford, Charles G. 1981-82-83-85 | FB |
| Crawford, John 1988-89 | |
| | |
| Crawley, John C. 1936-37 | |
| Creed, Lloyd Michael 1969-70-71 | WR |
| Crenshaw, Willis C. 1960-62-63 | FB |
| Creswell, David M. 1971 | T |
| Creviston, Elmer G. 1949-50-52 | |
| | |
| Crews, Gabe 2007-08 | |
| Crews, Tyrone 1976-77-78-79 | LR |
| Crim, George 1946 | |
| | |
| Crist, Gwinn 1943 | |
| Cromleigh, James 1976-77 | 0L |
| Cronkite, Henry O. 1929-30-31 | F/NI |
| | |
| Crosby, William E. 1973 | IU |
| Croyle, George S. 1907-08-09-10 | |
| Crumbaker, Don 1937-38-39 | Е |
| Cuba, Jayson 2008 | TF |
| | |
| Cullars, Willie 1972-73 | |
| Culver, Chuck 1991-92 | |
| Cummins, Randall 1998-99-2000 | C |
| Cunningham, J.C. 1901-04 | |
| | |
| | IID |
| Cunningham, James 1972 | НВ |
| | HB QB |
| Cunningham, James 1972 Cunningham, Sol Whitney 1904-07 | QB |
| Cunningham, James 1972 Cunningham, Sol Whitney 1904-07 Curry, Brian 1985 | QB G |
| Cunningham, James 1972 Cunningham, Sol Whitney 1904-07 Curry, Brian 1985 Curry, Robert 1947 | QB G QB |
| Cunningham, James 1972 Cunningham, Sol Whitney 1904-07 Curry, Brian 1985 | QB G QB |
| Cunningham, James 1972 Cunningham, Sol Whitney 1904-07 Curry, Brian 1985 Curry, Robert 1947 Curcic, W.D. 1912-13 | QB G QB |
| Cunningham, James 1972 Cunningham, Sol Whitney 1904-07 Curry, Brian 1985 Curry, Robert 1947. Cusic, W.D. 1912-13 | QB QB QB |
| Cunningham, James 1972 Cunningham, Sol Whitney 1904-07 Curry, Brian 1985 Curry, Robert 1947. Cusic, W.D. 1912-13 | QB QB QB |
| Cunningham, James 1972 Cunningham, Sol Whithey 1904-07 Curry, Brian 1985 Curry, Robert 1947. Cusic, W.D. 1912-13 D Dabney, Sean 1990-91, 1993 | QB QB OL |
| Cunningham, James 1972 Cunningham, Sol Whitney 1904-07 Curry, Brian 1985 Curry, Robert 1947. Cusic, W.D. 1912-13 D D Dabney, Sean 1990-91, 1993 Dageforde, Greg L. 1982-83 | QBQBQBOLDTDT |
| Cunningham, James 1972 Cunningham, Sol Whithey 1904-07 Curry, Brian 1985 Curry, Robert 1947. Cusic, W.D. 1912-13 D Dabney, Sean 1990-91, 1993 | QBQBQBOLDTDT |
| Cunningham, James 1972 Cunningham, Sol Whitney 1904-07 Curry, Brian 1985 Curry, Robert 1947. Cusic, W.D. 1912-13 Dabney, Sean 1990-91, 1993 Dageforde, Greg E. 1982-83. Dahnke, Robert E. 1952-53-54 | QBQBQBQBQL . |
| Cunningham, James 1972 Cunningham, Sol Whithey 1904-07 Curry, Brian 1985 Curry, Robert 1947 Cusic, W.D. 1912-13 D Dabney, Sean 1990-91, 1993 Dageforde, Greg L. 1982-83 Dahnke, Robert E. 1952-53-54 Daily, Kip 2012 | QBQBQBDTDTDBDB |
| Cunningham, James 1972. Cunningham, Sol Whithey 1904-07 Curry, Brian 1985 Curry, Robert 1947. Cusic, W.D. 1912-13 D Dabney, Sean 1990-91, 1993 Dageforde, Greg L 1982-83. Dahnke, Robert E 1952-53-54 Daily, Kip 2012. Dalton, Lloyd H. 1931-32 | QBQBQBDTDTTBQBQBDBE |
| Cunningham, James 1972. Cunningham, Sol Whithey 1904-07. Curry, Brian 1985. Curry, Robert 1947. Cusic, W.D. 1912-13. Dabney, Sean 1990-91, 1993. Dageforde, Greg L. 1982-83. Dahnke, Robert E. 1952-53-54. Daily, Kip 2012. Dalton, Lloyd H. 1931-32. Damiani, Richard 1951. | QB |
| Cunningham, James 1972. Cunningham, Sol Whithey 1904-07. Curry, Brian 1985. Curry, Robert 1947. Cusic, W.D. 1912-13. Dabney, Sean 1990-91, 1993. Dageforde, Greg L. 1982-83. Dahnke, Robert E. 1952-53-54. Daily, Kip 2012. Dalton, Lloyd H. 1931-32. Damiani, Richard 1951. | QB |
| Cunningham, James 1972. Cunningham, Sol Whitney 1904-07. Curry, Brian 1985. Curry, Robert 1947. Cusic, W.D. 1912-13. Dabney, Sean 1990-91, 1993. Dageforde, Greg L. 1982-83. Dahnke, Robert E. 1952-53-54. Daily, Kip 2012. Dalton, Lloyd H. 1931-32. Damiani, Richard 1951. Damon, David 1995. | QB |
| Cunningham, James 1972 Cunningham, Sol Whithey 1904-07 Curry, Brian 1985 Curry, Robert 1947 Cusic, W.D. 1912-13 Dabney, Sean 1990-91, 1993 Dageforde, Greg L. 1982-83 Dahnke, Robert E. 1952-53-54 Daily, Kip 2012 Dalton, Lloyd H. 1931-32 Damiani, Richard 1951 Damon, David 1995 Danieley, Edward L. 1963-64-65 | QB . |
| Cunningham, James 1972. Cunningham, Sol Whithey 1904-07 Curry, Brian 1985 Curry, Robert 1947 Cusic, W.D. 1912-13 D Dabney, Sean 1990-91, 1993 Dageforde, Greg L. 1982-83 Dahnke, Robert E. 1952-53-54 Daily, Kip 2012 Dalton, Lloyd H. 1931-32 Damien, Richard 1951 Damien, David 1995 Danieley, Edward L. 1963-64-65 Danieles, Robert M. 1981-82-83-84 | QB . |
| Cunningham, James 1972. Cunningham, Sol Whithey 1904-07. Curry, Brian 1985 Curry, Robert 1947. Cusic, W.D. 1912-13 D Dabney, Sean 1990-91, 1993 Dageforde, Greg L. 1982-83. Dahnke, Robert E. 1952-53-54 Daily, Kip 2012 Datton, Lloyd H. 1931-32 Damiani, Richard 1951 Damon, David 1995. Danieley, Edward L. 1963-64-65 Daniels, Robert M. 1981-82-83-84 Daniels, William 1928-29-30 | QB . |
| Cunningham, James 1972. Cunningham, Sol Whithey 1904-07 Curry, Brian 1985 Curry, Robert 1947 Cusic, W.D. 1912-13 D Dabney, Sean 1990-91, 1993 Dageforde, Greg L. 1982-83 Dahnke, Robert E. 1952-53-54 Daily, Kip 2012 Dalton, Lloyd H. 1931-32 Damien, Richard 1951 Damien, David 1995 Danieley, Edward L. 1963-64-65 Danieles, Robert M. 1981-82-83-84 | QB . |
| Cunningham, James 1972. Cunningham, Sol Whithey 1904-07. Curry, Brian 1985. Curry, Robert 1947. Cusic, W.D. 1912-13. Dabney, Sean 1990-91, 1993. Dageforde, Greg L. 1982-83. Dahnke, Robert E. 1952-53-54. Daily, Kip 2012. Datton, Lloyd H. 1931-32. Damaiani, Richard 1951. Damon, David 1995. Danieley, Edward L. 1963-64-65. Daniels, Robert M. 1981-82-83-84. Danisel, William 1928-29-30. Dansel, Jonathan 2003. | QB . |
| Cunningham, James 1972. Cunningham, Sol Whithey 1904-07 Curry, Brian 1985. Curry, Robert 1947. Cusic, W.D. 1912-13. Dabney, Sean 1990-91, 1993 Dageforde, Greg L. 1982-83. Dahnke, Robert E. 1952-53-54 Daily, Kip 2012. Dalton, Lloyd H. 1931-32 Damiani, Richard 1951. Damon, David 1995. Damieley, Edward L. 1963-64-65 Daniels, Robert M. 1981-82-83-84 Daniels, William 1928-29-30. Danasel, Jonathan 2003. Darland, Kirk 1974-75-76. | QB . |
| Cunningham, James 1972. Cunningham, Sol Whithey 1904-07 Curry, Brian 1985 Curry, Robert 1947. Cusic, W.D. 1912-13 D Dabney, Sean 1990-91, 1993 Dageforde, Greg L. 1982-83. Dahnke, Robert E. 1952-53-54 Daily, Kip 2012 Datton, Lloyd H. 1931-32 Damiani, Richard 1951 Damon, David 1995. Damiels, Robert M. 1981-82-83-84 Daniels, Milliam 1928-29-30. Dansel, Jonathan 2003. Darland, Kirk 1974-75-76 Darnell, Lawrence A. 1933 | QB |
| Cunningham, James 1972. Cunningham, Sol Whithey 1904-07 Curry, Brian 1985 Curry, Robert 1947 Cusic, W.D. 1912-13 Dabney, Sean 1990-91, 1993 Dageforde, Greg L. 1982-83 Dahnke, Robert E. 1952-53-54 Daily, Kip 2012 Datton, Lloyd H. 1931-32 Damiani, Richard 1951 Damon, David 1995. Daniels, Robert M. 1981-82-83-84 Daniels, Robert M. 1981-82-83-84 Daniels, William 1928-29-30 Dansel, Jonathan 2003. Darland, Kirk 1974-77-6 Dannell, Lawrence A. 1933 Darter, Don A. 1959 | QB . |
| Cunningham, James 1972. Cunningham, Sol Whithey 1904-07 Curry, Brian 1985. Curry, Robert 1947. Cusic, W.D. 1912-13. Dabney, Sean 1990-91, 1993 Dageforde, Greg L. 1982-83. Dahnke, Robert E. 1952-53-54 Daily, Kip 2012. Datlon, Lloyd H. 1931-32 Damiani, Richard 1951. Damon, David 1995. Danieley, Edward L. 1963-64-65 Daniels, Robert M. 1981-82-83-84 Daniels, William 1928-29-30. Dansel, Jonathan 2003. Darland, Kirk 1974-75-76. Darnell, Lawrence A. 1933 Darter, Don A. 1959. Davenport, Clinton 1977. | QB |
| Cunningham, James 1972. Cunningham, Sol Whithey 1904-07 Curry, Brian 1985. Curry, Robert 1947. Cusic, W.D. 1912-13. Dabney, Sean 1990-91, 1993 Dageforde, Greg L. 1982-83. Dahnke, Robert E. 1952-53-54 Daily, Kip 2012. Datlon, Lloyd H. 1931-32 Damiani, Richard 1951. Damon, David 1995. Danieley, Edward L. 1963-64-65 Daniels, Robert M. 1981-82-83-84 Daniels, William 1928-29-30. Dansel, Jonathan 2003. Darland, Kirk 1974-75-76. Darnell, Lawrence A. 1933 Darter, Don A. 1959. Davenport, Clinton 1977. | QB |
| Cunningham, James 1972. Cunningham, Sol Whithey 1904-07 Curry, Brian 1985 Curry, Robert 1947. Cusic, W.D. 1912-13 D Dabney, Sean 1990-91, 1993 Dageforde, Greg L. 1982-83 Dahnke, Robert E. 1952-53-54 Daily, Kip 2012 Daiton, Lloyd H. 1931-32 Damain, Richard 1951 Damon, David 1995 Damiele, Tedward L. 1963-64-65 Danieles, Robert M. 1981-82-83-84 Daniels, William 1928-29-30 Dansel, Jonathan 2003 Darland, Kirk 1974-75-76 Darnell, Lawrence A. 1933 Darter, Don A. 1959 Davenport, Clinton 1977 Davenport, Clanton 1979 Davenport, Clanton 1979 Davenport, Cambon 1989 | QB |
| Cunningham, James 1972. Cunningham, Sol Whithey 1904-07 Curry, Brian 1985 Curry, Robert 1947. Cusic, W.D. 1912-13 D Dabney, Sean 1990-91, 1993 Dageforde, Greg L. 1982-83. Dahnke, Robert E. 1952-53-54 Daily, Kip 2012. Datton, Lloyd H. 1931-32 Damiani, Richard 1951 Damon, David 1995. Damon, David 1995. Danieley, Edward L. 1963-64-65 Daniels, Robert M. 1981-82-83-84 Daniels, William 1928-29-30. Dansel, Jonathan 2003. Darland, Kirk 1974-75-76 Darmell, Lawrence A. 1933 Darter, Don A. 1959 Davenport, Clinton 1977 Davenport, Ramon 1989 Daverport, Ramon 1989 Davidson, Jamie 1975-77-78 | QB |
| Cunningham, James 1972. Cunningham, Sol Whithey 1904-07 Curry, Brian 1985 Curry, Robert 1947 Cusic, W.D. 1912-13 Dabney, Sean 1990-91, 1993 Dageforde, Greg L. 1982-83 Dahnke, Robert E. 1952-53-54 Daily, Kip 2012 Datton, Lloyd H. 1931-32 Damiani, Richard 1951 Damon, David 1995. Daniels, Robert M. 1981-82-83-84 Daniels, Robert M. 1981-82-83-84 Daniels, William 1928-29-30 Dansel, Jonathan 2003. Darland, Kirk 1974-77-6 Darnell, Lawrence A. 1933 Darter, Don A. 1959 Davenport, Ramon 1977 Davenport, Ramon 1979 Davenport, Ramon 1989 Davisson, Jamie 1975-77-78 Davis, Adam 2011-12 | QB |
| Cunningham, James 1972. Cunningham, Sol Whithey 1904-07 Curry, Brian 1985 Curry, Robert 1947 Cusic, W.D. 1912-13 Dabney, Sean 1990-91, 1993 Dageforde, Greg L. 1982-83 Dahnke, Robert E. 1952-53-54 Daily, Kip 2012 Datton, Lloyd H. 1931-32 Damiani, Richard 1951 Damon, David 1995. Daniels, Robert M. 1981-82-83-84 Daniels, Robert M. 1981-82-83-84 Daniels, William 1928-29-30 Dansel, Jonathan 2003. Darland, Kirk 1974-77-6 Darnell, Lawrence A. 1933 Darter, Don A. 1959 Davenport, Ramon 1977 Davenport, Ramon 1979 Davenport, Ramon 1989 Davisson, Jamie 1975-77-78 Davis, Adam 2011-12 | QB |
| Cunningham, James 1972. Cunningham, Sol Whithey 1904-07 Curry, Brian 1985. Curry, Robert 1947. Cusic, W.D. 1912-13. D Dabney, Sean 1990-91, 1993 Dageforde, Greg L. 1982-83. Dahnke, Robert E. 1952-83-54 Daily, Kip 2012. Dalton, Lloyd H. 1931-32 Damiani, Richard 1951. Damon, David 1995. Danieley, Edward L. 1963-64-65 Daniels, Robert M. 1981-82-83-84 Daniels, William 1928-29-30. Danasel, Jonatharo 2003. Darland, Kirk 1974-75-76 Darnell, Lawrence A. 1933 Darter, Don A. 1959. Davenport, Clinton 1977 Davenport, Clinton 1977 Davenport, Clinton 1989 Davidson, Jamie 1975-77-78 Davis, Ardam 2011-12 Davis, Ardam 2011-12 | QB |
| Cunningham, James 1972. Cunningham, Sol Whithey 1904-07 Curry, Brian 1985 Curry, Robert 1947. Cusic, W.D. 1912-13 D Dabney, Sean 1990-91, 1993 Dageforde, Greg L. 1982-83 Dahnke, Robert E. 1952-53-54 Daily, Kip 2012 Dalton, Lloyd H. 1931-32 Damiani, Richard 1951 Damon, David 1995. Damiele, Edward L. 1963-64-65 Danieles, Robert M. 1981-82-83-84 Daniels, William 1928-29-30 Dansel, Jonathan 2003 Darland, Kirk 1974-75-76 Darnell, Lawrence A. 1933 Darter, Don A. 1959 Davenport, Cinton 1977 Davenport, Cinton 1977 Davenport, Ramon 1989 Davidson, Jamie 1975-77-78 Davis, Adrisson 2011 Davis, Correlius G. 1966-67-68 | QB |
| Cunningham, James 1972. Cunningham, Sol Whithey 1904-07 Curry, Brian 1985 Curry, Robert 1947 Cusic, W.D. 1912-13 D Dabney, Sean 1990-91, 1993 Dageforde, Greg L. 1982-83 Dahnke, Robert E. 1952-53-54 Daily, Kip 2012 Datton, Lloyd H. 1931-32 Damiani, Richard 1951 Damon, David 1995. Damon, David 1995 Danieley, Edward L. 1963-64-65 Daniels, Robert M. 1981-82-83-84 Daniels, William 1928-29-30 Darland, Kirk 1974-75-76 Darnell, Lawrence A. 1933 Darter, Don A. 1959 Davenport, Clinton 1977 Davenport, Ramon 1989 Davidson, Jamie 1975-77-78 Davis, Adam 2011-12 Davis, Arrison 2011 Davis, Cornelius G. 1966-67-68 Davis, Cornelius G. 1966-67-68 Davis, Cornelius G. 1966-67-68 | QB |
| Cunningham, James 1972. Cunningham, Sol Whithey 1904-07 Curry, Ribar 1985. Curry, Robert 1947. Cusic, W.D. 1912-13. Dabney, Sean 1990-91, 1993 Dageforde, Greg L. 1982-83. Dahnke, Robert E. 1952-83-54. Dahly, Kip 2012. Dalton, Lloyd H. 1931-32 Damiani, Richard 1951. Danen, David 1995. Danieley, Edward L. 1963-64-65 Daniels, Robert M. 1981-82-83-84 Daniels, Robert M. 1981-82-83-80 Dansel, Jonathan 2003. Darland, Kirk 1974-75-76 Darnell, Lawrence A. 1993 Davison, Jamie 1975-77-78 Davenport, Clinton 1977 Davenport, Clinton 1977 Davenport, Ramon 1989 Davis, Adam 2011-12 Davis, Adam 2011-12 Davis, Adam 2011-12 Davis, Cornelius G. 1966-67-68. Davis, Shairley 1937-33 | QB |
| Cunningham, James 1972. Cunningham, Sol Whithey 1904-07 Curry, Ribar 1985. Curry, Robert 1947. Cusic, W.D. 1912-13. Dabney, Sean 1990-91, 1993 Dageforde, Greg L. 1982-83. Dahnke, Robert E. 1952-83-54. Dahly, Kip 2012. Dalton, Lloyd H. 1931-32 Damiani, Richard 1951. Danen, David 1995. Danieley, Edward L. 1963-64-65 Daniels, Robert M. 1981-82-83-84 Daniels, Robert M. 1981-82-83-80 Dansel, Jonathan 2003. Darland, Kirk 1974-75-76 Darnell, Lawrence A. 1993 Davison, Jamie 1975-77-78 Davenport, Clinton 1977 Davenport, Clinton 1977 Davenport, Ramon 1989 Davis, Adam 2011-12 Davis, Adam 2011-12 Davis, Adam 2011-12 Davis, Cornelius G. 1966-67-68. Davis, Shairley 1937-33 | QB |
| Cunningham, James 1972. Cunningham, Sol Whithey 1904-07 Curry, Brian 1985. Curry, Robert 1947. Cusic, W.D. 1912-13. D Dabney, Sean 1990-91, 1993 Dageforde, Greg L. 1982-83. Dahnke, Robert E. 1952-83-54 Daily, Kip 2012. Dalton, Lloyd H. 1931-32 Damiani, Richard 1951. Damon, David 1995. Danieley, Edward L. 1963-64-65 Daniels, Robert M. 1981-82-83-84 Daniels, William 1928-29-30. Danasel, Jonathan 2003. Darland, Kirk 1974-75-76 Darnell, Lawrence A. 1933 Darter, Don A. 1959. Davenport, Clinton 1977 Davenport, Clinton 1977 Davenport, Clinton 1977 Davenport, Ramon 1989. Davidson, Jamie 1975-77-78 Davis, Arrison 2011 Davis, Cornelius G. 1966-67-68. Davis, Skrirely 1937-38 Davis, Surirel 2004-05. | QB |
| Cunningham, James 1972. Cunningham, Sol Whithey 1904-07 Curry, Brian 1985 Curry, Robert 1947. Cusic, W.D. 1912-13 D Dabney, Sean 1990-91, 1993 Dageforde, Greg L. 1982-83. Dahnke, Robert E. 1952-53-54 Daily, Kip 2012. Dalton, Lloyd H. 1931-32 Damiani, Richard 1951 Damon, David 1995. Danieley, Edward L. 1963-64-65 Danieles, Robert M. 1981-82-83-84 Daniels, William 1928-29-30. Dansel, Jonathan 2003. Darland, Kirk 1974-75-76 Darmell, Lawrence A. 1933 Darter, Don A. 1959 Davenport, Clinton 1977 Davenport, Clinton 1977 Davis, Arrison 2011 Davis, Cornelius G. 1966-67-68. Davis, Cornelius G. 1966-67-68. Davis, Daniel 1937-338 Davis, Shirley 1937-38 Davis, Shirley 1937-38 Davis, Surrell 2004-05 Davis, Urrell 2004-05 Davis, Davis 1946-47. | QB |
| Cunningham, James 1972. Cunningham, Sol Whithey 1904-07 Curry, Brian 1985 Curry, Robert 1947. Cusic, W.D. 1912-13 D Dabney, Sean 1990-91, 1993 Dageforde, Greg L. 1982-83. Dahnke, Robert E. 1952-53-54 Daily, Kip 2012 Datton, Lloyd H. 1931-32 Damiani, Richard 1951 Damon, David 1995. Damon, David 1995. Danieley, Edward L. 1963-64-65 Daniels, Robert M. 1981-82-83-84 Daniels, William 1928-29-30 Dansel, Jonathan 2003 Darland, Kirk 1974-75-76 Darnell, Lawrence A. 1933 Darter, Don A. 1959. Davenport, Clinton 1977 Davenport, Ramon 1989 Davidson, Jamie 1975-77-78 Davis, Cornelius G. 1966-67-68 Davis, Daniel 2002 Davis, Shirley 1937-38 Davis, Surrell 2004-05 Dawson, LeRoy M. 1946-47 Dayboff, Harold J. 1924-25-27. | QB |
| Cunningham, James 1972. Cunningham, Sol Whithey 1904-07 Curry, Brian 1985 Curry, Robert 1947. Cusic, W.D. 1912-13 D Dabney, Sean 1990-91, 1993 Dageforde, Greg L. 1982-83. Dahnke, Robert E. 1952-53-54 Daily, Kip 2012. Dalton, Lloyd H. 1931-32 Damiani, Richard 1951 Damon, David 1995. Danieley, Edward L. 1963-64-65 Danieles, Robert M. 1981-82-83-84 Daniels, William 1928-29-30. Dansel, Jonathan 2003. Darland, Kirk 1974-75-76 Darmell, Lawrence A. 1933 Darter, Don A. 1959 Davenport, Clinton 1977 Davenport, Clinton 1977 Davis, Arrison 2011 Davis, Cornelius G. 1966-67-68. Davis, Cornelius G. 1966-67-68. Davis, Daniel 1937-338 Davis, Shirley 1937-38 Davis, Shirley 1937-38 Davis, Surrell 2004-05 Davis, Urrell 2004-05 Davis, Davis 1946-47. | QB |
| Cunningham, James 1972. Cunningham, Sol Whithey 1904-07 Curry, Ribar 1985. Curry, Robert 1947. Cusic, W.D. 1912-13. D Dabney, Sean 1990-91, 1993 Dageforde, Greg L. 1982-83. Dahnke, Robert E. 1952-53-54 Daily, Kip 2012. Datlon, Lloyd H. 1931-32 Damiani, Richard 1951. Damon, David 1995. Danieley, Edward L. 1963-64-65 Daniels, Robert M. 1981-82-83-84 Daniels, Robert M. 1981-82-83-84 Daniels, Robert M. 1981-82-83-84 Daniels, Robert M. 1981-87-87-80 Daniels, Tomathan 2003. Darland, Kirk 1974-75-76 Dansel, Jonathan 2003. Darland, Kirk 1974-75-76 Darnell, Lawrence A. 1933 Darter, Don A. 1959. Davenport, Clinton 1977 Davenport, Ramon 1989 Davidson, Jamie 1975-77-78 Davis, Adam 201-12 Davis, Arrison 2011 Davis, Cornelius G. 1966-67-68. Davis, Daniel 2002. Davis, Shirely 1937-38 Davis, Surrell 2004-05 Dawson, LeRoy M. 1946-47 Davyon, 1995-96 | QB |
| Cunningham, James 1972. Cunningham, Sol Whithey 1904-07 Curry, Brian 1985. Curry, Brian 1985. Curry, Robert 1947. Cusic, W.D. 1912-13 Dabney, Sean 1990-91, 1993 Dageforde, Greg L. 1982-83. Dahnke, Robert E. 1952-53-54 Daily, Kip 2012. Dalton, Lloyd H. 1931-32 Damiani, Richard 1951. Damon, David 1995. Danieley, Edward L. 1963-64-65 Daniels, Robert M. 1981-82-83-84 Daniels, William 1928-29-30. Danasel, Jonathan 2003. Darland, Kirk 1974-75-76 Dannell, Lawrence A. 1933 Darter, Don A. 1959. Davenport, Clinton 1977 Davenport, Clinton 1977 Davenport, Clinton 1977 Davenport, Clinton 1979 Davis, Arrison 2011-12 Davis, Cornelius G. 1966-67-68. Davis, Sirrison 2011 Davis, LeRoy M. 1946-47 Dayhoff, Harold J. 1924-25-27 Dean, Jimmy 1958-96 Dean, Kent 1984-85-86-87 | QB |
| Cunningham, James 1972 Cunningham, Sol Whithey 1904-07 Curry, Brian 1985 Curry, Brian 1985 Curry, Robert 1947 Cusic, W.D. 1912-13 Dabney, Sean 1990-91, 1993 Dageforde, Greg L. 1982-83 Dahnke, Robert E. 1952-53-54 Daily, Kip 2012 Dalton, Lloyd H. 1931-32 Damiani, Richard 1951 Damon, David 1995 Damiels, Robert M. 1981-82-83-84 Daniels, Robert M. 1981-82-83-84 Daniels, William 1928-29-30 Dansel, Jonathan 2003 Darland, Kirk 1974-75-76 Darmell, Lawrence A. 1933 Darter, Don A. 1959 Davenport, Clinton 1977 Davenport, Ramon 1989 Davidson, Jamie 1975-77-78 Davis, Adrin 2011-12 Davis, Cornelius G. 1966-67-68 Davis, Carrielus G. 1966-67-68 Davis, Daniel 2002 Davis, Shirley 1937-38 Davis, Surrell 2004-05 Davis, Unimy 1937-98 Davis, Unimy 1937-98 Davis, Immy 1995-96 Dean, Kent 1984-85-86-87 Dean, Kent 1984-85-86-87 Dean, Kent 1984-85-86-87 Dean, Kent 1984-85-86-87 | QB |
| Cunningham, James 1972. Cunningham, Sol Whithey 1904-07 Curry, Ribar 1985. Curry, Robert 1947. Cusic, W.D. 1912-13. D Dabney, Sean 1990-91, 1993 Dageforde, Greg L. 1982-83. Dahnke, Robert E. 1952-83-54. Dahlk, Rip 2012. Dalton, Lloyd H. 1931-32 Damiani, Richard 1951. Danieley, Edward L. 1963-64-65 Daniels, Robert M. 1981-82. Daniels, William 1928-29-30. Dansel, Jonathan 2003. Darland, Kirk 1974-75-76. Dannell, Lawrence A. 1933 Darler, Don A. 1959. Davenport, Clinton 1977 Davenport, Clinton 1977 Davenport, Ramon 1989 Davis, Andra 2011-12 Davis, Arrison 2011 Davis, Cornelius G. 1966-67-68. Davis, Daniel 2002. Davis, Shirley 1937-38 Davis, Surrell 2004-05. Davson, LeRoy M. 1946-47. Dayhoff, Harold J. 1924-25-27. Dean, Jimmy 1995-96. Dearnend, Will 1894-85. | QB |
| Cunningham, James 1972. Cunningham, Sol Whithey 1904-07 Curry, Ribar 1985. Curry, Robert 1947. Cusic, W.D. 1912-13. D Dabney, Sean 1990-91, 1993 Dageforde, Greg L. 1982-83. Dahnke, Robert E. 1952-83-54. Dahlk, Rip 2012. Dalton, Lloyd H. 1931-32 Damiani, Richard 1951. Danieley, Edward L. 1963-64-65 Daniels, Robert M. 1981-82. Daniels, William 1928-29-30. Dansel, Jonathan 2003. Darland, Kirk 1974-75-76. Dannell, Lawrence A. 1933 Darler, Don A. 1959. Davenport, Clinton 1977 Davenport, Clinton 1977 Davenport, Ramon 1989 Davis, Andra 2011-12 Davis, Arrison 2011 Davis, Cornelius G. 1966-67-68. Davis, Daniel 2002. Davis, Shirley 1937-38 Davis, Surrell 2004-05. Davson, LeRoy M. 1946-47. Dayhoff, Harold J. 1924-25-27. Dean, Jimmy 1995-96. Dearnend, Will 1894-85. | QB |
| Cunningham, James 1972. Cunningham, Sol Whithey 1904-07 Curry, Brian 1985. Curry, Robert 1947. Cusic, W.D. 1912-13. D Dabney, Sean 1990-91, 1993 Dageforde, Greg L. 1982-83. Dahnke, Robert E. 1952-53-54 Daily, Kip 2012. Dalton, Lloyd H. 1931-32 Damiani, Richard 1951. Damon, David 1995. Danieley, Edward L. 1963-64-65 Daniels, Robert M. 1981-82-83-84 Daniels, William 1928-29-30. Daansel, Jonathan 2003. Darland, Kirk 1974-75-76 Dannell, Lawrence A. 1933 Darter, Don A. 1959. Davenport, Clinton 1977 Davenport, Clinton 1977 Davenport, Ramon 1989. Davidson, Jamie 1975-77-78 Davis, Arrison 2011. Davis, Cornelius G. 1966-67-68. Davis, Skrison 2011 Davis, Cornelius G. 1966-67-68. Davis, Skrison 2011 Davis, Cornelius G. 1966-67-68. Davis, Daniel 2002 Davis, Skrirely 1937-38 Davis, Surrell 2004-05 Dawson, LeRoy M. 1946-47 Dayhoff, Harold J. 1924-25-27 Deean, Jimmy 1995-96 Dean, Kent 1984-85-86-87 DeArmond, Will 1899-1900 DeBitetto, George, L. 1954-55. DeBrietol, DeW 1938-39 | QB |
| Cunningham, James 1972. Cunningham, Sol Whithey 1904-07 Curry, Brian 1985. Curry, Brian 1985. Curry, Robert 1947. Cusic, W.D. 1912-13 Dabney, Sean 1990-91, 1993 Dageforde, Greg L. 1982-83. Dahnke, Robert E. 1952-53-54 Daily, Kip 2012. Dalton, Lloyd H. 1931-32 Damiani, Richard 1951. Damon, David 1995. Damieley, Edward L. 1963-64-65 Danieles, Robert M. 1981-82-83-84 Daniels, William 1928-29-30. Dansel, Jonathan 2003. Dansel, Jonathan 2003. Dansel, Jonathan 2003. Danled, Kirk 1974-75-76 Darnell, Lawrence A. 1933 Darter, Don A. 1959. Davidson, Jamie 1975-77-78 Davis, Arrison 2011. Davis, Cornelius G. 1966-67-68. Davis, Shirley 1937-38 Davis, Shirley 1937-38 Davis, Suriell 2004-05 Dawis, Shirley 1937-38 Davis, Suriell 2004-05 Dawson, LeRoy M. 1946-47. Dayhoff, Harold J. 1924-25-27 Dean, Jimmy 1995-96 Deans, Kent 1984-85-86-87 DeArmond, Will 1899-1900 DeBitetto, George, L. 1954-55. DeBord, Jone W. 1938-39 DeLaHunt, Jone 1975-76 | QB |
| Cunningham, James 1972. Cunningham, Sol Whithey 1904-07 Curry, Brian 1985. Curry, Robert 1947. Cusic, W.D. 1912-13. D Dabney, Sean 1990-91, 1993 Dageforde, Greg L. 1982-83. Dahnke, Robert E. 1952-53-54 Daily, Kip 2012. Dalton, Lloyd H. 1931-32 Damiani, Richard 1951. Damon, David 1995. Danieley, Edward L. 1963-64-65 Daniels, Robert M. 1981-82-83-84 Daniels, William 1928-29-30. Daansel, Jonathan 2003. Darland, Kirk 1974-75-76 Dannell, Lawrence A. 1933 Darter, Don A. 1959. Davenport, Clinton 1977 Davenport, Clinton 1977 Davenport, Ramon 1989. Davidson, Jamie 1975-77-78 Davis, Arrison 2011. Davis, Cornelius G. 1966-67-68. Davis, Skrison 2011 Davis, Cornelius G. 1966-67-68. Davis, Skrison 2011 Davis, Cornelius G. 1966-67-68. Davis, Daniel 2002 Davis, Skrirely 1937-38 Davis, Surrell 2004-05 Dawson, LeRoy M. 1946-47 Dayhoff, Harold J. 1924-25-27 Deean, Jimmy 1995-96 Dean, Kent 1984-85-86-87 DeArmond, Will 1899-1900 DeBitetto, George, L. 1954-55. DeBrietol, DeW 1938-39 | QB |
| Cunningham, James 1972 Cunningham, Sol Whithey 1904-07 Curry, Brian 1985 Curry, Brian 1985 Curry, Robert 1947 Cusic, W.D. 1912-13 Dabney, Sean 1990-91, 1993 Dageforde, Greg L. 1982-83 Dahnke, Robert E. 1952-53-54 Daily, Kip 2012 Daiton, Lloyd H. 1931-32 Damiani, Richard 1951 Damon, David 1995 Damiele, Edward L. 1963-64-65 Daniels, Robert M. 1981-82-83-84 Daniels, William 1928-29-30 Dansel, Jonathan 2003 Darland, Kirk 1974-75-76 Darmell, Lawrence A. 1933 Darter, Don A. 1959 Davenport, Clinton 1977 Davenport, Ramon 1989 Davidson, Jamie 1975-77-78 Davis, Adrin 2011-12 Davis, Cornelius G. 1966-67-68 Davis, Carrelius G. 1966-67-68 Davis, Carrelius G. 1966-67-68 Davis, Daniel 2002 Davis, Shirley 1937-38 Davis, Surrell 2004-05 Davis, Carrelius G. 1966-67-87 Davin, Lawrence A. 1939 Davis, Carrelius G. 1966-67-68 Davis, Daniel 2002 Davis, Shirley 1937-38 Davis, Mill 1899-1900 DeBitetto, George, L. 1954-55 DeBord, Joe W. 1938-39 DeLelatunt, Ton 1975-76 Delatrue, Frank 2008, 2010 | QB |
| Cunningham, James 1972. Cunningham, Sol Whithey 1904-07 Curry, Ribar 1985. Curry, Robert 1947. Cusic, W.D. 1912-13. D Dabney, Sean 1990-91, 1993 Dageforde, Greg L. 1982-83. Dahnke, Robert E. 1952-53-54 Daily, Kip 2012. Datlon, Lloyd H. 1931-32 Damiani, Richard 1951. Damon, David 1995. Danieley, Edward L. 1963-64-65 Daniels, Robert M. 1981-82-83-84 Daniels, Robert M. 1981-82-83-84 Daniels, William 1928-29-30. Darand, Kirk 1974-75-76 Dansel, Jonathan 2003. Darland, Kirk 1974-75-76. Darnell, Lawrence A. 1933 Darter, Don A. 1959. Davenport, Clinton 1977 Davenport, Ramon 1989 Davidson, Jamie 1975-77-78 Davis, Adam 201-12 Davis, Arrison 2011 Davis, Cornelius G. 1966-67-68. Davis, Daniel 2002. Davis, Shirley 1937-38 Davis, Surrell 2004-05 Dawson, LeRoy M. 1946-47 Dayhoff, Harold J. 1924-25-27. Dean, Jimmy 1995-96 Dean, Kent 1984-85-86-87 DeArmond, Will 1899-1900 Debitetto, George, L. 1954-55. DeBord, Joe W. 1938-39 DeLaHunt, Tom 1975-76 Delarue, Frank 2008, 2010. Demby, Reggie 1985. | QB |
| Cunningham, James 1972. Cunningham, Sol Whithey 1904-07 Curry, Brian 1985. Curry, Robert 1947. Cusic, W.D. 1912-13. D Dabney, Sean 1990-91, 1993 Dageforde, Greg L. 1982-83. Dahnke, Robert E. 1952-53-54 Daily, Kip 2012. Dalton, Lloyd H. 1931-32 Damiani, Richard 1951. Damon, David 1995. Damieley, Edward L. 1963-64-65 Daniels, Robert M. 1981-82-83-84 Daniels, William 1928-29-30. Daniels, William 1928-29-30. Dansel, Jonathan 2003. Darland, Kirk 1974-75-76 Darnell, Lawrence A. 1933 Darter, Don A. 1959. Davidson, Jamie 1975-77-78 Davenport, Clinton 1977 Davenport, Ramon 1989 Davidson, Jamie 1975-77-78 Davis, Arrison 2011 Davis, Cornelius G. 1966-67-68. Davis, Dariell 2000 Davis, Shirley 1937-38 Davis, Surrell 2004-05 Dawson, LeRoy M. 1946-47 Dayhoff, Harold J. 1924-25-27 Dean, Kent 1984-85-86-87 DeAmnond, Will 1893-1900 DeBitetto, George, L. 1954-55. DeBord, Joew U 1938-39 DeLaHunt, Tom 1975-76 Delarue, Frank 2008, 2010 Demby, Reggie 1985. Denemark, Demetric 1996-97 | QB |
| Cunningham, James 1972. Cunningham, Sol Whithey 1904-07 Curry, Brian 1985. Curry, Brian 1985. Curry, Robert 1947. Cusic, W.D. 1912-13 Dabney, Sean 1990-91, 1993 Dageforde, Greg L. 1982-83. Dahnke, Robert E. 1952-53-54 Daily, Kip 2012. Dalton, Lloyd H. 1931-32 Damiani, Richard 1951. Damon, David 1995. Damieley, Edward L. 1963-64-65 Danieles, Robert M. 1981-82-83-84 Daniels, Robert M. 1981-82-83-84 Daniels, William 1928-29-30. Dansel, Jonathan 2003. Dansel, Jonathan 2003. Dansel, Jonathan 2003. Darland, Kirk 1974-75-76 Darnell, Lawrence A. 1933 Darter, Don A. 1959. Davidson, Jamie 1975-77-78 Davis, Arrison 2011. Davis, Cornelius G. 1966-67-68. Davis, Spaniel 2002. Davis, Shirley 1937-38 Davis, Suriell 2004-05 Dawson, LeRoy M. 1946-47. Dayhoff, Harold J. 1924-25-27 Dean, Jimmy 1995-96 Deans, Kent 1984-85-86-87 DeArmond, Will 1899-1900 DeBitetto, George, L. 1954-55. Delamue, Frank 2008, 2010 Demby, Reggie 1985. Denmark, Demetric 1996-97. Dennis, Davin 2002-03-04-05 | QB |
| Cunningham, James 1972. Cunningham, Sol Whithey 1904-07 Curry, Ribar 1985. Curry, Robert 1947. Cusic, W.D. 1912-13. D Dabney, Sean 1990-91, 1993 Dageforde, Greg L. 1982-83. Dahnke, Robert E. 1952-53-54 Daily, Kip 2012. Dalton, Lloyd H. 1931-32 Damiani, Richard 1951. Damon, David 1995. Danieley, Edward L. 1963-64-65 Daniels, Robert M. 1981-82-83-84 Daniels, Robert M. 1981-82-83-84 Daniels, Robert M. 1981-82-83-84 Daniels, Robert M. 1981-82-83-84 Daniels, Robert M. 1981-82-83-80 Daniels, Tomathan 2003. Darland, Kirk 1974-75-76 Dannell, Lawrence A. 1933 Darlard, Clinton 1977 Davenport, Ramon 1989 Davidson, Jamie 1975-77-78 Davis, Adam 2011-12 Davis, Carrelius G. 1966-67-68. Davis, Shrifey 1937-38 Davis, Surrell 2004-05 Davson, LeRoy M. 1946-47 Dayhoff, Harold J. 1924-25-27 Dean, Jimmy 1995-96 Dearn, Kent 1984-85-86-87 DeArmond, Will 1894-893 DelaHunt, Tom 1975-76 Delarue, Frank 2008, 2010 Demby, Reggie 1985. Denmark, Deventric 1996-97 Dennis, Davin 2002-03-04-05 Dern, H. L. 1899 | QB |
| Cunningham, James 1972. Cunningham, Sol Whithey 1904-07 Curry, Ribar 1985. Curry, Robert 1947. Cusic, W.D. 1912-13. D Dabney, Sean 1990-91, 1993 Dageforde, Greg L. 1982-83. Dahnke, Robert E. 1952-53-54 Daily, Kip 2012. Dalton, Lloyd H. 1931-32 Damiani, Richard 1951. Damon, David 1995. Danieley, Edward L. 1963-64-65 Daniels, Robert M. 1981-82-83-84 Daniels, Robert M. 1981-82-83-84 Daniels, Robert M. 1981-82-83-84 Daniels, Robert M. 1981-82-83-84 Daniels, Robert M. 1981-82-83-80 Daniels, Tomathan 2003. Darland, Kirk 1974-75-76 Dannell, Lawrence A. 1933 Darlard, Clinton 1977 Davenport, Ramon 1989 Davidson, Jamie 1975-77-78 Davis, Adam 2011-12 Davis, Carrelius G. 1966-67-68. Davis, Shrifey 1937-38 Davis, Surrell 2004-05 Davson, LeRoy M. 1946-47 Dayhoff, Harold J. 1924-25-27 Dean, Jimmy 1995-96 Dearn, Kent 1984-85-86-87 DeArmond, Will 1894-893 DelaHunt, Tom 1975-76 Delarue, Frank 2008, 2010 Demby, Reggie 1985. Denmark, Deventric 1996-97 Dennis, Davin 2002-03-04-05 Dern, H. L. 1899 | QB |
| Cunningham, James 1972. Cunningham, Sol Whithey 1904-07 Curry, Ribar 1985. Curry, Robert 1947. Cusic, W.D. 1912-13. D Dabney, Sean 1990-91, 1993 Dageforde, Greg L. 1982-83. Dahnke, Robert E. 1952-53-54 Daily, Kip 2012. Dalton, Lloyd H. 1931-32 Damiani, Richard 1951. Damon, David 1995. Danieley, Edward L. 1963-64-65 Daniels, Robert M. 1981-82-83-84 Daniels, William 1995. Daniels, Robert M. 1981-82-83-84 Daniels, William 1928-29-30. Darland, Kirk 1974-75-76. Dannel, Lawrence A. 1933 Darter, Don A. 1959. Davidson, Jamie 1975-77-78 Davenport, Clinton 1977 Davenport, Ramon 1989 Davidson, Jamie 1975-77-78 Davis, Adam 2011-12 Davis, Arrison 2011 Davis, Cornelius G. 1966-67-68. Davis, Daniel 2002 Davis, Shrifey 1937-38 Davis, Surrell 2004-05 Dawson, LeRoy M. 1946-47 Dayhoff, Harold J. 1924-25-27. Dean, Jimmy 1995-96 Dean, Kent 1984-85-86-87 DeArmond, Will 1894-1900 Debitetto, George, L. 1954-55. DeBord, Joe W. 1938-39 DeLaHunt, Tom 1975-76 Delarue, Frank 2008, 2010. Dennyk, Regig 1985. Denmark, Demetric 1996-97 Dennis, Davin 2002-03-04-05 Dern, H. L. 1899 Dettmer, Arlan W. 1956. | QB |
| Cunningham, James 1972. Cunningham, Sol Whithey 1904-07 Curry, Ribar 1985. Curry, Robert 1947. Cusic, W.D. 1912-13. D Dabney, Sean 1990-91, 1993 Dageforde, Greg L. 1982-83. Dahnke, Robert E. 1952-53-54 Daily, Kip 2012. Dalton, Lloyd H. 1931-32 Damiani, Richard 1951. Damon, David 1995. Danieley, Edward L. 1963-64-65 Daniels, Robert M. 1981-82-83-84 Daniels, Robert M. 1981-82-83-84 Daniels, Robert M. 1981-82-83-84 Daniels, Robert M. 1981-82-83-84 Daniels, Robert M. 1981-82-83-80 Daniels, Tomathan 2003. Darland, Kirk 1974-75-76 Dannell, Lawrence A. 1933 Darlard, Clinton 1977 Davenport, Ramon 1989 Davidson, Jamie 1975-77-78 Davis, Adam 2011-12 Davis, Carrelius G. 1966-67-68. Davis, Shrifey 1937-38 Davis, Surrell 2004-05 Davson, LeRoy M. 1946-47 Dayhoff, Harold J. 1924-25-27 Dean, Jimmy 1995-96 Dearn, Kent 1984-85-86-87 DeArmond, Will 1894-893 DelaHunt, Tom 1975-76 Delarue, Frank 2008, 2010 Demby, Reggie 1985. Denmark, Deventric 1996-97 Dennis, Davin 2002-03-04-05 Dern, H. L. 1899 | QB |

| Dickerson, Ronald L. 1968-69-70 | HR |
|-----------------------------------|-------|
| Dickerson, W.E. 1971 | |
| Dickey, Clifford Lynn 1968-69-70 | QR |
| Dickey, Darrell Ray 1979-80-81-82 | |
| Diehl, Ross 2006-07 | |
| Diles, Zach 2005-06 | |
| Dillon, Tom 1987-88 | TB |
| Dimel, Dana 1985-86 | |
| Dimmitt, H.A. 1928 | |
| Dirk, Duane 1976-77-79 | DT |
| Divilbiss, Dan 2000 | |
| Dodrill, J.M. 1915-16 | T |
| Doerr, Ryan 2009-10-11-12 | P |
| Dold, Logan 2008-09-10-11 | RB/DB |
| Doll, Raymond 1931-33 | B |
| Donaldson, Amos R. 1978-79-80-82 | G |
| Doolen, Arthur H. 1922-24 | RB |
| Dorsey, Floyd 1974-75-76-77 | 0L |
| Dotson, Lin 1996 | WR |
| Doty, Jon 2002-03-04 | T |
| Douglas, Ethan 2012 | 0L |
| Douglas, James M. 1925-26-27 | FB |
| Douglass, Robert 1936 | FB |
| Dowell, Russell T. 1960-61-62 | |
| Dowling, Laton 2011-12 | |
| Draper, Brent 2008 | |
| Draper, Terry M. 1968-69-70 | |
| Dresser, Henry D. 1913 | |
| Drew, John A. 1961 | |
| Drinkgern, Kaleb 2008, 2011 | |
| Drouillard, Jeff 1986 | |
| Drown, James 1944 | |
| Dubois, Norman P. 1969-70-71 | |
| Duckers, John W. 1969-70 | |
| Dudley, Bernard C. 1951-52-53-54 | |
| Dukelow, James D. 1968-69-70 | |
| Dulan, Antoine 1988-89 | |
| Duncan, James M. 1966-67 | |
| Duncan, Lawrence 1940-41-42 | |
| Duncan, Roosevelt 1976-77-78-79 | |
| Dunlap, C.E. 1926 | |
| Dunn, Marc 2001-02 | |
| Dunnigan, James 2001-02 | CB |
| Durant, Edwin Irwin 1899 | |
| Dusenbury, Douglas K. 1962-63-64 | |
| Duwe, Kent 1939-40-41 | |
| Dvorak, Rockey 1985-86 | I |
| E | |

| F |
|----------------------------------|
| Eagle, Ray 1994-95DT |
| Easterwood, Robert 1986-87-88 DB |
| |
| Eaton, Stephan L. 1971-72 |
| |
| Eby, Andy 1999-2000-01 |
| Echols, Quintin 2003-04-05-06 |
| Eckardt, Kenneth A. 1966-67-68NG |
| Edmonds, Scott 2003-04-05 |
| Edwards, Albert R. 1925-26-27E |
| Edwards, E.J. 1909 |
| Edwards, Jim B. 1934-35FB |
| Edwards, L.T. 1974-75TB |
| Edwards, Leon 1992-93-94RB |
| Edwards, Lewis Sidney 1899 |
| Ehret, Delbert 1948 |
| Ehrlick, Al 1926E |
| Ehrsam, A.W. 1897 |
| Eisenhauer, Terry 1983SS |
| Ekeler, Mike 1991-92-93-94LB |
| Elder, Darrell K. 1960-61-62E |
| Elder, Maurice L. 1934-35-36FB |
| Elder, Todd 1984-85-86WR |
| Elliot, George R. 1909-10E |
| Elliott, Earl 1944HB |
| Elliott, Larry A. 1954QB |
| Ellis, Donald J. 1961G |
| Ellis, Harlan 1943G |
| Ellis, Ray 1936-37E |
| Engelland, William 1941-42E |
| Enin-Okut, James 1987-88-89-90LB |
| Enlow, Charles R. 1916-17-19T |
| Enns, Karl C. 1925-26-27QB |
| Enns, Nicholas 1913-14FB |
| Epps, Frederick Wm. 1898 |
| Epps. Jack 1983-84-85 |
| Erickson, Oscar Jr. 1941-46 |
| Erickson, William 1942 |
| Erker, Andrew 2006-07-08DB |
| Errington, C. Hugh 1928-29 |
| Estes, Lloyd D. 1949 |
| Estes, Ross 0. 1945-48-49-50 |
| Eteuini, Malo 1978 |
| Eubanks, Willone E. 1972-73LB |
| Eurodina, Willolfe E. 1372-73 |

| Evans, H. 1904 | |
|-----------------------------|----|
| Evans, Jay Dale 1958-59-60 | HE |
| Evans, Jerome 1996-97 | D1 |
| Evans, Justin 2005 | QE |
| Evans, T. Marion 1927-28-29 | QE |
| Evans, Randall 2011-12 | DE |
| Evans, Robert 1977-78 | CE |
| Everley, Eric 1999-2000-02 | D1 |
| Evridge, Allan 2005 | |

| Evridge, Allan 2005QE |
|--|
| F |
| Faerber, Tom 1978-79LE |
| Faggins, DeMarcus 2000-01CE Fagler, Paul 1937-38 |
| Fair, Eugene 1939-40QE |
| Fairbank, Paul E. 1930-31 |
| Fairman, Charles 1938-40G |
| Fairman, H. 1917FE |
| Falk, Max C. 1958-59HE Fanning, Paul K. 1934-35-36DL |
| Fanning, Paul N. 1934-35-36OL |
| Faraimo, losefatu 1981-82TE |
| Farinella, Charles 1952 |
| Fatafehi, Mario 1999-2000DT |
| Faubion, Hiram Henry 1949-50-51HB |
| Faubion, J. William 1943-44HE Faubus, C.L. 1970 |
| Faulkner, Chad 1986-87-88-89 |
| Faunce, Troy 1985-86F |
| Faustin, Vlad 2006-07-08D1 |
| Feather, Elwin E. 1924-25-26FE |
| Felder, Antonio 2008-09-10LE Feldman, Joe 1988 |
| Felps, Clemens I. 1911-12 |
| Fergerson, Rick B. 1970-72WF |
| Ferguson, Clayton Jr. 1971-72DT |
| Ferguson, Thomas 2009-10-11-12DE |
| Fields, Roman 2012LE Figurs, Yamon 2004-05-06WR |
| File, Lee 2003 |
| Finan, T.J. 2005 |
| Finau, Alauna 2012DE |
| Finfrock, John R. 1960HE |
| Finley, John L. 1948 |
| Finney, BJ 2011-12OL Fiser, Doug 1984DE |
| Fiser, Lud 1929-30HB |
| Fisher, Parrish 2005RE |
| Fisher, William 1977-78SS |
| Fitzgerald, Jeffrey 2009DE |
| Fitzgerald, L.D. 1954E Fleck, Theodore 1925-26-27E |
| Fleming, Jack K. 1935-36HB |
| Fleming, Shawn 1988-89 |
| Flenthorpe, Don 1933-34-35DL |
| Fogle, DeShawn 1993-94-95-96LE Foketi, Manase 2010OL |
| Foote, Mitch 1980LE |
| Forbes, Blair C. 1933 |
| Forst, Dart 1994 |
| Fowler, George G. 1981-84-85D1 |
| Fox, Phil 1896 Frankenhoff, C.A. 1917 |
| Franks, 1899 |
| Franz, John E. 1922 |
| Frazee, Dennis 1974-75-76LE |
| Freeland, James R. 1933-34 |
| Freeman, A.H. 1927-28-29DL |
| Freeman, Gary L. 1972-73-74 |
| Freeman, Josh 2006-07-08QE Freeze, Colten 2008-09-10-11 |
| French, John R. 1958-59 |
| Frick, Forris 1944E |
| Friedrich, Alan 1987-88-89TE |
| Frieson, Michael 2006OL |
| Frigon, Blake 1995-96 |
| Fulhage, D.J. 2008-09F Fulhage, Scott A. 1981-82-83-84F |
| Fulner, Brad 1985D1 |
| Furey, James A. 1953-54-55C |
| r |
| G ale, J. Darren 1980-81-82SS |
| Gallagher, Cliff 1918-19HE |
| Gallagher, William J. 1958-59-61FE |
| Gallon, Eric 1989-91-92RE |
| Gangwish, Matt 1996-97FB |
| Gantz, Gabe 2008TE |
| Garber, Matt 1990-91-92QE Garner, Laird 1990-91WR |
| Garcia, James 1995-96-97-98F |
| |
| Garrett, David 2009-10-11DB |
| Garrett, David 2009-10-11DE Garst, Kyle 1992LE |

| Garver, Matt 1986-87T |
|---|
| Garvin, Byron 2004-05-06-07DB |
| Gaskins, Greg 2005-06-07LB |
| Gaskins, Percell 1993-94-95LB |
| Gatz, Ike F. 1917-18-19-20T |
| Gehlbach, Walter R. 1948-49-50 |
| Gentry, Austin P. 1951-52-53 |
| George, Chester A. 1936 |
| Gerla, Rick 2002P |
| Gibson, Oscar J. 1968-69-70LB |
| Gill, Howard Eugene 1948-50HB |
| Gilles, Fred N. 1899-1900 |
| Gingery, Howard L. 1916-19 |
| Gingery, J.B. 1907-08-09T |
| Ginther, Jim 1978-79K |
| Givens, Hoyt 1950HB |
| Glatz, Gary F. 1970-71-72DT |
| Glaze, Raymond C. 1955-56-57FB |
| Gleue, David 1990-91T |
| Godfrey, Gary L. 1968LB Godinet, Randall 1985E |
| Goerger, John M. 1970-71-72WR |
| Goerke, D.A. 1920FB |
| Goff, John H. 1948-49-50 |
| Goforth, John 1944E |
| Goldner, Dan 1986-87DT |
| Gonzalez, Daniel 2006-07WR |
| Gonzalez, Tony 1990-91LB |
| Goode, Rob 1985-86-87-88NG |
| Gooden, Eric 1998RB |
| Goodnow, Mike 1999K |
| Goodpasture, Donald T. 1959-61-62OL Goolsby, Brian 1995-96-97-98FB |
| Gordon, Joe 1993-94-95-96CB |
| Gordon, Ira C. 1968-69 |
| Gosch, Neil 1999-2000-01 |
| Gowdy, Kenneth K. 1951-52-53 |
| |
| Gowing, Tommy L. 1955 Goyne, Richard M. 1965-66-67NG |
| Gragg, Dennis L. 1973-74LB |
| Graham, Ralph M. 1931-32-33FB |
| Gramatica, Martin 1994-95-97-98K |
| Graves, Roy R. 1906 |
| Gray, Rickey E. 1973-74-75DT |
| Gray, Ty 1988FB |
| Grechus, James W. 1963-64-65HB Green, Charlie 1976-77-78WR |
| |
| Green, Mack 1977-78TB Green, Mont 1904 |
| Green, Rogerick 1988-89-90-91 |
| Greene, Kelly 1991-92-93-94 |
| Greenwood, Ross 1993-94-95-96 |
| Gregory, Grant 2009QB |
| Greve, William B. 1965-66-67DE |
| Griffing, O. Dean 1933-34 |
| Griffith, Ekwensi 1989-90-91-92DT |
| Griffith, Tony 2005DB |
| Grimes, James Theodore 1945-47FB |
| Grogan, Steven J. 1972-73-74 |
| Grosdidier, Jarrett 1994-95-96-97TE |
| Grosse, Ben E. 1956-57-58HB |
| Grush, Doug 1990-91T Guice, Gracen 1975SS |
| Guidry, Raphael 2008-09-10-11DL |
| Gump, Robert H. 1930 |
| Gwinn, Francis 1942RB |
| , |
| H |

| , | |
|------------------------------|----|
| H | |
| Hagg, Chris 1975-76 | |
| Haas, Harvey W. 1944-45 | |
| Habiger, Frank J. 1898 | |
| Hackl, Frank 1913 | |
| Hackney, Elmer 1937-38-39 | FI |
| Hackney, Gerald E. 1948-49 | FI |
| Hackney, Troy 1996-97-98 | WI |
| Hafferty, John J. 2004-05-06 | |
| Hafferty, John 1976-77-78 | |
| Hageman, 1901 | |
| Haggman, E.A. 1905-06 | (|
| Hahn, Isaac 1911 | |
| Hahn, Ray 1918-20-21-22 | (|
| Hall, Joe 1999-2001 | RI |
| Hall, Olu 2008 | Ll |
| Hall, Pat 1983-84-85 | F |
| Halliburton, Willie 1986-87 | DI |
| Hamel, David 2003 | |
| Hamler, R.E. 1926-27 | |
| Hamlin, Howard E. 1942-45 | |
| Hamlin, Kenneth 1939-40 | |
| Hamm, Lucas 2010 | FI |
| Hammond, A.L. 1909-10 | |
| Hammond, Lee 1926-27 | Hl |
| | |



| Hancock, John 1939-41 Handy, Caleb 2005-06 | |
|--|-------------------|
| | |
| | |
| Hanks, Steve 1993-94-95 | |
| Hanley, Brien 1997-98 | |
| Hanley, Jay 2011 | |
| Hannah, Paul 1938-39 | |
| Hanney, Paul W. 1967-68-69 | |
| Hanson, Homer P. 1931-32-33 | |
| Hanson, Tim 1986-87 | |
| Hanson, Zach 2009-10-11 | |
| Harbert, Darrell 1991-92-93-94 | |
| Hardin, Russell 1944-45 | |
| Harding, Andrew L. 1981-83-84-85 | |
| Hardwick, Conrad E. 1960-61-62 | |
| Hardy, Eric 1994 | |
| Haresnape, David 1990 | |
| Harms, Hustin 2004 | |
| Harold, Brandon 2008, 2010 | |
| Harper, Chris 2010-11-12 | |
| Harper, Erick 1986-87-88-89 | |
| Harris, Richard 1945 | |
| Harrison, John 1935-36 | |
| Harrison, Russell 1968-69-70 | |
| Harrison, Stephen 2009-10 | DB |
| Harsh, Glen 1930-31 | |
| Harshberger, Gary 1985-86 | TE |
| Harter, Bernard C. 1922-23-24 | QB |
| Harter, Kenneth W. 1932-33 | |
| Hartman, Tysyn 2008-09-10-11 | |
| Hartshorn, Larry L. 1951-52-53-54 | |
| Hartwig, Charles 1911 | |
| Hartwig, Fred 1913-14-15 | |
| Harvey, Max 1944 | |
| Harvey, Robert 1943 | |
| Harwood, Nathan D. 1915-16-17 | НВ |
| Haskard, Richard E. 1925 | RB |
| Hasler, Harry 1930-31-32 | |
| Hatcher, Joe 1975 | QB |
| Haun, Harold L. 1960 | |
| Haury, Earl 1943-44 | |
| Hausman, Casey 2005 | |
| Havick, Jake 1997-98 | |
| Havley, Chester 1924 | |
| Hawthorne, Henry E. 1969-70 | WR |
| Hayes, Edward M. 1937 | |
| Hayes, Jerry L. 1955-56 | НВ |
| Haymaker, H.H. 1913-14 | QB |
| Haynes, 1912 | |
| Hays, Barney A. 1934-35-36 | |
| Haywood, R. 1909 | |
| Heath, Clarence "Huck" 1941-2/46-7 | |
| Heath, Richard M. 1969-70-71 | |
| Heaton, Carl 1937 | |
| Hedberg, Axel 1974 | |
| Hedges, Donald E. 1954 | |
| | |
| Heinrichs, M.A. 1906-08-09 | C |
| Heinrichs, M.A. 1906-08-09 Heinz, Gary J. 1960-61-62 | QB/HB |
| Heinrichs, M.A. 1906-08-09 Heinz, Gary J. 1960-61-62 Heit, Marcus 2011 | QB/HB LS |
| Heinrichs, M.A. 1906-08-09 Heinz, Gary J. 1960-61-62 Heit, Marcus 2011 Helm, Adam 1998-99 | QB/HB LS QB |
| Heinrichs, M.A. 1906-08-09 Heinz, Gary J. 1960-61-62 Heit, Marcus 2011. Helm, Adam 1998-99 Hemmerling, Dwight F. 1968 | QB/HB LS QB |
| Heinrichs, M.A. 1906-08-09 Heinz, Gary J. 1960-61-62 Heit, Marcus 2011. Helm, Adam 1998-99 Hemmerling, Dwight F. 1968 Hemphill, Matt 1991-92-93-94 | |
| Heinrichs, M.A. 1906-08-09 Heinz, Gary J. 1960-61-62 Heit, Marcus 2011 Helm, Adam 1998-99 Hemmerling, Dwight F. 1968 Hemphill, Milliam 1935-36 | |
| Heinrichs, M.A. 1906-08-09 Heinz, Gary J. 1960-61-62 Heit, Marcus 2011. Helm, Adam 1998-99 Hemmerling, Dwight F. 1968 Hemphill, Matt 1991-92-93-94 Hemphill, Milliam 1935-36 Henderson, Shelby 1974-75 | |
| Heinrichs, M.A. 1906-08-09 Heinz, Gary J. 1960-61-62 Heit, Marcus 2011 Helm, Adam 1998-99 Hemmerling, Dwight F. 1968 Hemphill, Matt 1991-92-93-94 Hemphill, William 1935-36 Henderson, Shelby 1974-75 Hennesy, Matt 1989 | |
| Heinrichs, M.A. 1906-08-09 Heinz, Gary J. 1960-61-62 Heit, Marcus 2011. Helm, Adam 1998-99 Hemmerling, Dwight F. 1968 Hemphill, Matt 1991-92-93-94 Hemphill, William 1935-36 Henderson, Shelby 1974-75 Hennesy, Matt 1989 Hennicks, Jordan 2006 | |
| Heinrichs, M.A. 1906-08-09 Heinz, Gary J. 1960-61-62 Heit, Marcus 2011. Helm, Adam 1998-99 Hemmerling, Dwight F. 1968 Hemphill, Matt 1991-92-93-94 Hemphill, William 1935-36 Henderson, Shelby 1974-75 Henness, Matt 1989 Henricks, Jordan 2006 Henrikson, Wendell 1976-77 | C |
| Heinrichs, M.A. 1906-08-09 Heinz, Gary J. 1960-61-62 Heit, Marcus 2011 Helm, Adam 1998-99 Hemmerling, Dwight F. 1968 Hemphill, William 1935-36 Henderson, Shelby 1974-75 Hennesy, Matt 1989 Henricks, Jordan 2006 Henrikson, Wendell 1976-77 Henny, Maurice 1986-87-88-89 | |
| Heinrichs, M.A. 1906-08-09 Heinz, Gary J. 1960-61-62 Heit, Marcus 2011 Helm, Adam 1998-99 Hemmerling, Dwight F. 1968 Hemphill, William 1935-36 Henderson, Shelby 1974-75 Hennesy, Matt 1989 Henricks, Jordan 2006 Henrikson, Wendell 1976-77 Henry, Maurice 1986-87-88-89 Herds, Jyreses 1986-87-88-89 | |
| Heinrichs, M.A. 1906-08-09 Heinz, Gary J. 1960-61-62 Heit, Marcus 2011. Helm, Adam 1998-99 Hemmerling, Dwight F. 1968 Hemphill, Matt 1991-92-93-94 Hemphill, William 1933-36 Henderson, Shelby 1974-75 Hennesy, Matt 1989 Henricks, Jordan 2006 Henrikson, Wendell 1976-77 Henry, Maurice 1986-87-88-89 Herds, Tyreese 1986-87-88-89 Hernandez, David C. 1971-73-74 | |
| Heinrichs, M.A. 1906-08-09 Heinz, Gary J. 1960-61-62 Heit, Marcus 2011 Helm, Adam 1998-99 Hemmerling, Dwight F. 1968 Hemphill, Milliam 1935-36 Henderson, Shelby 1974-75 Henness, Matt 1989 Henricks, Jordan 2006 Henrikson, Wendell 1976-77 Henry, Maurice 1986-87-88-89 Herds, Tyreese 1986-87-88-89 Herds, Drado C. 1971-73-74 Hernandez, David C. 1971-73-74 Hernandez, Trank 1988-89-09-91 | |
| Heinrichs, M.A. 1906-08-09 Heinz, Gary J. 1960-61-62 Heit, Marcus 2011. Helm, Adam 1998-99 Hemmerling, Dwight F. 1968 Hemphill, William 1935-36 Henderson, Shelby 1974-75 Hennesy, Matt 1989 Henricks, Jordan 2006 Henrikson, Wendell 1976-77 Henry, Maurice 1986-87-88-89 Herds, Tyreese 1986-87-88-89 Hernandez, David C. 1971-73-74 Hernandez, Frank 1988-89-90-91 Herndon, Courtney 2006-07-88-99 | |
| Heinrichs, M.A. 1906-08-09 Heinz, Gary J. 1960-61-62 Heit, Marcus 2011. Helm, Adam 1998-99 Hemmerling, Dwight F. 1968 Hemphill, William 1935-36 Hemphill, William 1935-36 Henderson, Shelby 1974-75 Hennesy, Matt 1989 Henricks, Jordan 2006 Henrikson, Wendell 1976-77 Henry, Maurice 1986-87-88-89 Herdor, Tyreese 1986-87-88-89 Hernandez, David C. 1971-73-74 Herrnandez, Tank 1988-89-90-91 Herrick, Eric 1989 | |
| Heinrichs, M.A. 1906-08-09 Heinz, Gary J. 1960-61-62 Heit, Marcus 2011. Helm, Adam 1998-99 Hemmerling, Dwight F. 1968 Hemphill, Matt 1991-92-93-94 Hemphill, William 1935-36 Henderson, Shelby 1974-75 Henness, Matt 1989 Henricks, Jordan 2006 Henrikson, Wendell 1976-77 Henry, Maurice 1986-87-88-89 Herrandez, David C. 1971-73-74 Herrandez, Prank 1988-89-90-91 Herrick, Eric 1989 Herrick, Eric 1989 Herron, Mack W. 1968-69 | |
| Heinrichs, M.A. 1906-08-09 Heinz, Gary J. 1960-61-62 Heit, Marcus 2011 Helm, Adam 1998-99 Hemmerling, Dwight F. 1968 Hemphill, Milliam 1935-36 Henderson, Shelby 1974-75 Hennesy, Matt 1989 Henricks, Jordan 2006 Henrikson, Wendell 1976-77 Henry, Maurice 1986-87-88-89 Herds, Tyreese 1986-87-88-89 Herds, Tyreese 1986-87-88-89 Herds, Carlotto, C. 1971-73-74 Hernandez, Tarak 1988-89-90-91 Herndon, Courtney 2006-07-08-09 Herrick, Eric 1989 Herton, Mack W. 1988-69 Herton, Mack W. 1988-69 Herton, Mack W. 1988-69 Herton, Mack W. 1988-69 | |
| Heinrichs, M.A. 1906-08-09 Heinz, Gary J. 1960-61-62 Heit, Marcus 2011. Helm, Adam 1998-99 Hemmerling, Dwight F. 1968 Hemphill, William 1935-36 Hemphill, William 1935-36 Henderson, Shelby 1974-75 Hennesy, Matt 1989 Henriks, Jordan 2006 Henrikson, Wendell 1976-77 Henry, Maurice 1986-87-88-89 Herda, Tyreese 1986-87-88-89 Herdandez, David C. 1971-73-74 Hernandez, Frank 1988-89-90-91 Hermon, Courtney 2006-07-08-09 Herrick, Eric 1989 Hertron, Mack W. 1968-69 Hertzog, Brian 2008-09-10-11 Hess, Chris 1995-96-97 | |
| Heinrichs, M.A. 1906-08-09 Heinz, Gary J. 1960-61-62 Heit, Marcus 2011. Helm, Adam 1998-99 Hemmerling, Dwight F. 1968 Hemphill, William 1935-36 Hemphill, William 1935-36 Henderson, Shelby 1974-75 Hennesy, Matt 1989 Henricks, Jordan 2006 Henrikson, Wendell 1976-77 Henry, Maurice 1986-87-88-89 Herdon, Courtney 2006-07-08-09 Herrick, Eric 1989 Herron, Mack W. 1988-69 Herron, Mack W. 1988-69 Herton, Courtney 2006-07-08-09 Herrick, Eric 1989 Herron, Mack W. 1988-69 Herton, Eric 1989-10-11 Hess, Chris 1995-96-97 Heter, Richard 1979 | |
| Heinrichs, M.A. 1906-08-09 Heinz, Gary J. 1960-61-62 Heit, Marcus 2011 Helm, Adam 1998-99 Hemmerling, Dwight F. 1968 Hemphill, Matt 1991-92-93-94 Hemphill, Milliam 1935-36 Henderson, Shelby 1974-75 Henness, Matt 1989 Henricks, Jordan 2006 Henrikson, Wendell 1976-77 Henry, Maurice 1986-87-88-89 Herds, Tyreese 1986-87-88-89 Herds, Tyreese 1986-87-88-89 Herds, Captill C. 1971-73-74 Hernandez, David C. 1971-73-74 Hernandez, Frank 1988-89-90-91 Herndon, Courtney 2006-07-08-09 Hertzog, Brian 2008-09-10-11 Hess, Chris 1995-96-97 Heter, Richard 1979 Heun, Scott 1994-95 | |
| Heinrichs, M.A. 1906-08-09 Heinz, Gary J. 1960-61-62 Heit, Marcus 2011. Helm, Adam 1998-99 Hemmerling, Dwight F. 1968 Hemphill, Milliam 1935-36 Henderson, Shelby 1974-75 Hennesy, Matt 1989 Henricks, Jordan 2006 Henricks, Jordan 2006 Henricks, Jordan 2006 Henrikson, Wendell 1976-77 Henry, Maurice 1986-87-88-89 Herds, Tyreese 1986-87-88-89 Herds, Tyreese 1986-87-88-89 Herds, Trens 1988-89-90-91 Hernandez, Tarak 1988-89-90-91 Herron, Mack W. 1968-69 Hertzog, Brân 2008-09-10-11 Hess, Chris 1995-96-97 Heter, Richard 1979 Heten, Scott 1994-95 Hickman, Bryan 2001-02-03 | |
| Heinrichs, M.A. 1906-08-09 Heinz, Gary J. 1960-61-62 Heit, Marcus 2011. Helm, Adam 1998-99 Hemmerling, Dwight F. 1968 Hemphill, William 1935-36 Hemphill, William 1935-36 Henderson, Shelby 1974-75 Hennesy, Matt 1989 Henricks, Jordan 2006 Henrikson, Wendell 1976-77 Henry, Maurice 1986-87-88-89 Herds, Tyreese 1986-87-88-89 Herdandez, David C. 1971-73-74 Hernandez, Frank 1988-89-90-91 Hermon, Courtney 2006-07-08-09 Herrick, Eric 1989 Herron, Mack W. 1968-69 Hertzog, Brian 2008-09-10-11 Hess, Chris 1995-96-97 Heter, Richard 1979 Heun, Scott 1994-95 Hickman, Bryan 2001-02-03 Hickson, Eric 1994-95-97-98 | |
| Heinrichs, M.A. 1906-08-09 Heinz, Gary J. 1960-61-62 Heit, Marcus 2011. Helm, Adam 1998-99 Hemmerling, Dwight F. 1968 Hemphill, Matt 1991-92-93-94 Hemphill, William 1935-36 Henderson, Shelby 1974-75 Henness, Matt 1989 Hernicks, Jordan 2006 Henrikson, Wendell 1976-77 Henry, Maurica 1986-87-88-89 Herds, Tyreese 1986-87-88-89 Herds, Tyreese 1986-87-88-89 Herrandez, Parak 1988-89-90-91 Hernick, Lorden, Courtney 2006-07-08-09 Herrick, Eric 1989 Herron, Mack W. 1968-69 Hertze, Brian 2008-09-10-11 Heess, Chris 1995-99-7 Heter, Richard 1979 Heun, Scott 1994-95 Hickson, Fric 1994-95-97-8 Hickson, Fric 1994-95-97-8 Hickson, Fric 1994-95-97-8 Hickson, Fric 1994-95-97-98 Hickson, Fric 1994-95-97-98 Hickson, Fric 1994-95-97-98 | |
| Heinrichs, M.A. 1906-08-09 Heinz, Gary J. 1960-61-62 Heit, Marcus 2011 Helm, Adam 1998-99 Hemmerling, Dwight F. 1968 Hemphill, Milliam 1935-36 Henderson, Shelby 1974-75 Hennesy, Matt 1989 Henricks, Jordan 2006 Henrikson, Wendell 1976-77 Henry, Maurice 1986-87-88-89 Herds, Tyreese 1986-87-88-89 Herds, Tyreese 1986-87-88-89 Herds, Tyreese 1986-87-88-89 Herds, Carlotte, C. 1971-73-74 Hernandez, Tarak 1988-89-90-91 Herron, Mack W. 1988-69 Herton, Gourtney 2006-07-08-09 Herrick, Eric 1989 Herton, Mack W. 1988-69 Hertog, Brian 2008-09-10-11 Hess, Chris 1995-96-97 Heter, Richard 1979 Heun, Scott 1994-95 Hickman, Bryan 2001-02-03 Hickson, Eric 1994-95-9-98 Hiebert, Weston 2012 Hilburn, Adrian 2009-10 | |
| Heinrichs, M.A. 1906-08-09 Heinz, Gary J. 1960-61-62 Heit, Marcus 2011. Helm, Adam 1998-99 Hemmerling, Dwight F. 1968 Hemphill, William 1935-36 Henderson, Shelby 1974-75 Hennesy, Matt 1989 Henricks, Jordan 2006 Henrikson, Wendell 1976-77 Henry, Maurice 1986-87-88-89 Herds, Tyreese 1986-87-88-89 Herds, Tyreese 1986-87-88-89 Herds, Tyreese 1986-87-88-89 Herds, Treese 1988-89-0-91 Hernon, Mack W. 1968-69 Hertog, Brian 2008-09-10-11 Hess, Chris 1995-96-97 Heter, Richard 1979 Heter, Kichard 1979 Heter, Scott 1994-95 Hickman, Bryan 2001-02-03 Hickson, Fric 1994-95-97-98 Hilburn, Adrian 2009-10 Hilgendorf, Harold Lyster 1945 | |
| Heinrichs, M.A. 1906-08-09 Heinz, Gary J. 1960-61-62 Heit, Marcus 2011. Helm, Adam 1998-99 Hemmerling, Dwight F. 1968 Hemphill, William 1935-36 Hemphill, William 1935-36 Henderson, Shelby 1974-75 Hennesy, Matt 1989 Henriks, Jordan 2006 Henrikson, Wendell 1976-77 Henry, Maurice 1986-87-88-89 Herdot, Tyreese 1986-87-88-89 Herdot, Tyreese 1986-87-88-89 Hermandez, David C. 1971-73-74 Hernandez, Frank 1988-89-90-91 Hermon, Courtney 2006-07-08-09 Herrick, Eric 1989. Herron, Mack W. 1968-69 Hertzog, Brian 2008-09-10-11 Hess, Chris 1995-96-97 Heter, Richard 1979 Heun, Scott 1994-95-97-98 Hiebert, Weston 2012. Hilburn, Adrian 2009-10 Hillburn, Adrian 2009-10 Hill, Rusty 1981 | |
| Heinrichs, M.A. 1906-08-09 Heinz, Gary J. 1960-61-62 Heit, Marcus 2011 Helm, Adam 1998-99 Hemmerling, Dwight F. 1968 Hemphill, Matt 1991-92-93-94 Hemphill, William 1933-36 Henderson, Shelby 1974-75 Henness, Matt 1989 Henricks, Jordan 2006 Henrikson, Wendell 1976-77 Henry, Maurice 1986-87-88-89 Herds, Tyreese 1986-87-88-89 Herds, Tyreese 1986-87-88-89 Herds, Tyreese 1986-87-88-89 Herds, Eric 1989 Hernandez, David C. 1971-73-74 Hernandez, Frank 1988-89-90-91 Herndon, Courtney 2006-07-08-09 Herrick, Eric 1989 Herron, Mack W. 1968-69 Hertzog, Brian 2008-09-10-11 Hess, Chris 1995-96-97 Heter, Richard 1979 Heun, Scott 1994-95 Hickson, Eric 1994-95-97-98 Hickson, Eric 1994-95-97-98 Hickson, Eric 1994-95-97-98 Hillebert, Weston 2012 Hilburn, Adrian 2009-10 Hilgendorf, Harold Lyster 1945 Hill, Rust 1981 Hill, Rust 1981 Hill, Rust 1981 | |
| Heinrichs, M.A. 1906-08-09 Heinz, Gary J. 1960-61-62 Heit, Marcus 2011 Helm, Adam 1998-99 Hemmerling, Dwight F. 1968 Hemphill, Milliam 1935-36 Henderson, Shelby 1974-75 Hennesy, Matt 1989 Henricks, Jordan 2006 Henrikson, Wendell 1976-77 Henry, Maurice 1986-87-88-89 Herds, Tyreese 1986-87-88-89 Herds, Tyreese 1986-87-88-89 Herds, Tyreese 1986-87-88-89 Herds, Carlotte, Carlot | |
| Heinrichs, M.A. 1906-08-09 Heinz, Gary J. 1960-61-62 Heit, Marcus 2011. Helm, Adam 1998-99 Hemmerling, Dwight F. 1968 Hemphill, William 1935-36 Hemphill, William 1935-36 Henderson, Shelby 1974-75 Hennesy, Matt 1989 Henricks, Jordan 2006 Henrikson, Wendell 1976-77 Henry, Maurice 1986-87-88-89 Herds, Tyreese 1986-87-88-89 Herds, Tyreese 1986-87-88-89 Herds, Tyreese 1986-87-88-90-91 Hernon, Courtney 2006-07-08-09 Herrick, Eric 1989 Herton, Mack W. 1968-69 Hertos, Brian 2008-09-10-11 Hess, Chris 1995-96-97 Heter, Richard 1979 Heter, Kichard 1979 Heter, Kichard 1979 Heter, Kichard 1979 Heter, Mack W. 1968-99-10-11 Hess, Chris 1994-95-97-98 Hickern, Weston 2012 Hilliburn, Adrian 2001-02-03 Hilliburn, Adrian 2009-10 Hilligendorf, Harold Lyster 1945 Hill, Rusty 1981 Hill, Thun 1896-97 Hill, Thomas 2001-02-03 Hillilard, Don 1990 | |
| Heinrichs, M.A. 1906-08-09 Heinz, Gary J. 1960-61-62 Heit, Marcus 2011 Helm, Adam 1998-99 Hemmerling, Dwight F. 1968 Hemphill, Matt 1991-92-93-94 Hemphill, Milliam 1935-36 Henderson, Shelby 1974-75 Henness, Matt 1989 Hernicks, Jordan 2006 Henrikson, Wendell 1976-77 Henry, Maurica 1986-87-88-89 Herrandez, Parak 1988-89-98-99 Herrandez, Parak 1988-89-90-91 Herrick, Eric 1989 Herrandez, Frank 1988-89-90-91 Herrick, Eric 1989 Herron, Mack W. 1968-69 Hertze, Brian 2008-09-10-11 Heess, Chris 1995-97 Hete, Richard 1979 Heun, Scott 1994-95 Hickson, Eric 1994-95-97 Hickenn, Bryan 2001-02-03 Hilliard, Robert G. 1951-54 Hill, T.N. 1896-97 Hill, Thomas 2001-02-03 Hilliard, Don 1990 Hilliard, Bobet G. 1953-54 | |
| Heinrichs, M.A. 1906-08-09 Heinz, Gary J. 1960-61-62 Heit, Marcus 2011 Helm, Adam 1998-99 Hemmerling, Dwight F. 1968 Hemphill, Milliam 1935-36 Henderson, Shelby 1974-75 Hennesy, Matt 1989 Henricks, Jordan 2006 Henrikson, Wendell 1976-77 Henry, Maurice 1986-87-88-89 Herds, Tyreese 1986-87-88-89 Herds, Tyreese 1986-87-88-89 Herds, Tyreese 1986-87-88-89 Herds, Carlotton, Courtney 2006-07-08-09 Herrick, Eric 1989 Herds, Chris 1995-96-97 Heter, Richard 1979 Heun, Scott 1994-95 Hickson, Fric 1994-95-97-98 Hickson, Fric 1994-95-97-98 Hickson, Fric 1994-95-97-98 Hilliard, Marian 2009-10 Hilgendorf, Harold Lyster 1945 Hill, Th. 1896-97 Hill, Th. 1896-97 Hill, Thomas 2001-02-03 Hilliard, Don 1990 Hilliard, Robert G. 1953-54 | |
| Heinrichs, M.A. 1906-08-09 Heinz, Gary J. 1960-61-62 Heit, Marcus 2011 Helm, Adam 1998-99 Hemmerling, Dwight F. 1968 Hemphill, Milliam 1935-36 Henderson, Shelby 1974-75 Hennesy, Matt 1989 Henricks, Jordan 2006 Henrikson, Wendell 1976-77 Henry, Maurice 1986-87-88-89 Herds, Tyreese 1986-87-88-89 Herds, Chris 1988-89-0-91 Herron, Mack W. 1988-69 Hertze, Brian 2008-10-11 Hess, Chris 1995-96-97 Heter, Richard 1979 Heter, Richard 1979 Heter, Richard 1979 Heter, Weston 2012 Hilburn, Adrian 2009-10 Hilgendorf, Harold Lyster 1945 Hill, T.N. 1896-97 Hill, Thomas 2001-02-03 Hilliard, Don 1990 Hilliard, Robert G. 1953-54 Hills, Seepse W. 1917-18-19 Hitch, Ken 1977-78-79 | |
| Heinrichs, M.A. 1906-08-09 Heinz, Gary J. 1960-61-62 Heit, Marcus 2011. Helm, Adam 1998-99 Hemmerling, Dwight F. 1968 Hemphill, William 1935-36 Hemphill, William 1935-36 Henderson, Shelby 1974-75 Hennesy, Matt 1989 Henricks, Jordan 2006 Henrikson, Wendell 1976-77. Henry, Maurice 1986-87-88-89 Herdrad, Tyreese 1986-87-88-89 Herdradez, Pavid C. 1971-73-74 Herrandez, Frank 1988-89-09-1 Herrandez, Frank 1988-89-09-1 Herrandon, Courtney 2006-07-08-09 Herrick, Eric 1989. Herron, Mack W. 1968-69 Hertzog, Brian 2008-09-10-11 Hess, Chris 1995-96-97 Heter, Richard 1979 Heter, Kichard 1979 Heter, Kichard 1979 Heter, Mary 1968-69 Hill, Thun 1978-79-89 Hilburn, Adrian 2001-02-03 Hickson, Eric 1994-95-97-98 Hill, Thomas 2001-02-03 Hilliurn, Adrian 2009-10 Hilligendorf, Harold Lyster 1945 Hill, Thomas 2001-02-03 Hillill, Rusty 1981 Hill, Thomas 2001-02-03 Hillillard, Don 1990 Hilliard, Robert G. 1953-54 Hitch, Ken 1977-78-79 Hitch, Ken 1977-78-79 | |
| Heinrichs, M.A. 1906-08-09 Heinz, Gary J. 1960-61-62 Heit, Marcus 2011 Helm, Adam 1998-99 Hemmerling, Dwight F. 1968 Hemphill, William 1938-36 Henderson, Shelby 1974-75 Henness, Matt 1989 Hernicks, Jordan 2006 Henrikson, Wendell 1976-77 Henry, Maurice 1986-87-88-89 Herds, Iyreese 1986-87-88-89 Herds, Tyreese 1986-87-88-89 Herds, David C. 1971-73-74 Hernandez, Frank 1988-89-90-91 Herndon, Courtney 2006-07-08-09 Herrick, Eric 1989 Herron, Mack W. 1968-69 Hertzog, Brian 2008-09-10-11 Hess, Chris 1995-97 Heler, Richard 1979 Heun, Scott 1994-95-97 Heler, Richard 1979 Heun, Scott 1994-95-97-98 Hickman, Bryan 2001-02-03 Hilliard, Robert G. 1985-97 Hell, Thomas 2001-02-03 Hill, Rusty 1931 Hill, Rusty 1935-54 Hinds, George W. 1917-18-19 Hitch, Don 1990 Hilliard, Robert G. 1953-54 Hite, Don 1946 Hisson, R.W. 1918-19 | |
| Heinrichs, M.A. 1906-08-09 Heinz, Gary J. 1960-61-62 Heit, Marcus 2011. Helm, Adam 1998-99 Hemmerling, Dwight F. 1968 Hemphill, William 1935-36 Hemphill, William 1935-36 Henderson, Shelby 1974-75 Hennesy, Matt 1989 Henricks, Jordan 2006 Henrikson, Wendell 1976-77. Henry, Maurice 1986-87-88-89 Herdrad, Tyreese 1986-87-88-89 Herdradez, Pavid C. 1971-73-74 Herrandez, Frank 1988-89-09-1 Herrandez, Frank 1988-89-09-1 Herrandon, Courtney 2006-07-08-09 Herrick, Eric 1989. Herron, Mack W. 1968-69 Hertzog, Brian 2008-09-10-11 Hess, Chris 1995-96-97 Heter, Richard 1979 Heter, Kichard 1979 Heter, Kichard 1979 Heter, Mary 1968-69 Hill, Thun 1978-79-89 Hilburn, Adrian 2001-02-03 Hickson, Eric 1994-95-97-98 Hill, Thomas 2001-02-03 Hilliurn, Adrian 2009-10 Hilligendorf, Harold Lyster 1945 Hill, Thomas 2001-02-03 Hillill, Rusty 1981 Hill, Thomas 2001-02-03 Hillillard, Don 1990 Hilliard, Robert G. 1953-54 Hitch, Ken 1977-78-79 Hitch, Ken 1977-78-79 | |

| Hocutt, Kirby 1991-92-93-94 | |
|--|--|
| | LB |
| Hoffman, Cory 2001-02 | DE |
| Hoffman, Russell 1896 | |
| Hoffman, Russell A. 1924-26 | HB |
| Hoheisel, Nick 1999-2000-01-02 | |
| Hokanson, Dean T. 1966 | |
| Holakeituai, Peni 2003 | |
| | |
| Holland, Rolla B. 1934-35-36 | |
| Hollinger, Robert Deane 1945 | |
| Hollis, Kevin 2006 | |
| Holloman, Cliff 1999 | |
| Holman, William M. 1971-72-73 | FB |
| Holmbeck, John M. 1971 | |
| Holmes, Jacob C. 1910-11 | |
| Holsinger, Joe F. 1925-26-27 | |
| | |
| Hood, Richard 1945 | |
| Hooper, Frank G. 1950 | |
| Hopkins, Larry P. 1971-72 | G |
| Hoppas, Dean 1945 | RB |
| Hopper, George 1911 | |
| Hoppock, Douglas G. 1978-79-80-82 | T |
| Horchem, Brad 1976-77-78-79 | |
| Horchem, Travis 2003 | |
| | |
| Houchin, Rob 1976-77-78-79 | |
| Houchin, Thomas 2001-02-03 | |
| Houlik, John 2006-07-08-09 | |
| Householder, Dee J. 1926-27 | T |
| Howard, 1899 | |
| Howard, Darren 1996-97-98-99 | DF |
| Howard, Duane 1976 | |
| Howard, Henry S. 1964-65-66 | |
| | |
| Howenstine, L.L. 1911 | |
| Hraba, Adolph R. 1929-30-31 | |
| Hrebec, Alex 2008-09-10-11 | |
| Hubbell, Rob 1989 | |
| Hubert, John 2010-11-12 | RB |
| Hudson, Paul 1970 | |
| Huff, Edward 1939-40-41 | G |
| Huffman, Ralph 1938-39 | |
| Huggins, Guy 1985 | |
| | |
| Hughes, Curtis 1983-84-85 | |
| Hughes, Dan 1986-87 | |
| Hughes, Glen 1979-80 | |
| Hull, William Adam 1948 | Е |
| Hull, William T. 1961-62 | T |
| Humbarger, Mark D. 1981 | |
| Humphrey, Kevin 1985-86 | |
| Hundley, Barton N. 1981-82-84-85 | |
| | |
| Hundley, Mark W. 1980-81-82-83 | ГD |
| Hunter, Earl S. 1941 | |
| | |
| Hunter, O.W. 1907-08 | |
| Huntley, Kevin 2003-04 | DE |
| Huntley, Kevin 2003-04 | DE DT |
| Huntley, Kevin 2003-04 | DE DT |
| Huntley, Kevin 2003-04 | DE DT DB |
| Huntley, Kevin 2003-04 Hurd, Jeffery 1983-84-85-86 Hurd, Oliver 1986 Husted, A. 1918 | DE DT DB |
| Huntley, Kevin 2003-04 | DE DT DB FB |
| Huntley, Kevin 2003-04 Hurd, Jeffery 1983-84-85-86 Hurd, Oliver 1986 Husted, A. 1918 Husted, H. 1916 Huston, G.D. 1918-19-20, 1926 | DE DT DB FB |
| Huntley, Kevin 2003-04 | DE DT BB FB |
| Huntley, Kevin 2003-04 Hurd, Jeffery 1983-84-85-86 Hurd, Oliver 1986 Husted, A. 1918 Husted, H. 1916 Huston, G. D. 1918-19-20, 1926 Hutchins, Alfred 1985 Hutto, C.F. 1919 | DEDTDBFBGG |
| Huntley, Kevin 2003-04 | DEDTDBFBGG |
| Huntley, Kevin 2003-04. Hurd, Jeffery 1983-84-85-86. Hurd, Oliver 1986. Husted, A. 1918. Husted, H. 1916 Huston, G.D. 1918-19-20, 1926. Hutchins, Affred 1985. Hutto, C.E. 1919. Hutton, Ronald V. 1922-23-24 | DEDTDBFBGG |
| Huntley, Kevin 2003-04. Hurd, Jeffery 1983-84-85-86. Hurd, Oliver 1986. Husted, A. 1918 Husted, H. 1916 Huston, G.D. 1918-19-20, 1926 Hutchins, Alfred 1985 Hutto, C.E. 1919 Hutton, Ronald V. 1922-23-24 | DE DT FB G LB G |
| Huntley, Kevin 2003-04. Hurd, Jeffery 1983-84-85-86. Hurd, Oliver 1986. Husted, A. 1918 Husted, H. 1916 Huston, G.D. 1918-19-20, 1926 Hutchins, Alfred 1985 Hutto, C.E. 1919 Hutton, Ronald V. 1922-23-24 | DE DT FB G LB G |
| Huntley, Kevin 2003-04. Hurd, Jeffery 1983-84-85-86. Hurd, Oliver 1986. Husted, A. 1918. Husted, H. 1916 Huston, G.D. 1918-19-20, 1926. Hutchins, Affred 1985. Hutto, C.E. 1919. Hutton, Ronald V. 1922-23-24 | DEDTDBGBGLBGDL |
| Huntley, Kevin 2003-04 Hurd, Jieffery 1983-84-85-86 Hurd, Oliver 1986 Husted, A. 1918 Husted, H. 1916 Huston, G. D. 1918-19-20, 1926 Hutchins, Alfred 1985 Hutton, CE 1919 Lutton, Ronald V. 1922-23-24 Irvin, Blair 2008 | DEDBGLBGGBG |
| Huntley, Kevin 2003-04 Hurd, Jeffery 1983-84-85-86 Hurd, Oliver 1986 Husted, A. 1918 Husted, H. 1916 Husten, G. D. 1918-19-20, 1926 Hutchins, Alfred 1985 Hutto, C.E. 1919 Hutton, Ronald V. 1922-23-24 Inin, Blair 2008 Irvin, Braden 2004 | DEDBGLBGGBG |
| Huntley, Kevin 2003-04. Hurd, Jeffery 1983-84-85-86. Hurd, Oliver 1986. Husted, A. 1918. Husted, H. 1916 Huston, G.D. 1918-19-20, 1926 Hutchins, Alfred 1985. Hutto, C.E. 1919 Hutton, Ronald V. 1922-23-24 Ivin, Blair 2008. Irvin, Braden 2004. Isernhagen, Glenn A. 1961 | DEDBGLBGGBG |
| Huntley, Kevin 2003-04. Hurd, Jeffery 1983-84-85-86. Hurd, Oliver 1986. Husted, A. 1918. Husted, H. 1916 Huston, G.D. 1918-19-20, 1926 Hutchins, Alfred 1985. Hutto, C.E. 1919 Hutton, Ronald V. 1922-23-24 Ivin, Blair 2008. Irvin, Braden 2004. Isernhagen, Glenn A. 1961 | DEDBGLBGGBG |
| Huntley, Kevin 2003-04 Hurd, Jieffery 1983-84-85-86 Hurd, Oliver 1986 Husted, A. 1918 Husted, H. 1916 Husted, R. 1918 Husted, B. 1918 Husted, H. 1916 Hutton, G.D. 1918-19-20, 1926 Hutchins, Alfred 1985 Hutton, Ronald V. 1922-23-24 Irvin, Blair 2008 Irvin, Braden 2004 Isernhagen, Glenn A. 1961 Ives, Robert 1946 | DEDFDBFBGG |
| Huntley, Kevin 2003-04 Hurd, Jiffery 1983-84-85-86 Hurd, Oliver 1986 Husted, A. 1918 Husted, H. 1916 Husten, G.D. 1918-19-20, 1926 Hutchins, Alfred 1985 Hutton, C.E. 1919 Hutton, Ronald V. 1922-23-24 I Irvin, Blair 2008 Irvin, Braden 2004 Isernhagen, Glenn A. 1961 Ives, Robert 1946 J Jackson, Brian 1996 | DEDFDBGFBG |
| Huntley, Kevin 2003-04 Hurd, Jieffery 1983-84-85-86 Hurd, Oliver 1986 Husted, A. 1918 Husted, H. 1916 Husten, G. D. 1918-19-20, 1926 Hutchins, Alfred 1985 Hutton, C. E. 1919 Hutton, Ronald V. 1922-23-24 Irvin, Blair 2008 Irvin, Braden 2004 Isernhagen, Glenn A. 1961 Ives, Robert 1946 J Jackson, Brian 1996 Jackson, Ed. 1896-97 | DEDEDBGGBGB |
| Huntley, Kevin 2003-04 Hurd, Jeffery 1983-84-85-86 Hurd, Oliver 1986 Husted, A. 1918 Husted, H. 1916 Husten, G. D. 1918-19-20, 1926 Hutchins, Alfred 1985 Hutton, C. E. 1919 Hutton, Ronald V. 1922-23-24 Irvin, Blair 2008 Irvin, Braden 2004 Isernhagen, Glenn A. 1961 Ives, Robert 1946 J Jackson, Brian 1996 Jackson, Ed 1896-97 Jackson, Issac W. 1971-72-73 | DEDB |
| Huntley, Kevin 2003-04 Hurd, Jeffery 1983-84-85-86 Hurd, Oliver 1986 Husted, A. 1918 Husted, H. 1916 Husten, G. D. 1918-19-20, 1926 Hutchins, Alfred 1985 Hutto, C.E. 1919 Hutton, Ronald V. 1922-23-24 Invin, Blair 2008 Invin, Braden 2004 Isernhagen, Glenn A. 1961 Ives, Robert 1946 J Jackson, Brian 1996 Jackson, Ed 1896-97 Jackson, Issac W. 1971-72-73 Jackson, Issac W. 1971-72-73 Jackson, Issac W. 1970-72-73 | DEDBGG |
| Huntley, Kevin 2003-04 Hurd, Jieffery 1983-84-85-86. Hurd, Oliver 1986 Husted, A. 1918 Husted, H. 1916 Huston, G.D. 1918-19-20, 1926 Hutton, G.D. 1918-19-20, 1926 Hutton, Ronald V. 1922-23-24 Irvin, Blair 2008. Irvin, Braden 2004 Isernhagen, Glenn A. 1961 Ives, Robert 1946 J Jackson, Brian 1996 Jackson, Isaac W. 1971-72-73 Jackson, Isaac W. 1971-72-73 Jackson, Isaa W. 1980-90 | DEDTDBFBGG |
| Huntley, Kevin 2003-04 Hurd, Jeffery 1983-84-85-86 Hurd, Oliver 1986 Husted, A. 1918 Husted, H. 1916 Husten, G. D. 1918-19-20, 1926 Hutchins, Alfred 1985 Hutto, C.E. 1919 Hutton, Ronald V. 1922-23-24 Invin, Blair 2008 Invin, Braden 2004 Isernhagen, Glenn A. 1961 Ives, Robert 1946 J Jackson, Brian 1996 Jackson, Ed 1896-97 Jackson, Issac W. 1971-72-73 Jackson, Issac W. 1971-72-73 Jackson, Issac W. 1970-72-73 | DEDTDBFBGG |
| Huntley, Kevin 2003-04 Hurd, Jeffery 1983-84-85-86 Hurd, Oliver 1986 Husted, A. 1918 Husted, H. 1918 Husted, H. 1916 Huston, G.D. 1918-19-20, 1926 Hutton, R. 1918 Hutton, Ronald V. 1922-23-24 Irvin, Blair 2008 Irvin, Blair 2008 Irvin, Braden 2004 Isernhagen, Glenn A. 1961 Ives, Robert 1946 J Jackson, Brian 1996 Jackson, Isaac W. 1971-72-73 Jackson, Isaac W. 1971-72-73 Jackson, Pat 1989-90 | DEDTDBFBGG |
| Huntley, Kevin 2003-04 Hurd, Jeffery 1983-84-85-86 Hurd, Oliver 1986 Husted, A. 1918 Husted, H. 1916 Husten, G. D. 1918-19-20, 1926 Hutchins, Alfred 1985 Hutton, C. E. 1919 Hutton, Ronald V. 1922-23-24 Invin, Blair 2008 Irvin, Braden 2004 Isernhagen, Glenn A. 1961 Ives, Robert 1946 J Jackson, Brian 1996 Jackson, Ed 1896-97 Jackson, Israe W. 1971-72-73 Jackson, Pat 1989-90 Jackson, Pat 1989-90 Jackson, Tim 1980 Jackson, Tim 1985 | DEDTDBDBGGDL |
| Huntley, Kevin 2003-04 Hurd, Jeffery 1983-84-85-86. Hurd, Oliver 1986 Husted, A. 1918 Husted, A. 1918 Husted, A. 1918 Husten, G.D. 1918-19-20, 1926 Hutton, G.D. 1918-19-20, 1926 Hutton, Ronald V. 1922-23-24 Irvin, Blair 2008. Irvin, Blair 2008. Irvin, Braden 2004 Issernhagen, Glenn A. 1961 Ives, Robert 1946 J Jackson, Brian 1996 Jackson, Issac W. 1971-72-73 Jackson, Issac W. 1971-72-73 Jackson, In 1980 Jackson, Rob 2006-07 Jackson, Rob 2006-07 Jackson, Nob 2006-07 Jackson, Irim 1985 Jackson, Irim 1986 | DEDTDBBBBB |
| Huntley, Kevin 2003-04 Hurd, Jieffery 1983-84-85-86 Hurd, Oliver 1986 Husted, A. 1918 Husted, H. 1916 Husten, G.D. 1918-19-20, 1926 Hutchins, Alfred 1985 Hutton, Ronald V. 1922-23-24 Irvin, Blair 2008 Irvin, Blair 2008 Irvin, Braden 2004 Isernhagen, Glenn A. 1961 Ives, Robert 1946 J Jackson, Brian 1996 Jackson, Issac W. 1971-72-73 Jackson, Ism 1980 Jackson, Jim 1980 Jackson, Rob 2006-07 Jackson, Rob 2006-07 Jackson, Rin 1985 Jaccobs, Matt 1985 Jaccobs, Wattl 1985 Jaccobs, Wattl 985 Jaccobs, Wesley A. 1972 | DEDTDB |
| Huntley, Kevin 2003-04 Hurd, Jeffery 1983-84-85-86 Hurd, Oliver 1986 Husted, A. 1918 Husted, H. 1916 Husten, G. D. 1918-19-20, 1926 Hutchins, Alfred 1985 Hutton, R. G. D. 1918-19-20, 1926 Hutton, Ronald V. 1922-23-24 Irvin, Blair 2008 Irvin, Blair 2008 Irvin, Braden 2004 Isernhagen, Glenn A. 1961 Ives, Robert 1946 Jackson, Brian 1996 Jackson, Brian 1996 Jackson, Jim 1980 Jackson, Nob 2006-07 Jackson, Tim 1985 Jacobs, Wesley A. 1972 Jacobs, Wesley A. 1979 | DEDTDBDBDBDBE |
| Huntley, Kevin 2003-04 Hurd, Jeffery 1983-84-85-86 Hurd, Oliver 1986 Husted, A. 1918 Husted, H. 1916 Husten, G. D. 1918-19-20, 1926 Hutchins, Alfred 1985 Hutton, C. E. 1919 Hutton, Ronald V. 1922-23-24 Invin, Blair 2008 Irvin, Braden 2004 Isernhagen, Glenn A. 1961 Ives, Robert 1946 Jackson, Brian 1996 Jackson, Ed 1896-97 Jackson, Pat 1898-99 Jackson, Pat 1898-99 Jackson, Pat 1898-90 Jackson, Tim 1980 Jackson, Tim 1980 Jackson, Tim 1985 Jacobs, Matt 1985 Jacobs, Wesley A. 1972 Jacoo, Kendyl 1994-95-96-97 James, Lemuel 1983-84 | DEDEDEDTDB |
| Huntley, Kevin 2003-04 Hurd, Jeffery 1983-84-85-86. Hurd, Oliver 1986 Husted, A. 1918 Husted, H. 1916 Huston, G.D. 1918-19-20, 1926 Hutton, G.D. 1918-19-20, 1926 Hutton, Ronald V. 1922-23-24 Irvin, Blair 2008. Irvin, Blair 2008. Irvin, Braden 2004 Isernhagen, Glenn A. 1961 Ives, Robert 1946 J Jackson, Brian 1996 Jackson, Issac W. 1971-72-73 Jackson, Issac W. 1971-72-73 Jackson, In 1980 Jackson, Rob 2006-07 Jackson, Tim 1985 Jacots, Matt 1985 Jacots, Matt 1985 Jacots, Mendy I 1994-95-96-97 Jackson, Kendyl 1994-95-96-97 James, Lemuel 1933-84 Jeffery, Chester 1976-77-78 | |
| Huntley, Kevin 2003-04 Hurd, Jeffery 1983-84-85-86 Hurd, Oliver 1986 Husted, A. 1918 Husted, A. 1918 Husted, H. 1916 Huston, G.D. 1918-19-20, 1926 Hutthins, Alfred 1985 Hutton, Ronald V. 1922-23-24 Irvin, Blair 2008 Irvin, Braden 2004 Isernhagen, Glenn A. 1961 bves, Robert 1946 J Jackson, Brian 1996 Jackson, Issac W. 1971-72-73 Jackson, Jim 1980 Jackson, Jim 1980 Jackson, Rob 2006-07 Jackson, Tim 1985 Jacobs, Westley A. 1972 Jacobs, Matt 1985 Jacobs, Mestley A. 1972 Jacobs, Mestley A. 1972 Jacobs, Mestley A. 1972 Jacobs, Kendyl 1994-95-96-97 James, Lemuel 1983-84 Jeffery, Chester 1976-77-78 Johndrow, Edward J. 1973 | |
| Huntley, Kevin 2003-04 Hurd, Jeffery 1983-84-85-86 Hurd, Oliver 1986 Husted, A. 1918 Husted, A. 1918 Husted, H. 1916 Husten, G. D. 1918-19-20, 1926 Hutchins, Alfred 1985 Hutto, C.E. 1919 Hutton, Ronald V. 1922-23-24 Irvin, Blair 2008 Irvin, Braden 2004 Isernhagen, Glenn A. 1961 Ives, Robert 1946 Jackson, Brian 1996 Jackson, Ed 1896-97 Jackson, Jim 1980 Jackson, Matt 1985 Jackson, Matt 1985 Jacobs, Wesley A. 1972 Jackson, Matt 1985 Jacobs, Wesley A. 1972 Jackson, Kell 1984-95-96-97 James, Lemuel 1983-84 Jeffery, Chester 1976-77-78 Johndrow, Edward J. 1973 Johnson, Christ 1997-98-99-2000 | DEDEDEDEDEDEDE |
| Huntley, Kevin 2003-04 Hurd, Jeffery 1983-84-85-86 Hurd, Oliver 1986 Husted, A. 1918 Husted, A. 1918 Husted, H. 1916 Huston, G.D. 1918-19-20, 1926 Hutthins, Alfred 1985 Hutton, Ronald V. 1922-23-24 Irvin, Blair 2008 Irvin, Braden 2004 Isernhagen, Glenn A. 1961 bves, Robert 1946 J Jackson, Brian 1996 Jackson, Issac W. 1971-72-73 Jackson, Jim 1980 Jackson, Jim 1980 Jackson, Rob 2006-07 Jackson, Tim 1985 Jacobs, Westley A. 1972 Jacobs, Matt 1985 Jacobs, Mestley A. 1972 Jacobs, Mestley A. 1972 Jacobs, Mestley A. 1972 Jacobs, Kendyl 1994-95-96-97 James, Lemuel 1983-84 Jeffery, Chester 1976-77-78 Johndrow, Edward J. 1973 | DEDEDEDEDEDEDE |
| Huntley, Kevin 2003-04. Hurd, Jeffery 1983-84-85-86. Hurd, Oliver 1986. Husted, A. 1918 Husted, H. 1916 Husten, G. D. 1918-19-20, 1926 Hutchins, Alfred 1985 Hutton, C. E. 1919 Hutton, Ronald V. 1922-23-24 Invin, Blair 2008 Irvin, Braden 2004 Isernhagen, Glenn A. 1961 Ives, Robert 1946 J Jackson, Brian 1996 Jackson, Brian 1996 Jackson, Sac W. 1971-72-73 Jackson, Pat 1989-90 Jackson, Pat 1989-90 Jackson, Rob 2006-07 Jackson, Neb 2006-07 Jackson, Wesley A. 1972 Jacox, Kendyl 1994-95-96-97 James, Lemuel 1983-84 Jeffery, Chester 1976-77-78 Johnson, Chris 1997-98-99-2000 Johnson, Chris 1997-98-99-2000 Johnson, Chris 1997-98-99-60 | DEDEDEDEDE |
| Huntley, Kevin 2003-04 Hurd, Jieffery 1983-84-85-86 Hurd, Oliver 1986 Husted, A. 1918 Husted, H. 1916 Husten, G.D. 1918-19-20, 1926 Hutchins, Alfred 1985 Hutto, C.E. 1919 Hutton, Ronald V. 1922-23-24 Irvin, Blair 2008 Irvin, Blair 2008 Irvin, Braden 2004 Isernhagen, Glenn A. 1961 Ives, Robert 1946 J Jackson, Brian 1996 Jackson, Issac W. 1971-72-73 Jackson, Issac W. 1971-72-73 Jackson, Iim 1980 Jackson, Tim 1985 Jacobs, Matt 1985 Jacobs, Matt 1985 Jacobs, Mesley A. 1972 Jacobs, Mesley A. 1972 Jacobs, Mesley A. 1972 Jacobs, Mesley A. 1973 Johnson, Chris 1997-98-99-2000 Johnson, Clyde 1994-95-96 | DEDEDEDEDE |
| Huntley, Kevin 2003-04 Hurd, Jeffery 1983-84-85-86 Hurd, Oliver 1986 Husted, A. 1918 Husted, H. 1916 Husten, G. D. 1918-19-20, 1926 Hutchins, Alfred 1985 Hutton, Ronald V. 1922-23-24 Irvin, Blair 2008 Irvin, Braden 2004 Isernhagen, Glenn A. 1961 Ives, Robert 1946 J Jackson, Brian 1996 Jackson, Jisna 1996 Jackson, Jisna 1980 Jackson, Jisna 1980 Jackson, Jim 1980 Jackson, Jim 1980 Jackson, Jim 1980 Jackson, Rob 2006-07 Jackson, Tim 1985 Jacobs, Wesley A. 1972 Jacobs, Matt 1985 Jacobs, Matt 1985 Jacobs, Mesley A. 1972 Jacobs, Mesley A. 1972 Jacobs, Mesley A. 1972 Jacobs, Chester 1976-77-78 Johndrow, Edward J. 1973 Johnson, Chris 1997-98-99-2000 Johnson, Chris 1997-98-99-2000 Johnson, Damian 1981-82-83-84 Johnson, Damian 1981-82-83-84 Johnson, Damian 1981-82-83-84 Johnson, Damian 1981-82-83-84 | DEDEDEDT |
| Huntley, Kevin 2003-04 Hurd, Jeffery 1983-84-85-86 Hurd, Oliver 1986 Husted, A. 1918 Husted, A. 1918 Husted, H. 1916 Husten, G. D. 1918-19-20, 1926 Hutchins, Alfred 1985 Hutto, C.E. 1919 Hutton, Ronald V. 1922-23-24 Irvin, Blair 2008 Irvin, Braden 2004 Isernhagen, Glenn A. 1961 Ives, Robert 1946 Jackson, Brian 1996 Jackson, Ed 1896-97 Jackson, Jim 1980 Jackson, Matt 1985 Jacos, Matt 1985 Jacos, Wesley A. 1972 Jackson, Mil 1984 Jacos, Wesley A. 1972 Jancox, Kendyl 1994-95-96-97 James, Lemuel 1983-84 Jeffery, Chester 1976-77-78 Johndrow, Edward J. 1973 Johnson, Clyde 1994-95-96 Johnson, Damian 1981-82-83-84 Johnson, David 1936 Johnson, D. L 1978-79-81 | DEDTDEDTDEDTDBDBDBDBDBDBDBDBDBDBDEDTDBDBDBDBDEDTDB |
| Huntley, Kevin 2003-04 Hurd, Jeffery 1983-84-85-86. Hurd, Oliver 1986 Husted, A. 1918 Husted, H. 1916 Huston, G.D. 1918-19-20, 1926 Hutton, G.D. 1918-19-20, 1926 Hutton, Kirfed 1985 Hutto, C.E. 1919 Hutton, Ronald V. 1922-23-24 Irvin, Blair 2008. Irvin, Blair 2008. Irvin, Braden 2004 Issernhagen, Glenn A. 1961 Ives, Robert 1946 J Jackson, Brian 1996 Jackson, Fd. 1896-97 Jackson, Issac W. 1971-72-73 Jackson, Iin 1980 Jackson, Rob 2006-07 Jackson, Tim 1985 Jacots, Matt 1985 Jacots, Matt 1985 Jacots, Mendy 1994-95-96-97 James, Lemuel 1983-84 Jeffery, Chester 1976-77-78 Johndrow, Edward J. 1973. Johnson, Chris 1997-98-99-2000 Johnson, Cyde 1994-95-96 Johnson, Dawid 1936 Johnson, Dawid 1936 Johnson, Dawid 1936 Johnson, Douglas 1982-83 | DEDEDBBB |
| Huntley, Kevin 2003-04 Hurd, Jieffery 1983-84-85-86 Hurd, Oliver 1986 Husted, A. 1918 Husted, H. 1916 Husten, G.D. 1918-19-20, 1926 Hutchins, Alfred 1985 Hutto, C.E. 1919 Hutton, Ronald V. 1922-23-24 Irvin, Blair 2008 Irvin, Blair 2008 Irvin, Braden 2004 Isserhagen, Glenn A. 1961 Ivers, Robert 1946 Jackson, Brian 1996 Jackson, Issac W. 1971-72-73 Jackson, Issac W. 1971-72-73 Jackson, Jim 1980 Jackson, Tim 1980 Jackson, Rob 2006-07 Jackson, Tim 1985 Jacobs, Westley A. 1972 Jacobs, Westley A. 1972 Jacobs, Kendyl 1994-95-96-97 James, Lemuel 1983-84 Jeffery, Chester 1976-77-78 Johnson, Chris 1997-98-99-2000 Johnson, David 1936 Johnson, David 1936 Johnson, David 1936 Johnson, David 1936 Johnson, Douglas 1982-83 Johnson, Johnson, Dames 2006-07 | DEDEDEDEDEDBDBDBDBDBDBDBDBDBDBDBDBDBDBDBDBDBDBDEDEDEDEDEDEDEDEDEDEDEDEDEDEDEDTDEDTDEDTDEDTDBDEDEDEDEDEDTDEDTDE |
| Huntley, Kevin 2003-04. Hurd, Jeffery 1983-84-85-86. Hurd, Oliver 1986. Husted, A. 1918. Husted, H. 1916 Huston, G. D. 1918-19-20, 1926 Hutchins, Alfred 1985 Hutton, Ronald V. 1922-23-24 Irvin, Blair 2008. Irvin, Braden 2004 Isernhagen, Glenn A. 1961 Ivves, Robert 1946 Jackson, Brian 1996 Jackson, Brian 1996 Jackson, Issac W. 1971-72-73 Jackson, Jim 1980 Jackson, Jim 1980 Jackson, Rim 1985 Jacobs, Wesley A. 1972. Jackson, Rob 2006-07 Jackson, Rim 1985 Jacobs, Wesley A. 1972. Jacos, Kendyl 1994-95-96-97 James, Lemuel 1983-84 Jeffery, Chester 1976-77-78 Johnson, Chris 1997-98-99-2000 Johnson, Chris 1997-98-99-2000 Johnson, Damian 1981-82-83 Johnson, Dauda 1981-82-83 Johnson, Duglas 1982-83 Johnson, Duglas 1982-83 Johnson, James 2006-07 Johnson, James 2006-07 Johnson, Damian 1981-82-83 Johnson, Duglas 1982-83 Johnson, Damian 2006-07 Johnson, James 2006-07 Johnson, James 2006-07 Johnson, James 2006-07 Johnson, James 2006-07 | DEDTDEDTDB . |
| Huntley, Kevin 2003-04. Hurd, Jeffery 1983-84-85-86. Hurd, Oliver 1986. Husted, A. 1918. Husted, A. 1918. Husted, A. 1918. Husted, B. 1918. Husted, B. 1918. Husted, B. 1918. Hutchins, Alfred 1985. Hutton, C. 1919. Hutton, Ronald V. 1922-23-24. Irvin, Blair 2008. Irvin, Braden 2004. Isernhagen, Glenn A. 1961. Ives, Robert 1946. J Jackson, Brian 1996. Jackson, Brian 1996. Jackson, Jim 1980. Jackson, Matt 1985. Jacobs, Wesley A. 1972- Jackson, Matt 1985. Jacobs, Mesley A. 1972. Jackson, Kim 1985. Jacobs, Mill 1986. Jacobs, Mill 1988. Jacobs | DEDTDEDTDBDBDBDBEDBDBDBDBDBDBDBDBDEDTDBDEDTDBDEDEDEDEDEDEDEDB . |
| Huntley, Kevin 2003-04. Hurd, Jeffery 1983-84-85-86. Hurd, Oliver 1986. Husted, A. 1918. Husted, H. 1916 Huston, G. D. 1918-19-20, 1926 Hutchins, Alfred 1985 Hutton, Ronald V. 1922-23-24 Irvin, Blair 2008. Irvin, Braden 2004 Isernhagen, Glenn A. 1961 Ivves, Robert 1946 Jackson, Brian 1996 Jackson, Brian 1996 Jackson, Issac W. 1971-72-73 Jackson, Jim 1980 Jackson, Jim 1980 Jackson, Rim 1985 Jacobs, Wesley A. 1972. Jackson, Rob 2006-07 Jackson, Rim 1985 Jacobs, Wesley A. 1972. Jacos, Kendyl 1994-95-96-97 James, Lemuel 1983-84 Jeffery, Chester 1976-77-78 Johnson, Chris 1997-98-99-2000 Johnson, Chris 1997-98-99-2000 Johnson, Damian 1981-82-83 Johnson, Dauda 1981-82-83 Johnson, Duglas 1982-83 Johnson, Duglas 1982-83 Johnson, James 2006-07 Johnson, James 2006-07 Johnson, Damian 1981-82-83 Johnson, Duglas 1982-83 Johnson, Damian 2006-07 Johnson, James 2006-07 Johnson, James 2006-07 Johnson, James 2006-07 Johnson, James 2006-07 | DEDTDEDTDBDBDBDBEDBDBDBDBDBDBDBDBDEDTDBDEDTDBDEDEDEDEDEDEDEDB . |
| Huntley, Kevin 2003-04. Hurd, Jeffery 1983-84-85-86. Hurd, Oliver 1986. Husted, A. 1918. Husted, A. 1918. Husted, A. 1918. Husted, B. 1918. Husted, B. 1918. Husted, B. 1918. Hutchins, Alfred 1985. Hutton, C. 1919. Hutton, Ronald V. 1922-23-24. Irvin, Blair 2008. Irvin, Braden 2004. Isernhagen, Glenn A. 1961. Ives, Robert 1946. J Jackson, Brian 1996. Jackson, Brian 1996. Jackson, Jim 1980. Jackson, Matt 1985. Jacobs, Wesley A. 1972- Jackson, Matt 1985. Jacobs, Mesley A. 1972. Jackson, Kim 1985. Jacobs, Mill 1986. Jacobs, Mill 1988. Jacobs | |
| Huntley, Kevin 2003-04. Hurd, Jeffery 1983-84-85-86. Hurd, Oliver 1986. Husted, A. 1918. Husted, H. 1916. Huston, G. D. 1918-19-20, 1926. Hutchins, Alfred 1985. Hutto, C.E. 1919. Hutton, Ronald V. 1922-23-24. Irvin, Blair 2008. Irvin, Braden 2004. Isernhagen, Glenn A. 1961. Ives, Robert 1946. J Jackson, Brian 1996. Jackson, Brian 1996. Jackson, Issac W. 1971-72-73 Jackson, Issac W. 1971-72-73 Jackson, Issac W. 1971-72-73 Jackson, Iim 1980. Jackson, Rob 2006-07 Jackson, Rob 2006-07 Jackson, Rob 2006-07 Jackson, Rob 2006-07 Jackson, Christ 1985. Jacobs, Wesley A. 1972. Jacobs, Mesley A. 1972. Jacobs, Mesley A. 1973. Johnson, Chris 1997-98-99-2000 Johnson, Chyde 1994-95-96. Johnson, Dawid 1936 Johnson, Dawid 1936 Johnson, Damian 1981-82-83-84 Johnson, James 2006-07 Johnson, James 2008-07 Johnson, James 1993-94-59-6 Johnson, James 1993-94-59-6 Johnson, James 1993-94-59-6 Johnson, James Richard 1948-50. | |

| Johnson, Rod 1987 | DI |
|--|--|
| Johnston, Kenneth K. 1948-49-50 | FR |
| Jolley, Alvin 1918 | |
| Jones, Al 1988-89-90-91 | TE |
| Jones, Bret 2004 | DB |
| Jones, Daniel C. 1956-57-58 | |
| Jones, David R. 1966-67-68 | |
| Jones, Gregory E. 1971-72-73 | |
| Jones, Kevin S. 1971-72 | IE |
| Jones, Larry C. 1959 Jones, Lee 1941 | |
| Jones, Marion J. 1945 | b |
| Jones, Nate 1977 | np |
| Jones, Oliver 1975 | |
| Jones, Sonny Ray 1988 | |
| Jones, Victor 1946-47 | |
| Jones, Willie Lee 1963-64-65 | |
| Jordan, Randy 2002 | |
| Jordan, Tony 1984-85-86-87 | |
| Julian, Robert E. 1949-50 | G |
| V | |
| Kall, Ben 2010, 2012 | |
| | |
| Kane, Dennis F. 1949-52 | |
| Karetski, Alvin J. 1952-53-54 | |
| Kavanagh, Brian 1994-95-96 Kazar, Jason 1998-99-2000 | |
| Keady, Lloyd E. (Gene) 1956-57 | |
| Kealana-Kamakea, Jesse 2002-03 | |
| Keefer, Leland E. 1923-24 | |
| Keelan, John E. 1955-56-57 | |
| Keeler, William 1952 | |
| Keeley, Bill J. 1982-83 | |
| Keller, August 1951-52 | C |
| Keller, Larry F. 1969-70 | |
| Kelly, Dederick 1993-94-95 | FB |
| Kelly, Howard 1948 | |
| Kelly, Jeff 1997-98 | LB |
| Kemp, Lloyd Paul 1959 | 01 |
| Kendall, Zach 2008-09-10 | |
| Kendrick, John 1984-85 Kennedy, Jim 1980-81-82 | |
| Kennedy, William H. 1966-67-68 | |
| Kenner, Rodney 2011 | |
| Kerr, Bob 1981-82-83 | |
| Kershner, Gary J. 1959 | |
| Key, Clyde C. 1917 | |
| Kibble, Ray 2010-11 | DL |
| Kidd, Eddie 1996 | |
| Kientz, Emile F. 1937-38 | DL |
| Kier, Charles 1940-41 | |
| Kilgore, Charles W. 1973-74-75 | NG |
| | |
| Kilian, Jody 1989-90-91-92 | |
| Killough, Robert 1942-43 | QB |
| Killough, Robert 1942-43 Kimball, Ronald D. 1972 | QB HB |
| Killough, Robert 1942-43 Kimball, Ronald D. 1972 Kinard, Harold 1944 | QB HB |
| Killough, Robert 1942-43 Kimball, Ronald D. 1972 Kinard, Harold 1944 King, Derek 1995-96 | QB HB C |
| Killough, Robert 1942-43 | QB B FB E |
| Killough, Robert 1942-43 | QB B FB E |
| Killough, Robert 1942-43 Kimball, Ronald D. 1972 Kinard, Harold 1944 King, Derek 1995-96 King, Jackie Joe 1961-62 King, Lawrence 1942-46-47 King, Manay 1975-76-77 King, Phillip A. 1963-64-65 | QB RB E E E |
| Killough, Robert 1942-43 Kimball, Ronald D. 1972 Kinnard, Harold 1944 King, Derek 1995-96 King, Jackie Joe 1961-62 King, Lawrence 1942-46-47 King, Manzy 1975-76-77 King, Phillip A. 1963-64-65 King, Robert K. 1944-45 | QB RB FB E RE RE |
| Killough, Robert 1942-43 Kimball, Ronald D. 1972 Kinnard, Harold 1944 King, Derek 1995-96 King, Jackie Joe 1961-62 King, Lawrence 1942-46-47 King, Manzy 1975-76-77 King, Phillip A. 1963-64-65 King, Robert K. 1944-45 Kirk, Arthur 1938-39-40 | QB FB E E T T |
| Killough, Robert 1942-43 Kimball, Ronald D. 1972 Kinard, Harold 1944 King, Derek 1995-96 King, Jackie Joe 1961-62 King, Lawrence 1942-46-47 King, Many 1975-76-77 King, Phillip A. 1963-64-65 King, Kobert K. 1944-45 Kirk, Arthur 1938-39-40 Kirk, Clarence B. 1904-05 | QBBEERRRRRRRRRRRRRRRRRRRRRRRRR |
| Killough, Robert 1942-43 Kimball, Ronald D. 1972 Kinard, Harold 1944 King, Derek 1995-96 King, Jackie Joe 1961-62 King, Lawrence 1942-46-7 King, Manzy 1975-76-77 King, Phillip A. 1963-64-65 King, Robert K. 1944-45 Kirk, Arthur 1938-39-40 Kirk, Clarence B. 1904-05 Kirk, Donald P. 1982 | QBBEERRRRRRRRRRRRRRRRRRRRRRRRR |
| Killough, Robert 1942-43 Kimball, Ronald D. 1972 Kinnard, Harold 1944 King, Derek 1995-96 King, Jackie Joe 1961-62 King, Lawrence 1942-46-47 King, Manzy 1975-76-77 King, Phillip A. 1963-64-65 King, Robert K. 1944-45 Kirk, Arthur 1938-39-40 Kirk, Clarence B. 1904-05 Kirk, Charlot P. 1982 Kirk, Henry 1934 | QBRBERERFRFRFRFRF |
| Killough, Robert 1942-43 Kimball, Ronald D. 1972 Kimnard, Harold 1944 King, Derek 1995-96 King, Jackie Joe 1961-62 King, Lawrence 1942-46-47 King, Manzy 1975-76-77 King, Phillip A. 1963-64-65 King, Robert K. 1944-45 Kirk, Arthur 1938-39-40 Kirk, Clarence B. 1904-05 Kirk, Charlot P. 1982 Kirk, Henry 1934 Kirk, Payton 2008-09-10-11 | QBRBERERFRFRFRFRF |
| Killough, Robert 1942-43 Kimball, Ronald D. 1972 Kinard, Harold 1944 King, Derek 1995-96 King, Jackie Joe 1961-62 King, Lawrence 1942-46-47 King, Manzy 1975-76-77 King, Phillip A. 1963-64-65 King, Robert K. 1944-45 Kirk, Arthur 1938-39-40 Kirk, Clarence B. 1904-05 Kirk, Donald P. 1982 Kirk, Henry 1934 Kirk, Robert W. 1934-35-36 | QBBRRRRRRRRRRRRRRRRRRRRRRRRRRRRRRRRRR |
| Killough, Robert 1942-43 Kimball, Ronald D. 1972 Kinnard, Harold 1944 King, Derek 1995-96 King, Jackie Joe 1961-62 King, Jackie Joe 1961-62 King, Manzy 1975-76-77 King, Phillip A. 1963-64-65 King, Robert K. 1944-45 Kirk, Arthur 1938-39-40 Kirk, Clarence B. 1904-05 Kirk, Charence B. 1904-05 Kirk, Henry 1934 Kirk, Payton 2008-09-10-11 Kirk, Robert W. 1934-35-36 Klaasseen, Matt 1978 | QBB |
| Killough, Robert 1942-43 Kimball, Ronald D. 1972 Kinnard, Harold 1944 King, Derek 1995-96 King, Jackie Joe 1961-62 King, Jackie Joe 1961-62 King, Manzy 1975-76-77 King, Phillip A. 1963-64-65 King, Phillip A. 1963-64-65 Kirk, Arthur 1938-39-40 Kirk, Clarence B. 1940-05 Kirk, Conald P. 1982 Kirk, Henry 1934 Kirk, Payton 2008-09-10-11 Kirk, Robert W. 1934-35-36 Klaassen, Matt 1978 Klawiter, Warren D. 1963-64-65. | QB |
| Killough, Robert 1942-43 Kimball, Ronald D. 1972 Kinard, Harold 1944 King, Derek 1995-96 King, Jackie Joe 1961-62 King, Jackie Joe 1961-62 King, Lawrence 1942-46-47 King, Manry 1975-76-77 King, Phillip A. 1963-64-65 King, Robert K. 1944-45 Kirk, Arthur 1938-33-40 Kirk, Clarence B. 1904-05 Kirk, Donald P. 1982 Kirk, Payton 2008-09-10-11 Kirk, Robert W. 1934-35-36 Klaassen, Matt 1978 Klawiter, Warren D. 1963-64-65. Klebe, C.W. 2000. | QB |
| Killough, Robert 1942-43 Kimball, Ronald D. 1972 Kinnard, Harold 1944 King, Derek 1995-96 King, Jackie Joe 1961-62 King, Jackie Joe 1961-62 King, Manzy 1975-76-77 King, Phillip A. 1963-64-65 King, Phillip A. 1963-64-65 Kirk, Arthur 1938-39-40 Kirk, Clarence B. 1940-05 Kirk, Conald P. 1982 Kirk, Henry 1934 Kirk, Payton 2008-09-10-11 Kirk, Robert W. 1934-35-36 Klaassen, Matt 1978 Klawiter, Warren D. 1963-64-65. | |
| Killough, Robert 1942-43 Kimball, Ronald D. 1972 Kinnard, Harold 1944 King, Derek 1995-96 King, Jackie Joe 1961-62 King, Jackie Joe 1961-62 King, Manxy 1975-76-77 King, Phillip A. 1963-64-65 King, Robert K. 1944-45 Kirk, Arthur 1338-39-40 Kirk, Clarence B. 1904-05 Kirk, Clarence B. 1904-05 Kirk, Koponald P. 1982 Kirk, Henry 1934 Kirk, Payton 2008-09-10-11 Kirk, Robert W. 1934-35-36 Klaassen, Matt 1978 Klawiter, Warren D. 1963-64-65 Klebe, C.W. 2000. Klocke, Andy 1999-2000-10-2 Klein, Kylein 2012. | |
| Killough, Robert 1942-43 Kimball, Ronald D. 1972 Kinard, Harold 1944 King, Derek 1995-96 King, Jackie Joe 1961-62 King, Lawrence 1942-46-47 King, Many 1975-76-77 King, Phillip A. 1963-64-65 King, Robert K. 1944-45 Kirk, Arthur 1938-39-40 Kirk, Clarence B. 1904-05 Kirk, Donald P. 1982 Kirk, Henry 1934 Kirk, Robert W. 1934-35-36 King, Robert W. 1934-35-36 Klaassen, Matt 1978 Klaavsen, Matt 1978 Klawiter, Warren D. 1963-64-65 Klebe, C.W. 2000 Klocke, Andy 1999-2000-01-02 Klein, Kyle 2012. Klein Kyle 2012. | |
| Killough, Robert 1942-43 Kimball, Ronald D. 1972 Kinnard, Harold 1944 King, Derek 1995-96 King, Jackie Joe 1961-62 King, Lawrence 1942-46-47 King, Manzy 1975-76-77 King, Phillip A. 1963-64-65 King, Robert K. 1944-45 Kirk, Arthur 1938-39-40 Kirk, Clarence B. 1904-05 Kirk, Donald P. 1982 Kirk, Henry 1934 Kirk, Payton 2008-09-10-11 Kirk, Robert W. 1934-35-36 Klaaviser, Warren D. 1963-64-65 Klebe, C.W. 2000. Klocke, Andy 1999-2000-01-02 Klein, Çollin 2009-10-11-12 Klein, Kyle 2012. Kleinsorge, Matthew 2012. Kliensorge, Matthew 2012. Klimek, Brandon 2010, 2012. | |
| Killough, Robert 1942-43 Kimball, Ronald D. 1972 Kinard, Harold 1944 King, Derek 1995-96 King, Jackie Joe 1961-62 King, Lawrence 1942-46-47 King, Manxy 1975-76-77 King, Phillip A. 1963-64-65 King, Robert K. 1944-45 Kirk, Clarence B. 1904-05 Kirk, Clarence B. 1904-05 Kirk, Clarence B. 1904-05 Kirk, Henry 1934 Kirk, Payton 2008-09-10-11 Kirk, Robert W. 1934-35-36 Klaaviser, Warren D. 1963-64-65 Klawiter, Warren D. 1963-64-65 Klebe, C.W. 2000 Klocke, Andy 1999-2000-01-02 Klein, Collin 2009-10-11-12 Klein, Kyle 2012 Kleinsorge, Matthew 2012 Klimek, Ed 1936-37 | |
| Killough, Robert 1942-43 Kimball, Ronald D. 1972 Kinard, Harold 1944 King, Derek 1995-96 King, Jackie Joe 1961-62 King, Jackie Joe 1961-62 King, Lawrence 1942-46-47 King, Manny 1975-76-77 King, Phillip A. 1963-64-65 King, Robert K. 1944-45 Kirk, Arthur 1938-39-40 Kirk, Clarence B. 1904-05 Kirk, Donald P. 1982 Kirk, Payton 2008-09-10-11 Kirk, Robert W. 1934-35-36 Klaassen, Matt 1978 Klaaviter, Warren D. 1963-64-65 Klebe, C.W. 2000 Klocke, Andy 1999-2000-01-02 Kleicke, Molin 2008-01-11-12 Klein, Kyle 2012 Kleinsorge, Matthew 2012 Klimek, Ed 1936-37 Kinoll, John 1950. | |
| Killough, Robert 1942-43 Kimball, Ronald D. 1972 Kinard, Harold 1944 King, Derek 1995-96 King, Jackie Joe 1961-62 King, Lawrence 1942-46-47 King, Manay 1975-76-77 King, Phillip A. 1963-64-65 King, Robert K. 1944-45 Kirik, Arthur 1938-39-40 Kirik, Clarence B. 1904-05 Kirk, Donald P. 1982 Kirk, Henry 1934 Kirk, Payton 2008-09-10-11 Kirk, Robert W. 1934-35-36 Klaassen, Matt 1978 Klaavier, Warren D. 1963-64-65 Klebe, C.W. 2000 Klocke, Andy 1999-2000-01-02 Klein, Collin 2009-10-11-12 Klein, Kyle 2012 Kleinsorge, Matthew 2012 Klimek, Brandon 2010, 2012 Klimek, Brandon 2010, 2012 Klimek, Brandon 2010, 2012 Klimek, Brandon 1955-96-97-98 | |
| Killough, Robert 1942-43 Kimball, Ronald D. 1972 Kinnard, Harold 1944 King, Derek 1995-96 King, Jackie Joe 1961-62 King, Lawrence 1942-46-47 King, Manzy 1975-76-77 King, Phillip A. 1963-64-65 King, Robert K. 1944-45 Kirk, Arthur 1938-39-40 Kirk, Clarence B. 1904-05 Kirk, Donald P. 1982 Kirk, Henry 1934 Kirk, Payton 2008-09-10-11 Kirk, Robert W. 1934-35-36 Klaavsen, Matt 1978 Klawiter, Warren D. 1963-64-65 Klebe, C.W. 2000. Klocke, Andy 1999-2000-01-02 Klein, Collin 2009-10-11-12 Klein, Kyle 2012 Kleinsorge, Matthew 2012 Kleinsorge, Matthew 2012 Kleinsorge, Matthew 2012 Klimek, Ed 1936-37 Knoll, John 1950. Knowles, Brandon 1995-96-97-98 Koch, Randy 1986-87-88 | |
| Killough, Robert 1942-43 Kimball, Ronald D. 1972 Kinnard, Harold 1944 King, Derek 1995-96 King, Jackie Joe 1961-62 King, Jackie Joe 1961-62 King, Jackie Joe 1961-62 King, Many 1975-76-77 King, Phillip A. 1963-64-65 King, Robert K. 1944-45 Kirk, Carlence B. 1904-05 Kirk, Clarence B. 1904-05 Kirk, Clarence B. 1904-05 Kirk, Henry 1934 Kirk, Payton 2008-09-10-11 Kirk, Robert W. 1934-35-36 Klaassen, Matt 1978 Klawiter, Warren D. 1963-64-65 Klebe, C.W. 2000. Klocke, Andy 1999-2000-01-02 Klein, Collin 2009-10-11-12 Kleinsinge, Matthew 2012 Klimek, Ed 1936-37 Knoll, John 1950 Knowles, Brandon 1995-96-97-98 Kock, Randy 1998-687-98 Kock, Randy 1996-87-98 | |
| Killough, Robert 1942-43 Kimball, Ronald D. 1972 Kinard, Harold 1944 King, Derek 1995-96 King, Jackie Joe 1961-62 King, Lawrence 1942-46-47 King, Many 1975-76-77 King, Phillip A. 1963-64-65 King, Robert K. 1944-45 Kirk, Arthur 1938-39-40 Kirk, Clarence B. 1904-05 Kirk, Donald P. 1982 Kirk, Henry 1934 Kirk, Payton 2008-09-10-11 Kirk, Robert W. 1934-35-36 Klaassen, Matt 1978 Klaassen, Matt 1978 Klaassen, Matt 1978 Kliassen, Matt 1978 Klien, Kyle 2010 Klocke, Andy 1999-2000-01-02 Klein, Collin 2009-10-11-12 Klein, Kyle 2012 Klein, Kyle 2012 Kleinsorge, Matthew 2012 Klimek, Ed 1936-37 Knoll, John 1950 Knowles, Brandon 1995-96-97-98 Koch, Randy 1988-87-88 Kochera, Richard L. 1964 Koenning, Victor E. 1978-79-80-82 | |
| Killough, Robert 1942-43 Kimball, Ronald D. 1972 Kinnard, Harold 1944 King, Derek 1995-96 King, Jackie Joe 1961-62 King, Jackie Joe 1961-62 King, Jackie Joe 1961-62 King, Many 1975-76-77 King, Phillip A. 1963-64-65 King, Robert K. 1944-45 Kirk, Carlence B. 1904-05 Kirk, Clarence B. 1904-05 Kirk, Clarence B. 1904-05 Kirk, Henry 1934 Kirk, Payton 2008-09-10-11 Kirk, Robert W. 1934-35-36 Klaassen, Matt 1978 Klawiter, Warren D. 1963-64-65 Klebe, C.W. 2000. Klocke, Andy 1999-2000-01-02 Klein, Collin 2009-10-11-12 Kleinsinge, Matthew 2012 Klimek, Ed 1936-37 Knoll, John 1950 Knowles, Brandon 1995-96-97-98 Kock, Randy 1998-687-98 Kock, Randy 1996-87-98 | |
| Killough, Robert 1942-43 Kimball, Ronald D. 1972 Kinnard, Harold 1944 King, Derek 1995-96 King, Jackie Joe 1961-62 King, Jackie Joe 1961-62 King, Many 1975-76-77 King, Phillip A. 1963-64-65 King, Robert K. 1944-45 Kirik, Arthur 1938-39-40 Kirik, Clarence B. 1904-05 Kirik, Donald P. 1982 Kirik, Henry 1934 Kirik, Payton 2008-09-10-11 Kirik, Robert W. 1934-35-36 Klaavisen, Matt 1978 Klawiter, Warren D. 1963-64-65 Klebe, C.W. 2000 Klocke, Andy 1999-2000-01-02 Klein, Collin 2009-10-11-12 Klein, Kyle 2012 Klein, Syle 2012 Klein, Kyle 2012 Kleinsorge, Matthew 2012 Klimek, Brandon 2010, 2012 Klimek, Brandon 2010, 2012 Klimek, Brandon 1995-96-97-98 Koch, Randy 1986-87-88 Kochera, Richard L. 1964 Koenning, Victor E. 1978-79-80-82 Kolb, Josh 1990-91-92 | |
| Killough, Robert 1942-43 Kimball, Ronald D. 1972 Kinnard, Harold 1944 King, Derek 1995-96 King, Jackie Joe 1961-62 King, Jackie Joe 1961-62 King, Many 1975-76-77 King, Phillip A. 1963-64-65 King, Mobert K. 1944-45 Kirik, Arthur 1938-39-40 Kirik, Clarence B. 1904-05 Kirk, Donald P. 1982 Kirk, Henny 1934 Kirk, Ponald P. 1982 Kirk, Henny 1934 Kirk, Robert W. 1934-35-36 Klaassen, Matt 1978 Klaassen, Matt 1978 Klaassen, Matt 1978 Klaassen, Matting Warren D. 1963-64-65 Klebe, C.W. 2000 Klocke, Andy 1999-2000-01-02 Kloin, Kyle 2012 Klein, Kyle 2012 Klein, Kyle 2012 Klimek, Brandon 2010, 2012 Klimek, Brandon 2010, 2012 Klimek, Brandon 1950-96-97-98 Koch, Randy 1986-87-88 Koochera, Richard L. 1964 Koenning, Victor E. 1978-79-80-82 Kolb, Josh 1990-91-9 Klont, Lyle 1948-49 Kopsty, Michael J. 1968-69-70 Konontz, Lyle 1948-49 Kopsty, Mike A. 1979-80-81-82 | |
| Killough, Robert 1942-43 Kimball, Ronald D. 1972 Kinnard, Harold 1944 King, Derek 1995-96 King, Jackie Joe 1961-62 King, Jackie Joe 1961-62 King, Manay 1975-76-77 King, Manay 1975-76-77 King, Phillip A. 1963-64-65 King, Robert K. 1944-45 Kirk, Arthur 1938-39-40 Kirk, Clarence B. 1904-05 Kirk, Donald P. 1982 Kirk, Henry 1934 Kirk, Payton 2008-09-10-11 Kirk, Robert W. 1934-35-36 Klaavisen, Matt 1978 Klawiter, Warren D. 1963-64-65 Klebe, C.W. 2000. Klocke, Andy 1999-2000-01-02 Klein, Collin 2009-10-11-12 Klein, Kyle 2012 Klein, Kyle 2012 Klein, Syle 2012 Klein, Syle 2012 Klimek, Brandon 2010, 2012 Klimek, Brandon 2010, 2012 Klimek, Brandon 2010, 2012 Klimek, Brandon 1995-96-97-98 Koch, Randy 1986-87-88 Kochera, Richard L. 1964 Koeenning, Victor E. 1978-79-80-82 Kolb, Josh 1990-91-92 Koloth, Michael J. 1968-69-70 Konotz, Lyle 1948-49 Koppsky, Mike A. 1979-80-81-82 Kouneski, Alfred C. 1959-60-61 | |
| Killough, Robert 1942-43 Kimball, Ronald D. 1972 Kinnard, Harold 1944 King, Derek 1995-96 King, Jackie Joe 1961-62 King, Jackie Joe 1961-62 King, Lawrence 1942-46-47 King, Manzy 1975-76-77 King, Phillip A. 1963-64-65 King, Robert K. 1944-45 Kirk, Arthur 1938-39-40 Kirk, Clarence B. 1904-05 Kirk, Donald P. 1982 Kirk, Henry 1934 Kirk, Payton 2008-09-10-11 Kirk, Robert W. 1934-35-36 Klaaviser, Warren D. 1963-64-65 Klawiter, Warren D. 1963-64-65 Klawiter, Warren D. 1963-64-65 Klawiter, Warren D. 1963-64-65 Klebe, C.W. 2000. Klocke, Andy 1999-2000-01-02 Klein, Collin 2009-10-11-12 Klein, Kyle 2012 Klein, Kyle 2012 Kleinsorge, Matthew 2012 Klimek, Brandon 2010, 2012 Klimek, Brandon 1995-96-97-98 Kochera, Richard L. 1964 Koenning, Victor E. 1978-79-80-82 Kollb, Josh 1990-19-2 Kollch, Michael J. 1968-69-70 Koontz, Lyle 1948-49 Kopsky, Mike A. 1979-80-81-82 Kouneski, Affred C. 1959-60-61 Kovar, Ray E. 1959-60 | |
| Killough, Robert 1942-43 Kimball, Ronald D. 1972 Kinnard, Harold 1944 King, Derek 1995-96 King, Jackie Joe 1961-62 King, Lawrence 1942-46-47 King, Many 1975-76-77 King, Phillip A. 1963-64-65 King, Robert K. 1944-45 Kirk, Arthur 1938-39-40 Kirk, Clarence B. 1904-05 Kirk, Donald P. 1982 Kirk, Henry 1934 Kirk, Payton 2008-09-10-11 Kirk, Robert W. 1934-35-36 Klaassen, Matt 1978 Klaassen, Matt 1978 Klaassen, Matt 1978 Kliassen, Matthew 2012 Kliein, Kyle 2012 Kliein, Kyle 2012 Kliein, Kyle 2012 Kliensorge, Matthew 2012 Klimek, Ed 1936-37 Knoll, John 1950 Knowles, Brandon 1995-96-97-98 Kochera, Richard L. 1964 Koenning, Victor E. 1978-79-80-82 Kolich, Michael J. 1968-69-70 Koontz, Lyle 1948-49 Kopsky, Mike A. 1979-80-81-82 Koura, Ray E. 1959-60 Koyl, Jeff S. 1981-83-84 | |
| Killough, Robert 1942-43 Kimball, Ronald D. 1972 Kinnard, Harold 1944 King, Derek 1995-96 King, Jackie Joe 1961-62 King, Jackie Joe 1961-62 King, Many 1975-76-77 King, Phillip A. 1963-64-65 King, Robert K. 1944-45 Kirik, Arthur 1938-39-40 Kirik, Clarence B. 1904-05 Kirik, Donald P. 1982 Kirik, Henry 1934 Kirik, Payton 2008-09-10-11 Kirk, Robert W. 1934-35-36 Klaassen, Matt 1978 Klawiter, Warren D. 1963-64-65 Klebe, C.W. 2000 Klocke, Andy 1999-2000-01-02 Klein, Collin 2009-10-11-12 Klein, Kyle 2012 Klein, Sollin 2009-10-11-12 Kleinsorge, Matthew 2012 Klimek, Brandon 2010, 2012 Klimek, Brandon 2010, 2012 Klimek, Brandon 1995-96-97-98 Koch, Randy 1986-87-88 Kochera, Richard L. 1964 Koenning, Victor E. 1978-79-80-82 Kolb, Josh 1990-91-92 Kolott, Michael J. 1968-69-70 Koonot, Lyle 1948-49 Kopsky, Mike A. 1979-80-81-82 Kovale, Mark 1975-76 Kovar, Kay E. 1959-60 Kovy, Jeff S. 1981-83-84 Kozal, Mark 1975-76 | |
| Killough, Robert 1942-43 Kimball, Ronald D. 1972 Kinnard, Harold 1944 King, Derek 1995-96 King, Jackie Joe 1961-62 King, Lawrence 1942-46-47 King, Manay 1975-76-77 King, Phillip A. 1963-64-65 King, Robert K. 1944-45 Kirk, Arthur 1938-39-40 Kirk, Clarence B. 1904-05 Kirk, Donald P. 1982 Kirk, Henry 1934 Kirk, Payton 2008-09-10-11 Kirk, Robert W. 1934-35-36 Klaaviser, Warren D. 1965-64-65 Klebe, C.W. 2000. Klocke, Andy 1999-2000-01-02 Klein, Collin 2009-10-11-12 Klein, Kyle 2012 Klein, Kyle 2012 Klein, Kyle 2012 Klein, Kyle 2012 Klimek, Brandon 2010, 2012 Klimek, Brandon 2010, 2012 Klimek, Brandon 2010, 2012 Klimek, Brandon 1995-96-97-98 Koch, Randy 1986-87-88 Kochera, Richard L. 1964 Koenning, Victor E. 1978-79-80-82 Kolb, Josh 1990-91-92 Kolich, Michael J. 1968-69-70 Koontz, Lyle 1948-49 Koopsky, Mike A. 1979-80-81-82 Kousel, Ray E. 1959-60 Kozal, Ray E. 1959-60 Kozal | |
| Killough, Robert 1942-43 Kimball, Ronald D. 1972 Kinnard, Harold 1944 King, Derek 1995-96 King, Jackie Joe 1961-62 King, Jackie Joe 1961-62 King, Many 1975-76-77 King, Phillip A. 1963-64-65 King, Robert K. 1944-45 Kirik, Arthur 1938-39-40 Kirik, Clarence B. 1904-05 Kirik, Donald P. 1982 Kirik, Henry 1934 Kirik, Payton 2008-09-10-11 Kirk, Robert W. 1934-35-36 Klaassen, Matt 1978 Klawiter, Warren D. 1963-64-65 Klebe, C.W. 2000 Klocke, Andy 1999-2000-01-02 Klein, Collin 2009-10-11-12 Klein, Kyle 2012 Klein, Sollin 2009-10-11-12 Kleinsorge, Matthew 2012 Klimek, Brandon 2010, 2012 Klimek, Brandon 2010, 2012 Klimek, Brandon 1995-96-97-98 Koch, Randy 1986-87-88 Kochera, Richard L. 1964 Koenning, Victor E. 1978-79-80-82 Kolb, Josh 1990-91-92 Kolott, Michael J. 1968-69-70 Koonot, Lyle 1948-49 Kopsky, Mike A. 1979-80-81-82 Kovale, Mark 1975-76 Kovar, Kay E. 1959-60 Kovy, Jeff S. 1981-83-84 Kozal, Mark 1975-76 | |

| Krebs, Donald E. 1962-63 |
|--|
| Krueger, Anthony F. 1935-36-37 |
| Kruger, David 1987-89K |
| Krull, Jon 1987-88-89-90TE Krull, Leslie E. 1957-58QB |
| Krysl, Jerry 1924-25-26T |
| Kuhn, Michael J. 1968-69-70 |
| _ |
| Lacy, Ronald F. 1961-62C |
| Laddish, George P. 1955-56-57 |
| Lafferty, Gary Lee 1959-60T |
| Laffin, R.D. 1910 |
| Lambing, Ralph M. 1957-58-59 |
| Lamone, Brian 2000-01-02TE |
| Lamur, Emmanuel 2009-10-11DB Lamur, Sammuel 2010-11QB |
| Lander, Jim E. 1935QB |
| Landry, Ben 1978-79DE Lane, Phillip 1942-43T |
| Langford, David J. 1964-65-66 |
| Langvardt, Chris 1938-39-40 |
| Lankas, Daniel J. 1965-66-67LB Lareau. Donald E. 1972-73-74LB |
| Larson, Lyndon A. 1968-69T |
| Larson, Paul 1943 Larzarlere, R.G. 1908HB |
| Lasswell, Tull 1922 |
| Latimore, Marion L. 1970-71G |
| Latiolais, Bobby 1994-95TE Lauridsen, Kent 1983-84FS |
| Lauridsen, Scott 1981-82-83 |
| Laurie, David R. 1960FB |
| Lawrence, Bobby 1987-88 |
| Lawrence, Mike 1994-95-96-97RB |
| Lawrence, Toby 1989-90-91-92 |
| Lawson, Gerald W. 1967-68-69FB Lawson, Joe 2003-04WR |
| Lazetich, Johnno 1999-2000FB |
| Leber, Ben 1998-99-2000-01LB Leckey, Nick 2000-01-02-03 |
| Lee, Terry E. 1958FB |
| LeGault, Leonard A. 1954-55T |
| Lehman, Gale L. 1947HB Lembright, James A. 1973-74-75DB |
| Lesco, Harmon A. 1946 |
| Letourneau, David J. 1982 Lewis, Larry 2002RB |
| Lewis, Rick R. 1980LB |
| Lewis, Rick L. 1984-86-87FB Libel, Brice 1997-98-99-2000WR |
| Liddle, Drew 2012 |
| Liebe, John 1976-77-79-80E |
| Lilja, Ryan 2002-03 |
| Limes, Joe 1926QB |
| Lindsey, Billy E. 1955 |
| Lindsey, Fred R. 1904-05E Lindsey, Robert 1980DE |
| Lininger, James H. 1950-51E |
| Linta, Edward 1952-53-54E Littlejohn, John B. 1959FB |
| Litton, Travis 1997-98-99LB |
| Liu, Penisini 2007-08 |
| Lloyd, Ricky 2001WR Lockett, Aaron 1998-99-2000-01WR |
| Lockett, Kevin 1993-94-95-96WR |
| Lockett, Tyler 2011-12WR Logsdon, Richard J. 1954QB |
| Lojka, Brian 1992-93-94-95TE |
| Long, Kenneth D. 1953-54 |
| Long, Robert A. 1968-69WR Loomis, Fred H. 1911-12-13T |
| Loomis, Jared 2011-12LB |
| Lorenz, Jack C. 1950-51 |
| Lott, Warren 2000LB |
| Lovely, Kenneth 1976-77RB |
| Lowe, Jeff 1986-87-88-89LB Lowe, Sean 2003-04-05LB/TE |
| Lucas, Cornelius 2010-11-12OL |
| Lummio, Al 1949-51 |
| Luzinski, James P. 1956-57-58E |
| Lyon, George C. 1926-27-28T |



| M |
|---|
| MacDonald, Tim 1984-85-87 |
| Machen, James 1943 |
| Mack, Eric 1980-81-82-83 |
| Mack, James 1975Q Mack, Maurice 2003-04-05-06L |
| Mackey, Mark 1981L |
| Madden, Curtis 1988-89-90-91FB/C |
| Maddox, George 1932-33-34 |
| Madison, L.E. 1980-81-82-83 |
| Madison, Tony 2004W |
| Magee, Travon 20021 |
| Magrath, L.A. 1918 |
| Majeski, Bob 1983W |
| Makalous, Clifford 1942 |
| Makalous, Kenneth 1939-40 |
| Mallon, Carl 1904-05-06H |
| Malone, Nigel 2011-12D |
| Manges, Harry L. 1945 |
| Mann, Victor 2002-03-04-05F |
| Manning, Rick 1981-82 |
| Manu, Moses 2006-07 |
| Manucci, Dan 1977-78Q |
| Marble, A.L. 1912-13-14 |
| Marciniak, Ronald J. 1951-52-53-54 |
| Marcoline, John J. 1958-59H |
| Margrove, 1901 Mariner, Tomasi 2011-12 |
| Marlowe, Chuck 1993-94-95 |
| Marn, Gregory A. 1966-67-68L |
| Marshall, T. 1920 |
| Marso, Derek 2003-04-05 |
| Martin, Don A. 1956-58FB/ |
| Martin, Jeremy 1995-96-97-98 |
| Martin, Matt 2000-01 |
| Martin, Max F. 1963-64-65 |
| Martin, Roy 1907 |
| Martin, Tom 1943 |
| Martinez, Jesse 2004, 2006P/W |
| Marxen, E. 1910H |
| Massieon, Richard J. 1966 |
| Masters, C.J. 1989-90-91-92 |
| Masters, Claude 1897-98D |
| Masters, Richard D. 1960-61H |
| Mastrud, Jeron 2006-07-08-09 |
| Matan, William D. 1963-64-65 |
| Mathias, Steve 2007L |
| Matney, Clayton 1936-37H |
| Matthews, Kendrick 2007D Maughlin, 1910-11 |
| Maupin, Theodore E. 1949-50-51 |
| May, Chad 1993-94Q |
| Mayfield, Kenneth 2008-09-10 |
| Mayer, Robert C. 1950H |
| McBride, Derrick 1992D |
| McBurney, Ed C. 1927-28 |
| McCain, Will 1987-88-89 |
| McCardle, John 2005-06-07D |
| McCarthy, John C. 1971-72-73 |
| McClellan, Billy 2008-09D |
| McCloud, Jerry 2002C |
| McConnell, Vernon K. 1958-59Q |
| McCoy, Nilijah 1999 |
| McCutchen, Elvis 1938-39 |
| McDonald, Andre 2010-11-12 |
| McDonald, Darnell 1997-98W |
| McDonald, Harry E. 1968L |
| McDonald, Ronald T. 1960-61-62H |
| McEntyre, Kenny 1992-93C |
| |
| McEwen, Matt 1993-94-95 |
| McEwen, Matt 1993-94-95 McFall, Zach 2010-11-12 |
| McEwen, Matt 1993-94-95 |
| McEwen, Matt 1993-94-95 McFall, Zach 2010-11-12 W McFiller, Ralph W. 1961-62-63 H. H McGalliard, E.R. 1915 H McGee, H.L. 1924-25 H McGhep, Davyon 2007 L McGill, James 2002-03 D McGraw, Jon 1998-99-2000-01 J |
| McEwen, Matt 1993-94-95C. McFall, Zach 2010-11-12 |
| McEwen, Matt 1993-94-95 C. McFall, Zach 2010-11-12 W McFillen, Ralph W. 1961-62-63 H McGalliard, E.R. 1915 H McGee, H.L. 1924-25 McGhee, Davyon 2007 L McGill, James 2002-03 D McGraw, Jon 1998-99-2000-01 F McIntosh, Damion 1996-97-98-99 C McIntoyre, David 1996-97-98 C |
| McEwen, Mart 1993-94-95C. McFall, Zach 2010-11-12W. McFiller, Ralph W. 1961-62-63H. McGalliard, E.R. 1915H. McGee, Davyon 2007L. McGill, James 2002-03D. McGraw, Jon 1998-99-2000-01F. McIntosh, Damion 1996-97-98C. McIntorb, David 1996-97-98 McLane, Timothy P 1969-70-71F. |
| McEwen, Matt 1993-94-95C. McFall, Zach 2010-11-12W. McFillen, Ralph W. 1961-62-63H. McGalliard, E.R. 1915H. McGee, H.L. 1924-25 McGhee, Davyon 2007L. McGill, James 2002-03D. McGraw, Jon 1998-99-2000-01F. McIntosh, Damion 1996-97-98 McIntore, David 1996-97-98 McLane, Timothy P. 1969-70-71F. McKinney, Justin 2005-06-07D. |
| McEwen, Matt 1993-94-95 C. McFall, Zach 2010-11-12 W. McFillen, Ralph W. 1961-62-63 H. H. McGalliard, E.R. 1915 H. McGee, H.L. 1924-25 McGhee, Davyon 2007 L. McGill, James 2002-03 D. D. McGraw, Jon 1998-99-2000-01 F. McHotsh, Damion 1996-97-98-99 C. McIntosh, Damion 1996-97-98 McIntoria, David 1996-97-98 McMare, Timothy P. 1969-70-71 F. McKinney, Justin 2005-06-07 D. McKinnis, Chad 1988 J. |
| McEwen, Matt 1993-94-95 C. McFall, Zach 2010-11-12 W. McFillen, Ralph W. 1961-62-63 H. McGalliard, E.R. 1915 H. McGee, H.L. 1924-25 McGhee, Davyon 2007 L. McGraw, Jon 1998-99-2000-1 E. McGraw, Jon 1998-99-2000-1 F. McGraw, Jon 1998-99-2000-1 F. McGraw, Jon 1998-99-2000-1 F. McHotysh, Damion 1996-97-98 McLane, Timothy P. 1969-70-71 F. McKinney, Justin 2005-06-07 D. McKinnis, Chad 1988 T. McKinnon, Stuart 1980-81 C. |
| McEwen, Matt 1993-94-95 McFall, Zach 2010-11-12 McFillen, Ralph W. 1961-62-63 McGee, H. 1 1924-25 McGee, H. 1 1924-25 McGil, James 2002-03 McGraw, Jon 1998-99-2000-01 McIntosh, Damion 1996-97-98 McLane, Timothy P. 1969-70-71 McKinney, Justin 2005-06-07 McKinney, Justin 2005-06-07 McKinney, Shart 1980-83 McMins, Chad 1988 McMinney, Start 1980-81 McKinney, Start 1980-81 |
| McEwen, Matt 1993-94-95 McFall, Zach 2010-11-12 McFillen, Ralph W. 1961-62-63 M. H. McGelliard, ER. 1915 McGee, H.L. 1924-25 McGhee, Davyon 2007 McGill, James 2002-03 McGraw, Jon 1998-99-2000-01 McIntosh, Damion 1996-97-98 McIntyre, David 1996-97-98 McIntyre, David 1996-97-98 McKinney, Justin 2005-06-07 McKinnis, Chad 1988 McKinnon, Stuart 1980-81 McKinnon, Craig 1980-81 McKinnon, Craig 1980-81 |
| McEwen, Matt 1993-94-95 McFall, Zach 2010-11-12 W McFillen, Ralph W. 1961-62-63 M-H McGalliard, E.R. 1915 McGee, H.L. 1924-25 McGhee, Davyon 2007 L. Dawnes 2002-03 McGill, James 2002-03 McGraw, Jon 1998-99-2000-01 McIntosh, Damion 1996-97-98-99 McIntyre, David 1996-97-98 McLane, Timothy P. 1969-70-71 McKinney, Justin 2005-06-07 McKinney, Ustin 2005-06-07 McKinnon, Stuart 1980-81 McKinnon, Stuart 1980-81 McMillin, Ray J. 1929-30-31 McMultin, Ray J. 1929-30-31 McMevely, Melvin 1982 |
| McEwen, Matt 1993-94-95 McFall, Zach 2010-11-12 McFillen, Ralph W. 1961-62-63 M. H. McGelliard, ER. 1915 McGee, H.L. 1924-25 McGhee, Davyon 2007 McGill, James 2002-03 McGraw, Jon 1998-99-2000-01 McIntosh, Damion 1996-97-98 McIntyre, David 1996-97-98 McIntyre, David 1996-97-98 McKinney, Justin 2005-06-07 McKinnis, Chad 1988 McKinnon, Stuart 1980-81 McKinnon, Craig 1980-81 McKinnon, Craig 1980-81 |
| McEwen, Mart 1933-94-95 McFall, Zach 2010-11-12 McGillen, Ralph W. 1961-62-63 H. McGlee, Langley W. 1961-62-63 H. McGee, L. 1915 McGee, L. 1924-25 McGill, James 2002-03 D. McGraw, Jon 1998-99-2000-01 McIntosh, Damion 1996-97-89 McIntore, David 1996-97-98 McLane, Timothy P. 1969-70-71 F. McKinney, Justin 2005-06-07 D. McKinnon, Stuart 1980-81 McKinnin, Chad 1988 McMurray, Craig 1980-81 McNelsy, Welvin 1982 McNelses, Rimmon 2006 McNelsy, Melvin 1982 McNelses, Rimmon 2006 McMelley, Melvin 1982 McMeleses, Rimmon 2006 D. McMelley, Melvin 1982 McMeley, Melvin 1982 McMeleses, Rimmon 2006 |
| McEwen, Matt 1993-94-95C. McFall, Zach 2010-11-12W. McFiller, Ralph W. 1961-62-63H. McGellard, E.R. 1915H. McGee, H.L. 1924-25McGhee, Davyon 2007L. McGill, James 2002-03D. McGraw, Jon 1998-99-2000-01F. McIntosh, Damion 1996-97-98McIntore, David 1996-97-98McIntore, David 1996-97-98McLane, Timothy P. 1969-70-71F. McKinney, Justin 2005-06-07D. McKinnon, Sthad 1988T. McKinnon, Stuart 1980-81McMillin, Ray J. 1929-30-31C. McMurray, Craig 1980-81L. McMeleey, Melvin 1982McNeeses, Rimmon 2006C. McNeese, Rimmon 2006D. McNeese, Rimmon 2006 |
| McEwen, Matt 1993-94-95 McFall, Zach 2010-11-12 McFall, Zach 2010-11-12 McGillen, Ralph W. 1961-62-63 M. H. McGelliard, ER. 1915 McGee, H.L. 1924-25 McGhee, Davyon 2007 M. L. McGill, James 2002-03 M. D. D. McGraw, Jon 1998-99-2000-01 McIntosh, Damion 1996-97-98-99 McIntyre, David 1996-97-98 McIntyre, David 1996-97-98 McKinnon, Sustin 2005-06-07 McKinnis, Chad 1988 McKinnon, Stuart 1980-81 McKinnon, Stuart 1980-81 McMillin, Ray J. 1929-30-31 McMillin, Ray J. 1929-30-31 McMillin, Ray J. 1929-30-31 McMillin, Ray J. 1929-30-31 McMeleses, Rimmon 2006 McNeiel, Edgar 1942-46-47-48 McNolloton, Kent 1979-80 McMoltorton, Kent 1979-80 L |

| Mehner, David Lee 1961-62 E. Meier, Dylan 2003-04, 2006 QE Meier, Gene R. 1956-57-58 Meier, Shad 1997-98-99-2000 TE Meissenger, W.H. 1928-29 HE Melcher, Gary W. 1970-71-72 DE Melody, William 1947 C. Menas, Thomas 1980-81-82 |
|---|
| Meier, Gene R. 1956-57-58 Meier, Shad 1997-98-99-2000 TT Meissenger, W.H. 1928-29 HE Melcher, Gary W. 1970-71-72 DE Melody, William 1947 C. Menas, Thomas 1980-81-82 C. |
| Meier, Shad 1997-98-99-2000 TE Meissenger, W.H. 1928-29 HE Melcher, Gary W. 1970-71-72 DE Melody, William 1947 C Menss, Thomas 1980-81-82 C |
| Meissenger, W.H. 1928-29 HE Melcher, Gary W. 1970-71-72 DE Melody, William 1947 Co Menas, Thomas 1980-81-82 Co |
| Melcher, Gary W. 1970-71-72 DE Melody, William 1947 C Menas, Thomas 1980-81-82 C |
| Melody, William 1947 |
| Menas, Thomas 1980-81-82 |
| , |
| Mendenhall, George 1942 |
| Mendez, Jaime 1990-91-92-93FS |
| Menke, George G. 1896HE |
| Merrifield, Thomas 1974-75QE |
| Merrill, Fred L. 1971-73WF |
| Merriman, Harry 1942-46-47HE |
| Mersch, Ron 1975-76 |
| Meschke, David G. 1966RE |
| Meyer, Derek 2006 |
| Meyers, Alfred 1929 |
| Meyers, Jeff 1979-80-81 |
| Michael, Lloyd 1930-31-32 |
| Michenko, Dave 1981 |
| Mickens, Charlie 1986LE |
| Mildrexter, John L. 1923-24QB/F |
| Miles, Jr. Carl 2012DE |
| Miles, Donald W. 1957 |
| Miller, 1899 |
| Miller, Billy 2001-020L |
| Miller, Jarvis 2001OL |
| Miller, Jim 1977-78-79 |
| Miller, J.J. 1977 |
| Miller, L. 1918 |
| Miller, Les 1983-84-85DT Miller, Marcus 1986-87-88-89DE |
| Miller, Matt 1994-95 |
| Miller, Rick 1986 |
| Miller, Torell 2009. 2011-12 |
| Milo, Jarard 2011-12 |
| Milne, Jeremy 1999-2001QE |
| Minis, J. 1900 |
| Mintner, Joseph R. (Jr.) 1968C |
| Mitts, Robert I. 1962-63-64 |
| Molitor, Bill 1997DE |
| Montgomery, James Michael 1968-70FE |
| Montgomery, Joseph S. 1904-07 |
| Montgomery, Justin 2001-02-03DT |
| Moody, Joe Bill 1954 |
| Moody, Todd 1983-84-85-86TE Mooney, Robert 1944FE |
| Moore, Antwon 2006-07-08LE |
| Moore, James M. 1967 |
| Moore, Joshua 2006-08-09 |
| Moore, Michael 2012LE |
| |
| Moore, Mike 1990SS |
| Moore, Mike 1990SS |
| Moore, Mike 1990 SS Moore, T.E. 1915 Moran, Alphonso 2005-06 DT |
| Moore, Mike 1990 SS Moore, T.E. 1915 G Moran, Alphonso 2005-06 DI Moreira, Jermaine 2003-04-05-06 WF |
| Moore, Mike 1990 SS Moore, E. 1915 C Moran, Alphonso 2005-06 D1 Moreira, Jermaine 2003-04-05-06 WF Morgan, John C. 1965 G |
| Moore, Mike 1990 SS Moore, T.E. 1915 C Moran, Alphonso 2005-06 DI Moreira, Jermaine 2003-04-05-06 WF Morgan, John C. 1965 C Morgan, Loe T. 1932-33 E |
| Moore, Mike 1990 SS Moore, T.E. 1915 Moran, Alphonso 2005-06 DI Moreira, Jermaine 2003-04-05-06 WF Morgan, John C. 1965 Morgan, Lee T. 1932-33 E. Morgan, Quincy 1999-2000 WF |
| Moore, Mike 1990 SS Moore, E. 1915 C Moran, Alphonso 2005-06 D1 Moreira, Jermaine 2003-04-05-06 WP Morgan, John C. 1965 C Morgan, Lee T. 1932-33 E Morgan, Quincy 1999-2000 WF Morrill, Gary B. 1979-80-81-82 FS |
| Moore, Mike 1990 SS Moore, E. 1915 C Moran, Alphonso 2005-06 D1 Moreira, Jermaine 2003-04-05-06 WP Morgan, John C. 1965 G Morgan, Lee T. 1932-33 E Morgan, Quincy 1999-2000 WP Morrill, Gary B. 1979-80-81-82 FS Morris, Danny 2000-01-02-03 RE |
| Moore, Mike 1990 SS Moore, E. 1915 C Moran, Alphonso 2005-06 D1 Moreira, Jermaine 2003-04-05-06 WF Morgan, John C. 1965 C Morgan, Lee T. 1932-33 E Morgan, Quincy 1999-2000 WF Morrill, Gary B. 1979-80-81-82 FS Morris, Danny 2000-01-02-03 RER Morris, James Robert 1980-82 SS |
| Moore, Mike 1990 SS Moore, T.E. 1915 Moran, Alphonso 2005-06 DI Moreira, Jermaine 2003-04-05-06 WF Morgan, John C. 1965 Morgan, Lee T. 1932-33 Morgan, Quincy 1999-2000 WF Morrill, Gary B. 1979-80-81-82 FS Morris, Danny 2000-01-02-03 RE Morris, James Robert 1980-82 SS Morrison, Dennis C. 1971-72 QE |
| Moore, Mike 1990 SS Moore, E. 1915 C Moran, Alphonso 2005-06 DI Moreira, Jermaine 2003-04-05-06 WR Morgan, John C. 1965 C Morgan, Lee T. 1932-33 E Morgan, Quincy 1999-2000 WR Morrill, Gary B. 1979-80-81-82 FS Morris, Danny 2000-01-02-03 RE Morris, James Robert 1980-82 SS Morrison, Dennis C. 1971-72 QE Mortimer, Jeff 2004-05-06 LIS |
| Moore, Mike 1990 SS Moore, E. 1915 C Moran, Alphonso 2005-06 D1 Moreira, Jermaine 2003-04-05-06 WP Morgan, John C. 1965 C Morgan, Quincy 1999-2000 WP Morrill, Gary B. 1979-80-81-82 FS Morris, Danny 2000-01-02-03 RE Morrison, Dennis C. 1971-72 QE Mortimer, Left 2004-05-06 LS Moses, Ian 1996-98-99 OL |
| Moore, Mike 1990 SS Moore, EE 1915 C Moran, Alphonso 2005-06 D1 Morgan, John C. 1965 C Morgan, Lee T. 1932-33 E Morgan, Quincy 1999-2000 WF Morrill, Gary B. 1979-80-81-82 FS Morris, Danny 2000-01-02-03 RE Morris, James Robert 1980-82 SS Morrisn, Dennis C. 1971-72 QE Mortimer, Jeff 2004-05-06 LS Moses, Ian 1996-98-99 OL Mote, Steve 1990-91-92 D1 |
| Moore, Mike 1990 SS Moore, E. 1915 C Moran, Alphonso 2005-06 D1 Moreira, Jermaine 2003-04-05-06 WP Morgan, John C. 1965 C Morgan, Quincy 1999-2000 WP Morrill, Gary B. 1979-80-81-82 FS Morris, Danny 2000-01-02-03 RE Morrison, Dennis C. 1971-72 QE Mortimer, Left 2004-05-06 LS Moses, Ian 1996-98-99 OL |
| Moore, Mike 1990 SS Moore, EE 1915 C Moran, Alphonso 2005-06 DI Moreira, Jermaine 2003-04-05-06 WR Morgan, John C. 1965 C Morgan, Juhn C. 1965 C Morgan, Quincy 1999-2000 WR Morrill, Gary B. 1979-80-81-82 FS Morris, Danny 2000-01-02-03 RE Morris, James Robert 1980-82 SS Morrison, Dennis C. 1971-72 QE Mortimer, Jeft 2004-05-06 LIS Moses, Ian 1996-98-99 OL Moten, Steve 1990-91-92 DI Mudge, Ben 1898-1900 Mueller, Ryan 2011-12 DE |
| Moore, Mike 1990 SS Moore, EE 1915 C Moran, Alphonso 2005-06 D1 Moreira, Jermaine 2003-04-05-06 WR Morgan, John C. 1965 C Morgan, John C. 1965 C Morgan, Quincy 1999-2000 WR Morrill, Gary B. 1979-80-81-82 FS Morris, Danny 2000-01-02-03 RE Morris, James Robert 1980-82 SS Morrison, Dennis C. 1971-72 D6 Morses, Jan 1996-98-99 O Moten, Steve 1990-91-92 D1 Mudge, Ben 1888-1900 D1 |
| Moore, Mike 1990 |
| Moore, Mike 1990 SS Moore, EE 1915 C Moran, Alphonso 2005-06 DI Moreira, Jermaine 2003-04-05-06 WR Morgan, John C. 1965 C Morgan, John C. 1965 C Morgan, Quincy 1999-2000 WR Morrinl, Gary B. 1979-80-81-82 FS Morris, Danny 2000-01-02-03 RE Morris, James Robert 1980-82 SS Morrison, Dennis C. 1971-72 QE Mortimer, Jeff 2004-05-06 LIS Moses, Ian 1996-98-99 OL Moten, Steve 1990-91-92 DI Mudge, Ben 1898-1900 Mueller, Ryan 2011-12 DE Mulnheim, Wilson 1935-36-37 DI Munn, Iyle 1922-22-32-4 E Munnsell, E. 1904 Munzer, Don 1938-39-40 E |
| Moore, Mike 1990 SS Moore, EE 1915 C Morer, EE 1915 C Moran, Alphonso 2005-06 DI Morgan, John C. 1965 C Morgan, John C. 1965 C Morgan, Quincy 1999-2000 Wif Morrill, Gary B. 1979-80-81-82 FS Morris, Danny 2000-01-02-03 RE Morris, James Robert 1980-82 SS Morrison, Dennis C. 1971-72 QE Mortimer, Jeff 2004-05-06 LS Moses, Ian 1996-98-99 OI Moten, Steve 1990-91-92 DI Mudge, Ben 1898-1900 Mulleller, Ryan 2011-12 DE Munn, Wilson 1935-36-37 DI Munnsell, E. 1904 Bunnesell, E. 1904 Murzer, Don 1938-39-40 E Murphy, D. D. 1921 C |
| Moore, Mike 1990 SS Moore, EE 1915 C Moran, Alphonso 2005-06 D1 Moreira, Jermaine 2003-04-05-06 MP Morgan, John C. 1965 C Morgan, John C. 1965 C Morgan, Juincy 1999-2000 MW Morril, Gary B. 1979-80-81-82 FS Morris, Danny 2000-01-02-03 RE Morris, Danny 2000-01-02-03 RE Morrison, Dennis C. 1971-72 QE Mortimer, Jeff 2004-05-06 LS Moses, lan 1996-98-99 OL Mude, Stev 1990-91-92 D1 Mude, Ren 1898-1900 Mullelie, Ryan 2011-12 D6 Mulhiheim, Wilson 1935-36-37 D1 Munn, Lyle 1902-23-24 E Munsell, E. 1904 Murzep, Don 1938-39-40. E Murphy, Do. 1921 Murphy, Den 2007-08 WP |
| Moore, Mike 1990 |
| Moore, Mike 1990 SS Moore, EE 1915 C Morer, EE 1915 C Moran, Alphonso 2005-06 DI Morgan, John C. 1965 C Morgan, John C. 1965 C Morgan, Quincy 1999-2000 Wif Morrin, Danny 2000-01-02-03 RE Morris, Danny 2000-01-02-03 RE Morris, Danny 2000-01-02-03 RE Morris, Dennis C. 1971-72 QE Mortimer, Jeff 2004-05-06 LS Moses, Ian 1996-98-99 OL Moten, Steve 1990-91-92 DI Mudge, Ben 1898-1900 Mueller, Ryan 2011-12 DE Muln, Iyle 1922-23-24 E Munn, Iyle 1922-23-24 E Murner, Don 1938-39-40 E Murphy, Don 2007-08 Wif Murphy, Frank 1998-99 RE Murphy, Jonathan 2002 B |
| Moore, Mike 1990 SS Moore, EL 1915 C More, EL 1915 C Moran, Alphonso 2005-06 DI Moreira, Jermaine 2003-04-05-06 Wh Morgan, John C. 1965 C Morgan, Quincy 1999-2000 Wh Morrill, Gary B. 1979-80-81-82 FS Morris, Danny 2000-01-02-03 RE Morris, Danny 80ebert 1980-82 SS Morrison, Dennis C. 1971-72 QE Moses, lan 1996-98-99 OL Moten, Steve 1990-91-92 DI Mudege, Ben 1898-1900 Mureller, Ryan 2011-12 DE Munn, Lyle 1922-23-24 Munnyl, Len 1904 Munzell, E. 1904 Munzell, E. 1904 Murphy, Don 1933-39-40 Murphy, Den 2007-08 Murphy, Frank 1998-99 RE Murphy, Jonathan 2002 Je Murzy, Michael Joseph 1964-67 DE |
| Moore, Mike 1990 |
| Moore, Mike 1990 |
| Moore, Mike 1990 Moore, KE 1915 Comora, Alphonso 2005-06 Di Moran, Alphonso 2005-06 Moran, Alphonso 2005-06 Morgan, John C. 1965 Morgan, John C. 1965 Morgan, Lee T. 1932-33 En Morgan, Lee T. 1932-33 En Morgan, Quincy 1999-2000 Wiff Morgan, Quincy 1999-2000 Morrill, Gary B. 1979-80-81-82 Fr. Morris, Danny 2000-01-02-03 RE Morris, James Robert 1880-82 SS Morris, James Robert 1880-82 SS Morris, Lames Robert 1980-82 SS Morris, Lames Robert 1980-82 SS Morris, Lames Robert 1980-82 SS Morris, James Robert 1980-82 Morten, Steve 1990-91-92 Di Mudge, Ben 1898-1900 Mudge, Ben 1898-1900 Mudge, Ben 1898-1900 Mudge, Ben 1898-1900 Murly, 1922-23-24 Munn, Lyle 1922-23-24 Murphy, Jone 1938-39-40. Murphy, Jone 2007-08 Murphy, Jonathan 2002 Murray, Michael Joseph 1964-67 DE Murso, Imm 1980-81 Muscolino, Sam 1947 |
| Moore, Mike 1990 Moore, KE 1915 Gomore, TE 1915 Gomore, TE 1915 Moran, Alphonso 2005-06 Di Moran, Alphonso 2005-06 Morgan, Lee T. 1932-33 Morgan, Lee T. 1932-33 Morgan, Lee T. 1932-33 Morgan, Unincy 1999-2000 Wifform, James Posent 1980-82 Morris, Danny 2000-01-02-03 RE Morris, Danny 2000-01-02-03 Morse, Ian 1996-98-99 Outhouter, Jeff 2004-05-06 List Moses, Ian 1996-98-99 Outhouter, Jeff 2004-05-06 Mueller, Ryan 2011-12 De Mudlheim, Wilson 1935-36-37 Du Mullheim, Wilson 1935-36-37 Du Munn, Lyle 1922-23-24 Emursell, E 1904 Munzer, Don 1938-39-40 Murphy, Don 1921 Comburghy, Don 2007-08 Murphy, Frank 1998-99 Re Murphy, Frank 1998-99 Murray, Michael Joseph 1964-67 Mursey, Michael Joseph 1964-67 Muscolino, Sam 1947 Combustic Mursey Note 1990-1990 Note 1990-1990 Mursey, Michael Joseph 1964-67 Muscolino, Sam 1947 Combustic Mursey Note 1990-1990 Mursey, Michael Joseph 1964-67 Muscolino, Sam 1947 Combustic Muscolino, Sam 1947 Combustic Morgan, Michael Joseph 1964-67 Muscolino, Sam 1947 Combustic Morgan, Michael Joseph 1964-67 Muscolino, Sam 1947 Combustic Morgan, Michael Joseph 1964-67 Muscolino, Sam 1947 Combustic Morgan, Morgan, Michael Joseph 1964-67 Muscolino, Sam 1947 Combustic Morgan, Mor |
| Moore, Mike 1990 |
| Moore, Mike 1990 |
| Moore, Mike 1990 Moore, KE 1915 Gomore, TE 1915 Morgan, Lee T. 1932-33 Morgan, Lee T. 1932-33 Morgan, Univo 1999-2000 Wirding 1999-2000 Morrill, Gary B. 1979-80-81-82 Morris, Danny 2000-01-02-03 RE Moorris, Danny 2000-01-02-03 RE Morris, Danny 2000-01-02-03 Morris, Danny 2000-01-02-03 Morgan, Jeff 2004-05-06 LIS Mooses, Lan 1996-98-99 Ol Moten, Steve 1990-91-92 Di Mulhleim, Wilson 1935-36-37 Di Mulhleim, Wilson 1935-36-37 Di Munn, Lyle 1922-23-24 Munsel, E. 1904 Murzel, Don 1938-39-40 Murzel, Don 1938-39-40 Murzel, Don 1938-39-40 Murzel, Moral Joseph 1964-67 Murzel, Moral Joseph 1964-67 Murzel, Michael Joseph 1964-67 Murzel, Michael Joseph 1964-67 Murzel, Michael Joseph 1964-67 Murzel, Michael Joseph 1964-67 Murzel, Tim 1980-81 Muscolino, Sam 1947 Gomer Moral Michael Joseph 1964-67 Murzel, Frank 1980-81 Muscolino, Sam 1947 Gomer Moral Michael Joseph 1964-77-78 Mocarhouse, John M. 1982-83 Gomer Moral Michael Joseph 1962-83 |
| Moore, Mike 1990 |
| Moore, Mike 1990 |
| Moore, Mike 1990 SS |
| Moore, Mike 1990 SS |
| Moore, Mike 1990 |
| Moore, Mike 1990 SS |

| Nery, Ronald D. 1953-54-55 | |
|--|--------------------------|
| Nesmith, Kenneth L. 1954-55-56 Neujahr, Quentin 1990-91-92-93 | |
| Nevius, Harold 1948 | |
| Newell, Jack 1944 | E |
| Newman, Terence 1999-2000-01-02 | |
| Newton, Grady 1983-84-86-87 | |
| Newton, Mark K. 1981-82-83-84 | |
| Nichols, Ralph E. 1921-22-23 | |
| Nichols, Robert B. 1963-64-65 Nichols, William 1939-40 | |
| Vicholson, Rodney O. 1965 | |
| Nickerson, Nelson 1981-82-83-84 | |
| Nielson, H.T. 1897-1900-01 | |
| Vieman, Elmer 1938-39 | НВ |
| Niemoller, Al 1939-40 | |
| ligro, Alex 1928-29-30 | |
| loblitt, David D. 1958-60-61loblitt, Robert L. 1961 | |
| Voel, Phillip 1976-77 | |
| lorby, Marvin 1944-45-46 | |
| Vordstrom, Kenneth 1936-37-38 | |
| Vorman, Josef F. 1951 | |
| Vorris, Charles L. 1956 | |
| lorthcutt, Jim 1981-82-83 lorton, Lawrence H. 1929-30 | |
| Vorwood, Rashaad 2005-06-07 | TE |
| Nossek, William L. 1966-67-68 | QB |
| Vovosel, John M. 1965 | |
| loyce, Richard 1945-46 | |
| Nutt, Grover P. 1946-47-48 | |
| lutter, Douglas R. 1962-64-65lystrom, Amer B. 1905-06 | |
| 1900 on, rullot b. 1900 oo | |
| 0 | |
|)'Boyle, Thomas J. 1951-52-53 | |
| D'Brien, Daniel J. 1956-57 | |
| D'Connor, Jon J. 1949 D'Hara, Larry Joe 1960 | nd MR |
|) Neil, Brian 1994-95-96 | |
|)'Neil, Paul 2002 | |
|)'Neill, John C. 1970-71-72 | |
| Ochs, Dirk 1992-93-94-95 | |
| Ochs, Kenneth C. 1968 | |
| Ochs, Travis 1995-96-97-98 | |
| Dehm, Jim 1985-86-87-88 Dettmeier, Bert W. 1971-72-73 | |
| Dlander, Morgan 1979 | |
| Oldham, Arthur Loy 1943 | |
| Oldham, Carvel C. 1950-51-52 | |
| Oliver, G.W. 1915 | |
| Oltmanns, Chris 1993-94-95 Drr, Mike 1989-90-91-92 | |
| Osborn, Patrick R. 1973-74-75 | |
| Osborn, Michael 1975-76-77 | |
| Osborne, Verlyn D. 1958-59 | |
| Ostlund, A.J. 1905-06-07-08 | |
| Otto, Jim 1978-79 | WR |
| Otto, Louis 1943 Overton, Steven P. 1965-67 | LD |
| Owen, Sam 1977-78-79 | |
| Dwens, David H. 1968-69 | |
| | |
| Pacchioli, Bob 1988 | |
| łacchioli, Bob 1988 Pace, Talton Eames 1948-49-50 | |
| race, lanon cames 1946-49-30 Palmer, Robert 1946 | u |
| Pangburn, C. 1898-99 | |
| Pangburn, E.S. 1900 | |
| Parham, Don 1974 | |
| Pankratz, Gary F. 1963-66 | |
| Paris, Sheldon 1978-79 Parker, Jared 2006-07-08 | |
| arker, Jaren 2000-07-08 Parks, F.T. 1909 | I N |
| Partner, Dan 1933-34-35 | G |
| Patee, Ervin A. 1945 | |
| Patterson, Chris 1989-90-91-92 | |
| ² atterson, Chris 2007 | LB |
| | co |
| Patterson, Greg 1990-91-92 | |
| Patterson, Greg 1990-91-92 Patton, Leon 2006-07 | RB |
| Patterson, Greg 1990-91-92 Patton, Leon 2006-07 Patton, Marcus 2002-03-04 | RB DB |
| Patterson, Greg 1990-91-92 Patton, Leon 2006-07 Patton, Marcus 2002-03-04 Patton, Pat V. 1965 | RB DB T |
| Patterson, Greg 1990-91-92 | RB DB T WR |
| Patterson, Greg 1990-91-92 Atton, Leon 2006-07 Androus 2002-03-04 Auton, Pat V. 1965 Aulus, Timothy L. 1973 Alayne, David A. 1968-69-70 Payne, Donald A. 1968-69. | RB DB T WR G |
| Patterson, Greg 1990-91-92 Patton, Leon 2006-07 Patton, Marcus 2002-03-04 Patton, Pat V. 1965 Paulus, Timothy L. 1973 Payne, Donald A. 1968-69-70 Payne, Ryan 1998-99 | RBDBWRGB/P |
| Patterson, Greg 1990-91-92 Patton, Leon 2006-07 Patton, Marcus 2002-03-04 Patton, Pat V 1965 Paulus, Timothy L 1973 Payne, David A. 1968-69-70 Payne, Donald A. 1968-69 Payton, Jay 1984 | RBTWRGDB/PBB/P |
| Patterson, Greg 1990-91-92 Patton, Marcus 2002-03-04 Patton, Pat V. 1965 Paulus, Timothy L. 1973 Payne, David A. 1968-69-70 Payne, David A. 1968-69 Payne, Ryan 1998-99 Payne, Pa | RBTWRGDB/PDB/PDB/CB |
| Patterson, Greg 1990-91-92 Patton, Leon 2006-07 Patton, Marcus 2002-03-04 Patton, Pat V. 1965 Paulus, Timothy L. 1973 Payne, David A. 1968-69-70 Payne, Donald A. 1968-69 Payne, Ryan 1998-99 Payton, Jay 1944 Pearl, Ivan W. 1980-81-82-83 Pearson, M. Bert 1926-27-28 | RBDBTRGGGDB/PFBQBCB |
| Patterson, Greg 1990-91-92 Patton, Leon 2006-07 Patton, Marcus 2002-03-04 Patton, Pat V. 1965 Paulus, Timothy L. 1973 Payne, Donald A. 1968-69-70 Payne, Dynald A. 1968-69 Payron, Jayne, Byan 1998-99 Payton, Jay 1944 Pearl, Ivan W. 1980-81-82-83 Pearson, M. Bert 1926-27-28 Pearson, M. Bert 1926-27-28 | RB |
| Patterson, Greg 1990-91-92 Patton, Marcus 2002-03-04 Patton, Patt V. 1965 Paulus, Timothy L. 1973. Payne, David A. 1968-69-70 Payne, Donald A. 1968-69-8 Payne, Ryan 1998-99 Payton, July 1944 Pearl, Ivan W. 1980-81-82-83 Pearson, M. Bert 1926-27-28 Pearson, Matthew 2010-11 Pearson, Robert 1992 Pearson, Robert 1992 Pearson, Agrelindon 1925-26 Peass, Angelo 2011-12 | |

| | G |
|---|--|
| Peddicord, George 1944 | |
| Peluso, Ralph D. 1957-58-59 | |
| Pemberton, Greg 1981-82-83 | |
| Pence, Edward L. 1951-52-53 | E |
| Pence, Royce 1946-47 | |
| Pennington, Carl 1973-74-75-76 | LB |
| Penrod, Michael D. 1962-63-64 | I |
| Peries, Gavin 1997-98 | WR |
| Perry, James C. 1962-64-65 | E |
| Perry, Marcus 2004-05-06-07 | |
| Peters, Chester 1942 | |
| Peters, Richard 1939-40-41 | |
| Peters, Stu 1982-84 | |
| | |
| Peterson, Gerald 1977 | DD |
| Peterson, George P. "Bud" 1972-74 | |
| Peterson, Richard 1942 | |
| Petrie, Terry 2006-07 | |
| Petrus, Arvyd P. 1968-69 | |
| Pfeifer, Ralph J. 1955-56-57 | |
| Pickard, Phil 1978-79 | FL |
| Pickett, Lee 1987-88 | FB |
| Pierce, Ernie 2007-08 | WR |
| Pierce, Robert 1945 | |
| Pierce, Terry 2000-01-02 | IB |
| Piersol, Paul Du Challu 1898-99 | |
| Pierson, D.C. 1897 | |
| Pierson, George 2008-09 | D |
| Pierson, Michael W. 1981-82 | |
| | гВ |
| Pilcher, L.B. 1931 | ^ |
| Pitts, Staley 1936-37-38 | |
| Plank, Gregg 1984 | |
| Platt, W.E. "Tad" 1928 | |
| Plotkin, Glenn 1975 | |
| Polite, Antoine 2003-04 | |
| Pollock, Wendell 1947 | |
| Pollom, Joe 1944 | |
| Pollom, Lester B. 1912 | QB |
| Pomele, Ulla 2008-09 | LB |
| Poole, Jerry 1983-84-85 | |
| Pooschke, Michael 2006-07 | |
| Porter, Mark 1985-86-87-88 | |
| | |
| Porter, Maurice 2004-05 | |
| Post, Chris 2002 | DB |
| Poston, Leonard 1896-97 | |
| Potoski, Robert J. 1957 | C |
| Potter, Luther E. 1896 | |
| Potterf, A.J. 1896 | |
| Pouch, Shane 1987-88 | P |
| Powell, Orson L. 1968 | |
| Powell, William 2010 | |
| Powierza, Richard J. 1971 | |
| Prather, Raymond 1911-12 | FR |
| Prather, Rollin W. 1946-47-48-49 | |
| Pratt. Harold 1896-97 | |
| | 0.0 |
| Prentup, Frank B. 1929 | |
| Price, Cedric L. 1958-59 | b |
| Price, Charles L. 1972-73 | |
| Price, James 1925 | DL |
| Price, Leo 1909 | HB |
| | 0.0 |
| Price. William 1988-89-90-91 | UB |
| | |
| Prince, Edward 2008 | 0L |
| Prince, Edward 2008Pritchard, William R. 1945 | 0L |
| Prince, Edward 2008 Pritchard, William R. 1945 Proctor, Milton 1998-99-2000-01 | 0L DB |
| Prince, Edward 2008 Pritchard, William R. 1945 Proctor, Milton 1998-99-2000-01 Provenzano, Joseph S. 1961-62-63 | 0L DB T |
| Prince, Edward 2008 | OL DB T |
| Prince, Edward 2008 | OL DB T T |
| Prince, Edward 2008 | OLDBTT |
| Prince, Edward 2008. Pritchard, William R. 1945 Proctor, Militon 1998-99-2000-01 Provenzano, Joseph S. 1961-62-63 Ptacek, E.H. 1915-16-17 Ptacek, L.D. 1916-17-19 Putct, Nick 2011-12. Putford, William J. 1957 | |
| Prince, Edward 2008. Pritchard, William R. 1945 Proctor, Milliam R. 1945 Provenzano, Joseph S. 1961-62-63 Ptacek, E.H. 1915-16-17 Ptacek, L.D. 1916-17-19 Puetz, Nick 2011-12. Pulford, William J. 1957 Puls, Spencer A. 1961-62-63 | OLOL |
| Prince, Edward 2008. Pritchard, William R. 1945 Proctor, Milliam R. 1945 Provenzano, Joseph S. 1961-62-63 Ptacek, E.H. 1915-16-17 Ptacek, L.D. 1916-17-19 Puetz, Nick 2011-12. Pulford, William J. 1957 Puls, Spencer A. 1961-62-63 | OLOL |
| Prince, Edward 2008. Pritchard, William R. 1945 Proctor, Milliam R. 1945 Provenzano, Joseph S. 1961-62-63 Placek, E. H. 1915-16-17 Placek, L. D. 1916-17-19 Puetz, Nick 2011-12 Pulford, William J. 1957 Puls, Spencer A. 1961-62-63 Purvis, Tony 2006-07-08 | OLOL |
| Prince, Edward 2008 | OLOL |
| Prince, Edward 2008 | OLOL |
| Prince, Edward 2008. Pritchard, William R. 1945 Proctor, Militon 1998-99-2000-01 Provenzano, Joseph S. 1961-62-63 Ptacek, E.H. 1915-16-17 Ptacek, L.D. 1916-17-19 Putet, Nick 2011-12 Putford, William J. 1957 Puls, Spencer A. 1961-62-63 Quarles, Aubrey 2008, 2010. | OLOLOL |
| Prince, Edward 2008. Pritchard, William R. 1945 Proctor, Milliam R. 1945 Provenzano, Joseph S. 1961-62-63 Ptacek, E.H. 1915-16-17 Ptacek, L.D. 1916-17-19 Puetz, Nick 2011-12 — Pulford, William J. 1957 Purs, Spencer A. 1961-62-63 Purvis, Tony 2006-07-08 Q Quarles, Aubrey 2008, 2010. Quick, William 1940-41-42 | OL O |
| Prince, Edward 2008. Pritchard, William R. 1945 Proctor, Militon 1998-99-2000-01 Provenzano, Joseph S. 1961-62-63 Ptacek, E.H. 1915-16-17 Ptacek, L.D. 1916-17-19 Putet, Nick 2011-12 Putford, William J. 1957 Puts, Spencer A. 1961-62-63 Purvis, Tony 2006-07-08 Q Quarles, Aubrey 2008, 2010. Quinlan, A.W. 1919 | OL O |
| Prince, Edward 2008. Pritchard, William R. 1945 Proctor, Milliam R. 1945 Provenzano, Joseph S. 1961-62-63 Placek, E.H. 1915-16-17 Placek, L.D. 1916-17-19 Putez, Nick 2011-12 Putford, William J. 1957 Puris, Spencer A. 1961-62-63 Purvis, Tony 2006-07-08 Q Quarles, Aubrey 2008, 2010 Quick, William 1940-41-42 Quinlan, A.W. 1919 | OL O |
| Prince, Edward 2008. Pritchard, William R. 1945 Proctor, Milliam R. 1945 Provenzano, Joseph S. 1961-62-63 Placek, E.H. 1915-16-17 Placek, L.D. 1916-17-19 Putez, Nick 2011-12 Putford, William J. 1957 Puris, Spencer A. 1961-62-63 Purvis, Tony 2006-07-08 Q Quarles, Aubrey 2008, 2010 Quick, William 1940-41-42 Quinlan, A.W. 1919 | OL O |
| Prince, Edward 2008. Prince, Edward 2008. Proctor, Mitlam R. 1945 Proctor, Mitlam R. 1945 Proventor, Mitlam R. 1945 Proventiano, Joseph S. 1961-62-63 Pracek, L. D. 1916-17-19 Puetz, Nick 2011-12 Pulford, William J. 1957 Puls, Spencer A. 1961-62-63 Purvis, Tony 2006-07-08 Q Q Quarles, Aubrey 2008, 2010. Quinlan, A.W. 1919 R Raemer, Norbert 1939-40-41. | OL O |
| Prince, Edward 2008. Pritchard, William R. 1945 Proctor, Milliam R. 1945 Provenzano, Joseph S. 1961-62-63 Placek, E.H. 1915-16-17 Placek, L.D. 1916-17-19 Putez, Nick 2011-12 Pulford, William J. 1957 Puls, Spencer A. 1961-62-63 Purvis, Tony 2006-07-08 Q Quarles, Aubrey 2008, 2010 Quick, William 1940-41-42 Quick, William 1940-41-42 R Remer, Norbert 1939-40-41 Raemer, Wilfrid M. 1949-50 | OL O |
| Prince, Edward 2008. Pritchard, William R. 1945 Proctor, Milliam R. 1945 Provenzano, Joseph S. 1961-62-63 Ptacek, E.H. 1915-16-17 Ptacek, L.D. 1916-17-19 Puetz, Nick 2011-12 Pufford, William J. 1957 Puls, Spencer A. 1961-62-63 Purvis, Tony 2006-07-08 Quarles, Aubrey 2008, 2010 Quick, William 1940-41-42 Quinlan, A.W. 1919 R Raemer, Wilfrid M. 1949-50 Rainman, Joseph 1951-52. | OL O |
| Prince, Edward 2008. Pritchard, William R. 1945 Protor, Milliam R. 1945 Proventy, Milliam R. 1945 Proventy, Milliam R. 1945 Proventy, 1989.99-2000-01 Provenzano, Joseph S. 1961-62-63 Ptacek, E.H. 1915-16-17 Ptacek, L.D. 1916-17-19 Putet, Nick 2011-12 Putford, William J. 1957 Puls, Spencer A. 1961-62-63 Punvis, Tony 2006-07-08 Q Quarles, Aubrey 2008, 2010. Quick, William 1940-41-42 Quinlan, A.W. 1919 R Raemer, Norbert 1939-40-41 Raemer, Wilfrid M. 1949-50 Rainman, Joseph 1951-52. Rainsberger, Ellis D. 1955-56-57. | OL O |
| Prince, Edward 2008. Pritchard, William R. 1945 Proctor, Milton 1998-99-2000-01 Provenzano, Joseph S. 1961-62-63 Placek, E. H. 1915-16-17 Placek, L. D. 1916-17-19 Puetz, Nick 2011-12 Pulford, William J. 1957 Puls, Spencer A. 1961-62-63 Purvis, Tony 2006-07-08 Q Quarles, Aubrey 2008, 2010. Quick, William 1940-41-42 Quinlan, A.W. 1919 R Raemer, Wilfrid M. 1949-50 Rainman, Joseph 1951-52. Rainsberger, Ellis D. 1955-6-57. Randalls, C.E. 1907-08 | OL O |
| Prince, Edward 2008. Pritchard, William R. 1945 Proctor, Millon 1998-99-2000-01 Provenzano, Joseph S. 1961-62-63 Placek, E.H. 1915-16-17 Placek, L.D. 1916-17-19 Putez, Wick 2011-12 Pulford, William J. 1957 Puls, Spencer A. 1961-62-63 Purvis, Tony 2006-07-08 Quarles, Aubrey 2008, 2010 Quick, William 1940-41-42 Quick, William 1940-41-42 Quick, William 1940-41-82 Rameer, Norbert 1939-40-41 Raemer, Wilfrid M. 1949-50 Rainnan, Joseph 1951-52. Rainsberger, Ellis D. 1955-66-57 Randalls, C.E. 1907-08 | OL O |
| Prince, Edward 2008. Pritchard, William R. 1945 Proctor, Militon 1998-99-2000-01 Provenzano, Joseph S. 1961-62-63 Ptacek, E.H. 1915-16-17 Ptacek, L.D. 1916-17-19 Puetz, Nick 2011-12 Pulford, William J. 1957 Puls, Spencer A. 1961-62-63 Purvis, Tony 2006-07-08 Quarles, Aubrey 2008, 2010 Quick, William 1940-41-42 Quinlan, A.W. 1919 R Raemer, Wilfrid M. 1949-50 Rainsberger, Ellis D. 1955-56-57 Randalls, L.E. 1907-08 Randels, H.M. 1918-19-20 Randels, Horace 1925 | OL O |
| Prince, Edward 2008. Pritchard, William R. 1945 Proctor, Milton 1998-99-200-01 Provenzano, Joseph S. 1961-62-63 Ptacek, E.H. 1915-16-17 Placek, L.D. 1916-17-19 Puetz, Nick 2011-12 Pufford, William J. 1957 Puls, Spencer A. 1961-62-63 Purvis, Tony 2006-07-08 Quarles, Aubrey 2008, 2010 Quick, William 1940-41-42 Quinlan, A.W. 1919 R Raemer, Norbert 1939-40-41 Raemer, Wilfrid M. 1949-50 Rainman, Joseph 1951-52 Randalls, L.E. 1907-08 Randels, H.M. 1918-19-20 Randels, H.M. 1918-19-20 Randels, H.M. 1918-19-20 Randels, H.M. 1918-19-20 Randels, Horce 1925 | OL O |
| Prince, Edward 2008. Pritchard, William R. 1945. Proctor, Mitlon 1998-99-2000-01. Provenzano, Joseph S. 1961-62-63. Placek, E. H. 1915-16-17. Placek, L. D. 1916-17-19. Puetz, Nick 2011-12. Pulford, William J. 1957. Puls, Spencer A. 1961-62-63. Purvis, Tony 2006-07-08. Q Quarles, Aubrey 2008, 2010. Quick, William 1940-41-42. Quinlan, A.W. 1919. R Raemer, Norbert 1939-40-41. Raemer, Wilfrid M. 1949-50. Rainman, Joseph 1951-52. Rainsberger, Elis D. 1955-56-57. Randels, H.M. 1918-19-20. Randels, H.M. 1918-19-20. Randels, Led W. 1915-16-17. | OL O |
| Prince, Edward 2008. Pritchard, William R. 1945 Proctor, Milton 1998-99-2000-01 Provenzano, Joseph S. 1961-62-63 Placek, E. H. 1915-16-17 Placek, L. D. 1916-17-19 Puetz, Nick 2011-12 Pulford, William J. 1957 Puls, Spencer A. 1961-62-63 Purvis, Tony 2006-07-08 Q Quarles, Aubrey 2008, 2010 Quick, William 1940-41-42 Quinlan, A.W. 1919 R Raemer, Norbert 1939-40-41 Raemer, Wilfrid M. 1949-50 Rainman, Joseph 1951-52. Rainsberger, Ellis D. 1955-56-57 Randels, Le 1907-08 Randels, H.M. 1918-19-20 Randels, H.M. 1918-19-20 Randels, Horace 1925 Randels, Lee W. 1915-16-17 Randoloph, Thomas 1990-91-92-93 | OL O |
| Prince, Edward 2008. Pritchard, William R. 1945 Proctor, Milton 1998-99-2000-01 Provenzano, Joseph S. 1961-62-63 Placek, E.H. 1915-16-17 Placek, L.D. 1916-17-19 Putez, Wick 2011-12 Pulford, William J. 1957 Puls, Spencer A. 1961-62-63 Purvis, Tony 2006-07-08 Q Quarles, Aubrey 2008, 2010. Quick, William 1940-41-42 Quinlan, A.W. 1919 R R R R R Ramer, Norbert 1939-40-41 Raemer, Wilfrid M. 1949-50 Rainnan, Joseph 1951-52. Rainsberger, Ellis D. 1955-66-57 Randalls, C.E. 1907-08 Randels, Horace 1925 Randels, Horace 1925 Randolph, Thomas 1990-91-92-93 Rankin, George C. 1935-36-37 | OL O |
| Prince, Edward 2008. Pritchard, William R. 1945 Proctor, Milton 1998-99-200-01 Provenzano, Joseph S. 1961-62-63 Ptacek, E.H. 1915-16-17 Placek, L.D. 1916-17-19 Puetz, Nick 2011-12 Pufford, William J. 1957 Puls, Spencer A. 1961-62-63 Purvis, Tony 2006-07-08 Quarles, Aubrey 2008, 2010 Quick, William 1940-41-42 Quinlan, A.W. 1919 R Raemer, Norbert 1939-40-41 Raemer, Norbert 1939-40-41 Rainman, Joseph 1951-52 Rainsberger, Ellis D. 1955-56-57 Randalls, Le. 1907-08 Randels, H.M. 1918-19-20 Randels, H.M. 1918-19-20 Randols, Lee W. 1915-16-17 Rankin, George C. 1935-36-37 Raph, James A. 1966. | OL O |
| Prince, Edward 2008. Pritchard, William R. 1945 Proctor, Milton 1998-99-2000-01 Provenzano, Joseph S. 1961-62-63 Placek, E. H. 1915-16-17 Placek, L. D. 1916-17-19 Puetz, Nick 2011-12 Pulford, William J. 1957 Puls, Spencer A. 1961-62-63 Purvis, Tony 2006-07-08 Q Q Quarles, Aubrey 2008, 2010. Quick, William 1940-41-42 Quinlan, A.W. 1919 R Raemer, Norbert 1939-40-41 Raemer, Wilfrid M. 1949-50 Rainman, Joseph 1951-52. Rainsberger, Elis D. 1955-56-57 Randalls, C.E. 1907-08 Randels, H. M. 1918-19-20 Randels, Lew 1915-16-17 Randolph, Thomas 1990-91-92-93 Rankin, George C. 1935-36-37 Ranpo, James A. 1966. Raspet, 1966. Rasetar, Edward 1946. | OL O |
| Prince, Edward 2008. Pritchard, William R. 1945 Proctor, Milton 1998-99-2000-01 Provenzano, Joseph S. 1961-62-63 Placek, E. H. 1915-16-17 Placek, L. D. 1916-17-19 Putez, Nick 2011-12 Pulford, William J. 1957 Puls, Spencer A. 1961-62-63 Purvis, Tony 2006-07-08 Q Quarles, Aubrey 2008, 2010 Quick, William 1940-41-42 Quinlan, A.W. 1919 R Raemer, Norbert 1939-40-41 Raemer, Wilfrid M. 1949-50 Rainman, Joseph 1951-52 Rainaberger, Ellis D. 1955-56-57 Randels, Lee W. 1915-16-17 Randels, Lee W. 1915-16-17 Randels, Lee W. 1915-16-17 Randels, Lee W. 1915-16-17 Randolph, Thomas 1990-91-92-93 Rankin, George C. 1935-36-37 Rapp, James A. 1966 Rassetar, Edward 1946 Ratliff, G.T. 1910 | OL O |
| Price, Killiam 1988-89-90-91 Prince, Edward 2008 | OL O |



| Raymer, Donald 2006 | TE | Schmuecker, Ryan 2003 | 0L | Snipes, Attrail 2008-09 | WR | Switzer, Phil 1978-79-81-82 | CB |
|---------------------------------|-----|------------------------------------|-----|-------------------------------------|----|----------------------------------|-------|
| Reed, Chaquil 2012 | DL | Scholz, W.T. 1904-05-05 | FB | Snodgrass, Jeff 2005-06 | PK | Switzer, Veryl A. 1951-52-53 | НВ |
| Reed, Jack 2008-09 | | Schooley, Frank L. 1930 | | Snyder, Eugene 1940-46 | | , . , | |
| Reed, Myron W. 1924-25-26 | | Schrag, Andy 1985-86 | | Snyder, John M. 1961 | HR | T | |
| | | | | | | T. I. III 0 0 1007 00 00 | DI /0 |
| Reed, Renneth 1984-85 | | Schroeder, Loren 1945 | | Snyder, Sean 1991-92 | Р | Tackwell, C.O. 1927-28-29 | |
| Rees, Brian 1991-92-93 | | Schuster, Steve 1978-79-80 | DB | Socolofsky, Charles R. 1937 | | Tanha, Reza 1989 | |
| Reese, Tank 2001-02 | DT | Schuster, W.A. 1911-12 | | Socolofsky, Homer 1942 | C | Tannahill, Travis 2009-10-11-12 | TE |
| Reid, Lawrence 1946 | WR | Schwerdt, John 1950 | | Solmos, John A. 1958-59-60 | QB | Taylor, Cecil R. "Corky" 1951-54 | НВ |
| Repstine, Marvin 1942 | | Schwerdt, Tim 2005-07 | PK | Solt, Brandon 2001-02 | | Taylor, Doug 1979-80 | |
| Rettele. Ben 2000-01-02-03 | | Schwieger, Tyson 1992-93-94-95 | | Solt, Ronald B. 1972-73-74 | | Taylor, Keenan 2010-11-12 | |
| , | | | | | | | |
| Reves, Grant 2000 | | Schwinn, Jeff 2002-03 | | Spagnoletti, Pat C. 1954 | | Telford, Don M. 1928 | |
| Reyer, Tim 2004-05-06-07 | P | Scobey, Josh 2000-01 | RB | Spani, Gary 1974-75-76-77 | LB | Terrell, Kadero 2010 | DE |
| Rheem, Jamie 1996-97-99-2000 | K | Scobey, Roscoe 1974-75-76 | RB | Spare, David R. 1973-74 | K | Terry, James 2002-03 | WR |
| Rheem, Joe 2001-02-03-04 | | Sconce, Lloyd 1934 | | Sparks, 1898-99 | | Teter, Robert E. 1931 | |
| Rhoades, James A. 1953 | | Scott, Cephus 1997 | | Sparks, Dan P. 1981-82-83 | DT | Tetuan. Jesse 2002-03-04-05 | DD |
| | | | | | | | |
| Rhodes, Lodis 1965-66-67 | | Scott, Clarence B. 1968-69-70 | | Specht, David W. 1972-73-74 | | Thalmann, Drew 1998-99-2000-01 | |
| Rice, Cedric E. 1966 | Е | Scott, Dimitrie 1985-86-88-89 | DB | Speer, W.G. 1908-09-10 | НВ | Thomas, Daniel 2009-10 | RB |
| Rich, Billy J. 1959-60 | HB | Scott, Fred E. 1959 | F | Speer, W. G., Jr. 1937-38 | FB | Thomas, Darius 2009 | DB |
| Richards, Edward C. 1907 | | Scott, Robert E. 1973 | | Speight, James R. 1957-58 | | Thomas, Kim K. 1973-74 | |
| Richards, James C. 1907 | | Scott, Robert L. 1969 | | Spence, Neal B. 1961-62 | | Thomas, Leroy G. 1972 | |
| | TD | | | | | | ГD |
| Richards, Terry 1989 | | Searles, Joseph L. 1961-62 | | Spencer, W.H. 1898-99-1900-01 | | Thompson, Bert 1900-04 | |
| Richardson, James O. 1976-77 | FB | Sears, Maurice 1920-21-22 | FB | Sperry, Bryan 1943 | | Thompson, Chris 1988 | DB |
| Richardson, John W. 1959-60-61 | HB | Sebring, Harold 1920-21-22 | E | Sperry, Kenneth 1943 | | Thompson, R. 1900 | |
| Ricketts, James E. 1982-83-84 | | Sechler, Phillip 1942 | | Spexarth, Gerard 2005-06-07-08 | 01 | Thompson, Tramaine 2010-11-12 | WR |
| Riechers, Harold D. 1957 | | Secrest, Edmund R. 1901 | | Spiller, Monty 1995-96-97 | | Thornborrow, Charles 1950 | |
| | | Seelye, Melvin 1938-39 | OD | | | | |
| Riederer, Russell 1977 | | | | Springer, Don 1925-26-27 | | Thurmond, Maurice 2001-02-03-04 | |
| Riggs, Richard A. 1962-63-64 | | Seib, Brad 1990-91-92-93 | | Sprinkle, Charles R. 1956 | | Tidwell, Ralph E. 1949 | RB |
| Robb, Jim 1948 | Е | Seiler, Blake 2004-05-06 | DE | Sproles, Darren 2001-02-03-04 | RB | Tigner, Dahrnaz 2008-09 | LB |
| Roberson, Ell 2000-01-02-03 | OR | Seiwert, Darrin 2007-08 | TF | Squires, David 1993-94 | G | Timmons, Andrew 1992-93-95-96 | DT |
| Roberts, Mike 1974-75 | | Sekona, Hansen 2008-09 | | St. Felix, Mark 2011 | | Timmons, Max 1940-41 | |
| | | | | | | | ED. |
| Roberts, Thomas C. 1969-70 | | Seng, Augustus W. 1906-07-08-09-10 | | Stahl, E.G. 1910-11-12 | | Tiro, Anthony 1957-58-59 | |
| Robertson, John 1999-2000-01 | | Severino, Anthony F. 1968-69 | | Stahura, Edward 1952 | | Togiai, Jerry 2000-01 | |
| Robertson, Johnny M. 1969-70-71 | DB | Sewell, Ken 1985 | G | Staib, Harry J. 1922 | I | Tolbert, Lawrence 1986-87-88 | WR |
| Robinson, DeAndrea 1997-98 | | Sexton, Curry 2011-12 | WR | Stange, Russ 1987-88 | | Tolin, Ernest D. 1945 | |
| Robinson, DeVane 1998-99-2000 | | Shaffer, Don 1941 | | Stansell, Roderick 1986 | | Toluao, Kilisimasi 1981-82 | ГD |
| | | | IID | | | | |
| Robinson, Harold A. 1949-50 | | Shaffer, Leland K. 1931-32-34 | | Stark, Arthur R. 1921-22-23 | | Tombaugh, Simon J. 1924-25-26 | |
| Robinson, James 1978-79-81 | DB | Shaffer, R.W. 1911-12-13 | | Starns, Francis Warren 1949-50-51 | | Torbett, David 1949-50 | |
| Robinson, Logan 2006-07 | 0L | Sharp, Guy "Jack" 1946 | E | Stauffer, Marion W. 1920-21 | I | Towers, Richard 1950-51-52 | НВ |
| Roda, Carl O. 1916-17-19 | | Shaternick, Dean A. 1968-69-70 | | Stauffer, Maurice I. 1906 | | Towler, R.T. 1908-09-10 | |
| | | Shaw, Wilbert 1966-67 | | Stealey, Ted R. 1971-72 | DD | Towler, William G. 1927-28-29 | |
| Roda, Daniel P. 1966-68 | l | | | | | | E |
| Rodell, E.N. 1927 | _ | Shine, Roy 1974-75-76 | | Steelman, Alan D. 1968-69-70 | | Towne, N.L. 1901 | |
| Rodman, Ivan F.,Jr. 1954-55 | T | Shockey, Richard 1951 | | Stefan, Brock 1995 | DT | Travis, Scott 1988 | DE |
| Roether, Douglas D. 1953-54-55 | FB | Shull, Andrew 2000-01-02-03 | DE | Stehley, Donald R. 1949 | НВ | Trojovsky, Art 1946 | C |
| Rogers, Cecil 1950 | | Shull, Dave 1914 | | Stehley, Jim 1947-48-49 | | Trujillo, Zach 2011-12 | |
| Rogers, Jim 1976 | | Sicks, Frank 1939 | D | | | Truman, Jonathan 2011-12 | |
| | | | | Steinbach, Ray E. 1945 | 20 | | |
| Rohleder, Kevin 2007-08-09-10 | | Sidorfsky, Frank 1911-12-13 | НВ | Steiner, Carl Regan 1973-74-75 | | Tucker, Allen 1929 | |
| Rokey, Ned 1941-42 | FB | Sidorfsky, Henry 1899-1900-01 | | Steiner, John 1921-22-23 | G | Tuggle, Justin 2011-12 | LB |
| Rokey, Raymond 1940-41 | | Simeta, Mike 1980-82 | DT | Steinhur, 1901 | | Tullos, J.O. 1898 | |
| Roland, Justin 2006-07 | I R | Simmons, Marvin 2004 | | Steininger, Paul D. 1972 | G | Tullos, W.G. 1898 | |
| Romano, Chad 1993-94-95-96 | | Simms, G. 1911-12 | LD | | | | 0 |
| | | | FD | Stephens, Logan 2012 | | Turner, Brad 1980-81 | |
| Romero, Ray R. 1947-48-49 | | Simms, Merle H. 1908-10 | | Stephenson, Alvin H. 1929-30-31 | | Turner, Lewis 1940-46 | |
| Rons, Leo 1948 | QB | Simon, Shaun 2011 | 0L | Stephenson, Milford 1997-98-99-2000 | Т | Tuttle, John R. 1973-74 | |
| Ronsick, Mike 1999-2000 | Р | Simoneau, Jeff 1992 | NT | Stevens, Jeff 1980-81 | DT | Tyler, DeRon 1999-2000-01 | CB |
| Rooker, Brad 2005-06-07 | | Simoneau, Mark 1996-97-98-99 | | Stevens, Ronald L. 1968-69 | C | , , , | |
| Rooks, Tavon 2012 | | Simpson, 1901 | | Steves, Ray R. 1945 | | U | |
| | | | - | | | | |
| Root, Frank P. 1913 | | Simpson, Clare L. 1951-54 | | Stewart, Andrew J. 1957 | | Ūlutu, Tiny 1995 | |
| Roots, Harvey G. 1908-09-10 | | Simpson, Evan 1990-91 | | Stewart, David 1979 | | Underwood, Alan K. 1961 | |
| Rose, David 2002-03-04 | DB | Sims, Fred 1936-37 | QB | Stewart, Xzavier 2007-08 | DT | Underwood, Todd 1983 | G |
| Rose, Robert 2011 | RR | Sims, Ted 2003-04-05 | | Sticher, Henry 1898 | | Ungles, James 1944 | |
| Ross, Randall 1968-69 | | Singletary, Reggie L. 1981-82-83 | | Stinson, Jaydee F. 1956-57 | C | Unruh, Brock 2006-07-08 | |
| | | | | | | | |
| Ross, Stan 1974-75-76 | | Singletary, Vantz 1987-88 | | Stiverson, Boston 2012 | | Urban, John 1997 | K |
| Rossello, Ronald A. 1968 | | Sinisi, Matthew F. 1965 | | Stocks, Wilbur A. 1953-54-55 | | v | |
| Rossman, Brooks 2007-08 | PK | Sinovic, Bill 1975-76 | K | Stolte, John A. 1958-59 | I | V | |
| Rothwell, D. Fred 1971-72-73 | C | Siirila, Paul A. 1958 | | Stone, Tige 1998 | | Vader, Jay J. 1967-69 | DF |
| Rowe, Andrae 1997-98 | | Sjogren, Robert D. 1962-63-64 | | Stone, Tim 1983-84-85 | | Vader, Joseph N. 1957-58-59 | |
| Running, Mitch 1992-93-94-95 | | Skaer. Dean A. 1957-58 | | Stoner, Oren P. 1933-34 | | | |
| | | | | | | Vajnar, Jason 1989-90 | |
| Rusher, James F. 1954-55 | | Skinner, Emmett W. 1914-15-16 | | Stonner, John 1983-84-85 | | Vale, Joe 1910 | |
| Russell, Dougal 1932-33 | | Slattery, F.A. 1915-16 | | Stover, Harold 1926-27 | Т | Valentine, Grant 2009 | |
| Russell, Mike 1983-84 | TE | Slaughter, Blake 2009-10-11 | LB | Strahm, Gregory P. 1981-83-84-85 | FB | Valentine, Keithen 2008-09 | RB |
| Ruzich, Dan M. 1980-81-82 | | Slyter, Ray Kenneth 1960 | | Straten, George 1937 | | Van Boening, Simon 2000 | |
| Ruzich, Mike 1979-80 | | Smargiasso, Jason 1990-91-92. | | Straw, Carl 1988-89-90 | QB | Vanover, Russ 2002-03-04 | |
| | 1 | Smedley, 1897 | db | Stringer, Nick 2006-07-08-09 | dD | | |
| Ryan, C.H. 1901 | | | | | | Vargon, Michael 1942-46 | |
| • | | Smerchek, John F. 1926 | | Strozier, Arthur 1965-66-67 | | Vay, Allen R. 1971 | |
| 2 | | Smith, Alan 1987-88 | DT | Strozier, Noah 2006 | WR | Veatch, Laird 1990-91-93-94 | LB |
| Saba, Ayo 2002-03-04-05 | FB | Smith, Billy Ray 1990 | DE | Stryker, Adrian 2008-09 | DB | Venables, Brent 1991-92 | I B |
| Saey, Tom 1980 | | Smith, Brodrick 2010-11 | | Stucky, John R. 1968-69 | | Vidricksen, Casev 1997 | |
| Salat, Leo W. 1965-66-67 | | Smith, Chris 1986. | | Stucky, Roger N. 1972-74 | nr | Viers, Perry 1974-75-76 | |
| | | | | Ctull Debort W. 1000 CC C7 | VL | | |
| Salmans, Oliver 1991-92 | | Smith, David 1983-84 | | Stull, Robert W. 1965-66-67 | | Viers, Trevor 2007, 2009-10 | |
| Sams, Daniel 2012 | | Smith, George Lee 1947-48-49 | QB | Sua, John 2011-12 | | Villarreal, Raul 1981-82 | |
| Sand, Gerald A. 1956-57 | T | Smith, J.J. 1991-92-93-94 | | Sublette, Chris 1991-92-94 | | Voegeli, Jacob 2005 | |
| Sander, Charles 1984-85 | | Smith, Jean 1944 | НВ | Sullivan, G.J. 1915-17 | | Voelker, Jordan 2010-11 | |
| Sanders, Robert E. 1927 | | Smith, Jeff 1992 | | Sundgren, Eugene 1933-34 | | Voelker, Randall L. 1981-82-83 | |
| | 0 | | | | | | |
| Sanders, R.F. 1930 | DD. | Smith, Kenny 1980 | | Sura, Patrick 1980 | | Vohoska, Kevin R. 1971-72-73 | |
| Sanft, Vili 1990 | | Smith, Linus Burr 1921 | | Swanson, Wallace 1939-40 | | Vrooman, John L. 1965-66 | LB |
| Sanner, Monty R. 1972 | DE | Smith, Mario 1993-94-95-96 | FS | Swartz, M. Burdette 1921-22-23 | QB | | |
| Scanlon, W. J. 1913-14 | | Smith, Michael 1988-89-90-91 | WR | Swartz, Price K. 1928-29-30 | | W | |
| Schiller, Rod 1990-92-93-94 | | Smith, Paul Robert 1972-73-74-75 | | Swazer, Thad 1995-96 | | Waddick, 1898 | |
| Schinder, Ira 1921-22-23 | | Smith, Raymond 1924-25 | | Swedberg, Tyler 1992 | | Wade, Alonzo 1974 | WD |
| | | | | | DD | | |
| Schirmer, David 1946-47 | | Smith, Robert E. 1951-52-53 | | Sweeney, Terrence 2009-10 | | Wade, Dewey 1951-52 | |
| Schmidt, Burton W. 1953-54-55 | | Smith, Scott 1990 | | Swift, Justin 1995-96-97-98 | | Wade, Jay 1985 | |
| Schmidt, Robert L. 1957 | G | Smith, Sheldon 2009, 2011 | WR | Swim, Gary 1987-89 | | Wafford, Greg 2005-06 | 0T |
| Schmitz, Elmer 1985 | | Smith, Thomas Eugene 1948 | | Switzer, Calvin S. 1981-82-83-84 | G | Wagner, George S. "Doc" 1896-97 | |
| Schmitz, Henry W. 1920-21 | | Smith, Thomas F. 1952-53 | | Switzer, Marvin 1974-75-76 | | Wagner, Bradley 1976-77 | Т |
| | | | | | | | |



| Wakefield, Mike 1975-76-77 | (|
|---|--|
| Walczak, Alexander M. 1966-67 | |
| Walker, Bobby 2001-02 | |
| Walker, Carroll 1904-05-06 | |
| Walker, James 1977-78-79-80 | |
| Walker, Jonathon L. 1955 | |
| Walker, Ken 1930 | L |
| Walker, Lance 1990-92 | WE |
| Walker, Reggie 2005-06-07-08 | |
| | |
| Walker, Tre 2010-11-12 Wall, William 1950 | |
| Wallana David 1000 05 06 07 | 1 Ι |
| Wallace, David 1983-85-86-87 | LI |
| Wallace, Jack P. 1949-50 | |
| Wallace, Mike K. 1981-82-83-84 | WI |
| Wallace, Lawrence "Taco" 2002 | |
| Wallerstedt, Chad 2001 | |
| Wallerstedt, Matt 1984-85-86-87 | |
| Walling, Thurman 1942 | |
| Walters, Ralph E. 1960 | |
| Ward, Nick 2011 | |
| Warren, Dick 1983-84-85 | |
| Warren, Doug 1988-89-90-91 | |
| Warren, Kenneth W. 1934-35-36 | |
| Warren, Nick 1998-99-2000-01 | |
| Wasemiller, Timothy G. 1973-74-75 | |
| Washington, Greg 1988 | WF |
| Washington, Rashad 2000-01-02-03 | |
| Washington, Steve 1999-2000-01-02 | |
| Wassberg, Ivan 1934-35-36 | |
| Watkins, James 1940-41 | |
| Watkins, John W. 1967 | (|
| Watson, John 1945 | |
| Watson, Paul 1988-89-90-91 | |
| Watts, Freddie 1961 | QE |
| Watts, Marcus 2004-05-06-07 | |
| Weatherby, David J. 1944 | |
| Webb, Allen 2004-05 | |
| Webber, Henry G. 1922-23 | |
| Weber, Stanley J. 1980-83-84 | QE |
| Weber, Stanton 2012 | |
| Webster, Ronnie 1944-47 | |
| Wecker, Michael A. 1973 | |
| Wegerer, Louis W. 1973-74-75 | |
| Wehrle, L.P. 1911-12-13 | (|
| Wehrman, Casey 1995-96-97 | LE |
| W I 0 II 1000 07 00 00 | LE |
| Wehrman, Shelby 1996-97-98-99 | |
| Weibert, Wade 2009-10 | 01 |
| Weibert, Wade 2009-10 Weiler William 1945 | |
| Weibert, Wade 2009-10 Weiler, William 1945 Weiner, Bernard 1938-39-40 | |
| Weibert, Wade 2009-10 Weiler, William 1945 Weiner, Bernard 1938-39-40 Weiner, Michael 2004 | (|
| Weibert, Wade 2009-10 | |
| Weibert, Wade 2009-10. Weiler, William 1945 Weiner, Bernard 1938-39-40. Weiner, Michael 2004 Weiner, Todd 1995-96-97 Weinhold, Dennis G. 1972 | (|
| Weibert, Wade 2009-10. Weiler, William 1945 Weiner, Bernard 1938-39-40. Weiner, Michael 2004 Weiner, Todd 1995-96-97 Weinhold, Dennis G. 1972 Welch, John 1984-85-86. | (|
| Weibert, Wade 2009-10. Weiler, William 1945 Weiner, Bernard 1938-39-40. Weiner, Michael 2004 Weiner, Todd 1995-96-97 Weinhold, Dennis G. 1972 | (|
| Weibert, Wade 2009-10. Weiler, William 1945 Weiner, Bernard 1938-39-40. Weiner, Michael 2004. Weiner, Todd 1995-96-97 Weinhold, Dennis G. 1972. Welch, John 1984-85-86. Weller, Harold R. 1928-29-33. | QE/HE |
| Weibert, Wade 2009-10. Weiler, William 1945 Weiner, Bernard 1938-39-40. Weiner, Todd 1995-96-97 Weinhold, Dennis G. 1972 Welch, John 1984-85-86. Weller, Harold R. 1928-29-33 Wells, Eddie D. 1916 Wells, Forrest N. 1968-69 | QE |
| Weibert, Wade 2009-10 Weiler, William 1945 Weiner, Bernard 1938-39-40 Weiner, Michael 2004 Weiner, Todd 1995-96-97 Weinhold, Dennis G. 1972 Weich, John 1984-85-86. Weller, Harold R. 1928-29-33 Wells, Eddie D. 1916 Wells, Forrest N. 1968-69 Wells, John J. 1971-72-73 | QE |
| Weibert, Wade 2009-10. Weiler, William 1945 Weiner, Bernard 1938-39-40. Weiner, Inichael 2004 Weiner, Todd 1995-96-97 Weinhold, Dennis G. 1972 Weich, John 1984-85-86. Weller, Harold R. 1928-29-33 Wells, Eddie D. 1916 Wells, Forrest N. 1968-69 Wells, John J. 1971-72-73 Wentling, Wade A. 1978-79-80-82. | QE/HE |
| Weibert, Wade 2009-10. Weiler, William 1945 Weiner, Bernard 1938-39-40. Weiner, Inichael 2004. Weiner, Todd 1995-96-97 Weinhold, Dennis G. 1972 Welch, John 1984-85-86. Weller, Harold R. 1928-29-33 Wells, Eddie D. 1916 Wells, Forrest N. 1968-69 Wells, John J. 1971-72-73 Wentling, Wade A. 1978-79-80-82 Wentzel, Mark 1985-86. | QE |
| Weibert, Wade 2009-10. Weiler, William 1945 Weiner, Bernard 1938-39-40. Weiner, Michael 2004. Weiner, Todd 1995-96-97. Weinhold, Dennis G. 1972. Welch, John 1984-85-86. Weller, Harold R. 1928-29-33. Wells, Eddie D. 1916 Wells, Forrest N. 1968-69. Wells, John J. 1971-72-73. Wentling, Wade A. 1978-79-80-82. Wentzel, Mark 1985-86. Wentzel, Scott W. 1981-82-84-85. | QE |
| Weibert, Wade 2009-10 Weiler, William 1945 Weiner, Bernard 1938-39-40 Weiner, Bernard 1938-39-40 Weiner, Todd 1995-96-97 Weinhold, Dennis G. 1972 Weich, John 1984-85-86. Weller, Harold R. 1928-29-33 Wells, Eddie D. 1916 Wells, Forrest N. 1968-69 Wells, John J. 1971-72-73 Wentling, Wade A. 1978-79-80-82 Wentzel, Mark 1985-86 Wentzel, Scott W. 1981-82-84-85 Wertzberger, Melvin H. 1931-32-33 | |
| Weibert, Wade 2009-10. Weiler, William 1945 Weiner, Bernard 1938-39-40. Weiner, Inichael 2004 Weiner, Todd 1995-96-97 Weinhold, Dennis C. 1972 Weich, John 1984-85-86. Weller, Harold R. 1928-29-33 Wells, Eddie D. 1916 Wells, Forrest N. 1968-69 Wells, John J. 1971-72-73 Wentling, Wade A. 1978-79-80-82. Wentzel, Mark 1985-86 Wentzel, Scott W. 1981-82-84-85 Wertzberger, Melvin H. 1931-32-33 Wesley, Martez 1998-99-2000 | QQ |
| Weibert, Wade 2009-10 Weiler, William 1945 Weiner, Bernard 1938-39-40 Weiner, Bernard 1938-39-40 Weiner, Todd 1995-96-97 Weinhold, Dennis G. 1972 Weich, John 1984-85-86. Weller, Harold R. 1928-29-33 Wells, Eddie D. 1916 Wells, Forrest N. 1968-69 Wells, John J. 1971-72-73 Wentling, Wade A. 1978-79-80-82 Wentzel, Mark 1985-86 Wentzel, Scott W. 1981-82-84-85 Wertzberger, Melvin H. 1931-32-33 | QQ |
| Weibert, Wade 2009-10 Weiler, William 1945 Weiner, Bernard 1938-39-40 Weiner, Michael 2004 Weiner, Michael 2004 Weiner, Michael 2004 Weiner, Todd 1995-96-97 Weinhold, Dennis G. 1972 Welch, John 1984-85-86. Weller, Harold R. 1928-29-33 Wells, Eddie D. 1916 Wells, Forrest N. 1968-69 Wells, John J. 1971-72-73 Wentling, Wade A. 1978-79-80-82 Wentzel, Mark 1985-86 Wentzel, Scott W. 1981-82-84-85 Wertzberger, Melvin H. 1931-32-33 Wesley, Martez 1988-99-2000 Weybrew, Neil 1930-31-32 Whearty, Riley R. 1935-36 | |
| Weibert, Wade 2009-10 Weiler, William 1945 Weiner, Bernard 1938-39-40 Weiner, Michael 2004 Weiner, Todd 1995-96-97 Weinhold, Dennis G. 1972 Weich, John 1984-85-86 Weller, Harold R. 1928-29-33 Wells, Eddie D. 1916 Wells, Forrest N. 1968-69 Wells, John J. 1971-72-73 Wentling, Wade A. 1978-79-80-82 Wentzel, Mark 1985-86 Wentzel, Scott W. 1981-82-84-85 Wertzberger, Melvin H. 1931-32-33 Wesley, Martez 1998-99-2000 Weybrew, Neil 1930-31-32 Whearty, Riley R. 1935-36 Whedon, Edwin F. 1915-36 | QI Q |
| Weibert, Wade 2009-10. Weiler, William 1945 Weiner, Bernard 1938-39-40. Weiner, Inichael 2004 Weiner, Todd 1995-96-97 Weinhold, Dennis C. 1972 Weich, John 1984-85-86. Weller, Harold R. 1928-29-33 Wells, Eddie D. 1916 Wells, Forrest N. 1968-69 Wells, John J. 1971-72-73 Wentling, Wade A. 1978-79-80-82. Wentzel, Mark 1985-86 Wentzel, Sooth W. 1981-82-84-85 Wentzels, Sooth W. 1981-82-84-85 Wertzberger, Melvin H. 1931-32-33 Wesley, Martez 1998-99-2000 Weybrew, Neil 1930-31-32 Whearty, Riley R. 1935-36 Whedon, Edwin F. 1916-17. Wheeler, Mike 1989 | QI Q |
| Weibert, Wade 2009-10. Weiler, William 1945 Weiner, Bernard 1938-39-40. Weiner, Inichael 2004 Weiner, Todd 1995-96-97 Weinhold, Dennis G. 1972 Welch, John 1984-85-86. Weller, Harold R. 1928-29-33 Wells, Eddie D. 1916 Wells, Forrest N. 1968-69 Wells, John J. 1971-72-73 Wentling, Wade A. 1978-79-80-82 Wentzel, Mark 1985-86 Wentzel, Mark 1985-86 Wertzberger, Melvin H. 1931-32-33 Wesley, Martez 1998-99-2000 Weybrew, Neil 1930-31-32 Whaarty, Riley R. 1935-36. Whedon, Edwin F. 1916-17. Wheeler, Mike 1989 Whipple, CE. 1905 | Qt Q |
| Weibert, Wade 2009-10 Weiler, William 1945 Weiner, Bernard 1938-39-40 Weiner, Michael 2004 Weiner, Michael 2004 Weiner, Todd 1995-96-97 Weinhold, Dennis G. 1972 Welch, John 1984-85-86. Weller, Harold R. 1928-29-33 Wells, Eddie D. 1916 Wells, Forrest N. 1968-69 Wells, John J. 1971-72-73 Wentling, Wade A. 1978-79-80-82 Wentzel, Mark 1985-86 Wentzel, Scott W. 1981-82-84-85 Wertzberger, Melvin H. 1931-32-33 Wesley, Martez 1998-99-2000 Weybrew, Neil 1930-31-32 Wheatry, Riley R. 1935-36 Whedon, Edwin F. 1916-17 Wheeler, Mike 1989 Whipple, C.E. 1905 Whipple, C.E. 1905 Whipple, C.E. 1905 Whipple, C.E. 1905 | Of Other Control of Co |
| Weibert, Wade 2009-10. Weiler, William 1945 Weiner, Bernard 1938-39-40. Weiner, Bernard 1938-39-40. Weiner, Todd 1995-96-97 Weinhold, Dennis G. 1972. Welch, John 1984-85-86. Weller, Harold R. 1928-29-33 Wells, Eddie D. 1916 Wells, Forrest N. 1968-69 Wells, John J. 1971-72-73 Wentling, Wade A. 1978-79-80-82 Wentzel, Mark 1985-86 Wentzel, Koott W. 1981-82-84-85 Wertzberger, Melvin H. 1931-32-33 Wesley, Martez 1998-99-2000 Weybrew, Weil 1930-31-32 Whearby, Riley R. 1935-36. Whedon, Edwin F. 1916-17 Wheeler, Mike 1989 Whipple, C.E. 1905 Whipple, C.E. 1905-09-10 White, Corey 2001-02 | |
| Weibert, Wade 2009-10. Weiler, William 1945 Weiner, Bernard 1938-39-40. Weiner, Inichael 2004 Weiner, Todd 1995-96-97 Weinhold, Dennis G. 1972 Welch, John 1984-85-86. Weller, Harold R. 1928-29-33 Wells, Eddie D. 1916 Wells, Forrest N. 1968-69 Wells, John J. 1971-72-73 Wentling, Wade A. 1978-79-80-82 Wentzel, Mark 1985-86 Wentzel, Scott W. 1981-82-84-85 Wentzerger, Melvin H. 1931-32-33 Wesley, Martez 1998-99-2000 Weybrew, Neil 1930-31-32 Wheatry, Riley R. 1935-36 Whedon, Edwin F. 1916-17 Wheeler, Mike 1989 Whipple, C.E. 1905 Whipple, G.E. 1908-09-10 White, Corey 2001-02 White, Lindbergh 1972 | |
| Weibert, Wade 2009-10 Weiler, William 1945 Weiner, Bernard 1938-39-40 Weiner, Bernard 1938-39-40 Weiner, Michael 2004 Weiner, Todd 1995-96-97 Weinhold, Dennis G. 1972 Weich, John 1984-85-86. Weller, Harold R. 1928-29-33 Wells, John J. 1971-72-73 Wells, John J. 1971-72-73 Wentling, Wade A. 1978-79-80-82 Wentzel, Mark 1985-86 Wentzel, Scott W. 1981-82-84-85 Wertzeberger, Melvin H. 1931-32-33 Wesley, Martez 1998-99-2000 Weybrew, Neil 1930-31-32 Whearty, Riel 1930-31-32 Whearty, Riel P. 1935-36 Whedon, Edwin F. 1916-17 Wheeler, Mike 1989 Whitple, CE. 1905 Whipple, G.E. 1908-09-10 White, Lordwale 1976 White, Lindbergh 1972 White, Michael D. 1965 | |
| Weibert, Wade 2009-10 Weiler, William 1945 Weiner, Bernard 1938-39-40 Weiner, Bernard 1938-39-40 Weiner, Todd 1995-96-97 Weinhold, Dennis G. 1972 Weich, John 1984-85-86. Weller, Harold R. 1928-29-33 Wells, Eddie D. 1916 Wells, Forrest N. 1968-69 Wells, John J. 1971-72-73 Wentling, Wade A. 1978-79-80-82 Wentzel, Mark 1985-86 Wentzel, Kott W. 1981-82-84-85 Wertzberger, Melvin H. 1931-32-33 Wesley, Martez 1998-99-000 Weybrew, Neil 1930-31-32 Wheaty, Riley R. 1935-36 Whedon, Edwin F. 1916-17 Wheeler, Mike 1989 Whipple, C.E. 1908-09-10 White, Corey 2001-02 White, Lindbergh 1972 White, Michael D. 1965. White, Michael D. 1965. White, Michael D. 1965. White, Michael D. 1965. White, Scott 1983-85-86. | |
| Weibert, Wade 2009-10. Weiler, William 1945 Weiner, Bernard 1938-39-40. Weiner, Inichael 2004. Weiner, Todd 1995-96-97 Weinhold, Dennis G. 1972. Welch, John 1984-85-86. Weller, Harold R. 1928-29-33 Wells, Eddie D. 1916 Wells, Forrest N. 1968-69 Wells, John J. 1971-72-73 Wentling, Wade A. 1978-79-80-82. Wentzel, Mark 1985-86 Wentzel, Mark 1985-86 Wentzel, Wentzel, Wein H. 1931-32-33 Wesley, Martez 1998-99-2000 Weybrew, Neil 1930-31-32 Whearty, Riley R. 1935-36. Whedon, Edwin F. 1916-17 Wheeler, Mike 1989 Whipple, C.E. 1905 Whipple, G.E. 1908-09-10 White, Corey 2001-02. White, Lindbergh 1972 White, Michael D. 1965 White, Scott 1983-86. White, Scott 1983-86. | |
| Weibert, Wade 2009-10 Weiler, William 1945 Weiner, Bernard 1938-39-40 Weiner, Bernard 1938-39-40 Weiner, Todd 1995-96-97 Weinhold, Dennis G. 1972 Weich, John 1984-85-86. Weller, Harold R. 1928-29-33 Wells, Eddie D. 1916 Wells, Forrest N. 1968-69 Wells, John J. 1971-72-73 Wentling, Wade A. 1978-79-80-82 Wentzel, Mark 1985-86 Wentzel, Kott W. 1981-82-84-85 Wertzberger, Melvin H. 1931-32-33 Wesley, Martez 1998-99-000 Weybrew, Neil 1930-31-32 Wheaty, Riley R. 1935-36 Whedon, Edwin F. 1916-17 Wheeler, Mike 1989 Whipple, C.E. 1908-09-10 White, Corey 2001-02 White, Lindbergh 1972 White, Michael D. 1965. White, Michael D. 1965. White, Michael D. 1965. White, Michael D. 1965. White, Scott 1983-85-86. | |
| Weibert, Wade 2009-10 Weiler, William 1945 Weiner, Bernard 1938-39-40 Weiner, Fernard 1938-39-40 Weiner, Michael 2004 Weiner, Todd 1995-96-97 Weinhold, Dennis G. 1972 Weich, John 1984-85-86. Weller, Harold R. 1928-29-33 Wells, Eddie D. 1916 Wells, Forrest N. 1968-69 Wells, John J. 1971-72-73 Wentling, Wade A. 1978-79-80-82 Wentzel, Mark 1985-86 Wentzel, Scott W. 1981-82-84-85 Wertzberger, Melvin H. 1931-32-33 Wesley, Martez 1998-99-2000 Weybrew, Neil 1930-31-32 Wheatly, Riley R. 1935-36 Whedon, Edwin F. 1916-17 Wheeler, Mike 1989 Whipple, C.E. 1905 Whipple, C.E. 1905 Whipple, C.E. 1905-09-10 White, Corey 2001-02 White, Lindbergh 1972 White, Michael D. 1965 White, Scott 1983-85-86 Whitehair, Cody 2012 White, Michael D. 1965 White, Scott 1983-85-86 Whitehair, Cody 2012 White, Mer 1924 | |
| Weibert, Wade 2009-10 Weiler, William 1945 Weiner, Bernard 1938-39-40 Weiner, Bernard 1938-39-40 Weiner, Inchael 2004 Weiner, Todd 1995-96-97 Weinhold, Dennis G. 1972 Weich, John 1984-85-86. Weller, Harold R. 1928-29-33 Wells, Eddie D. 1916 Wells, Forrest N. 1968-69 Wells, John J. 1971-72-73 Wentling, Wade A. 1978-79-80-82 Wentzel, Mark 1985-86 Wentzel, Mark 1985-86 Wentzel, Koott W. 1981-82-84-85 Wertzberger, Melvin H. 1931-32-33 Wesley, Martez 1998-99-2000 Weybrev, Neil 1930-31-32 Whearby, Riley R. 1935-36. Whedon, Edwin F. 1916-17 Wheeler, Mike 1989 Whipple, C.E. 1908-09-10 White, Corey 2001-02 White, Lindbergh 1972 White, Michael D. 1965. Whitehead, Robert I. 1963-54-55 Whitfley, Goby 1976-77-78-79. | |
| Weibert, Wade 2009-10 Weiler, William 1945 Weiner, Bernard 1938-39-40 Weiner, Michael 2004 Weiner, Todd 1995-96-97 Weinhold, Dennis G. 1972 Welch, John 1984-85-86. Weller, Harold R. 1928-29-33 Wells, Eddie D. 1916 Wells, Forrest N. 1968-69 Wells, John J. 1971-72-73 Wentling, Wade A. 1978-79-80-82 Wentzel, Mark 1985-86 Wentzel, Mark 1985-86 Wentzel, Mark 1985-86 Wentzel, Weils, John J. 1931-32-33 Wesley, Martez 1998-99-2000 Weybrew, Neil 1930-31-32 Whearty, Riley R. 1935-36. Whedon, Edwin F. 1916-17 Wheeler, Mike 1989 Whipple, C.E. 1905 Whipple, G.E. 1908-09-10 White, Corey 2001-02 White, Lindbergh 1972 White, Michael D. 1965 White, Corey 2001-02 White, Michael D. 1965 Whitelad, Kern 1924 Whitelad, Kern 1924 Whitelad, Kern 1924 Whitelod, Kern 1924 Whitelod, Kern 1924 Whitlock, Merfe 1938 | C QE QE QE QE QE QE QE |
| Weibert, Wade 2009-10 Weiler, William 1945 Weiner, Bernard 1938-39-40 Weiner, Bernard 1938-39-40 Weiner, Michael 2004 Weiner, Todd 1995-96-97 Weinhold, Dennis G. 1972 Weich, John 1984-85-86. Weller, Harold R. 1928-29-33 Wells, John J. 1916 Wells, Forrest N. 1968-69 Wells, John J. 1971-72-73 Wentling, Wade A. 1978-79-80-82 Wentzel, Mark 1985-86 Wentzel, Mark 1985-86 Wentzel, Mark 1981-82-84-85 Wertzberger, Melvin H. 1931-32-33 Wesley, Martez 1998-99-2000 Weybrew, Meil 1930-31-32 Whearty, Riley R. 1935-36 Whedon, Edwin F. 1916-17 Wheeler, Mike 1989 Whipple, C.E. 1905 Whipple, G.E. 1908-09-10 White, Corey 2001-02 White, Lorder 1983-88-6 Whitehair, Cody 2012 White, Michael D. 1965 Whitehair, Cody 2012 White, Michael D. 1965 Whitehair, Cody 2012 Whitel, Eddy 1976-77-78-79 Whittley, Eddy 1976-77-78-79 Whittley, Eddy 1976-77-78-79 Whittley, Eddy 1976-77-78-79 | C O O O O O O O O O |
| Weibert, Wade 2009-10 Weiler, William 1945 Weiner, Bernard 1938-39-40 Weiner, Bernard 1938-39-40 Weiner, Inichael 2004 Weiner, Todd 1995-96-97 Weinhold, Dennis G. 1972 Weich, John 1984-85-86. Weller, Harold R. 1928-29-33 Wells, Eddie D. 1916 Wells, Forrest N. 1968-69 Wells, John J. 1971-72-73 Wentling, Wade A. 1978-79-80-82 Wentzel, Mark 1985-86 Wentzel, Scott W. 1981-82-84-85 Wertzberger, Melvin H. 1931-32-33 Wesley, Martez 1998-99-2000 Weybrew, Neil 1930-31-32 Wheatry, Riley R. 1935-36 Whedon, Edwin F. 1916-17 Wheeler, Mike 1989 Whipple, C.E. 1908-09-10 White, Corey 2001-02 White, Lindbergh 1972 White, Corey 2001-02 White, Lindbergh 1972 Whitehair, Cody 2012 White, Scott 1983-85-86 Whitehair, Cody 2012 White, Merl 1935-4-55 Whitehead, Robert T. 1953-54-55 Whitley, Eddy 1976-77-78-79 Whitle, Loren 1987-88 | |
| Weibert, Wade 2009-10 Weiler, William 1945 Weiner, Bernard 1938-39-40 Weiner, Bernard 1938-39-40 Weiner, Todd 1995-96-97 Weinhold, Dennis G. 1972 Welch, John 1984-85-86. Weller, Harold R. 1928-29-33 Wells, Eddie D. 1916 Wells, Forrest N. 1968-69 Wells, John J. 1971-72-73 Wentling, Wade A. 1978-79-80-82 Wentzel, Mark 1985-86 Wentzel, Mark 1985-86 Wentzel, Wentzel, Wentzel, Wentzel, Wark 1981-82-84-85 Wertzberger, Melvin H. 1931-32-33 Wesley, Martez 1998-99-2000 Weybrew, Weil 1930-31-32 Whearby, Riley R. 1935-36. Whedon, Edwin F. 1916-17 Wheeler, Mike 1989 Whipple, C.E. 1908-09-10 White, Corey 2001-02 White, Lindbergh 1972 White, Michael D. 1965 Whitelad, Kern 1924 Whitelad, Kern 1924 Whitelad, Kern 1924 Whitley, Goerge C. 1957-88-59 Whittle, Loren 1987-88 Wiggins, George 1929-30-31 | C C C C C C C C C C |
| Weibert, Wade 2009-10 Weiler, William 1945 Weiner, Bernard 1938-39-40 Weiner, Michael 2004 Weiner, Todd 1995-96-97 Weinhold, Dennis G. 1972 Welch, John 1984-85-86. Weller, Harold R. 1928-29-33 Wells, Eddie D. 1916 Wells, Forrest N. 1968-69 Wells, John J. 1971-72-73 Wentling, Wade A. 1978-79-80-82 Wentzel, Mark 1985-86 Wentzel, Mark 1985-86 Wentzel, Mark 1985-86 Wentzel, Weils, John J. 1931-32-33 Wesley, Martez 1998-99-2000 Weybrew, Neil 1930-31-32 Whearty, Riley R. 1935-36. Whedon, Edwin F. 1916-17 Wheeler, Mike 1989 Whipple, C.E. 1905 Whipple, G.E. 1908-09-10 White, Corey 2001-02 White, Lindbergh 1972 White, Michael D. 1965 White, Sort 1933-85-86. Whitelad, Kerr 1924 Whitelad, Kerr 1924 Whitelod, Kerr 1924 Whitle, Goreg 1935-85-59 Whittle, Loren 1948-88 Whiggins, George 1957-88-59 Whittle, Loren 1938-88 Whiggins, George 1929-30-31 Wight, J. W. 1996-97 | C C C C C C C C C C |
| Weibert, Wade 2009-10 Weiler, William 1945 Weiner, Bernard 1938-39-40 Weiner, Michael 2004 Weiner, John 1984-85-86 Welch, John 1984-85-86 Weller, Harold R. 1928-29-33 Wells, Eddie D. 1916 Wells, Forrest N. 1968-69 Wells, John J. 1971-72-73 Wentling, Wade A. 1978-79-80-82 Wentzel, Mark 1985-86 Wentzel, Scott W. 1981-82-84-85 Wertzberger, Melvin H. 1931-32-33 Wesley, Martez 1998-99-2000 Weybrew, Neil 1930-31-32 Wheatry, Riley R. 1935-36 Whedon, Edwin F. 1916-17 Wheeler, Mike 1989 Whipple, C.E. 1905 Whipple, G.E. 1908-09-10 White, Corey 2001-02 White, Lindbergh 1972 White, Michael D. 1965 White, Scott 1983-85-86 Whitehair, Cody 2012 White, Michael D. 1965 White, Scott 1983-85-86 Whitehair, Cody 2012 White, Michael D. 1955 White, Scott 1983-85-86 Whitehair, Cody 2012 White, Eddy 1976-77-78-79 Whitlock, Merle 1938 Wiggins, George 1929-30-31 Wight, J. W. 1996-97 Wilbur, B. N. 1905-07 | |
| Weibert, Wade 2009-10 Weiler, William 1945 Weiner, Bernard 1938-39-40 Weiner, Michael 2004 Weiner, Todd 1995-96-97 Weinhold, Dennis G. 1972 Welch, John 1984-85-86. Weller, Harold R. 1928-29-33 Wells, Eddie D. 1916 Wells, Forrest N. 1968-69 Wells, John J. 1971-72-73 Wentling, Wade A. 1978-79-80-82 Wentzel, Mark 1985-86 Wentzel, Mark 1985-86 Wentzel, Mark 1985-86 Wentzel, Weils, John J. 1931-32-33 Wesley, Martez 1998-99-2000 Weybrew, Neil 1930-31-32 Whearty, Riley R. 1935-36. Whedon, Edwin F. 1916-17 Wheeler, Mike 1989 Whipple, C.E. 1905 Whipple, G.E. 1908-09-10 White, Corey 2001-02 White, Lindbergh 1972 White, Michael D. 1965 White, Sort 1933-85-86. Whitelad, Kerr 1924 Whitelad, Kerr 1924 Whitelod, Kerr 1924 Whitle, Goreg 1935-85-59 Whittle, Loren 1948-88 Whiggins, George 1957-88-59 Whittle, Loren 1938-88 Whiggins, George 1929-30-31 Wight, J. W. 1996-97 | |
| Weibert, Wade 2009-10 Weiler, William 1945 Weiner, Bernard 1938-39-40 Weiner, Michael 2004 Weiner, John 1984-85-86 Welch, John 1984-85-86 Weller, Harold R. 1928-29-33 Wells, Eddie D. 1916 Wells, Forrest N. 1968-69 Wells, John J. 1971-72-73 Wentling, Wade A. 1978-79-80-82 Wentzel, Mark 1985-86 Wentzel, Scott W. 1981-82-84-85 Wertzberger, Melvin H. 1931-32-33 Wesley, Martez 1998-99-2000 Weybrew, Neil 1930-31-32 Wheatry, Riley R. 1935-36 Whedon, Edwin F. 1916-17 Wheeler, Mike 1989 Whipple, C.E. 1905 Whipple, G.E. 1908-09-10 White, Corey 2001-02 White, Lindbergh 1972 White, Michael D. 1965 White, Scott 1983-85-86 Whitehair, Cody 2012 White, Michael D. 1965 White, Scott 1983-85-86 Whitehair, Cody 2012 White, Michael D. 1955 White, Scott 1983-85-86 Whitehair, Cody 2012 White, Eddy 1976-77-78-79 Whitlock, Merle 1938 Wiggins, George 1929-30-31 Wight, J. W. 1996-97 Wilbur, B. N. 1905-07 | C C C C C C C C C C |
| Weibert, Wade 2009-10 Weiler, William 1945 Weiner, William 1945 Weiner, Bernard 1938-39-40 Weiner, Inchael 2004 Weiner, Todd 1995-96-97 Weinhold, Dennis G. 1972 Weich, John 1984-85-86. Weller, Harold R. 1928-29-33 Wells, Eddie D. 1916 Wells, Forrest N. 1968-69 Wells, John J. 1971-72-73 Wentling, Wade A. 1978-79-80-82 Wentzel, Mark 1985-86 Wentzel, Mark 1985-88 Wertzberger, Melvin H. 1931-32-33 Wesley, Martez 1998-99-2000 Weybrew, Neil 1930-31-32 Wheaty, Riley R. 1935-36 Whedon, Edwin F. 1916-17 Wheeler, Mike 1989 Whipple, C.E. 1908-09-10 White, Corey 2001-02 White, Lindbergh 1972 White, Michael D. 1965 White, Scott 1983-85-86 Whitehair, Cody 2012 Whitehad, Robert T. 1953-54-55 Whitlehad, Robert T. 1957-58-59 Whitley, George 1929-30-31 Wight, J.W. 1996-97 Willbur, B. N. 1905-07 Willd, Darrel E. 1982-83 | G QE |
| Weibert, Wade 2009-10 Weiler, William 1945 Weiner, Bernard 1938-39-40 Weiner, Bernard 1938-39-40 Weiner, Inchael 2004 Weiner, Todd 1995-96-97 Weinhold, Dennis G. 1972 Welch, John 1984-85-86 Weller, Harold R. 1928-29-33 Wells, Eddie D. 1916 Wells, Forrest N. 1968-69 Wells, John J. 1971-72-73 Wentling, Wade A. 1978-79-80-82 Wentzel, Mark 1985-86 Wentzel, Mark 1985-86 Wentzel, Scott W. 1981-82-84-85 Wertzberger, Melvin H. 1931-32-33 Wesley, Martez 1998-99-2000 Weybrew, Neil 1930-31-32 Whearby, Riley R. 1935-36 Whedon, Edwin F. 1916-17 Wheeler, Mike 1989 Whipple, C.E. 1905 Whipple, G.E. 1908-09-10 White, Corey 2001-02 White, Lindbergh 1972 White, Michael D. 1965 White, Lord 1983-85-86 Whitehead, Robert T. 1953-54-55 Whitfleld, Kerr 1924 Whitele, Gorge 1938-88 Weignis, George 1929-30-31 Wight, J.W. 1996-97 Willd, Arrel E. 1987-88 Wiggins, George 1929-30-31 Wight, J.W. 1996-97 Willder, Marshall P. 1914-15-16 | C C C C C C C C C C |
| Weibert, Wade 2009-10 Weiler, William 1945 Weiner, Bernard 1938-39-40 Weiner, Bernard 1938-39-40 Weiner, Inchael 2004 Weiner, Todd 1995-96-97 Weinhold, Dennis G. 1972 Welch, John 1984-85-86. Weller, Harold R. 1928-29-33 Wells, Eddie D. 1916 Wells, Forrest N. 1968-69 Wells, John J. 1971-72-73 Wentling, Wade A. 1978-79-80-82 Wentzel, Mark 1985-86 Wentzel, Mark 1985-86 Wentzel, Koott W. 1981-82-84-85 Wertzberger, Melvin H. 1931-32-33 Wesley, Martez 1998-99-2000 Weybrew, Neil 1930-31-32 Whearby, Riley R. 1935-36 Whedon, Edwin F. 1916-17 Wheeler, Mike 1989 Whipple, C.E. 1908-09-10 White, Corey 2001-02 White, Lindbergh 1972 White, Michael D. 1965 Whitelard, Cody 2012 White, Michael D. 1965 Whitelard, Kody 2012 White, Michael D. 1955-88-6 Whitelard, Kody 1976-77-78-79 Whitley, George C. 1957-58-59 Whittley, Eddy 1976-77-78-79 Whitley, George 1929-30-31 Wight, J.W. 1996-97 Wilbur, B.N. 1905-07 Wilbur, Marshall P. 1914-15-16 Wilkins, Lysle 1939-40-41 Wilkins, Lysle 1939-40-41 Wilkinson, Richard K. 1964-65-66 Wilkinson, Richard K. 1964-65-66 | G Q Q Q Q Q Q Q Q Q Q Q Q Q Q Q Q Q Q Q |
| Weibert, Wade 2009-10 Weiler, William 1945 Weiner, Bernard 1938-39-40 Weiner, Michael 2004 Weiner, Michael 2004 Weiner, Michael 2004 Weiner, Todd 1995-96-97 Weinhold, Dennis G. 1972 Weich, John 1984-85-86. Weller, Harold R. 1928-29-33 Wells, Eddie D. 1916 Wells, Forrest N. 1968-69 Wells, John J. 1971-72-73 Wentling, Wade A. 1978-79-80-82 Wentzel, Mark 1985-86 Wentzel, Scott W. 1981-82-84-85 Wentzel, Mark 1981-82-84-85 Wentzel, Wark 1981-32-33 Wesley, Martez 1998-99-2000 Weybrew, Neil 1930-31-32 Wheatry, Riley R. 1935-36 Whedon, Edwin F. 1916-17 Wheeler, Mike 1989 Whipple, C.E. 1905 Whipple, C.E. 1905 Whipple, C.E. 1905-9-10 White, Corey 2001-02 White, Lindbergh 1972 White, Michael D. 1965 White, Scott 1983-85-86 Whitehair, Cody 2012 White, Michael D. 1965 White, Scott 1983-85-86 Whitehair, Cody 2012 White, Eddy 1976-77-78-79 Whitlock, Merle 1938 Whitley, Eddy 1976-77-78-79 Whitlock, Merle 1938 Wiggins, George 1929-30-31 Wight, Ju. W. 1996-97 Wilbur, Marshall P. 1914-15-16 Wilkins, Usik 1939-40-41 Wilkins, Usik 1939-40-41 Wilkins, Ju, 1964-65-66. | G Q Q Q Q Q Q Q Q Q Q Q Q Q Q Q Q Q Q Q |
| Weibert, Wade 2009-10 Weiler, William 1945 Weiner, Bernard 1938-39-40 Weiner, Bernard 1938-39-40 Weiner, Inchael 2004 Weiner, Todd 1995-96-97 Weinhold, Dennis G. 1972 Welch, John 1984-85-86. Weller, Harold R. 1928-29-33 Wells, Eddie D. 1916 Wells, Forrest N. 1968-69 Wells, John J. 1971-72-73 Wentling, Wade A. 1978-79-80-82 Wentzel, Mark 1985-86 Wentzel, Mark 1985-86 Wentzel, Koott W. 1981-82-84-85 Wertzberger, Melvin H. 1931-32-33 Wesley, Martez 1998-99-2000 Weybrew, Neil 1930-31-32 Whearby, Riley R. 1935-36 Whedon, Edwin F. 1916-17 Wheeler, Mike 1989 Whipple, C.E. 1908-09-10 White, Corey 2001-02 White, Lindbergh 1972 White, Michael D. 1965 Whitelard, Cody 2012 White, Michael D. 1965 Whitelard, Kody 2012 White, Michael D. 1955-88-6 Whitelard, Kody 1976-77-78-79 Whitley, George C. 1957-58-59 Whittley, Eddy 1976-77-78-79 Whitley, George 1929-30-31 Wight, J.W. 1996-97 Wilbur, B.N. 1905-07 Wilbur, Marshall P. 1914-15-16 Wilkins, Lysle 1939-40-41 Wilkins, Lysle 1939-40-41 Wilkinson, Richard K. 1964-65-66 Wilkinson, Richard K. 1964-65-66 | C C C C C C C C C C |
| Weibert, Wade 2009-10 Weiler, William 1945 Weiner, Bernard 1938-39-40 Weiner, Bernard 1938-39-40 Weiner, Inchael 2004 Weiner, Todd 1995-96-97 Weinhold, Dennis G. 1972 Welch, John 1984-85-86 Weller, Harold R. 1928-29-33 Wells, Eddie D. 1916 Wells, Forrest N. 1968-69 Wells, John J. 1971-72-73 Wentling, Wade A. 1978-79-80-82 Wentzel, Mark 1985-86 Wentzel, Mark 1985-86 Wentzel, Mark 1985-86 Wentzel, Wentzel, Weith H. 1931-32-33 Wesley, Martez 1998-99-2000 Weybrew, Neil 1930-31-32 Whearly, Riley R. 1935-36 Whedon, Edwin F. 1916-17 Wheeler, Mike 1989 Whipple, C.E. 1905 Whipple, G.E. 1908-09-10 White, Corey 2001-02 White, Lindbergh 1972 White, Michael D. 1965 White, Corey 2001-02 White, Michael D. 1965 White, Corey 2001-02 White, Michael D. 1965 White, Gorge 1929-30-31 Wight, J. W. 1996-97 Whitle, Korel 1938 Whitney, George 1929-30-31 Wight, J.W. 1996-97 Wilder, Marshall P. 1914-15-16 Wilkinson, Richard K. 1964-65-66 Wilkinson, W.J. 1904 Wilkiams, Anthony 1989-90 | C C C C C C C C C C |
| Weibert, Wade 2009-10 Weiler, William 1945 Weiner, Bernard 1938-39-40 Weiner, Michael 2004 Weiner, Michael 2004 Weiner, Michael 2004 Weiner, Michael 2004 Weiner, Todd 1995-96-97 Weinhold, Dennis G. 1972 Weich, John 1984-85-86. Weller, Harold R. 1928-29-33 Wells, Eddie D. 1916 Wells, Forrest N. 1968-69 Wells, John J. 1971-72-73 Wentling, Wade A. 1978-79-80-82 Wentzel, Mark 1985-86 Wentzel, Scott W. 1981-82-84-85 Wertzberger, Melvin H. 1931-32-33 Wesley, Martez 1998-99-2000 Weybrew, Neil 1930-31-32 Wheatry, Riley R. 1935-36 Whedon, Edwin F. 1916-17 Wheeler, Mike 1989 Whitple, C.E. 1905 Whipple, G.E. 1908-09-10 White, Lindbergh 1972 White, Michael D. 1965 White, Michael D. 1965 White, Michael D. 1965 White, Michael D. 1965 White, Michael O. 1965 White, Michael O. 1965 White, Michael O. 1965 White, Michael O. 1977-78-79 White, Michael 1938 Whitely, Eddy 1976-77-78-79 Whitlok, Merle 1938 Wiggins, George 1929-30-31 Wigght, J. W. 1996-97 Wildur, Marshall P. 1914-15-16 Wilkins, Uysle 1339-40-41 Wilkinsson, W. J. 1904 Williams, Althony 1989-90 Williams, Cedrick 2003-04 | |
| Weibert, Wade 2009-10 Weiler, William 1945 Weiner, Milliam 1945 Weiner, Bernard 1938-39-40 Weiner, Bernard 1938-39-40 Weiner, Todd 1995-96-97 Weinhold, Dennis G. 1972 Weich, John 1984-85-86. Weller, Harold R. 1928-29-33 Wells, Leddie D. 1916 Wells, Forrest N. 1968-69 Wells, John J. 1971-72-73 Wentling, Wade A. 1978-79-80-82 Wentzel, Mark 1985-86 Wentzel, Marke 1930-31-32 Wheaty, Riley R. 1930-31-32 Wheaty, Riley R. 1935-36 Whedon, Edwin F. 1916-17 Wheeler, Mike 1989 Whipple, C.E. 1908-09-10 White, Corey 2001-02 White, Lindbergh 1972 White, Michael D. 1965 White, Scott 1983-85-86 Whitehair, Cody 2012 Whitehad, Robert T. 1953-54-55 Whitehad, Robert T. 1953-54-55 Whitlehad, Robert T. 1957-58-59 Whittle, Lionen 1987-88 Wiggins, George 1929-30-31 Wight, J.W. 1996-97 Wilbur, R.N. 1905-07 Wild, Darrel E. 1982-93 Wild, Darrel E. 1982-90 Williams, Lyse 1939-90 Williams, Neband K. 1964-65-66 Williams, Cedrick 2003-04 Williams, Dean 1973-74 | |
| Weibert, Wade 2009-10 Weiler, William 1945 Weiner, Bernard 1938-39-40 Weiner, Bernard 1938-39-40 Weiner, Inchael 2004 Weiner, Todd 1995-96-97 Weinhold, Dennis G. 1972 Weich, John 1984-85-86. Weller, Harold R. 1928-29-33 Wells, Eddie D. 1916 Wells, Forrest N. 1968-69 Wells, John J. 1971-72-73 Wentling, Wade A. 1978-79-80-82 Wentzel, Mark 1985-86 Wentzel, Mark 1985-86 Wentzel, Mark 1985-86 Wentzel, Wentzel, Wein H. 1931-32-33 Wesley, Martez 1998-99-000 Weybrew, Neil 1930-31-32 Wheaty, Riley R. 1935-36. Whedon, Edwin F. 1916-17 Wheeler, Mike 1989 Whipple, C.E. 1908-09-10 White, Corey 2001-02 White, Lindbergh 1972 White, Michael D. 1965 Whitelad, Robert T. 1953-54-55 Whitelad, Nobert T. 1953-54-55 Whitelad, Robert T. 1954-88 Wiggins, George 1929-30-31 Wigth, Weiner E. 1987-88 Wiggins, George 1929-30-31 Wilder, Marshall P. 1914-15-16 Wilkinss, Lysle 1938-90 Williams, Lysle 1938-90 Williams, Cedrick 2003-04 Williams, Cedrick 2003-04 Williams, Cedrick 2003-04 Williams, Cedrick 2003-04 Williams, Earl E. 1941-42-48 | O |

| Williams. Kyle 2005-06 | nr |
|---|---------|
| Williams, Lucillious 1970 | |
| Williams, Melvin 1999-2000-01-02 | DE |
| Williams, Meshak 2011-12 | |
| Williams, Randy 1984-85 | QB |
| Williams, Robert E. 1906 | |
| Williams, Tony 1990-91-92 | |
| Williams, Turelle 1996-98-99-2000 | |
| Williamson, Jack 1980-82 | |
| Willis, Larry 1983 | U |
| Wilson, Braden 2009-10-11-12 | |
| Wilson, Cedric 2006-07-08 | |
| Wilson, Cletis L. 1952-53-54 | |
| Wilson, Ira A. 1907 | |
| Wilson, Keith 1955-56-57 | НВ |
| Wilson, Kerry 1979-80 | |
| Wilson, Mike 2002-03 | |
| Wilson, Otis 1923-24-25 | |
| Wilson, Ray 1984-85-86-87 | |
| Wilson, Travis 2002-03 | |
| Winchell, Tom 1974 Winchester, John G. 1959-60 | |
| Winfrey, Dennis R. 1962-63 | |
| Winters, M.S. 1918-19-20 | F |
| Wiren, Nyle 1993-94-95-96 | DE |
| Witherspoon, James 1982-83-84-85 | |
| Wolford, Eric 1990-91-92-93 | |
| Wolgast, Richard 1940 | |
| Woodard, Jesse 1996-97 | |
| Woods, Justin 2008 | RB |
| Woodside-Heit, Marcus 2012 | |
| Woodward, Daniel F. 1963-64-65 Woody, Forrest 1923 | b |
| Wooldridge, Malcom 2004 | C |
| Wright, 1899 | u |
| Wright, Dale 1946 | |
| Wright, Jarett 2010 | LB |
| Wright, Tate 1990-91-92-93 | K |
| Wright, W.W. 1914-15-16 | |
| Wunderly, Fred 1991 | |
| Wyatt, Darrell 1988 | |
| Wywadis, Walt 1977-78-79 | |
| γ | |
| Yandell, Don 1922 | HR |
| Yandell, Kenneth 1924 | RR |
| Yankowski, Ronald W. 1969-70 | DT |
| Yarnell, Lloyd P. 1969-70-71 | |
| Yates, Derrick 2000 | SS |
| Yeager, James 1928-29-30 | DL/G |
| Yemm, Pete 2008 | |
| Yniguez, Paul 1987-88-89 | C |
| Young, F. 1918 | |
| Young, George A. 1911 | P. |
| Young, Mark 1988 | UL T |
| Young, Reggie 1977-78-79 Young, Ryan 1995-96-97-98 | |
| Toung, Nyan 1333-30-37-30 | 1 |
| | |
| Z | |
| Zabelin, Eric 1987-88-89 | G |
| Zadnik, Donald E. 1955-56-57 | |
| /ockeor Walter [URIL-31_37] | 12 |

Zabelin, Eric 1987-88-89 G Zadnik, Donald E. 1955-56-57 E Zeckser, Walter 1930-31-32 G Zele, Scott 1988 LB Zeleznak, Michael 1941-42-46-47 FB Zeller, Eldon W. 1953 HB Zickefoose, Charles E. 1953-54-55 E Zier, Mark B. 1973-74-75 T Zimmerman, Ty 2010, 2012 DB Zitnik, Joseph 1935 E Zollars, Eldon 1948 C Zoller, CL 1 1907-08-09-10 T Zumalt, Clifford Ray 1948

| 1930 Alex Nigro 1986 Kevin Humphrey 2004 Jermaine Berry 1931 Henry Cronkite Jeff Hurd Brian Casey Victor Mann 1932 Walter Zeckser Bob Bessert Victor Mann 1933 Ralph Graham Tod Moody Darren Sproles 1935 Ralph Churchill Tony Jordan 2005 Brandon Archer 1936 Rolla Holland Matt Carver Jeromey Clary Victor Mann 1937 A. Krueger Grady Newton Victor Mann 1938 Staley Pitts Matt Wallerstedt 2006 Brandon Archer 1939 Don Crumbaker 1988 Tom Dillon Jordy Nelson 1940 Chris Langwardt Jim Oehm Blake Seiler Greg Wafford 1941 Lysie Wilkins Lee Pickett Greg Wafford 1942 Francis Gwin Mark Porter 2007 Ian Campbell 1943 James Machen 1989 Chaf Laulker Jordy Nelson 1944 Jean Smith Graf Straw | ALL-TIME TEAM CAPTAINS | | | | | | |
|--|------------------------|-------------------|------|------------------|------|------------------------|--|
| Tarks Cicks | 896 | Leonard Poston | | | | Frick Hickson | |
| Lesile Chaese Mark Smoneau Ryan Young Surface Smoneau Ryan Young Surface | | | | | | | |
| | | | 1974 | | | Todd Weiner | |
| 1902 | 899 | R. Thompson | | Leslie Chaves | | Mark Simoneau | |
| Paul Sanith | | | | Gordon Chambliss | | | |
| 1903 R. Thompson | | | 1975 | | 1998 | | |
| | | | | | | | |
| 1906 | | ' | | | | | |
| 1906 Carl Mallon Gary Spani 1999 Mark Simonery 1977 Gary Spani 1999 Mark Simonery 1970 Gary Spani 1990 Mark Simonery 1971 1970 Gary Spani 1999 Mark Simonery 1970 197 | | | 1070 | | | | |
| 1907 | | | 19/0 | | | | |
| 1908 J.B. Gingery | | | 1977 | | 1999 | , | |
| 1909 J.B. Gingery 1978 none | | | 1077 | | 1000 | | |
| 1910 G.S. Croyle | | | 1978 | | | | |
| 1912 C.I. Phelps | | | 1979 | Tyrone Crews | | | |
| 1913 | 911 | Jacob Hunter | | Roosevelt Duncan | 2000 | Aaron Lockett | |
| 1916 | 912 | C.I. Phelps | | Tim Buchanan | | Jarrod Cooper | |
| 1915 | | | | | | | |
| 1916 | | | 1980 | | | | |
| 1917 | | | | | | | |
| 1918 | | | 1001 | | 2001 | | |
| 1919 | | | | | | | |
| 1920 | | | 1982 | | | | |
| 1921 R.E. Cleland 1983 Eric Mack L.E. Madison Nick Leckey 1926 S.J. Tombaugh Damian Johnson Bob Daniels Ell Roberson Andrew Shall Nick Leckey 1927 Jim Douglas Bob Daniels Bob Daniels Ell Roberson Andrew Shall Nick Leckey 1927 Jim Douglas Bob Daniels Ell Roberson Andrew Shall Nick Leckey 1927 Jim Douglas Bob Daniels Ell Roberson Andrew Shall Nick Leckey 1928 Alex Nigro 1986 Kevin Humphrey 2004 Jermaine Berry 1931 Henry Cronkite Bob Bessert Bob Bessert Nick Tom Mann Dord Moody Darren Sproles Jerf Hurd Brian Casey Nick Lewis Jesses Teltuan Dord Moody Darren Sproles Jesses Teltuan Dord Moody Darren Sproles Jesses Teltuan Jeromey Clary Victor Mann Jeromey Clary Jeromey Clary Victor Mann Jeromey Clary Jeromey Clary Jeromey Clary Jeromey Clary Jeromey Clary Jeromey Clary Jerom | | | | | | | |
| 1922 Ray Hahn | | | 1983 | | 2002 | | |
| 1923 | | | 1303 | | 2002 | | |
| 1924 | | , | | | | | |
| 1925 H.L. McGee | | | | | | | |
| 1926 S.J. Tombaugh 1927 Jim Douglas 1928 M.B. Parson 1930 Al. Freeman 1930 Al. Freeman 1931 Henry Cronkite 1931 Henry Cronkite 1932 Walter Zeckser 1933 Ralph Graham 1933 Ralph Graham 1934 George Maddox 1987 Rick Lewis 1936 Rolla Holland 1937 A. Krueger 1938 Rollah Churchill 1938 Staley Pitts 1938 Staley Pitts 1939 Don Crumbaker 1939 Don Crumbaker 1930 Don Crumbaker 1931 Jim Dehm 1940 Chris Langaratt 1940 Chris Langaratt 1941 Lysis Wilkins 1940 Lee Pickett 1941 James Machen 1941 James Machen 1943 James Machen 1944 Jean Smith 1945 Russ Hardin 1946 Rolla Prather 1947 Harold Bryan 1948 none 1949 Rollin Prather 1950 Kenneth Johnson 1940 Rollin Prather 1951 Im Dehm 1952 Done 1953 Jim Gehm 1953 Ton O'Boyle 1953 Jim Gehm 1954 Ronald Marciniak 1955 Jim Gray Nevador 1957 Ellis Rainsberger 1957 Ellis Rainsberger 1958 Jim Gene 1950 Jane Walter 1950 Jim Gray Nevador 1950 Jim Gray Nevador 1950 Jim Gray Nevador 1950 Jim Gray Nevador 1951 John Rush 1952 John Pather 1952 Jone 1952 Jone 1953 Jone 1954 Ronald Marciniak 1955 Jim Turey 1956 Lilis Rainsberger 1957 Ellis Rainsberger 1957 Ellis Rainsberger 1957 Lilis Rainsberger 1958 Gene Meier 1959 John Butter 1960 Jack King 1994 Rarret Brooks 1995 Jim Green 1951 John Butter 1952 Jack King 1954 Robert Mitts 1955 Jim Lee 1954 Robert Mitts 1954 Robert Mitts 1955 Jim Lee 1956 Romenth Johnson 1957 Jim Gray 1958 Gene Meier 1959 John Butter 1950 Jack King 1951 John Butter 1952 Jack King 1954 Rorett Brooks 1956 Lee Robert Mitts 1957 Jim Lee 1956 Robert Mitts 1957 Jim Lee 1957 Lilis Rainsberger 1957 Lilis Rainsberger 1958 Gene Meier 1959 John Butter 1960 Jack King 1964 Robert Mitts 1954 Robert Mitts 1954 Robert Mitts 1955 Jim Lee 1954 Robert Mitts 1957 Jim Lee 1956 Lilis Rainsberger 1957 Lilis Rainsberger 1957 Lilis Rainsberger 1958 Gene Meier 1959 John Butter 1960 Jack King 1964 Robert Mitts 1975 Jim Lee 1964 Robert Mitts 1975 Jim Lee 1965 Jim Lee 1966 Robert Mitts 1975 Jim Lee 1975 J | | | 1984 | | 2003 | . , | |
| 1927 | | S.J. Tombaugh | | | | | |
| 1929 | 927 | Jim Douglas | | Bob Daniels | | Ell Roberson | |
| 1930 Alex Nigro 1986 Kevin Humphrey 2004 Jermaine Berry 1931 Henry Cronkite Jeff Hurd Brian Casey Victor Mann 1932 Walter Zeckser Bob Bessert Victor Mann 1933 Ralph Graham Todd Moody Darren Sproles 1935 Ralph Craham Tony Jordan 2005 Brandon Archer 1936 Rolla Holland Matt Garver Jeromey Clary Victor Mann 1937 A. Krueger Grady Newton Victor Mann Jeromey Clary 1938 Staley Pitts Matt Wallerstedt 2006 Brandon Archer 1939 Don Crumbaker 1988 Tom Dillon Jordy Nelson 1940 Chris Langvardt Jim Oehm Blake Seiler 1941 Lysie Wilkins Lee Pickett Greg Walford 1942 Francis Gwin Mark Porter 2007 Jan Campbell 1942 Francis Gwin Mark Porter 2007 Jan Campbell 1942 Francis Gwin Mark Porter | | | 1985 | | | | |
| 1931 Henry Cronkite Jeff Hurd Brian Casey 1932 Walter Zeckser Bob Bessert Victor Mann 1933 Ralph Graham Todd Moody Darren Sproles 1934 George Maddox 1987 Rick Lewis Jesse Tetuan 1935 Ralph Churchill Mart Garver Jeromey Clary 1937 A Krueger Grady Newton Victor Mann 1938 Staley Pitts Matt Wallerstedt 2006 Brandon Archer 1930 Don Crumbaker 1988 Tom Dillon Blake Seiler 1940 Chris Langwardt Jim Oehm Blake Seiler 1940 Chris Card Chris Card Jim Card Jim Card 1942 Francis Gwin Mark Potter 2007 Jan Ca | | | | | | Rashad Washington | |
| 1932 Walter Zeckser Bob Bessert Victor Mann Darren Sproles 1934 George Maddox 1987 Rick Lewis Jesse Tetuna | | | 1986 | | 2004 | | |
| 1933 | | | | | | | |
| 1934 George Maddox 1987 Rick Lewis Jesse Tetuan | | | | | | | |
| 1935 Ralph Churchill Tony Jordan 2005 Brandon Archer Jeromey Clary 1936 Rolla Holland Matt Garver Jeromey Clary 1937 A. Krueger Grady Newton Victor Man 1938 Staley Pitts Matt Wallerstedt 2006 Brandon Archer 1939 Don Crumbaker 1988 Ton Dillon Blake Seiler Greg Wafford 1940 Chris Langwardt Jim Oehm Blake Seiler Greg Wafford 1941 Lysie Wilkins Lee Pickett Greg Wafford 1942 Francis Gwin Mark Porter 2007 Ian Campbell 1943 James Machen 1989 Chad Faulkner Josh Freeman 1944 Jean Smith Card Straw Justin Roland 1945 Russ Hardin Maurice Henry 2008 Jordan Bedore 1946 Clarence Heath 1990 Brooks Barta Chris Carney 1947 Harold Bryan Danny Needham Chris Carney 1948 Rollin Prather CarS Straw 2009 Carson Coffman </th <th></th> <th></th> <th>1007</th> <th>,</th> <th></th> <th></th> | | | 1007 | , | | | |
| 1936 Rolla Holland Matt Garver Jeromey Clary | | | 1301 | | 2005 | | |
| 1937 A. Krueger Grady Newton Victor Mann 1938 Staley Pitts Mart Wallerstedt 2006 Brandon Archer 1939 Don Crumbaker 1988 Tom Dillon Blake Seiler 1940 Chris Langvardt Jim Oehm Blake Seiler 1941 Lysie Wilkins Lee Pickett Greg Wafford 1942 Francis Gwin Mark Porter 2007 Ian Campbell 1943 James Machen 1989 Chaf Faulker Jordy Nelson Phillip Lane Erick Harper Jordy Nelson Jordy Nelson 1944 Jean Smith Carl Straw Justin Roland 1945 Russ Hardin Maurice Henry 2008 Jordan Bedore 1946 Clarence Heath 1990 Brooks Barta lan Campbell Chris Carney 1946 Clarence Heath 1990 Brooks Barta lan Campbell Chris Carney 1947 Harold Bryan Danny Needham Chris Carney Josh Freeman 1948 none Michael Smith | | | | | 2003 | | |
| 1938 Staley Pitts Matt Wallerstedt 2006 Brandon Archer 1939 Don Crumbaker 1988 Ton Dillon Jordy Melson 1940 Chris Langvardt Jim Oehm Blake Seiler 1941 Lysie Wilkins Lee Pickett Greg Wafford 1942 Francis Gwin Mark Porter 2007 Ian Campbell 1943 James Machen Philip Lane Fick Harper Jordy Melson 1944 Jean Smith Carl Straw Justin Roland 1945 Russ Hardin Maurice Henry 2008 Jordan Bedore 1946 Clarence Heath 1990 Brooks Bata Lan Campbell Lan Campbell 1946 Clarence Heath 1990 Brooks Bata Chris Carney Josh Freeman 1946 Rollin Prather Car Straw 2009 Josh Freeman 1947 Harold Bryan Danny Needham Chris Carney 1948 Nollin Prather Car Straw 2009 Alex Hrebec 1950 Kenneth Johnson | | | | | | | |
| 1930 Don Crumbaker 1988 Tom Dillon Jordy Nelson 1940 Chris Languardt Jim Oehm Blake Seiler Greg Wafford 1941 Lyse Wilkins Lee Pickett Greg Wafford 1942 Francis Gwin Mark Porter 2007 Ian Campbell 1943 James Machen 1989 Chaf Faulkner Jordy Nelson Josh Freeman Jordy Nelson Justin Roland Jordan Bedore Ian Campbell Jordan Bedore Ian Campbell Jordan Bedore Ian Campbell Jordan Bedore Ian Campbell Josh Freeman Chris Campy Josh Freeman Chris Campy Josh Freeman | | | | | 2006 | | |
| 1941 Lysie Wilkins Lee Pickett Greg Wafford 1942 Francis Gwin Mark Porter 2007 Ian Campbell 1943 James Machen PB9 Chad Faulkner Josh Freeman Phillip Lane Erick Harper Jordy Nelson Justin Roland 1944 Jean Smith Carl Straw Justin Roland 1945 Russ Hardin Maurice Henry 2008 Jordan Bedore 1946 Charence Heath 1990 Brooks Barta lan Campbell 1947 Harold Bryan Danny Needham Chris Carney 1948 Rolence Heath 1990 Brooks Barta Lee Chris Carney 1948 Rollin Prather Carl Straw 2009 Carson Coffman 1949 Rollin Prather Carl Straw 2009 Card Straw Josh Freeman Alex Hrebec Jeron Mastrud Alex Hrebec 1950 Kenneth Johnson Brooks Barta Nick Stringer 1951 none Russ Campbell 2010 Carson Coffman | | | 1988 | Tom Dillon | | Jordy Nelson | |
| 1942 Francis Gwin Mark Porter 2007 Ian Campbell 1943 James Machen 1989 Chad Faulkner Josh Freeman 1944 Jean Smith Erick Harper Jordy Nelson 1944 Jean Smith Carl Straw Justin Roland 1946 Russ Hardin Maurice Henry 2008 Jordan Bedore 1946 Clarence Heath 1990 Brooks Barta Ian Campbell 1947 Harold Bryan Danny Needham Chris Camey 1948 none Michael Smith Josh Freeman 1949 Rollin Prather Card Straw 2009 Carson Coffman 1950 Kenneth Johnson Jeron Mastrud Heat Hreber 1950 Kenneth Johnson Brooks Barta Nick Stringer 1951 none Michael Smith Jirck Stringer 1952 none Michael Smith Jirck Stringer 1953 Tom O'Boyle 1992 Brooks Barta Alex Hreber 1954 Ronald Marciniak Eric Gallon </th <th>940</th> <th>Chris Langvardt</th> <th></th> <th>Jim Oehm</th> <th></th> <th>Blake Seiler</th> | 940 | Chris Langvardt | | Jim Oehm | | Blake Seiler | |
| 1943 James Machen Phillip Lane 1989 Chad Faulkner Erick Harper Jordy Melson 1944 Jean Smith Carl Straw Justin Roland 1945 Russ Hardin Maurice Henry 2008 Jordan Bedore 1946 Clarence Heath 1990 Brooks Barta Lan Campbell Lan Campbell Lan Campbell Lan Campbell Lan Campbell Josh Freeman Chris Carney Josh Freeman Josh Freeman Josh Freeman Lan Carl Straw 2009 Carson Coffman Lauren R. Johnson Alex Hrebec Lauren R. Johnson Jordan Mastrud Alex Hrebec Jeron Mastrud Nick Stringer Jordan Mastrud Nick Stringer Lauren R. Johnson Brooks Barta Nick Stringer Carson Coffman Nick Stringer Alex Hrebec | 941 | Lysie Wilkins | | Lee Pickett | | Greg Wafford | |
| Phillip Lane | | | | | 2007 | | |
| 1944 Jean Smith Carl Straw Justín Roland 1945 Russ Hardin Maurice Henry 2008 Jordan Bedore 1946 Clarence Heath 1990 Brooks Barta Ian Campbell 1947 Harold Bryan Danny Needham Chris Carney 1948 none Michael Smith Josh Freeman 1949 Rollin Prather Car Straw 2009 Carson Coffman 1950 Kenneth Johnson Paul Watson Jeron Mastrud Alex Hrebee 1951 none Russ Campbell 2010 Carson Coffman 1951 none Michael Smith Tysyn Hartman Alex Hrebee 1952 none Michael Smith Tysyn Hartman Alex Hrebee 1953 Tom O'Boyle 1992 Brooks Barta Alex Hrebee Alex Hrebee 1954 Ronald Marciniak Eric Gallon Zack Kendall Collin Mein 1955 Jim Furey Jaime Mendez Emmanuel Lamur 1955 Jim Furey Jaime Mendez Emman | | | 1989 | | | | |
| 1945 Russ Hardin Maurice Henry 2008 Jordan Bedore 1946 Clarence Heath 1990 Brooks Barta Ian Campbell 1947 Harold Bryan Danny Needham Chris Camey 1948 none Michael Smith Josh Freeman 1949 Rollin Pather Carl Straw 2009 Carson Coffman 1950 Kenneth Johnson Paul Watson Jeron Mastrud Alex Hrebec 1951 none Russ Campbell 2010 Carson Coffman 1952 none Michael Smith Jisyan Hartman 1953 Tom O'Boyle 1992 Brooks Barta Alex Hrebec 1954 Ronald Marciniak Eric Gallon Zach Kendall Corby Taylor Matt Garber Collin Klein 1955 Jim Turey Jaime Mendez Emmanuel Lamur 1956 Ellis Rainsberger Chris Patterson 2011 Clyde Aufner 1958 Gene Meier Quentin Neuhahr Jrysyn Hartman Alex Hrebec (honor 1950 | | | | | | | |
| 1946 Clarence Heath 1990 Brooks Barta Ian Campbell 1947 Harold Bryan Danny Needham Chris Carney 1948 none Michael Smith Josh Freeman 1949 Rollin Prather Car Straw 2009 Carson Coffman 1950 Kenneth Johnson Brooks Barta Alex Hrebec 1951 none Russ Campbell 2010 Carson Coffman 1952 none Michael Smith Tysyn Hartman 1952 none Michael Smith Tysyn Hartman 1953 Tom O'Boyle 1992 Brooks Barta Alex Hrebec 1954 Ronald Marciniak Eric Gallon Zach Kendall Zach Kendall Corky Taylor Matt Garber Collin Klein Emmanuel Lamur 1955 Jim Furey Jaime Mendez Emmanuel Lamur 1957 Ellis Rainsberger Regig Blackwell Arthur Brown 1958 Gene Meier Quentin Neuhahr Tysyn Hartman 1950 Dale Evans Andre Coleman | | | | | 2000 | | |
| 1947 Harold Bryan Danny Needham Chris Carney 1948 none Michael Smith Josh Freeman 1949 Rollin Prather Carl Straw 2009 Carson Coffman 1950 Kenneth Johnson Elijah Alexander Alex Hrebec 1950 Kenneth Johnson Brooks Barta Nick Stringer 1951 none Russ Campbell 2010 Carson Coffman 1952 none Michael Smith Tysyn Hartman 1953 Tom O'Boyle 1992 Brooks Barta Alex Hrebec 1954 Ronald Marciniak Eric Gallon Zach Kendall Corky Taylor Matt Garber Collin Mein Lamure 1955 Jim Furey Jaime Mendez Emmanuel Lamur 1957 Ellis Rainsberger Reggie Blackwell Arthur Brown 1958 Gene Meier Quentin Neuhahr Jiysyn Hartman 1950 Jack King Quentin Neujahr Alex Hrebec Chonor 1960 Dale Evans Andre Coleman Collin Klein | | | 1000 | | 2000 | | |
| 1948 none Michael Smith Josh Freeman 1949 Rollin Prather Card Straw 2009 Carson Coffman 1950 Kenneth Johnson Paul Watson Jeron Mastrud 1951 Nick Stringer Nick Stringer 1951 none Russ Campbell 2010 Carson Coffman 1952 none Michael Smith Urysn Hartman Alex Hrebec 1953 Tom O'Boyle 1992 Brooks Barta Alex Hrebec Alex Hrebec 1954 Ronald Marciniak Eric Gallon Zach Kendall Corly Taylor Matt Carber Collin Klein 1955 Jim Furey Jaime Mendez Emmanuel Lamur Emmanuel Lamur 1956 Ellis Rainsberger Chris Patterson 2011 Cyde Aufner 1957 Ellis Rainsberger Reggie Blackwell Tysyn Hartman Alex Hrebec (honor 1958 Gene Meier Quentin Neuhahr Jysyn Hartman Alex Hrebec (honor 1950 Jack King Quentin Neujahr Alex Hrebec (honor Collin Klein <th></th> <th></th> <th>1330</th> <th></th> <th></th> <th></th> | | | 1330 | | | | |
| 1949 Rollin Prather | | , | | | | | |
| 1950 Kenneth Johnson Lauren R. Johnson Paul Watson Brooks Barta Jeron Mastrud Nick Stringer 1951 none Russ Campbell 2010 Carson Coffman 1952 none Michael Smith Tysyn Hartman Alex Hrebec 1953 Tom O'Boyle 1992 Brooks Barta Alex Hrebec Alex Hrebec 1954 Ronald Marciniak Corky Taylor Eric Gallon Matt Garber Zack Kendall Collin Mein Collin Mein 1955 Jim Furey Jaime Mendez Emmanuel Lamur 1956 Ellis Rainsberger Chris Patterson 2011 Cyde Aufner 1957 Ellis Rainsberger Reggie Blackwell Arthur Brown 1958 Gene Meier Quentin Neuhahr Tysyn Hartman 1959 Joe Vader 1993 John Butler Alex Hrebec Chonor 1960 Dale Evans Andre Coleman Collin Mein 1961 Al Kouneski Jaime Mendez Emmanuel Lamur 1962 Jack King Quentin Neujahr 2012 Arthur Brown 1963 Willis C | | | | | 2009 | | |
| Lauren R. Johnson Brooks Barta Nick Stringer | | Joseph Blanchard | 1991 | Elijah Alexander | | Alex Hrebec | |
| 1951 none Russ Campbell 2010 Carson Coffman 1952 none Michael Smith Jysyn Hartman 1953 Tom O'Boyle 1992 Brooks Barta Alex Hrebec 1954 Ronald Marciniak Eric Gallon Zach Kendall Corky Taylor Matt Garber Collin Klein 1955 Jim Furey Jaime Mendez Emmanuel Lamur 1956 Ellis Rainsberger Reggie Blackwell Arthur Brown 1957 Ellis Rainsberger Reggie Blackwell Arthur Brown 1958 Gene Meier Quentin Neuhahr Tysyn Hartman 1959 Joe Vader 1993 John Butler Alex Hrebec Chonor 1960 Dale Evans Andre Coleman Collin Klein Emmanuel Lamur 1961 Al Kouneski Jaime Mendez Emmanuel Lamur 1962 Jack King Quentin Neujahr 2012 Arthur Brown 1963 Willis Crenshaw Bust Fireson Bust Fireson Bust Fireson 1964 Robert Mitts | 950 | Kenneth Johnson | | Paul Watson | | Jeron Mastrud | |
| 1952 none Michael Smith Tysyn Hartman 1953 Tom O'Boyle 1992 Brooks Barta Alex Hrebec 1954 Ronald Marciniak Corky Taylor Eric Gallon Matt Garber Zach Kendall Collin Mein 1955 Jim Furey Jaime Mendez Emmanuel Lamur 1956 Ellis Rainsberger Chris Patterson 2011 Clyde Aufner 1957 Ellis Rainsberger Reggie Blackwell Arthur Brown 1958 Gene Meier Quentin Neuhahr Tysyn Hartman 1959 Joe Vader 1993 John Butler Alex Hrebec Chonor 1960 Dale Evans Andre Coleman Collin Kein 1961 Al Kouneski Jaime Mendez Emmanuel Lamur 1962 Jack King Quentin Neujahr 2012 Arthur Brown 1963 Willis Crenshaw 1994 Barrett Brooks B.J. Finney 1964 Robert Mitts J.J. Smith Ty Zimmerman | | Lauren R. Johnson | | | | | |
| 1953 Tom O'Boyle 1992 Brooks Barta Alex Hrebec 1954 Ronald Marciniak Eric Gallon Zach Kendall Corky Taylor Matt Garber Collin Klein 1955 Jim Turey Jaime Mendez Emmanuel Lamur 1956 Ellis Rainsberger Chris Patterson 2011 Ctyde Aufner 1957 Ellis Rainsberger Reggie Blackwell Arthur Brown Alsex Hrebec (honor 1958 Gene Meier Quentin Neuhahr Jysyn Hartman Alex Hrebec (honor 1950 Dale Evans Andre Coleman Collin Klein 1961 Al Kouneski Jaime Mendez Emmanuel Lamur 1962 Jack King Quentin Neujahr 2012 Arthur Brown 1963 Willis Crenshaw 1994 Barrett Brooks B.J. Finney Dennis Winfrey Kirby Hocutt Collin Klein Ty Zimmerman | | | | | 2010 | | |
| 1954 Ronald Marciniak Corky Taylor Eric Gallon Matt Garber Zach Kendall Collin Mein 1955 Jim Furey Jaime Mendez Emmanuel Lamur 1956 Ellis Rainsberger Chris Patterson 2011 Clyde Aufner 1957 Ellis Rainsberger Reggie Blackwell Arthur Brown 1958 Gene Meier Quentin Neuhahr Jysyn Hartman 1959 Joe Vader 1993 John Butler Alex Hrebec (honor 1960 Dale Evans Andre Coleman Collin Nein 1961 Al Kouneski Jaime Mendez Emmanuel Lamur 1962 Jack King Quentin Neujahr 2012 Arthur Brown 1963 Willis Crenshaw 1994 Barrett Brooks B.J. Finney Denis Winfrey Kirry Hocutt Collin Nein Ty Zimmerman | | | **** | | | | |
| Corky Taylor Matt Garber Collin Klein 1955 Jim Furey Jaime Mendez Emmanuel Lamur 1956 Ellis Rainsberger Chris Patterson 2011 Clyde Aufner 1957 Ellis Rainsberger Reggie Blackwell Arthur Brown 1958 Gene Meier Quentin Neuhahr Tysyn Hartman 1950 Joe Vader 1993 John Butler Alex Hrebec (honor 1960 Dale Evans Andre Coleman Collin Klein 1961 Al Kouneski Jaime Mendez Emmanuel Lamur 1962 Jack King Quentin Neujahr 2012 Arthur Brown 1963 Willis Crenshaw 1994 Barrett Brooks B.J. Finney Dennis Winfrey Kirby Hocutt Collin Klein Ty Zimmerman 1964 Robert Mitts J.J. Smith Ty Zimmerman | | | 1992 | | | | |
| 1955 Jim Furey Jaime Mendez Emmanuel Lamur 1956 Ellis Rainsberger Chris Patterson 2011 Cyde Aufner 1957 Ellis Rainsberger Reggie Blackwell Arthur Brown 1958 Gene Meier Quentin Neuhahr Tysyn Hartman 1959 Joe Vader 1993 John Butler Alex Hrebec Chonor 1961 Al Kouneski Jaime Mendez Emmanuel Lamur 1962 Jack King Quentin Neujahr 2012 Arthur Brown 1963 Willis Crenshaw 1994 Barrett Brooks B.J. Finney 1964 Robert Mitts J.J. Smith Ty Zimmerman | | | | | | | |
| 1956 Ellis Rainsberger Chris Patterson 2011 Clyde Aufner 1957 Ellis Rainsberger Reggie Blackwell Arthur Brown 1958 Gene Meier Quentin Neuhahr Tysyn Hartman 1959 Joe Vader 1993 John Butler Alex Hrebec (honor 1960 Dale Evans Andre Coleman Collin Nikin 1961 Al Kouneski Jaime Mendez Emmanuel Lamur 1962 Jack King Quentin Neujahr 2012 Arthur Brown 1963 Willis Crenshaw 1994 Barrett Brooks B.J. Finney Dennis Winfrey Kirby Nocutt Collin Niein Collin Niein 1964 Robert Mitts J.J. Smith Iy Zimmerman | | | | | | | |
| 1957 Ellis Rainsberger Reggie Blackwell Arthur Brown 1958 Gene Meier Quentin Neuhahr Tysyn Hartman 1959 Joe Vader 1993 John Butler Alex Hrebec (honor 1960 Dale Evans Andre Coleman Collin Nein 1961 Al Kouneski Jaime Mendez Emmanuel Lamur 1962 Jack King Quentin Neujahr 2012 Arthur Brown 1963 Willis Crenshaw 1994 Barrett Brooks B.J. Finney Denis Winfrey Kirry Nocutt Collin Nein 1964 Robert Mitts J.J. Smith Ty Zimmerman | | | | | 2011 | | |
| 1958 Gene Meier Quentin Neuhahr Tysyn Hartman 1959 Joe Vader 1993 John Butler Alex Hrebec (honor 1960 Dale Evans Andre Coleman Collin Kein 1961 Al Kouneski Jaime Mendez Emmanuel Lamur 1962 Jack King Quentin Neujahr 2012 Arthur Brown 1963 Willis Crenshaw 1994 Barrett Brooks B.J. Finney Dennis Winfrey Kirby Hocutt Collin Klein 1964 Robert Mitts J.J. Smith Iy Zimmerman | | | | | 2011 | ., | |
| 1959 Joe Vader 1993 John Butler Alex Hrebec (honor 1960 Dale Evans Andre Coleman Collin Klein 1961 Al Kouneski Jaime Mendez Emmanuel Lamur 1962 Jack King Quentin Neujahr 2012 Arthur Brown 1963 Willis Crenshaw 1994 Barrett Brooks B.J. Finney bennis Winfrey Kirby Hocutt Collin Klein 1964 Robert Mitts J.J. Smith Ty Zimmerman | | | | | | | |
| 1960 Dale Evans Andre Coleman Collin Klein 1961 Al Kouneski Jaime Mendez Emmanuel Lamur 1962 Jack King Quentin Neujahr 2012 Arthur Brown 1963 Willis Crenshaw 1994 Barrett Brooks B.J. Finney Dennis Winfrey Kirby Nocutt Collin Klein 1964 Robert Mitts J.J. Smith Ty Zimmerman | | | 1993 | | | Alex Hrebec (honorary) | |
| 1962 Jack King Quentin Neujahr 2012 Arthur Brown 1963 Willis Crenshaw 1994 Barrett Brooks B.J. Finney Dennis Winfrey Kirby Hocutt Collin Klein 1964 Robert Mitts J.J. Smith Ty Zimmerman | 960 | Dale Evans | | Andre Coleman | | | |
| 1963 Willis Crenshaw 1994 Barrett Brooks B.J. Finney Dennis Winfrey Kirby Hocutt Collin Klein 1964 Robert Mitts J.J. Smith Ty Zimmerman | | | | | | | |
| Dennis Winfrey Kirby Hocutt Collin Klein 1964 Robert Mitts J.J. Smith Ty Zimmerman | | | | | 2012 | | |
| 1964 Robert Mitts J.J. Smith Ty Zimmerman | | | 1994 | | | | |
| 7 | | | | | | | |
| DOD 2100 LEU I SILLA AESTECH MITS K Finner | | | | | 0010 | | |
| 1965 James Grechus 1995 Mitch Running Tyler Lockett | | | 1005 | | 2013 | | |
| Bill Matan Matt Miller Blake Slaughter | | | 1333 | | | | |
| Willie Jones Dirk Ochs Tre Walker | | | | | | | |
| 1966 none Percell Gaskins Ty Zimmerman | | | | | | | |
| 1967 Danny Lankas Dederick Kelly | | | | | | ., <u></u> | |
| 1968 Dave Jones 1996 Kevin Lockett | | | 1996 | | | | |
| 1969 John Stucky Brian Kavanagh | | | | | | | |
| 1970 Lynn Dickey Mario Smith | | | | | | | |
| Oscar Gibson Jason Johnson | | | | | | | |
| 1971 Keith Best Joe Gordon | | | | Joe Gordon | | | |
| William Butler | | | | | | | |
| 1972 Dennis Morrison | | | | | | | |
| Gary Melcher | | uary meicher | | | • | | |

184 — #FAMILY



| Assistant Coach Anderson, "Swede" | Year(|
|--------------------------------------|---------|
| Anderson, "Swede" Barnes, Nelson | |
| Bates, Jim | |
| Bennett, Phil | |
| Bielema, Bret | |
| Bocchi, Don | |
| Bowman, Ken | |
| Boyce, Jerry | |
| Branch, Jesse | |
| Breen, Emmett Brock, Dave | |
| Brouhard, Leo | |
| Buda, Sandy | |
| Bumpas, Dick | |
| Burns, Greg | |
| Burns, Keith | |
| Cavanugh, Ed | |
| Clements, Joe Bob | |
| Cochrane, O.L. "Chili" | |
| Coe, Charlie | |
| Cole, LCCope, Bob | |
| Cormack, Herb | |
| Cosh, Chris | |
| Cox, Bill | |
| Cox, Mike | |
| Crawley, John | |
| Cudmore, John | |
| Darnell, Gary | |
| Davie, Jim | |
| Deal, Mark | |
| Deal, Mike | |
| Dickerson, Ron Dickey, Charlie | 1973- |
| Dimel, Dana | |
| Dimitroff, Tom | |
| Dissinger, Ed | |
| Donnan, Jim | |
| Driesbach, Chuck | 1979- |
| Dunn, Paul | |
| Dunkelberger, Dave | |
| Elliott, Bob | |
| Elliott, Jerry | |
| Emerson, J.W Evans, Mickey | |
| Fabris, Jon | |
| Faiman, John | |
| Falks, Frank | |
| Fello, Bob | 1999-20 |
| Fiser, Lud | |
| Flegal, Dave | |
| Franchione, Dennis | 1978- |
| Franklin, James | |
| Frazier, Bob | |
| Gilstrap, Jim Griffith, Ben | |
| Grogan, Tom | |
| Gush, Jim | |
| Haley, Bob | |
| Hartmen, Jerry | |
| łatcher, Joe | |
| łayes, Tom | |
| Haylett, Ward | |
| Haymaker, "Doc" | |
| Heatth, Ted | |
| Hendrick, John | |
| Hitch, Bob Holtz, "Doc" | |
| Horton, Tim | |
| Hudson, Ron | |
| łumenuik, Ron | |
| ackson, Bobby | |
| ackson, Cornell | |
| Jones, James | |
| Kadlec, Jon | |
| Kampf, Paul | 1955- |
| Knorr, Fritz | |
| Koenning, Vic | |
| Kramer, Larry | |
| LaRue, Jim | |
| LaRue, Ken | 1960- |
| | |

| Assistant Coach Lawrence, Don | Year(s) |
|--------------------------------|---------|
| Leavitt, Jim | |
| Leonard, Frank | |
| Liddy, Bob | |
| Long, Bob | |
| McCarty, Tim | |
| McDowell, Gene | |
| McGinnis, Dave | |
| McGuire, Tim | |
| McVay, Tom | |
| Madden, Joe | |
| Maddox, "Oss" | |
| Mangino, Mark | |
| Mertes, Bus | |
| Miller, Del | |
| Miller, Matt | |
| Moll, C.S. | |
| Montgomery, Leroy | |
| Morris, Raheem | |
| Myers, Frank | |
| Naughton, Pat | |
| Nelson, Carl | |
| Nelson, Mike | |
| Neve, Norvall | |
| Otto, Jim | |
| Owens, Frank | |
| Pendry, Joe | |
| Peterson, Greg | |
| Pitts, Staley | |
| Powell, Don | |
| Price, Royal | |
| Quartaro, Nick | |
| Rachel, Rich | |
| Rahne, Ricky | |
| Ramsey, Kevin | |
| Reynolds, Bob | |
| Robertson, Sam | |
| Rodgers, Jeff | |
| Romaine, Gib | |
| Root, Frank | |
| Rowden, Jake | |
| Ruggiero, Warren | |
| Russell, Dougal | |
| Schutte. Bill | |
| Selcer, Dick | 1975-77 |
| Selmer, Carl | 1978-80 |
| Singler, Bill | |
| Slocum, R.C. | |
| Smith, Michael Snyder, Sean | |
| Socolofsky, Charles | |
| Stanley, Bob | |
| Steele, Dale | 1987-88 |
| Stehley, Don | |
| Steinberg, Dick | |
| Stoops, Bob | |
| Strahm, Dick | |
| Sucic, Steve | |
| Swanson, Wally | 1945-46 |
| Taylor, Corky | |
| Taylor, Sherwood | |
| Tenuta, Jon Thompson, Bobby | |
| Thompson, Jerry | |
| Tibesar, Tim | |
| Tonish, Ed | |
| Towers, Dick | |
| Van Sickle, Clyde | |
| Venables, Brent | |
| Wade, DeweyWalker, Micky | |
| Walker, Paul | |
| Wallerstedt, Matt | |
| Walsh, Bill | 1959 |
| Walstad, George | 1975-80 |
| | |

| ALL-TIM | IE HEAD COACHI | NG RECORD | IS |
|-------------------|--------------------|------------|------|
| Head Coach | Years | W-L-T | Pct. |
| Ira Pratt | 1896 | 0-1-1 | .250 |
| A.W. Ehrsam | 1897 | 1-2-1 | .375 |
| O.K. Williamson | 1898 | 1-1-2 | .500 |
| Albert Hansen | 1899 | 2-3-0 | .400 |
| Fay Moulton | 1900 | 2-4-0 | .333 |
| Wade Moore | 1901 | 3-4-1 | .438 |
| Cyrus E. Dietz | 1902 | 2-6-0 | .250 |
| G.O. Dietz | 1903 | 3-4-1 | .438 |
| Reuben Booth | 1904 | 1-6-0 | .143 |
| Mike Ahearn | 1905-10 | 39-12-0 | .765 |
| Guy Lowman | 1911-14 | 17-15-3 | .529 |
| John Bender | 1915 | 3-4-1 | .438 |
| Z.G. Clevenger | 1916-19 | 19-9-2 | .667 |
| Charles Bachman | 1920-27 | 33-23-9 | .577 |
| Bo McMillin | 1928-33 | 29-21-1 | .578 |
| Lynn Waldorf | 1934 | 7-2-1 | .750 |
| Wes Fry | 1935-39 | 18-21-6 | .467 |
| Hobbs Adams | 1940-41,46 | 4-21-2 | .185 |
| Ward Haylett | 1942-44 | 6-20-2 | .250 |
| Lud Fiser | 1945 | 1-7-0 | .125 |
| Sam Francis | 1947 | 0-10-0 | .000 |
| Ralph Graham | 1948-50 | 4-26-1 | .145 |
| Bill Meek | 1951-54 | 14-24-1 | .372 |
| Bus Mertes | 1955-59 | 15-34-1 | .310 |
| Doug Weaver | 1960-66 | 8-60-1 | .123 |
| Vince Gibson | 1967-74 | 33-52-0 | .388 |
| Ellis Rainsberger | 1975-77 | 6-27-0 | .182 |
| Jim Dickey | 1978-85 | 25-53-2 | .325 |
| Lee Moon | 1985 | 1-8-0 | .111 |
| Stan Parrish | 1986-88 | 2-30-1 | .076 |
| | 1989-2005, 2009-12 | 170-85-1 | .666 |
| Ron Prince | 2006-2008 | 17-20 | .459 |
| Totals | 116 years | 486-615-41 | .444 |

| Assistant Coach | Year(s) |
|------------------|------------|
| Warren, Dewey | 1974 |
| Warren, Ted | 1938, 1949 |
| Washburn, L.P. | 1929 |
| Washington, Pat | 2006 |
| Weber, Bob | 1973-76 |
| White, Bob | 1950 |
| Williams, Ivy | 1975-77 |
| Williamson, Stan | 1935-39 |
| Worley, Bill | 1966 |
| | |

2012 BIG 12 CHAMPIONS





Renamed in honor of legendary head football coach Bill Snyder by a proclamation of the Kansas Board of Regents on Nov. 16, 2005, Bill Snyder Family Stadium will host its 46th season of Wildcat football this fall.

Originally named KSU Stadium, the facility was built at a cost of \$1.6 million and financed from student fees, athletics gate receipts and contributions. The stadium opened its doors Sept. 21, 1968, with a 21-0 shutout of Colorado State. The original seating capacity was set at 35,000, and an expansion in the summer of 1970 added 4,000 permanent bleachers on the east side and 3,000 temporary bleachers on the west side.

Following the 1998 season, the addition of a deck and sky suites on the east side of the stadium increased capacity to more than 50,000. On Nov. 11, 2000, 53,811 fans witnessed Kansas State's 29-28 win over Nebraska. It remains the largest crowd ever to witness a sporting event in the state of Kansas.

Multi-million dollar upgrades to the Vanier Sports Complex, the installation of new video and message boards, including a 23' X 61' ProStar VideoPlus display in the south end zone in 2006, and a complete upgrade of the lower bowl seating for 2007 are some of the major additions to the facility over the last several years.

Bill Snyder Family Stadium's most recent changes include a new playing surface - AstroTurf's Gameday Grass 3D infill system - and new restroom additions to the east side view level, while a \$75 million project to construct the new West Stadium Center opens this season. The following is a rundown of the other facelifts that have been added during the 44-year history of the stadium:

1970: A statewide spring fund-raising drive raised \$250,000 for the installation of Astroturf, replacing the original natural grass.

1972: The office/dressing room complex at the north end of the stadium was added. It houses all the K-State football offices and has dressing facilities for the Wildcats and their opponents.

1980: New artificial turf was installed prior to the season.

1983: Permanent stadium lights were added allowing the Wildcats to play night games.

1987: An addition to the office/dressing room complex was made in the summer of 1987, which provided more dressing and training room facilities.

1989-1992: A \$2 million renovation project was undertaken to revamp the entire football complex. The result is one of the most spectacular football complexes in the country, complete with plush locker

rooms, a 6,500-square foot weight room, state of the art classrooms equipped with the latest video equipment, a training room, a players' lounge and the picturesque Big Eight Room. The structure now carries the title "Vanier Football Complex" in honor of the Vanier family of Brookville. Kan.

1991: New Astroturf was laid down prior to the 1991 season, and the field was named "Wagner Field" in honor of Dave and Carol Wagner of Dodge City.

1993: K-State put the finishing touches on its facility improvements with a \$3.3 million five-level press box, including suites, and a \$2.2 million indoor facility.

1996: The \$1 million Academic Learning Center became a part of the Vanier Complex, hosting study facilities for all K-State student-athletes. A \$2.6 million project added a 20x26 foot JumboTron, new scoreboards and marquis messageboard.

1999: Following the 1998 season, the facility underwent a \$12.8 million expansion project. An additional 8,000 permanent seats were added, including a club seating area and 31 additional sky suites. The project raised the total capacity of KSU Stadium to over 50,000 with temporary seating.

2002: A new FieldTurf playing surface is installed. The \$850,000 project was completed in late May of 2002 and features an innovative sand and rubber infill mixture and is the newest technology in competitive field products.

2003-07: The Vanier Football Complex received a complete makeover that includes a new training facility, weight room, equipment room, coaches' offices, meeting rooms, locker room and permanent seating in the north end zone.

2006: New video and message boards are installed at the north and south ends of Bill Snyder Family Stadium at a cost of \$1.7 million. The south end of the stadium receives a fully integrated ProStar VideoPlus display system that measures a whopping 23' X 61'.

2007: The seating in the lower bowl of Bill Snyder Family Stadium is completely upgraded, including new chairbacks below the press box on the west side of the stadium and aluminium benches throughout the balance of the lower bowl. A new stadium sound system was also installed

2011: Phase 1 of the Bill Snyder Family Stadium master renovation plan began. A new AstroTurf Gameday Grass 3D infill playing surface was installed as well as construction of additional restroom facilities on the east side view level of the stadium.

2012: Construction began on Phase II of the Bill Snyder Family Stadium master plan - the West Stadium Center. The new \$75 million WSC includes new amenities for all fans at Bill Snyder Family Stadium. New concessions, restrooms, press level, suites, club and loge seating and ticket offices will replace the current west side facilities. Additionally, a new Team Fan Store and Hall of Honor will be included on the main Concourse Level.

2013: Construction on Phase II of the Bill Snyder Family Stadium master plan - West Stadium Center completed in time for the start of the season

Note: Prior to the opening of Bill Snyder Family Stadium, the Wildcats played in Memorial Stadium, which opened in 1924 and still stands on the main campus.

LARGEST K-STATE CROWDS

| 1. 53,811 | Nebraska, Nov. 11, 2000 |
|------------|---------------------------|
| 2. 53,310 | Oklahoma, Oct. 16, 2004 |
| 3. 53,011 | Oklahoma, Oct. 14, 2000 |
| 4. 52,254 | Kansas, Oct. 9, 1999 |
| 5. 52,234 | Nebraska, Oct. 23, 2004 |
| 6. 52,221 | Nebraska, Nov. 16, 2002 |
| 7. 52,077 | Colorado, Nov. 6, 1999 |
| 8. 51,614 | Kansas, Oct. 25, 2003 |
| 9. 51,536 | Colorado, Oct. 18, 2003 |
| 10. 51,234 | Missouri, Nov. 20, 1999 |
| 11. 51,140 | Texas Tech, Oct. 21, 2000 |
| 12. 51,106 | Utah State, Oct. 16, 1999 |
| 13. 51,101 | Colorado, Oct. 6, 2001 |
| 14. 51,101 | Kansas, Oct. 27, 2001 |
| 15. 51,059 | UCLA, Sept. 4, 2010 |
| 16. 51,015 | Nebraska, Oct. 7, 2010 |
| 17. 51,004 | Oklahoma, Oct. 29, 2011 |
| 18. 50,924 | Kansas, Oct. 6, 2007 |
| 19. 50,923 | UTEP, Sept. 18, 1999 |
| 20. 50,912 | Texas, Dec. 1, 2012 |
| | |

186 #FAMILY



| YEAR-BY-YEA | R ATTENDANCE [si | nce 1968] | |
|-------------|------------------|------------------------|------------------------|
| Year | Home-Average | Road-Average | Total-Average |
| 1968 | 134,179-26,836 | 198,611-39,722 | 332,790-33,279 |
| 1969 | 135,947-33,987 | 252,850-42,142 | 388,797-38,880 |
| 1970 | 190,012-38,002 | 254,147-42,358 | 444,159-40,378 |
| 1971 | 170,169-34,034 | 219,537-36,590 | 389,706-35,428 |
| 1972 | 188,981-31,497 | 253,604-50,721 | 442,585-40,235 |
| 1973 | 150,821-30,164 | 264,076-44,013 | 414,897-37,718 |
| 1974 | 180,473-25,782 | 202,601-50,650 | 383,074-34,825 |
| 1975 | 161,953-32,391 | 252,785-42,131 | 414,738-37,703 |
| 1976 | 154,186-25,698 | 271,214-54,243 | 425,400-38,673 |
| 1977 | 136,681-27,336 | 269,331-44,889 | 406,012-36,910 |
| 1978 | 164,454-27,409 | 266,939-53,388 | 431,393-39,218 |
| 1979 | 158,810-31,762 | 264,902-44,150 | 423,712-38,519 |
| 1980 | 168,483-28,081 | 299,754-59,951 | 468,237-42,567 |
| 1981 | 136,568-27,314 | 248,154-41,359 | 384,722-34,975 |
| 1982 | 208,266-29,752 | 265,178- 66,295 | 522,967-43,580 |
| 1983 | 183,311-30,552 | 229,020-45,804 | 409,331-37,212 |
| 1984 | 136,856-27,371 | 332,470 -55,412 | 469,326-42,666 |
| 1985 | 155,512-22,216 | 151,998-38,000 | 307,510-27,955 |
| 1986 | 113,693-18,949 | 247,072-49,414 | 360,765-32,797 |
| 1987 | 126,100-21,017 | 258,244-51,649 | 384,344-34,940 |
| 1988 | 125,850-20,975 | 187,454-37,491 | 313,304-28,482 |
| 1989 | 160,356-26,726 | 296,303-59,261 | 456,659-41,514 |
| 1990 | | 226,525-45,305 | 367,828-33,439 |
| 1991 | 174,367-29,061 | 264,861-52,972 | 439,228-39,930 |
| 1992 | 138,867-27,773 | 207,730-41,546 | 396,597-36,054 |
| 1993 | 217,742-31,106 | 166,907-41,702 | 384,649-34,968 |
| 1994 | 229,395-38,233 | 207,862-41,572 | 437,257-39,751 |
| 1995 | 271,400-38,771 | 158,315-39,578 | 429,715-39,065 |
| 1996 | | 231,416-46,283 | 489,298-44,481 |
| 1997 | | 233,526-46,705 | 492,071-44,734 |
| 1998 | | 200,972-50,243 | 623,183-47,937 |
| 1999 | | 249,381-62,346 | 664,450-55,371 |
| 2000 | | 230,332-57,583 | 802,420- 57,315 |
| 2001 | | 310,403-62,080 | 601,648-54,695 |
| 2002 | | 163,338-40,834 | 547,992-45,666 |
| 2003 | | 247,868-61,967 | 828,445 -55,230 |
| 2004 | | 229,741-57,435 | 568,574-51,689 |
| 2005 | | 292,675-58,535 | 568,442-51,676 |
| 2006 | | 189,926-47,482 | 615,683-47,360 |
| 2007 | | 377,915-62,986 | 662,211-55,184 |
| 2008 | | 293,555-58,711 | 609,882-50,824 |
| 2009 | | 301,143-60,229 | 622,573-51,881 |
| 2010 | | 214,027-42,805 | 589,667-45,359 |
| 2011 | | 381,241-63,540 | 724,450-55,727 |
| 2012 | 351,943-50,278 | 217,256-43,451 | 639,441-49,188 |



ATTENDANCE HIGHS vs. BIG 12 SCHOOLS

| Opponent | Home | Date | Road | Date |
|----------------|--------|----------------|---------|----------------|
| Baylor | 49,732 | Oct. 30, 1999 | 40,057 | Oct. 23, 2010 |
| Iowa State | 50,114 | Nov. 4, 2000 | 56,800 | Oct. 13, 2012 |
| Kansas | 52,254 | Oct. 9, 1999 | 54,480 | Nov. 1, 1975 |
| Oklahoma | 53,310 | Oct. 16, 2004 | 85,276 | Sept. 29, 2012 |
| Oklahoma State | 50,831 | Oct. 30, 2010 | 58,895 | Nov. 5, 2011 |
| TCU | 25,400 | Sept. 17, 1983 | 47,292 | Nov. 10, 2012 |
| Texas | 50,912 | Dec. 1, 2012 | 100,705 | Nov. 19, 2011 |
| Texas Tech | 51,140 | Oct. 21, 2000 | 50,813 | Oct. 15, 2005 |
| West Virginia | N/A | N/A | 60,101 | Oct. 20, 2012 |
| | | | | |

LARGEST ROAD GAME ATTENDANCE

| R | łk | Crowd | Opponent, Date |
|---|----|---------|------------------------------|
| | 1. | 100,705 | .at Texas, Nov. 19, 2011 |
| | 2. | 86,439 | .at Auburn, Sept. 1, 2007 |
| ; | 3. | 85,998 | .at Nebraska, Nov. 21, 2009 |
| , | 4. | 85,276 | .at Oklahoma, Sept. 29, 2012 |
| | 5. | 84,864 | .at Texas, Sept. 29, 2007 |
| | 6. | 84,665 | .at Nebraska, Nov. 10, 2007 |
| | 7. | 84,501 | .at Oklahoma, Oct. 1, 2005 |
| 1 | 8. | 84,021 | .at Oklahoma, Oct. 31, 2009 |
| | 9. | 83,643 | .at Texas, Oct. 4, 2003 |
| 1 | 0. | 83,082 | .at Texas, Oct. 2, 1999 |
| | | | |





WILDCAT NICKNAME

Through its first 19 seasons of athletic competition, Kansas State had used "Aggies" as its nickname. But prior to the 1915 season, new coach John "Chief" Bender gave his squad the nickname "Wildcats."

K-STATE COLORS

The school color Royal Purple was adopted in the fall of 1896 by a committee of "Miss Minnie L. Copeland, Jr. and Miss Winnifred Houghton and Miss Ina E. Holyrod, of the senior class, and perhaps one or more others." Although K-State's only official color is purple, white has been used as a complimentary color for many years. Silver is also a common second or third color. Former head basketball coach Cotton Fitzsimmons incorprated gold during his two-year stint (1968-70), but gold or yellow has not been used since that time. The term "Purple Pride," which is often used in association with K-State athletics, was given rise during the tenure of head football coach Vince Gibson (1967-74).

K-STATE SONGS

The Alma Mater was selected as a result of a 1903 campus contest. H.W. Jones ('88) was responsible for K-State's prized result. Jones' original work was four stanzas including the chorus. His version has been slightly altered over the years to include just two stanzas and the changing of the words from Kansas State Agricultural College to Kansas State University.

Alma Mater

"I know a spot that I love full well, 'Tis not in forest nor yet in dell, ever it holds me with magic spell, I think of thee Alma Mater.

"KSU, we'll carry the banner high, KSU long, long may thy colors fly. Loyal to thee thy children shall swell the cry.

"Hail, Hail, Hail Alma Mater."

Wildcat Victory

"Fight you K-State Wildcats. For Alma Mater fight-fight.

"Glory in the combat for the purple and white. Faithful to our colors, we shall ever be, fighting ever fighting for a Wildcat Victory!"

FIRST GAME

History has forgotten the actual score of the first football game played at the school now called Kansas State University.

On Dec. 2, 1892, a team from Kansas State Agricultural College played its first game. At "quarter back" was a sophomore from Colfax, III., named A.D. Benson. Benson had introduced his schoolmates to football when he arrived at KSAC in 1891.

The sport, however, was quickly banned by the college. Five years later, the school's newspaper, the K-State Industrialist, remarked, "It is hoped that our students have the good sense to play even football without violence, but the game as sometimes played is next to barbarism."

In 1896, KSAC played the first game now recorded in K-State's list of all-time scores. A team coached by Ira Pratt traveled to Fort Riley on Thanksgiving Day and lost to a squad comprised of soldiers, 14-0. Later that fall, KSAC played Fort Riley again, and this time the game ended in a 6-6 tie. It was during the 1896 season that KSAC adopted the mascot "Aggies," and selected Royal Purple as the school's official color.

FIRST NIGHT GAME

On Oct. 7, 1932, Kansas State played its first night football game in school history. The team traveled to Salina, Kan., to play Kansas Wesleyan on a Friday evening and won 52-6, before a crowd of about 4,000. All-time great Ralph Graham, known as The Rammer, scored 28 points on four touchdowns and four extra points.

Fifteen years later, on Sept. 20, 1947, K-State played its first night game in Manhattan, losing 12-0 to Oklahoma State at Memorial Stadium.

K-STATE SLOGANS

Several chants and slogans are used in association with the team. "Purple Pride" and "Eat 'Em Up, Eat 'Em Up K-S-U" are just a few. The slogan "Every Man A Wildcat" was popular in the '50s, '60s and early '70s, and once adorned the front of the Ahearn Field House press box.

Kansas State, itself, is referred to in many different shortened versions. The most popular is "K-State," which is used by alums, friends and journalists from coast to coast.



One of the most recognizable athletic logos in the nation is the K-State Powercat. The logo was introduced by Bill Snyder shortly after his arrival in Manhattan as the attitude of the entire athletics department and university was changing.



Manhattan native Tom Bookwalter, in cooperation with head coach Bill Snyder, created the powerful logo that is a prominent feature on the K-State football helmet, at Wagner Field, on the back of the Dev Nelson Pressbox, clothing, flags, bottled water, vanity plates for cars and just about anywhere in Manhattan.

Previous logos used by the athletics department included a line drawing of a wildcat head and the "Willie the Wildcat" that is used today by the Alumni Association.

WILLIE WILDCAT

Willie, a student bedecked in an oversized Wildcat head, is Kansas State's No. 1 fan. Willie Wildcats are selected yearly by a panel appointed by the cheerleading coach. The mascot is a central part of athletic contests, but also attends functions around the state as an ambassador. Traditionally, the identity of the student portraying Willie is kept secret.

TOUCHDOWN I-XI

In 1922, Hall-of-Famer Charles Bachman asked alumni to consider donating an actual Wildcat to the school to serve as a mascot. KSAC alumni Herbert R. Groome and John E. McCoy, both veterinarians in Twin Falls, Idaho, donated "Touchdown I" to the school shortly after the animal was nursed back to health under their care. (The bobcat had an encounter with a porcupine, and his face and throat were punctured by numerous quills. Unfortunately, Touchdown I never fully recovered from its fight, dying of pneumonia shortly after arriving in Manhattan.)

Although several bobcats served as Kansas State's wildcat mascot since being introduced in 1922, the animals no longer attend K-State games. Touchdown XI, the 11th in the line, was kept at Manhattan's Sunset Zoo.

WABASH CANNONBALL

Everyone knows that familiar tune Wabash Cannonball. In fact, Wabash and K-State are almost synonymous. What many people do not know is how the song became an integral part of Wildcat athletics. In the fall of 1968 the department of music burnt down. Every piece of music in the building was destroyed. The only thing that was salvaged was what was in the band director's brief case. That included a piece of music titled the Wabash Cannonball. With an upcoming basketball game and no music, that left only one thing to do. The band members played the song loud and often. A song that originally had no connection to KSU became a second fight song.

TROPHY GAME

The Governor's Trophy Game between Kansas State University and the University of Kansas was initiated in 1969 by Gov. Robert Docking. The original traveling trophy was retired following the 1996 K-State victory. A new trophy was introduced following the 48-16 win at Manhattan in 1997. The trophy is presented to the winning team and coaches in the winner's dressing room immediately following each year's game.





GOOD FOR A WILDCAT FIRST DOWN!

It was 1993 and the first year of the new \$3.3 million press box. K-State's public address announcer began what would become a K-State tradition. After a Wildcat first down, he would say, "Good for a Wildcat first down." Throughout the 1993 season, the P.A. announcer did this ritual alone. However, at the beginning of the 1994 season the crowd started to join in on the catchy phrase and began to shout it with him. Now, with the addition of the first down and touchdown arm motions, K-State's P.A. announcer no longer even needs to finish the phrase as the Wildcat fans finish it for him.

ROBINSON BREAKS COLOR BARRIER

In 1948, Harold Robinson graduated from Manhattan High School and prepared to become Kansas State's first black student-athlete. After sitting out the 1948 season as all freshmen were required, K-State head coach Ralph Graham in 1949 made Robinson the first African-American to receive an athletic scholarship in the Big Seven Conference.

Robinson, who passed away in May of 2006, was named an All-Conference center in 1950, his junior season, despite playing for a 1-9-1 K-State team. Robinson gained the considerable respect of opponents and fans despite the smoldering racism that was so pervasive during his playing days. He wasn't allowed to stay at the same hotel as his teammates on many road trips, instead staying in private residences. Hoyt Givens did not play in 1949, but joined Robinson on the varsity in 1950 as a non-scholarship player.

Following Robinson as a barrier breaker in Big Seven baseball in 1952 was Earl Woods, the father of golf superstar Tiger Woods. Other K-Staters instrumental in breaking down the color barrier were Gene Wilson in basketball in 1952, Veryl Switzer, Norman Mills, Clifford Bizek and Herman Wilson in track in 1953 and Don Harris in tennis in 1952. Switzer earned All-America honors in football and went on to be the fourth player selected in the NFL draft by the Green Bay Packers in 1954.



RING OF HONOR


Kansas State started a new tradition in 2002, as the football program announced the inaugural Ring of Honor Class. The distinction is designed to recognize those in the football program who have distinguished themseleves on and off the field. Among the criteria considered is graduation from Kansas State with a studentathlete having been out of school for at least five years, quality of character, whether the person is an excellent representative of K-State and whether a person has achieved performance that warrents consensus All-America level status at K-State.

KEN OCHS COURAGE AWARD

Ken Ochs was a 6-foot, 208-pound long shot to make the K-State football team in 1966. The La Crosse, Kan., native made the K-State team but suffered a leg injury during that spring's drills. After his leg didn't respond to treatment, it was discovered that Ochs had a malignant bone tumor. His leg was amputated six inches above the knee. Ochs returned to K-State and earned his degree in the spring of 1969. By then, he was a manager for the football team, and the program had named an honor for personal courage in his name. Ochs died of cancer Oct. 3, 1969.

HARLEY DAY

A creation of former athletic director Max Urick, Harley Day, is one of the most popular days of the year for Wildcat fans. Led by Willie Wildcat, Harley Day participants, with their engines blaring, take the short ride around the playing surface of Bill Snyder Family Stadium, where they are greeted by a boisterous crowd.



GOLDEN CATS

One of the truly unique aspects of Kansas State football is the Golden Cats Program - a group of former K-State football players, managers, trainers, coaches and support staff who make contributions directly to the football program. The primary purpose is to bring together all of the past members of the football program, to provide opportunities for them to reunite and spend time with teammates of the past, support the student-athletes who presently represent their program and help unite Kansas State in a way never accomplished before.


The Golden Cat program was developed in 1990 with each Golden Cat making a financial contribution to help assist with capital improvements related to football. The Golden Cat Club is the strongest team-sport support group at K-State. The club has provided strong financial assistance through the purchase of such things as weight equipment, rehab equipment and computers for the Academic Learning Center.

For the Golden Cats, it's a great opportunity to give back to the program, plus they can witness first-hand how their contributions have enhanced the opportunities of football student-athletes. In turn, the Golden Cats truly remain a part of the program, while receiving various privileges such as the brass name plates, pregame tailgate parties, Golden Cat clothing, video tapes, game program recognition and other memorabilia.









Colleges of Kansas State University

Agriculture
Architecture, Planning and Design
Arts and Sciences
Business Administration
Education
Engineering
Human Ecology
Technology and Aviation
Veterinary Medicine





t's a great time to be a K-Stater! We're on our way to becoming a **Top 50 public research university** by 2025. From residence halls to athletics facilities to academic buildings, the **Manhattan campus is in the midst of a building boom**. This year **we celebrate 150 years** as the **state's first public university** and the **nation's first operational land-grant university**.

KANSAS STATE U N I V E R S I T Y

#FAMILY



"Our next five years will
be very busy, but we
will gain great visibility
and recognition
within the state and
nation, and we will
be firmly on the
path toward
becoming a Top 50

Historic Hale Library

Historic Hale Library

-- K-State President Kirk Schulz

public research university."

What will K-State look like in 2025? K-Staters have an idea. We are working toward the goal of becoming recognized nationally as a Top 50 public research university in the next 12 years. To do that the university is working to boost total research and development expenditures, the total endowment and the number of undergraduate students involved in research, among other goals. In many ways K-State is already well on its way to meeting this goal. Check out the progress at www.k-state.edu/2025.

History and Location

This year, K-State is celebrating its sesquicentennial. That's 150 years as the first public institution of higher education in Kansas and the first operational land-grant university. See how we're celebrating at www.k-state.edu/150.

Throughout its history, K-State's mission has been rooted in the principles set forth in the Morrill Act: to provide teaching, research and service to the citizens of Kansas and beyond.

The 644-acre wooded main campus with historic limestone buildings is located in northern Manhattan (population 53,678) and is convenient to both business and residential districts. It is located 125 miles west of Kansas City in the rolling Flint Hills of northeast Kansas. The university also has a campus in Salina and the Olathe campus in the Kansas City metro area. The K-State Salina campus offers master's, bachelor's and associate degrees. The Olathe campus offers master's and doctoral-level curricula and research in animal health and food safety and security. K-State also has numerous extension fields, offices and other facilities in Kansas and Nebraska.

The university hosts the prestigious Landon Lectures on Public Issues, honoring the late Kansas statesman Alfred M. Landon. Since 1966 the series has featured more than 150 nationally prominent speakers. Past speakers include U.S. Supreme Court Associate Justice Sonia Sotomayor, and presidents Richard Nixon, Jimmy Carter, Gerald Ford, Richard Nixon, Ronald Reagan, George H.W. Bush, George W. Bush and Bill Clinton.

One of the six universities governed by the Kansas Board of Regents, Kansas State University continues to fulfill its historical educational mission in teaching, research and public service.

Student Achievement

K-State students have an outstanding record when it comes to winning national competitions. K-Staters have placed in the top five in areas like robotics, debate, forensics, aviation, construction science, architecture, engineering, leadership and more.

Academic Recognition

- The College of Engineering offers the only engineering graduate program in Kansas to be included in U.S. News & World Report's 2014 Best Graduate School rankings.
- Kansas State was selected as one of the next program sites for First Scholars, a national program aimed at increasing graduation rates among first-generation students. The Suder Foundation awarded the university \$850,000 to cover student scholarships and start-up costs to launch the program.



Academic Recognition

- For the second year in a row, the College of Business Administration's sales program was named one of the top programs in the country by the Sales Education Foundation. The program is offered through the National Strategic Sales Institute.
- Heidi Ramzel, junior in physics and geography with a minor in chemistry, received a 2013 Ernest F. Hollings Undergraduate Scholarship from the National Oceanic and Atmospheric Administration. The \$8,000 scholarship is awarded to outstanding students with two years left of undergraduate study.
- The apparel marketing option, a part of the apparel and textiles program offered by the department of apparel, textiles and interior design, is ranked No. 10 out of more than 200 fashion schools by Fashion-schools.org.
- For the 14th time in the last 15 years, the quarter-scale tractor design team won first place at the American Society of Agricultural and Biological Engineers International Quarter-Scale Tractor Student Design Competition.
- Three programs offered by the College of Architecture, Planning and Design are rated among the Top 10 in the nation. The interior architecture and product design program is the highest ranked graduate program at a public university in the nation.
 All three of the college's design programs architecture, landscape architecture, and interior architecture and product design were ranked in the top six nationally among graduate programs at public universities.
- Tony Demchak, doctoral student in history, received a 2013
 David S. Boren Fellowship to explore archives in St. Petersburg
 and Moscow, Russia. The fellowships provide up to \$30,000 to
 U.S. graduate students to enhance their graduate education
 through international experience.
- The College of Education is included in U.S. News & World Report's 2014 Best Graduate School ranking, placing it among the best in the nation.





- The Princeton Review, Forbes magazine, and U.S. News & World Report all rank Kansas State University as **one of America's best public universities.**
- The Carnegie Foundation for the Advancement of Teaching classifies Kansas State University as a research university with "high research activity."
- More than \$200 million in financial assistance is distributed to students each year. The Princeton Review named Kansas State University as one of the best values in the country.
- Manhattan, Kan., is becoming the world's animal health and food safety research hub with Kansas State University's expertise. The state Department of Agriculture offices and the premier federal animal health laboratory are under construction.

Building the future

- The Chester E. Peters Recreation Complex underwent a \$23 million renovation that includes more workout space, a 40-foot indoor rock climbing wall and relaxation lounges.
- A residence hall on the west side of campus will hold 450 beds, while a connecting dining center will serve 1,850 students.
- A 14,000-square-foot College of Business Administration building will feature classroom space, financial trading rooms and areas for professional development.
- A \$40 million wing will be added to the existing Durland Hall, part of the College of Engineering complex.
- The K-State Student Union will undergo a renovation.
- The K-State Welcome Center at Memorial Stadium will centralize services for incoming students, serve as a campus gateway, and feature interactive technology and customized information for visitors.



• The university continues to **set record enrollments**, a testament of the university's popularity and academic reputation.

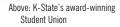


92 — #FAMILY









Right: Fairchild Hall





Student Life

- The diversity of Kansas State University students continues to increase. The number of multicultural students has nearly doubled from a little more than 10 years ago.
- The university offers more than 475 student clubs and organizations, including honor, academic and multicultural organizations.
- The Princeton Review ranks Kansas State University No. 4 in the nation for quality of life, which includes residence hall comfort, and No. 8 for happiest students.
- For the fifth time in the last seven years, Kansas State University's Black Student Union has been named the most outstanding black student government council in the Big 12 Conference.
- Kansas State University is one of the safest campuses in the Big 12 Conference.
- Twenty percent of the university's undergraduate population is involved in the university's sororities and fraternities, which provide academic, philanthropic and leadership opportunities.
- The Princeton Review ranks Kansas State University No. 2 in the U.S. for great campus and community relations.
- College Database ranked K-State as Kansas' top school for return on investment, with graduates entering the workforce earning an estimated \$44,100 a year on average.

KANSAS STATE



College of Agriculture

Interim Dean: John Floros - 785.532.7137: Email: floros@k-state.edu

- The Kansas State University Crops Team captured the national championship for the fourth year in a row in 2012. K-State teams have now won the crops contest championship in 11 of the past 14 years.
- · Majors: general agriculture (undeclared); agribusiness; agricultural communications and journalism; agricultural economics; agricultural education; agricultural technology management; agronomy; animal sciences and industry; bakery science and management; feed science and management; food science and industry; horticulture (fruit and vegetable production, golf course management, greenhouse and nursery management, horticultural science, landscape management, sports turf operations management and landscape design); milling science and management; park management and conservation (interpretation, law enforcement ranger, park manager and recreation business); pre-veterinary medicine; and wildlife and outdoor enterprise management.



College of Architecture, Planning & Design

Dean: Tim de Noble - 785.532.5950; Email: tdenoble@k-state.edu

- Three of the college's programs are among the Top 10 programs in the nation, and five are among the Top 15, according to the annual survey by DesignIntelligence magazine. The interior architecture and product design program is the highest ranked graduate program at a public university in the nation.
- College of Architecture, Planning and Design students were part of a team that won the prestigious Urban Land Institute's Gerald D. Hines Student Urban Design Competition. The team won \$50,000.
- · Majors: architecture; interior architecture and product design; landscape architecture; and regional and community planning.



College of Arts and Sciences

Dean: Peter Dorhout - 785.532.6900: Email: dorhout@k-state.edu

- The College of Arts and Sciences has long been the home to many award-winning scholars, including Jenny Barriga, the university's 69th Barry M. Goldwater scholar; and Heidi Ramzel, 2013 Ernest F. Hollings Undergraduate Scholarship recipient.
- Majors: open option (undeclared): American ethnic studies: anthropology: art (art history, ceramics, digital arts, drawing, graphic design, illustration, metalsmithing and jewelry, painting, photography printmaking and sculpture); biochemistry; molecular biophysics; medical biochemistry; biology; chemistry; communication studies (legal, organizational, political, relational and rhetorical; dance; economics; English (literature, literature and creative writing, and literature with teaching

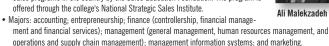


certification); fisheries, wildlife and conservation biology (biodiversity and conservation, fisheries ecology and management, and wildlife ecology and management); geography; geology; history; journalism and mass communications (advertising, journalism and digital media - including electronic and print - and public relations); mathematics (actuarial and applied); modern languages (French, German and Spanish); music; music-applied (composition, instrumental performance, music theatre and vocal performance); music education; philosophy; physics; political science; pre-law; psychology; social work; sociology (criminology); statistics; theatre; and women studies. Health professions: clinical laboratory science (medical technology); pre-chiropractic; pre-dentistry; pre-health information management; pre-medicine; prenursing; pre-occupational therapy; pre-optometry; pre-pharmacy; pre-physical therapy; pre-physician assistant; pre-respiratory therapy; and pre-veterinary medicine. Interdisciplinary majors: humanities; life science; physical science; social science; and ROTC programs (Army and Air Force).

College of Business Administration

Dean: Ali Malekzadeh - 785.532.7227; Email: malekzadeh@k-state.edu

- The College of Business Administration is among the 10 percent of business schools in the U.S. with both its business and accounting programs accredited by the Association to Advance Collegiate Schools of Business, the premier accrediting association for business schools.
- For the second year in a row, the college's sales program was named one of the top sales programs in the country by the Sales Education Foundation. The program is





College of Education

Dean: Debbie Mercer - 785.532.5525; Email: dmercer@k-state.edu

- The College of Education is included in U.S. News & World Report's 2014 Best Graduate School ranking, placing it among the best in the nation.
- . K-State and the College of Education are the first in the nation to host groups in The GoTeacher program, a partnership between the university, Ecuador's Ministry of Education and SENESCYT — Ecuador's governing body of higher education. The program, funded by the government of Ecuador, brings Ecuadorean teachers to the university to increase their teaching effectiveness and improve their English language proficiency.



Debbie Mercei

• Majors: elementary education; and secondary education (art; biological sciences; business; chemistry; earth science; English; English/journalism; journalism; mathematics; modern languages; physics, social studies; and speech).

College of Engineering

Interim Dean: Gary A. Clark - 785.532.5590; Email: gac@k-state.edu

- The College of Engineering was included in U.S. News & World Report's 2014 Best Graduate School ranking, placing it among the best in the nation. The college was the only engineering graduate program in Kansas to be ranked.
- Majors: general engineering (undeclared); architectural engineering (LEED and sustainability); biological systems engineering (biological, environmental and machinery); chemical engineering; civil engineering (construction, environmental, general and structures); computer engineering (computer hardware and software engineering); computer science (artificial intelligence and embedded systems); construction science and management; electrical engineering; industrial engineering; information systems; and mechanical engineering (nuclear engineering).



College of Human Ecology

Dean: John Buckwalter - 785.532.5500; Email: jbb3@k-state.edu

- The interior design program in the College of Human Ecology is ranked in the Top 10 of the nation, according to an annual survey conducted by DesignIntelligence magazine. The bachelor's program tied for eighth with Boston Architectural College, Cornell University and Parsons The New School for Design.
- Majors: apparel and textiles (apparel design and production, and apparel marketing); athletic training: communication sciences and disorders: dietetics (coordinated and didactic); early childhood education; family studies and human services (general and personal financial planning); hospitality management; hotel management; human ecology (family and consumer sciences education, and general-undeclared); interior design; kinesiology; nutrition and kinesiology dual degrees; nutritional sciences (medically related fields, pre-dentistry and pre-medicine); and public health nutrition.



Kansas State University Salina - Technology and Aviation

Dean: Verna Fitzsimmons - 785.826.2601: **Email:** vfitzsimmons@k-state.edu

- K-State Salina aviation students earned two of the 13 scholarships awarded annually by the National Business Aviation Association in 2012. Nicole Lordemann received the \$5,000 Alan H. Conklin Business Aviation Management Scholarship, and Megan Henderson received the \$4,500 Lawrence Ginocchio Aviation Scholarship.
- · Majors for bachelor's degrees: technology management; engineering technology (computer systems technology, electronic and computer engineering technology, and mechanical engineering technology); aeronautical technology (airport management, avionics systems management, aviation maintenance management, helicopter pilot, professional pilot and unmanned aerial systems); social work (through the College of Arts and Sciences); and family studies and human services (through the College of Human Ecology). Majors for associate degrees: applied business; engineering technology (digital media technology, mechanical engineering technology, electronic and computer engineering technology,



College of Veterinary Medicine

Dean: Ralph Richardson - 785.532.5660; Email: vetdean@k-state.edu

computer systems technology and web development technology).

• Two College of Veterinary Medicine researchers were part of a successful international collaboration that mapped the genome of the domestic pig. Taking part in the project were Yongming Sang, research assistant professor of anatomy and physiology, and Frank Blecha, associate dean at the College of Veterinary Medicine and university distinguished professor of anatomy and physiology.





· Professional degree: Doctor of Veterinary Medicine.

Graduate School

Dean: Carol Shanklin - 785.532.7927; Email: shanklin@k-state.edu

• Two graduate students earned elite fellowships in 2013. Tony Demchak, doctoral student in history, earned a David S. Boren Fellowship for research in Russia. The fellowship provides up to \$30,000 to U.S. graduate students to enhance their graduate education through international experience in their area of study and to increase lan guage proficiency. Derrek Wilson, doctoral student in physics, received a National Science Foundation Graduate Research Fellowship, awarded to outstanding students who are pursing research-based master's and doctoral degrees in science, technology, engineering and mathematics. · Graduate degree programs: 70 master's programs and 42 doctoral programs.



Kansas State University Olathe

Dean: TBA - 913.541.1220; Email: olatheinfo@k-state.edu

- · K-State Olathe is the university's academic research presence in Greater Kansas City. It advances the mission of the university by integrating education, research and entrepreneurship focused on animal health and food safety and security to address the needs of a rapidly changing world.
- The Olathe Chamber of Commerce named K-State Olathe as the 2012 Corporate Citizen of the Year. The award recognizes dedicated service to the chamber and the Olathe community.
- Graduate degree programs: Master of Science in adult and continuing education; Ph.D. in adult and continuing education; Ed.D. in adult and continuing education; Master of Science in horticulture, with an emphasis in urban food systems; Master of Agribusiness, with an emphasis in animal health; Master of Science in food science; and Master of Science in veterinary biomedical sciences. Coming soon: Master of Science in biological and agricultural engineering.





Craig Bolerjack
B.S. Journalism '77
"The NFL on CBS" Announcer



Sam Brownback B.S. Economics '79 Governor of Kansas



Dr. Jim IschB.A., Accounting '72
Chief Operating Officer, NCAA



Pat Roberts B.S. Journalism '58 U.S. Senator



Warren Staley B.S. Electrical Engineering '65 Chairman Emeritus of Cargill, Inc.

Kirstie Alley, actress in "Cheers," "Veronica's Closet" and "Dancing with the Stars"

Thane Baker, Olympic gold medalist in track and field

John Bilbrey, president of Hershey North America

Rolando Blackman, former NBA All-Star and current Dallas Mavericks director of basketball development

Joseph Boakai, vice president of Liberia

Craig Bolerjack, play-by-play announcer, "The NFL on CBS" and "Voice of the Utah Jazz"

Erin Brockovich, environmental activist, the movie "Erin Brockovich" is patterned after her life

Sam Brownback, current governor of Kansas and former Republican candidate for the 2008 U.S.

presidency **Susan Buchanan**, co-founder of Aurum Software

Bill Buzenberg, executive director of the Center for Public Integrity

John Carlin, former governor of Kansas and former archivist of the United States

Jim Colbert, retired professional golfer, leading money winner on the 1995 and 1996 Senior Tour

Del Close, premier influence on modern improvisational theater

Hashim Dabbas, energy minister of Jordan

Herbert Dimond, inventor of the snooze alarm clock

DeLoss Dodds, athletics director at the University of Texas

Paul Edgerley, managing director of Boston's Bain Capital

Paul C. Fisher, president of Fisher Pen Company (invented space pen for NASA)

Marlin Fitzwater, press secretary for presidents Reagan and George H.W. Bush

Margaret Grosh, senior economist at The World Bank

Kenny Harrison, Olympic gold medalist triple jumper

Kirby Hocutt, athletics director at Texas Tech University

John Hofmeister, founder and chief executive of Citizens for Affordable Energy Velina Houston, award-winning playwright and screenwriter for PBS and 20th Century Fox

Carl Ice, president and COO, Burlington Northern Santa Fe Railway

 $\boldsymbol{\text{Jim Isch}}, \text{COO}$ and former interim president of the NCAA

Ed King, retired chairman of the board, King Radio Corp.

Scott Kraft, national editor, Los Angeles Times

Lon Kruger, head basketball coach, University of Oklahoma

Erik Kynard, 2012 Olympic silver medalist in the high jump

Jim Latham, former commander U.S. Air Force Thunderbirds

Lynn Markel, vice president and CFO, Koch Industries Inc.

Virgil Miller, film special effects pioneer; Academy Award nominee

Richard Myers, former chairman of the Joint Chiefs of Staff

Bud Newell, inventor of Med Bed Medical Rescue Unit, used in the movie "Any Given Sunday"

Tim Orindgreff, guitarist for the Black Eyed Peas

Gary Patterson, head football coach at Texas Christian University

Richard Pearson, former president and COO of TWA and former senior vice president of American Airlines

George Peterson, president, Georgia Institute of Technology

Bill Porter, founder and chairman emeritus, E-Trade

Donald G. Prigmore, president of GTE-Sprint

Samuel Ramey, basso cantante with New York City Opera

Constance Ramos, former architect on the ABC show, "Extreme Makeover: Home Edition"

 $\textbf{John Rhodes,} \ \text{retired minority leader of the U.S.} \ \ \text{House of Representatives}$

Pat Roberts, current U.S. senator from Kansas

Bernard Rogers, former NATO supreme allied commander

Neera Singh, fioneer in the development of cellular technology

John Slaughter, former president of Occidental College and former head of the National Science Foundation

Austra Skujyte, 2004 Olympic silver medalist in the heptathlon

Pete Souza, White House photographer

Warren Staley, chairman Ewmertius of Cargill Inc.

Eric Stonestreet, Emmy Award-winning actor on ABC sitcom "Modern Family"

Bob Stull, athletics director at University of Texas-El Paso

Jay Ungar, Grammy Award-winning composer and performer

Jerry Wexler, influential producer at Atlantic Records, inducted into the Rock and Roll Hall of Fame in 1987

Sheahon Zenger, athletics director at the University of Kansas



hit pop group, Black Eyed Peas

Tim Orindgreff









The Schulz File

Date Hired:

February 11, 2009

Virginia Tech. 1986

Virginia Tech, 1991

(B.S. Chemical Engineering)

(Ph. D. Chemical Engineering)

DR. KIRK **SCHULZ**

University President - Fifth Year - Virginia Tech '86

2012 CASE EXECUTIVE LEADER OF THE YEAR

Kirk H. Schulz was selected as the 13th president of Kansas State University in February 2009 by the Kansas Board of Regents. He initiated the campuswide goal to move K-State forward — to be recognized as a Top 50 Public Research University by 2025. At the end of the K-State 2025 planning process the goal is to have a visionary plan that is inclusive of the K-State family, is exciting and innovative, and most importantly, is a plan that has enjoyed campuswide involvement and participation.

Other recent highlights include:

• Fundraising and Development

This past year, fundraising by the Kansas State University Foundation hit a record \$121 million.

· Research and Scholarship

Faculty researchers brought in nearly \$137.5 million in extramural funding.

Athletic

Athletics completed construction on a new basketball practice facility and the new West Stadium Center at Bill Snyder Family Stadium.

Alumni

With more than 40,000 members, K-State continues to be ranked No. 1 in the Big 12 for the 17th consecutive year for percentage of graduates who are members.

Awards

Schulz received the 2012 Chief Executive Leadership Award from the Council for the Advancement and Support of Education.

Alma Mater: • Government Relations

Worked with the Kansas Delegation, the Office of the Governor, and the Kansas Legislature to secure funding for the construction of the National Bio and Agro-Defense Facility, or NBAF.

Communications and Marketing

Combined web, video, publications, design, news services, photography and marketing into a one-stop shop to provide free services to campus; launched a new university website.

• Student Life

Enrollment set a record in fall 2012 with 24,378 students. Maintained K-State's long-time status as the top choice among Kansas high school graduating seniors for fall 2012.

Schulz also holds the Kansas State Leadership Professorship and represents the Big 12 Conference on the National Collegiate Athletic Association Division I Board of Directors.

Before his appointment as president, Schulz served as vice president for research and economic development at Mississippi State University. He has also served on the faculty at Michigan Technological University and the University of North Dakota. He is active in several professional societies including the American Institute for Chemical Engineers and the American Society for Engineering Education. In recognition of achievements in the field of Chemical Engineering, he was selected as a Fellow in both the American Society of Engineering Education and the American Association for the Advancement of Science.

He is active in the Boy Scouts of America, and serves on the Executive Board of the Coronado Council. Kirk also serves various roles on the boards of Cereal Food Processors, the Greater Manhattan Community Foundation, the Kansas Bioscience Authority, and the Accreditation Board for Engineering and Technology.

He is married to Dr. Noel Nunnally Schulz, who serves as the associate dean for research and graduate programs at the College of Engineering, where she is the Paslay professor of electrical engineering. They have two sons — Timothy, a graduate student at the University of Tulsa, and Andrew, a freshman at Oklahoma State University. Kirk Schulz's parents are Carl and Judy Schulz, Norfolk, Va.

Birthdate:

May 11, 1963

Family:

Wife - Dr. Noel Nunnally Schulz Children: Tim and Andrew

Follow on Twitter and Facebook:

kstate_pres (Twitter)

Kirk Schulz (Facebook)

The Schulz Family

President's Cabinet



Cindy Bontrager
Interim VP for
Admin. and Finance



John Currie
Director of
Athletics



Pat Bosco VP for Student Life and Dean of Students



April Mason Provost and Senior Vice President



Jackie Hartman
Director of Community
Relations/Assistant to
the President



Amy Button Renz
President and CEO of
the Alumni Association



Jeff Morris VP for Communications and Marketing



Fred Cholick

President/CEO of KSU

Foundation



R.W. Trewyn Vice President for Research





The Currie File

Date Hired: May 18, 2009

Alma Mater: Wake Forest, 1993 (B.A. History)

Tennessee, 2003 (M.A. Sports Management)

> Birthdate: April 1, 1971

Family:

Wife - Mary Lawrence Children: Jack, Virginia, Mary-Dell

> Send John your thoughts: kstatead@kstatesports.com

Read the latest letters from John at: www.k-statesports.com/telljohn



Follow on Twitter: john currie

JOHN **CURRIE**

Director of Athletics - Fifth Year - Wake Forest '93

2013 BOBBY DODD AND UNDER ARMOUR AD OF THE YEAR

ince John Currie's introduction as director of athletics on May 18, 2009, K-State's intercollegiate program has experienced a tremendous turn-around and enjoyed an unprecedented combination of athletic, academic and administrative accomplishments and national attention, including a record-setting year in 2012-13.

With the vision of K-State president Kirk Schulz, the re-earned trust of Wildcat fans nation-wide and the efforts of K-State's outstanding coaching staff, Currie's rebuilt senior leadership team has turned an inherited deficit into national acclaim as the NCAA's most financially solvent program, initiated \$125 million in comprehensive athletic facility improvement, including the new \$75-plus million West Stadium Center at Bill Snyder Family Stadium, Basketball Training Facility, Intercollegiate Rowing Center and K-State Tennis Stadium, and launched the nation's No. 1 digital network all while Wildcat student-athletes were turning out championship performances both on the field and in the classroom.

Athletically Currie's tenure reached a new high in the 2012-13 year as the Wildcat football, men's basketball and baseball teams captured conference championships in the same season, making K-State just the fourth BCS school to achieve this milestone since 1998. K-State also became the first Big 12 school to have league coach of the year winners in football, men's basketball and baseball in the same year as Bill Snyder, Bruce Weber and Brad Hill took top coach honors. A BCS bowl berth in football and second straight

NCAA Tournament appearance in volleyball highlighted the fall season before both basketball teams advanced to the postseason with Weber leading the men's team to the most wins ever by a first-year head coach in school history and the program's first league title in 36 years. Five track and field athletes were crowned Big 12 champions in the spring before Hill's baseball squad went from being picked seventh out of nine teams in the Big 12 to winning the program's first conference championship in 80 years and hosting and winning its first-ever NCAA Regional.

From implementing a new communications plan the day he was introduced as K-State's 15th Athletics Director, to consistently emphasizing the importance of transparency and accountability as well as the student-athlete and fan experience, Currie has laid a solid foundation for K-State achieving its vision of a model intercollegiate athletics program.

K-State's fundraising efforts have been completely overhauled in Currie's tenure with a personal interaction and communication for Ahearn Fund

means that yearly cash giving has nearly tripled since Currie's arrival in 2009.

K-State donors have stepped up with 11 private gifts in excess of \$1 million since fall 2009, enabling the department to complete the new \$18 million Basketball Training Facility and build momentum towards the department's comprehensive facility improvement benefitting all 450 Wildcat student-athletes. On April 28, 2012, ground was broken for Phase II of the Bill Snyder Family Stadium master plan thanks to a national effort that has included a \$5 million gift, the largest in the history of the department. An essential step in advancing K-State's competitive future, the new \$75 million West Stadium Center features the traditional limestone of K-State's beautiful and historic campus and new amenities for all Wildcat fans including improved ADA access, 200% more general restroom and concession facilities as well as new revenue generating premium seat capacity. A key element of the facility will be a long desired training table to serve the nutritional needs of all K-State teams.

Providing K-State student-athletes a world-class experience is a priority as Currie's staff initiated new events such as the Powercat Choice Awards to showcase K-State's student-athletes and a special graduation reception and ring ceremony to honor their accomplishments on the field and in the classroom. K-State has claimed the Big 12's No. 1 graduation rate among all student-athletes in four of the last six years, while all Wildcat programs are also well above the recently increased NCAA .930 APR standard with football and men's basketball sporting current year marks of .969 and .981, respectively. Most recently, a total of 95 Wildcat student-athletes earned Academic All-Big 12 recognition in all sports during the 2012-13 athletic season, while senior women's basketball player Brittany Chambers, junior outfielder Jared King and Petra Niedermayerova from women's tennis all earned the Big 12 Scholar Athlete of the Year award in their respective sports.

Fiscal integrity is another key pillar of the K-State Pledge. Despite inheriting a \$2 million projected budget deficit on arrival in 2009, Currie's staff instead achieved a first-year surplus of \$5 million, thanks to new measures promoting efficiency and cost containment, coupled with terrific fundraising success. USA Today has recognized K-State in each of the last three years as one of just 20-plus athletic departments in the nation to operate in a surplus, and in 2009-10 it was one of only five to do so while decreasing expenses from

the previous year. And, in May of 2012, ESPN recognized K-State's FY 2011 final budget margin as the nation's leader, ahead of traditional stalwarts Texas, Florida and Michigan.

Currie's award-winning Fan Experience staff has created new ticket initiatives that have led to the two largest home-opening football crowds in school history and 14 sellout crowds during his tenure that rank among the school's Top 20. The Cats have also set new season total and average attendance records in baseball, sold a record number of season tickets for volleyball and became one of just 13 schools nationally to draw more than 12,000 in paid attendance for every regular season home men's basketball game over the last three seasons while also ranking in the top 25 in women's basketball attendance in multiple seasons.

In support of President Kirk Schulz's visionary K-State 2025 plan to move the University into the ranks of the top 50 public research institutions, K-State Athletics has recently completed an initiative begun in 2010 to eliminate a then-\$1.6 million direct University subsidy of intercollegiate athletics. In fact, thanks to 'Cat donors and fans, K-State Athletics ended this subsidy a year ahead of schedule, effective June 30, 2013, allowing those dollars to be re-directed for critical campus academic needs.

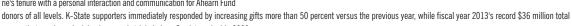
In August 2011, K-State capitalized on the Big 12's unique retained rights opportunities when it launched an exclusive, highdefinition digital television network known as K-StateHD.TV. The network provides a world-wide connection for K-State fans and alumni and has established the university as an international leader in programming, accessibility and exposure. In fact, K-State immediately took over the No. 1 spot in total subscriptions across the CBS College Sports network, K-State's online network provider, and remains No. 1 almost two years later.

Currie received a signal national honor as one of just four FBS Athletics Directors to be named a 2013 Under Armour AD of the Year, while he also was named the 2013 Bobby Dodd AD of the Year. He was one of only two ADs named to SportsBusiness Journal's 2011 prestigious Forty Under 40 list of national sports leaders and has served as a faculty member of the Division I-A Athletic Director's Institute. Currently a member of the NCAA Division I Administrative Cabinet and the Fiesta Bowl Board of Directors, Currie also serves on various Big 12 committees. A 1993 graduate of Wake Forest, Currie earned his master's in sports management from Tennessee.



· Championship athletic performances. • The best fan experience in the Big 12 Conference.

· A world-class student-athlete experience.



☆ K-STATE

A Model Intercollegiate Athletics Program



2012 BIG 12 CHAMPIONS





LINDSEY BABCOCK
Associate AD/Compliance



CLINT DOWDLE
Assistant AD/Administration/
Chief of Staff



SCOTT GARRETT
Associate AD for Tickets
and Fan Strategies



Assistant AD for Communications



CASEY SCOTT
Senior Associate AD for Operations
and Event Management



JILL SHIELDS
Senior Associate AD for Student Services/Senior Woman Administrator



BRUCE SHUBERT
Associate AD for Business
Administration



CHARLIE THOMAS
Senior Associate AD for Capital
Project Development



Executive Associate
Athletics Director



CHAD WEIBERG Senior Associate AD for Development

K-STATE ATHLETICS, INC. BOARD OF DIRECTORS

John CurrieChairman and Chief Executive Officer
Director of Athletics

Cindy Bontrager Secretary-Treasurer Vice President of Admin. & Finance Pat Bosco Vice President of Student Life/ Dean of Students Jackie Hartman

Director of Community Relations

Chief of Staff for Pres. Kirk H. Schulz

April MasonProvost and Senior Vice President

Dr. Be StoneyFaculty Athletic Representative







STEVE BIETAU Women's Tennis | 29th year



SUZIE FRITZ Women's Volleyball | 13th year



BRAD HILL Baseball | 11th year



KRISTI KNIGHT Women's Golf | 19th year



CASIE MAXWELL
Women's Equestrian | 7th year



TIM NORRIS Men's Golf | 17th year



DEB PATTERSON
Women's Basketball | 18th year



CLIFF ROVELTO Track and Field | 26th year



MICHAEL SMITH Cross Country | 9th year



BILL SNYDER Football | 22nd year

| | 2012-13 K- | STATE AT | THLETICS | YEAR IN I | REVIEW |
|-------------------|------------|----------|----------|-----------------|------------------------------------|
| | Overall | Big 12 | Big 12 | Big 12 | NCAA |
| Team | W-L | W-L | Finish | Postseasor | 1 Postseason |
| Baseball | 45-19 | 16-8 | 1st | Pool 1 [2-1] | NCAA Super Regional [1-2] |
| [M] Basketball | 27-8 | 14-4 | t-1st | Finals [2-1] | NCAA Second Round |
| [W] Basketball | 19-18 | 5-13 | 8th | Quarterfinals [| 1-1] WNIT Semifinals |
| [M] Cross Country | | | | 8th | Midwest Regional [21st] |
| [W] Cross Country | | | | 6th | Midwest Regional [19th] |
| [W] Equestrian | 12-8 | 3-3 | t-2nd | 2nd I | NCEA Championships [2nd - Western] |
| Football | 11-2 | 8-1 | t-1st | | Tostitos Fiesta Bowl |
| [M] Golf | | | | 9th | |
| [W] Golf | | | | 5th | |
| [M] Indoor Track | | | | 3rd | NCAA Championships [t-32nd] |
| [W] Indoor Track | | | | 7th | NCAA Championships [t-46th] |
| [M] Outdoor Track | | | | 4th | NCAA Championships [23rd] |
| [W] Outdoor Track | | | | 7th | |
| [W] Rowing | | | | 5th | |
| [W] Tennis | 10-11 | 3-6 | 7th | Quarterfinal | s NCAA Singles & Doubles Team |
| [W] Volleyball | 21-9 | 8-8 | 5th | | NCAA First Round |

All-Americans (26):

Jharyl Bowry (Outdoor Long Jump), Arthur Brown (Football), Brittany Chambers (Women's Basketball), Anthony Cantele (Football), Devin Dick (Heptathlon), Meredith Finch (Equestrian), Jared King (Baseball), Tomas Kirielius (Decathlon), Ross Kivett (Baseball), Collin Klein (Football), Erik Kynard (Indoor & Outdoor High Jump), Tyler Lockett (Football), Nigel Malone (Football), Jake Matthys (Baseball), Merryl Mbeng (Pentathlon), Rodney McGruder (Men's Basketball), Petra Niedermayerova (Tennis), Kaitlynn Pelger (Volleyball), Hannah Ribera (Equestrian), Carlos Rodriguez (Indoor 200 meters), Travis Tannahill (Football), Martina Tresch (3,000-meter Steeplechase), Kyle Wait (Indoor & Outdoor Pole Vault), Rachel Webster (Equestrian), Kali Yates (Equestrian), Ty Zimmerman (Football).

All-Big 12 selections (41):

8 - Baseball, 1 - Cross Country, 2 - Women's Equestrian, 3 - Men's Basketball, 1 - Women's Basketball, 1 - Men's Golf, 18 - Football,

2 - Women's Rowing, 2 - Women's Tennis, 3 - Women's Volleyball.

Academic All-Big 12 selections (95):

6 - Baseball, 16 - Women's Equestrian, 2 - Men's Basketball, 5 - Women's Basketball, 5 - Cross Country, 7 - Football, 23 - Women's Rowing,

4 - Men's Golf, 5 - Women's Golf, 1 - Women's Tennis, 13 - Track & Field, 8 - Women's Volleyball.

Speciality Awards:


Arthur Brown - Lott IMPACT Trophy Finalist; Big 12 Defensive Player of the Year, Brittany Chambers - Big 12 Scholar Athlete of the Year; WNIT All-Championship Team, Devin Dick - Wilma Rudolph Student-Athlete Achievement Award, Brad Hill - Big 12 Coach of the Year, Jared King - Big 12 co-Scholar Athlete of the Year, Ross Kivett - Big 12 Player of the Year, Collin Klein - Heisman Trophy Finalist; Johnny Unitas Golden Arm Award Winner; Big 12 Offensive Player of the Year, Erik Kynard - Indoor and Outdoor Midwest Region Field Athlete of the Year, Jake Matthys - Big 12 Freshman of the Year, Petra Niedermayerova - ITA Central Region Player To Watch; Big 12 Scholar Athlete of the Year, Whitney Pyle - Big 12 Sportsperson of the Year, Hannah Ribera - Most Outstanding Performer at NCEA Championship, Sara Savatovic - Big 12 Freshman of the Year, Bill Snyder - Bobby Dodd National Coach of the Year; Chuck Neinas Big 12 Coach of the Year, Bruce Weber - Big 12 Coach of the Year, Meshak Williams - Big 12 Defensive Lineman of the Year.



PATRICK SWEENEY
Women's Rowing | 11th year



BRUCE WEBER
Men's Basketball | 2nd year



BIG 12 SUCCESS













IGU







90%

OF BIG 12 TEAMS
PLAYED IN THE
2012 POSTSEASON

the highest percentage in college football history

Ranks second with

SEVEN APPEARANCES

IN THE BCS NATIONAL CHAMPIONSHIP GAME

ACADEMIC ALL-AMERICA

HEISMAN TROPHY WINNERS

since league play began in 1996
TIED FOR THE NATIONAL LEAD

LEADS ALL CONFERENCES WITH

___ 79 ncaa-recognized

national award winners since 1996

NATIONAL TEAM CHAMPIONS

INDIVIDUAL NCAA TITLES





CONTACT INFORMATION

| ADDRESS | .Kansas State Athletics Communications |
|--------------------------------|---|
| West Stadi | um Center at Bill Snyder Family Stadium |
| | Dev Nelson Press Level |
| | 1800 College Avenue |
| | Manhattan, Kan. 66502 |
| ATHLETICS COMMUNICATIONS PHONE | 785.532.6735 |
| ATHLETICS COMMUNICATIONS FAX | 785.532.6093 |
| DEV NELSON PRESS BOX | 785.539.3423 |
| OFFICIAL WEBSITE | www.k-statesports.com |

Office of Athletics Communications

Kenny Lannou, Assistant AD for Communications/SID

Football/Administration Office: 785.532.7977 Mobile: 785.587.7867

E-mail: klannou@kstatesports.com

Tom Gilbert, Associate Director Men's Basketball/Football Game Program

Office: 785.532.7979 Mobile: 785.587.7868

E-mail: tgilbert@kstatesports.com

Ryan Lackey, Assistant Director Secondary Football/Men's and Women's Golf

Office: 785.532.7708
Mobile: 785.587.7865
E-mail: rlackey@kstatesports.com

Randy Peterson, Assistant Director Women's Basketball/Tennis/Equestrian

Office: 785.532.7975 **Mobile:** 785.587.7769

E-mail: rspete12@kstatesports.com

TBD, Assistant Director Volleyball/Baseball

Office: 785.532.7976 Mobile: 785.587.7866 E-mail: TBD

Anthony Meier, Graduate Assistant

Track and Field/Rowing
Office: 785 532 6735

E-mail: ameier@kstatesports.com

Dave Smoller, Director of Internet Services

Office: 785.532.0912 **E-mail:** smo@ksu.edu

Mary Gorman, Office Manager

Office: 785.532.6735

E-mail: mgorman@kstatesports.com

Photographer

Scott Weaver Mobile: 816.260.0426

E-mail: scott@scottweaverphotos.com

Student Assistants

Alyssa Lally

McKenzie Benoit Emily McMillian
Ryan Boger Trenton Miller
Ryan Chambers Jesse Piper
Ricardo Cruz Joe Rodgers
Robby Hudson Trevor Tomanek
Delayna Irvin Kaittyn Wolf

ATHLETICS COMMUNICATIONS STAFF



KENNY LANNOU Assistant AD for Communications



TOM GILBERT
Associate Director



RANDY PETERSON
Assistant Director



RYAN LACKEY
Assistant Director



ANTHONY MEIER

Graduate Assistant



MARY GORMAN Office Manager

ATHLETICS DEPARTMENT DIRECTORY

Andrew Shimon, Director of Information Technology Aaron Lane, Computer Information Specialist Katy Bach, Senior Accountant April Stoddard, Bookkeeper

Cindy Williams, Human Resource Manager Karen Biehler, Human Resource Specialist

Brian Smoller, Sportscasting/Director of K-StateHD.TV Norm Burge. Senior Video Engineer

Norm Burge, Senior Video Engineer Preston Koerner, Video Producer Jay Moline, Assistant Video Producer

Daren Koudele, Director of Compliance
Jeff Norris, Assistant Director of Compliance
Vera White, Compliance Assistant

Laird Veatch, Executive Associate Athletics Director Chad Weiberg, Senior Associate Athletics Director/Development Lon Floyd, Asst. Athletics Director/Development Events Mike Clark, Senior Director of Development

Mike Clark, Senior Director of Development

Eric Buda, Assistant Director of Development/Annual Giving

Alex Kringen, Assistant Director of Development/Capital Support

Nate Warren, Assistant Director of Development Jennifer Schulte, Gift Processing Assistant

Al Cerbe, Football Equipment Manager

Brian Cordill, Director of Event Management

Charlie Thomas, Sr. Associate Athletics Director for Capital Project Development **Jim Muller**, Directior of Facilities Maintenance

RJ Bokelman, Director of Facilities Operations

Ken Kary, Facility Maintenance Supervisor for BSFS Complex

Nick Pecenka, Senior Supervisor Mary Lough, Athletics Operations Accountant

Joni Smoller, Senior Director of Fan Experience and Sales Adam Prough, Assistant Director of Fan Strategies Ron Cook, Director of Graphic Design Dannielle Ruoff, Head Cheer Coach

Matt Thomason, Director of Sports Medicine Mike Johnson, Sport Psychologist Mindy Hoffman, Assistant Athletic Trainer

Brandon Yoder, BTF Sports Medicine Coordinator/Assistant Athletics Trainer

Luke Sauber, Assistant Athletic Trainer Brian Bobier, Assistant Athletic Trainer Kristin Hodge, Assistant Athletic Trainer Nobu Takashima, Assistant Athletic Trainer

Danny Cavender, Head Strength & Conditioning Coach for Olympic Sports

Darren Honeycutt, Assistant Strength Coach

Corey Meredith, Assistant Strength Coach Jimmy Price, Assistant Strength Coach Kevin Schadt, Assistant Strength Coach

STUDENT-ATHLETE SERVICES785.532.5190

Jill Shields, Senior Associate Athletics Director/SWA Bill Banks, Program Director for Football Academics Kristin Waller, Assistant Director of Student Services Liane Fowler, Program Director/Spec. Learning Jamie Hamor, Academic Counselor Roger Johnson, Academic Counselor Jana Buehler, Academic Learning Specialist

Dianna Philippi, Administrative Assistant
TICKET OPERATIONS

Scott Garrett, Associate AD/Tickets and Fan Strategies Adam Holste, Director of Ticket Operations Chelsi Medved, Assistant Director

2012 BIG 12 CHAMPIONS

800 221 CATS



UNIVERSITY INFORMATION

LOCATION: Manhattan, Kan. 66502

FOUNDED: 1863

ENROLLMENT: 24.378

PRESIDENT: Dr. Kirk Schulz (Virginia Tech '86)

ATHLETICS DIRECTOR: John Currie (Wake Forest '93)

FACULTY ATHLETICS REP: Dr. Be Stonev

CONFERENCE: Big 12

NICKNAME: Wildcats

COLORS: Purple (PMS 268) and White

BAND: Pride of Wildcat Land

SCHOOL FIGHT SONG: Wildcat Victory

FOOTBALL INFORMATION

FIRST YEAR OF FOOTBALL: 1896

OVERALL RECORD (Years): 486-615-41 (117)

BOWL RECORD: 6-10

LAST BOWL: 2013 Fiesta Bowl (Lost vs. Oregon 35-17)

STADIUM: Bill Snyder Family Stadium (50,000)

YEAR OPENED: 1968 (as KSU Stadium)

PLAYING SURFACE: Wagner Field (AstroTurf Gameday Grass 3D, 2011)

2012 RECORD: 11-2

BIG 12 RECORD (Finish): 8-1 (t1st)

FINAL ASSOCIATED PRESS RANKING: 12

FINAL USA TODAY COACHES' POLL RANKING: 11

FINAL BCS RANK- 5

LETTERMEN RETURNING (O/D/S): 42 (22/19/1)

LETTERMEN LOST (0/D/S): 27 (8/16/3)

STARTERS RETURNING (O/D/S): 11 (7/3/1)

STARTERS LOST (0/D/S): 14 (4/8/2)

BASE OFFENSE: Pro-set

BASE DEFENSE: Multiple

FOOTBALL STAFF

HEAD COACH: Bill Snyder (William Jewell '63)

KANSAS STATE RECORD: 170-85-1

CAREER RECORD: Same

ASSOCIATE HEAD COACH/SPECIAL TEAMS COORDINATOR: Sean Snyder

CO-OFFENSIVE COORDINATOR/RB/TE: Dana Dimel

CO-OFFENSIVE COORDINATOR/QB: Del Miller

DEFENSIVE COORDINATOR/DB: Tom Haves

DEFENSIVE ENDS: Blake Seiler

DEFENSIVE LINE: Mo Latimore OFFENSIVE LINE: Charlie Dickey

202

LINEBACKERS: Mike Cox

WIDE RECEIVERS: Andre Coleman

OFFENSIVE GA: Zach Hanson, Scotty OHara

DEFENSIVE GA: Drew Papuchis, Remington Rebstock

ASSISTANT DIRECTOR OF FOOTBALL OPERATIONS: Inge Jorgensen

STRENGTH AND CONDITIONING COACH: Chris Dawson

ATHLETIC TRAINER: Matt Thomason

EQUIPMENT MANAGER: AI Cerbe

VIDEO SPECIALIST: Scott Filert

TICKET INFORMATION

For the first time in program history, all available public football season tickets have been sold as department officials announced in June that K-State fans have stepped up in record fashion for the Wildcats' 2013 eight-game home schedule. Following a Big 12 Championship season in 2012 that included a No. 1 BCS national ranking and a berth in the Tostitos Fiesta Bowl, excitement is building towards the 2013 campaign. Public season sales for 2013 are up by more than 2,100 tickets vs. 2012 and have reached an all-time high. Also, fans can call the ticket office or go online to be placed on the 2014 football season ticket waitlist.

INDIVIDUAL GAME TICKETS

North Dakota State (Aug. 30): SOLD OUT

Louisiana (Sept. 7): Scattered Singles

UMass (Sept. 14): Scattered Singles

Baylor (Oct. 12): Scattered Singles

West Virginia (Oct. 26): SOLD OUT

Iowa State (Nov. 2): SOLD OUT

TCU (Nov. 16): Scattered Singles

Oklahoma (Nov. 23): Scattered Singles

INDIVIDUAL ROAD GAME TICKETS

at Texas (Sept. 21): TBD

at Oklahoma State (Oct. 5): TBD

at Texas Tech (Nov. 9): TBD

at Kansas (Nov. 30): TBD

KANSAS STATE ATHLETICS TICKET OFFICE

ADDRESS: 1800 College Avenue

Bramlage Coliseum, Suite 146

Manhattan, Kan. 66502 PHONE: 1.800.221.CATS or 785.532.7606

FAX: 785.532.7689

On the Road With the Cats

AT TEXAS [Sept. 21]

Austin Marriot North 2600 La Frontera Blvd. Round Rock, TX 78681 Phone: (512) 733-6767



AT OKLAHOMA STATE [Oct. 5]

Oklahoma City Marriot 3233 Northwest Expressway Oklahoma City, OK 73112 Phone: (405) 842-6633



AT TEXAS TECH [Nov. 9]

Holiday Inn Lubbock Hotel & Towers 801 Avenue Q Lubbock, TX 79401 Phone: (806) 763-1200



AT KANSAS [Nov. 30]

Ramada Convention Center 420 SE 6th Ave. Topeka, KS 66607 Phone: (785) 234-5400



OFFICIAL WEBSITE - K-STATESPORTS.COM



The K-State Athletics Department's official website, www.k-statesports.com, provides a wealth of information on each of K-State's varsity sports. With the launching of a refreshed and improved site, fans and media can access everything from the most current media guide to game notes, recaps, schedules, rosters, statistics and biographies on k-statesports.com. Special up-close features, all-access clips, behind-the-scenes vignettes, highlights and even live games are also on K-StateHD.TV, the naton's No. 1 digital network, while fans can also listen to all Wildcat radio broadcasts online, free of charge.



DIRECTIONS TO KANSAS STATE

From the West (Manhattan Airport)

Take Kansas Highway 18 East into Manhattan. Exit at Kansas 113 (Seth Childs Road, heading North). Stay on Seth Childs Road until reaching the Kimball Avenue exit. Turn right onto Kimball and follow it one mile to College Ave. Bill Snyder Family Stadium will be on the right.

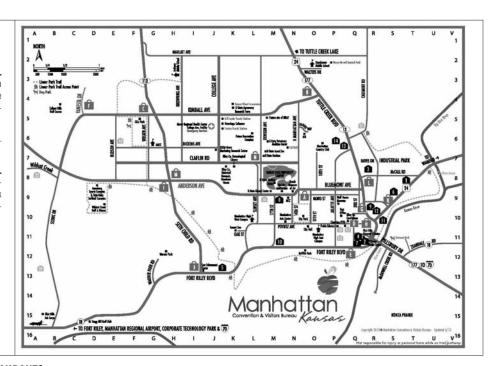
From the East (Kansas City)

Exit I-70 at Highway 177 (exit 313) and head North on 177 until reaching Manhattan. Turn left on Tuttle Creek Blvd. Head North on Tuttle Creek until reaching Kimball Ave. Turn left on Kimball and go two miles to College Ave. Bill Snyder Family Stadium will be on the left.

Hotels and Motels: 1. Best Western; 2. Candlewood Suites; 3. Comfort Suites; 4 Fairfield Inn; 5. Four Points by Sheraton, 6. Hampton Inn; 7. Hilton Garden Inn; 8. Holiday Inn at the Campus; 9. Motel 6; 10. Parkwood Inn & Suites; 11. Quality Inn & Suites; 12. Suner R. 13. America's Rest Value Inn: 14. Revency Inn

12. Super 8; 13. America's Best Value Inn; 14. Regency Inn Bed and Breakfast Inns: 15. Daughter's House Inn; 16. Guest Haus B&B; 17. Houston Street Cottage, 18. Moore House B&B; 19. Morning Star B&B; 20. Scenic Valley Inn B&B; 21. The Strong Inn; 22. Prainiewood Retreat & Preserve.

Shopping Centers: A. Aggieville, B. Blue Hills, C. Candlewood; D. Downtown Manhattan; E. Fort Riley Bhd.; F. Grand Mere Village, G. Manhattan Marketplace; H. Manhattan Town Center; I. Plaza West; J. Seth Child Commons, K. Town East; L. Wal-Mart Center; M. Westloop; N. Wildcat Landing.



LODGING

| LUDUINU | |
|---------------------------------------|--------------|
| Candlewood Inn & Suites | |
| 210 Blue Earth Place | 785.320.7995 |
| Comfort Inn | |
| 150 E. Poyntz Ave | 785.770.8000 |
| Comfort Suites | |
| 1020 Hostetler Dr | 785.539.9449 |
| Courtyard By Marriott - Junction City | |
| 310 Hammons | 785.210.1500 |
| Days Inn | |
| 1501 Tuttle Creek Blvd | 785.539.5391 |
| Fairfield Inn by Marriott | |
| 300 Colorado St | 785.539.2400 |
| Four Points by Sheraton | |
| 530 Richards Drive | 785.539.5311 |
| Guest Haus Bed & Breakfast | |
| 1724 Sheffield Circle | 785.776.6543 |
| Hampton Inn | |
| 501 E. Poyntz | 785.539.5000 |
| Hilton Garden Inn | |
| 410 S. 3rd St | /85.532.9116 |
| Holiday Inn at the Campus | 705 500 7504 |
| 17th & Anderson | /85.539./531 |
| Motel 6 | |
| 510 Tuttle Creek Blvd | /85.53/.1022 |
| Parkwood Inn and Suites | 705 000 5440 |
| 505 S 17th St | /85.320.5440 |
| Super 8 | 705 507 0400 |
| 200 Tuttle Creek Blvd | /85.537.8468 |
| | |

TRANSPORTATION

| Black Car Airport Sedan & S | UV |
|-----------------------------|--------------|
| Manhattan | 785.410.8483 |
| Manhattan Airport | |
| 5500 Fort Riley Blvd | 785.587.4567 |
| Avis Rent-A-Car | |
| 5500 Fort Riley Blvd | 785.539.0900 |
| Enterprise Rent-A-Car | |
| 4810 Skyway Drive | 785.537.6000 |
| Hertz Rent-A-Car | |
| 5500 Fort Riley Blvd | 785.539.0261 |
| National Car Rental | |
| 5500 Fort Riley Blvd | 785.539.8814 |

RESTAURANTS

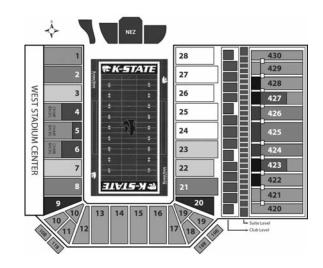
| Applebee's Bar & Grill | |
|--|--------------|
| Manhattan Town Center | 785.537.0408 |
| Buffalo Wild Wings Grill & Bar | |
| 1231 Moro | 785.323.9464 |
| Carlos O'Kelly's Mexican Cafe | |
| Manhattan Town Center | 785.537.4688 |
| Chili's Grill & Bar | |
| 213 Fort Riley Blvd | 785.537.1250 |
| Chipotle Mexican Grill | |
| 606 N. Manhattan | /85.587.8052 |
| CoCo BoLo's | 705 507 4700 |
| 1227 Bluemont Ave | /85.537.4700 |
| Cox Bros. BBQ 223 McCall Rd | 705 520 0770 |
| | /85.539.0//0 |
| Early Edition (Breakfast) 3210 Kimball Ave | 705 520 2255 |
| Famous Dave's BBQ | 103.333.3233 |
| 910 Commons Place | 785 537 2401 |
| Harry's Uptown | 703.337.2401 |
| 418 Povntz Ave | 785 537 1300 |
| Keltic Star | 700.007.1000 |
| 1215 Moro | 785.320.7456 |
| Little Apple Brewing Company | |
| Westloop Shopping Ctr | 785.539.5500 |
| Longhorn Steakhouse | |
| 505 Tuttle Creek Blvd | 785.532.9061 |
| McAlister's Deli | |
| 421 Tuttle Creek Blvd | 785.539.0610 |
| Old Chicago | |
| 100 Manhattan Town Center | 785.537.3322 |
| Olive Garden | |
| 715 Tuttle Creek Blvd | 785.537.2445 |
| Rambler's Steakhouse | |
| 8711 E Highway 24 | 785.539.4989 |
| Rock-A-Belly Bar & Deli | 705 500 0000 |
| 718 N. Manhattan Ave | /85.539.8033 |
| Smashburger 501 3rd Place | 705 507 0405 |
| So Long Saloon | /00.007.0400 |
| 30 Long Saloon 1130 Moro | 795 527 0202 |
| Taco Lucha | 103.331.3232 |
| 1130 Moro | 785 320 5255 |
| The Chef (Breakfast) | 100.020.0203 |
| 111 S 4th St. | 785.537.4100 |
| Willie's Sports Bar & Grill | |

307 Seth Child Rd. .

.785.539.6746

BILL SNYDER FAMILY STADIUM

Manhattan, Kan.









elcome to K-State! Thank you for your interest in Kansas State football. The K-State Athletics Communications Office has produced the 2013 media guide to assist in your coverage of the Wildcats. Please feel free to contact any member of our staff with questions, requests or concerns. We look forward to working with you throughout the 2013 season.

COVERING KANSAS STATE

Weekly News Conference

Head football coach Bill Snyder hosts a weekly news conference each Tuesday at the Vanier Football Complex beginning with lunch at 12:00 p.m. Snyder will address the media at 12:30 p.m., with requested players available from 1 to 2 p.m. To request players for the weekly news conference, media should contact Assistant AD for Communications Kenny Lannou each Sunday via e-mail - klannou@kstatesports.com. Quotes from the news conference are available on www.k-statesports.com each Tuesday afternoon.

News Conference Video

Broadcast-quality video files for television newscasts of each weekly news conference are available for download on Tuesday afternoons. Contact the K-State Athletics Communications Office for Big 12 FTP access instructions.

Other Availability

Bill Snyder: In addition to Kansas State's Tuesday news conference, head coach Bill Snyder is available to the media each Monday morning on the Big 12 Conference's weekly teleconference. Coach Snyder is also available via telephone for out-of-town media outlets on Wednesdays between 7 and 7:30 p.m.

Assistant Coaches: Media access to assistant coaches is restricted to selected pre- and post-season opportunities during the year. Please contact the K-State Athletics Communications office for information relating to these limited opportunities.

Players: All player interviews MUST be arranged through the K-State Athletics Communications Office. During the season, Wildcat players are available to the media at Tuesday news conferences. No player interviews will be arranged after Tuesday on the week of a game.

GAMEDAY INFORMATION

Working Credentials

Media outlets interested in covering Kansas State football on either a season or individualgame basis are requested to submit all applications for credentials through the K-State Athletics Communications football credential application website. To access the site, please visit www.k-statesports.com/media. K-State is unable to process written requests for football credentials. Please be sure and review the department's credential policies on page 205 as new restrictions have been put in place for the 2013 season.

Because of inconsistent mail delivery service on tight deadlines, media passes may not be mailed in some instances. If this is the case, passes may be picked up at the Will Call window located on the West Side of Bill Snyder Family Stadium beginning two hours prior to kickoff. Individuals picking up credentials will be required to furnish positive identification. All credentials are non-transferable and are issued based on Kansas State's credential policy.

Admission to the press level is for working media only. Only those media with official K-State credentials will be admitted. Friends, spouses, children under the age of 16 and non-workers are not welcome in the press area.

Press Parking

Press parking is limited and will be issued upon request on a first-come, first-served basis as available. Contact the Kansas State Athletics Communications Office regarding details and directions to press parking areas.

Photographers

Only accredited photographers on assignment from recognized media outlets will be issued side-line credentials. All photographers must obtain and wear a K-State Athletics vest (available in the press box on gamedays) and a media pass to shoot inside Bill Snyder Family Stadium. NCAA rules limit shooting to outside the restraining line enclosing the playing field and outside the 25-yard lines (the team areas). Children under 16-years-old are not permitted on the sideline.

Visiting Radio Stations

To inquire about access to Kansas State's existing radio courtesy lines, visiting radio stations should contact Ben Boyle, K-State Sports Network General Manager, at 785.532.2702. Only those stations recognized as the official originator for the visiting team will be afforded broadcast facilities. For national networks, a rights fee is charged. National networks are also required to protect the broadcast footprint of the K-State Sports Network. Broadcast facilities for national networks are available on the photo deck on a first-come, first-served basis.

Websites

Kansas State reserves the right to deny media credentials to any individual whose website is not affiliated with an official news-gathering organization or publication. Credentials



will be issued to official online services of national, over-the-air or cable networks or established publications which are staffed by full-time employees whose primary function is to produce content from the game.

Credentials will not be granted to any online agency operating sites that are in any way affiliated with gambling, or to "freelance" or "fan-based" sites that are not affiliated with a legitimate news gathering organization or publication.

Membership in a writer's association does not automatically qualify an agency for credentials.

Additionally, online services are prohibited from "real time" transmissions of all K-State athletics events. Those rights are co-owned by Kansas State University, Learfield Sports and the Big 12 Conference.

Road Credentials

Obtaining media credentials for K-State road games is the sole responsibility of each media outlet. Credentials are granted at the discretion of the host institution. Please be specific when requesting the type of credential needed. Opponent SID telephone numbers are listed in the Opponent pages of this media guide.

MEDIA SERVICES

Weekly Release

The Kansas State Athletics Communications Office provides its weekly football release via e-mail. Updated notes and statstics are faxed only when specifically requested. Game notes are posted on www.k-statesports.com Monday in both text and PDF (Adobe Acrobat) formats. To receive K-State's weekly notes package via e-mail, please contact Kenny Lannou, Assistant AD for Communications.

Working Space

Kansas State provides work space for media outlets in the Athletics Communications Office following each Tuesday news conference. The office is located on the sixth level of the new West Stadium Center at Bill Snyder Family Stadium and is fully equipped with wireless internet access. Telephone lines, a copier and archived materials are also available to working media members.

Dev Nelson Press Level

The new Dev Nelson Press Level includes a working area for print media, home and visiting radio networks, home and visiting coaches' booths, opposing athletics director booth, TV booth, radio spots, coaches' video and a photo deck.

Press Box Services

Packets including statistics, pregame notes, flipcards and programs will be available for media in the press box prior to each game. Quarter, halftime and final statistics, a running play-by-play and postgame quotes from coaches and players of both teams also will be provided. Live running statistics are also available throughout the press box and on the Internet at www.k-statesports.com during the game. Final statistics, notes and quotes will be made available to the media following the game and are posted on the K-State Athletics website shortly after the conclusion of each contest.

Internet Access

The Dev Nelson Press Level is equipped with high-speed wireless Internet. Media wishing to file stories electronically as well as photographers may access the network with a wireless internet card. Please contact a member of the K-State Athletics Communications Office for access and usage instructions.

Postgame Policy

Kansas State's locker room is closed. Media in the press box will be asked to submit a list of player requests to Kenny Lannou at the start of the fourth quarter. Coach Snyder and requested players will be available in the team room on the second floor of the Vanier Sports Complex following a brief cooling off period.

Postgame news conferences for visiting teams will take place outside the visitor's locker room.

Postgame Highlights

The Kansas State Athletics Department produces broadcast-quality files of highlights for use in newscasts following all non-televised home games. Please contact the Athletics Communications Office for Big 12 FTP access instructions and information.

Telephones

All media or broadcast crews wishing to have phone lines installed in the press box are responsible for making their own arrangements. Phones may be ordered through KSU Telecommunications at 785.532.7001. Please provide the following address to telephone service personnel when requesting phone line installation: Bill Snyder Family Stadium Press Leve, 1700 Kimball Avenue, Manhattan, KS 66502. The stadium press row phone number is 785.539.3423.

Media Meals

A pregame meal is served in the Dev Nelson Press Level 90 minutes prior to each game. The meal is reserved for working members of the media with proper credentials. Milk and ice cream are also provided for all games by Hiland Dairy of Manhattan.

K-STATE CREDENTIAL POLICY

Credentials and working space for media members are issued at the sole and exclusive discretion of the Kansas State Athletics Communications Office based on the following priorities and guidelines:

- 1. Originating radio and television personnel involved in a live broadcast.
- 2. Daily newspapers regularly covering Kansas State University, the current-game opponent or another Big 12 school. Wire services, regional and national publications are also afforded this priority.
- 3. Non-originating radio and television personnel producing reports on the game. Only local radio stations with a full-time sports director conducting a regular sports show receive consideration.
- 4. Officially recognized Kansas State University student publications or electronic media outlets.
- 5. Non-daily newspapers reporting on the game.

Other Credential Guidelines

- With the exception of beat writers covering Kansas State daily, all passes are issued on a game-by-game basis with consideration of available working space.
- Passes are non-transferable and are subject to immediate revocation if transferred to non-working members of a media outlet.
- 3. Kansas State University and the NCAA prohibit the issuance of credentials to representatives of organizations that regularly publish gambling information, such as "tout" or "tip" sheets.
- 4. Web sites that sponsor "message boards" or "chat rooms" where people are allowed to post anonymous information or rumors are ineligible for credentials or access to media functions.
- 5. If a news-gathering medium has an online site that sponsors anonymous forums, it may continue to request credentials under its traditional medium (newspaper, magazine, radio or television), but will not be granted additional passes or access for online staff.
- Kansas State University reserves the right to deny media credentials to any individual whose web site is not affiliated with a recognized news-gathering organization.
- All persons picking up credentials will be required to furnish positive identification. All credentials are non-transferable.
- 8. Spouses, dates, non-workers and anyone under 16 years of age are not permitted in the working press area.
- Restrictions have been made on the usage of internet video of K-State Athletic events. Highlights of game action and/or press conferences from K-State events are limited to and cannot excede three (3) minutes in length per event.
- 10.Each outlet requesting credentials will be permitted a MAXIMUM of TWO "on-field" passes which can be designated for still photography or video use. These two passes MUST be utilized in a working fashion and each user must check out a PHOTO VEST from the press level (which must be worn on the field at all times).

BIG 12 MEDIA TELECONFERENCE

The Big 12 Conference hosts individual media teleconferences with each Big 12 head coach throughout each football sea-



son. The briefings are conducted between 9:50 a.m. and 11:30 a.m. each Monday from the league's headquarters in Irving, Texas, and are available to local and national media outlets. To participate in the teleconference, please contact Bob Burda or Joni Lehmann in the Big 12 Communications Office at 469.524.1000 for details on how to join the weekly call. The weekly call-in schedule for 2013 season is as follows:

9:50 a.m. - Mack Brown, Texas

10:00 a.m. - Charlie Weis, Kansas

10:10 a.m. - Bob Stoops, Oklahoma

10:20 a.m. - Mike Gundy, Oklahoma State
10:30 A.M. - BILL SNYDER, KANSAS STATE

10:40 a.m. - Dana Holgersen, West Virginia

10:50 a.m. - Kliff Kingsbury, Texas Tech

11:00 a.m. - Art Briles, Baylor

11:10 a.m. - Paul Rhoads, Iowa State 11:20 a.m. - Gary Patterson, TCU

2012 BIG 12 CHAMPIONS



PRINT

WIRE SERVICE

The Associated Press (Kansas City)

215 W. Pershing Road Kansas City, M0 64108 PHONE: 816.421.4844 FAX: 816.421.3590 SPORTS EDITOR: Dave Skretta

NEWSPAPERS

Manhattan Mercury

318 North Fifth St.
Manhattan, KS 66502
PHONE: 785.776.2300 ext. 244
FAX: 785.776.8807
ONLINE: www.themercury.com
SPORTS EDITOR: Josh Kinder
K-STATE BEAT WRITER: Josh Kinder
SPORTS WRITER: Josh Lidison

Topeka Capital-Journal

616 SE Jefferson Topeka, KS 66607 PHONE: 800.777.7171 ext. 1159 FAX: 785.295.1230 ONLINE: www.cjonline.com SPORTS EDITOR: Eric Turner K-STATE BEAT WRITER: Ken Corbin

Kansas City Star

1729 Grand Blvd.
Kansas City, MO 64108
PHONE: 816.234.4355
FALS: 816.234.4360
ONLINE: www.kansascity.com
COLLEGE EDITOR: Chris Fickett
K-STATE BEAT WRITER: Kellis Robinett
Blo 12 WRITER: Blair Kerkhoft
COLUMNIST: Sam Mellinger

Wichita Eagle

PO BOX 820
Wichita, VS 67201
PHONE: 316.268.6251
FAX: 316.268.6336
ONLINE: www.kansas.com
SPORTS EDITOR: Kirk Seminoff
K-STATE BEAT WRITER: Kellis Robinett
COLUMNIST: BOb Lutz

Salina Journal

333 South Fourth Street Salina, KS 67401 Phone: 785.823.6363 Fax: 785.827.6060 Online: www.saljournal.com SPORTS EDITOR: Bob Davidson K-STATE BEAT WRITER: Arne Green

Hutchinson News

PO Box 190 Hutchinson, KS 67504 PHONE: 800.766.5742 FAX: 620.662.4186 ONLINE: www.hutchnews.com SPORTS EDITOR: Gene Schinzel

K-State Collegian

Kedzie Hall Manhattan, KS 66506 PHONE: 785.532.6556 FAX: 785.532.6456 ONLINE: www.kstatecollegian.com SPORTS EDITOR: TBD

SPECIALITY PUBLICATIONS

Powercat Illustrated/GoPowercat.com (Rivals)

1125 Moro
Manhattan, KS 66502
PHONE: 785.539.8041
FAX: 785.539.8067
ONLINE: www.gopowercat.com
PUBLISHER: Tim Fitzgerald
ASSICIATE PUBLISHER/EDITOR: Becky Fitzgerald
ASSISTANT EDITOR: Scott Fritchen
MANAGING EDITOR: Jason Walker
BEAT WRITER: Brett Regan
CONTRIBUTING WRITER: Derek Larson

K-StateFans.com (Scout)

ONLINE: www.k-statefans.com
PUBLISHER: Sean Kelly
PHOTO/VIDEO EDITOR: Shari Brown

TELEVISION

WORLD-WIDE

COLUMNIST: Kevin Haskin

K-StateHD.TV

1800 College Avenue Manhattan, KS 65602 PHONE: 785.532.5180 OMLINE: www.k-statehd.tv DIRECTOR: Brian Smoller PRODUCER/DIRECTOR: Andy Liebsch WIDEO PRODUCERS: Preston Koerner, Jav Moline

TOPEKA

KSNT-Kansas First News (NBC Affiliate Channel 27)

Box 2700
Topeka, KS 66601
PHONE: 785.582.4000; 785.582.3230
FAX: 785.582.5283
ONLINE: www.ksnt.com
SPORTER: ROb Hughes
REPORTER: Rob Hughes

KTKA-Kansas First News (ABC Affiliate Channel 49)

2121 SW Chelsea Drive Topeka, KS 66614 PHONE: 785.215.8503 FAX: 785.215.8495 ONLINE: www.49abcnews.com

WIBW (CBS Affiliate Channel 13)

631 SW Commerce Place Topeka, KS 66615 PHONE: 785.272.6397; 785.272.7030 FAX: 785.272.1363 ONLINE: www.wibw.com SPORTS DIRECTOR: J.B. Bauersfeld REPORTERS: Kinch O'Kelly

KANSAS CITY

KMBC (ABC Affiliate Channel 9)

6455 Winchester Avenue
Kansas City, MO 64133
PHONE. 816.221.9999; 816.760.9343
FAX: 816.421.4163
ONLINE: www.kmbc.com
SPORTS DIRECTOR: John Crumley
REPORTERS: Len Dawson, Nick Griffith, Karen Komacki

KSHB (NBC Affiliate Channel 41)

4720 Oak Street
Kansas City, M0 64112
PHONE: 816.932.4141; 816.932.0717
FAX: 816.932.4201
ONLINE: www.nboactionnews.com
SPORTS DIRECTOR: Jack Harry
REPORTERS: Lance Veeser

WDAF (FOX Affiliate Channel 4)

Signal Hill, 3030 Summit Kansas City, MO 64108 PHONE: 816.753.4567; 816.932.9212 FAX: 816.516.4184 ONLINE: www.wdaftv4.com SPORTS DIRECTOR: Al Wallace REPORTER: Jason Lamb

METRO SPORTS (Time Warner) 6550 Winchester Avenue

Kansas City, MO 64133
PHONE: 816:222.5500
ONLINE: www.kcmetrosports.com
SPORTS DIRECTOR: Dave Stewart
SPORTS PRODUCER: John Sprugel
ERPORTERS: Leff Lissec, Brad Porter, Matt Fulks, Chris Gough,
Erik Ashel, Herbie Teope, Kennetra Pulliam, Mick Shaffer

WICHITA

KAKE (ABC Affiliate Channel 10)

1500 N. West Street Wichita, KS 67203 PHONE: 316.943.4221; 316.946.1397 FASSE 16.943.5374 ONLINE: www.kake.com REPORTERS: Chris Frye, Terrell Benton, Jason Duda

KSN (NBC Affiliate Channel 3)

833 N. Main Street Wichita, KS 67203 PHONE: 316.265.3333; 316.292.1111 FAX: 316.292.1195 ONLINE: www.ksn.com SPORTS DIRECTOR: Jim Kobbe

KWCH (CBS Affiliate Channel 12)

2815 E. 37th North
Wichita, Ki 67219
PHONE: 316.838.1212; 316.831.6140
FAX: 316.831.6180
ONLINE: www.kwch.com
SPORTS DIRECTOR: Jenn Bates
REPORTERS: Bryan Holmgren

RADIO

K-State Sports Network

1800 College Ävenue Manhattan, KS 65602 PHONE: 785.532.1000 FAX: 785.532.2004 GENERAL MANAGER: Ben Boyle ASSISTANT GM: Scott Stevens PLAV-BY-PLAY: Wyatt Thompson ANALYST: Stan Weber SIDELINE REPORTER: Matt Walters

KMAN/K-ROCK (1350 AM/101.5 FM)

2414 Casement Road
Manhattan, KS 65502
PHONE: 785.776.1350
FAX: 785.39.1000
ONLINE: www.1350kman.com
PROGRAM DIRECTOR: Firit Stone
MARKETING CONSULTANT/SPORTS: Matt Walters
SPORTS DIRECTOR: Rob Voelker

KQLA/KJCK (103.5 FM/94.5 FM) P0 Box 789

Junction City, KS 66441
PHONE: 785.587.0103; 785.762.5525
FAX: 785.762.5387
ONLINE: www.kqla.com/www.kjck.com
PROGRAM DIRECTOR: Jerry Brecheisen
NEWS DIRECTOR: Dewey Terrill

KCSP (610 AM)

4935 Belinder Road Westwood, KS 66205 PHONE: 913.677.8998 FAX: 913.677.8080 ONLINE: www.61sports.com PROGRAM DIRECTOR: Ryan Maguire

KGSO (1410 AM)

1632 South Maize Road Wichita, KS 67209 PHONE: 316.721.4407 FAX: 316.721.8276 SPORTS DIRECTOR: Chris Allison SPORTS STAFF: Steve Webster

KSAL (1150 AM)

Box 80 Salina, KS 67402 Phone: 785.823.1111 Fax: 785.823.2034 ONLINE: www.ksallink.com SPORTS DIRECTOR: Mike Hammett

WHB (810 AM)

6721 W. 121st Street
Overland Park, KS 66209
PHONE: 913.344.1500
FAX: 913.344.1599
ONLINE: www.810whb.com
GENERAL MANAGER: Chad Boeger
SPORTS DIRECTOR: Kevin Kietzman

WIBW (580 AM)

Box 1818
Topeka, KS 66601
PHONE: 785.272.3456
FAX: 785.228.7282
ONLINE: www.580wibw.com
PROGRAM DIRECTOR: Keith Montgomery



WYATT THOMPSON

Voice of the Wildcats

The 2012 Kansas Sportscaster of the Year and 2011 recipient of the Hod Hummiston Award, play-by-play announcer Wyatt Thompson serves as the anchor of the K-State Sports Network and returns for his 12th season behind the mic as "Voice of the Wildcats "

K-State's Director of Sportscasting, Thompson also serves as host of the Bill Snyder and Bruce Weber shows on both television and radio. In addition, he is involved in various Catbacker Club, alumni and athletic department functions, frequently serving as a keynote speaker



Thompson came to K-State from Colorado State, where he was the play-by-play voice for the Rams' football and men's basketball teams for five years. An accomplished broadcaster, he won the Colorado Broadcasting Association award for best play-by-play in 2000. In addition to his duties at CSU, he was also a sports reporter for Clear Channel Denver, the "Countdown to Kickoff" host for the Denver Broncos on KOA Radio and hosted the "Zone Sports Insiders" show on 760 The Zone in Denver

Thompson started his broadcasting career in 1976 as a sportscaster for various high schools, colleges and universities in Kansas, spending time at stations in Hays and Goodland. He was recognized with the Kansas Association of Broadcasters Play-by-Play Award in 1982 and the Oscar Stauffer Sportscaster of the Year Award in 1989.

STAN WEBER

Analyst

Providing the color analysis is former Kansas State quarterback Stan Weber. Now in his 27th year in the booth, Weber has passed legendary broadcaster Dev Nelson, who called games for 25 years, for the longest tenure of a K-State radio broadcaster.

In addition to these duties, Weber provides color commentary for men's basketball games on the K-State Sports Network as well as FSN Kansas City. A native of Goddard, Kan., he served as captain of the 1984 team and led the Wildcats in rushing while earning Academic All-America honors.



Weber, who graduated magna cum laude, received his bache-

lor's and master's degrees in accountancy from Kansas State and currently serves as Vice President - CFO of Tower Properties, in addition to his broadcast duties. Weber was also a 2009 inductee into the K-State Accounting Hall of Fame.

Weber and his wife, Nancy (Freshnock), a former K-State cheerleader, have four children (Brittani, Stanton, McKenzi and Landry) and reside in Overland Park, Kan.

MATT WALTERS

Sideline Reporter and Postgame Host

Local radio personality Matt Walters is in his ninth year as the Wildcats' sideline reporter and host of the network's postgame show. The 2013 Kansas Sportscaster of the Year is a 17-year veteran of K-State baseball broadcasts and host of the popular 'Powercat Gameday' football pre-game show on KMAN and KMKF. he is in his ninth year as a color analyst for the men's basketball team for the K-State Sports Network. He also serves as the public address announcer for the women's basketball team.



A 1992 graduate of Kansas State and native of Russell, Kan., Walters is in his 16th year overall at KMAN.

Along with overseeing many aspects of the station's operation. Walters also hosts 'The Game,' a drive-time sports talk show that airs on KMAN, and serves as the play-by-play voice of the Manhattan High School football and boys' basketball teams.

An award-winning broadcaster, Walters recently received the prestigious Oscar Stauffer Sportscaster of the Year for 2005. Walters and his wife, Megan, live in Manhattan.

KANSAS STATE FOOTBALL ON THE AIR

■ ildcat football is on the air! The 2013 football season marks the ninth year of the K-State Sports Network, a joint venture of Kansas State Athletics and Learfield Communications. Learfield Communications is a national leader in collegiate sports broadcasting and marketing, owning the rights to more than 50 of the nation's top collegiate programs.



Bill Snyder Shows

Bill Snyder Radio Show

Affiliates on the K-State Sports Network carry the Bill Snyder Show each Thursday night during the season. The show originates from the Big 8 Room of the Vanier Complex from 7-8 p.m. during the season and is open to the public.

Bill Snyder Television Show

The weekly Bill Snyder Television Show can be seen throughout the Midwest each Sunday at 10:30 p.m. during the season on FOX Sports Kansas City. The half-hour program, hosted by Wyatt Thompson, features head coach Bill Snyder, player and coach spotlights, highlights of previous games and previews of upcoming contests.

Network Affiliates [as of July 1, 2013]

| MARKET | CALL LETTERS | FREQUENCY |
|--------------------|--------------|-----------|
| | KVSV | |
| | KINZ | |
| , | KCLY | |
| Coffeyville | KGGF | 690 AM |
| | KRDQ | |
| Concordia | KNCK | 1390 AM |
| Concordia | KNCK | 98.3 FM |
| | KAHE | |
| | KV0E | |
| Great Bend | KZRS | 107.9 FM |
| Hays/Ness City | KKDT | 93.5 FM |
| Hiawatha | KNZA | 103.9 FM |
| Hutchinson/Wichita | КНМҮ | 93.1 FM |
| Junction City | KICK | 1420 AM |
| Kansas City | WHB | 810 AM |
| Liberal | KSMM | 1470 AM |
| Manhattan | KMAN | 1350 AM |
| Manhattan | KMKF | 101.5 FM |
| Marysville | KNDY | 1570 AM |
| Medicine Lodge | KQZQ | 98.3 FM |
| North Fort Riley | KBLS | 102.5 FM |
| Norton | KQNK | 1530 AM |
| Norton | KQNK | 106.7 FM |
| Phillipsburg | KKAN | 1490 AM |
| Phillipsburg | KQMA | 92.5 FM |
| Pittsburg | KSEK | 1340 AM |
| Russell | KRSL | 990 AM |
| Salina | KSAL | 1150 AM |
| Scott City | KSKL | 94.5 FM |
| , | KMZA | |
| Topeka | KTOP | 102.9 FM |
| | KTOP | |
| • | KQAM | |
| | KWLS | |

For an up-to-date list of stations on the K-State Sports Network and for a list of FAQ's, please visit www.k-statesports.com. LIVE FREE audio of Wildcat football games will also be available again in 2013 - go to www.k-statesports.com to listen!

K-State Sports Network Staff



BEN BOYLE MIKE BEHYMER General Manager

Associate GM

KEVIN WICKER Senior Account Executive



JON MURPHY Account Executive



| SIG 12 CONTRINCE | Aug. 30/31 | Sept. 7 | Sept. 14 | Sept. 21 | Sept. 28 | Oct. 5 | Oct. 12 | Oct. 19 | Oct. 26 | Nov. 2 | Nov. 9 | Nov. 16 | Nov. 23 /Nov. 30 |
|------------------|---------------------------------|---------------------------|-------------------------|----------------|--------------------------|-------------------------|----------------|------------------------------|------------------|-------------------|----------------------|------------------------|--|
| | North Dakota State | Louisiana | UMass | at Texas | BYE | at Oklahoma State | Baylor | BYE | West Virginia | Iowa State | at Texas Tech | TCU | Oklahoma (11/23) at KU (11/30) |
| NDSU | at K-State | BYE | BYE | Delaware State | at South Dakota State | Northern Iowa | Missouri State | at Southern Illinois | at Indiana State | BYE | Illinois State | at Youngstown State | South Dakota (11/23) |
| | at Arkansas (8/31) | at K-State | Nicholls State | at Akron | BYE | Texas State | at WKU (10/15) | at Arkansas State (10/22) | BYE | New Mexico State | Troy (11/7) | at Georgia State | ULM (11/30 at South Alabama (12/7) |
| UMASS | at Wisconsin (8/31) | Maine | at K-State | Vanderbilt | BYE | at Bowling Green | Miami (OH) | at Buffalo | Western Michigan | Northern Illinois | BYE | Akron | at CMU (11/23) at Ohio (11/29) |
| 1 | New Mexico State (8/31) | at BYU | Ole Miss | K-State | BYE | at Iowa State (10/3) | vs. Oklahoma | BYE | at TCU | Kansas | at West Virginia | Oklahoma State | Texas Tech (11/28) at Baylor (12/7) |
| | vs. Mississippi State (8/31) | at UTSA | Lamar | BYE | at West Virginia | K-State | BYE | TCU | at Iowa State | at Texas Tech | Kansas | at Texas | Baylor (11/23) Oklahoma (12/7) |
| Ð | Wofford (8/31) | Buffalo | BYE | ULM | BYE | West Virginia | at K-State | at Iowa State | at Kansas | BYE | Oklahoma (11/7) | vs. Texas Tech | at OSU (11/23) at TCU (11/30) Texas (12/7) |
| * | William & Mary | at Oklahoma | Georgia State | vs. Maryland | Oklahoma State | at Baylor | BYE | Texas Tech | at K-State | at TCU | Texas | at Kansas | lowa State (11/30) |
| STATE | Northern Iowa (8/31) | BYE | lowa | BYE | at Tulsa (9/26) | Texas (10/3) | at Texas Tech | at Baylor | Oklahoma State | at K-State | TCU | at Oklahoma | Kansas (11/23) at WVU (11/30) |
| T | at SMU (8/30) | Stephen F. Austin | TCU (9/12) | Texas State | BYE | at Kansas | Iowa State | at West Virginia | at Oklahoma | Oklahoma State | K-State | vs. Baylor | at Texas (11/28) |
| TCU | vs. LSU (8/31) | Southeastern Louisiana | at Texas Tech (9/12) | BYE | SMU | at Oklahoma | Kansas | at Oklahoma State | Texas | West Virginia | at Iowa State | at K-State | Baylor (11/30) |
| Q | ULM (8/31) | West Virginia | Tulsa | BYE | at Notre Dame | TCU | vs. Texas | at Kansas | Texas Tech | BYE | at Baylor (11/7) | Iowa State | at K-State (11/23) at OSU (12/7) |
| | ВУЕ | South Dakota | at Rice | Louisiana Tech | BYE | Texas Tech | at TCU | Oklahoma | Baylor | at Texas | at Oklahoma State | West Virginia | at Iowa State (11/23) K-State (11/30) |

2013 BIG 12 CONFERENCE COMPOSITE SCHEDULE

Friday, August 30

Texas Tech at SMU (ESPN) North Dakota State at K-State (FS1)

Saturday, August 31

William & Mary at West Virginia (FS1)
Okla. St. vs. Miss. St. (Reliant Stadium, Houston) (ABC)
UL-Monroe at Oklahoma (FSN-PPV)
Wofford at Baylor (FSN)
Northern Iowa at Iowa State (Cyclones.tv)
New Mexico State at Texas (LHN)
TCU vs. LSU [Cowboys Stadium, Arlington, Texas] (ESPN)

Saturday, September 7

Oklahoma State at UT-San Antonio (FS1)
Southeastern Louisiana at TCU (FSN)
Buffalo at Baylor (FSN)
UL-Lafayette at K-State (FS1)
South Dakota at Kanasa (Jayhawk Network)
West Virginia at Oklahoma (FOX)
Texas at BYU (ESPN2)
Stephen F. Austin at Texas Tech (FSN)

Thursday, September 12

TCU at Texas Tech (ESPN)

Saturday, September 14

Tulsa at Oklahoma (ABC, ESPN or ESPN2) Georgia State at West Virginia (Mountaineer Network) Iowa at Iowa State (FS1) Massachusetts at K-State (K-StateHD.tv) Kansas at Rice (CBS Sports Network) Lamar at Oklahoma State (TBA) Mississippi at Texas (LHN)

Saturday, September 21

Texas State at Texas Tech (FSN)
UL-Monroe at Baylor
Louisiana Tech at Kansas
K-State at Texas
West Virg. vs. Maryland [Ravens Stadium, Baltimore, Md.]

Thursday, September 26

Iowa State at Tulsa (FS1)

Saturday, September 28

Oklahoma at Notre Dame (NBC) Oklahoma State at West Virginia SMU at TCU

Thursday, October 3

Texas at Iowa State (ESPN)

Saturday, October 5

West Virginia at Baylor Texas at Iowa State Texas Tech at Kansas K-State at Oklahoma State TCU at Oklahoma

Saturday, October 12

Baylor at K-State lowa State at Texas Tech Kansas at TCU Oklahoma vs. Texas [Dallas]

Saturday, October 19

lowa State at Baylor Oklahoma at Kansas TCU at Oklahoma State Texas Tech at West Virginia

Saturday, October 26

Baylor at Kansas Oklahoma State at Iowa State West Virginia at K-State Texas Tech at Oklahoma Texas at TCU

Saturday, November 2

lowa State at K-State Kansas at Texas Oklahoma State at Texas Tech West Virginia at TCU

Thursday, November 7

Oklahoma at Baylor (FS1)

Saturday, November 9 TCU at lowa State

Kansas at Oklahoma State K-State at Texas Tech Texas at West Virginia

Saturday, November 16

Baylor vs. Texas Tech lowa State at Oklahoma West Virginia at Kansas TCU at K-State Oklahoma State at Texas

Saturday, November 23

Baylor at Oklahoma State Kansas at Iowa State Oklahoma at K-State

Thursday, November 28

Texas Tech at Texas (FS1)

Saturday, November 30

Baylor at TCU lowa State at West Virginia K-State at Kansas

Saturday, December 7

Texas at Baylor Oklahoma at Oklahoma State

All times listed are CT











