

Ser.

HH

V

PLUMBBOB SERIES 1957



United States Atmospheric Nuclear Weapons Tests

Nuclear Test Personnel Review



8111 17002

A GUINNER CONTRA

Prepared by the Defense Nuclear Agency as Executive Agency for the Department of Defense

> DISTRIBUTION STATEMENT A Approved for public relects;

> > Distribution Unlimited

Destroy this report when it is no longer needed. Do not return to sender.

an an an ang taong taong tao. Mangata ang taon ang pantang taon na San Mangatang ang panganang panganang panta

3

.

> PLEASE NOTIFY THE DEFENSE NUCLEAR AGENCY, ATTN: STTI, WASHINGTON, D.C. 20305, IF YOUR ADDRESS IS INCORRECT, IF YOU WISH TO BE DELETED FROM THE DISTRIBUTION LIST, OR IF THE ADDRESSEE IS NO LONGER EMPLOYED BY YOUR ORGANIZATION.



() REPORT DOCUMENTATION PAGE	READ INSTRUCTIONS BEFORE COMPLETING FORM
REPORTNUMER	ACCESSION NO. 3. RECIPIENT'S CATALOG NUMBER
DNA 6005F ALX-11	07341
TITLE (and Subilita)	5. TYPE OF REPORT & PERIOD COVERE
PLUMBBOB SERIES, 1957	Technical Report, -1 / F
(14)=	
AUTHORN	. GONTRACT OF GRANT NUMBER(a)
P.S./Harris S./Obermiller ; C. Lowery W.J. Ozeroff	DNA \$\$1-78-C-\$311
A. Nelton S.E. Weary	
JAYCOR	10. PROGRAM ELEMENT, PROJECT, TASK AREA & WORK UNIT NUMBERS
205 South Whiting Street	Subtask U990AXMK506-04
Alexandria, Virginia 22304	
1. CONTROLLING OFFICE NAME AND ADDRESS Director	15 September 15
Defense Nuclear Agency	13. NUMBER OF PAGES
Washington, D.C. 20305 4. MONIZERTING ADENCY MANE A ADDRESS II different from Contr	olling Office) 15. SECURITY CLASS. (of this report)
(a) I	UNCLASSIFIED
DISTRIBUTION STATEMENT (of this Report) Approved for public release; distributio (//)	
	n unlimited.
Approved for public release; distributio	n unlimited.
Approved for public release; distributio	n unlimited.
Approved for public release; distributio	ar Agency under RDI&F RMSS Code
Approved for public release; distributio	ar Agency under RDT&E RMSS Code
Approved for public release; distributio	ar Agency under RDT&E RMSS Code
Approved for public release; distributio	ar Agency under RDT&E RMSS Code le by the National Technical Infor- 2161. (Continued)
Approved for public release; distributio	n unlimited. , <i>I different from Report</i>) ar Agency under RDT&E RMSS Code le by the National Technical Infor- 2161. (Continued)
Approved for public release; distributio	ar Agency under RDT&E RMSS Code le by the National Technical Infor- 2161. (Continued)

Ì

ŕ

ŝ

* *** * |

. . .

• • • •

1

•

UNCLASSIFIED

SECURITY CLASSIFICATION OF THIS PAGE (When Date Entered)

18. SUPPLEMENTARY NOTES (Cont.) The Defense Nuclear Agency Action Officer, Major H. L. Reese, USAF, under whom this work was done, wishes to acknowledge the research and editing contribution of numerous reviewers in the military services and other organizations in addition to those writers listed in block 7.

Accession For NTIS GRA&I DTIC TAB Unannounced Justification

By_____ Distribution/ Availability Codes Aveil and/or Special Dist

UNCLASSIFIED SECURITY CLASSIFICATION OF THIS PAGE (When Date Entered)

Fact Sheet



Defense Nuclear Agency Public Affairs Office Washington, D.C. 20305

Subject: PLUMBBOB Series

Operation PLUMBBOB, the sixth series of atmospheric nuclear weapons tests conducted within the continental United States, consisted of 24 nuclear detonations and six safety experiments. The PLUMBBOB series lasted from April 24, to October 7, 1957, and involved about 18,000 DOD personnel participating in observer programs, tactical maneuvers, and scientific and diagnostic studies. The series tested nuclear weapons for possible inclusion in the defense arsenal. The tests were also used to improve military tactics, equipment, and training. The safety experiments were conducted to ensure that no nuclear reaction would occur if the high explosive components of the device were accidentally detonated during storage or transport.

Department of Defense Involvement

During Operation PLUMBBOB, the activity with the largest DOD participation was Exercise Desert Rock VII and VIII, a program involving members of all armed services. Exercise Desert Rock VII and VIII included training programs, tactical maneuvers, and technical service projects. Training programs generally included lectures and briefings on the effects of nuclear weapons, observation of a nuclear detonation, and a subsequent visit to a display of military equipment exposed to the detonation. At shots HOOD, SMOKY, and GALILEO, maneuvers were conducted to develop tactics applicable to the nuclear battlefield. At HOOD, the Marine Corps conducted a maneuver involving the use of a helicopter airlift and tactical air support. At shot SMOKY, Army troops conducted an airlift assault, and at shot GALILEO, Army troops were tested to determine their psychological reactions to witnessing a nuclear detonation. Technical service projects were designed to test equipment and techniques.

In addition to Desert Rock activities, scientific experiments to assess the effects of each nuclear detonation were conducted by four test groups of the Nevada Test Organization (NTO). The Weapons Effects Test Group was sponsored by Field Command, Armed Forces Special Weapons Project (AFSWP). The two AEC weapons development laboratories sponsored the Los Alamos Scientific Laboratory (LASL) and the University of California Radiation Laboratory (UCRL) Test Groups. Finally, the Federal Civil Defense Administration sponsored the Civil Effects Test Group (CETG), which evaluated the effectiveness of civil defense measures. Although the Weapons Effects Test Group was the only DOD-sponsored test group, DOD personnel took part in the experiments of the other three groups.

Individuals participating in scientific experiments placed data-collection instruments around the point of detonation in the days and weeks preceding the scheduled nuclear test. They returned to the test area to recover equipment and gather data after the detonation, when the Test Manager had determined that the area was safe for limited access.

Support services for both Exercise Depert Rock VII and VIII and the Nevada Test Organization included radiological safety, security, transportation, communications, engineering, and logistics. The Air Force Special Weapons Center (AFSWC) at Kirtland Air Force Base, New Mexico, provided aircraft and pilots for preshot security sweeps, cloud sampling, cloud tracking, and aerial radiological surveys conducted for the NTO. During PLUMBBOB, AFSWC also conducted cloud penetration studies for the Weapons Effects Test Group to determine Air Force needs in monitoring the accumulation of radioactive contaminants on aircraft.

Safety Standards and Procedures

Exercise Desert Rock VII and VIII, the test groups, and AFSWC each developed its own organization and procedures for ensuring the radiological safety of its members based on the established criteria of the Atomic Energy Commission. The radiological safety plans were developed to minimize operational exposures to ionizing radiation.

The safety of Desert Rock VII and VIII participants was the responsibility of the Desert Rock Exercise Director. A maximum radiation exposure limit of 5.0 roentgens in any six-month period was established for Desert Rock troops. Of this exposure, no more than 2.0 roentgens was to be from prompt radiation.

Exposure limits for blast pressure and thermal radiation were also established. Based on exposure limits and mode of delivery, minimum distance criteria for positioning Desert Rock troops and observers were established. For a tower shot with a predicted maximum yield of about 10 kilotons, troops in the open were positioned at least 4,000 yards from ground zero. Troops in trenches at such a shot were positioned no closer than 2,600 yards from ground zero. Troops in armored vehicles were positioned no closer than 2,800 yards from ground zero.

The Desert Rock Radiological Safety Section implemented procedures for Exercise Desert Rock during PLUMBBOB. The 50th Chemical Platoon supported the Radiological Safety Section by providing materials, equipment, and personnel.

The Test Manager was responsible for the safety of all test group personnel at the Nevada Test Site during the operation. The radiological safety criteria for test group personnel was 3.0 roentgens for any 13-week period, and 5.0 roentgens for one calendar year. AFSWC pilots were subject to the same exposure limits as the test groups. Onsite radiological safety operations were performed for the Test Manager by AEC personnel. The Air Force Special Weapons Center implemented its own radiological safety procedures.

Although the missions of Exercise Desert Rock, NTO, and AFSWC required different types of activities and separate radiation protection plans and staffs, many of the procedures were similar and were performed by two or more of the three radiological safety groups. These procedures included:

> • Orientation and training - preparing radiological monitors for their work and familiarizing participants with radiological safety procedures

- Personnel dosimetry issuing, processing, developing film badges for participants, and determinming gamma radiation exposures recorded on film badges
- Use of protective equipment providing anticontamination equipment, including clothing and respirators
- Monitoring performing radiological surveys and controlling access to all contaminated areas
- Briefing informing observers and project personnel of radiological hazards and the current status of contamination in the test area
- Decontamination detecting and removing contaminated material from personnel and equipment.

Radiation Exposures at PLUMBBOB

The following table indicates the findings of the military Services as of April 23, 1981.

	Army	Navy	Matines	Air Force	DOD Civilians
# Participants	7,226	466	2,417	2,505	2,266
# With Film Badge	7,226	442	54 0	1,446	2,222
# With less than 0.1 rem	3,194	371	241	893	1,558
Greater than 5 rem	27	3	1	19	0

Summaries of PLUMBBOB Nuclear Events

The 24 PLUMBBOB nuclear shots and the safety experiments are summarized in the accompanying table, and their locations are shown on the accompanying map. Shots PRISCILLA, HOOD, SMOKY, and GALILEO are described in the following paragraphs. PRISCILLA is significant due to the large number of participants involved and the extensive military effects program. HOOD and SMOKY involved large troop tests. GALILEO is significant because some personnel had been at the test site for an extended period of time awaiting a decision as to whether they would be able to participate at SMOKY. For a number of reasons including delays in the scheduling of SMOKY, the Army troop test was conducted at GALILEO instead of SMOKY.

Shot PRISCILLA, a 37-kiloton shot, was detonated from a balloon 700 feet above Frenchman Flat at 0630 hours on June 24, 1957. While there was no troop maneuver at PRISCILLA, more than 1,700 individuals took part in Exercise Desert Rock activities. Most of these individuals were involved in the troop observer indoctrination program. The closest troops witnessed the detonation from trenches 3,500 meters southwest of ground zero. After the detonation, troops toured the extensive equipment display area, located directly south of ground zero. At the time of the first survey, residual radiation greater than 1 R/h* was confined to a circular area within 550 meters of ground zero. Troops were able to view equipment up to the 5 R/h intensity line located 500 meters from ground zero.

The primary objective of the PRISCILLA event was to correlate the yield and characteristics of the device with its effects on military equipment, materiel, structures, and ordnance. To fulfill this objective, about 300 Armed Forces Special Weapons Project personnel conducted 34 scientific projects at shot PRISCILLA, making this shot one of the largest military effects tests ever conducted at the Nevada Test Site. In addition, AFSWC aircrew personnel provided such services to the Test Manager as cloud sampling, cloud tracking, and security sweeps. The principal AFSWC unit involved in the PRISCILLA shot, as at other shots in the PLUMBBOB series, was the 4950th Test Group (Nuclear), with support from the 4900th Air Base Group. During shot PRISCILLA, AFSWC also conducted the cloud penetration study.

Shot HOOD, a 1,500-foot balloon shot with a yield of 74 kilotons, was fired at 0440 hours on July 5, 1957 in Yucca Flat. HOOD was the largest atmospheric detonation to occur at the NTS. Residual radiation greater than 1 R/h at the time of the first survey was confined to a circular area 1,000 meters from ground zero.

Exercise Desert Rock programs included troop observer and indoctrination projects, a troop test, radiological training projects and technical service projects. Over 3,000 DOD personnel participated in these projects, the largest being the Marine Brigade Exercise, which involved 2,100 to 2,200 Marines from the Fourth Marine Corps Provisional Atomic Exercise Brigade. The principal participating units were from the First Marine Divison of Camp Pendleton, California, and the Third Air Wing from the Marine Corps Air Station at El Toro, California.

Originally scheduled to take place during shot DIABLO, the exercise was rescheduled for shot HOOD when DIABLO misfired. The Marine exercise had several objectives, including the training of personnel in the effects and employment of nuclear weapons, the formulation of tactics and techniques relative to nuclear war, and the training of personnel in passive defense measures against the effects of nuclear weapons. The postshot troop maneuver involved a coordinated air-ground assault by a reinforced Marine battalion against a military objective. After observing the shot, the Marines were transported by helicopters to landing zones near the attack objective. A ground assault on the objective, supported by tactical aircraft, was to follow the airlift. When the objective was obtained at 1100 hours, more than six hours after the shot, some of the troops viewed an equipment display area, located from 240 to 2,170 meters from ground zero.

*R/h = roentgeas per hour

Another 100 project participants took part in 24 scientific experiments and six operational training projects at shot HOOD. AFSWC activities included the cloud penetration study, as well as such standard support missions as cloud sampling, courier missions, cloud tracking, and security sweeps. About 80 AFSWC aircrew took part in these activities at shot HOOD.

Shot SMOKY was fired from a 700-foot tower in Yucca Flat at 0530 hours on August 31, 1957. The shot had a yield of 44 kilotons. At the time of the first survey, the 1 R/h line extended more than 6 kilometers to the southeast of ground zero. Exercise Desert Rock troops observed the detonation from a location 13 kilometers southwest of ground zero. The closest approach was 4,100 meters west of ground zero. Exercise Desert Rock activities at shot SMOKY included a troop test, the troop observer program, technical service projects, and radiological monitoring The most significant of these activities, an attack and resupply training. maneuver, involved an estimated 1,144 troops. The initial phase of the project was conducted two weeks before the shot. Troops prepared defensive positions north and west of SMOKY ground zero for inspection after the shot. The troops, a reinforced Infantry Company named Task Force WARRIOR, were part of the 1st Battle Group, 12th Infantry Regiment, 4th Infantry Division, Fort Lewis, Washington. They observed the shot assembly areas some 13 kilometers from ground zero. Fifteen minutes after the shot, a Pathfinder unit, accompanied by radiological monitors, flew into the objective area northwest of ground zero and determined it radiologically safe to occupy. At 0550 hours, assault elements of the task force had been brought into the objective area. The exercise ended at 0945 hours on August 31, 1957.

About 200 additional participants took part in the scientific experiments at shot SMOKY. Another 22 Navy and Air Force crewmen participated in operational training projects designed to indoctrinate personnel, practice photographic reconnaissance, and test indirect bomb damage assessment equipment and techniques. In addition to performing cloud sampling, sample courier returns, security sweeps, and cloud tracking missions, AFSWC pilots provided support to Desert Rock, AFSWP, UCRL, and CETG projects. More than 200 AFSWC aircrew personnel were involved in these activities.

ころう あまま 日本のないの あいない ない ちょうちょう

Shot GALILEO, with a yield of 11 kilotons of explosive energy, was detonated from a 500-foot tower at 0540 hours on September 2, 1957. At the time of the first survey, fallout of 1 R/h was detected as far as 2,750 meters northwest of ground zero. Exercise Desert Rock activities at GALILEO, which involved 295 individuals, included a troop test and two technical service projects. The troop test, conducted by the Human Resources Research Office (HumRRO), was to monitor the performance of persons who had witnessed a nuclear detonation for the first time.

Immediately after witnessing GALILEO, troops performed a rifle disassembly/ assembly to test their reactions. They then went to the SMOKY trench area, where they performed the infiltration course test. Film badge records suggest that only 110 of the 167 servicemen scheduled to participate actually took part in the troop test. Eighty-six of these were test troops, and seven were troop monitors who were to supplement the HumRRO monitors who had left early. The remaining 17 probably also assisted in the HumRRO team as monitors.

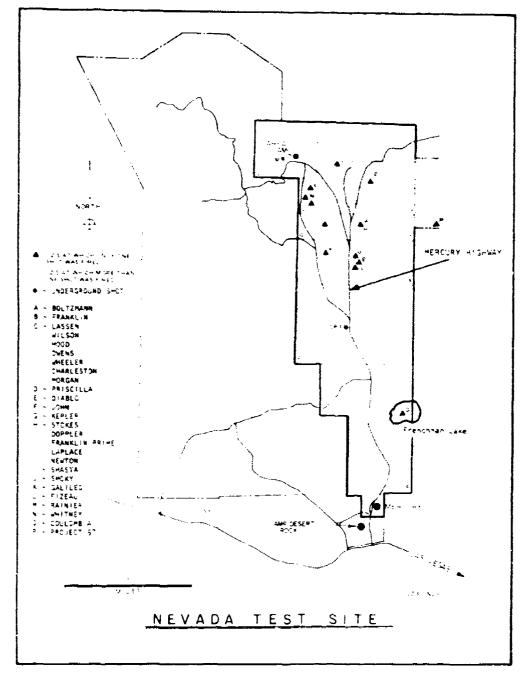
Shot	Spc.asor	Date	Local Time	Туре	Height of Burst (ft)	Actual Yield
PROJECT 57	AEC	April 24	0627 PST	Surface	0	0
BOLTZMANN	LASL	May 28	C455 PD7	Tower	500	12K.T
FRANKLIN	(ASL	upne 2	0455 PDT	Tower	306	140 tons
LASSEN	UCRL	June 5	0445 PDT	Вайосл	500	0.5 tons
WILSON	UCRL	June 18	0455 PDT	Basoon	500	ток т
PRISCILLA	LASL DOD	June 24	0630 YOT	Bailoon	700	37K f
COULUMB A	LASL	July 1	1030 PD1	Surface	ŋ	0
HUOD	UCRL	July 5	0440 PDT	Barcon	1500	74K.T
DIABLO	UCRL	July 15	9430 PDT	Tower	500	1767
JOHN	doq	July 19	9700 PD T	Air to Air Missile	18 500	- 2KT
KEPLER	LASL	<u>عامان 24</u>	0450 PD (Yower	500	10K T
OWENS	UCRL	July 25	0636 PD7	Balloon	500	9.7KT
PASCAL A	LASL	Juty 26	0100 PDT	Shaft	500	shght
STOKES	LASL	7 يېنى	0525 PD1	Balloon	1500	*9×.T
SATURN abity excentions	UCRE	Aug 9	1900 POT	Tunne	100	3

SUMMARY OF OPERATION PLUMBBOB EVENTS (1957)*

*Four safety experiments (PASCALIC) COULOMBIC: VENUS, and URANUS) were conducted at NPS for Project 38 setting in the start of HARDTACK II in September 1958.

1						
Shot	Sponsor	Date	Local Time	Тура	Height of Burst (ft)	Actual Vield
SHASTA	UCRL	Aug 18	0500 PD1	Tower	500	17KT
DOPPLER	LASL	Aug 23	0530 PDT	Bałkoon	1500	11KT
PASCAL B Sutery Excernment	LASL	Aug 27	1535 PDT	Shaft	500	C 3KT
FRANKLIN PPIME	LASL	Aug 30	0540 PDT	Bailoon	750	4 7KT
SMOKY	UCRL	Aug 31	0530 PDT	Tower	700	44KT
GALILEO	LASL	Sept 2	0540 PDT	Tower	500	11KT
WHEELER	UCRL	Sept 6	0545 PDT	Bailoon	500	197 tons
COULOMB B Sates Experiment	LASL	Sept 6	1305 PDT	Surlace	C	300 tons
LAPLACE	LASI	Sept 8	0600 PDT	Bailoon	750	ίκτ
FIZEAU	LASL	Sept 14	0945 PDT	Tower	500	13KT
NEWTON	LASL	Sept 16	0550 PDT	Balloon	1500	12K T
RAINIER	UCRL	Sept 19	1000 PDT	Tunnei	880	1 787
WHITNEY	UCRU	Sept 23	9530 PDT	Tower	500	19KT
CHARLESTON	UCAL	Sept 28	0600 PDT	Balloon	1500	1267
MORGAN	UCAL	Oct 7	0500 PST	Balloon	500	8K.T

SUMMARY OF OPERATION PLUMBBOB EVENTS (1957) (Continued)



ł

NOTE THE BOUNDARY BETWEEN AREAS 1 & 3 AND AREAS 4 & 7 IS MERCURY HIGHWAY, THE NORTH-SOUTH ROAD SHOWN TRAVERSING THOSE AREAS THE BOUNDARY BETWEEN AREA 2 AND AREA 3 LIES ALONG THE CENTER OF THE THREE ROADS SHOWN.

N

PREFACE

Between 1945 and 1962 the Atomic Energy Commission (AEC) carried out some 235 atmospheric nuclear tests, principally in Nevada and in the Pacific. An estimated 220,000 Department of Defense (DOD) personnel, military and civilian, participated in this testing.

Until 1977 there was no indication that former test participants were experiencing any adverse health effects which might be attributable to exposure to ionizing radiation at the tests. In 1977 the Center for Disease Control (CDC)* discovered a possible leukemia cluster among participants in shot SMOKY, Nevada, 1957. By late 1977 a DOD ad hoc committee, working together with CDC, had reconstructed a list of those present at SMOKY and identified nine leukemia cases from among the 3200-odd DOD participants. CDC calculations showed that the expected incidence of leukemia should be three to four cases. CDC undertook an epidemiological study to investigate the cause of these leukemias. On a broader scale, the CDC data show that among SMOKY participants, the total number of deaths from all causes is about that which would be normally expected.

.

.

Responding to this initial indication of a possible health problem, DOD in December 1977 began a program of wide-ranging actions on behalf of the atmospheric nuclear test participants. The Defense Nuclear Agency (DNA) was appointed DOD's executive agent for this effort. The program established by DNA to carry out these responsibilities is termed the Nuclear Test Personnel Review (NTPR) program.

NUCLEAR TEST PERSONNEL REVIEW PROGRAM

First, the NTPR program conducts extensive research to retrieve every bit of data about personnel participation and radiation exposure that can be recovered from records, archives, repositories, files, etc., throughout the U.S. and piece it together into a coherent, personnel-oriented history of the atmospheric test program. The result is a bookshelf of volumes, organized by

*The CDC is a part of the Department of Health and Human Services.

series and shot, showing who was there, what they were doing, what radiological safety precautions were taken, what radiation doses individuals received, etc.

Second, in the process of this research, the NTPR program declassified documents which formerly bore a security classification, and reprinted, catalogued, and assembled these historical documents for easy reference by former participants, the Veterans Administration (VA), and others.

Third, the NTPR program calculated or estimated atmospheric test radiation exposures, both as a check on film badge readings and as a substitute for those cases where badges were not worn or readings were not recorded or are not retrievable.

Fourth, the NTPR program established personal contact with as many test participants as possible through a nationwide public information program, toll-free telephone lines, return letters, interaction with the VA, and development of a permanent, computerized data base.

Fifth, the NTPR program identified individuals who received doses higher than today's Federal guidelines, notified them of their exposure level, and offered them free medical examinations at Government hospitals.

Sixta, the NTPR program, in conjunction with the Department of Energy (DOE), funded an extensive morbidity/mortality study by the National Academy of Sciences (NAS) of about 40,000 test participants selected by the NAS. The purpose of this study was to determine whether there was an increased incidence of disease among these individuals. It should be noted that even 20-35 years after some 220,000 DOD personnel participated in the atmospheric test program, the only indication that there might have been an increased health risk associated with test participation was CDC's identification of nine leukemia cases among participants in shot SMOKY, where the normal incidence would have been between three and four. (And, as stated above, CDC did not attribute this leukemia to exposure to ionizing radiation.)

Finally, the NTPR program provided assistance to veterans, the VA, and other organizations by doing individual research and providing as complete data as possible on individual participation and radiation doses.

Thus, the overall NTPR effort served a major function of assisting test participants and other interested parties to ascertain, in as much depth as possible, the details of their participation. This report is the history for testing programs executed during the Operation PLUMBBOB test series. Radiation control policies, procedures, and requirements are discussed as implemented across the series of tests. Also included are references to those individual shot volumes which illustrate particular activities.

METHODS AND SOURCES USED TO PREPARE THIS VOLUME

The Defense Nuclear Agency compiled information for this volume by examining available documents which record the military operations and scientific activities performed during Operation PLUMBBOB, the atmospheric nuclear weapons tests conducted in 1957. These records, most of which were developed by individuals and organizations participating in the tests, are kept in over three dozen document repositories throughout the United States.

In compiling information for this report, teams of historians, health physicists, radiation specialists, and information analysts canvassed document repositories known to contain materials on atmospheric nuclear weapons tests conducted in the southwestern U.S. These repositories include armed services libraries, Government agency archives and libraries, Federal repositories, and libraries of scientific technical laboratories. The teams examined large amounts of both classified and unclassified documents containing information on DOD participation in Operation PLUMBBOB. Researchers recorded relevant information concerning the activities of DOD personnel during PLUMBBOB, and catalogued the data sources in an automated database for easy cross-referencing and retrieval. The following document repositories held the most information on Operation PLUMBBOB.

- Defense Nuclear Agency Technical Library, Alexandria, Virginia
- Los Alamos Scientific Laboratory, Los Alamos, New Mexico
- Department of Energy, Nevada Operations Office, Las Vegas, Nevada
- U.S. Air Force Weapons Laboratory Archives, Kirtland AFB, Albuquerque, New Mexico
- U.S. Air Force Special Weapons Center (AFSWC) Air Force Weapons Laboratory Technical Library, Kirtland AFB, Albuquerque, New Mexico
- Modern Military Branch, National Archives, Washington, D.C.
- Defense Atomic Support Agency Information Center, Santa Barbara, California.

Most documents pertaining specifically to DOD involvement during PLUMBBOB were found in the Defense Nuclear Agency's Technical Library, the Department of Energy's Nevada Operations Office, the Los Alamos Scientific Laboratory, and the Modern Military Branch of the National Archives. The significant documents (all cited in the Reference List) used in the development of this report included:

- Final Report of Operations for Exercise Desert Rock VII and VIII.
- Report of the Test Director, PLUMBBOB
- Report of the Test Manager, PLUMBBOB
- Test Director's Operation Plan and schedule of events for PLUMBBOB
- Exercise Desert Rock VII and VIII operation orders and After-action Reports
- Analysis of Radiation Exposure for Troop Observers, Exercise Desert Rock VII and VIII, Operation PLUMBBOB, prepared by the Defense Nuclear Agency

- Air Force Special Weapons Center Report of the 4925th Test Group (Atomic) at PLUMBBOB
- Air Mission Summary Reports
- Radiological Safety Report, prepared for the Nevada Test Organization by Reynolds Electrical and Engineering Company, Inc.
- PLUMBBOB AFSWP Operation Summary Report
- Weapons Test Reports for the Armed Forces Special Weapons Project
- Compilation of Local Fallout Data from Test Detonations 1945-1962.

-

小学会 はまい いいれい

のないなななななななななななななななないであったのであったのであったのであったのであるという

Gathering data for this study presented a variety of challenges. Many different military and civilian organizations were involved in developing and storing records related to Operation PLUMBBOB. Each branch of the armed services and each civilian organization had its own system of recording information. Much material was never preserved, probably because it was not considered important at the time. Other records have been transferred from one repository to another, and accounts of the transfer of documents are not always available.

Frequently, the surviving historical documentation of activities conducted during Operation PLUMBBOB addresses test specifications and technical information rather than the personnel data critical to the study undertaken by the Nuclear Test Personnel Review. Moreover, instances have arisen in which available historical documentation has revealed inconsistencies in factual data, such as the number of DOD participants in a certain project at a given the to their locations and assignments at a given time. These inconsistencies in data usually occur between two or more documents, but occasionally appear within the same document. Efforts have been made to resolve these data inconsistencies wherever possible, or to otherwise bring them to the attention of the reader.

ORGANIZATION OF THE PLUMBBOB SERIES REPORTS

This volume details participation by DOD personnel in Operation PLUMBBOB, the sixth atmospheric nuclear weapons testing series conducted at the Atomic Energy Commission's Nevada Test Site. Seven other shot volumes address DOD activities during the various detonations of the PLUMBBOB series:

- First Four Tests, BOLTZMANN WILSON
- PRISCILLA
- HOOD
- Mid-Series Tests, DIABLO FRANKLIN
- SMOKY
- GALILEO
- Final Eight Tests, WHEELER MORGAN

All volumes addressing the test events of Operation PLUMBBOB have been designed for use with one another. This series volume, for example, includes a description of the historical context of the atmospheric nuclear weapons test program in general and the 1957 PLUMBBOB series in particular, a discussion of the operation's overall objectives, a description of the geographic layout of the Nevada Test Site, organizational relationships, general radiation safety procedures, and an appendix listing of all test programs. It contains information which applies to those dimensions of the operation which transcend specific events. The shot volumes, on the other hand, contain little of this general information on PLUMBBOB, since such matters apply to all events of the series rather than to any single shot. Similarly, this volume contains a bibliography of all works consulted in the preparation of the eight Operation PLUMBBOB reports, while the shot volumes and multi-shot volumes contain a bibliography only of the sources referenced in each of those texts.

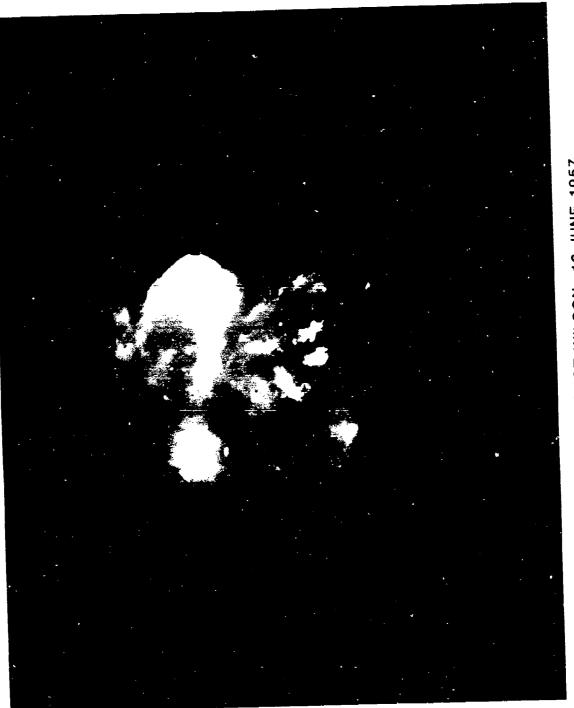


Figure 1. SHOT WILSON, 18 JUNE 1957.



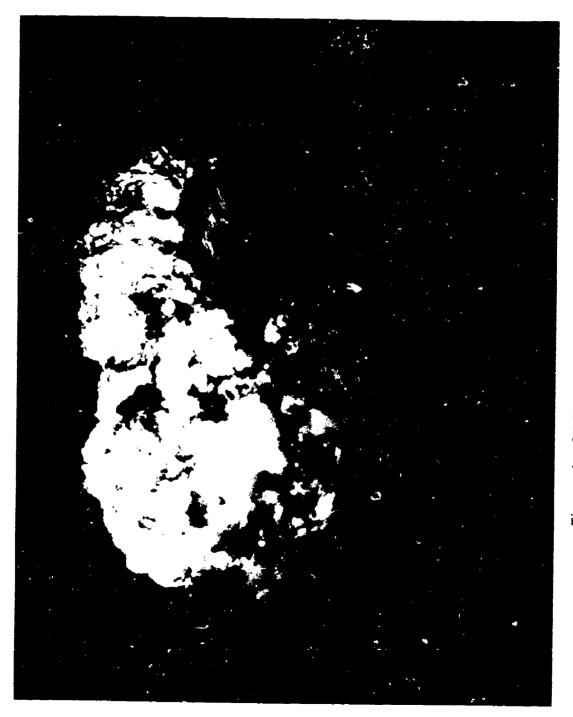


U.S. ARMY PHOTO.

- - 「「「」」、「」、「」、「」、「」、

ž

Figure 3. SHOT HOOD, 5 JULY 1957.



.

Figure 4. SHOT KEPLER, 24 JULY 1957.

ž

÷




TABLE OF CONTENTS

		PAGE
FACT SHEET (SU	MMARY)	. 1
PREFACE		. y
LIST OF ILLUSTR	ATIONS	- 24
LIST OF TABLES		• 27
ACRONYMS AND	ABBREVIATIONS	- 29
CHAPTER I INTH	RODUCTION	- 31
1.1 1.2 1.3 1.4 1.5	Purpose of this Report	· 31 · 32 · 35
CHAPTER 2 RES	PONSIBILITIES OF ADMINISTRATIVE ORGANIZATIONS	. 44
2.1	Introduction	
2.3	Nevada Test Organization	
CHAPTER 3 RAD	IOLOGICAL SAFETY AT OPERATION PLUMBBOB	. 60
3-1 3-2	Introduction	
	3.2.1 Radiological Safety Standards	
	 3.2.2 Organization of NTO Radiological Safety Programs	. 62
	Procedures and Operations	. 64
3.3	Desert Rock Radiological Safety at Operation PLUMBBOB	. 74
	3.3.1Radiological Safety Standards3.3.2Organization of Desert Rock	
	Radiological Safety	

Ŀ

į

•

21

. .

PRECEDING PACE BLANK-NOT FILMED

;

the second s

.

今日本、「大学、今日はそうなっていた」の オート・加速な利益なない 単合体の素 またいがんしょう くいうかいがく たいしょうかい ひょうしょう ひょうしょう しょうしょう しょうしょう しょうしょう しょうしょう しょうしょう

K.

•••

PAGE

1

CHAPTER 4	EXE	RCISE DESERT ROCK VII AND VIII PROGRAMS 81
	4.1 4.2	Introduction
		4.2.1 Project 50.3 (Evaluation of Medium Range Detonation-Detection & Cloud- Tracking System)
		4.2.2 Project 50.4 (Evaluation of Water Decontamination Methods)
		4.2.3 Project 50.5 (Evaluation of Shielding for Engineer Heavy Equipment).
		4.2.4 Project 50.6 (Protection Afforded by Field Fortifications)
		4.2.5 Project 50.7 (Test of Ordnance Material) 8"
		4.2.6 Project 50.8 (Detection of Atomic Burst and Radioactive Fallout).
	4.3	
	110	
		4.3.1 Projects 50.2, 52.2, 53.3, and BOBCAT
		4.3.2 Operation Coordination Visitors' Program 97
		4.3.3 Shot JOHN Observer Program
	4.4	Troop Maneuvers and Tests
	4.5	Training Projects
	4.6	Desert Rock Support Activities
CHAPTER 5	DOE	D PARTICIPATION IN NTO OPERATIONS 106
	$5.1 \\ 5.2$	Introduction
		5.2.1 Armed Forces Special Weapons Project Military
		Effects Programs
		5.2.2 DOD Support Group/Field Command Support Unit , 143
		5.2.3 Air Force Special Weapons Center
	5.3	AEC Operations with DOD Involvement
		5.3.1 Los Alamos Scientific Laboratory Programs 160 5.3.2 University of California Radiation Laboratory Programs 172
		Programs 1 ⁻² 5.3.3 Sandia Programs 1 ⁻⁴
		5.3.4 Project 57 Programs
	5.4	Operational Training Projects
		5.4.1 Project 51.3 (Navy Heavy Attack Indoctrination - AJ/A3D)

ł.

k

PAGE

	5.4.2 Project 52.3 (Marine Fly-by	
	Indoctrination - A4D/F4D).	184
	5.4.3 Project 53.2 (Ground Motion Studies)	184
	5.4.4 Project 53.5 (Air Crew Indoctrination-	
	Early Cloud Penetration)	184
	5.4.5 Project 53.7 (Indirect Bomb Damage	
	Assessment [IBDA] B-58 Evaluation).	185
	5.4.6 Project 53.8 (Indirect Bomb Damage	
	Assessment).	185
	5.4.7 Project 53.9 (Photographic Reconnaissance	
	Training). \ldots \ldots \ldots \ldots \ldots \ldots	185
	5,4.8 Project 53.10 (Passive Defense)	186
5.5	Support Programs	186
	5.5.1 Air Support Group Programs for the NTO	188
	5.5.2 Fallout Prediction Unit	195
	5.5.5 Weather Prediction Unit	107
	5.5.4 Blast Prediction Unit 5.5.5 DOD Operations Coordination Group	192
	5.5.5 DOD Operations Coordination Group	194
	5.5.6 Assembly and Arming	194
	5.5.7 Sandia Support	197
	5.5.8 AEC Support Group	198
5.6	Federal Civil Defense Administration Operations	204
	IATION ANALYSIS OF DOD PERSONNEL	
6.1	Introduction	218
6.2		
	for PLUMBBOB Personnel	18
6.3	Data Sources	
6.4		
-		
	6.4.1 Before the Detonation	224
	6.4.2 Detonation Time	224
	6.4.3 After the Detonation	225
6.5	Summaries of Personnel Dose Data	226
6.6	Summary of Radiological Safety at PLUMBBOB	243
	6.6.1 Overall Results of the EDR Radiological	
	Safety Program	-4.5
	6.6.2 Overall Results of the NTO Radiological Safety Program	244
VEEEDENORG		117
REFERENCES .		-4
APPENDIX		
A	PLUMBBOB Programs and Projects	275

T

۰,

ŧ

LIST OF ILLUSTRATIONS

Ś

FIGURE		PAGE
1	Shot WILSON, 18 June 1957	15
2	Shot PRISCILLA, 24 June 1957	16
3	Shot HOOD, 5 July 1957	17
4	Shot KEPLER, 24 July 1957	18
5	Shot OWENS, 25 July 1957	19
1-1	Letter to President Eisenhower from Chairman of AEC, with Presidential Approval for PLUMBBOB	33
1-2	Organizational Chart, Operation PLUMBBOB	36
1-3	State of Nevada, Showing Nuclear Testing Area	38
1-4	Nuclear Test Facilities in Nevada	39
1-5	Nevada Test Site	40
2-1	Test Manager's Functions and Duties	47
2-2	Test Manager's Organization	49
2-3	Test Director's Organization	53
2-4	Exercise Desert Rock Organization	56
3-1	NTO Radiological Safety Organization	63
3-2	AFSWC Radiological Safety Organization	65
3-3	Special Procedures for Contaminated Aircraft	73
4 - 1	Standard Observer Grouping, Rostering, and Convoy Procedures for Camp Desert Rock	98
4-2	Trenches in Operational Area, NTS	103
5-1	DOD Operations, PLUMBBOB	107
5-2	Self-recording Pt Gauge	113
5-3	Contractor-installed Towers for Old and New Model Q-Gauges	113

LIST OF ILLUSTRATIONS (Continued)

ž

とうか、そのなどを考えていたのであった。 あんたい

ことないないないない、そうないであってきたいというないで、そうない、ないないないないないないないないです。

<u>چ</u>

۰.

FIGURE		PAGE
5-4	Pressure and Timing System	114
5-5	Typical Placement of Protective Canister	115
5-6	Project 1.9 Shock Spectra Gauge	115
5-7	Cross-sectional Diagram of an Exposed Soil Sample	119
5-8	Overall View of Monitoring Rig.	120
5-9	M-48 Tank	121
5-10	Mounting of Detectors in M-48 Tank	121
5-11	Cross-sectional Diagram of Aluminum Sample Container	122
5-12	The 500-yard Station at Shot WILSON Looking Toward Ground Zero.	123
5-13	Typical Bunker Installation	124
5-14	Relative Positions for Transmitters and Receivers for Shot BOLTZMANN	125
5-15	Masonite Phantom, Showing Dosimeter Array	126
5-16	Magonite Phantom Loaded with Standard Depth-Dose Ratemeter and Holding Ratemeter Types AN/PDR-43 (XN-1) and AN/PDR-44 (XN-1)	127
5-17	Anti-glare Shutter System	130
5-18	Missile-collecting Trap System	132
5-19	Principal Dimensions of Model ZSG-3 Airship	134
5-20	FJ-4 Airplane Instrumented for Operation PLUMBBOB.	135
5-21	Relative Disposition of NAROL Nets	140
5-22	Typical NAROL Net Layout	140
5-23	Organizational Chart, DOD Support Group	146
5-24	Test Aircraft Unit Organization	153
5-25	Functional Test Groups, AEC Operations, PLUMBBOB.	162

LIST OF ILLUSTRATIONS (Continued)

.

FIGURE		PAGE
5-26	Nevada Test Site with Station Locations	165
5-27	Support Groups, AEC Operations, PLUMBBOB · · · ·	187
5-28	NTO Air Weather Service Unit	189
5-29	Microharograph Recording Locations	193
5-30	Visitors' Bureau Organization	202
6-1	Dose Distribution, PLUMBBOB Series	228

.....

LIST OF TABLES

٠.

55

1.

TABLE		PAGE
1-1	Summary of Operation PLUMBBOB Events (1957)	. 41
2-1	Summary of Scientific Programs at PLUMBBOB	• 45
3-1	AEC and Desert Rock Decontamination Criteria	. 69
4-1	Service-related Projects at PLUMBBOB	. 82
4 - 2	Personnel Participation in Exercise Desert Rock VII and VIII	. 83
4-3	Participation in Project 50.3	
4-4	Preliminary Results of Project 50.5	, 88
4-5	Project 50.7 Participation in PLUMBBOB	. 89
4-6	Project 50.8 Participation in PLUMBBOB	. 93
5-1	DOD Test Group Programs at PLUMBBOB Indicating Projects at Each Shot (1957)	109
5-2	Photographic Support	144
5- 3	Aircraft Participation	149
5-4	Test Aircraft Unit Totals for Operation PLUMBBOB.	151
5-5	Brief Description of Air Operations	152
5-6	Sample Recovery and Sample Return Operations	155
5-7	Statistical Summary 4926th Test Squadron (Sampling).	156
5-8	Wright Air Development Center Statistical Summary	158
5-9	U.S. Navy Special Weapons Facility Statistical Summary.	159
5-10	MB-1 Project Statistical Summary	160
5-11	LASL Test Group Projects Conducted at Operation PLUMBBOB Shots (1957)	167
5-12	UCRL Test Group Projects Conducted at Operation PLUMBBOB Shots (1957)	173

LIST OF TABLES (Continued)

2

5

10

İ۳

TABLE		PAGE
5-13	Sandia Projects at Operation PLUMBBOB	175
5-14	Air Operation Training Projects (Programmed vs. Actual)	183
5-15	CETG Projects Conducted at Operation PLUMBBOB	205
5-16	DOD Participation in CETG Projects by Program	207
6-1	Data Sources in NTPR Roster of DOD Participants	223
6-2	PLUMBBOB DOD Personnel Participation by Shot	<u>-</u> 27
6-3	PLUMBBOB Personnel Participation (Military or Civilian)	229
6-4	PLUMBBOB Personnel Participation for Major Organizations	235
6-5	PLUMBBOB Personnel Participation by Unit	236

2

-

化量化的 计分子 化分子 化分子的 计分子分子 医含化医学的 化合物化合物化合物

!

ACRONYMS AND ABBREVIATIONS

The following is a list of the acronyms and abbreviations frequently cited in this volume:

and the state of the second

ł

AEC	Atomic Energy Commission
AFSWC	Air Force Special Weapons Center
AFSWP	Armed Forces Special Weapons Project
CDR	Camp Desert Rock
CETG	Civil Effects Test Group
DASA	Defense Atomic Support Agency
DNA	Defense Nuclear Agency
DOD	Department of Defense
DOE	Department of Energy
EDR	Exercise Desert Rock
EG&G	Edgerton, Germeshausen, and Grier
FCDA	Federal Civil Defense Administration
FCSU	Field Command Support Unit
FCWT	Field Command Weapons Test
GZ	Ground Zero
HumRRO	Human Resources Research Office
LASL	Los Alamos Scientific Laboratory
NASWF	U.S. Naval Air Special Weapon Facility
NTO	Nevada Test Organization
NTPR	Nuclear Test Personnel Review
NTS	Nevada Test Site (formerly Nevada Proving Ground)
Radex	Radiological exclusion
Rad-safe	Radiological safety
REECo	Reynolds Electrical and Engineering Company
UCRL	University of California Radiation Laboratory
USAF	United States Air Force

Measurements

v,

Ľ

. ..

-

Ci	Curie
eps	cycles per second
D-day	day of detonation
D-1 day	day before detonation
D+1 day	day after detonation
H-hour	hour of detonation
H-1 hour	hour before detonation
H+1 hour	hour after detonation
kt	kilotons (lower case = weight)
KT	kilotons (upper case = yield)
Me	megacycles
MCi	megacuries
mR	milliroentgen
mR/h	milliroentgen/hour
mrem	millirem
R	roentgen
R/h	roentgen/hour
rem	roentgen-equivalent-mammal
μg	micrograms

CHAPTER 1 INTRODUCTION

1.1 PURPOSE OF THIS REPORT

This report is about Department of Defense (DOD) personnel involvement in the atmospheric nuclear weapons test series, Operation PLUMBBOB, which took place at the Nevada Test Site in 1957. This volume deals with why the testing took place, the activities and safety measures, the procedures used to limit or control exposure of personnel to ionizing radiation, the activities that may or may not have resulted in personnel exposure to radiation, and an analysis and summary of the ionizing radiation exposures received by various military units. This report serves to assist test participants and other interested parties in ascertaining, to as much depth as possible, details of individual participation. Additionally, it is an instrument to assist scientific research, the Veterans Administration, and the public as a historical account of the PLUMBBOB series of atmospheric nuclear weapons tests.

1.2 HISTORICAL BACKGROUND

From 1945 to 1962, the United States conducted a number of nuclear weapons series in the continental United States. The sixth series was Operation PLUMBBOB, the first test conducted on 24 April 1957 and the last on 7 October 1957.

Progression of the U.S. nuclear test program had a direct link with United States defense policy, aimed at keeping the United States competitive in the nuclear arena and secure in its place as a world leader. With emergence of the USSR as a nuclear rival in 1949, the U.S. had strong motivation for continuing, and even intensifying, its test program.

Despite this impetus, however, a counter-movement was emerging. It began in 1954, after some of the inhabitants of the Marshall Islands were accidentally exposed to fallout. At that time, Prime Minister Nehru of India proposed a cessation of tests (130).* The call for a "test ban" figured repeatedly 3

4

-

^{*}All sources cited in the text are listed alphabetically by author in the Reference List, appended at the back of this volume. The number given within the citation in the text is the number of the source document in the Reference List.

in disarmament discussions, most importantly, those of the Disarmament Subcommitter of the U.N. Disarmament Commission. The Disarmament Commission was in session from 18 March to 6 September 1957 at the same time that PLUMBBOB was being conducted--May to October 1957. Thus, as the PLUMBBOB series went forward, the international effort was turning toward cessation of future testing.

However, the test ban did not take place in 1957 because of the seemingly irreconcilable differences between the U.S. and the Soviet positions. The Subcommittee's discussions ended in September 1957 with no significant movement from either side. As background for test program decisions, however, it is important to note that 1957 was a year charged with controversy over the future of nuclear testing.

1.3 PURPOSE OF OPERATION PLUMBBOB

On 21 December 1856, after a year of AEC, DOD and FCDA* planning, Lewis Strauss, Chairman of the AEC, requested Presidential approval for Operation PLUMBBOB, then termed PILGRIM (Figure 1-1). The letter requesting approval listed the primary objectives of PLUMBBOB. (299) In view of the scientific and political situation described above, the letter thus indicates how PLUMBBOB might advance the U.S. position. The primary objectives were as follows:

- To proof test a weapon for desired military characteristics before it enters the national stockpile.
- To provide a firm basis for undertaking the extensive engineering and fabrication efforts which must be expended to carry a "breadboard" model to a version satisfactory for stockpile purposes.
- To demonstrate the adequacy, inadequacy, or limitations of current theoretical approaches.
- To explore phenomena which can vitally affect the efficiency and performance of weapons but which are not susceptible to prior theoretical analysis of sufficient cortainty.

 $\mathbf{32}$

^{*}Atomic Energy Commission, Department of Defense, and Federal Civil Defense Administration, respectively.

December 21, 1955 Dear Mr. President A number of nuclear devices for early entry into our defense stockpile, or important to the most rabid advancement of later weapons designs, will require testing in calendar year 1957. Such tests would include: The proof-firing of certail air defense and anti-submarine warneads scheduled for early production Development tests of components and mockups which provide design information for thermonuclear devices, which we plan to test in the Enswetck Proving Snound in 1958. These include:..devices directed b. toward a higher yield-to-weight ratio. c. Expleratory and development tests directed toward achieving more efficient use of active material and warheads of smaller size and weight. A deep underground test designed to explore this manner of testing. This testing technique would guarantee no off-site fallout and would furnish information of importance to several new possible applications. d. of atomic weapons. In addition, the Department of Defense and the Federal Civil Defense in auvision, the Department of Detense and the Federal LIVELDEENSE Administration have indicated a need to secure from any test series in 1957 certain effects data important to the protection of our people and military forces. A portion of this data can be secured from diagnostic shots. However, two special shots designed specifically to secure such effects information may be required, one of which would be a Department of Defense test involving an air-burst of the nuclear warhead in the new USAF air-to-air rocket following its launching from an interceptor aircraft. Finally, it will be necessary during the year to conduct certain safety tests--tests wherein the high explosive is detonated in an asymmetrical manner to prove that no nuclear reaction will occur if the weapon, while safed, is subjected to fire or accident, and to determine the extent of local contamination which might result from the spread of nuclear material from weapons involved in fire accident. Approximately 25 nuclear shots, together with five or more safety tests, may be required during the year. The first nuclear device would be detonated on or about May 1, 1957, and it is estimated that all nuclear shots would be fired in a period of the order of five months. The safety tests, from which no nuclear reaction is expected, would be fired on an "as needed" basis throughout the year. The operation would be designated PILGPIN. So as to avoid hazard to participants or the public, shots will be limited in yield, will be fired only order favorable weather conditions and will be implaced so as to minimize local follout. Larger shots of the series will be detonated generally at higher altitudes than those for past shots of comparable yield. The expected local fallout from such shots should be employed extendibuted by the should be the shots should be reduced materially thereby. fired. It is not possible at the present moment to specify exactly what shots are to be fired. This information is now being developed by the laboratories which are studying intensively the detailed results from PEDMIMS and laying their plans for PLUGRIM. It is our intention, however, to finalize a schedule as early as cossible and immediately thereafter to request your approval for the expenditure of the necessary special nuclear material. In the meantime, it is necessary that major preparations proceed. These include the mobilizing of forces at the proving ground and the induguration of necessary construction. Importantly, too, it should involve the informing of the public in the area and others possibly affected, such as the photographic industry, of the . m. mind of our series. We request your approval, therefore, for the conduct of the tests on the scale and in a manner as we have described above. As soon as practical after receipt of your approval, it is our intent to issue a brief public announcement as to our plan for the conduct of tests at the Neveda Test Site during calendar year 1957. Respectfully yours. Charleman The President The white House I approve the conduct of Operation PILGREM on the scale and in the manner out! red above, and authorize the issuance of a suitable public announcement of plans for lests at the Yevada Test fite during calendar year 1957. Dwight D. Eisenhowen - Dec 13 1956

<u>ت</u>ي،

2 1

法公司 计数小方式数

-

このうみったいのか

1

2

×.,

1

Figure 1-1. LETTER TO PRESIDENT EISENHOWER FROM CHAIRMAN OF AEC, WITH PRESIDENTIAL APPROVAL FOR PLUMBBOB. Operation PLUMBBOB was to be an integral part of the continuing national program for developing the means to conduct nuclear warfare in defense of the nation. Largely a joint AEC/DOD operation, the program had objectives which ranged beyond those listed in the letter. The AEC needed to test a number of nuclear devices scheduled for early production for the defense stockpile or those important to the design of improved weapons. One test (RAINIER) was conducted underground to contain the radioactive material resulting from the detonation; in this way, detonation of the device--and the instrumentation involved with it--would be freed from the constraints of weather. (Weather caused a number of delays in shots conducted above ground due to concern over the extent of fallout.)

One special program should be noted here: the AEC's safety tests, which arose from the military's need to handle large numbers of nuclear weapons in the field. These tests were planned to ensure that no nuclear reaction will occur if the high explosive components in a weapon are accidentally detonated, as in a fire or accident. Another part of the program was to determine what contamination might result from the spread of nuclear materials from such an accident.

DOD used the test series to continue its study of military weapons effects and its training of personnel in nuclear operations. The DOD also planned a military weapons effects program involving blast and shock measurements, protection of underground structures such as missile launchers, nuclear radiation effects, and tests of service equipment. In addition, the various military services participated in Exercise Desert Rock to develop operational doctrine for use on a nuclear battlefield, provide training in essential physical protective measures, observe psychological effects of atomic explosions on individuals, and to indoctrinate participating troops and troop observers in the effects of an atomic explosion on equipment, material, and emplacements.

In addition to the AEC and DOD programs, the FCDA (Federal Civil Defense Administration) participated in PLUMBBOB as part of its mission to protect the civilian population in the event of nuclear warfare. This program included tests of civilian shelters, studies of fallout, biological effects of blast, and other related studies.

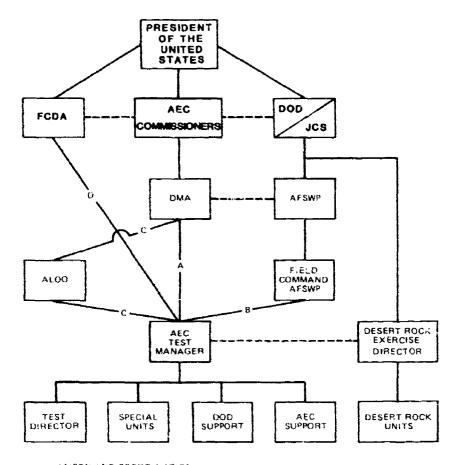
1.4 AUTHORITY

On December 28. 1956, President Eisenhower approved Operation FLUMBBOB (See Figure 1-1). Subsequently, agreements had to be formalized on the following issues:

- Use of the Nellis Bombing and Gunnery Range
- Authorization for the expenditure of nuclear materials
- Designation of the Test Manager.

AEC Staff Paper 944/8, dated February 8, 1957, cited a memo of agreement between the AEC and DOD (139). This February 1953 memo authorized use of the Nellis Bombing and Gunnery Range, one of the largest tactical fighter training areas in the world (some 7.5 million acres). On February 23, 1957, the President authorized expenditure of the special nuclear materials necessary to conduct the test series. This step was essential in order for the testing to proceed. The Test Manager for Operation PLUMEBOB was designated in a March 13, 1957 letter directive from the Albuquerque Operations Office (ALOO) (202). This letter was generated by the AEC staff paper cited above.

To control and guide the actual conduct of the joint operation, the AEC and DOD had the organizational relationship shown in Figure 1-2. As this figure and its explanatory notes show, the Division of Military Application (DMA) and the Arm d Forces Special Weapons Project (AFSWP) were the executive agents for the AEC and DOD, respectively, which established the Nevada Test Site (NTS) as a joint AEC/DOD operation. The AEC General Manager directed ALOO to appoint a Test Manager and instruct him to conduct the operation. Overall directions to the Test Manager came from the AEC/DMA through ALOO. In similar fashion, the Chief of AFSWP instructed the Commander, Field Command, AFSWP, to carry out the DOD mission and appointed the Deputy Chief of Staff, Weapons Effects Tests, AFSWP, to execute the Field Command functions at the NTO. Chapter 2 will explain both taskings in detail.



1

ł.

2

÷.

2

.

. ŧ

----LIAISON AND COORDINATION A GENERAL CONDUCT AND EXECUTION OF THE ATOMIC TESTS

6 EXECUTION OF DOD PROGRAMS

0 AEC ADMINISTRATIVE AND CONTRACTUAL CONTROL D. EXECUTION OF FC DA PROGRAMS

NOTE THE DESERT ROCK EXERCISE DIRECTOR, WHO WAS PESPONSIBLE FOR ALL ACTIVITIES AT CAMP DESERT. ROCK, WAS NOT RESPONSIBLE TO THE TEST MANAGER. INSTEAD, HE WAS RESPONSIBLE TO DOD. HIS CONNEC-TION WITH THE TEST MANAGER WAS ONE OF LIAISON AND COORDINATION IN ORDER TO ENSURE THAT DESERT ROCK ACTIVITIES DID NOT INTERFERE WITH THE EXECUTION OF THE NUCLEAR EVENT

Figure 1-2. ORGANIZATIONAL CHART, OPERATION PLUMBBOB.

1.5 SETTING

Nevada was chosen as the site for nuclear weapons testing because it was one of the least populated, largest, and most arid regions within the continental United States. The Nevada Test Site* was located on tableland 4-5,000 feet above sea level. It contained mountain ranges extending several thousand feet above the plateau as well as dry alkalai flats. Vegetation consisted mainly of sagebrush and other small shrubs. The climate was desertlike and inhospitable: hot during the day and cold at night with generally clear skies and slight rainfall or snow.

The site itself (Figures 1-3 and 1-4), if distinguished from the larger military reservation later known as the Nellis Air Force Range and Nuclear Testing Site, is a rectangular area toward the center of southern Nevada. Its southeast extremity is about 65 miles* northwest of Las Vegas (Figure 1-5). This map shows two settlements at the site: Mercury and Desert Rock, which housed the NTO and EDR personnel, respectively. The peak population at Camp Mercury (in Area 23) during PLUMBBOB was 3,500. The living area is a permanent installation, registered with the U.S. Post Office as Mercury, Nevada. It was built by the Atomic Energy Commission after Operation RANGER in 1951, the first use of the Nevada Test Site. By 1957 sixteen dormitories, including two for women, and many other buildings had been added.

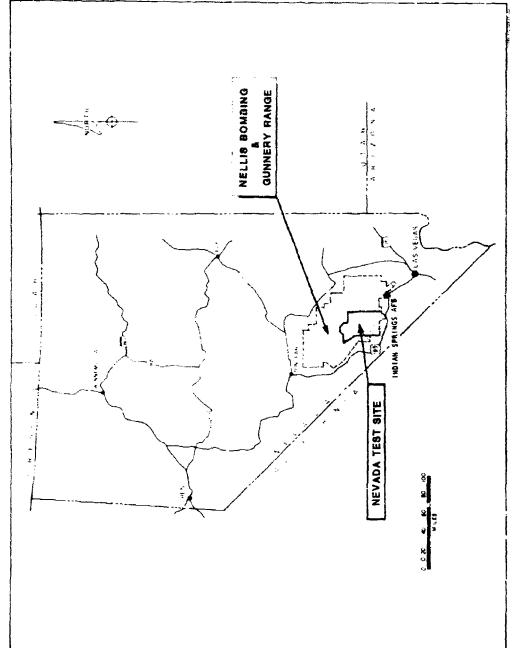
の大学家のないないないないないないないできます。 ひょうしょう しょうしょう しょうしょう

ĉ,

A few niles to the southwest was Camp Desert Rock, a temporary base of the U.S. Sixth Army out of Camp Irwin, California. Desert Rock was established to accommodate troops during tests. The peak population of the camp during PLUMBBOB was almost 5,000.

Weapons tests were staged considerably to the north of these living areas. As listed in Table 1-1, there were 24 nuclear tests and six safety experiments. The black triangles and circles on Figure 1-5 represent ground zero (GZ)

^{*}Until 1955 the Nevada Test Site (NTS) was called the Nevada Proving Ground. It covered about 900 square miles of the Nellis Bombing and Gunnery Range and was located in Nye County, northwest of Las Vegas. The site was operated by the Atomic Energy Commission for the specific purpose of testing nuclear weapons. The nuclear weapons test functions of the AEC have been incorporated into the Department of Energy.



55

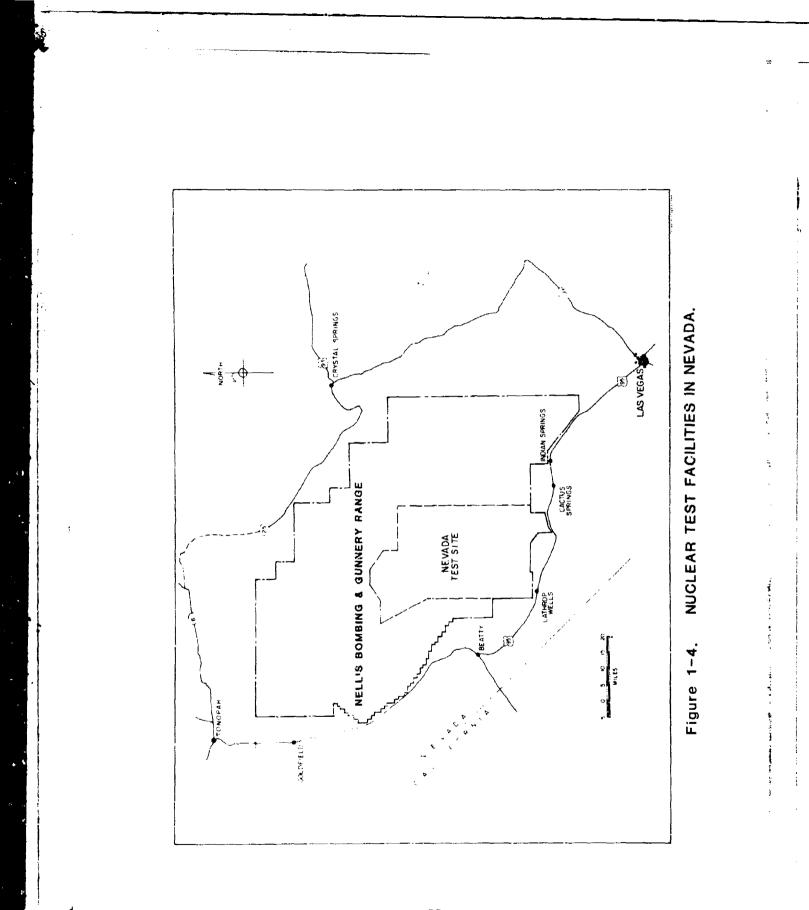
ź

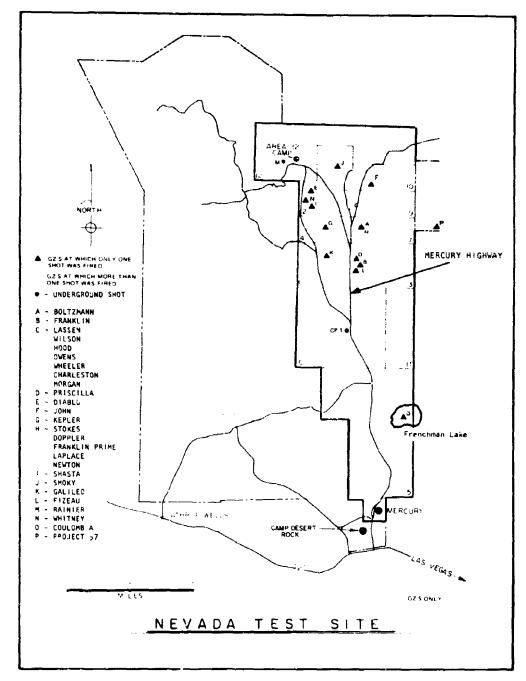
Figure 1-3. STATE OF NEVADA, SHOWING NUCLEAR TESTING AREA.

-. .

• • • • •

ł





NOTE: THE ROUNDARY BETWEEN AREAS 1 & 3 AND AREAS 4 & 7 IS MERCURY HIGHWAY, THE NORTH-SOUTH ROAD SHOWN TRAVERSING THOSE AREAS. THE BOUNDARY BETWEEN AREA 2 AND AREA 9 LIES ALONG THE CENTER OF THE THREE ROADS SHOWN,



at a the way the ~*·; いったが、2013年間になっていたいで、1915年の時間の時間の時間では、1915年の1915年で、1915年の1915年の1915年の日本の日本の時間の時間の時間の時間の時間の時間の時間の時間の時間の

3

.

		-							
Shot	Sponsor	Planned Date	Actuai Date	Local Time	NTS Location	GZ Position (Nevada State Grid)	Туре	Height of Burst (ft)	Actual Yield
PROJECT 57	AEC	April 24	April 24	0627 PST	Area 13		Surface	0	0
BOLTZMANN	LASL	May 15	May 28	0455 PDT	Area 7c	N - 854,123.9 E - 687,540.2	Tower	500	12K T
FRANKLIN	LASL	May 24	June 2	0455 PDT	Arsa 3 (T-3)	N - 837,026 E - 6888,416	Tower	300	140 tons
LASSEN	UCRL	June 3	June 5	0445 PDT	Area B9a (B-9a)	N - 868,633 E - 682,418	Balloon	500	0.5 tons
WILSON	UCRL	June 10	June 18	0455 PDT	Area 89a	N - 868,633 E - 682,418	Balloon	500	10KT
PRISCILLA	LASL/DUD	June 23	June 24	0630 PDT	Area F	N - 7 46,25 0 E - 715,000	Balicon	700	37KT
COULOMB A Safety Experiment	LASL	July 1	July 1	1030 PDT	Area 3 (S-3h)		Surface	O	0
ноор	UCRL	July 3	July 5	0440 PDT	Area 9 (B-9a)	N - 868,633 E - 682,418	Balloon	1500	74KT
DIABLO	UCAL	June 26	July 15	6430 PDT	Area 2 (T-2b)	N - 874,146 E - 662,634	Tawer	500	17KT
JOHN	DOD	July 19	July 19	0700 PDT	Area 10	N - 877,939 E - 678,838	Air to Air Missile	18,500	< 2K⊤
KEPLER	LASL	July 18	July 24	0450 PDT	Area 4	N - 854,234 E - 664,464	Tower	500	10KT
OWENS	UCRL	July 17	July 25	0630 PDT	Area 9 (B-3a)	N - 868,633 E - 682,418	Balloon	500	9.7KT
PASCAL A Sately Experiment	LASL	July 26	Juty 26	0100 PDT	Area 3	N - 838,429 E - 684,790	Shaft	- 500	slight
STOKES	LASL	July 30	Aug 7	0525 PDT	Area 7 (B-7b)	N - 851,125 E - 687,533	Balloon	1500	19KT
SATURN Satety Eluerment	UCRL	Aug 9	Aug 9	1800 PDT	Area U12c		Turinel	- 100	0

Table 1-1. SUMMARY OF OPERATION PLUMBBOB EVENTS (1957)*

٦

بالمريد بسيه

*Four safety experiments (PASCAL C, COULOMB C, VENUS, and URANUS) were conducted at NTS for Project 58 between the end. of PLUMRBOB testing in October 1957 and the start of HARDTACK II in September 1958.

Shot	Sponsor	Planned Date	Actual Date	Local Time	NTS Location	GZ Position (Nevada State Grid)	Түре	Height of Burst (ft)	Actual Yield
SHASTA	ŲCRL	July 30	Aug 18	0500 PDT	Area 2 (2a)	N - 866,030 E - 663,322	Tower	500	17KT
DOPPLER	LASL	Aug 19	Aug 23	0530 PDT	Area 7 (B-7b)	N - 851,125 E - 687,533	Balloon	1500	11KT
PASCAL B Safety Experiment	LASL	Aug 27	Aug 27	1535 PDT	Area 3 (U-3d)	N 837,440 E 684,640	Shaft	- 500	0.3KT
FRANKLIN PRIME	LASL	Aug 14	Aug 30	0540 PUT	Area 7 (B-7b)	N - 851,125 E - 687,533	Balloon	750	4.7KT
SMOKY	UCRL	Aug 28	Aug 31	0530 PDT	Area 8 (T-2c)	N - 887,690 E - 674,450	Tower	700	44 KT
GALILEO	LASL	Sept 2	Sept 2	0540 PDT	Area 1 (T-1)	N - 838,790 E - 644,589	Tower	500	11KT
WHEELER	UCRL	Sept 6	Sept 6	0545 PDT	Area 9 (B-9a)	N - 968,633 E - 682,418	Balloon	500	197 tons
COULOMB B Safety Experiment	LASL	Sept 6	Sept 6	1305 PDT	Area 3a (S⋅3g)	N - 835,204 E · 686,639	Surface	0	300 tons
LAPLACE	LASL	Sept 8	Sept 8	0600 PDT	Area 7 (B-7b)	N - 851,125 £ 687,533	Balloon	750	ікт
FIZEAU	LASL	Sept 11	Sept 14	0945 PDT	Area 3 (T-3b)	N 831,773 E 685,427	Tower	500	11KT
NEWTON	LASL	Sept 16	Sept 16	0550 PDT	Area 7 (8-7a)	N - 851,125 E - 687,540	Balloon	1500	12KT
RAINIER	UCPL	Sept 19	Sept 19	1000 PDT	Area 12 (U-12b)	N - 890,571 E - 635,003	Tunnel	·· 880	1.7KT
WHITNEY	UCRL	Sept 11	Sept 23	0530 PDT	Area 2 (T-2)	N - 969,283 E 660,103	Tower	500	19KT
CHARLESTON	UCRL	Sept 23	Sept 28	0600 PDT	Area 9 (B-9a)	N - 968,634 E - 682,418	Balloon	1500	12KT
MORGAN	UCRL	Oct 3	Oct 7	0500 PST	Area 9 (B-9a)	N 968,634 E 682,418	Balloon	500	8K.T

;

Table 1-1. SUMMARY OF OPERATION PLUMBBOB EVENTS (1957) (Continued)

locations used during Operation PLUMBBOB. All were in the northern operational areas except for shot PRISCILLA on Frenchman Flat in Area 5. The single shot in Area 12 was RAINIER, an underground test. Safety tests are reported in a separate volume.

^{*}No single, standardized set of linear dimensions is used in this report. While altitudes are generally given in feet, other distances may be in yards, meters, or variations of either. This is because the test data is taken from original sources and used exactly as researched. For those who desire different measures, the following are conversion factors:

1 foot = 0.3048 meters	1 meter = 3.2808 feet
1 yard = 0.9144 meters	1 meter = 1.0936 yards
1 mile = 1.609 kilometers	1 kilometer = 0.621 miles

CHAPTER 2 RESPONSIBILITIES OF ADMINISTRATIVE ORGANIZATIONS

The Atomic Energy Commission and the Department of Defense shared responsibility for planning and implementing the U.S. atmospheric nuclear weapons test program. The AEC was responsible for exploring and developing new areas of nuclear weapons technology, while the DOD was subsequently to incorporate the weapons into the U.S. military defense program.

The Nevada Test Organization under AEC, and Exercise Desert Rock VII and VIII under POD, were both organized to manage the many activities associated with some 30 nuclear tests of Operation PLUMBBOB. In addition to those personnel from the DOD, participants included employees of other Federal agencies, research laboratories, and private firms under contract to the Government. Department of Defense personnel participated in most of the activities conducted during this test series. Chapter 6 of this report lists the chief organized military units participating in the Nevada Test Organization and Desert Rock exercises during Operation PLUMBBOB. However, appreciable numbers of military personnel came as individuals or in small groups from a cross-section of U.S. military installations and organizations. Overall, about twenty thousand Department of Defense personnel participated in Operation PLUMBBOB.

2.1 INTRODUCTION

The three main participating agencies in PLUMBBOB were the AEC, Federal Civil Defense Administration (FCDA), and the DOD, which was represented primarily by the Armed Forces Special Weapons Project (AFSWP). Table 2-1 summarizes the scientific programs conducted by these agencies at PLUMBBOB. Their responsibilities were:

- AEC had direct authority to conduct nuclear development tests and provided the staff for detonating all the shots.
- The FCDA measured weapons effects important to the safety of civilians in the United States during nuclear war.
- DOD, in cooperation with the AEC, measured weapons effects of military importance and conducted military training maneuvers.

SPONSORING AGENCY	PROGRAM NUMBER	PERFORMING Agency	PURPOSE	
AEC	10-19	Los Alamos Scientific Lab	Weapons Development	
	21-26	Univ. of Cal. Radiation Lab.	Weapons Development	
	41 & 64	Sandia Corporation	Weapons Development	
	71-74	Project 57 (Sandia)	Weapons Development (Safety)	
D OD	1-9	Field Command Weapons Test Group (FCWT), AFSWP †	Weapons Effects	
	50	U.S. Army	Weapons Effects; Training; Opera- tions; and Observations	
	51	U.S. Navy	Weapons Effects; Training; Opera- tions; and Observations	
	52	U.S. Marine Corps	Weapons Effects; Training; Opera- tions; and Observations	
	53	U.S. Air Force	Weapons Effects; Training; Opera- tions; and Observations	
FCDA	30-39	Civil Effects Test Group (CETG)†	Weapons Effects relative to Civil Defense	
	1			

Table 2-1. SUMMARY OF SCIENTIFIC PROGRAMS AT PLUMBBOB.*

*For details see Appendix A. *The U.S. Air Force was also involved in Projects 4.1, 39.5, and 39.6.

Although AFSWP represented a major Department of Defense effort during Operation PLUMBBOB, two other DOD agencies were prominent at PLUMBBOB: the Air Force Special Weapons Center (AFSWC) and Exercise Desert Rock (EDR). Their participation is summarized as follows:

- AFSWC provided all air support for both AEC and DOD projects at the tests. In addition, AFSWC flew cloud tracking and sampling missions, security sweeps, and aerial surveys. AFSWC also provided courier and sample return service, as well as conducting air operational training projects.
- Camp Desert Rock, under the command of the Commanding General, U.S. Sixth Army, provided the support troop and garrison quarters for units participating in the Desert Rock Exercises. These exercises consisted of military troop maneuvers, technical service projects, training, and indoctrination programs; such DOD activities were performed in conjunction with the nuclear tests

Consistent with the operational directive from the AEC, the Test Manager set up the Nevada Test Organization (NTO) at Camp Mercury as a "mutually satisfactory joint organization" in collaboration with the DOD as represented by AFSWP (Figure 2-1 and see Figure 1-2). The NTO contained elements from the AEC laboratories, from DOD laboratories, the Services, and DOD agencies, and from FCDA representatives. Nearby at Camp Desert Rock, the U.S. Army set up Exercise Desert Rock VII and VIII. This was a program of troop participation and observers in Operation PLUMBBOB. Participation of this operating group in NTO activities at the test site, which was coordinated through the NTO Test Manager's Deputy for Military Matters, was to be conducted during many of the weapons tests, but on a non-interference basis. Except for this coordination, the two operating groups, NTO and EDR (Exercise Desert Rock), were essentially independent of each other. In the following sections, the AEC and DOD components of the Nevada Fest Organization will be described together. The organization of Exercise Desert Rock, because it functioned so separately, is discussed thereafter.

Operational Directive

ŧ,

1.9 The Nanager, ALOC, by mamorandum dated March 13, 1957, subject "Directive for Dagration Plumbood", designated the Assistant Manager for Test Operations, Albuquerque Generations, as Test Manager for Oberation Plumbbob, with further direction as follows.

Under authority delegated to me by the Director of Hilitary Application, in a letter dated March 1, 1957, you are hereby designated as Test Render for Queration Plumbboo.

As Test Manager you are directed to:

a. Execute Operation Plumbbob in accordance with the general plan approved by the Commission, and including the detonation of Sevices incorporated in the detailed shot schedule contained in AEC 944/8. Deviation from this chedule involving the addition of shots, or the modification if shots which would increase the probability of local failout, must be approved by the Commission.

b. Submit to the Commission for approval the Operation Plan for Planboob.

c. Assume over-all responsibility personally for the conduct of Operation Plumbbon, in a mammer similar to that some for Operation Teapot.

d. Report to the Chief, Armed Forces Special weapons Project, for the conduct of the programs sponsored by the Department of Defense.

 Coordinate with the Commander, Finit Command, Anned Forces Special weapons Project, for the conduct of the program: sponsored by the Department of Defense.

4. Execute the Department of Defense sponsored programs.

g. Provide maximum assistance to the Department of Defense in Carrying out their programs.

 Coordinate the Federal Civil Defense Againistration programs and ender such technical and sther assistance is may be recylined by that agency to efficiently execute its programs in Plumbooc.

Prepare in conjunction with the Commander, Fraid Command, Armed Forces Some all melions Project, the details of a mutually satisfactory joint organization for Timobob and subwithes to the Director, Division of the hitary Application and the Chief, Armed Forcet Special weapons Project for final according

j. Control the issuance of public information or numbers of the Joint Test Grgenization with resect to the tests in compliance with the information Plan to be approved by the Comprision for Diabobel. Relevie of public information regarding Operation Desert Rock and Wintery Training and Diserver Programs with the information desert Rock and Wintery Training and Diserver by the Comprision.

ku Compute Operation Plumbbob in accordance with.

- The approved Commational Safety Criteria and shot schedule as contained in AEI 94476, and
- (2 A Radiulogical Safety Criteria of 3.9 meetigens for the series for exposures of populations around the Revaca Test Site to gamma radiation from failout, and
- (3) A Radiological Safety Uniteria of 3 meetgems within any consecutive 13 weeks and 5 meetgems within a period of one year, for exposures of densonnel on-site at VTS to whole body pamma radiation.

1. Utilize the instructions contained in the AEC Remohlet "Radiological Safety Criteria and Protectures for Protecting the Public During measons "estima at the Nerada Test Site", dated Febhuary 1955, which is current's undergoing among revision, in developing operational measures to be taken to inprect the public or fallout areas.

r. Institute an expanded off-site monitoring program as directed in www.nandum.trus.the.Director. DRA, to Manager, ALDO, dated December 25, 1956.

n. Assume responsibility for supervising the inclementation of the Test Manager s operations safety directives. with response to supervision the fast Manager naw delogie to the appropriate Department of Defense representatives reporting for inclementating his generated is are given within the Neveral fest Site insofer as D2 Operation and Fraining Program Dersonnel and Gaser Book Personnel are condented. Responsibility for safety of troops, those to be the operation of Defense sponsibility for safety of troops, those by the Department of Defense sponsibility for safety of troops, those by the Department of Defense sponsored personnel within the assaid by the Department of Defense in any of the above programs appear to the first Manager to generic unduly particularity personal with his comments Manager will forward the appropriate events plan er program with his comments. to the Division of Military Application for such action as is deamed necessary and advise the appropriate Department of Defense representative of such action.

o. Execute tests pertaining to the Atomic Energy Commission's measons development program within cost calling approved for the measons program. All measons offects projects of the Department of Defense and all Federal Civil Defense Administration projects will be funded by those agencies.

 Obtain military support necessary to the conduct of Plumbbob through, or from, the Commander, Field Command, AFSMP.

q. Annange a mutually satisfactory agreement with the Commander, Field Command, AFSM, for briefing of the official observers. The Diserver Program is presently under consideration, and it is entricipated that it will be similar to the Operation Teadot Observer Program.)

r. Provide such assistance as may be required to nate available facilities and equipment for the establishment of the Dfrice of lest information and to accomposate the on-site news media representatives won may be suthorized by the Commission in their action on the Information Plan stiff paper. The Dfrice of Test Information will be neaded by an Atomic Energy Commission representative designated by the Test Nanager.

S. Inform the Director, Division of Military Application, by an initial report smortly after each scheduler detomation of a test device stating the device has or has not been detomated on containing any additional information available. This report should be made within 30 minutes of short time if practicable. Consent a Scheduler Catcoller Division of Military Application by 1800 EST on shot day. This report should contain information provide the device stating the destrone stating any unsuel circuits for each other information if available, and such other information as would be used within a swoll be useful to the containing any unsuel circuits and the should contain information if available, and such other information as would be useful to the Commission. Such a third report about 5 hours after the Shot containing the best yield information available, radioactive failout and off-site resciton to ine shot.

L. Designate March 15, 195", as the effective date for the commencement of the operational period for Operation Plueboob.

u. Designate a classification officer and establish procedures to insure that all classification of information commected with the test will be in accordance with appropriate official Classification Guides;

*. Provide mecessary support for a representative of the Division of atomy Application and a representative of the Division of Biology & Medicine at the VS throughout the operation. Make arrangements to keep the DMM representative connently informed on all off-site and on-site radiological information.

w. Take every precaution, including postponement of any shot as necessary, to reduce to the minimum the hazards to the public.

Commencing March 15, 1957, the Test Manager for Operation Plumbbob w17 remort simecity to the Director of the Division of Military Application for all matters marchaining to the Operation. The Long-range assects of the administrative and fiscal functions pertaining to the Remada Test Site w17 be retained by the Manager, Albusymenus Operations Siffice.

Figure 2-1. TEST MANAGER'S FUNCTIONS AND DUTIES.(260)

2.2 AEC AND DOD COMPONENTS IN THE NEVADA TEST ORGANIZATION

The Test Manager appointed by the Albuquerque Operations Office of the Atomic Energy Commission was responsible for the overall direction of the PLUMBBOB series. Because of their importance, his duties are listed in detail in Figure 2-1. In summary, his major taskings included planning for and execution of the test shots and associated test programs, supervision of support efforts such as radiological safety and communications, handling of public affairs (including briefing of official observers and press releases).

The NTO contained elements from both the AEC and the DOD. Thus, AEC and DOD personnel conbined to constitute the NTO's planning and advisory panels, several staff and operations groups, and large functional components. Approximately a thousand Department of Defense personnel were integrated into the NTO. The relationship between the various components of the NTO are illustrated in the organization chart of Figure 2-2. Because Desert Rock functioned separately from the NTO and its interactions were restricted to those not interfering with the tests, it is not shown on Figure 2-2 nor is it discussed in this section. It must be stressed, however, that Exercise Desert Rock was a DOD organization and was responsible to DOD authority.

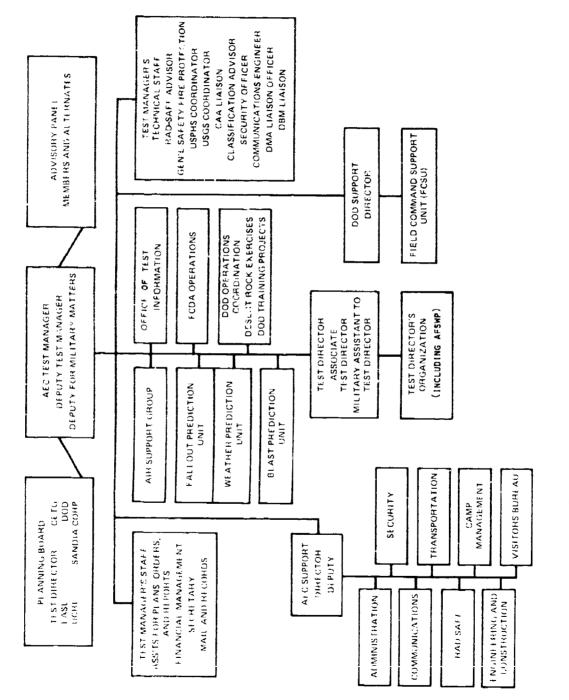
To fulfill his wide range of responsibilities, the Test Manager had a variety of staff support.

The second se

. بر اور

J. 7.

- The Planning Board consisted of the Test Director, who was a scientist, and representatives from the primary organizations involved these testing programs: Los Alamos Scientific Laboratory, University of California Radiation Laboratory, Civil Effects Test Group, DOD, and the Sandia Corporation. The purpose of the board was to consider proposed nuclear tests, firing schedules, and the assignment of firing areas to the participants.
- The Advisory Panel, comprised of individuals with extensive weapons test experience, advised the Test Manager, especially with regard to the issues of safety and ramifications of executing or delaying scheduled detonations. The panel evaluated forecasts presented by the representatives of the Blast, Fallout, and Weather Pre-



i

İ

4

Figure 2-2. TEST MANAGER'S ORGANIZATION.

1

.

or on a the distribution of the state of the second

1

1 . .

:

.

\$

diction units. The panel also ascertained the readiness of participating scientific, technical, and support personnel for a specific detonation.

- The Test Manager's administrative staff included assistants who worked on the development of plans, orders, and reports. This staff also had financial management and secretarial functions, as well as control of mail and records.
- The Test Manager's technical staff consisted of a number of individuals with special qualicoordination. fications who had advisory, liaison, responsibilities in functional and relation to the Test Manager. Included on the staff were individuals with responsibilities in the areas of Rad-safe advice, general safety and fire protection, United States Public Health Service coordination, United States Geodetic Survey coordination. Civil Aeronautics Administration liaison, classification, security, communications, and representatives of the AEC's Division of Military Applications and Division of Biology and Medicine.

Several special operational units were included in the NTO: air support, three prediction units, the Office of Test Information, FCDA Operations, and DOD Operations Coordination.

> The Air Support Group in the NTO was part of the 4950th Test Group (Nuclear) of AFSWC, Kirtland AFB. It was augmented by personnel and aircraft from several commands in the Air Force. This group served as the focal point for all air activity at PLUMBBOB. Its functions for the NTO were to collect cloud samples for later analysis following nuclear detonations, track radioactive clouds as they drifted with the wind, provide air shuttle service, and maintain air security. In addition, the Air Support group assisted the Test Director in Rad-safe surveys, aerial probe surveys, rapid return of radioactive samples to distant laboratories, photography, and other special airborne missions. The 4935th Air Base Squadron and Test Aircraft Unit were based at Indian Springs (the principal forward base about 23 miles east southeast from Camp Mercury). The Test Aircraft Unit included the 4926th Sampling Squadron plus elements from Wright Air Development Center, Naval Air Special

Weapons Facility, a cloud tracker unit, Air National Guard elements, and the tactical helicopter element which supported troop maneuvers.

- The three Prediction Units (for fallout, weather, and blast) provided technical support to the Test Manager and his Advisory Panel. These prediction units developed detailed, current information on possible effects of the shot up to the last minutes before shot time. This information allowed the Test Manager and the Advisory Panel to assess possible onsite and offsite hazards before each shot.
- The Office of Test Information conducted a program of public information for the tests by reporting on the activities at PLUMBBOB and inviting observers from the press.
- The Federal Civil Defense Administration Operations Unit oversaw execution of the Civil Effects Test Group test programs, assisted the public information program, and conducted an extensive observer program.
- The DOD Operations Coordination Group maintained official liaison between DOD personnel and the Test Manager in order to ensure that all DOD training and observer programs, including those of the Desert Rock Organization (described in Chapter 4) could be fitted into the overall program of the operation without interfering with the technical tests. It coordinated the operational training programs, military observers, and other DOD onsite activities with AEC's Test Manager.

One major administrative entity was the AEC Support Group. This provided radiological safety (Rad-safe) services at the Nevada Test Site through a contractor and was responsible for such functions as communications, engineering and construction, security, transportation, management of Camp Mercury, and control of the Visitors' Bureau. Its head, the AEC Support Director, also had the responsibility for providing Rad-safe support and for ensuring radiological safety off the Nevada Test Site. Since it coordinated contractor support, the group had its own administrative section. Additionally, the DOD Support Director had control of the Field Command Support Unit, whose mission was to provide administrative, logistical, and general support to the Field Command Weapons Test personnel who conducted the Armed Forces Special Weapons Project programs. The Test Director handled day-to-day operations. He was head of the organization which actually fired the shots and executed the programs and tests associated with the shots. His organization is illustrated in Figure 2-3. Six test groups were included within the organization. The DOD sponsored the Field Command Weapons Test Group. The AEC sponsored the LASL, UCRL, Sandia Corporation and Project 57 programs. The FCDA sponsored the CETG programs. The Staff Coordinator, Administrative Services, Planning and Air Operations, Construction, Radiological Safety, Safety, and Classification (i.e., security) groups had functions mirrored by their designations. Because of its importance to the NTPR program, the Rad-safe group, including its organizational relationships, is described and amplified scparately in Chapter 3.

The three technical support groups in the Test Director's organization were:

- The Assembly and Arming Group directly responsible for the arming of the nuclear device, and (in event of delay or misfire) the disarming of the device. Operations began with pre-dry run tests with each step highly standardized up to the final arming.
- A contract group from the Edgerton, Germeshausen, and Grier, Inc. (EG&G) Support Group provided precise timing and firing signals to the experimenters.
- The Sandia Support Group provided the balloons and facilities for the balloon shots and other technical support functions. The Sandia Corporation was responsible for suspending nuclear test devices from balloons for 13 cf the PLUMBBOB tests. Balloons were used instead of towers for some tests where air bursts at a particular height of burst were desired without the perturbation of outputs associated with the use of the steel tower. This organization also conducted fireball and nuclear environmental studies.

The Atomic Energy Commission programs were executed by the two AEC design laboratories (LASL and UCRL) and by Sandia Corporation (an AEC laboratory concerned principally with development of the firing signal components for nuclear devices). During the PLUMBBOB series, 16 of the devices detonated (including safety shots) were of LASL design, while 13 were the product of UCRL. A

AEC TEST MANAGER Т TEST DIRECTOR ASSOCIATE TEST DIRECTOR MILITARY ASSISTANT TO THE TEST DIRECTOR TEST GROUPS STAFF SUPPORT FCWT (AFSWP) STAFF COORDINATOR TEST GROUP DIRECTOR (INCLUDED AFSWC) LASL ADMINISTRATIVE SERVICES TEST GROUP DIRECTOR PLANNING UCAL AIR OPERATIONS TEST GROUP DIRECTOR CETG CONSTRUCTION TEST GROUP DIRECTOR SANDIA RAD SAFE TEST GROUP DIRECTOR 57 SAFETY TEST GROUP DIRECTOR CLASSIFICATION TECHNICAL SUPPORT ASSEMBLY & ARMING EG & G SUPPORT SANDIA SUPPORT

,

6

5- 1

ł

3

化二甲基乙酮 化合物 化合物 化合金 医

!



Sandia-led task group conducted one plutonium-scattering test using part of a LASL-designed warhead. Disarming procedures were necessary for shots CHARLESTON and WHITNEY. Each design laboratory was responsible for diagnostic projects within the programs described in Chapter 5. These included the necessary hydrodynamics. radiochemistry, and measurements of the temperature, electromagnetic spectrum, neutron and gamma spectrum, and thermal spectrum necessary to quantify the nuclear reaction of each device. It must be stressed that the primary purpose of the PLUMBBOB tests was to conduct scientific and diagnostic tests which would evaluate and subsequently improve this nation's nuclear arsenal.

Federal Civil Defense Administration studies were conducted by the Civil Effects Test group (CETG), also a part of the Test Director's organization. CETG projects involving DOD participation included fallout studies; biomedical aspects of gamma and neutron radiation; blast effects on structures; biomedical effects of blast; radiological contamination, decontamination and training; and instrumentation and support services.

Finally, the Armed Forces Special Weapons Project was responsible for execution of technical projects through the Field Command Weapons Test group. This was the primary DOD involvement at PLUMBBOB and some 45 AFSWP- sponsored projects were pursued during the various PLUMBBOB tests (see Chapter 5). AFSWP was supported by the Field Command Support Unit (FCSU); this provided general and technical support to the AFSWP activities and participating personnel during Operation PLUMBBOB. Specific FCSU support functions included communications, transportation, maintenance, supply and procurement, housing, and commercial transportation.

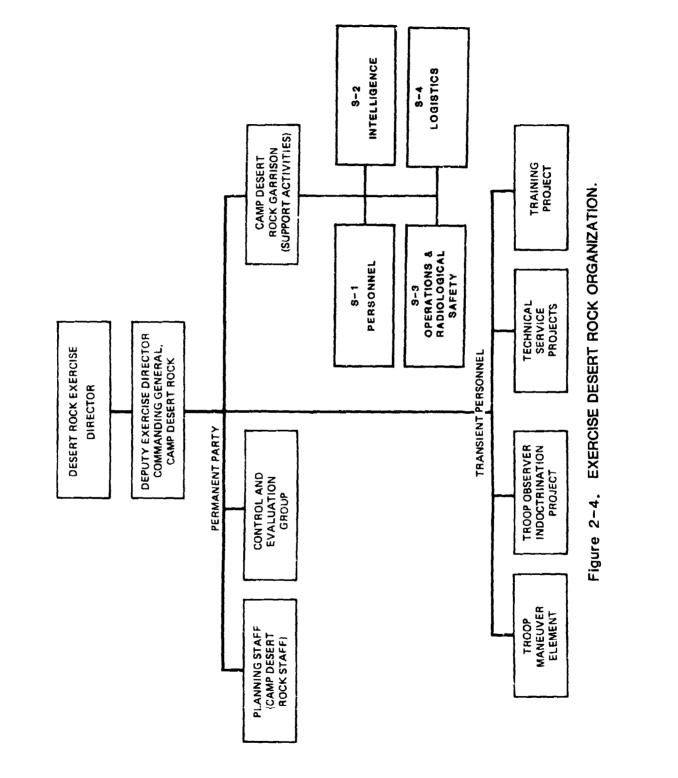
2.3 DESERT ROCK ORGANIZATION

The Exercise Desert Rock troops--some six thousand in all--were present at Operation PLUMBBOB, through the invitation of the AEC. Desert Rock activities were always contingent upon prior approval by the Test Manager. The Test Manager had final control over the planning and scheduling of nuclear events at Operation PLUMBBOB. This included review and approval authority over all associated program activities at the Nevada Test Site. Therefore, in effect, he influenced Exercise Desert Rock activities as well. Operationally, however, Exercise Desert Rock VII and VIII had their own administrative structure as described later.

Exercise Desert Rock VII and VIII, sponsored by the Department of the Army, involved an estimated sixteen thousand DOD participants in the orientation activities, tactical troop maneuvers, and training tests conducted at Operation In addition, about two thousand DOD personnel were required to PLUMBBOB. administer Camp Desert Rock and support the exercises. For these Desert Rock exercises, the everall responsibility for supervising Army, Navy, and Air Force participants belonged to the Desert Rock Exercise Director. The Commanding General, Sixth U.S. Army, was designated to fill this role. His chief aide, the Deputy Exercise Director and Commander of Camp Desert Rock, was directly responsible for conducting the exercise. This position was filled by Commanding General, Camp Irwin, California. Although Exercise Desert Rock functioned separately from the NTO -- indeed, it provided its own Radiological Safety program -- operations of both EDR and NTO personnel depended completely upon the NTO Test Manager's shoot/no shoot decisions.

The Department of Defense was permitted to conduct adjunctive exercises on a non-interference basis at 24 of the PLUMBBOB events. These Service-oriented projects were done by personnel stationed at Camp Desert Rock and consisted of Exercises Desert Rock VII and VIII. These provided military maneuvers, troop orientation and training; technical service projects conducted by the Army's technical branches; and air and ground operational training projects conducted by each of the military services. Also included was the orientation, training and maneuver participation by elements of the Canadian Army and Air Force. Troop involvements of primary interest included a U.S. Marine Corps maneuver at shot HOOD and Army maneuvers at shots SMOKY and GALILEO; these are reported in individual shot volumes.

As shown in Figure 2-4, the Director for Desert Rock exercises VII and VIII was the Commanding General, Sixth Army. He was responsible for supervising and coordinating the Services participation in the Desert Rock Exercise. He also provided operational control as well as administrative and logistical support for Exercise Desert Rock troops and observers. As noted in item "n" of the directive to the Test Manager (Figure 2-1), the Desert Rock Exercise Director was



9

•

. .

.

•

ストレート かんしょう かんしょう かんしょう しょうしょう ちょうしょう ちょうしょう かんしょう しゅうしょう しゅうしょう かんしょうしょう ちょうしょう しょうしょう

5

· ·

.

.

responsible for the safety (including radiological safety) of all troops, troop observers, and DOD personnel within areas assigned to him. This responsibility did not extend to the DOD personnel attached to the AEC or AFSWP nor did it include Air Force personnel supporting the AEC and DOD projects since those personnel operated under the Test Manager. 2

E JOST ME BUSIERS

「「「「「」」」

Directly under the Exercise Director was the Deputy Exercise Director, who was the Commanding General of Camp Desert Rock (CDR)*. He was responsible for coordinating and managing the activities of both the permanent party and the transient personnel at Camp Desert Rock. Together, the permanent party and transients accounted for about ten percent of Desert Rock personnel at the test site during Operation PLUMBBOB.

Elements of the permanent party were those usually present to plan, conduct, and evaluate tactical maneuvers. (See Figure 2-4 for the planning staff and the control and evaluation group). In addition, all the Camp Desert Rock garrison units were included as part of the permanent party. Chapter 6 lists the chief units garrisoned at Desert Rock in support of the transient personnel. Throughout Operation PLUMBBOB, the support troops resided at Camp Desert Rock, located just south of the Nevada Test Site. These personnel provided a number of services to the exercise troops including security and law enforcement, radiological safety, medical care, communications, transportation, engineering, mess, mail, and laundry. (Conversely, exercise troops, who were assigned to Camp Desert Rock for periods of a few days or a few weeks to participate in a particular program, left when their participation was complete.)

There was a shortage of support troops. At no time during the activities did the actual strength of these troops reach the authorized level. Some of the troops had only 30 days or less of military service remaining upon arrival at Camp Desert Rock. This situation created a continual flow of individuals being returned to their stations for release from the service. This turnover in personnel resulted in long hours and work weeks for some support troops, degraded efficiency of operations and created a shortage of enlisted specialists.

^{*}EDR or Exercise Desert Rock refers to the operational command. CDR or Camp Desert Rock refers to the garrison location.

Transient personnel generally fell into one of four groupings: troop maneuver elements, troop observers (as part of the indoctrination program), those working on technical service projects, and those involved in training projects.

5

The exercise troops for the Troop Maneuver Element included:

- A reinforced Infantry Company from the 1st Battle Group, 12th Infantry Regiment, 4th Infantry Division, Fort Lewis, Washington (Task Force Warrior), which participated in Project 50.1, Army Troop Exercise
- The 4th Marine Corps Provisional Atomic Exercise Brigade, which participated in Project 52.1, USMC Troop Exercise
- Provisional Company, 82nd Airborne Infantry Division, which was tested to determine soldiers' psychological reactions to nuclear warfare
- The 3rd Transportation Battalion, which provided helicopter support
- The 506th Pathfinder Unit, which was attached to the 3rd Transportation Battalion, provided air-landed reconnaissance and Rad-safe monitoring.

Personnel selected to participate in the Troop Observer Indoctrination Project (Project 50.2) included the following:

- Troop, aircraft, and ship commanders
- Staff officers whose duties would require familiarity with the employment of nuclear weapons
- Members of fire support units who would plan the employment of nuclear weapons.

Technical Service Projects (Projects 50.3 through 50.8) were manned by Technical Service Project Personnel provided by the Department of the Army.

The Training Project involved the training of chemical, biological, and radiological (CBR) defense teams. Training was provided to the following major elements:

- Permanent party
- Sixth U.S. Army CBR Survey Teams
- 4th Marine Provisional Brigade
- 2nd Battalion, 5th Marine Division
- Infantry Battle Group
- Canadian Infantry (Queens Own Rifles)
- XVIII Airborne Corps Pathfinders
- Atomic Energy Commission personnel.

CHAPTER 3 RADIOLOGICAL SAFETY AT OPERATION PLUMBBOB

3.1 INTRODUCTION

This chapter describes the radiological safety (Rad-safe) operations carried out at PLUMBBOB. For a complete understanding of this chapter, the reader must be familiar with the concepts involved in protecting personnel against the hazards of nuclear radiation. While this chapter gives an overall description of Rad-safe for the AEC and DOD, details of how Rad-safe procedures were implemented, as well as how exposure may have occurred are given for each program in the chapters which follow.

The AEC was responsible for radiological safety at the NTS. As part of these duties, the AEC defined permissible radiation exposure levels and instructed the NTO Test Manager to implement the Rad-safe program necessary to comply with these levels. Some 30 shots involving nuclear devices were planned for Operation PLUMBBOB. Each shot with significant nuclear yield could produce one or more radiological environments: initial nuclear radiations from the burst, neutron induced soil activity surrounding GZ, and fallout of radioactive weapon debris.

The radiological safety mission, simply stated, was to ensure that no individual on site or off site, received radiological exposure from the test in excess of the defined safe levels. Authorized exceptions were to be the very minimum that might be needed to achieve the objectives of Operation PLUMBBOB.

The general plan for Rad-safe operations consisted of four main elements. First, an education and training program was implemented to inform all participants of potential radiological hazards and of the means available to avoid them. Second, all sources of contamination were to be identified and clearly marked to be easily recognizable. Access to them was to be controlled by physical means such as checkpoints, monitors, etc. As part of this latter activity, routine surveys of living and working areas at the NTS were to be made to ensure that contamination was not spread to these areas. Third, all personnel movements on site were to be monitored and controlled as to the proximity to and time spent in radiation areas. This personnel movement control was critical at shot times for other than Rad-safe reasons, namely, to avoid other weapon effects such as

blast and heat. Fourth, the integral dose received by onsite participants (and a representative fraction of the offsite population) was measured by film badges and the results routinely monitored by responsible supervisors to ensure that the cumulative total dose of each individual did not exceed the permissible level as the operation progressed.

It is important to note that, as described in Chapter 1, DOD personnel participated heavily in both NTO and EDR operations. In the NTO, under AFSWP sponsorship, they performed many tests as the DOD Test Group (FCWT) and the DOD Test Support Group (FCSU). Under AFSWC, which was also under the NTO, they carried out airborne test operations. The radiological safety for all these personnel was the responsibility of the NTO. In addition, DOD personnel were assigned to other NTO units as participants in test groups, such as that of the Los Alamos Scientific Laboratory (LASL), CETG, etc., and to support groups, such as the Weather Prediction Unit. In Exercise Desert Rock, on the other hand, DOD personnel took part in training maneuvers and rehearsals and as observers. For these activities, EDR provided Rad-safe services.

and the second second second second second second second second second second second second second second second

-

. ~:

4

「ない」です

Throughout the years of testing, the NTO Rad-safe program had been developing to cover the variety of activities involved in nuclear testing (i.e., recovery operations, offsite surveys, air flights, etc.). The EDR program originated concurrently with and was modeled very closely on the NTO program. The similarities will be clear in the program descriptions which follow; some differences, which arose from specific needs, will be noted.

The preceding remarks apply to onsite Rad-safe. Offsite Rad-safe was the sole responsibility of the NTO.* DOD programs involving offsite activity were minor, as was the involvement of DOD personnel.

^{*&}quot;Onsite" was considered to be the total Nevada Test Site; "offsite" was the area outside the Nevada Test Site and within a 250-300 mile radius of the site; this also included Camp Desert Rock itself. 3;255

3.2 AEC/NTO RADIOLOGICAL SAFETY AT OPERATION PLUMBBOB

3.2.1 Radiological Safety Standards

The Rad-safe criteria used on site during PLUMBBOB were recommended by the AEC's Division of Biology and Medicine (DBM). The criteria, as quoted in the Test Manager's Report (260), were as follows:

- Gamma: a maximum of 3.0 roentgens (R) for any consecutive 13-week period, and 5.0 R for one calendar year.
- Alpha: a maximum of 10,000 units for any consecutive 13-week period. ("Units" are computed by multiplying the average air concentration, excluding natural background, in the area of exposure, in units of alpha disintegrations per minute per cubic meter, by the hours of exposure when no protective respiratory equipment is worn.)

These criteria, in essence, were the same as those recommended by international and national committees (ICRP, NCRP*) at the time.

3.2.2 Organization of NTO Radiological Safety Programs

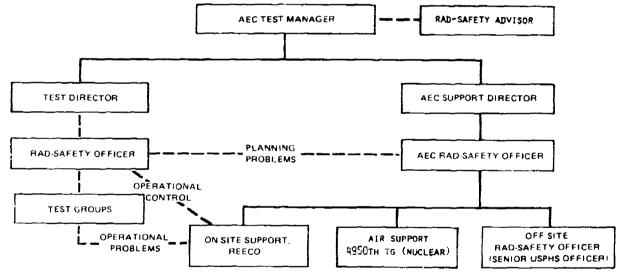
The responsibility for Rad-safe programs during Operation PLUMBBOB was defined in the 13 March 1957 memorandum designating the Test Manager (260) (Figure 2-1). Articles k,l,m,n,s,v, and w of the memorandum are specifically concerned with radiation contamination and safety.

The Test Manager had both onsite and offsite radiation safety responsibilities. On site, the Test Manager was required to implement Rad-safe directives for all personnel, excluding Desert Rock troops, troop observers, and other Desert Rock personnel who were within the area that the Test Manager assigned to Exercises Desert VII and VIII. With regard to the Desert Rock personnel, the Test Manager was responsible for the issue of NTS security and film

^{*}International Commission on Radiological Protection and National Council on Radiation Protection and Measurements, respectively.

badges to Desert Rock personnel during times they were not participating in Desert Rock exercises. Figure 3-1 is a chart illustrating his organization for radiological safety.

Off site, the Test Manager was responsible for protecting the public in fallout areas and for keeping the AEC Division of Military Application (DMA) and Biology and Medicine (DBM) current on all radiological information. The Test Manager delegated offsite radiological safety operations to the AEC Support Director, who was supported in this task by the Public Health Service, Reynolds Electrical and Engineering Co., Inc. (REECo), and other agencies.



۰.

and the second s

. . .



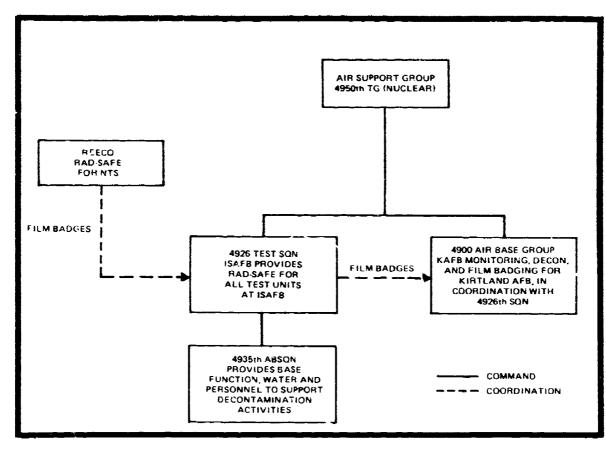
In matters regarding radiological safety, the Test Manager's key man was his Rad-safe advisor who was responsible for executing all radiological safety policies on the test site. During operational periods of PLUMBBOB, such as the preparation for executing the tests, Rad-safe responsibilities in the testing areas of NTS were delegated to the Test Director. The Test Director assigned Radsafe responsibility for each of the six test groups to the directors of those groups. Each of these, in turn, appointed a Rad-safe officer for their group and these later worked with the Test Director's Rad-safe Officer. The Test Director's Rad-safe Officer was thus directly responsible for the operational control of radiological safety.

AEC's Support Director was responsible for providing the Rad-safe support services such as monitoring and air sampling. These were provided through a contract with REECo. The AEC Rad-safe Officer coordinated all Rad-safe support services for the Support Director. In addition, this Rad-safe officer was responsible for a downwind, low-level terrain sweep of the predicted fallout area prior to each detonation. He was also responsible for the personnel of both the Support Director and the contractor.

The 4950th Test Group (Nuclear), AFSWC, organized its radiological safety operations as part of the NTO, but most of this group's activities were based off the test site. Therefore, in addition to providing and processing film badges, REECo provided considerable support, including Rad-safe support for helicopters. REECo Rad-safe also provided training at Indian Springs Air Force Base, in observer areas, and during Rad-safe courses at the NTS. The 4950th Test Group itself provided the remaining functions (monitoring, decontamination, etc.). Figure 3-2 shows how these functions were organized (also see reference 3).

3.2.3 Onsite Radiological Safety Procedures and Operations

This section describes how the essential onsite Rad-safe functions were conducted: personnel education, identification of contamination sources, control of personnel movements, and dose control by film badge (260; 334). Except for control of personnel movement, AFSWC Rad-safe procedures were included in those described in this section. A special discussion of AFSWC is contained later in this section to explain that difference.



š.

AN ADARA

No. of Lot of Lo



Education and Training. Although many of the NTO personnel, particularly in the test groups, were technically trained and well-informed on radiation hazards, others were not. Thus, new employees, touring groups, and official observers received Rad-safe training and indoctrination in courses lasting up to two weeks. In addition, three-day monitoring courses were given, and a training manual was distributed. A total of 3,300 NTS personnel attended these lectures during PLUMBBOB.

Radiation Areas. Radiological exclusion (Radex) areas were defined as follows (334):

- Full Radex: An area with radiation greater than 100 mR/h* gamma
- Limited Radex: An area with radiation intensity between 10 and 100 mR/h gamma
- Non Radex: An area with a radiation level of less than 10 mR/h in which no alpha contamination hazard exists

Full and limited radiological exclusion areas were determined through surveys of the forward areas of NTS. These surveys were accomplished as follows. Prior to Operation PLUMBBOB, shot areas were re-surveyed and re-mapped to show existing roads. Radial roads at or near ground zero were used to determine radiation dose rate contours in each test area. New roads were added in those areas where suitable roads did not exist. The 5,000-foot Nevada Grid Coordinate System was used to locate survey stakes in the test area prior to the operation. These stakes were used as reference points for preparing Rad-safe maps of the entire test area. Stakes were placed on the radial roads at half-mile intervals from each ground zero. Plotting facilities were established at CP-1 and CP-2[†] for simultaneous plotting of dose rate contours after each detonation. Prior to each detonation, the monitoring branch leader briefed Rad-safe initial ground survey teams on the expected fallout pattern. Four two-man teams were responsible for

^{*}mR/h = milliroentgen per hour.

^{*}CP-1 and CP-2 were the NTS shot control point and Rad-safety buildings located just off Mercury Highway near Yucca Pass.

obtaining the information necessary to plot the dose rate contours after each shot.

The Rad-safe initial ground survey teams entered the test areas as early as safely possible after each detonation. They used both radio-equipped vehicles and helicopters to determine how far the reference stakes were from the 10, 100, and 1,000 mR/h lines. The information was transmitted by radio to CP-1 and CP-2 where the dose rate contours were plotted on plastic overla, maps. Special readings above 1,000 mR/h or at specific locations were obtained as requested by the Test Director or by experiment recovery parties. A roving team monitored radio transmissions, maintained contact with each survey team, and if a vehicle failed, transported survey personnel from radiation areas. (Dose rate contours prepared after each shot in PLUMBBOB are given in the pertinent shot volumes.)

In general, all personnel were permitted to enter and to work in non-Radex areas (i.e., less than 10 mR/h) at all times without monitors as long as film badges were worn. Individuals who worked for long periods in such areas accumulated some whole body gamma dose, but this was measured by their film badges.

Air samples and fallout trays were used to measure the levels of air borne radioactivity and the amount of fallout deposition, respectively. The results of these measurements, particularly for alpha radiation, are given in the individual shot reports. (The extensive air sampling and fallout tray measurements of Project 57 will be discussed in Chapter 5.)

In addition to these controls of wenpon-produced contamination, the Radsafe organization maintained a radioactive source registry for all other sources brought on the test site. The same radiological safety procedures controlled possible exposure of personnel to these sources.

<u>Control of Personnel Movement Onsite</u>. Forty-eight hours before a firing, the shot area was cleared and closed. Check stations were set up on roads leading into the area where persons required to make final preparations for the shot were mustered in and out by use of specially logged badges. These persons included, for example, the assembly and arming team and the security guards. This procedure was used to ensure that no one was left in the test area at shot time.

After the shot, entry into contaminated areas was controlled for the Test Director by REECo Rad-safe (called the Rad-safe Division during PLUMBBOB). No individual was permitted beyond the Rad-safe checkpoint without a proper access permit stating the purpose of entry and the precise location for activities related to entry. Continuing limited Radex area cards were issued to individuals who required frequent entry into limited Radex areas. The cards were valid until the individual exceeded an exposure of 2 R. All groups entering full Radex areas were accompanied by a certified monitor. Projects were generally required to provide their own monitors; however, if project monitors were unavailable, REECo supplied them.

After being issued access permits, personnel were briefed on the radiological conditions in those work or observation areas that they intended to enter. They were also advised on the anticontamination clothing and equipment required.

Anyone entering a full Radex area was required to wear complete anticontamination clothing. REECo determined the clothing to be worn in a limited Radex area on the basis of the particular demands of a mission. All necessary equipment (i.e., instruments, clothing, respirators, film badges, and dosimeters) were obtained from the Rad-safe building (CP-2) located at the control point. Despite these precautions, problems did occur during post-shot surveillance of contaminated areas, primarily because clearance of a party by a specified route did not always ensure the movement of the party. For example, individuals cleared for entry might be curious and might not always fully appreciate the potential radiation hazards. Consequently, a roving monitor assigned to each area observed the activities of all persons within his area to ensure that no one strayed from the specified route. These monitors also made sure that radiation warning and dose rate signs were posted properly by replacing stake-type signs with sawhorsetype signs and moving the sawhorse signs daily as radioactivity decreased (due to decay) or increased because of new contamination.

Rad-safe monitors conducted resurveys of shot areas several days after the shot and periodically thereafter. The isodose rate contours determined in this way are reproduced in the individual shot reports.

In addition to the Rad-safe facilities at CP-2, temporary facilities were maintained in Area 13 and at Frenchman Flat as a matter of convenience while these areas were under Rad-safe control. Hence, test personnel working in these areas could enter the areas without first traveling CP+2 to pick up their protective clothing and equipment.

Post-shot regulation of areas were conducted in the following manner: entry was not permitted until such time following the burst when it was determined that controlled access to the shot could be re-established except in specific cases determined abead of time. Contaminated area control stations were established on the ...ain access roads to the test areas outside the 10mR/h lines to control personnel movement in and out of the area. The primary check stations were mobile house trailers equipped with radios, radiation detection instruments, and other Rad-safe equipment. Signs were posted on frequently used back roads directing personnel to enter and exit through the check stations. "Contaminated Material" stickers, attached to all vehicles entering the Radex areas, were removed only after monitoring checks showed that the vehicles were not All materials taken from radiological exclusion areas were contaminated. monitored. If they were found to be contaminated (i.e., greater than 7 mR/h reading), "Contaminated Material" stickers were attached to them. Personnel then took the materials to the CP-2 area for decontamination. Personnel returning from Radex areas were routinely monitored and decontaminated when necessary at CP-2.

1

Ĩ

4

おんま あっちゃんないろう

このないのない、ころう 二日の ちち ちちちち

Table 3-1. AEC and Desert Rock Decontamination Criteria.

Vehicles:	7 mR/h (gamma) outer surface 7 mR/h (beta + gamma) inner surface
Personnel:	7 mR/h (beta + gamma) on protective clothing 1 mR/h (gamma) on surface of skin or underclothing

Vehicles leaving contaminated areas were monitored and decontaminated if the radiation levels were greater than 7 mR/h (gamma) on the outside of 7 mK/h (gamma plus beta) on the inside. (Decontamination facilities were located east of

CP-2.) Vehicles and equipment were decontaminated with vacuum cleaners, high pressure water, and detergent mixtures. Those unsuccessfully decontaminated were placed in a "hot park" next to the facilities until normal decay reduced their contamination to the required level.

Personnel leaving contaminated areas were monitored and decontaminated by showering when radiation exceeded 7 mR/h (beta plus gamma) on protective clothing or 1 mR/h (gamma) on the skin surface or underclothing. Contaminated clothing was washed at the CP-2 laundry facilities. Clothing highly contaminated with alpha-emitting material was sealed in plastic bags and buried in the contaminated waste area.

<u>Control of Personnel Movement, AFSWC</u>. Because AFSWC activities by their nature differed from activities on the ground, AFSWC Rad-safe procedures and operations differed from the norm for control of personnel movement. AFSWC (the 4950th Test Group) personnel were subject to the NTO radiological safety criteria and procedures. However, because AFSWC air activities were based off site for the most part, their administrative procedures differed in some details. In addition to providing film badges* and reporting film badge readings, REECo also provided advisory support and normal reentry support in the NTS forward areas for helicopters on official reentry missions. AFSWC procedures are described in reference 3; relevant extracts are given below.

- The arrival or proposed use of radioactive sources in any 4950th controlled area was reported to the Nuclear Research Officer (NRO), 4950th TG (Nuclear).
- Contaminated containers for radioactive materials and equipment leaving Indian Springs Air Force Base (ISAFB) (other than those escorted by courier) were decontaminated, packaged, monitored, and properly labeled.
- All radioactive samples and materials removed from ISAFB by courier aircraft were packaged and loaded to minimize the radiation intensity. The

^{*}Although most film badges provided by REECo were for gamma only, neutron film badges were used for air delivery crew on shot JOHN. Subsequent to this use, REECo provided neutron badges for the air crews in the effects projects (Program 5). These badges were processed and interpreted by UCRL.

loads were cleared from a Rad-safe viewpoint by competent authority. The following criteria determined the loading requirements:

- Anticipated future exposure of aircraft personnel
- Length of exposure during flight
- In no case were the crew or passengers to be exposed to a dosage rate of more than 20 mR/h during flight
- To minimize internal hazards, all personnel handling radioactive samples or contaminated equipment in an enclosed space, or under other conditions producing heavily contaminated air, were to wear respirators.
- Eating, drinking, smoking, or chewing gum in a contaminated area, or when working with contaminated materials, was forbidden.
- The total permissible integrated gamma radiation dose for personnel involved in the operation was 3.0 R for any given 13-week period and no more than 5 R per year, unless otherwise specified by proper authority.

In addition to providing for operational procedures, the operation plan included the following training requirements:

- Personnel designated as radiological monitors were to be trained in compliance with existing Air Force technical orders and regulations. Personnel, such as Air Force participants in Project 39.5 and 39.6 who had been trained in an approved course prior to operations were considered qualified, subject to review and approval by the NRO, 4950th TG (N). All other individuals designated as monitors were trained in the Rad-safe monitor's course presented by the 4926th Test Squadron.
- Each project officer or test aircraft unit was responsible to ensure that all participating personnel were briefed, prior to the test, on the general and specific radiological problems involved in their operations. They also ensured that their personnel were kept abreast of any changes in the radiological situation that might have occurred during the test series.

Specific procedures for handling radioactive contamination plus recovering and returning radioactive samples were provided for in the 4950th TG (N) Operation Plan 1-57. Because of its importance, the plan's special procedures for contaminated aircraft are quoted in their entirety (Figure 3-3). Special procedures were also aeveloped in the event of accidental radiological contamination of Indian Springs Air Force Base (3).

Dose Control by Film Badge. All NTO personnel and some official observer groups, with the exception of Desert Rock personnel, were provided with a charge-a-plate* and a film badge. The film badge was attached to the security badge which was to be worn at all times. Different colored tape was attached to the film badge each month to allow for easy and rapid determination of valid film badges. Badges were exchanged on a monthly basis or upon return from a mission in a contaminated area. Federal Services Incorporated (FSI)† guards assisted in the film badge program by checking all personnel prior to entry into forward areas for possession of a valid film badge. ADP cards corresponding to numbered film badges were stamped (using the individual charge-a-plates), at the time of film badge issue. The cards were used to tabulate all individual dosages and to prepare the following reports:

• Daily dosage

×.

- Weekly summary
- Quarterly summary
- Daily over 2 R
- Weekly over 2 R

The various dose reports were used by NTO supervision to control each individual accumulated dose. The weekly summary reports at the end of the operation listed the accumulated exposures of more than 9,000 personnel. Records of all NTO-PLUMBBOB film badges and running totals for each participant are presently available at the NTS office of REECo, Las Vegas, Nevada.

^{*}A "charge-a-plate" is a metal tag bearing a person's name and other identifying information.

⁺Federal Services Inc. was an AEC contractor providing security guard services.

(APPENDIX 4 TO ANNEX F OF OPERATIONS PLAN 1-57) (3)

1. GENERAL.

1

This Appendix presents special instructions for the regulation of contaminated aircraft.

PROCEDURES.

a. All aircraft participating in the test array and staging from other than ISAFB or KAFB will be monitored at their home stations and allowed to decay and/or will be decontaminated in accordance with the policies of their parent commands. Sound principles of radiological health should be followed to insure that air and ground crews are not exposed to unnecessary dosages of ionizing radiation, in nu case to more than 3.0 r, unless specifically authorized to exceed this level.

大学の時間時間の日本の一日の

5

and the first

1、11日の、日本であるのでのない。 読んを読んを読んできた。 「「日本」のないのです。 「「日本」のないのです。

b. Aircraft staging from ISAFB will be allowed to decay and/or will be decontaminated in accordance with the procedures established by the Commander, Test Aircraft Unit. (Reference F, paragraph 6[1] [a].)

c. Aircraft staging from KAFB:

(1) Will be monitored upon landing by the Base Passive Defense Unit in accordance with pertinent regulations.

(2) Except as otherwise required by operational contingencies, aircraft contaminated in excess of 50 mr/hour gamma measured at six inches from exterior surfaces of the aircraft, engine nacelles, jet intakes, dive brakes, etc., or so contaminated that the gamma radiation intensity inside the cockpit or any crew compartment is in excess of 20 mr/hour, will be allowed to decay until these allowable criteria are met and will be marked with standard radiation warning signs until they have decayed to 7 mr/hr or less at six inches from the surface.

(3) If the monitor on board the cloud tracker aircraft determines that the gamma background in the crew compartment is in excess of 50 mr/hour after the cloud tracking is concluded (i.e. he determines that the aircraft is in fact contaminated such that the crew is being exposed to 50 mr/hour or greater), he will so inform the pilot and the pilot will proceed to ISAFB for landing. The aircraft will then be allowed to decay and/or will be decontaminated as required.

d. In all cases, flights and ground maintenance of contaminated aircraft will be programmed so that aircrews and ground personnel are not exposed to dosages in excess of 300 mr per week (exclusive of dosages which may be received in future missions). In no case will an individual be permitted to accumulate more than 3.0 m in any given 13-week period or more than 5 m in any year while participating in or in support of Operation PLUMBBOB unless special permission has been obtained through proper Air Force and Test Organization channels.

3. REFERENCES.

a. Air Force Technical Orders in the 00-110A Series.

Figure 3-3. SPECIAL PROCEDURES FOR CONTAMINATED AIRCRAFT.

3.3 DESERT ROCK RADIOLOGICAL SAFETY AT OPERATION PLUMBBOB

3.3.1 Radiological Safety Standards

The DOD radiation safety criteria were (200):

- Whole body gamma exposure is limited to 5 roentgens at any one test, of which no more than 2 R would be from prompt radiation.
- No individual is to receive more than 5 R in any 6-month period.
- Limits on other forms of radiation, alpha, beta, neutron, will be included at such time as the AEC prescribes these. (The AEC did prescribe a limit on alpha radiation, as noted in Section 3.2.1. Reference 200 does not specifically mention this limit on alpha radiation.)

These criteria, while similar to those of the AEC, are not the same. For example, while the AEC limit is 5 R in any calendar year, the DOD limit was 5 R in any six-month period. The relationship of AEC and DOD limits had been discussed in the final report of an earlier exercise, Desert Rock IV (1952). In that exercise, Rad-safe for Desert Rock troops was the responsibility of the AEC and the limit was 3 R in any 13-week period. The final report recommended that the limit for Desert Rock troops be increased in future exercises. The reason given was that the short period of time spent by Desert Rock troops at the test site relative to time spent by other test participants such as AEC or AFSWP personnel would, in effect, limit Desert Rock troops to a lower total of radiation than that received by other test participants, and unduly hamper Desert Rock Consequently, the DOD limit was changed to 5 R in any six-month operations. period for Desert Rock VII and VIII. Because Desert Rock troops participated in only one operation during 1957, this limit did not constitute an increase in the annual allowable dose accepted by the AEC; the troops were not expected to remain at NTS more than six months and were not usually engaged in activities where they could be exposed after their Desert Rock assignments. However, it permitted accumulation of this dose over a shorter period and permitted greater flexibility in the employment of maneuver forces.

3.3.2 Organization of Desert Rock Radiological Safety

An and a second se

The Director of Exercise Desert Rock was responsible for the radiological safety of participants in the exercise projects and maneuvers and for those support personnel stationed at Camp Desert Rock. This responsibility was clarified in the memorandum of instructions to the AEC Test Manager (Figure 2-1). Article "n" of this memorandum states the Exercise Director's responsibility and, in addition, requires the Test Manager to report to the AEC's Division of Military Application any Desert Rock programs that "appear to the Test Manager to jeopardize unduly participating personnel."

The following procedure was used at the NTS for Desert Rock onsite activities. The Exercise Director's Chief of Operations submitted plans for a given Desert Rock project to the AEC Test Director for review. After review and resolution of any conflicts, the Chief of Operations prepared a detailed operating plan and submitted it to the Test Manager for approval. If approved, the operation plan would become the Desert Rock Operation Order and its execution would be monitored by the Test Manager's DOD Coordination Group. Thus, the operating plans and orders contained detailed Rad-safe plans. In this way the two organizations tended to coordinate their Rad-safe activities.

While onsite radiological safety was implemented as described above, no evidence yet shows that Desert Rock Rad-safe personnel performed appreciable monitoring or survey duties, other than for training purposes, during nonoperational periods between shots. Thus, the principal difference between the NTO and the Desert Rock radiological safety programs was that the NTO's program operated continuously while the Desert Rock program (except for film badging) only covered activities associated with a planned exercise.

The organizational chart for Excreise Desert Rock (Figure 2-4) shows the Radiological Safety Section for Camp Desert Rock under the S-3 (Operations Office). In the Army, radiological safety is a function normally performed by the chemical staff element of the headquarters. Camp Desert Rock was not an exception since the Chemical Officer was in charge of the Radiological Safety Section. This section conducted the radiological safety program for all Camp Desert Rock operations, trained project and support personnel as radiological monitors, and

provided radiological survey training for Chemical, Biological, and Radiological (CBR) survey teams.

3.3.3 Onsite Radiological Safety Procedures and Operations (200; 169)

<u>Criteria for Positioning Troops and Observers</u>. This was carefully determined well ahead of time. Standards developed for continental atomic tests were (200):

- Overpressure: three (3) pounds per square inch.
 - Nuclear radiation: five (5) roentgen equivalent mammal (rem) at any one test of which no more than two (2) rem is prompt, whole body radiation provided further that no individual will receive more than five (5) rem in any six month period. (Exposure refers to gamma only. As long as limit of 5 roentgens gamma is observed, alpha, beta, and neutron radiation will not be included until such time as AEC may prescribe safety criteria for one or more of these last three.)
- Thermal radiation: two-thirds the calories per square centimeter (2/3 Q) necessary for a first degree burn on bare skin.

For tower or balloon shots, the criteria were (from intended GZ):

Max Fredicted Yield (KT)	Troops in Open (Yds)	Troops in Trenches (Yds)	Troops in Armored Vehicles (Yds)
0.1	1700	1400	1600
0.5	2100	1700	2000
1	2300	1 90 0	2200
2	2500	2100	2300
2 5	3000	2300	2600
10	4000	2600	2800
20	5200	310 0	3100
30	6200	3500	3500
40	7000	3900	3900
50	7600	4200	4200
60	8200	4400	4400
70	8700	4700	4700
80	9200	4900	4900
90	9600	5100	5100
100	10,200	5300	5300

Other important criteria were:

- For aircraft-delivered devices (excluding airlaunched rocket) it was necessary to add three (3) times the circular error probable (CEP) for the aircraft delivery system to the positioning criteria above.
- Troop positions would be located so that an aircraft-delivered device is delivered along a line in front of and parellel to the positions.
- Trenches provided for troops and observers were to be at least six (6) feet deep and all participants were to be instructed to keep below a point at least two (2) feet below ground level.

Education and Training. Three radiological training projects were established under the supervision of the Rad-safe Section.

÷

美话

- The Camp Desert Rock Rad-safe school trained a total of 417 personnel as Rad-safe monitors.
- The U.S. Navy Rad-safe project trained approximately 120 individuals as monitors.
- The U.S. Air Force, using instructors from its Radiological Defense School, conducted classes for students from CONUS Air Bases in radiological monitoring. This project trained 370 personnel.

In addition to these formal training projects, Rad-safe briefings and pre-maneuver rehearsals were conducted.

Radiation Area Control. Radiological exclusion areas were defined in the same way as the NTO (See Section 3.2.3). The specific procedures were, in many cases, the same as those used by the AEC. However, some applications were tailored to the needs of the Desert Rock Rad-safe Program. For example, like the AEC, the Rad-safe Section maintained radiological situation maps showing isodose rate lines of 10 mR/h, 100 mR/h and 1 R/h. Information plotted was provided by Desert Rock monitors and by AEC radiological safety personnel. For Desert Rock, however, the maps were located in both the Rad-safe building at Camp Desert Rock and the 50th Chemical Platoon orderly room at Camp Desert Rock (the 50th Chemical Platoon also had a training decontamination station with maps at Yucca Pass). For observers reviewing equipment displays in the forward area, Rad-safe monitors aiso marked the 20 mR/h line as a limit for buses and personnel vehicles and the 5 R/h line as a warning of a high radiation area. The 5 R/h line was identified with red cones and white engineer tape; the 20 mR/h line for vehicles was identified by yellow cones. At various locations in the display area, localized high radiation areas were also identified for the guidance of observer personnel. Whenever trenches or open observation areas were used, radiological monitors watched the radiological situation at that point and recommended moving if necessary to ensure the safety of participants.

<u>Control of Personnel Movements On Site</u>. Rad-safe personnel controlled entry of EDR personnel into the forward area after shot time. A permit was required for any entry into a full Radex area. Checkpoints were established on the access roads to the areas and were moved as the radioactivity within the areas diminished. A monitor was required to accompany personnel entering full radiological exclusion areas. Although personnel entering limited Radex areas required clearance by the Rad-safe office, they required no monitor unless display equipment or contaminated material was to be removed. Military police traffic control teams were posted to ensure that no buses or other ground vehicles passed beyond the 20 mR/h line.

Desert Rock personnel wore specific uniforms during the exercises, but no specialized protective clothing was issued. Each man wore a field uniform and his film badge and carried a protective mask. Some observers had dust respirators rather than an issue protective mask, while news media personnel were provided helmets, dust masks, and canteens.

Decontamination of personnel and equipment was a major portion of the Desert Rock Rad-safe program. At the conclusion of each shot or exercise and before loading trucks or buses, individuals were monitored to determine if external contamination was present. If contamination over 7 mR/h (gross count) was observed, decontamination was required. Ground vehicles, helicopters, and equipment were monitored in the same fashion prior to their return to the base camp. Decontamination was achieved by physical removal of the contaminant. Normally, decontamination proceeded from the easiest approach to the most complex, with monitoring after each step. Brushing or shaking of clothing or brushing of equipment or vehicles with brooms was adequate in some cases. However, washing with water and brushes was required for some vehicles and aircraft. Those

personnel showing dose rates in excess of 7 mR/h were taken to the 50th Chemical Platoon decontamination station in the vicinity of News Nob at Yucca Pass. Individuals requiring further decontamination showered and received an issue of clean clothing.

After decontamination, each individual, vehicle, or item of equipment was again monitored to ensure that radioactivity had been reduced to below the allowable limits. After clearance by the monitor, personnel and vehicles were allowed to return to base camp.

During Desert Rock Exercises VII and VIII, 6,218 personnel were screened at the Desert Rock decontamination center. Of these, seven individuals required complete decontamination. In terms of equipment decontamination, the monitors processed 838 vehicles, of which 303 required complete washing. In addition, 48 helicopters required decontamination, of which two required complete washing (200).

<u>Dose Control by Film Badge</u>. Each person was issued a film badge upon arrival at Camp Desert Rock. The film badges issued during 1957 Desert Rock tests contained Dupont dosimeter film packets Type 559; these contained Type 502 and Type 606 component films. An Eberline model FD3 densitometer was used to read the optical density of film components. The accuracy was as good as \pm 10 percent in the low-density range for each film component; in the crossover vicinity (about 10 roentgens) between the sensitive and less sensitive film components, however, accuracy was \pm 50 percent (192).

The film packet holder itself was designed with an open window and a cluster of three metal filters - one aluminum, one copper, and one laminated tin/lead. The area covered by the foil cluster gave a flat blackened response to gamma rays above the Compton edge ($\sim 70,000$ electron volts). The open window area of the badge responded to beta rays and gamma rays of all energies. Thus, if the photoelectric component of the gamma source is small, the difference between the density change in the open window and the filtered area give a crude estimate of the beta dose.

Dosimetry teams from the Nucleonics Branch, Lexington Signal Depot, Lexington, Kentucky, processed and developed the badges at Camp Desert Rock in two specially equipped vans. The Radiological Safety Section, Camp Desert Rock, maintained dosimetry records, which were forwarded to Lexington Signal Depot, Lexington, Kentucky, and were later provided to the Army Staff. The references do not specify a definite turn-in time for film badges. The issue and accession dates* shown in the Lexington records span varying time periods so a single-shot dosage cannot always be determined. Approximately 33,000 film badges were developed during Desert Rock VII and VIII (200).

DD Form 1141, "Record of Exposure to Ionizing Radiation," was to be forwarded to the home stations of permanent party personnel for inclusion in their medical records. Records of exposure for observers were to be forwarded to their home stations through administrative rather than medical channels since these were often in the form of lists of names (206).

*"Accession date" refers to the date on which the film badge dose was recorded.

CHAPTER 4 EXERCISE DESERT ROCK VII AND VIII PROGRAMS

4.1 INTRODUCTION

Desert Rock Exercises VII and VIII were involved in 24 of the 30 events during Operation PLUMBBOB. Service-related projects involved are shown in Table $4 \sim 1$. Participation of personnel in these projects by test shot is shown in Table $4 \sim 2$. (Unless otherwise indicated, references 3 and 7 are the principal sources for the following sections.)

The projects fall into five general categories: technical service projects, troop-observer indoctrination programs, troop maneuters and tests, obscrational training projects, and training projects. Also the support troops at Camp Deservices, although not specifically identified with any single project, must be examined with regard to their general activities through Operation PLUMBBOB.

4.2 TECHNICAL SERVICE PROJECTS

During Descrt Rock VI in 1955, some technical projects had been placed under supervision of the Desert Rock Exercise Director, who was responsible for the overall supervision, coordination, general administration, and logistical support of such tests. This was continued in PLUMBBOB. The chief of the respective technical service or agency was responsible for planning and supervising the test and for evaluating the test results. Project officers a pointed by the technical services directed the actual conduct of the tests, which included the following: í.

- Evaluation of Medium 'sange Detonation-Detection and Cloud Tracking Systems (Project 50.3) -Sponsor: Chief Signal Officer, U.S. Army
- Evaluation of Water Decontamination Methods (Project 50.4) - Sponsor: Office of Chief Englager, U.S. Army

PROGRAM	PROJECT NO.	TITLE
U.S. Army		
Program 5D	50.1	Combat Team Exercise
	50.2	Troop Observers
	50.3	Technical Service Project
	50.4	Technical Service Project
	50.5	Technical Service Project
	50.6	Technical Service Project
	50.7	Technical Service Project
	50.8	Technical Service Project
		Rad-safe Training
U.S. Navy		
Program 51	51.1	Rad-safe Monitoring Training
	51.3	Operational Training Project
U.S. Marine Corps	1	
Program 52	52.1	Marine Brigade Exercise
-	52.2	Troop Observers
	52.3	Operational Training Project
U.S. Air Force	1 1	
Program 53	53.2	Operational Training Project
	53.3	ADC Air Crew Operations
	53.4	Radiological Defense Training
	53.5	Operational Training Project
	53.7	Operational Training Project
	53.8	Operational Training Project
	53.9	Operational Training Project
	53.10	Operational Training Project
Royal Canadian		
Army and Air		
Force	N/A	Operation BOBCAT 1-111
	1 1	Operation BOBCAT IV
		Radiological Teams

Table 4-1. SERVICE-RELATED PROJECTS AT PLUMBBOB.

.

12.4

<u>52</u>

Table 4-2. PERSONNEL PARTICIPATION IN EXERCISE DESERT ROCK VII AND VIII.

۰.

÷

.

	18440 30730	. •	ž,	1	- FE		2 680	2.76.1	266.1	639	1 566	115	1 354	é11	- <u>20</u> 6	890.1	2 2 3 2	23.7	140	135	14.5	£2	28	28	7н			60F 02
	PPERION TO TAL		Z.	2	072	÷.	ŝ	E.S.	519	264	622	Ĩ.	679	165	6	531		ž	871	128	121	e.	90. 1.		æ			5 L R
t					7.		ŝ	+ 	Ŧ		3		÷		Я	4		1						••••• •				11.
Ì	1.0 2 . 1 4						1	بن	Î.		÷,	3	1.5	12	2.55	÷.,	1,1,5	4	ž	15	ŝ	2						12.4
	. 9			~				· · ·	~		· · .		"	"														2
	-1 -j -				••••	• · · ·	• •					-		1														÷.
	1.40 No.6	7		••	7	• •	4	- -	•														•	•••••		i ! # •		7
	r Contra Co				ت. ب	-^ +		ۍ 			, e i	• .		<i>-</i>										•	•			5
		÷,	₹,	÷	: <i>:</i> .	×.	1	×.	2	. 2,	÷.	÷.	2	£.	2	: -: 	÷		Ξ,	2	Ъ.	· g	29	₹,	E,	: 		5
	14.1.A. A			1.	- 7 - 7 - 7	1	18	÷	• •	:	N.	5	, 5	2	191	-	2	đ	2	-	3				•			7 4/64-
				:	•	•	•	•	•	•	+ -	•	₹				Ť	• •	• • •			•		•	•			2
	•		•	i	•	•	•	•	•	•	• ·	•	•		• • •	•••		••••• •	• • •	• · ·	;		•	• • • •	•	• · · · ·	 	15.41
	and the state of the second		•	•	•	• •	•• ··	-	•	•	. .	*	• ••		• :			• •	••••	- - -		 	- 	.	• •	••••		
		-	-	•	: 		•	•	. .	.	•		•		•		•		•	•		• ∔ 1		•		• • ···		
	;	 T -	• ••	÷	. .		.	• ·	÷	•	·	• •	•	ł	•	-	i	•	k	+	•	!	÷	•••••	•••	.	 	-
				: •-	: +	•	•	•	•	·	•	; •	50F	12	- 1 0;	2 	12 104	÷	•	•		: •	: ; ;	÷	÷.	•••	; ;	101.
			-		2	Ē	: : -	:	• :	:	ź			* 	3	+	. :-	•	2	•	2 	.	: 	.			; 	3
	i i i				`	}	1	- <u>-</u>		07	संबद्ध	i i	-	•	•	*H.		•	•		•			• • •		:	1	1.0m
						1	•				1 L	: 7.	ł	•		•								:		-		
			-	-			-	•	-	:	•	:	-			-	:	•	·	-	-	:			:	-	-	140
	• •		-	-	•	•		• ·	•	•	•	÷	:	-	•	-	•		•		-	•	•	•		•	•	E.
		7			•	•	·	•	•	•	•	•	:	•	•		•	•	-		•		•	-	-		***** · · · · · ·	
	<u>.</u>	 	•	-	• ;.	-		۰ د	-	-	د : د !	•	•	• •	•	•	•	•	•			-	•	-	•	-		
		1.44	./	:	•			•	•	•	•	•	•		•	•	•	•	•	•		, ¹ , 15 ¹ ,	•	•	•	•	¥	
			•	•		-	•	•	-	•	•	•	•	•	ļ	- 10 mm V	•	•	•	·	•	·	·	•	•	••	•	
	-		•	 	 .:		:-	-	:	÷	1		-	· · · · ·				•		. a a.,		12		· · · · · ·			:	.

REFERENCE 200, 11 March 200, 12 Control on the contract synthesis of the source of the source of the source of the contract of the source of th

i i,

ł

S3

- Evaluation of Shielding for Engineer Heavy Equipment (Project 50.5) - Sponsor: Office of Chief Engineer, U.S. Army
- Protection Afforded by Field Fortifications (Project 50.6) - Sponsor: Office of Chief Engineer, U.S. Army
- Test of Ordnance Material (Project 50.7) -Sponsor: Chief of Ordnance, U.S. Army
- Detection of Atomic Burst and Radioactive Fallout (Project 50.8) Sponsor: U.S. Army Artillery and Guided Missile School.

4.2.1 Project 50.3 (Evaluation of Medium Range Detonation-Detection and Cloud Tracking System)

The U.S. Army Signal Engineering Laboratory conducted this project, which had two purposes: to test the Army's capability of evaluating atomic detonations and tracking radioactive clouds, and to test fallout prediction methods and instruments developed by the United States Army Signal Engineering Laboratory. Table 4-3 indicates shot participation during Operation PLUMBBOB for Project 50.3 personnel. Participants in Project 50.3 included a radar section and a fallout team.

The radar section used AN/PRC-9, AN/MPG-1, and AN/TPS-1D, initially iocated southeast of Yucca Lake. All radars operated from that site for the first ten shets, but were later moved to other locations (see Table 4-3). Radar distances from ground zero were large. The closest radars were remotely operated so that no operating personnel were closer than eight miles to ground zero. Thus, radar personnel were generally not exposed to initial radiation. However, moving radars from site-to-site and operating sets located at the Nevada Test Site required multiple entries into forward areas. Although EDR issued film badges to project personnel, EDR did not really function as a Rad-safe organization between and during shots. It was responsible only for Rad-safe activities within its own sector of interest. The radar sites were generally outside the Desert Kock sectors and so were subject to the AEC radiological safety procedures.

A fallout prediction technique developed at the Signal Engineer Laboratory was tested under actual conditions and efforts were made to improve the

×4

SHOT	DATE 1957	DISTANCE, RADAR TO GZ (MILES)	NO. OF PROJECT PERSONNEL
BOLTZMANN	28 May	11.8	25
FRANKLIN	2 Jun	8.5	25
LASSEN	5 Jun	14.6	25
WILSON	18 Jun	15.0	25
PRISCILLA	24 Jun	4.5	25
HOOD	5 Jul	15.0	25
DIABLO	15 Jul	19.5	25
JOHN	18 Jul	16.5	25
KEPLER	24 Jul	13.2	25
OWENS	25 Jul	14.6	25
STOKES	7 Aug	11.0 and 3.5	25
SHASTA	17 Aug	Not operative	25
DCPPLER	23 Aug	14.0 and 3.5	25
FRANKLIN PRIME	30 Aug	39.0, 30.0 and 3.0	25
SMOKY	31 Aug	41.0 and 30.0	25
GALILEO	2 Sep	50.0 and 30.0	23
WHEELER	6 Sep	100.0 and 8.0	23
LAPLACE	8 Sep	100.0, 30.0 and 8.0	23
FIZEAU	14 Sep	97.0, 30.0, 8.0 and 7.5	28
NEWTON	16 Sep	90.0, 19.0, and 15.0	28
WHITNEY	23 Sep	99.0, 30.0, and 15.0	28
RAINIER	19 Sep		28*
CHARLESTON	28 Sep		28*

Table 4-3. PARTICIPATION IN PROJECT 50.3.

*Both Desert Rock VII and VIII Final Report and the Operation PLUMBBOB Test Manager's Report list 28 participants for Project 50.3 at Shots RAINIER and CHARLESTON. However, the project report (87) does not provide any discussion for these shots (260:200). model. The fallout team operated in an M-109 mobile van located at Camp Mercury next to the weather station. Initially, the team used weather data from Camp Mercury. After 15 June 1957 the team used a meteorological section team located near Alamo, Nevada, to supplement the Camp Mercury data. EDR provided film badge service for the fallout team personnel. Activities at Camp Mercury were subject to the AEC Rad-safe procedures. The following conclusions were reached as a result of Project 50.3:

- The radar section proved that radar could detect and track atomic detonations at ranges up to and beyond 100 miles under atmospheric conditions like those encountered during Operation PLUMBBOB.
- The standard military radar equipment could both locate ground zero and determine nuclear cloud rise rate.
- The fallout prediction method tested could be used for tactical situations.

4.2.2 Project 50.4 (Evaluation of Water Decontamination Methods)

The purpose of this project was to study water solubility characteristics of radioactive bomb debris and to evaluate a number of procedures for removing these contaminants from water. It was conducted by the U.S. Army Engineer Research and Development Laboratory. Approximately five personnel were involved. A more detailed discussion of this project is included in the PRISCILLA shot volume.

4.2.3 Project 50.5 (Evaluation of Shielding for Engineer Heavy Equipment)

The purpose of this project was twofold: first, to determine the attenuation of residual gamma radiation (from fallout and neutron-induced activity) by shielding heavy equipment operating in a large, uniformly contaminated field, and second, to evaluate the effective uses of this equipment in clearing (decontaminating) land areas. Although project personnel were present for shots LASSEN through SHASTA, the tests were conducted only in relation to shots BOLTZMANN and WILSON. The Army Corps of Engineers provided the project

personnel. At shot BOLTZMANN, areas 100' X 100' and 30' X 100' were decontaminated on D+8 and D+9 days, respectively. At shot WILSON, radiation protection readings were taken at H+9 hours and on D+1, areas 100' X 100' and 30' X 100' were decontaminated. The preliminary results (200) are shown in Table 4-4. These results indicate the degree of protection provided and extent of decontamination. It is obvious from the exposures indicated that both operations involved entrv into full radiological exclusion areas requiring full anti-contamination clothing, respiratory protection, and monitoring. Although no documentation has been located, the vehicle must have been contaminated and would have required washdown or isolation until activity reduced below 7 mR/h.

4.2.4 Project 50.6 (Protection Afforded by Field Fortifications)

Army Engineer personnel dug the fortifications. Although only shot PRISCILLA was involved, project personnel were present for shots WILSON through OWENS. Twenty-seven unmanned emplacements were provided as follows:

Machine Gun Emplacement5Two-man Foxhole10Modified Two-man Foxhole2Offset Foxhole (covered)5Offset Foxhole (open)3Hasty Shelter2

The Army's Ballistic Research Laboratories installed pressure-time gauges in the machine gun and offset foxholes. AFSWP Project 2.4 instrumented all the emplacements for nuclear radiation. The radiation readings were time-sensitive so that entry to the experimental area soon after the shot would be required. Additional details are provided in the PRISCILLA shot volume.

4.2.5 Project 50.7 (Test of Ordnance Material)

This was conducted to test items of ordinance equipment under the blast, thermal, and radioactive effects of nuclear explosions. Throughout PLUMBBOB, this project served to investigate the following specific areas. Table 4-5 shows personnel participation:

OPERATION	BOLTZMANN	WILSON
GZ Region traversal: Maximum indicated intensity (outside vehicle Maximum indicated intensity (inside vehicle Average operator exposure rate		90 R/h 10 R/h 1.4 R/h
20 Hour exposure to 500 mR free-field: Outside free field dos≋ge Outside dosage on tractor Inside dosage at operator's position	- -	970 R 840 R 80 R
Decontamination Average intensity in 100' X 100' area before decontamination	1.5	0.336 R/h
Average intensity in 100' X 100' area after decontamination	0.44	0.306 R/h
Average intensity in 30' X 100' area before decontamination	2.6	0.416 R/h
Average intensity in 30' X 100' area after decontamination	1.35	0.374 R/h
Direct measurement Free-field intensity Intensity inside cab Intensity or hood	- -	0.42 R/h 0.023 R/h 0.23 R/h
Preliminary analysis of the data yielded the fol	llowing tentat	ive results:
PROTECTION FACTOR*	BOLTZMANN	WILSON
GZ region traversal - near GZ 2500' out 20 hour exposure to 500mR	(PF)* - -	(PF)* 13 16 12
Free-field Decontamination operations Direct measurements	-	1 4.5 18
DECONTAMINATION FACTOR		
100' X 100' area 30' X 100' area	(DF) 0.29 0.52	(DF) 0.91 0.91

Table 4-4.	PRELIMINARY	RESULTS OF	PROJECT	50.5.
------------	-------------	------------	---------	-------

*PF equals outside dose rate/inside dose rates.

DF equals average dose rate after/average dose rate before.

SHOT	ARMOR RADIATION TESTS	FOXHOLE TESTS	VEHICLE DAMAGE TESTS	FUZE TESTS	NUMBER OF PROJECT PERSONNEL
FRANKLIN	x		X		3
LASSEN	x		x		3
WILSON	X	x	Х		3
PRISCILLA				x	3
DIADLC 1*	· _				3
HCOD	x	х	X		2
DIABLO II*					2
ЈОНИ *					2
KEPLER*					2
OWENS*					2
STOKES*					3
SHASTA*					3
DOPPLER*					1
FRANKLIN PRIME*					1
SMOKY			×		1

Table 4-5. PROJECT 50.7 PARTICIPATION IN PLUMBBOB.

and the second se

2 - 41 - 5

*These shots are included since the Desert Rock VII and VIII Final Report (200) lists personnel as participating. However, no mention of these shots was made in the narrative of that reference. Since this project is related to AFSWP Projects 1.8 and 2.4, the personnel shown may have participated with AFSWP on those shots.

- Radiation tests the shielding effects of armored vehicles and armor materials against gamma and neutron radiation. This effort was related to AFSWP Project 2.4, which used some of the same vehicles. The U.S. Army Ballistics Research Laboratory (BRL) conducted this phase of the project.
- Foxhole tests The protective value of armored vehicles placed over revetted and unrevetted foxholes. This effort was related to AFSWP Project 1.8, which used the same vehicles. Continental Army Command (CONARC, now Training and Doctrine Command, TRADOC) conducted this phase of the project.
- Vehicle damage tests The effects of blast on five Ontos (light armored vehicles). This effort was related to AFSWP project 1.8. Detroit Arsenal (now Tank and Automotive Research and Development Command) conducted this phase of the project.
- Fuze tests The effects of neutron radiation on component parts of rocket and shell fuzes. This effort was conducted by Diamond Ordnance Fuze Laboratories (DOFL, now Harry Diamond Laboratory, HDL).

Radiation tests evaluated the protective effect of armor at shots FRANKLIN, LASSEN, WILSON, and HOOD. For each test, an array of equipment was used consisting of three tanks, three Ontos vehicles, two solid armor hemispheres, and two hemispheres of laminated armor. At each test, every item was placed at the same radial distance from ground zero. The radial distance was 1800 feet for FRANKLIN, LASSEN, and WILSON, and 3000 feet for shot HOOD. Personnel from AFSWP Project 2.4 provided and installed the instrumentation for this project. Gamma ray detectors, low, medium, and high energy neutron detectors, gamma-sensitive film badges, and gamma-neutron dosimeters were placed inside hemispheres and within the vehicles in locations corresponding to erew positions. The tests resulted in the determination of a transmission factor for gamma and neutrons for each vehicle or hemisphere. The more technical results are reported under AFSWP Project 2.4. Foxhole tests were conducted at shots WILSON and HOOD. Although the project was intended to study both revetted and unrevetted foxholes, only the unrevetted were used at PLUMBBOB. Two-man foxholes were dug both end-on and side-on to ground zero. The foxholes were then covered with Ontos vehicles and tanks in side-on and face-on configurations. Some foxholes were left uncovered to serve as standards for comparison. The effects of blast, thermal radiation, and ionizing radiation were then noted. In some cases, the vehicles were dragged across foxholes, by the blast wave, caving them in and thus damaging them. In those cases where vehicles remained in position, thermal and ionizing radiation had a lesser effect than on unprotected foxholes.

Vehicle damage tests were also conducted. Ontos vehicles were positioned at varying distances from ground zero at shots FRANKLIN, LASSEN, WILSON, and HOOD. Jeeps were also placed at these shots, but the jeeps were part of AFSWP Project 1.8. At FRANKLIN and LASSEN, no vehicle was damaged even though severe damage was predicted for vehicles close to GZ. At WILSON and HOOD, on the other hand, damage varied from light to severe, depending on distance from GZ. M-48 tanks were used at shots WILSON, HOOD and SMOKY. These were the same vehicles used in AFSWP Project 2.4. No blast damage was experienced by the tanks in WILSON and HOOD. However, at SMOKY one unmanned tank, placed at 1,231 feet from GZ, was rolled on its top and severely burned. The tank was not economically repairable. Also at SMOKY another tank, placed 2,840 feet from GZ, was undamaged.

Fuzes for bombs, rockets, artillery shells, and hand grenades were tested on Frenchman Flat during shot PRISCILLA. The test items were buried in shallow trenches dug at distances of 1,200, 2,400, and 3,500 feet from GZ and located close to the neutron detector line described in AFSWP Project 2.3. The project was to ascertain the effects of neutron radiation on grenade initiators and fuze electronic components. The activities described above show the following:

- Entry to forward areas was required prior to the shots involved in order to construct foxholes and to place vehicles, instruments, and fuzes.
- Photographs available (200) indicate that entry was made into the blast zone surrounding the shot subsequent to detonation.

- The use of vehicles on more than one shot indicates that personnel entered the shot area after the shot; to recover vehicles and move them to other test areas.
- Entry into the shot area after the burst to read dosimeters and instruments and to collect film badges was also required. These activities would provide multiple occasions for exposure to ionizing radiation. Participants would be subject to both Desert Rock and AEC Rad-safe procedures. Desert Rock provided film badging and radiological monitoring support.

4.2.6 Project 50.8 (Detection of Atomic Burst and Radioactive Fallout)

This project had purposes which were related either to fallout prediction procedures or to equipment testing:

- To test the capability of Army units to predict and monitor fallout using standard Army instruments or research items available for testing
- To determine specific requirements for weather data necessary to predict radiological fallout patterns
- To determine the suitability of standard equipment and research items available to the U.S. Army for detecting the horizontal location of surface ground zero, determining the height of the burst, and estimating the yield of atomic detonations
- To determine the organization and equipment required at Army, Corps, and Division levels to predict and monitor radiological fallout
- To determine the capability available of radar equipment to acquire and track targets and guided missiles through an atomic cloud and fireball.

Shot participation for Project 50.8 is shown in Table 4-6. The following organizations provided guidance and troops for the projects:

SHOT	DATE	PARTICIPATING AGENCY	NUMBER OF PERSONNEL ASSIGNED
WILSON	18 JUN 1957	ALP DEFENSE BOARD: APTILLERY BOARD	557
PRISCILLA	24 JUN 1957	ALL ORGANIZATIONS LISTED IN TEXT	557
CQULOMS A	1 JUL 1957	ARTILLERY BOARD (optical instruments only)	557
-000	5 JUL 1957	ALL	557
DI 48LC	15 JUL 1957	41L	557
JOHN .	19 JUL 1957	AIR DEFENSE BOARD; ARTILLERY BOARD	557
KEPLER	24 JUL 1957	ALL	557
OWERS	25 JUL 1957	ALL EXCEPT CHEMICAL CORPS	557
PASCAL	26 JUL 1957	ARTILLERY BOARD (sound ranging only)	557
STOKES	7 AUG 1957	à <u>l</u>	557
SHAS-A	13 AUG 1957	ALL	557
DOPPLER	23 AUG 1957	AIR DEFENSE BOARD	557
SMCKY	31 AUG 1957	411	357
SALTLEC	2 SEP 1957	41	105
WHEELER	6 SEP 1957	ARTILLERY BOARD	105
LAPLACE	3 SEP 1957	ARTILLERY BOARD	105
FIZEAU	14 SEP 1957	ARTILLERY BOARD	105
RENITOR	15 SEP 1957	ARTILLERY BOARD	50

Table 4-6. PROJECT 50.8 PARTICIPATION IN PLUMBBOB.

• The U.S. Army Air Defense Board and Artillery Roard* provided one Air Defense Board test and evaluation unit, one Artillery Board test and evaluation unit, and one Test Director detachment.

1

- The U.S. Army Chemical Corps provided both ground and aerial radiological monitoring parties
- The Air Weather Service Provided one Air Weather Service detachment.

1. 1. 1. 1. 1. I.

Within the Army combat arms and branches, boards were appointed to evaluate and test new and proposed items of equipment, as well as doctrinal techniques and concepts appropriate to that arm or branch.

• The U.S. Army Artillery and Missile Center provided one field artillery observation battalion consisting of communications, survey, sound, flash, and radar personnel; three field artillery meteorological sections, one tactical support center detachment, one fire support coordination center detachment, and one Army aviation detachment.

The following fallout prediction procedures, as devised by various military services and agencies, were tested during Project 50.8:

- The Navy Radiological Defense Laboratory ".ethod used fall rates and the path of various size particles to predict a "hot line" of expected contamination.
- The Air Weather Service method plotted 10,000-foot wind vectors from GZ and enclosed an area between GZ and the end of the vector to estimate arrival time of fallout. Results were fair for area coverage. After the first few hours, arrival times were inaccurate.
- A method outlined in Technical Manual 23-200 (Capabilities of Atomic Weapons) used ellipses from GZ based on one scaled wind vector from the surface to the top of the cloud. Results were poor, both quantitatively and qualitatively.
- The Chemical Corps method assumed uniform cloud distribution and plotted separate ellipses for each 5000-foot wind level. Qualitative results were good but quantitative results were only fair.
- The Army Command and General Staff College method scaled predetermined density contours on the wind hodograph. Direction and area coverage results were good.
- The U.S. Weather Bureau method plotted wind vectors in increments of 10,000 feet, and used the area enclosed by vectors as the fallout area. Qualitative results were fair.

The various agencies involved tested fire control center optical and plotting equipment; an experimental camera (AN/TVS-1); an infrared, photo-electric, light detecting device (AN/GAS-1); the AN/ASH-4 Bhangmeter (pressure-measuring device); the sound ranging set GR-8; radars AN/MPQ-10, AN/MPQ-21, AN/FCS-33, AN/FPS-36; and an experimental fire adjustment radar. The following results at the time are listed to indicate the scope of experimentation achieved:

- Horizontal locations of atomic detonations were made by flash and sound equipment. Horizontal location could have been made by radar in the special case of radar tracking of atomic projectiles.
- Height of burst was determined by the AN/TVS-1 camera when line-of-sight was maintained. Range capability was estimated at under 25 miles.
- It was decided that yield could be determined by the AN/ASH-4 Bhangmeter, but this item required considerable development.
- The radar set AN/MPQ-21 displayed some technical capability to detect and track atomic clouds. However, no corrections with yield or fallout were reliable.
- A suitable tactical method existed to provide a qualitative fallout pattern for small yield weapons (below 40 KT).
- None of the methods tested were suitable to provide quantitative fallout isodose patterns.
- A quantitative system of the fallout prediction must consider time and space of variation of the wind and large scale vertical motions of the atmosphere.
- Air burst atomic clouds did not cause too much difficulty with regard to attenuation of, or interference with, radar signals.
- Ground survey provided more detailed results than aerial survey but was severely limited in the area that could have been monitored in given time.

- Aerial surveys were required to provide rapid determination of fallout direction and contamination.
- The then standard military instruments were unsatisfactory for use in aerial survey due to the slow response time in a rapidly changing intensity area.

4.3 TROOP OBSERVER INDOCTRINATION PROGRAM

The troop observer indoctrination program enabled observer personnel to witness the effects of nuclear weapons during and following a nuclear detonation. The troop observer program consisted of two parts: official observers, and troop packet units from six continental armies plus the Air Force. This was an important phase of the exercise since these personnel later disseminated first hand information acquired at these tests. In view of this fact, a very detailed program of orientation was established, including lectures, films, pre-shot tours of the Desert Rock display area, and post-shot tours of the same area. All troop observers not previously trained in the area of special weapons were required to participate in this orientation program. Other observers at the exercise were from three programs sponsored by the Operation Coordination Visitor Program and coordinated with the joint AEC/DOD Visitor's Bureau. Though the success of the observer program was affected by unfavorable weather and other factors which often delayed firing, most observers (via completed questionnaires) recommended continuation of the troop observer program.

4.3.1 Projects 50.2, 52.2, 53.3, and BOBCAT

These observer projects operated to acquaint representatives from the Armed Forces with the effects of nuclear weapons and to allow them to observe a nuclear detonation. Personnel selected to participate in these projects normally included troop, aircraft, and ship commanders, staff officers whose duties would require familiarity with such weapons, and members of fire support units who would plan the employment of nuclear weapons, i.e., American civilian and Canadian military observers also participated. The Canadians (BOBCAT I through III) did not possess security clearances for all of the information presented and were briefed separately. For PLUMBBOB, the following Desert Rock observers are listed (200):

Army	2849
Navy	93
Air Force	246
Marine Corps	106
Civilian	56
Canadian	316
TOTAL	3666*

The program for observers consisted of an 3-hour orientation in special weapons and follow-on classes in special advanced subjects. The orientation was mandatory for those people who had not previously received similar training. Subjects of instruction included the AEC testing program, security, and radiological safety, as well as technical service project participation. Visits to equipment displays before and after the shots were included, as were visits to the areas of earlier shots. During Desert Rock VII and VIII, 1,435 observers attended the mandatory 8-hour pre-exercise orientation class and 1,613 attended the voluntary special weapons classes.

A AMANANA A

•

~ 二日日本市 大学学校 御外後に しきょうい おいちがならなる

To experience the close effects of a nuclear detonation, some volunteer observers occupied trenches at least six feet deep, located far enough from ground zero to meet the safety criteria for overpressure, nuclear radiation, and thermal radiation. Most other observers watched shots from the vicinity of News Nob. After the shots, some observers were conducted to the equipment display areas. In addition, standard observer grouping, rostering, and convoy procedures for Camp Desert Rock were followed (see Figure 4-1).

4.3.2 Operation Coordination Visitors' Program

1

The Operation Coordination Visitor Program had three subdivisions during Operation PLUMBBOB: The Foreign Observer Program, AFSWP Visitor Program, and an observer program whereby personnel from the local bases (Indian Springs, Nellis, and Lake Mead) could witness shots. This visitor program was coordinated and augmented with the Joint AEC-DOD Visitor's Bureau personnel when required. Likewise Operation Coordination personnel augmented he Joint AEC-DOD Visitor's Bureau

^{*}The totals shown reflect more than the number of individuals observing the test because observers were sometimes present for several shots and were counted as observers for each shot.

ROSTERING

Staff supervision of grouping and rostering observers was considered a dual responsibility of S-2 and S-3. S-2 was responsible that all rostered observers had the proper security clearance. S-3 was responsible that all properly cleared observers were grouped and rostered to see a shot.

The following procedure was found to be the most effective: Prior to arrival of observers, S-3 estimated the number of briefing groups required and the anticipated vehicle requirements for each shot, provided S-2 with a break-out of convoy serials to include respective vehicle numbers and capacitics. The size of the briefing or orientation groups was dictate by the seating capacity (500) of the auditorium and the size of training aids being used. From this information, S-2 prepared security identification cards with space for observer's signature, briefing croup number and vehicle number. Cards were filed in vehicle order. As observers reported, they were initially processed through Visitors Bureau and into S-2 office. Each observer gave S-2 an official cooy of nis orders and signed is identification card with grouping and vehicle numbers. The orders were filed in vehicle bundles, from which stenciled rosters were prepared with escort officer's name added. Stencils were proofed and certified by S-2 to insure proper clearance. Approximately eight copies of each roster were needed for each convoy movement into the Nevada Test Site. In the event it was necessary to re-roster for special situations, observers were re-routed through S-2.

CONVOY PROCEDURES

A physical check of personnel in each convoy moving into and out of the Nevada Test Site was accomplished by the Camp Mercury security personnel.

To save time and avoid congestion at the entrance to the Test Site, DoD personnel adopted the practice of checking the convoyt at Camp Desert Rock and escorting them through gates 1 and 2 at Camp Mercury.

The following procedures were found to be most effective in controlling convoys to the forward area: Five copies of all rosters were required to be turned in to DD Security a minimum of six hours prior to the departure of the convoy. Vehicles were spotted in convoy order with ten by ten-inch signs A-1, A-2, etc., taped in the right front windshield of each vehicle. Designated escort officers for each vehicle were briefed thirty minutes prior to loading time and given two copies of the vehicle roster. As observers loaded, each Escort Officer checked off individual names. At the announced time, Escort Officers read lined names of absentees on both copies of the rosters. Since no changes could be made on the resters, envone arriving after this time could not go with the convoy. Escort Officers added namer of drivers (who were all badged) and entered the total number present on the two rosters. As the DoD Security representative came by to check the bus, one copy of the roster was presented to him, and the other copy was retained by the Escort Officer until his return from the forward area and then turned over to 5-3 as a permanent record. In case of vehicle breakdowns, personnel could be loaded into a spare vehicle by merely exchanging vehicle. numbers. Vehicle loads could also be consolidated by grouping resters and vehicle numbers on the one vehicle being used for consolidation.

Figure 4-1. STANDARD OBSERVER GROUPING, ROSTERING, AND CONVOY PROCEDURES FOR CAMP DESERT ROCK (200).

at times when official observers were present at the Nevada Test Site. Foreign observer visitors sponsored by the Department of Defense witnessed four atomic detonations during PLUMBBOB: the BOLTZMANN, JOHN, PRISCILLA, and SMOKY shots. Observers from local military bases (Indian Springs Air Force Base, Nellis Air Force Base, and Lake Mead Base) witnessed shots throughout the series. These observers were not badged, but entered the test site on a roster basis, were escorted as a group to the observation point, and returned to their bases immediately after witnessing the shot. This program was highly successful and afforded many of the troops, directly and indirectly supporting PLUMBBOB, an opportunity to witness a shot. A total of 342 local military observers, not including Desert Rock, witnessed shots.

4.3.3 Shot JOHN Observer Program.

"The Commander, Army Air Defense Command, accepting the responsibility, requested and received permission to place six [volunteer] observers at ground zero at H-hour for Shot JOHN . . . Prior to the shot, all observers attended a combined technical briefing at Indian Springs Air Force Base. No adverse effects to the observers were noted." (200) Since this 2 KT explosion was at 18,500 feet altitude, these individuals did not receive any appreciable ionizing radiation.

4.4 TROOP MANEUVERS AND TESTS

The military services took advantage of the nuclear test series to exercise their units in actual nuclear environments. During shot HOOD, the Fourth Marine Corps Provisional Atomic Exercise Brigade observed the detonation from trenches and then conducted a planned maneuver (Project 52.1) involving the use of helicopter airlift and tactical air support. Detailed troop activities are discussed in the shot volume for HOOD.

A unit from the 1st Infantry Regiment, 4th Infantry Division (Fort Lewis, Wachington) was formed to conduct a military maneuver at shot SMOKY. Members of this unit observed shot DOPPLER from trenches, prepared defensive positions northwest of the SMOKY GZ, and then, after the SMOKY firing,

conducted the air-lifted assault. This troop exercise (Project 50.1) is described and analyzed in detail in the shot volume for SMOKY.

Members of a provisional company from the 82nd Infantry Division (Airborne) were assembled to participate in a test of troop reactions to nuclear blasts. These troops were initially scheduled to observe the SMOKY detonation and then perform the test. However, the radiological fallout situation predicted for SMOKY led to postponement of the testing phase until shot GALILEO. Troops observed shot SMOKY from News Nob. A more detailed discussion of this is included in the GALILEO shot volume.

4.5 TRAINING PROJECTS

In conjunction with the nuclear testing at the Nevada Test Site, three radiological training projects were established under the supervision of the assistant Rad-safe Officer. These training projects were designed to familiarize the participants with radiological monitoring techniques under the realistic conditions available at the test site. The largest of the three projects was the establishment of the Camp Desert Rock Rad-safe School, which trained 417 personnel as radiological monitors.

UNITS

PERSONNEL

Permanent Party	84
Sixth U.S. Army CBR Survey Teams	89
4th Marine Provisional Brigade	180
2nd En, 5th Marine Division	16
Infantry Battle Group	30
Canadian Infantry (Queens Own Rifles)	3
XVIII Airborne Corps Pathfinders	14
AEC	1
TOTAL	417

This training course consisted of 18 hours of formal instruction followed by several days of practicing monitoring techniques in contaminated areas

of the Nevada Test Site. Nine U.S. Sixth Army chemical, biological, radiological (CBR) survey tenms received field experience in conducting radiological surveys in contaminated target areas subsequent to shot days. These exercises were conducted from 25 May 1957 to 18 August 1957. The average length of stay for an individual was 11 days.

Another training program run during this period was the Navy's radiological safety monitoring program (Project 51.1), sponsored by the Bureau of Yards and Docks. Approximately 120 individuals from all parts of the world were brought to the Nevada Test Site for training planned to coincide with shot BOLTZMANN. This shot was delayed, however, and the training exercises had to be held in an area of low contamination containing debris from the 1955 test series (TEAPOT). All participants in this project, except for three, had to depart without witnessing a shot.

 $\lambda = \{\lambda_i\}_{i \in I}$

-

ÿ

ちっというちゃくし、どうちょう、 、「いち」の方がらをなるまたいで、 ちょうとう

The Air Force also had a radiological survey project (USAF Radiological Defense Training, Project 53.4) which was sponsored by the Radiological Defense School located at Lowry Air Force Base, Denver, Colorado. Instructors from the school were stationed at Nellis AFB where they conducted classes in radiological survey monitoring. Students from continental air bases attended the classes at Nellis AFB, after which they viewed a shot at the NTS. The students then conducted radiological survey monitoring in the target area of the shot where they were participating. Areas to be surveyed were first marked with stakes. Monitors then proceeded down the staked sectors toward ground zero, reporting dose rates encountered at mileages indicated on vehicle odometers. The dose rate readings were radioed to control stations where they were integrated into isodose rate maps. Desert Rock Rad-safe monitors were present to enforce the radiological safety criteria and provide technical assistance if necessary.

4.6 DESERT ROCK SUPPORT ACTIVITIES

1

The command organization for Camp Desert Rock was shown in Figure 2-4. The troops assigned to the Camp Desert Rock organization were called permanent party personnel although, with the exception of a small caretaker crew, they were only present at Desert Rock during the operational period of a Desert Rock exercise. The Camp Desert Rock staff activities included all those functions

necessary for administration, finance, security, and logistics, and for planning - the Desert Rock activities to be conducted in the forward area of NTS as an adjunct to nuclear tests. The staff also provided supervision for all the various related special activities necessary to operate the garrison and support the field activities.

These personnel frequently entered the NTS forward areas--before, during, and after the nuclear tests--in support of troop maneuvers, troop tests, training projects, and technical service projects. Any occasion for entry into the test site posed the same problems in varying degree: Rad-safe support, transportation, communications, medical support, and mess facilities. These problems existed whether the entry was made by a monitoring team or by an engineer construction battalion. This section illustrates some of the more important activities.

Radiological safety personnel had numerous occasions for providing support to operations or for being in the forward area. The Rad-safe section provided monitors for any entry into Radex or limited Radex areas. In addition, they provided film badges to all Desert Rock personnel entering NTS. In exercises, they would be among the first to enter a contaminated area to determine, by means of monitoring or radiological survey, the extent of contamination. In line with these duties, they were often among the last to leave the maneuver or display area to ensure that all other participants had left. They also monitored personnel and equipment leaving the areas to determine the need for decontamination. Monitors were provided hy the 50th Chemical Platoon, which also provided the personnel to operate a field decontamination station near News Nob.

The 84th Engineer Construction Battalion was required to support troop maneuvers, tests, and the observer indoctrination program. They constructed trenches for observers and project personnel at many of the shots. For example, Figure 4-2 shows the trenches located in the northern portion of the test site. (The insert shows the trench area for PRISCILLA in Frenchman Flat.) Display areas required some engineer construction. Test areas were prepared for troop tests such as the HumRRO test as described in SMOKY and GALILEO shot volumes, which required an infiltration course (crawl under barbed wire) and a dummy mine field. Although construction sometimes occurred in areas exposed to radioactive contamination from earlier tests, the nuclear activity had decayed or had either

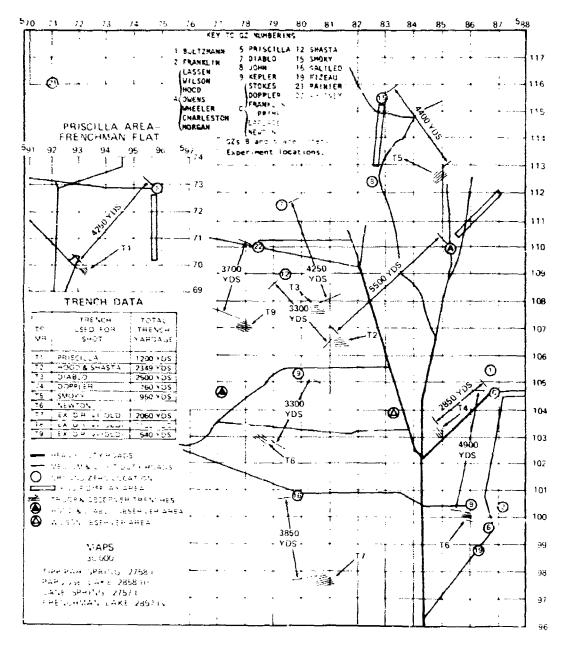


Figure 4-2. TRENCHES IN OPERATIONAL AREA, NTS.

been scraped away or covered to the point that these areas were no longer designated Radex or limited Radex areas. However, the potential for some degree of both external and internal exposure would still exist. The engineer construction activities also involved Rad-safe, communications, transportation, and medical support.

Desert Rock communications support in the forward area was provided by the 232nd Signal Company and some attached signal units. Support included essential fixed and mobile tactical communications, pictorial and photo-dosimetry services, plus necessary maintenance and supply of signal items of equipment such as radiac meters for Exercise Desert Rock VII and VIII. Some of the dose received by signal equipment repair technicians can be attributed to the radiological calibration sources used in conjunction with their equipment. The extensive wire communications to numerous points in the NTS forward area required installation of more than 1,200 miles of wire during PLUMBBOB. Installing of this wire required entry into the NTS forward area before and after nuclear tests, as well as troubleshooting and maintenance during shots and their related Desert Rock operations, several radio nets supported each shot. These included a Rad-safe net, a road guard net, and an ambulance and emergency net.

Signal units also planned for television coverage of one shot, SMOKY. Equipment was installed and calibrated to allow the military maneuver activities to be viewed and relayed. A late decision to switch to an alternate maneuver area, however, rendered the pre-sited equipment ineffective so that no television ecverage was obtained. The 2nd Signal Platoon did provide black and white photo coverage of activities throughout the various activities in Desert Rock VII and VIII.

Military Police personnel were required to enter the NTS forward area frequently throughout Desert Rock VII and VIII. This was to augment the traffic control provided by the AEC eneckpoints at the main gate and at Yucca PESS. In addition, Desert Rock military police were used to man traffic control points on entry roeds, at maneuver areas, and at motor-park and pick-up points which supported troop maneuvers and projects. The traffic control teams accompanied monitoring teams into shot areas after the detonation to establish a checkpoint at the 20 mR/h point on the access roads. No vehicular traffic was permitted beyond this point.

Another permanent party activity requiring frequent NTS entry was the public information program. Personnel from this activity were often present during reconnaissance, rehearsals, and photographic sorties. They also accompanied troop maneuvers, observed shots, and visited trench and equipment display areas.

Transportation Battalion personnel had an opportunity for exposure before, during, and after the shots since they were the prime source for personnel movement to and from the test areas (See Figure 4-1).

The 526th Ordnance Company personnel were frequently in the test area. Their duties included movement of tanks and other vehicles to the demonstration locations before the firings, and some post-shot recovery.

Quartermaster detachment personnel were responsible for providing field rations, gasoline, and water to troops throughout the test site. Consequently the forward echelons could be expected to receive some radiation dose.

The Eighth Field Hospital provided on-scene doctors, first aid personnel, and ambulance services. For those who worked with the Desert Rock was equivalent to those of the maneuver personnel they were safeguarding. The exposure opportunity for those who worked with the Desert Rock troops in the forward area was equivalent to that of the maneuver personnel they were safeguarding.

à

ŧ

The 21st Helicopter Squadron aviators and crew members were often in the test areas to shuttle troops, high priority cargo, and dignitaries.

Finally, all Desert Rock personnel, even if their duties did not normally require leaving the camp area, probably had an opportunity to witness at least one shot since it was customary to offer personnel not assigned onsite duties (e.g., finance) the opportunity to watch a shot in the test series which they supported.

CHAPTER 5 DOD PARTICIPATION IN NTO OPERATIONS

5.1 INTRODUCTION

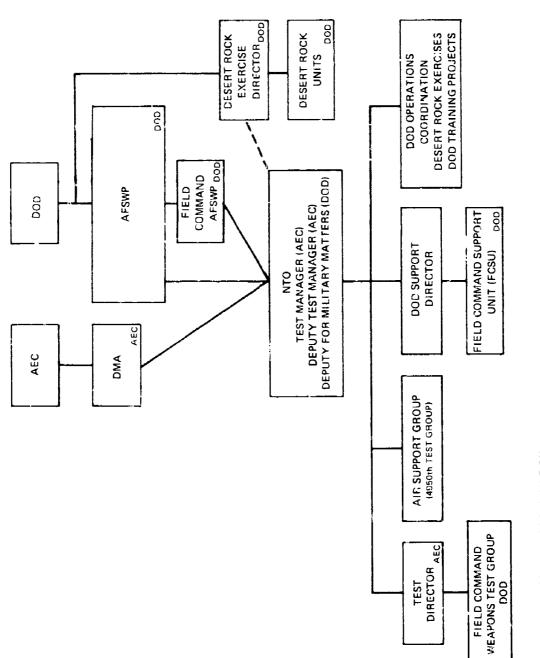
The Atomic Energy Commission developed new weapons of requisite yield, variety, military utility and deliverability, and manufactured weapons for storage in the defense stockpile or for delivery to the Armed Forces. In 1957, to advance this effort, the AEC continued to test its designs of nuclear devices in Operation PLUMBBOB. Also included were five safety experiments to verify design safeguards against accidental nuclear detonations and one non-nuclear detonation to study plutonium contamination. Although these AEC programs as such were carried out mainly by AEC and AEC contractor personnel, DOD personnel assisted in many of them, and in addition, carried out many programs of their own within the NTO. These latter, sponsored by AFSWP, concentrated on the military effects of nuclear weapons such as blast damage to military equipment and the like.

5.2 DEPARTMENT OF DEFENSE OPERATIONS WITHIN THE NTO

The DOD was interested in AEC's conduct of full-scale tests of the output characteristics of nuclear weapons (such as blast and nuclear radiation) and their effects on various military targets under varying conditions. Such tests were essential for planning the use of weapons, preparing military defenses against nuclear weapons, and searching for desired characteristics of new weapons. The DOD military effects programs and projects at Operation PLUMBBOB were planned and coordinated by the Armed Forces Special Weapons Project (AFSWP) (Figure 5-1). At Operation PLUMBBOB, AFSWP had several responsibilities:

- Directing the field conduct of the experiments
- Coordinating all military participation in the tests
- Providing logistical support to the AEC and the Armed Forces.

The Field Command Weapons Test (FCWT) group under AFSWP performed nine programs which considered the effects of radiation on military personnel, equipment, and structures. AFSWP was represented by the Deputy Test Malager for Military Matters



6

. . . .

4

;

Figure 5-1. DOD OPERATIONS, PLUMBBOB.

,

i

)) 1

- - LIAISON AND COORDINATION

within the joint AEC/DOD test organization. This Deputy for Military Matters served under the Test Manager. He represented the Commander, Field Command, AFSWP, and provided staff assistance to the Test Manager on subjects involving DOD participation and support. He also performed liaison between AEC and DOD agencies on policy and operational matters, and was responsible for military administration such as management of military property and funds. The Field Command Support Unit (FCSU), which came under DOD direction, provided general and technical support to the agencies, activities, and participating personnel at Operation PLUMBBOB. The Air Force Special Weapons Center (AFSWC), the air support group under the Test Manager, provided all aviation support. The DOD Coordination Group, acting as a staff agency for DOD, coordinated training and observer programs.

5.2.1 Armed Forces Special Weapons Project (AFSWP) Military Effects Programs

The Chief, AFSWP (now the Defense Nuclear Agency) planned an integrated program of military-effects tests based on the continuing study of the needs of the Armed Forces for data on the effects of nuclear weapons. In September 1956 the Chief, AFSWP directed the Commander, Field Command, AFSWP to do the following (260):

- Execute the military effects test phases as a joint AEC/DOD endeavor
- Coordinate military assistance and participation in support of the AEC
- Coordinate operational, training, and troop observer participation
- Coordinate Federal Civil Defense Administration participation in the military effects program.

Table 5-1 lists the PLUMBBOB shots on which each project actually participated. There were 43 projects in the weapons-effects test program and they participated in 24 of the operational shots. Participation was not always as planned because of such factors as instrumentation difficulties and changes in yield or firing schedules (127).

Program	Program 1 Blast and Shock Effects	Program 2 Nuclear Radiation Effects	Program 3 Effects on Structures and Equipment	Program 4 Biomedical Effects	Program 5 Effects on Aircraft Structures	Program 6 Electro- magnetic Effects, Service Equipment, and Material	Program 8 Thermal Radiation Effects	Program 9 Support Photography
PROJECT 57								
BOLTZMANN		2 5,2.7. 2.10		4.2	5.1,5.3. 5.4,5.5	6.4,6.5		9.1
FRANKLIN	1.1	2.1,2.3, 2.4,2.5, 2.6		4.1	5.1,5.2, 5.5	6.3,6.4 , 6.5		9.1
LASSEN		2.1,2 3, 2.4,2.5, 2.6,2 7, 2.10				6.2,6.3, 6.4,6.5	8.2,8.3a	9.1
WILSON	1.1	2.1,2.2, 2.3,2.4, 2.5,2.6, 2.7,2.8, 2.10		4.1,4.2	5.1,5.5	6.2,6.3, 6.4,6.5	8.2,8.3a	9.1
PRISCILLA	1.1,1.3, 1.4,1.5, 1.7	2.1,2.3, 2.4,2.6, 2.7,2.8	3.1,3.2, 3.3,3.4, 3.5,3.6, 3.7,3.8	4.1,4.2, 4,3	5.1,5.4, 5.5	6.1,6.2, 6.3,6.4	8.1,8.2, 8.3a, 8.3b	9.1
COULOMB A Safety Experiment								
HOOD	11	2.2,2.3, 2.4,2.5, 2.6,2.7, 2.6,2.10		42	5.3,5.4, 5.5	6.2,6.4, 6.5	8.2	9.1
DIABLO		2.7,2.8, 2.10		4.2	5.1,5. 3 , 5.4,5.5	6.2,6.4, 6.5	8.3a	9.1
JOHN	11	2.3,2.5, 2.9,2 10			5.5	ô.4	8.3a	9.1
KEPLER	1 1,1.2	2.7.2.10			5 1,5.3, 5.5	6.4,6.5	8.3a	9.1
OWENS	1 1,1.2	2.1,2.2, 2.3,2.4, 2.5,2.7, 2.10			5 1,5.5	6.2,6.4, 6.5		91
PASCAL A								
STOKES	1.1 1.9				5.1,5.2, 5.6	6.4		9.1
SATURN Salety Experiment								

Table 5-1. DOD TEST GROUP PROGRAMS AT PLUMBBOB INDICATING PROJECTS AT EACH SHOT (1957)

シャー しょうき

.

.

τ.

Program	Program 1 Bizst and Shock Effects	Program 2 Nuclear Radiation Effects	Program 3 Effects on Structures and Equipment	Program 4 Biomedical Effects	Program 5 Effects on Aircraft Structures	Program 6 Electro- magnetic Effects, Service Equipment, and Material	Program 8 Thermal Radiation Effects	Program 9 Support Photography
SHASTA	1.1				5.3,5.4, 5.5			9.1
DOPPLER					5.3,5.4, 5.5	6.4		9.1
PASCAL B Safety Experiment								
FRANKLIN PRIME					5.5	6.4		9.1
SMOKY	1.8,1.9	2.3		4.3	5.3,5.4, 5.5	6.4	8.30	9.1
GALILEU	1 1,1.9			4.3		6.4		9.1
WHEELER						6.4		9.1
COULOMB B Sately Experiment								
LAPLACE		2.0,2.2, 2.3,2.10				6.4		9.1
FIZEAU						6.4,6.5	ĺ	9.1
NEWTON	1.9					6.4		91
RAINIER		Ţ				6.4		9.1
WHITNEY	11,1.9							9 1
CHARLESTON	1.1,1.9					6.4		91
MORGAN	11		[65		9 .1

Table 5-1, DOD TEST GROUP PROGRAMS AT PLUMBBOB INDICESTING PROJECTS AT EACH SHOT (1957) (Continued)

Program 1 - Blast and Shock Effects

Blast and shock measurements were made on 13 events. Eight projects dealt with phenomenology, ground motions, loading of structures, and effects of terrain. They were fielded by the Ballistic Research Laboratories, the Naval Ordnance Laboratory, Stanford Research Institute, Sandia Corporation, the Air Force Special Weapons Center, and the Air Force Ballistic Missile Division of the Air Research and Development Command.

The blast and shock program for Operation PLUMBBOB had the following objectives:

- Thoroughly document the time history of overpressure in the ground range between 50 psi overpressure and ground zero on a typical nuclear detonation.
- Extend that data out to the lower pressure regions (about 6 psi), in order to have continuity for a complete pressure-distance curve.
- Obtain records of overpressure and dynamic pressure versus time throughout the precursor region on a number of shots.
- Measure the variation with time, depth, and ground range of underground effects resulting from overpressures higher than 50 psi incident on the ground surface.
- Measure air-induced underground pressures on large, buried objects of different flexibilities in the high-pressure region as a function of depth and ground range.
- Obtain data on overpressure and dynamic pressure versus time in the region of precursor formation over a variety of terrain.
- Obtain measurements of the influence of gullies, washes, mounds, etc., and of gross terrain features on damage to military equipment.


Ballistic Research Laboratories (BRL) measured overpressure and dynamic pressures during 12 shots of Operation PLUMBBOB (98). In these experiments, 233 overpressure-time measurements were made on self-recording P_t -gauges (as shown in Figure 5-2) and 57 dynamic self-recording dynamic pressure time q-gauges were used. All the q-gauges were essentially the same used during previous operations except for five experimental models. Figure 5-3 shows a typical gauge installation. Instrumentation was placed at different locations on the blast lines. For each of these locations, accurate surveys were made, holes were dug, cement foundations were poured to hold the gauges, the gauges were installed, and the calibration checked. Eleven shots were instrumented for precursor waveform information. One hundred twenty-seven P_t -gauges were fielded on nine shots to record pressure-time and peak pressures. Thirty-one dynamic pressure gauges were fielded to record pressure-time data.

.

Naval Ordnance Laboratory (NOL) measured airblast phenomena by means of a prototype system consisting of parachute-supported canisters containing a self-recording mechanical pressure and timing system as shown in Figure 5-4 (166). The systems were deployed on shot OWENS by means of rockets and on shot KEPLER by means of a balloon. An account of the activities required for fielding the system will be given in the individual shot volumes.

Air Force Ballistic Missile Division (AFBMD) of the Air Research and Development Command (ARDC) fielded twelve self-contained shock gauges and protective canisters to study the spectra of ground shocks on five PLUMBBOB events (165). After surveying, the following sequence of events took place to install the shock gauges:

- Excavation of a 27-inch to 36-inch cubical hole at the desired pressure range
- Placement of a protective canister (400 pounds total weight) (as shown in Figure 5-5)
- Placement of backfill around the canister
- Placement of the gauge, (130 pounds) (as shown in Figure 5-6), in the canister
- Placement of the polished record plates (two per gauge)



. <u>.</u>.(

A set of the second states and the second seco

ŝ:

A STATE OF STATE

Figure 5-2. SELF RECORDING P_t GAUGE.



Figure 5-3. CONTRACTOR-INSTALLED TOWERS FOR OLD AND NEW MODEL Q-GAUGES.




Figure 5-4. PRESSURE AND TIMING SYSTEM.

ł



Figure 5-5. TYPICAL PLACEMENT OF PROTECTIVE CANISTER.




Figure 5-6. PROJECT 1.9 SHOCK SPECTRA GAUGE.

- Careful placement and bolting of the canister lid (rough handling might have excited the gauges)
- Placement of three layers of sandbags over the lid for thermal and nuclear radiation protection.

Recovery of the records was accomplished by moving or sweeping sandbag debris from the cover, unbolting and removing the lid, removing wing-nuts from the gauge, and slipping out the polished record plates.

At shot PRISCILLA, airblast measurement, ground acceleration, stress, and strain measurements were made in the high pressure region, while 68 buried structures (drums) were fielded to study the factors affecting the transmission of air-induced ground pressures and loading (303;302). An account of the activities required for fielding these measurements is given in the PRISCILLA shot volume.

On shot SMOKY, measurements were made to determine the effects of rolling, steep slopes, and rough terrain (99;98). A summary of the field activities is contained in the SMOKY shot volume.

Program 1 personnel from AFSWC (102) and Sandia (252) participated only at shot PRISCILLA; SRI personnel participated on shot PRISCILLA and SMOKY; NOL personnel participated only on shots KEPLER and OWENS; AFBMD personnel participated on five shots; and BRL personnel were on 11 shots. Going from one shot to another, project personnel and supervisory AFSWP staff personnel worked at various tasks throughout the Nevada Test Site. In doing their work--layout, construction, installation, dry run operation, and recovery of data or instruments--personnel could have passed through or worked in areas with measurable low-level radiation from previous events which had only incidental relationship to their participation in individual shots.

Program 2 - Nuclear Radiation Effects

Nuclear radiation effects experiments were installed on twelve of the PLUMBBOB events. The program comprised ten projects in the following five areas:

(1) Neutron-Induced Radiation. New weapons of major tactical importance introduced amplified nuclear radiation effects. One such amplified effect, which is of particular importance to land forces, was the generation of neutroninduced radiation fields of such intensities as to have a direct influence on tactical ground operations. Military planning for the tactical employment of nuclear weapons in land warfare created the need for a reliable method of predicting the neutron-induced field from low air burst tactical weapons. As a result, a major effort for study of this problem was scheduled for Operation PLUMBBOB to obtain experimental data needed for the development ϵ° satisfactory prediction methods. Objectives of the neutron-induced soil activity studies on Projects 2.1, 2.2, 2.3, and 2.5 were to determine the following:

> • The neutron-induced gamma activity in three types of American soils and in constituent soil elements was a significant contributor to induced soil activity.

.

the set of the

医外的 ピー

3

EN COLUMN

NAME AND ADDRESS OF

東京山谷

• The neutron flux and spectra gave rise to the induced soil activities both as a function of distance from ground zero and as a function of depth beneath the surface.

(2) Initial Nuclear Radiation. This was studied by projects 2.3, 2.5,2.9, and 2.10 to measure the following:

- The neutron flux, spectra and total neutron dose for weapons of potential tactical interest
- The initial gamma dose rate as e function of time and distance for several events
- The variation of neutron and gamma dose and gamma dose rate with time as a function of altitude and distance to determine the effect of the air-earth interface
- The nuclear radiation dose sustained by the aircraft crew in the delivery of an MB-1 air-to-air missile.

(3) Radio Wave Attenuation. Studies of the radio wave attenuation caused by the ionized volume generated about the burst point of a nuclear

detonation were conducted by Project 2.7 to:

- Proof test the proposed system for Operation HARDTACK nuclear-radiation-data telemeter (HARDTACK was conducted the next year).
- Obtain basic information on the radio wave attenuation problem under nuclear burst conditions to permit a more complete understanding of this phenomenon.

(4) Nuclear-Radiation Shielding. Determination of the shielding effectiveness of the Program 3 structures was part of the overall program to determine the suitability of these structures as shelters in atomic warfare. Similarly, the measurement of the shielding afforded by foxholes, machine gun emplacements, and personnel shelters was part of the continuing Army program to develop improved field fortifications. Nuclear-radiation shielding was studied by Project 2.4 through determination of the gamma and neutron shielding characteristics.

(5) Instrument Evaluation. As the neutron hazard from newly developed weapons increased, the need for a neutron personnel dosimeter became more evident. Instrumentation proposed for use in making nuclear radiation measurements at very high altitudes during Operation HARDTACK was proof tested. The problem of telemetering this data from these altitudes was studied as well. Instrument evaluation was performed by PLUMBBOB Projects 2.6 and 2.8 to evaluate the performance of:

- The IM-93 beta-gamma radiation-survey meter under nuclear test field conditions
- Specially shielded DT-60/PD and IM-107/PD dosimeters and standard AN/PDR-43 and AN/PDR-44 survey meters in the measurement of equivalent body dose and dose rate.

U.S. Army Chemical Warfare Laboratories (ACWL) fielded the experiments necessary for the investigation of the induction of gamma-emitting radioisotopes in the soil caused by five different PLUMBBOB nuclear detonations (252). The following three test soils were used on Project 2.1:

- Dade fine sandy loan, which has a high silicon content and low mineral content
- Chester loam, which has a strong aluminum concentration and a fairly high manganese content
- Nevada Test Site soil, which has a large sodium component, significant aluminum and manganese content, and is the natural terrain over which the detonations at Operation PLUMBBOB took place.

To evaluate the effect of the water in these soils, the moisture content was carefully controlled in all specimens. The soils exposed were one cubic yard specimens. The exposure station is illustrated in Figure 5-7.

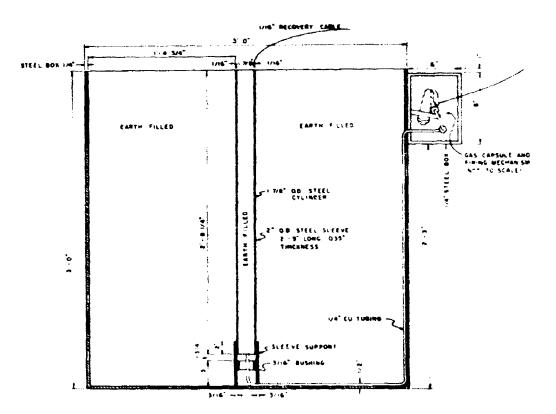


Figure 5-7. CROSS-SECTIONAL DIAGRAM OF AN EXPOSED SOIL SAMPLE.

The cylindrical column in the center of the sample was so constructed that, following the detonation, the soil sample could be ejected from its tubular container and recovered by means of a cable leading out of the exposure area (Figure 5-8).


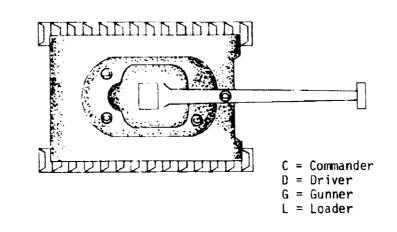


Figure 5-8. OVERALL VIEW OF MONITORING RIG.

For Project 2.3 ACWL measured the neutron flux and spectra for the devices used in nine evenis (287). ACWL personnel also performed the Project 2.4 neutron- and gamma-shielding tests on structures, shelters, fortifications, and M-48 tanks (Figures 5-9 and 5-10) for six shots (308).

U.S. Navy Radiological Defense Laboratory (NRDL) fielded Project 2.2 on four shots (118). This project studied the nature of radioactivity, especially the problems associated with induced radioactivity in soils near ground zero. Figure 5-11 shows a cutaway drawing of a typical sample container. Figure 5-12 shows a photograph of a typical station with three of the containers with hoops that were used for helicopter pickup. In addition, they measured the induced radioactivity in an M-48 tank on shot HOOD.



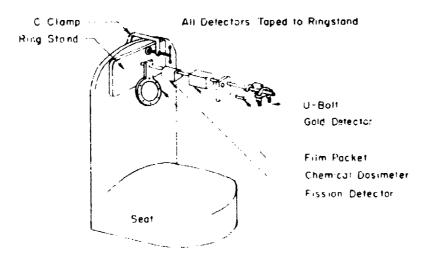
ť,

24

114 212

Л,







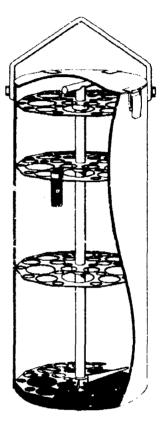


Figure 5-11. CROSS-SECTIONAL DIAGRAM OF ALUMINUM SAMPLE CONTAINER.

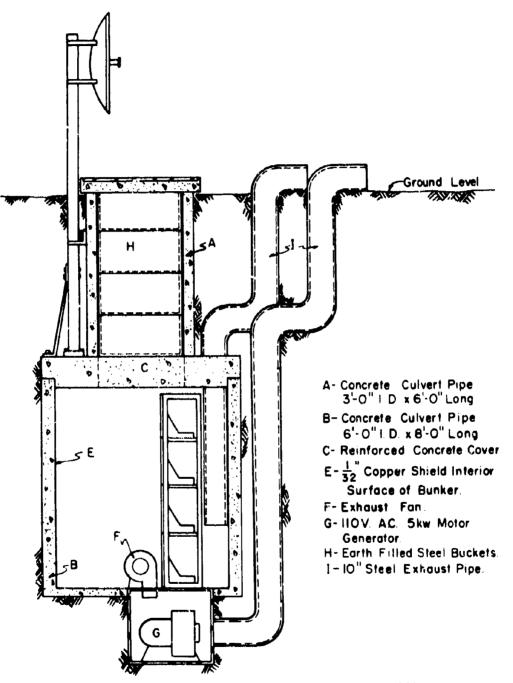
U.S. Army Signal Research and Development Laboratory determined the initial-gamma intensity versus time and distance on the ground and in the air for Project 2.5 on seven shots (109). A second part of this project measured the neutron-induced gamma activity from shot OWENS. Tissue-equivalent tactical neutron dosimeters as well as a standard radiac meter (1M-93) were fielded on five events by the Army Signal R&D Laboratory in Project 2.6 (115).



Figure 5-12. THE 500-YARD STATION AT SHOT WILSON LOOKING TOWARD GROUND ZERO.

U.S. Naval Research Laboratory (NRL) fielded Project 2.7 on eight events (167). Transmitters in the frequency range of 160 to 9,850 mc were located in shielded bunkers (Figure 5-13) to transmit radially outward from GZ, such that the transmission path went through the fireball. Receivers were installed in Building 400, about 12 miles from the various ground zeros (Figure 5-14).

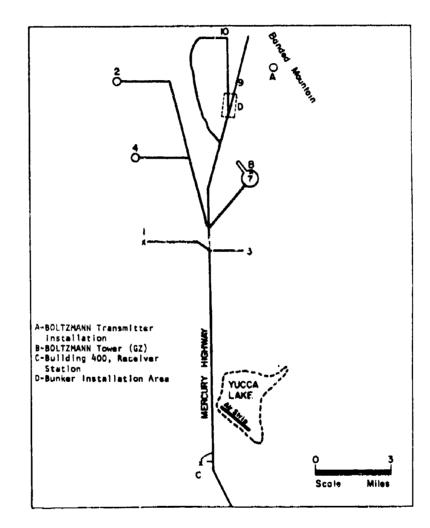
U.S. Navy Material Laboratory, for Project 2.8, participated in four events (138). Between H+45 minutes and H+2 hours, masonite phantoms were loaded with DT-60/PD and IM-107/PD dosimeters (Figure 5-15) and AN/PDR-43 (XN-1) and AN/PDR-44 (XN-1) rate meters (Figure 5-16). After the dosimeters were exposed to H+6 1/2 hours on shot DIABLO to H+56 hours on shot HOOD, they were recovered and the data interpreted.



à

.

Figure 5-13. TYPICAL BUNKER INSTALLATION.



4

ан - тока, т

- Warden and a Chile

あたいた

ALL NOT


ġ

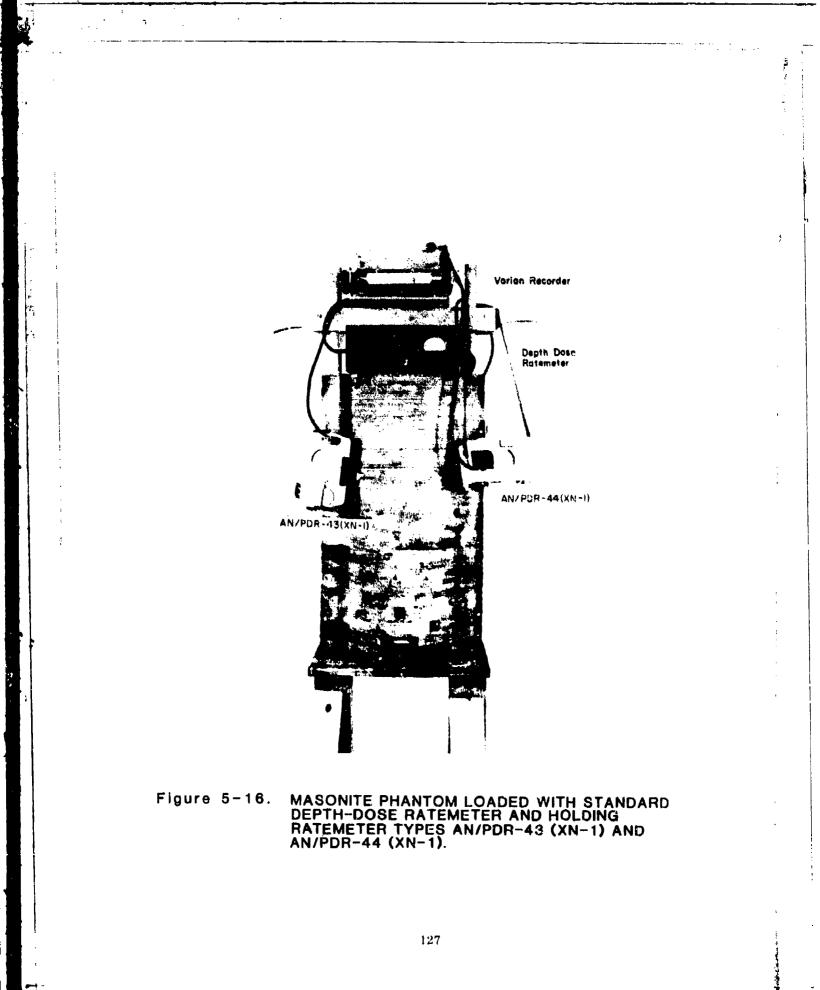
ì

.

٩.,

Figure 5-14. RELATIVE POSITIONS FOR TRANSMITTERS AND RECEIVERS FOR SHOT BOLTZMANN.





Air Force Special Weapons Center (AFSWC) participated in Project 2.9 with three F-89 all weather interceptor aircraft and successfully delivered a live MB-1 air-to-air rocket on the JOHN event (214). The JOHN event volume contains details of this project. AFSWC also participated in nine events with Project 2.10 to measure total gamma dose, gamma dose rate, neutron flux, and neutron doses at the surface and at heights up to 950 feet to determine the effect of the air-ground interface on initial nuclear radiation (339).

.

ł

Program 3 Effects on Structures

The effects on structures were studied only on shot PRISCILLA. Eight unmanned structures were instrumented to obtain loading and response data. This program had the following objectives (127):

- To obtain loading and response data on various types of above- and below-ground structures in regions of moderately high overpressures (above 50 psi) (This was the primary objective)
- To proof-test various underground structures on a go/no-go basis
- To determine the structures' capacity to provide Class I (100-psi) and Class II (50-psi) protection as prescribed in the then current DOD Protection Construction Policy
- To obtain loading and response information from existing structures, constructed for past tests in the Frenchman Flat area, that could be recorded and subsequently analyzed.

Program 4 - Biomedical Effects

Biomedical effects were measured on eight events. Three projects were fielded by the Walter Reed Army Institute of Research, the Aero Space Medical Research Laboratories, and the Lovelace Foundation for Medical Education and Research. The purposes of Program 4 were:

- To furnish information on the effects of nuclear weapons on large biological specimens (swine)
- To evaluate the eye protection afforded by an electromechanical shutter

 To evaluate the casualty effect of missiles translated by a nuclear detonation.

Walter Reed Army Institute of Research fielded Project 4.1 (Effects of Nuclear Detonations on a Large Biological Specimen (swine)) on shots FRANKLIN, WILSON, and PRISCILLA (234). Objectives of this project were:

- To determine the effectiveness of field medical procedures in a mass casualty situation
- To investigate the effects of combined injuries from supralethal to nonlethal ranges

1-100

「「「「「」」、「」」、「」」、「」」、「」、「」、」、

1¹

ŝ,

AND A CONTRACT

- To derive the LD₅₀₋₃₀ (midlethal dose in 30 days) for a large biological specimen
- To obtain information on blast injuries in a large biological specimen
- To obtain information on thermal injuries in a large biological specimen.

The swine had been determined to be a suitable animal for the project due to size, skin and ionizing radiation response similarity to humans. Thermal, pressure, and radiation measurement as required were made in support of the project. After exposure and as soon as the radiation conditions permitted, the animals were recovered and returned to the animal hospital area. Surgical and medical treatment was administered and documentary records kept on each animal.

Aero Space Medical Research Laboratories fielded Project 4.2 (Evaluation of Eye Protection Afforded by an Electromechanical Shutter) on five shots. The purpose of this project was to evaluate the effectiveness of a high-speed electromechanical anti-glare shutter that was coupled with a flash detector and a power supply (See Figure 5-17).

Service personnel volunteers (mostly from the Tactical Air Command) viewed the detonations from a C-47 aircraft and from a trailer exposure station with protective shutters. Control rabbits, both with and without protection, were subjected to the bomb light. All exposure stations were located at slant ranges where the total energy was expected to be between 0.04 and 0.1 cal/cm² so that, in case of shutter failure, the eye would not be exposed to more than the safe

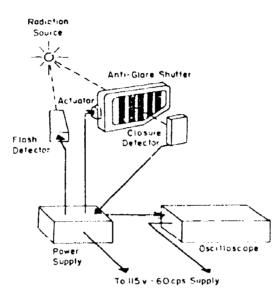


Figure 5-17. ANTI-GLARE SHUTTER SYSTEM.

chorioretinal burn threshold. The critical threshold adopted for this project was 0.004 cal/cm^2 over the first 0.1 second.

Immediately after exposure, the subject turned to a visual-testing device located slightly to the side of his position. Visual recovery was tested on either the stereocamptometer, or nyctometer, or a combination thereof. Time to recover useful vision was measured by ability to read aircraft instruments. The time of return to mesopic visual acuity was determined and recorded. Upon completion of visual recovery testing, all human subjects went to Nellis AFB for complete opthalmological evaluation.

Lovelace Foundation for Medical Educational and Research jointly fielded Project 4.3 for the Department of Defense and Project 33.2 for the Civil Effects Test Group (CETG) on three chots. The objectives were:

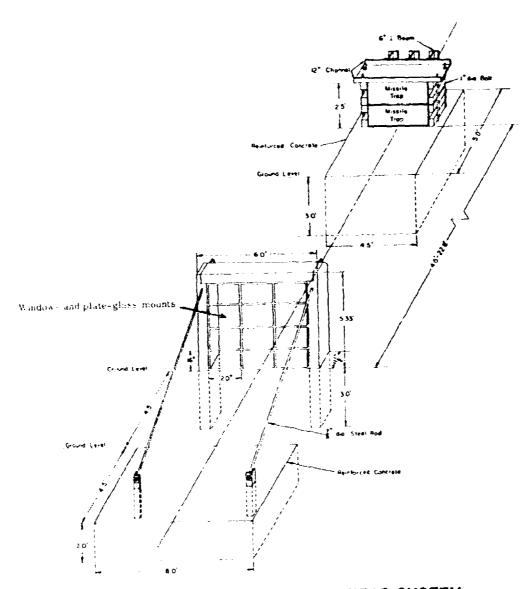
- To determine, for various dynamic pressures, the velocities attained by planted missiles, consisting of military debris at different ranges from a nuclear detonation
- 'To determine the mass and velocities of natural missiles
- To analyze all data in a manner that would aid the assessment of secondary blast casualties.

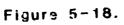
The DOD test group furnished part of the required funds and minor logistical support. One hundred fifty-five traps (See Figure 5-18), having a total missile-collecting area of about 486 ft² were employed in open regions, shelters, and houses. In addition, approximately 234 ft² of missile-absorbing material cemented to walls was used to study missile behavior in a shelter and in open areas. Secondary missiles were studied in open regions where peak overpressures ranged from about 4 to 15 psi. The effects of hill-and-dale terrain upon missile production were investigated during shot SMOKY. Missiles used in the three shots were window glass mounted in frames, marked military debris, marked gravel, marked spheres, and native stone. Displacement distances were measured for stones (weighing up to 19 kg), which were placed at various ranges from ground zero. For shot PRISCILLA, 25 stones were placed at each of seven ranges varying from 2,030 to 6,120 feet from ground zero. Each group of 25 stones was divided into five subgroups, whose average masses ranged from 0.249 to 12,442 kg.

Program 5 - Effects on Aircraft Structures

The effects on aircraft structures were studied on 13 events. The program consisted of five projects: the HSS-1 helicopter, model ZSG-3 airships, FJ-4, A4D-1, and the F-89D aircraft. The overall objective of the PLUMBBCB aircraft-effect studies was to extend the scope of available data in line with service requirements by:

- Obtaining a better definition of aircraft safe-delivery criteria for nuclear weapons
- Obtaining a better definition of thermal inputs and dynamic gust loadings resulting from nuclear blasts







 Obtaining response data from a nuclear blast for a HSS-1 helicopter and a ZSG-3 airship.

Project 5.1 (In-flight Structural Response of the HSS-1 Helicopter to a Nuclear Detonation) was under the supervision of the Navy Bureau of Aeronautics and Sikorsky Aircraft Division of the United Aircraft Corporation (317). The HSS-1 participated in eight PLUMBBOB events. Objectives of this project were:

- To measure the overpressure and gust response of the HSS-1 helicopter
- To determine the delivery capabilities of the HSS-1 helicopter for antisubmarine warfare weapons as limited by blast effects
- To obtain experimental data for the Departments of the Army and Navy related to helicopter response to nuclear blast for correlation with analytical techniques.

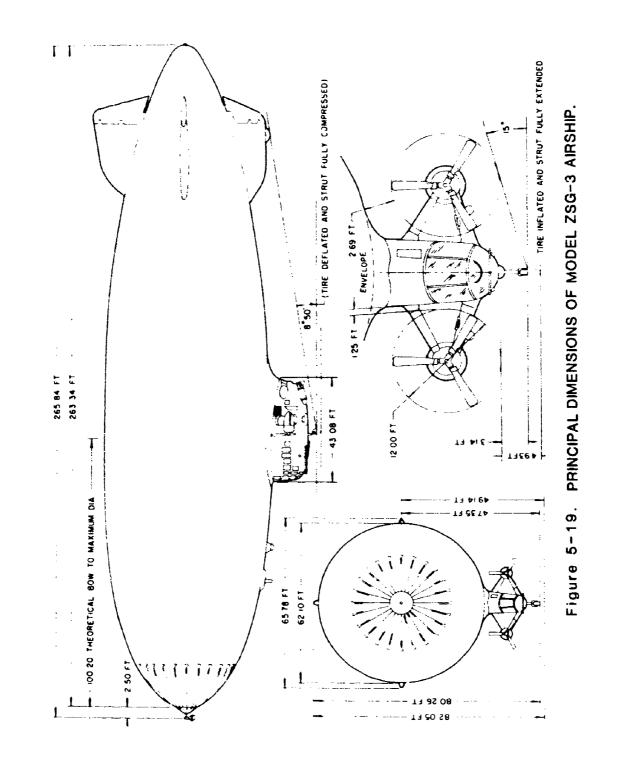
The flight conditions, aircraft positions, and results of each test are reported in the appropriate shot volume.

Project 5.2 (Structural Response and Gas Dynamics of an Airship Exposed to a Nuclear Detonation) was under the supervision of the Navy Bureau of Aeronautics and the Aeronautical Structures Laboratory of the Naval Air Material Center (151). Four model ZSG-3 airships (Figure 5-19) participated in two events (FRANKLIN and STOKES). The basic objective of Project 5.2 was to determine the response characteristics of the model ZSG-3 airship when subjected to a nuclear detonation in order to establish criteria for safe escape distances after airship delivery of antisubmarine warfare special weapons. Specifically, the test program was arranged to secure data in the following major categories:

> Dynamic response of the entire airship and its structural members to various energy input levels

たいな ひろうし ちいろうしたいかい 一切なるかちか うちまちの ちち

- Temperature rise and distribution in the airship envelope as a result of thermal radiation
- Shock wave propagation in the airship envelope.



134

ł

• Vulnerability of structural components that would restrict the weapon-delivery capabilities of the weapon system.

Airship operations were conducted with extreme difficulty. Airship K-46 was destroyed when it was torn from its mooring mast on Yucca Lake bed by a violent windstorm. Ship K-77 was lost after it became detached from the mast due to the failure of the mooring cone following the passage of the FRANKLIN shock wave. Airship K-92 was destroyed when it was torn from its mooring mast at Yucca Lake by a sudden wind. The mooring lines holding airship K-40 were released about 20 seconds before the STOKES shock arrival to obtain free-body response data. Immediately following shock arrival, the envelope ruptured forward of the car, and the airship crashed but did not burn. In spite of the operational difficulties, data were obtained and are reported in the FRANKLIN and STOKES shot volumes.

Project 5.3 (In-flight Structural Response of the FJ-4 Aircraft to a Nuclear Detonation) was under the supervision of the Bureau of Aeronautics and North American Aviation, Inc. (213). Two FJ-4 aircraft (Figure 5-20) participated on seven PLUMBBOB events. The project had the following three objectives:



Figure 5-20. FJ-4 AIRPLANE INSTRUMENTED FOR OPERATION PLUMBBOB.

- Measuring thermal and blast response of the FJ-4 aircraft to the effects of a nuclear explosion
- Correlating the experimental response data with analytic predictions in order to confirm the delivery capability of the FJ-4 aircraft
- Obtaining data to help improve methods for predicting the blast response of swept wing aircraft.

The atmospheric conditions, flight parameters, flight conditions at the time of burst and shock arrival, and the radiation data for each event are in the appropriate shot volumes.

Project 5.4 (In-flight Structural Response of the A4D-1 Aircraft to a Nuclear Detonation) was under the supervision of the Douglas Aircraft Company (316). The A4D-1 aircraft participated on seven events. Objectives of this project were the following:

- To measure thermal and blast gust response of the A4D-1 aircraft to nuclear explosion effects
- To obtain data to improve the methods of predicting blast gust response of aircraft with wings of triangular platform
- To correlate experimental response data for the A4D-1 with analytical methods for use in determining its nuclear weapon delivery capability.

The flight parameters, flight conditions at the time of burst and shock arrival, and the radiation data pertaining to each event are given in the appropriate shot volume.

Project 5.5 (In-flight Structural Response of the F-89D Aircraft to a Nuclear Detonation) was jointly fielded by the Wright Air Development Center (WADC) and the Northrop Aircraft, Inc. (297). The F-89D aircraft participated in 14 events. The primary purpose of Project 5.5 was to determine the structural response of the F-89D aircraft in-flight to the blast and thermal effects of a nuclear detonation. An Air Force F-89D was concerned with the critical air-to-air delivery problem and the capability of aircraft to deliver weapons with nuclear warheads under varying conditions of weapon yield, altitude, and aircraft characteristics. In addition, the project provided basic research data for design of future USA ' aircraft.

Program 6 - Electromagnetic Effects and Tests of Service Equipment

ę

This program consisting of five projects, was conducted in 22 of the 24 primary PLUMBBOB events. Program 6 was not involved on shots SHASTA and WHITNEY. Objectives of the five projects were to study the following:

- The behavior of pressure-actuated antitank mines under airblast loading from a nuclear detonation
- The vulnerability of three types of antitank influence-mine fuzes to a nuclear detonation
- The ground contamination pattern of a chemical land mine detonated by a nuclear blast
- The magnetic component of the electromagnetic (EM) energy radiated from a nuclear detonation as measured in the near-field region as a function of time and distance
- The effect of radiation from nuclear detonations on semi-conductor devices
- The attenuation of EM energy propagated through the cloud of a nuclear detonation
- The accuracy and reliability of a short-baseline NAROL system by using it to locate ground zero positions at ranges from 500 to 1,000 miles
- The characteristics peculiar to these pulses that might distinguish them from bomb pulses
- The nuclear radiation effects produced by a nuclear detonation on the operational and structural characteristics of components and materials in the guidance package of the Nike Hercules guided missile
- The effects of a nuclear detonation on the propagation of signals from the Nike Hercules radar system.

Project 6.1 (Minefield Clearance by Nuclear Weapons) was fielded by the U.S. Army Engineer Research and Development Laboratories and the Midwest Research Institute. Its objective was to investigate the behavior of pressure-activated antitank mines under airblast loading from a nuclear detonation. This project was done only during PRISCILLA.

Project 6.2 (Measurement of the Magnetic Component of the Electromagnetic Field Near a Nuclear Detonation) was fielded by the Diamond Ordnance Fuze Laboratories on six events. The objective of this project was to provide a record of the magneticfield component of the electromagnetic field from a nuclear detonation as a function of time and distance, including the near-field region (164). Two to five instrument stations were established for each participation at ranges of 650 to 14,400 feet from ground zero. The stations consisted of concrete-lined holes 6 to 12 feet deep in which the instrumentation sets were protected from radiation, blast, and thermal effects by burlal under sandbags.

Project 6.2a (Measurement of the Effects of Nuclear Radiation on Semiconductor Devices). The major effort for this project was on shot PRISCILLA and details are contained in that shot volume.

Project 6.3 (Attenuation of Electromagnetic Radiation Through an Ionized Medium) was fielded by the U.S. Naval Air Development Center on four events (225). Objectives of Project 6.3 were to measure the attenuation of electromagnetic radiation of various frequencies due to propagation through an ionized cloud from a nuclear detonation, and to compute the rate of removal of electrons by recombination and attachment from the attenuation measurements. An A4D-1 aircraft carried the airborne pod used to house the electronic equipment on shots FRANKLIN, LASSEN, and WILSON. An FJ-4 aircraft was used for the PRISCILLA event. The aircraft were based at Indian Springs Air Force Base.

Froject 6.4 (Accuracy and Reliability of the Short-Baseline NAROL System) was fielded by the Air Force Cambridge Research Center on 21 of the 24 primary PLUMBBOB events and had the following three objectives (203):

- Determining the position and yield of a nuclear burst as a function of distance from ground zero
- Investigating methods for isolating the electromagnetic pulse of a nuclear burst from lightning transients
- Collecting data on the nature of bomb pulse distortion which results from overland propagation.

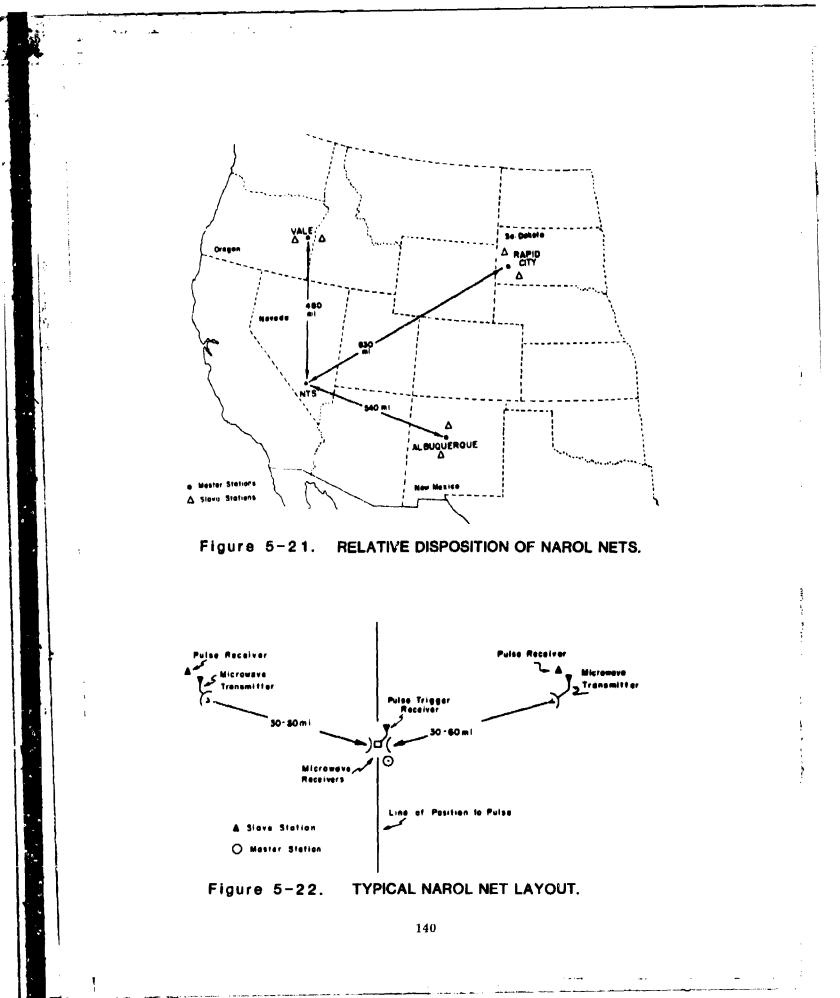
Since the distances of personnel from Ground Zero were several hundred miles (see Figures 5-21 and 5-22) there was no exposure to ionizing radiation by participants.

4

Project 6.5 (Effects of Nuclear Detonation on Nike Hercules) was done by White Sands Missile Range personnel on nine PLUMBBOB events (143). The principal objective was to investigate effects of radiation produced by nuclear-warhead detonation on the operational and structural characteristics of components, materials, and systems of the Nike Hercules guided-missile system. The specific requirements were to:

- Ascertain the radiation susceptibility of the electronic devices, circuits, and allied materials which are employed or are to be employed in the circuitry of the missile-borne guidance system
- Establish the minimum radius from the center of burst, as a function of yield for reliable operations of existing systems
- Establish the maximum radius from the center of burst, as a function of yield, for positive failure of essential components, the reliability of which cannot be feasibly improved by employing less-vulnerable materials or components
- Ascertain the effect versus time of induced radioactivity for both immediate and permanent damage
- Provide data to establish operational criteria for the tactical employment of guided-missile systems
- Validate the extrapolation of laboratory results to the magnitude of field-encountered radiation levels.

Another objective was to investigate the effects of nuclear-warhead detonation on the propagation of radar signals. In this area, it was specifically desired to:



a⁽ 「「「「「「」」」で、「「」」」というで、「」」」というで、「」」」 i. N

- Determine if attenuation effects exist at X-band frequencies about and through the fireball and convection cloud
- Evaluate the magnitude and duration of these attenuation effects
- Determine the degree of reflectivity of the radar signal from the cloud
- Obtain preliminary and planning information fcr more comprehensive laboratory and field tests
- Provide data to establish operation criteria for the tactical employment of guided-missile redar systems
- Provide design criteria for radar systems.

Program 8 - Thermal Radiation Effects

This program consisted of three projects that participated in eight events. Its objectives were:

- To investigate thermal protection for the individual soldier
- To determine the effects of thermal radiation on a standard reference material
- To evaluate laboratory methods for determining the protection afforded by uniform systems
- To test instrumentation systems.

Project 8.1 (Thermal Protection of the Individual Soldier) was fielded by the U.S. Army Quartermaster Research and Engineering Command. The major effort of this project on the PRISCILLA event and the details are contained in that shot volume.

Project 8.2 (Prediction of Thermal Protection of Uniforms, and Thermal Effects on Standard Materials) was fielded by the Naval Material Laboratory (NML) on four events (136). Its purpose was to determine the adequacy of the laboratory methods employed in the study of the effects of intense thermal radiation on materials. The primary objectives were to determine the adequacy of physical methods for studying thermal damage to materials, and to evaluate by means of a physical skin simulant, the protection afforded by clothing to personnel against intense thermal radiation. A secondary objective of the project was to compare the burns predicted from the temperatures of the skin simulant behind an irradiated fabric assembly, and the burns obtained on animals under identical exposure configurations. Project 8.2 made basic thermal radiation measurements for the use of Projects 4.1, 8.1, and 8.2.

Project 8.3a (Performance of a High-Speed Spectrographic System) was fielded by the U.S. Naval Radiological Defense Laboratory (NRDL) in six events (256). Its objective was to field-test a high-speed spectrographic system being designed for subsequent use during Operation HARDTACK for very-high-altitude detonations. NRDL and Naval Research Laboratory (NRL) high-speed spectrographs were tested. Project 8.3b (Instrumentation for Measuring Effects Phenomena Inside the Fireball) was conducted by three groups, Wright Air Development Center, University of Dayton Research Institute, and Allied Research Associates, Inc. This project had five objectives (120):

- Instrumenting tests for future use in making measurements within the fireballs resulting from nuclear detonations
- Increasin, the information available regarding the thermonuclear effects of a nuclear detonation
- Measuring the time history of the pressure, acceleration, and temperature of a nuclear burst
- Determining peak velocities by means of mechanical velocity--distance impact gauges
- Supplementing ablation data obtained in previous tests.

Because Project 8.3b was active only during shot PRISCILLA and shot SMOKY, this project is described in more detail in those volumes.

Program 9 - Support Photography

This program was primarily of a support nature and consisted of a single project which was concerned with:

 Technical photographic support of the militaryeffects programs

.

- The documentation of the overall militaryeffects program and production of an effects motion picture
- The documentation of the detonations for release through the Joint Office of Test Information, and for historical purposes
- The general photographic support of DOD projects.

The Lookout Mountain Laboratory Group from Hollywood, California, staffed by the 1352nd Motion Picture Squadron, Air Photographic and Charting Service, provided motion picture and still photography coverage. This group involved about two dozen participants during Operation PLUMBBOB. Program 9 provided camera instrumentation on ten shots of the test series as shown in Table 5-2. Approximately 75,000 feet of color motion picture film was taken at the test site for the purposes of documentation of the weapons effects program and the production of a military effects motion picture report. This footage was planned and accomplished to cover the significant features of participation of each DOD project. From this footage, a military effects motion picture was produced. То document the detonations for historical purposes and for release to the press through the Joint Office of Test Information, both color and black-and-white coverage of each detonation was done from an airborne camera station and a forward area manned camera station. This coverage consisted of both still and motion picture photography. Laboratory facilities established at the test site made it possible to process, classify, and release coverage to the press within two hours after each detonation. In general support of the participating DOD projects, approximately 5,000 still photographs were made at the test site, Immediate prints were produced for the use of project analysis.

5.2.2 DOD Support Group/Field Command Support Unit (FCSU)

The Field Command Support Unit was an organizational element under the Test Manager. The Deputy for Military Matters had operational supervision over the FCSU through the Officer-in-Charge, Field Command Support Unit. The mission of the FCSU was to provide administrative, logistical, and general support to Table 5-2. PHOTOGRAPHIC SUPPORT.

۰.

.

.)

ļ

FRANKLIN	PROJECT	RU4	PURPOSE			SHOT	PROJECT	PURPOSE
	5.2	Blimp	Blimp effects			PASCAL A	9.1	Gross-effect views
	6.3	Cloud	Cloud tracking			OWENS	6.3	Cloud tracking
LASSEN	2.10	Kytoon	Kytoon position and effects	n and ef	fects		2,10	Kytoon positions
MILSON	2.10 63	Kytoon	Kytoon position and effects	n and ef	fects		1.2	Rocket launcher and canister posítions
					<u> </u>	NHOC	9.1	Fireball photography
FRISUILLA	0.J	photu	uloud tracking Shock ways abo		··		9.1	Cloud tracking
	1. J 3. 6	Dome d	ouck-wave procouraphy Dome deflection	เบบรี สมการ ก		SMOKY	6.3	Cloud tracking
	4.1	Biomed	Biomedical photography	tography			1.8	Shock-wave photography
	8.1	Therma	Thermal effects	S	<u>.</u>		1.8	Tank-model photography
	8.2	Skin-s	Skin-simulant effects	effects		STOKES	5.2	Blimp effects
ПООР	2.1	Cloud	Cloud tracking					
	8.2	Skin-s	Skin-simulant effects	effects				
	0	DOCUMENT	АВҮ РНОТ	O ELEMEN'	E STATISTI	DOCUMENTARY PHOTO ELEMENT STATISTICAL SUMMARY	>	
<u>RC-47 (1)</u>	[]	April	May	June	July	August	September	Total
Total Time	Time	8:00	24:50	30:50	22:35	47:00	33:40	166:55
Mission T	n Time		5:25	18:20	7:45	4:10	16:50	52:30
Take-offs		å Ldgs			8 8 1 8 8	t 1 1 1 1 1 1 1 1 1 1 1 1 1 1 1 1 1 1 1		47

144

.

DOD/AFSWP project agencies, activities, and personnel participating in continental tests at the Nevada Test Site. The unit was organized as shown in Figure 5-23. Limited logistical support was also furnished to the AEC based on the authority contained in instructions for implementing Operation PLUMBBOB to the Commander, Field Command, AFSWP (260). Assistance to the AEC primarily consisted of lending special items of supply and equipment from available AFSWP material at the site. Because most of the support requirements referred to DOD projects, the FCSU performed its mission principally by direct telephone and personal contact with the Director of the DOD Test Group, the DOD Program Directors, and the Project Officers.

The principal elements and activities of the Field Command Support Unit were:

- The Communications Officer was responsible for arranging telephone and other signal services for the DCD elements participating in PLUMBBOB. The primary mission of the Communications Division was to support the test projects for and under the supervision of the Director, DOD Test Group.
- The DOD motor pool was activated on 1 April 1957 and was responsible for operational control, dispatching, and servicing all DOD-owned vehicles at NTS. Dispatch and other administrative functions were accomplished in the manner normally prescribed for any military motor pool, except that weekly issue of vehicles was made to some users on a continuing basis when justified. Motor pool vehicles were dispatched daily and provided a source of vehicles when permanently allocated vehicles were in maintenance. The vehicles were also extensively used in support of the AEC.
- The FCSU vehicle maintenance shop provided both maintenance service and repair for all DOD administrative vehicles and electric generators supplied to the Nevada Test Site. Maintenance activities included removal of vehicles from long term storage at the beginning of the operation and placement of vehicles in long term storage at the conclusion of the operation. A total of 86 generators, ranging in capacity from 1.5 to 75 kilowatts, were on hand for assignment. During peak periods of operation, a total of 38 generators were assigned. Parts support for the maintenance activities were provided by

FISCAL DIVISION SAFETY ACCOUNT PROPERTY BR PROCUREMENT BRANCH **GENERAL SUPPLY BR** SUPPLY DIVISION SPECIAL SERVICE - CONTROL PERSONNEL BRANCH PERSONNEL DIVISION FINANCE HOUSING BRANCH ALL OFFICES LOCATED IN BUILDING 200, NTS, UNLESS OTHERWISE INDICATED FIELD COMMAND SUPPORT UNIT OFFICER IN CHARGE DOD SUPPORT GROUP PROVOST MARSHAL EXECUTIVE VEHICLE TRANS. BRANCH AUTO & GENERAL MAINT TRANSPORTATION DIVISION MOVEMENT CONTROL DISPENSARY CHAPLAIN CHAPEL AREA COMMUNICATIONS

ς.

1

Figure 5-23. ORGANIZATIONAL CHART, DOD SUPPORT GROUP.

i

normal issues and local procurement. The maintenance shop was manned by one officer and 44 enlisted men.

- The General Supply Branch, Supply Division, FCSU, began operations at the NTS on 18 February 1957; it was charged with providing depot-, post-, camp-, and station-type supply support to DOD/AFSWP-participating agencies and activities, including 50 test projects. Supplies were requisitioned from military technical service supply sources, the General Services Administration, and REECo. A purchasing office for an AFSWP account was located in Las Vegas.
- The DOD Housing Office assigned accommodations to DOD/AFSWP military and civilian participants in the operation. assignments, All terminations, and related activities were under supervision of the Director, the general FCSU. Personnel Division, Continuous coordination was maintained with the REECo Housing was assigned to the housing office. personnel of the FCSU and Headquarters, DOD Test Group, on a semi-permanent basis. Since they were generally on duty at the site during the entire operational period, project personnel were provided housing as required in coordination with the commander of the DOD Test Group. Personnel were housed at Mercury, Nevada, in dormitories, huts, and trailers.
- The Commercial Traffic Branch was organized and operated in conformity with a military base or post traffic section. The branch provided courier services to the Las Vegas Municipal Airport, DOD Las Vegas Procurement Officer, and Nellis Air Force Base; made commercial carrier reservations for DOD personnel; handled packing, crating, and shipping of DOD material; received and processed incoming and outgoing shipments, and traced and expedited cargo movements.
- The Public Information Officer, Field Command, AFSWP, was placed on temporary duty at the Las Vegas Branch Office, AEC, so that he could carry out the public information mission of AFSWP in coordination with the AEC Public Information Office.
- The Deputy Surgeon, Field Command, AFSWP, directed and monitored the orientation and training program for medical officers from the

Armed Services. A total of 28 medical officers participated in this program on the basis of 14 days temporary duty at the site for each officer.

• In addition to the various groups previously mentioned, other elements provided services to base personnel. The Military Police Unit enforced military directives and civil laws on the Nevada Test Site. The unit consisted of one Army military police officer and three enlisted men. The Special Services Unit provided recreational support to all DOD military and civilian personnel, and managed facilities both on and off the test site for sports and educational activities. The Finance Unit provided travel and per diem allowances for all DOD and military personnel at NTS, although regular monthly pay was not handled by this unit.

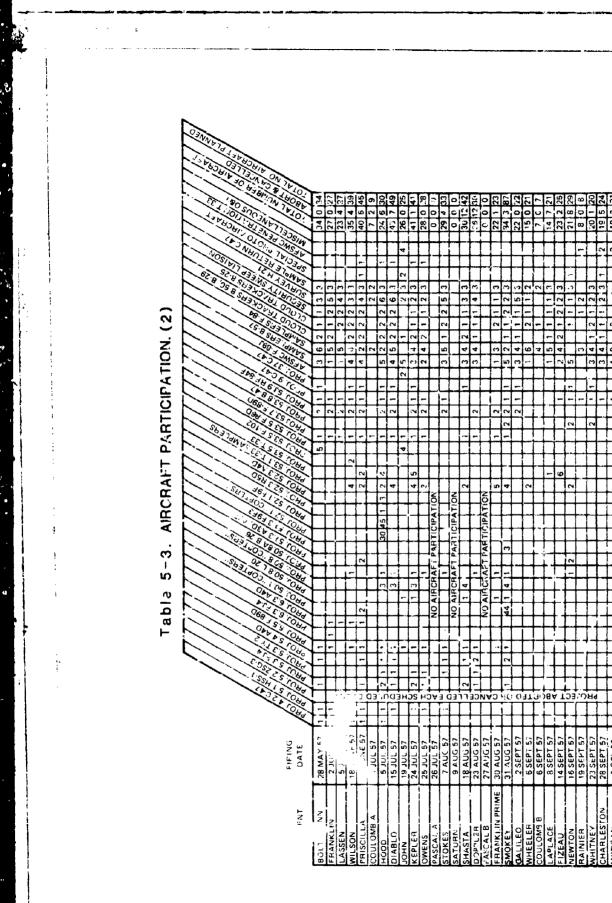
The Field Commander, AFSWP, was able to augment manpower in the FCSU with Army, Navy, and Air Force personnel. A total of 13 officers and 147 enlisted men filled specific positions. The Commanding Officer, Sandia Base, provided military as well as civilian personnel to perform specialized services. In particular, the Finance Office at NTS received six enlisted men and one civilian (during the peak operational period) and one typewriter repairman (during the closing phase of PLUMBBOB). Four enlisted men reported for duty with the DOD Medical Dispensary.

Based on the responsibilities of the FCSU, few individuals other than the military police would be expected to enter areas containing radioactivity.

5.2.3 Air Force Special Weapons Center

As field headquarters for Air Force nuclear research and development, AFSWC provided air support for the PLUMBBOB test series. This support was headed by the 4950th Test Group (Nuclear), organized at Kirtland AFB, NM, on 1 September 1956, to plan for and accomplish those portions of the nuclear test programs at the Nevada Test Site and the Enewetak Proving Ground for which AFSWC was responsible. This group participated heavily in the series (see Table 5-3):

Longe I &



149

LC.

a

8 20

3

4

2

6

 $\mathbf{\hat{v}}$

oj

TCTAL NUMBEH OF AIRCRAFT

7 OC: 57

NORGAN

- Exercising operational control over aircraft participating in or supporting atmospheric nuclear testing programs
- Collecting particulate and gaseous samples
- Providing support for aircraft of participating organizations through the 4935th Air Base Squadron, Indian Springs Air Force Base (ISAFB), NV
- Satisfying air support requirements of the AEC's test organization at the Nevada Test Site.

The 4950th Test Group was composed of a headquarters and four squadrons. The group headquarters (4900th Air Base Group, Kirtland AFB, NM) supported PLUMBBOB by providing daily shuttle service between Kirtland AFB and Indian Springs AFB. The four squadrons were:

- The 4926th Test Squadron, stationed at Kirtland AFB. The squadron, in support of the AEC, collected gaseous and particulate cloud samples following nuclear detonations. As noted in Chapter 6, members of this group received an appreciable radiation dose.
- The 4935th Air Base Squadron, located at Indian Springs AFB, operated the air base and furnished the test support aircraft. It provided housing, messing, air base operations, security, flying time for DOD personnel at the NTS, and limited air support missions. Personnel augmentation from AFSWC was provided so that the squadron could accomplish these services. The normal number of personnel (257) was increased to 410 for PLUMBBOB.
- The 4951st Support Squadron (Test) at Enewetak Atoll may have furnished some support to the tests. There is, however, no sure indication that this squadron participated in PLUMBBOB.
- The 4952nd Support Squadron, essentially an augmentation squadron, provided personnel to the buildup for the operational and rollup phases of the tests.

Test participants were required to submit air support requirements through an Air Force officer assigned to the Test Director's staff. By this means, any conflicts which arose in the use of the limited number of support aircraft were resolved by an individual in the best position to determine relative priority. The system also provided a means to ensure that civilian test participants were properly authorized to fly in military aircraft. The effectiveness of the planning, the operational procedures, and the flying safety measures resulted in 90 percent of the scheduled test missions being flown as planned (2).

TABLE 5-4

TEST AIRCRAFT UNIT TOTALS FOR OPERATION PLUMBBOB (2)

	T.O. & Landings	Total Flying Time
4926th Test Squadron	1932	2669:45
NASWF	729	963:00
Documentary Photo	47	166:55
MB-1 Project	62	85:00
WADC Element	134	125:10

Since certain units were based at Kirtland Air Force Base, the limited resources available at Indian Springs Air Force Bese could be applied to the needs of those units which had priority assignment for operational reasons. All units participating on an operational and training basis were requested to provide the 4950th Test Group with copies of their operational plans and the aircrew briefings to be used during the test (see Table 5-5).

Most test and support aircraft operated from Indian Springs AFB. Command supervision of the organizations operating from this base was exercised by a Deputy Commander of the 4950th Test Group responsible for supervising the activities of the 4935th Air Base Squadron and the Test Aircraft Unit (Figure 5-24).

Table 5-5. BRIEF DESCRIPTION OF AIR OPERATIONS. (3)

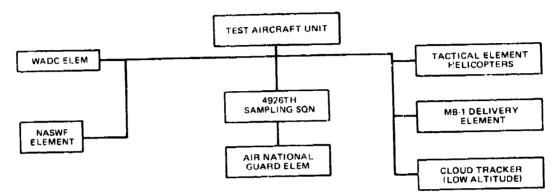
Location

day a constant

٤.

- a. Indian Springs AFB all helicopters, 8-57 sampling aircraft, L-20s, jet fighter types.
- b. Kirtland AFB multi-engine prop-driven aircraft, B-50s, 29s, 36s, etc.
- Security sweep aircraft and certain helicopters were not expected to 2. penetrate contaminated airspace and no special procedures taken other than pilots, passengers, and pherver types wore film badges.
- Multi-engine aircraft operating from Kirtland; trackers, long range cloud trackers drop aircraft, etc. also had no special procedures for pre-shot operations except as in number 2 above. 3.
- 4. Sampling aircraft (B-57s) procedures
 - a. Pre-test
 - Load filter papers Final mechanical checks 2)

 - 3) Pilot briefings (2 per plane) as to orbit levels pre-shot,
 - expected cloud height, penetration times, other aircraft, etc. Take off for pre-shot, air set up etc., to be in position at 4) H-1 hour.
 - b. Penetration phase. Underground control for time altitude and number for the altitude and number of the altitude and number of passes before returning to base. Determination of adequacy of sample for radiochemistry was based on integrating dosimeter location in the altitude and service experience. All pilots were on full internal avgen prior to, during, and after penetration. Cockpits were pressurized as normally done with no added special filters are presented as normally done with no added special filters. filters on air intakes pre- or post-compressor.
 - c. Landing phase. Aircraft landed as usual. After landing, aircraft taxied to east taxi strip (Indian Springs AFB) which is farthest strip from operations area, and parked on the east edge of pad in pre-located area. Engines were shut down, but pilots remained on full oxygen (internal) and canopies remained closed and latched.
 - d. Forklift and pickup truck with sample removal leam and R/S monitors proceed to aircraft.
 - Sample removal team removes filter papers (via forklift) and places same in sample boxes. After removal and placing in sample boxes (shielded) in pickup, forklift proceeds to aircraft cockpit. е.
 - Oxygen shutdown, canopy opened, and pilots evacuate aircraft via forklift without climbing on cutside of aircraft and transfer to nickup
 - Pickup proceeds to decontamination area where pilots off-load, then g. proceeds to sample return aircraft which then departs to UCRL and/or LASL with courier and samples,
 - Pilots monitored at decontamination facility were the to proceed through full decontamination (strip down, shower, etc.), even though no contamination may have been present. Clothing (normal flight suit) handled as necessary.
 - Aircraft decontamination proceeds at aforementioned parking location. 1. Decontamination crew washes down aircraft externally with water (firehose type) (canopy closed). Engines started and water (firehose) allowed to enter engines; waste water soaks into desert off taxi strip. Engines shut down; and wipe down of cockpit internally necessary done. Aircraft returned to flight line for necessary maintenance, preparation for next flight, etc. Decontamination levels same as in Rad-Safe operation order for vehicles, etc.
 - Helicopter procedures for nelicopters expected to be used in areas of either contaminated airspace or contaminated ground space. i.
 - 1) Pre-test interior of helicopter lined with strippable paper this takes 2 days.
 - Test use phase Passengers equipped with anti-contamination clothing and respirators. Pilots in usual flying attire. Munitor on board. Proceeds on mission and returns to choppen area. Persons on board dismount, go to decontamination area. Proceed through decontamination if necessary.
 - 3) Chopper checked for contamination external washdown in necessary. Internal area stripped of paper if necessary,
 - 4) Decontamination levels same as for all vehicles.



.

「「「「「「「「」」」」」、「「「「」」」」、「「」」」、「「」」」、「」」、「」」、「」」、「」」、「」」、「」」、「」」、「」」、「」」、「」」、「」」、「」」、「」」、「」」、「」」、「」」、「」、」、「」、」、」、

è

÷.

WADC - WRIGHT AIR DEVELOPMENT CENTER NASWF - NAVAL AIR SPECIAL WEAPONS FACILITY



The Test Aircraft Unit headquarters, manned by personnel of the 4926th Test Squadron (Sampling), was responsible for the operational control of all organizations and aircraft not permanently assigned at Indian Springs. Control of these units was effected by conducting aircrew briefings, publishing mission execution charts, scheduling flying activities, monitoring personnel radiation exposures, operating fixed and mobile ground UHF radio equipment, and maintaining a 24-hour operations section which kept all Test Aircraft Unit elements informed of pertinent shot schedules. The 4926th Test Squadron (Sampling) deployed the majority of their personnel to Indian Springs AFB to accomplish the required cloud sampling, personnel dosimetry, and aircraft decontamination. **During** Operation PLUMBBOB, pilots from the Strategic Air Command and the Air National Guard were A rear echelon of the 4926th Test indoctrinated in cloud sampling techniques. Squadron accomplished major maintenance and inspections of the Squadron's aircraft at Kirtland Air Force Base.

4926th Test Squadron (Sampling)

The 4926th Test Squadron (Sampling) was formed in April 1953 to fulfill the AEC requirements for collecting gaseous and particulate cloud samples after nuclear detonations (See Table 5-6). This unit handled all such sampling work from Operation CASTLE at Enewetak in 1954 through the PLUMBBOB Series.

The unique mission of the 4926th Test Squadron (Sampling) is reflected in its organization. In addition to executing the normal functions of a squadron operating several different types of mission aircraft, the 4926th maintained a Nuclear Applications section, whose primary function was to instrument and prepare aircraft for nuclear cloud sampling. This section was also responsible for removing the cloud samples from aircraft and preparing them for shipment to the appropriate laboratories for analysis. In addition, the Nuclear Applications Section operated decontamination and personnel dosimetry facilities.

During Operation PLUMBBOB, all periodic inspections and controlled major maintenance of F-84G and B-57B aircraft were performed at Kirtland Air Force Base. The average strength of the Kirtland Air Force Base detachment was one officer and 40 airmen. The strength of the forward element at Indian Springs Air Force Base averaged 26 officers and 130 airmen.

Aircraft	Flight Time (Hours: Min)
B-57B	796:05
F-84G	1,331:55
T-33A	541:45
Total Time	2,669:45

During Operation PLUMBBOB, the following flight times applied (2):

Of the total flying time, 175:45 hours were logged during test mission sorties. Total number of sorties flown was 1,821, which included 161 test mission sorties. A total of 1,932 take-offs and landings were recorded. There were seven aborts due to reasons other than shot cancellation. During the entire time of Operation PLUMBBOB, the 4926th Test Squadron (Sampling) had no accidents or incidents. Table 5-7 is a statistical summary of this squadron's operations at PLUMBBOB.

SAMPLE RECOVERY AND SAMPLE RETURN OPERATIONS. Table 5-6. (This information is a copy of Appendix 5 to Annex F of Operations Plan 1-67) (3) GENERAL . This Appendix outlines the sample recovery and sample return operations to be performed by the 4950th Test Group (Nuclear) during the operation. 2 RESPONSIBILITIES. (C) All cloud sample recovery operations will be the responsibility of the а. Commander, 4950th Test Group (Nuclear) and will be performed as follows: (1)The 4926th Test Squadron (Sampling) will: (a) Designate a sample Recovery Officer to supervise all sample recovery operations and control the entrance of personnel to the sample recovery area. (b) Isolate the sample recovery area. (c) Park and secure aircraft. Assist pilot from aircraft and remove all film badges. (d) (e) Provide Rad-Safe monitors for sample recovery operations. (f) Provide personnel for the recovery operation. These personnel will: 1. Mark the cloud sample pigs by aircraft number and designate whether samples were taken from right or left tanks. 2. Roll films and insert them in pigs. 3. Read and record dose rates from pigs. 4. Package pigs in wooden crates as provided by UCRL and LASL. 5. Recover, mark, and crate AFOAT-1 sample bottles. In the sample return operation, the Commander, 4950th Test Group b. (Nuclear) will provide to the Test Director through its subordinate units as follows: The 4926th Test Souadron (Sampling) will: (1)(a) Provide facilities to transport samples from the sample processing compound to the sample return aircraft. (b) Load samples on return aircraft. The 4900th ABG Support Operations Officer at Indian Springs AFB. (2) in conjunction with the Test Director's Sample Return Coordinator, will: (a) Brief sample return aircraft crews. (b) Insure that top priority is given for the departure of the sample return aircraft when released by the Sample Return Coordinator. (c) Insure that aircraft commanders understand their responsibilities for: Placement of samples, tie-down, etc. 1. Ž. The expeditious return of samples to destinations, consistent with flight safety. 3. Observing radio security. 3. PROCEDURES. Special detailed operating procedures for the implementation of the above will be prepared by the responsible unit. Copies of these SOP's will be forwarded to the Commander, 4950th Test Group (Nuclear), ATTN: Nuclear Research

5

155

Officer, prior to 15 April 1957.

	TOTAL SORTIES	MISSION SORTIES	TOTAL TIME	AV TIME PER ACFT	MISSION TIME	OTHER SORTIES	T.O. AND LANDINGS
May (11) JF-84G (6) B-57B (2) T-33 TOTAL	168 76 <u>69</u> 313	5 4 <u>1</u> 10	191:30 136:45 <u>115:15</u> 443:30	22.7 57.6	$ \begin{array}{r} 6:25 \\ 7:35 \\ \underline{1:15} \\ 15:15 \end{array} $	163 72 <u>68</u> 303	168 76 <u>76</u> 320
Juno JF-84G B-57B T-33 TOTAL	254 99 <u>94</u> 447	15 11 <u>1</u> 27	335:15 198:30 <u>154:35</u> 688:20	33.1 77.3	16:20 18:45 <u>1:10</u> 36.15	239 88 <u>93</u> 420	254 99 <u>136</u> 489
July JF-84G B-57B T-33 TOTAL	210 84 <u>42</u> 336	12 16 <u>3</u> 31	282:45 156:30 70:50 510:05	26.1 35.4	10:30 30:25 <u>3:20</u> 44:15	198 68 <u>39</u> 305	210 84 59 353
August JF-84G B-57B T-33 TOTAL	237 92 <u>67</u> 396	19 16 <u>1</u> 36	299:25 173:00 121:30 593:55	28.8 60.7	16:50 28:20 <u>1:50</u> 47:00	218 76 66 360	237 92 <u>92</u> 421
September JF-84G B-57B T-33 TOTAL	169 94 54 317	30 17 2 49	212:25122:5579:35414:55	20,5 38,7	10:40 5:55 <u>2:20</u> 18:55	139 77 52 268	169 94 74 337
to Oct 7 JF-84G B-57B T-33 TOTAL	8 4 	6 2 0 8	10:35 8:25 0 19:00		8:05 6:10 0 11:15	2 2 -0 -4	8 4 0 12
4926th TS Totals for Test	1821	161 2	669:45	522.5	175:55	1660	1932

Table 5-7. STATISTICAL SUMMARY 4926th TEST SQUADRON (SAMPLING). (2)

• بیسہ محمد

17

At the request of Headquarters, U.S. Air Force, each of fourteen* Air National Guard squadrons having secondary sampling missions was given special training. Four officers and six airmen from each squadron were ordered on active duty for two weeks and were integrated into the operations, maintenance, and nuclear applications sections of the 4926th Test Squadron (Sampling). Orientation and familiarization lectures were given and an on-the-job training program conducted to provide practical experience in aircraft instrumentation, particulate sampling, sample recovery, aircraft decontamination, and personnel dosimetry.

In the course of normal sampling mission operations, orientation, indoctrination, familiarization, and special studies were conducted for various U.S. Air Force and Royal Canadian Air Force personnel:

÷

ないので、「ない」という

· 中国市政会会の法国には、1999年の1999年の1999年、

- Personnel from the 4935th Air Base Squadron and from the Test Aircraft Unit were trained in personnel dosimetry and precautionary measures.
- Strategic Air Command pilots from Laughlin Air Force Base, Texas, were given lectures on nuclear cloud sampling techniques and radiological safety. Twelve pilots participated on actual cloud sampling missions as observers.
- Royal Canadian Air Force (RCAF) personnel, in three groups of 25 each, were indoctrinated in radiological procedures pertaining ίc the sampling mission. They observed the various phases of the operation and actually participated in aircraft decontamination operations.

Wright Air Development Center (WADC) (Projects 5.5 and 53.7)

The mission of the WADC element was to determine the structural response of in-flight F-89D aircraft to the blast and thermal effects of a nuclear detonation. This information was required primarily for the purposes of correcting or verifying the weapons delivery handbook for the aircraft and for defining its delivery capability. The WADC Element was composed of two F-89D aircraft, six pilots (two of which were at the Nevada Test Site at a given time), one enlisted man (supply sergeant), and seven civilian maintenance men.

^{*}Montana, New Hampshire, Illinois, New York, Ohio, Texas, Nebraska, Oregon, Idaho, California, Arizona, Oklahoma, Delaware, Wisconsin.

Both aircraft participated in most of the shots up to and including shot SMOKY (31 August 1957). The following flying times apply for the period from 12 April 1957 to 31 August 1957 (2):

	Flying Time	
	(Hours)	Sorties
Total Missions	125:10	134
Actual Shot Missions	30:30	29

There was only one abort during the entire period; it occurred on the STOKES event (7 August 1957). No accidents or incidents occurred during the operation.

	WRIGHT A	_	ABLE 5-8 ENT CENTER SI	ATISTICAL	SUMMARY (2)
(2) JF-89D	<u>Total Time</u>	<u>Mission Time</u>	Av Time/Acft	Mission Sorties	T.O. & Landing
April	15:25		7:42	17	
May	26.10	2:00	13:05	2	24
June	28:20	8:30	14:10	ġ	31
July	29:35	12:00	14:50	11	37
August	25:40	8:00	12:50	7	25
TOTALS	125:10	30:30	62:37	29	134

Naval Air Special Weapons Facility (NASWF) (Projects 5.3, 5.4 and 6.3)

The mission of the NASWF detachment was to obtain data on aircraft response to nuclear blast and thermal inputs for the A4D, FJ-4, and HSS-1 aircraft. Since these aircraft represent three general types not previously investigated (FJ-4, extremely thin swept wing aircraft; A4D, very low aspect ratio; and HSS-1, rotary wing), basic effects data was obtained in addition to specific data on these aircraft types. Generally, the effects prediction systems proved reliable. Data was obtained to establish the delivery capabilities of the A4D and FJ-4 aircraft for low yield weapons.

The NASWF detachment consisted of two A4-D aircraft, two FJ-4 aircraft, one AD-5, one HSS-1, one TV-2 (thirteen officers, 45 enlisted men, and 43 civilian contractor personnel). It accomplished its mission without any accidents or incidents. An average of 214 hours were flown each month from 15 April 1957 to 31 August 1957. Of this total, 118 hours per month (average) were logged during mission or practice mission flights. There were seven aborts during the test period; one A4-D standby mission due to aircraft control difficulties; and three A4-D and three FJ-4 missions due to radar malfunction or interference from other radar stations (2).

U.S. NAVY SPECIAL WE	TABLE 5-9 Eapons facility statis	TICAL SUMMARY (2)
	Average Monthly Flying Time Hours	Total Time For Test
(2) A4D	35	157:30
(2) FJ4	45	202:30
(1) HSS-1	38	171
(1) AD5	58	261
(1) TV2	38	171
	TOTAL	963
Average Mission and Practice Time F Total Mission and Practice Time for	118 531	
Average Total Time per Month	214	
Average T.O. and Landings per Mor Total T.O. and Landings for Test	162 729	
Average Sorties per Month Total Sorties for Test		143 644
Average Mission or Mission Practice Total Mission or Mission Practice Sor		94 423

MB-1 Element (Genie) (Shot JOHN)

The mission of the MB-1 Element was to test--scientifically--a "live" air-to-air nuclear rocket and to collect radiation data for operational and scientific planning. The MB-1 Element consisted of two F-89J aircraft, permanent project personnel (eight officers, four airmen, and ten civilians from Northrop) plus temporary personnel who were on site two weeks or less (two officers, two airmen, and four civilians from Douglas, Hughes, and Northrop). The first fighter delivery of a live nuclear rocket in U.S. history was achieved on 19 July 1957. From 28 May 1957 to 26 July 1957, the two F-89J aircraft assigned to the project flew a total of 170 hours. From 14 June to 26 July, each aircraft crew flew two sorties per day. A 99.25 percent aircraft-in-commission rate for scheduled missions was achieved. One practice mission was aborted. No accidents or incidents occurred during the period of the project.

TABLE 5-10 (2)MB-1 PROJECT STATISTICAL SUMMARY

28 May to 26 July 1957

(2) F-89J

Total Flying Time85:00Total Mission Time2:30Pro-rated Average Monthly Time/Aircraft22:00Total Sorties62Mission Sorties2Practice Sorties60Total Take-offs and Landings62

21st Helicopter Squadron (Detachment #1)

The mission of this unit was to conduct radiation surveys at the test site; recover rockets in remote and otherwise inaccessible areas; provide taxi service in support of nuclear tests, handle search and rescue service, and do any other necessary, special helicopter flights within operational capabilities. The 21st Helicopter Squadron was a unit of the 314th Troop Carrier Wing, Medium, Sewart Air Force Base, Tennessee. The squadron consisted of an average of seven H-21 helicopters, eleven officers, seventeen airmen, and one civilian. Squadron aircraft and crews flew a total of 737:40 hours, of which 695:05 hours were logged during mission sorties. A total of 745 mission sorties were flown. Aircraft flying time on a 30-day average was 143:35 hours. There were only two aborts during the operation. No accidents or incidents occurred (2).

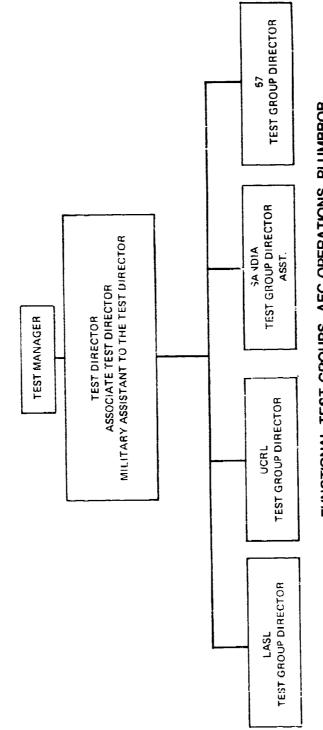
ŧ

4935th Air Base Squadron

This squadron furnished normal air base operations services to aircraft participating in or supporting the test. In addition, flying time was furnished to attached rated personnel, while aircraft and crews were furnished for security sweeps, rocket nose cone searches, sampler controls, sample returns, cloud trackers, and photo missions. The Base Communications section (which was a part of operations) provided long distance, Kirtland hotline, teletype, Western Union, commercial TWX, and cryptographic facilities for test and test support units.

5.3 AEC OPERATIONS WITH DOD INVOLVEMENT

The AEC's test programs measured the intrinsic aspects of nuclear devices. Their diagnostic measurements were directly related to the problems of weapon development. Generally, weapon (or device) diagnostics are considered in totality. Of primary importance is, of course, yield. Yield is, in final analysis, a measure of the efficiency of the system. During Operation PLUMBBOB, there were four main test groups active with AEC test programs (Figure 5-25): Los Alamos Scientific Laboratory, University of California Radiation Laboratory, Livermore (UCRL), Sandia Laboratory, and Project 57.



1



7

Į

1. 1.

i62

The AEC weapons laboratories, LASL and UCRL,* utilized the test site for field testing nuclear devices, nuclear weapon proof-testing, and special tests of nuclear materials regarding theory and safety. These laboratories primarily developed nuclear meaponry for incorporation into militarily useful systems. To develop systems for nuclear weapons it is necessary to consider the functional aspects of the weapon itself. Within their various programs, LASL and UCRL measured and analyzed their nuclear devices or weapons. Both LASL and UCRL measured yield with proven methods, including fireball photography, bhangmeter measurements, alpha measurements, and radiochemistry.

In addition to the usual measurements made for yield determination, each laboratory had specific experiments tailored to a specific detonation. In general, these experiments involved the nuclear reaction history. The laboratories utilized both their own personnel as well as those of subcontractors and other organizations. For example, LASL used the Naval Research Laboratory in one group of studies. Similarly, the UCRL effort was concerned with the same investigations. The final analysis of the experimental results was a function of the laboratory itself using the measurements made internally or by a laboratory contractor. The overall list of AEC projects for PLUMBBOB is given in Appendix A.

Many of these projects required onsite recovery operations. These were usually conducted by laboratory and associated personnel under the control of the Test Director's Rad-safe organization. Most were non-DOD civilian laboratory personnel whose recorded exposures are not a part of this document. Some DOD personnel, on assignment to the laboratories, were involved in these recovery operations. In general the only measurement (other than radiochemistry) that required prompt entry into radioactive areas was the pickup of films for estimation of alpha radiation. In cases where radiation dose rates were too high, the films could not be recovered immediately.

^{*}LASL and UCRL were both operated for the AEC by the University of California. UCRL is now Lawrence Livermore National Laboratories. Both are operated for DOE by the University of California at Berkeley.

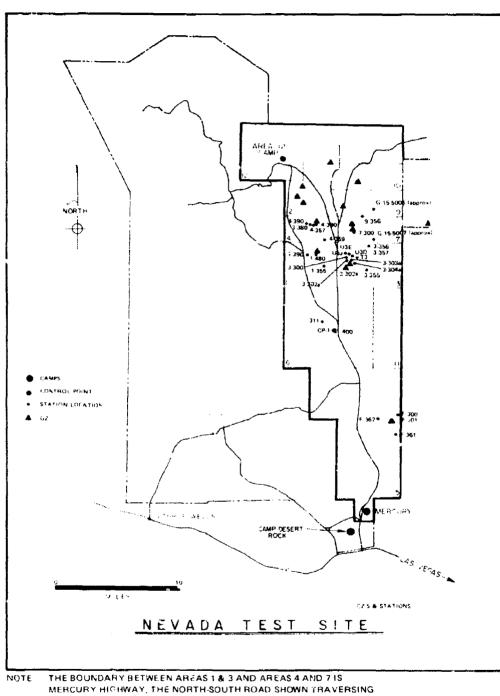
After a weaponry system has been conceived, there must be a merger of the nuclear device and system components to produce an efficient and practical weapon. Building this system into a practical weapon is the primary concern of the Sandia Laboratory at Albuquerque* which concentrated on the non-nuclear components of weapons. Through the use of fireball studies and weapons vulnerability tests, Sandia tested the reliability and adequacy of the design of weapon components.

The first concern with the development of nuclear weapons and weaponry systems is safety. During Operation PLUMBBOB, LASL and UCRL sponsored certain safety tests to verify the weapons' reliability with respect to safety.

In December of 1956, the AEC Albuquerque Operations Office, with the sanction of the Division of Military Application (DMA), asked Sandia Corporation to arrange an extensive experimental program to evaluate plutonium contamination from a non-nuclear one-point detonation--a test where a particular nuclear device is detonated at one warhead location rather than at multiple locations. Plutonium is a serious radiological hazard when deposited internally in much smaller amounts than would cause chemical damage to tissues as a "heavy metal poison." Sandia accepted and set up Project 57 to perform the experiment. Sandia also appointed the Test Director; he called together representatives of participating organizations to rule on a choice for the test site and to formulate the first experimental plans for this Project 57.

An area adjacen: to and northeast of NTS, (just northeast of Area 10, Figure 5-26), was borrowed from the Air Force for a 200-day period and designated as Area 13. Seventy square miles of the valley area and 100 square miles total were surveyed for instrument and fallout collector locations. Radiochemical analysis of earth samples confirmed the belief that there was an insignificant plutonium background from previous test operations. The one-point detonation was made at 0627 on 24 April 1957 in Area 13. A non-nuclear device was detonated to create conditions for conducting studies it. Plutonium (Pu) contamination, biological effects, and alpha decontamination procedures. The device had no

*Sandia was operated for the AEC by the Sandia Corporation, a unit of the Beil System.



いってはあったはないである。 御きをかける ちょうぼう

چ. : ای م

大学の一部になるので、「「「「「「」」」、「」

「「「二」」」

1.54

うちょうれー やみけ夢

s. .

الأورد المراوعينية الاستبطاط والموادية

THOSE AREAS. THE BOUNDARY BETWEEN AREA 2 AND AREA 9 LIES ALONG THE CENTER OF THE THREE ROADS SHOWN.

Figure 5-26. NEVADA TEST SITE WITH STATION LOCATIONS.

1 - 5

nuclear yield. Sandia Corporation provided direct operational support to Project 57 before and after detonation, as well as normal Rad-safe support to all test personnel, until completion of the experiment. REECo provided all Rad-safe support to Project 57 in Area 13 (and considerable operational support to Sandia). Project 57 performed four safety programs, 71 (Particulate Physics), 72 (Biomedical Field Study of Plutonium Inhalation), 73 (Plutonium Monitoring), and 74 (Surface Alpha Monitoring).

5.3.1 Les Alamos Scientific Laboratory (LASL) Programs

The following list summarizes the LASL programs that were active during Operation PLUMBBOB (see Table 5-11). A more detailed description is precluded by the classified nature of these projects. Most of the station locations mentioned are shown in Figure 5-26.

> • Program 10 - Hydrodynamics. This program consisted of two projects: 10.1 (Fireball Analysis) and 10.2 (Time of Arrival). It consisted of fireball studies in which photographic techniques were used to determine yield. EG&G carried out this work for LASL. Stations were fixed and used as necessary for a particular event. Recovery was required and may have taken place in radiological exclusion areas, depending on post-shot survey results. Program 10 was active for the following shots and at the following stations.

BOLTZMANN	Sta 9-356 372; G-15-5006
FRANKLIN	G-15-5007; 3-356; 372
LASSEN	372
WILSON	372
PRISCILLA	F 361; F 362; 372
ноор	372
DIABLO	372
KEPLER	4-357; 7-357; 372
OWENS	372
STOKES	9-356; 7-357; 372
SHASTA	372
DOPPLER	70357; 9-356; 372
FRANKLIN PRIME	7-357: 9;356; 372

PROGRAM	Program 10 Hydro dynar - cs	Program 11 Radio chemistry	Program 12 Diagnostic Neutron Measuraments	Program 13 Gamma Ray Measuraments	Progrem 14 ridew Instrument Developmen*	Program 15 Photophysics	Program 16 Bhangmeter Measuraments	Program 17 Electro- magnetic Messurements	Program 18 Thermal Spectroscopy	Program 19 Vuinerability Studies
PROJECT 57										
BOLTZMANN	10 1 10 2	11.1 11.2	12.1 12.2 12.4	13.1 13.2 13.3	14	15.1 15.2	16.2	17.1	18.1 18.2 18.3 18.4	
FRANKLIN	10.1 10 2	11.1 11.2	12.2 12.4	13.1 13.2	14	15.1 15 2	16.2	17.1	18.1 18.2 18.3 18.4	
LASSEN	10.1 10.2						16.2	17.1		
WILSON	10.1 10 2				14		16.2	17 1		
PRISCILLA	10.1 10.2	11.1 11.2	12.2 12.4	13.1 13.2		15.1 15.2	16.2	17.1	18.1 18.2 18.3 18.4	19.1
COULOMB A Satety Experiment		11.1 11.2	12.3	13.1 13.2		15.1 15.2		17.1		
HOOD	10 1 10 2	11 1 11.2		13 1 13.2			16.Z	1 7 1		
DIABLO	10 1 10.2	11 1 11.2		13-1 13.2	14		16.2	17.1		
JOHN		11 1 11.2					16.2	17.1		
KEPLER	10 1 10 2	11.1 11.2	12.1 12 2 12.4	13.1 13.2 13.3	14	35.1 15.2	16.2 16.4	17.1	18.1 18.2 18.3 18.4	
OWENS	10.1 10 2						16.2	17.1		
PASCAL A			12.3	13 1 13.2				17 1		
STOKES	10 1 10 2	11 1 11.2	12.2 12.4	13 1 13 2		15 1 15 2	16.2	17 1	18 1 18.2 18.3 18 4	
SATURN Salety Experiment										

Table 5-11. LASL TEST GROUP PROJECTS CONDUCTED AT OPERATION PLUMBBOB SHOTS (1957)*

*Bold print indicates projects with DOD participation

s.

PROGRAM	Program 30 Hydro- dynamics	Program 11 Radio- chemistry	Program 12 Disgnostic Neutron Massurgments	Program 13 Gemme-Ray Measurements	Program 14 New Instrument Development	Program 15 Photophysics	Program 16 Bhungmeter Measurements	Program 17 Electro- magnetic Measurements	Program 18 Thermai Spectroscopy	Program 19 Vulnerability Studies
SHASTA	10.1 10.2	11 1 11.2			14		16.2	17.1		
DOPPLER	10.1 10.2	11.1 11.2	12.2 12.4	13.1 13.2		15.1 15.2	16.2	17.1		
PASCAL B Sate'v Experiment		,	12.3	13.1 13.2				17.1		
FRANKLIN PRIME	10.1 10.2	11,1 11,2	12.2 12.4	13.1 13.2		15.1 15.2	16.2	17.1		
SMOKY	10.1 10.2	11.1 11.2					16.2	17.1		
GALILEO	10.1 10.2	11.1 11.2	12.2 12.4	13.1 13.2	14	15.1 15.2	16.1 16.2	17.1		
WHEELER				13.1 13.2				17.1		
COULOMB B Safety Experiment	10.1 10.2	11.1 11.2	12.3	13.1 13.2		15.1 15.2				
LAPLACE	10.1 10 2	11.1 11.2	12.4	13 1 13.2		15 1 15.2	16.2	17.1		
FIZEAU	10 1 10 2	11.1 11.2	12.2 12.4	13.1 13.2		15 1 15.2	16.2	17.1		
NEWTON	10 1 10 2	11.1 11.2	12.2 12.4	13.1 13.2 13 3		15 1 15 2	16.2	17.1		
RAINIER		t								
WHITNEY					14		16.2			
CHARLESTON							16.2			
MORGAN	10-1 10-2						16.2			

Table 5-11. LASL TEST GROUP PROJECTS CONDUCTED AT OPERATION PLUMBBOB SHOTS (1957) (Continued)

-

ï

SMOKY	372
GALILEO	1-355; 1-356; 372
COULOMB B	3-357
LAPLACE	7-357; 9-356; 372
FIZEAU	3-356; 3-357; 372
NEWTON	1-355; 3-355; 372
MORGAN	372

• Program 11* - Radiochemistry: This program consisted of Project 11.1 (Radiochemistry Analysis) and 11.2 (Radiochemistry Sampling). AFSWC performed the sampling and LASL performed the analysis, which resulted in the final determination of yield. The AFSWC portion of this PLUMBBOB report describes the Air Force sampling efforts which supported this program. Program 11 was active at 17 shots.

7

Ţ

ACCURATE LIVE

- Program 12t Diagnostic Neutron Measurements consisted for four projects. Project 12.1 and 12.2 were reaction studies which required personnel to enter contaminated areas to recover the experiments. Special measurements were required on BOLTZMANN and KEPLER. In these cases, a special cable extended 2,000 yards from ground zero. The cable was pulled from the 2,000-yard point to an area of sufficiently low radiation intensity so that retrieval Was possible. Project 12.3, a special study performed at safety shots only, gave some Project 12.4 was another estimate of vield. reaction study but, unlike Projects 12.1 and 12.2, it presented no recovery problems. Program 12 was active for 15 shots.
- Program 135 Gamma Ray Measurements provided basic early yield estimates and reaction history. Project 13.1 (Alpha Yield Estimates and Reaction History) was supported by EG&G and required personnel to enter contaminated areas to recover experiments. Neither Projects 13.2 (Telemetry) nor 13.3 (J-13 Explorations), both supported by Sandia, required recovery efforts in contaminated areas.

*Reference LASL J-11 letter reports.

tReference LASL J-12 letter reports.

S"Diagnostic Measurements on Operation PLUMBBOB," LAMS 2772.

The stations used by EG&G consisted of detector locations, which were serviced both before and after events, and blockhouses permanently installed from which post-shot recoveries were required. Station identification was:

۰.

1

1-300 4-300 7-300 F-300 3-300	Blockhouses
1-480 4-480 7-300	Collimated blockhouses
F-301 3-301	Detector locations
T-3 U-3d U-3j	Tower detector location Underground detector location
3A-302 3A-303 3A-304	Surface detector locations

All telemetry information obtained from Sandia measurements of reaction history was received at Station 311. In addition, there were other experiments that fell under Program 13; certain LASL experiments were placed in Program 13 even though in specific cases they involved neutron diagnostics. Of interest in this respect are the special gamma ray studies by LASL at BOLTZMANN and DOPPLER. Program 13 was active at 18 shots.

- Program 14 was involved with new instrument development by LASL which had to do with radiological monitoring. This did not require entry into contaminated areas. Program 14 was active at eight shots.
- Program 15 Photophysics analyzed the nuclear reactions using photographic techniques and required no recovery efforts in contaminated areas. It consisted of Project 15.1 (EG&G Photophysics) and Project 15.2 (LASL Photophysics). Photos were made from existing stations and bunkers. This involved recovery of film. These stations were:

BOLTZMANN	Station	7-15-5006
FRANKLIN	Station	3-15-5011
KEPLER	Station	7-15-5005
KEPLER	Station	4-380
KEPLER	Station	4-390
DOPPLER	Station	1-390
GALILEO	Station	1-390
LAPLACE	Station	1-355
NEWTON	Station	1-355

Naval Research Laboratory personnel participated in this program for shot KEPLER. Program 15 was active for 13 shots.

- Program 16 Bhangmeter Measurements produced vield measurements and required no recovery operations. Project 16.1 involved Area 1 Measurements; Project 16.2 involved Portable recorders;* and Project 16.3 involved Area 4 Measurements. Information was obtained from the EG&G bhangmeter station at the CP, which operated at all events. Additionally, station locations varied from the CP to Kingman, Arizona; Los Alamos, New Mexico; and other remote areas. Personnel participating and operating the telemetry equipment were military. This program was active for all shots with the exception of Project 57, COULOMB A, PASCAL A, SATURN, PASCAL B, COULOMB B, WHEELER, and RAINIER.
- Program 17 Electromagnetic Measurements concerned the long-range effects of electromagnetic pulses (EMP) and consisted of one project, 17.1. Experimentation was conducted at long distances and required no recovery efforts in contaminated areas. Program 17 was active at all shots except Project 57, SATURN, COULOMB B, RAINIER, WHITNEY, CHARLESTON, and MORGAN.
- Program 18 Thermal Radiation and Spectroscopy consisted of four projects. Project 18.1, 18.2, and 18.3 were performed by NRL for LASL. Project 18.4 was performed by LASL personnel. Recording for this program was done at Station

*Reference LASL J-16 letter reports.

311 and at a second (unknown) station. This program was accomplished at some distance from the contaminated areas, and so required no recovery efforts in contaminated areas. Program 18 was active for five shots.

• Program 19 - Vulnerability - entailed a specific experiment on the proximity of one weapon to another. It presented no recovery problems. This program was active for shot PRISCILLA only.

5.3.2 University of California Radiation Laboratory (UCRL) Programs

The following list summarizes the UCRL programs during Operation PLUMBBOB (see Table 5-12). A more detailed description is precluded by the classified nature of these projects. The station locations mentioned are shown in Figure 5-26.

- Program 21 Radiochemistry had the same objectives as the LASL Program 11--to determine the yield of the device. It consisted of Projects 21.1 (Analysis), 21.2 (Sample Collection, and 21.3 (Rocket Sampling). The procedures were exactly the same as for LASL except that sample measurement was done at UCRL rather than at LASL. In addition, UCRL used rocketry to collect samples from the JOHN event. Program 21 required no ground recovery near GZ. It was active for 14 shots.
- Program 22 Reaction History/Electronic was divided into four projects: 22.1 (Nuclear Radiation Measurements); 22.2 (Remote Technique Development); 22.3 (Telemetry); and 22.4 (Development Experiments). This program required personnel to enter contaminated areas in order to recover experiments. UCRL methods were somewhat different from LASL methods. The only station identified is the CP bhangmeter station. Program 22 was active for 12 shots.
- Program 23 Reaction History/Photo required personnel to enter contaminated 3as to recover experiments. It consisted of three projects 23.1 (Flow and Capacity), 23.3 (Ball and Fire, Bhangmeter, EG&G), and 23.4 (Cloud Photography, EG&G). UCRL methods were somewhat different than LASL methods. The fireball results were obtained at station 372 and possibly other locations. Program 23 was active for 12 shots.

PROGRAM	Program 21	Program 22 Reaction History	Program 23 Reaction History.	Program 28/28	PROGRAM		Program, 22 Respirem Missory	Program Z3 Reaction History.	Program 25:25
SHOT	Redicchemistry	Electronic	Photo	Underground Vield/Effecte	внот	Program 21 Radiochemistry	ENCLICAN	Photo	Vield/Effects
PROJECT 57					SHASTA	21.1 21.2 21.3	22.1 22.2 22.3 22.4	23.1 23.3 23.4	
BOLTZMANN			·		DOPPLER	21.1 21.2			
FRANKLIN					PASCAL B Safety Experiment				
LASSEN	21.1 21.2	22.1 22.2 22.3 22.4	23 1 23.3 23.4		FRANKLIN PRIME	21.1 21.2			
WILSON	21.1 21.2	22.1 22.2 22.3 22.4	23.1 23.3 23.4		SMOKY	21.1 21.2 21.3	22.1 22.2 22.3 22.4	23.1 23.3 23.4	
PRISCILLA		22 1 22.2 22 3 22.4	23.1 23.3 23.4		GALILEO	21.1 21.2			
COULOMB A Safety Experiment					WHEELER	21.1 21.2	22.1 22.2 22.3 22.4	23.1 23.3 23.4	
HOOD	21.1 21.2 21.3	22.1 22.2 22.3 22.4	23 1 23 3 23 4		COULOMB B Satety Experiment				
DIABLO	21 1 21.2	22 1 22 2 22 3 22 4	23 1 23 3 23 4		LAPLACE				
JOHN	21.1 21.2 21.3				FIZEAU				
KEPLER					NEWTON				
OWENS	21 s 21.2	22 1 22 2 22 3 22 4	23 1 23 3 23 4		RAINIER		22.1 22.2 22.3 22.4		25/26
PASCAL A Safetil Experiment					WHITNEY	21 1 21.2 21 3	22 1 22 2 22 3 22 4	23 1 23 3 23 4	
STOKES					CHARLESTON	21 1 21.2 21 3	22 1 22.2 22 3 22 4	23.1 23.3 23.4	
SATURN Satety Excerment				26 1 26.4	MORGAN	21 1 21.2 21 3	22 1 22 2 22 3 22 4	23.1 73.3 23.4	

Table 5-12. UCRL TEST GROUP PROJECTS CONDUCTED AT OPERATION PLUMBBOB SHOTS (1957)*

-

÷

4

*Bold print indicates projects with DOD participation

¥.

۴

Ì.

Program 25/Program 26 - Underground Yield/Underground Effects - measured yield and effects of underground shots. These programs involved only the RAINIER event. They were UCRL programs but were performed primarily by Sandia Corporation and were the Armour Research Foundation under the auspices of UCRL. Recovery was on a delayed basis depending on the radiological situation. (Some recovery work took months to perform.) The following civilian agencies participated in Program 26: U.S. Geological Survey, Broadview Corporation, Sandia Corporation, Research Stanford Research Institute, and U.S. Coast and Geodetic Survey. The following military agencies participated in Program 26: U.S. Army Engineer Research and Development Laboratories and Ballistics Research Laboratory. (Methodology checks for Projects 26.1 and 26.4 were performed on shot SATURN).

5.3.3 Sandia Programs

During Operation PLUMBBOB, both functional and support programs were sponsored and performed by Sandia Corporation (Table 5-13). Those functional projects performed by Sandia were grouped under Program 41 which consisted of three projects: 41.1 (Fireball Studies), 41.2 (Weapons Vulnerability), and 41.3 (Neutrons versus Altitude). Those projects for which Sandia provided a support function were grouped under Program 64 (discussed later).

Project 41.1 - Fireball Studies (209;97)

Project 41.1, which was active for shots BOLTZMANN, SHASTA, and FIZEAU, had the following objectives: to explore material properties in the vicinity of a fireball, to explore weapon component properties in the vicinity of a fireball, and to advance the basic understanding of fireball physics. Recovery operations were not required.

Project 41.2 - Weapons Vulnerability (209)

The objectives of Project 41.2 were to increase the general knowledge of the possible vulnerability of nuclear weapons to nuclear bursts and to demonstrate the ability of Sandia Corporation to build a tough nuclear device as similar as

Table 5-13. SANDIA PROJECTS AT OPERATION PLUMBBOB*

TITLE SHOT	Project 41 Firebeil Studies	Projact 41 2 - Weapon Vuinerability	Project 41.3 Neutrons ve Aititude	Project 54.1 ~ Baltaan Suspension Systems	Project 54.2 – High Time Resolution Telemetry	Project 64.3 Neutron Sources	Project 04.4 Device Support Structures	Program 71 - Particulata Physics	Program 72 - Plutonium Inhalation	Program 73 - Plutanium Inhaiation	Program 74 – Plutonium Decontemination
PROJECT 57								n	72	מ	74
BOLTZMANN	41.1				64 2	64 3			-		
FRANKLIN					64.2	64 3					
LASSEN				64 1	64 2	64 3	64.4				
WILSON			41.3	64 1	64 2	643	64.4				
PRISCILLA				64.1	64 2	64 3	64 4				
COULOMB A Safety Experiment					64 2	64 3					
HOOD				64.1	64 2	64 3	64 4				
DIABLO					64.2	64.3					
JOHN											
KEPLER					64 2	643					
OWENS				64 :	64.2	64 3	64.4				
PASCAL A					64 2	64 3					
STOKES				64 1	64.2	64 3	64.4				
SATURN Seres Experiment						64 3					
SHASTA	41.1	41.2			64 2	64 3					
DOPPLER				64.1	64 2	64.3	64.4				
PASCAL B Selet: Exercises					64 2	64 3					
FRANKLIN PRIME				64.1	64 2	64 3	64 4				
SMOKY					64 2	64 3					
GALILEO					64 2	64 3					
WHEELER				64 1	64 2	64 3	64 4				
COULOMB B Seres Summer					64 2	64 3					
LAPLACE				64 1		64 3	64.4				
FIZEAU	41.1	41.2			64 2	64 3					
NEWTON				64 1	64.2	64 3	64.4				
RAINIER						64 3					
WHITNEY					64.2	64 3					
CHARLESTON				64.1	64.2	64 3	64.4		1		
MORGAN				64 1	64.2	64 3	64 4				

*Bold print indicates projects with DOD participation

possible to an operational nuclear device. Project 41.2 was active for shots SHASTA and FIZEAU and was intimately connected with Project 41.1. For FIZEAU, the toughened devices were located atop television towers within several hundred feet of the FIZEAU device. For this project, the recording station was located on Red Rock butte.

Project 41.3 - Neutrons versus Altitude (209;141)

The objective of Project 41.3 was to determine the effect of ground terrain on the measurements of free-field neutron flux during the WILSON event. The experiment was conducted by attaching foil detectors on the ground and on the vertical mooring cables of polyethylene balloois. This project required postshot recovery of foils suspended from balloon cables at the following locations:

900 feet from ground zero to a 700-foot altitude 1,800 feet from ground zero to a 1200-foot altitude 2,700 feet from ground zero to a 1500-foot altitude 3,600 feet from ground zero to a 1500-foot altitude.

5.3.4 Project 57 Programs

Project 57 performed one non-nuclear special shot during Operation PLUMBBCB (139). It had four programs: 71 (Particulate Physics), 72 (Biomedical Field Study of Plutonium Inhalation), 73 (Plutonium Monitoring), and 74 (Surface Alpha Monitoring). DOD personnel were deeply involved in Project 57 activities.

- AFSWP, through REECo, supplied Rad~safe monitors (334).
- Military supplied veterinarians for Program 72 (336).
- AFSWC conducted Program 73 (137), while Desert Rock Rad-safe personnel participated in Program 73 (286).
- Military organized Program 74 personnel (106).

These DOD personnel entered areas contaminated by the Project 57 detonation while performing program-related activities. A review of the special Rad safe procedures for Project 57 follows the program descriptions.

Program 71 - Particulate Physics (260; 121)

This program was intended to:

- Measure the levels of plutonium on the surface and in the air as a function of time after detonation
- Construct a fallout pattern/model for the particular nuclear device used so that it might be used for any wind pattern
- Check and compare fractionation characteristics of plutonium fallout with uranium fallout
- Consider the physical nature of the fallout particulate--size, shape, and distribution.

1. N. 1. 1. M. P. 1.

AND CONTRACTOR

2

Ì

The experimental approach used was the distribution of more than 4,000 sticky pans over an area of about 43 square miles. Air samplers, balloon-borne precipitators, soil samples, and photographic methods were used to satisfy the objectives. As a result of Program 71, isoconcentration contours of alpha contamination were inferred. The sticky pan contours were deemed of sufficient quality to permit planning for accidental situations. The maximum air concentration levels of alpha contaminants were at 5,000 feet from the detonation. The nature of the measurements suggested that the spatial width of the region of high air concentration was small and that only a very narrow spike-like region could have received significant airborne contamination beyond 5000 feet.

Program 72 - Biomedical Field Study of Plutonium Inhalation (260; 336)

This program studied environmental short-term and chronic rates and persistency of plutonium debris resulting from subcritical bursts. It also studied the rate of environmental decay of plutonium in selected areas of contamination. This program required the exposure of a group of animals to the radioactive cloud to test the effects of acute exposure. To examine the effects of chronic exposure, a larger group of 70 to 80 animals was placed in the contaminated zone. Autopsies of the animals suggested that acute exposure is a much more significant factor than chronic exposure, at least for dusty desert areas. This conclusion was suspect, however, since the air samples and wind data taken had not been analyzed.

Program 73 - Plutonium Monitoring (260;137)

This program studied and developed methods and techniques for deconcamination of large surface areas contaminated with Plutonium as a recult of a one-point detonation. In particular, decontamination techniques were investigated with regard to plutonium removal from large land surface areas in the test areas, concrete and asphalt pads of reasonable size, and materials used in equipment and building construction such as concrete, wood, stucco, brick, aluminum, and steel. Several decontamination techniques were used such as washing, vacuuming and steam cleaning, plowing, leaching with water, and fixation with subsequent removal of land surface areas. The results of the program suggested that natural factors caused rapid decreases in contamination levels. Repeated surface monitorings suggested that the contamination level of smooth surfaces decreased by a factor of 10 by D+7 days. Soil contamination decreased by a factor of 15 by D+7 days and 40 by D+24 days. Sampling stations north of ground zero indicated an average concentration of 35,000 disintegrations per minute per cubic meter at H+3 hours. Samples taken at H+7 hours suggested that the airborne contamination was reduced by as much as a factor of 100 by H+7 hours. The numerous decontamination techniques used had varying degrees of success.

Program 74 - Surface Alpha Monitoring (260;106)

This program correlated alpha monitoring data from sticky pan experiments with field survey data from broom-firished concrete slabs placed throughout Area 13 adjacent to the sticky pan collectors. The sticky pan collectors were used as uniform monitoring surfaces and principal survey references. Measurements were made on the soil and brush as well.

Rad-safe Procedures for Project 57

A precise estimate of degree of hazard likely to exist in the detonation area was unknown, but it was recognized that this could be severe, particularly at locations close to the deconation point and at times shortly after the detonation. Of particular concern was the possibility of breathing airborne weapon material which posed an internal alpha radiation hazard. In addition, it was expected that a great deal of physical labor would be required to accomplish the tasks of the Test Group. Consequently, the radiation safety requirements specified that the minimum degree of personnel protection necessary until the levels of hazard decreased, would be:

- Full protective clothing
- All openings in the clothing taped to the skin
- Full-face respirators with high efficiency filters.

A problem with the heavy respiratory protection was the difficulty in breathing during hard physical labor. Consequently, it was decided that field crews would receive supplied-air respirators for Program 72. Air supplied to the crews had a higher pressure than the ambient atmosphere. Therefore, any leaks in the protective garb would be outwards and would prevent breathing of contaminated After information was accumulated regarding the extent of hazard in the air. target area, it was decided that use of supplied-air respirators was no longer Field personnel were given the option of supplied-air respirators or required. As restrictions full-face filter respirators. Most personnel chose the latter. were further reduced, half-face respirators with high efficiency filters were considered acceptable except for areas in which the plutonium contamination exceeded 100 micrograms per square meter. The supplied-air respirators were the sole responsibility of Program 72, but REECo allowed full use of facilities to the extent of supplying air and equipment decontamination. In all other aspects of radiation safety control, Program 72 made complete use of full protective clothing, monitoring, and decontamination facilities.

REECo provided direct operational Rad-safe support to Project 57. Prior to D-Lay for the safety shot, a temporary personnel decontamination building was erected beside the access road into the test area. The basic facilities of the building duplicated those of CP-2. Supplies of radiation detection instruments, protective clothing, and equipment were stocked. The building also contained an issue room, shower stalls, and a dressing room with benches and clothes bangers. All personnel entering or leaving the area were required to pass through the building. A diagram of the decontamination building is shown in the REECo Radiological Safety Reports (334). A two-foot wide wooden approach walk was constructed and covered with Kraft paper. Containers were provided for the disposal of protective clothing. Parking lots for contaminated vehicles were established inside the area northwest of the building. A parking space for

uncontaminated vehicles was available south of the building. West of the building on the contaminated side of the barbed wire fence, three tables were installed for packaging fallout trays and soil samples for shipment off site. A 350-gallon hot water supply was installed to provide the necessary hot water for the personnel decontamination facility.

Area surveys by REECo were performed with the following portable instruments: Beckman MX-5, AN/PDR 34, Eberline PAC 1-A, and Nuclear Chicago Model 2111 (Pee Wee). Sampling equipment consisted of air samplers, impactors, and fallout trays. The problem of possible cross-contamination and contamination of personnel who collected the steel fallout trays was solved by using magnetic pickup devices with long handles. These pickup devices were actuated by six-volt storage batteries.

3

REECo provided a major support function through the placement of trays coated with fresh adhesive and the replacement of aged trays in order to provide maximum particle collection efficiencies. Approximately 15,000 trays were sprayed and set out. These trays were unflanged nine-inch squares of sheet steel coated with an adhesive. The area covered by the tray placement teams measured approximately 8 by 13 miles. Trays were placed and recovered during a period of 22 days from D-20 to D+2 days. The area covered by the map was divided into four zones (A, B, C, and D). A fallout tray stake and platform was established at each intersection of grid lines in all four zones. In Zone A, the zone of ground zero, the tray platforms were installed at 25-foot intervals; in Zone B at 250-foot intervals; in Zone C at 500-foot intervals, and in Zone D at 1000-foot intervals. Teams of two men were used in the placement and replacement of trays. The extremely dusty conditions and shot delays led to the requirement of tray replacement with freshly sprayed trays. In the two-week period prior to D-Day, old trays were replaced with freshly sprayed trays. An average 50 percent replacement was necessary each day. The tray recovery after the one-point detonation was begun at H+2 hours. The fallout tray collection procedure consisted of picking up a clean tray with the magnetic device and placing it over the contaminated tray. The two trays were then lifted up together, placed in a container, and covered with a cardboard separator. The collection of the fallout trays in Zones A and B was accomplished by personnel from Sandia Corporation. REECo personnel collected the trays from Zone C immediately after the detonation. Only those Zone D trays which were in the projected fallout path were collected. The Zone D collection process

was completed by the end of D+1 day. The percentage of desired trays recovered was 100 percent in Zone A, 90 percent in Zones B and C, and 80 percent in Zone D. Incomplete recovery was also affected by loss of trays in high wind. All the fallout trays recovered between April 24 and April 26 were packaged for shipment to Sandia Corporation.

REECo assisted Sandia Corporation in the placement and setting of timers and batteries at 46 impactor stations. Impactors were collected by REECo for Sandia on D-Day. Recovery of the batteries and pumps from the impactor stations was completed on D+2 days. Along with air filter and failout trays, impactor pads and approximately 126 soil samples were packaged and shipped to Sandia Corporation.

たい 日本 日本の本語 がない のがたい とんたい テレート

.

A mobile rest station for personnel working in Zones C and D was manned by REECo personnel. A monitor with first aid training was a member of the operating crew. Clean clothing, washing and drinking water, soap, towels, and nose swipes were carried. Nasal swabs were taken of all personnel leaving the contaminated area and analyzed by REECo personnel. Urine samples were packaged and shipped off site for analysis. This rest station operated through D+3 days. Daily radiological surveys were made inside the decontamination building and in surrounding "clean" areas using alpha survey instruments, filter paper swipes, and air samplers. Air samples collected on the north side of the decontamination building indicated activity of less than 32 decays per minute per cubic meter from April 24 to April 30. Surveys inside the building indicated no significant alpha contamination.

Surveys of the ground zero area after the shot indicated extensive alpha contamination, but no significant beta or gamma activity. Full anti-contamination clothing was worn by all Project 57 personnel along with the following respiratory devices:

Area Designation	Device
A	Air-supplied or full-face mask with dust, fume, and mist canister
В	Fuil-face mask with dust, fume and mist canister
C and D	Ultra-filter respirator

Personnel contamination was maintained as low as possible. All personnel participating in Project 57 received bioassay tests. These were primarily nasal swabs, although some individuals had urinalysis done also. Decontamination was deemed necessary when any positive indication of alpha contamination was measured on skin. (One hundred alpha counts per minute per 55 square centimeters of probe area was the average background instrument reading-- any reading above this was considered positive.) Vehicles above 500 counts per minute per probe area were decontaminated to this level or less. Equipment and devices were buried at a specified location if decontamination was not successful.

5.4 OPERATIONAL TRAINING PROJECTS

The primary aims of the operational training projects were to test service tactics and operational equipment and to train and indoctrinate aviation personnel. These projects were planned and conducted so as not to interfere with the AEC diagnostic and AFSWP military effects tests. Table 5-14 summarizes the planned and actual participation, by events, for the air projects. These projects are described in the following paragraphs (Project 53.6, SAC Aircrew Training, is not described. This provided for orientation of crews who were allowed to observe shots while flying a corridor located 30 nautical miles northwest of NTS. Additional details are included in shot volumes).

5.4.1 Project 51.3 (Navy Heavy Attack Indoctrination - AJ/A3D)

This project was established to provide an opportunity for AJ and A2D combat crews to observe an atomic detonation in the near vicinity of a burst. These aircraft came from naval air stations at San Diego, California and Whidby Island, Washington. The aircrews were scheduled to participate in four events. Due to radio trouble, however, the aircraft aborted on the PRISCILLA and HOOD shots before reaching the test area. (The Test Manager's report at SMOKY indicates that three F9F-3 aircraft were substituted for that event; however, analysis of conflicting evidence indicates that these aircraft were not used.) The aircraft were to fly on a simulated bomb run on a target offset from the ground zero position. They were to execute a 135° escape maneuver to arrive at H-hour at a position five miles from ground zero on a 180° True heading.

Table 5-14. AIR OPERATION TRAINING PROJECTS (PROGRAMMED VS. ACTUAL). (200) *

.

٦.

CHARLESTON						2:2
WHITNEY			3;6		212	2/3
VENTON	2.2		2/0	1:0	212	2.0
UA3319			2:6	1/0		2/0
30AJAAL			2	97		Ð. Z
פּ⊭רונניס			ເ ເ	0		1. 2
ANOWS	0		20	=		2.2
THENKLIN BUINE				=		2.2
наласка	∲		0 2			5 5
AT2AH2			0 si	Ξ		2:0
SIOKES				1.0		U. 3
SM-FMC						2.2 0
кғыген	"		- in	-		2.2 2
NHOL			vi • − − ⊂			
			0	1-1 1 1 1 1		2.2
статіц 		- 01 - 0 - 01 -	ے ج	+=		~ ~
CODI (W8 M	E4	<u>~~~</u>	<u> </u>			
NETHINGS				-		~~~~~~~~~~~~~~~~~~~~~~~~~~~~~~~~~~~~~~~
MASSAJ		<u>↓</u>			·	2
			~ ~ ~ ~ ~ ~ ~ ~ ~ ~ ~ ~ ~ ~ ~ ~ ~ ~ ~ ~			~~~~~~~~~~~~~~~~~~~~~~~~~~~~~~~~~~~~~~~
NICSON	0.7		<u> </u>		·	2 2
NNAMSTJO8 AJJIPS1819	·		······································	=		17
			<u> </u>			~~~~
1 - PE 21265 - 4 AF	ал А (1) Р 46	A4D 9.40 9.40 H40 H50	F 860 F 860 F 102 T 33 T 33 C 13 C 13 C 13	F.89D	847	4F84F
10 KM	 K. K. W. H. K. K. S. /li>		CPLM TRAINING COULD PENETRATION COULD PENETRATION COULD PENETRATION COULD PENETRATION COULD PENETRATION ALX BN FL BN FL BN FL BN	TOA!	CHEW THAPPING BDA	CHEW TRAINING FLY BY 2HOTO MISSION
			t	155A	SAS	USAL TAU TAU
·· · ·	- - -	- -	4) 	7	0 19 10	

* THIS DATA WAS OBTAINED ALMOST ENTIRELY FROM NUMBERS REPORTED AT THE TIME OF PLUMBBOB AND IS NOT COMPLETELY IN AGREEMENT WITH THE STATISTICS LATER DEVELOPED FOR CHAPTER 6.

* * * *

and the second of

¥

5.4.2 Project 52.3 (Marine Fly-by Indoctrination - A4D/F4D)

This project was established to provide an opportunity for Marine Corps combat aircrews to observe an atomic detonation in the near vicinity of an atomic burst. The crews were to participate in the HOOD event with A4D aircraft at 21,000 to 24,000 feet and at 11,000 feet. The aircraft came from El Toro Marine Air Station, Santa Ana, California. The A4D aircraft aborted before entering the test area because of communication failure. The R4D/R5D aircraft successfully participated. They were to be in a left-hand race track between Lathrop Wells and Desert Rock, 31 nautical miles from GZ, bearing 178^o True at H-hour.

5.4.3 Project 53.2 (Ground Motion Studies)

The purpose of this project was to collect strong-motion data concerning the amount of energy introduced into the ground from the detonation of nuclear devices. This was accomplished using aerial photography.

5.4.4 Project 53.5 (Air Crew Indoctrination-Early Cloud Penetration)

This project was established to provide an opportunity for Air Defense Command (ADC) aircrew members and commanders to witness an atomic detonation in the near vicinity of the burst and to penetrate an atomic cloud. These aircraft were staged out of Indian Springs and Nellis Air Force Base and originated at the various installations throughout the Air Defense Command (ADC). Aircraft participating in the various events included F-86-H, F-102, T-33, and C-131 aircraft. The principal ADC participation was in the JOHN shot where four T-33 type aircraft flew in formation with the delivery aircraft. Interested ADC commanders watched the detonation from a C-131 aircraft positioned 15 nautical miles south of ground zero in an east-west orbit at 14,500 feet MSL. In the other events, aircraft orbited over the Las Vegas Visual Omni Range (VOR) at an altitude of 35,000 feet in a left orbit until the sample controller ordered them to proceed into the atomic cloud. After cloud penetration, the aircraft proceeded to recovery bases.

5.4.5 Project 53.7 (Indirect Bomb Damage Assessment [IBDA] B-58 Evaluation)

The objective of this project was to evaluate B-58 IBDA equipment. The equipment was installed on an F-89 test aircraft staged at Indian Springs Air Force Base. Several different flight patterns were flown for each event. For each event, however, data was obtained by the instrumentation as the aircraft flew approximately 67 statute miles, horizontal range, from ground zero at an altitude of 35,000 feet.

5.4.6 Project 53.8 (Indirect Bomb Damage Assessment)

.

This project was established to test, as far as possible, the suitability of indirect bomb damage assessment (IBDA) equipment and techniques under simulated bomb drop and actual burst conditions. The aircraft were to operate between 10,000 and 16,000 feet MSL and start their orbit at Indian Springs, using a right-hand race track pattern oriented east and west, 35 nautical miles short of ground zero. They were to be on a heading of 360° at H-hour and execute a standard breakaway maneuver. This project was to determine the effectiveness of the P-2 camera, A-5 control, and the 0-15 scope cameras.

マントちょう そう 大口服 ひん

٤.

1999年、日日のワート・マ

Č,

- 「「「「「「「」」」」」

5.4.7 Project 53.9 (Photographic Reconnaissance Training)

This project was established to provide an opportunity for Air National Guard tactical crews to observe an atomic detonation in the near vicinity of a burst and make a damage assessment photo run over the target. Air National Guard units from 14 states participated during PLUMBBOB (see footnote page 162). These units (two RF-84F aircraft for each shot) participated on a rotational basis, staging out of George Air Force Base, California. Prior to the detonation, the aircraft flew from George AFB to a holding point where they orbited in a race-track-shaped pattern at 31,000 feet from Beatty to Lathrop Wells. About 10 detonation, minutes after the the aircraft were cleared to make photo-reconnaissance run over ground zero at an altitude of approximately 10,000 feet.

5.4.8 Project 53.10 (Passive Defense)

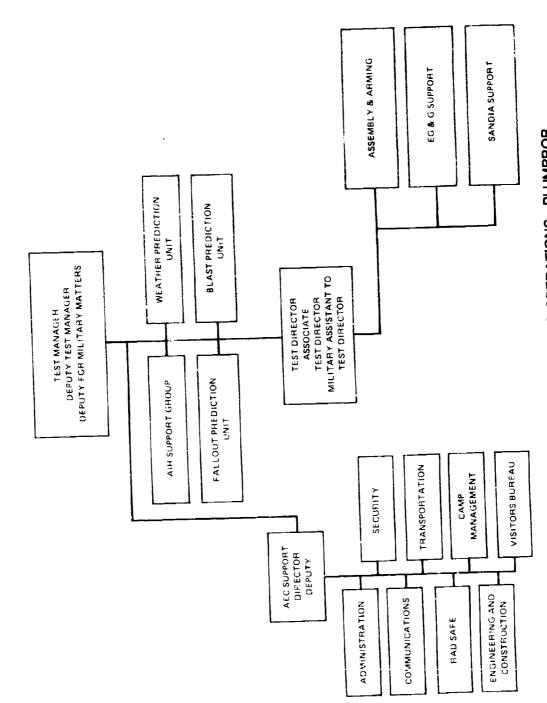
The purpose of this Air Force project was to develop a passive means of detecting large scale disturbances in the upper atmosphere, such as might be caused by detonation of fission or fusion bombs or by passage of supersonic or hypersonic vehicles or missiles.

5.5 SUPPORT PROGRAMS

There were eight main support groups:

- Air Support Group
- Fallout Prediction Unit
- Weather Prediction Unit
- Blast Prediction Unit
- DOD Operations Coordination Group
- Assembly and Arming
- Sandia Support
- AEC Support Group.

(Figure 5-27 illustrates the organizational breakdown of these support groups under the Test Manager and Test Director.) The Air Support Group and the three prediction units (concerned with the shot-environment interface) came under the direction of the Test Manager. Both the Assembly and Arming as well as Sandia Support Groups were involved with the firing of the device based on its location (e.g., balloon). These came under the direction of the Test Director. The AEC Support Group, which provided back-up support and various services for the test series, was answerable immediately to the AEC Support Director and ultimately to the Test Manager.



۰.

.. ..

.

1

1

Į

ł

Figure 5-27. SUPPORT GROUPS, AEC OPERATIONS , PLUMBBOB.

7

ļ

.

:

5.5.1 Air Support Group Programs for the NTO

The Air Support Group, a portion of the 4950th Test Group (Nuclear) was responsible for coordinating all aviation activities required by the AEC, DOD, and FCDA projects during PLUMBBOB. See Section 5.2.3 and associated tables.

5.5.2 Fallout Prediction Unit (260)

The Fallout Prediction Unit (FOPU) served on the Test Manager's staff to brief the Test Manager, his Scientific Advisor, the Advisory Panel, and any other interested groups on the predicted fallout locations and intensities for each (The FOPU did not directly participate in Project 57 but was on the shot. advisory panel primarily to help restrict the amount of plutonium reaching various areas on the Nevada Test Site.) Forecasts of cloud height and, to a limited extent, air concentration were also furnished. Forecasts of air concentration were used to evaluate possible hazards to aircraft. Before and after a shot, the FOPU coordinated as closely as possible with onsite and offsite Rad-safe and CETG, Program 37. The FOPU also collected post-shot fallout data for use in the evaluation of the prediction. The FOPU was composed of either four or five individuals at any one time from Sandia, LAEL, UCRL, and the United States Weather Bureau (USWB). Most of the FOPU members had performed the same function during previous operations.

At each formal meeting, a member of the FOPU presented the predicted fallout pattern and cloud height, and commented on the effect of possible wind shifts away from the predicted or observed situation. The briefer was available during the last two hours before a shot to evaluate the effect of the observed winds on fallout. Any change in the forecast wind direction or velocity could result in a postponement. The formulae for predicting the intensity and location of significant fallout, on site and off site, were matched to the varying weather forecasts throughout the night. The Atomic Energy Commission's guide for public radiation exposure--3.9 roentgens per series--was a determining factor in evaluating offsite fallout forecests. The shot would be postponed if radiation exposure caused by fallout from the present shot or present fallout, plus fallout from a previous shot, approached 3.9 roentgens. As a series progressed, the

direction and velocity of acceptable wind may have become more restricted. Based on the techniques used by the FOPU to predict fallout (260), its personnel had no need to enter the radioactive areas.

5.5.3 Weather Prediction Unit (260)

The U.S. Air Force Weather Service established a weather unit at NTS, which included personnel of the U.S. Weather Bureau. Organization of the Weather Prediction Unit (WPU) (also called the Air Weather Service Unit) is shown in Figure 5-28. Operational control over all weather activities and personnel war handled by the commander of the Air Weather Service Unit. He not only assisted the chief of the Weather Prediction Unit and the weather prediction team chiefs with the various aspects of the forecasts (e.g., precipitation, cloud cover, temperature, temperature inversions, and wind directions and velocities) but he also served as the member of the Advisory Panel to the Test Manager and occasionally gave the weather briefing. Although he maintained close liaison with

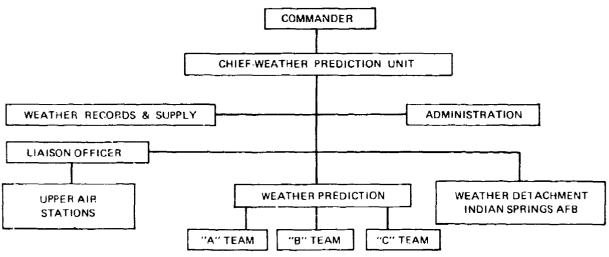


Figure 5-28. NTO AIR WEATHER SERVICE UNIT.

the Test Manager on requirements and schedules, the Chief of the Weather Prediction Unit primarily handled specific weather requirements and coordination for the Test Director. Forecasters and observing personnel furnished a forecaster for each of the three forecasting shifts, and conducted observational studies of both surface and low-level wind conditions in the vicinity of the underground shot.

The average strength of the forecast team, with the exception of the last two shots, consisted of four forecasters and six observers. The average strength of the rawinsonde* group was seven observers, two technicians, and three additional personnel at Mercury for use in checking records. A PIBALT team consisted of three observers. All offsite observing sections supplemented the liaison officer of the Sixth Weather Squadron, Mobile, Tinker Air Force Base, Oklahoma.

The Mercury weather station began normal forecasting functions on 15 May 1957; however, station observers and forecasting personnel were present for duty by 16 April 1957. Personnel and equipment provided by the Sixth Weather Squadron were in place and operating by 12 April 1957. The locations and types of stations and the methods of communication were as follows:

PIBAL Stations

Method of Communication

Kingman, ArizonaLong Distance TelephoneBeatty, NevadaLong Distance TelephoneGverton, NevadaLong Distance TelephoneCaliente, NevadaLong Distance TelephoneIndian Springs, NevadaDirect TelephoneLincoln Mine, NevadaRad-safe Radio NetAustin, NevadaLong Distance Telephone(later relocated to Shoshone, California)

PIBAL is a system for determining low-level (altitude) wind information.

^{*}Rawinsonde is an electronic balloon-borne device tracked by a direction-finding device to determine velocity and direction of winds aloft, in this case primarily winds at high altitude.

Rawinsonde Stations

Yucca, Nevada

St. George, Utah Baker, California Stead AFB, Nevada Direct Telephone and Pony Teletype Circuit Long Distance Telephone Long Distance Telephone Weather Teletype Net

Additional stations were manned by the U.S. Weather Bureau and consisted of:

PIBAL Stations

Milford, Utah Bishop, California Long Distance Telephore Long Distance Telephone

Rawinsonde Stations

Tonopah, Nevada Las Vegas, Nevada Pony Teletype Circuit Pony Teletype Circuit

Besides the specifically designed supporting stations, the following U.S. Weather Bureau stations supplied weather information: Arizona (Phoenix and Winslow), California (Fresno, Oakland, San Diego, Santa Maria, and Santa Monica), Colorado (Grand Junction), Nevada (Ely and Winnemucca), Oregon (Medford), Utah (Salt Lake City).

Weather briefings consisted of a formal presentation of the forecast by the forecasting shift on duty. Responsibility for the preparation of the forecast and the necessary briefing aids was delegated to the individual shift chiefs. Formal weather briefings were scheduled at 1600 hours Pacific Daylight Time (PDT) on D-1. The winds and temperature forecasts were prepared and disseminated to the Fallout Prediction and Elast Prediction Units by 1430 Pacific Daylight Time on D-1 in order that this information might be incorporated in their b iefings.

Weather affects aircraft operations, the direction and intensity of radioactive fallout and blast, scientific data gathering, and the successful conduct of an entire technical operation. If the weather was satisfactory for both technical experiments as well as onsite and offsite safety, the shot remained scheduled and the WPU continued to make checks on the weather. If the forecast was unfavorable, shot preparations were discontinued and the shot was rescheduled. Thus, the weather conditions were of paramount importance in determining whether the test was fired. Military personnel actively participated i the Weather Prediction Unit. Based on the description of the unit in the Test Manager's Report, it is not apparent that entry into radiologically contaminated areas was required of WPU members other than certain PIBAL teams.

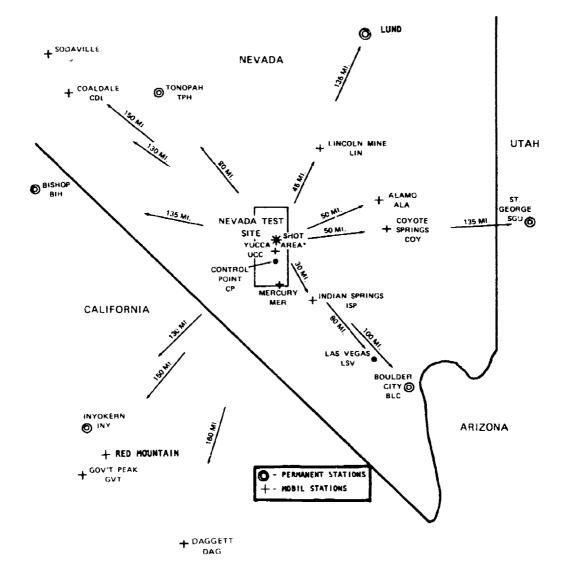
5.5.4 Blast Prediction Unit (260)

Personnel from Sandia Corporation Weapons Effects Department manned the Blast Prediction Unit (BPU), a part of the Test Manager's staff. Both the Blast and Fallout Prediction Units were project units in the Sandia Test Organization for administration purposes. Microbarograph equipment, operated by REECo under the technical direction provided by the BPU, recorded the offsite blast pressure. Sandia's field test organization loaned microbarograph equipment and maintenance assistance to the BPU.

The BPU staff consisted of the unit chief and an engineering assistant for computer maintenance who remained at NTS for the entire operation. Two assistants used for prediction and briefings rotated on shorter tours at NTS. Seven other Sandia Corporation personnel were attached to the Sandia Corporation project unit at various times to work with FOPU. The microbarograph program utilized ten station operators and two high explosive experts from REECo.

The microbarograph equipment was used to record the blast noise off site. Eight stations were regularly operated at the CP: California (Bishop and Inyokern), Nevada (Boulder City, Las Vegas, Lund, and Tonopah), Utah (St. George). Four mobile stations were on call and operated at various times at the following locations: California (Daggett and Red Mountain), Nevada (Camp Mercury, Coaldale, Indian Springs, Lincoln Mine, Sodaville, Yucca Flat). The operating locations with distances and bearings from NTS are shown in Figure 5-29.

Offsite blast prediction was mainly concerned with the possible transmission of pressure waves through the jet streams to communities at distances greater than 20 miles from the burst. The range and intensity of the blast waves that were predicted required detailed knowledge of atmospheric conditions well into the ionosphere. High-explosive shots were made at various times (H-1, H-2, or H-3 hours) and the results were checked with predictions. Both shots CHARLES-TON and MORGAN were delayed twice because of predicted offsite blast effects.



ほいな ゼーレー

.

ş

.

Figure 5-29. MICROBAROGRAPH RECORDING LOCATIONS (1957).

On site, the blast prediction was dependent on the atmospheric structure to about 2,000 feet above ground level. Often on site, various agencies requested locations for pressures ranging between 6.1 and 2 pounds per square inch. These predictions were used in tower construction, balloon, blimp, helicopter, and radar trailer operations.

It is uncertain whether any military personnel were involved in the Blast Prediction Unit.

5.5.5 DOD Operations Coordination Group

Prior to Operation PLUMBBOB, the DOD Operations Coordination Group functioned as a staff agency under the direction of the Deputy Chief of Staff, Weapons Effects Test Group, Field Command, AFSWP. During PLUMBBOB, it became port of the Test Manager's staff and was responsible for coordinating all DOD training activities as the single official liaison point for the Desert Rock activities. The group also supervised and planned the troop observer program and maintained liaison between the DOD personnel and the Test Manager in order to ensure that all training and observer programs could be fitted into the overall program of the operation without interfering with the technical tests. The DOD Operations Coordination Group contained about a hundred DOD personnel. Normal staff activities would not require these personnel to enter NTS forward operational areas. However, activities related to coordination of Desert Rock exercises, observer programs, and training projects could have required reconnaissance or operational review during actual exercises which would have required entry into forward areas of NTS. Thus, although not specifically documented, some potential for exposure to ionizing radiation existed for these individuals.

5.5.6 Assembly and Arming (260)

The Assembly and Arming Organization was responsible for assembly, arming, and disarming the nuclear devices. Other associated responsibilities were to ensure the overall reliability of the components required for arming and firing and to prevent the accidental firing of nuclear devices after their installation at the burst site. Duties of the Assembly and Arming Organization required close liaison with LASL, UCRL, Sandia, EG&G, and DOD

Work of the Assembly and Arming Organization was divided into several parts: pre dry run tests, zero area installation, dry runs, interlock checks, monitor checks, arming operations, and disarming operations. Pre dry run tests, conducted at Sandia security compound with a representative of each concerned organization, were compatibility checks of equipment. At their conclusion, the equipment was ready for installation at the zero area. Installation involved placement of arming and firing components at the burst site by the responsible Upon completion of the installation, the arming and firing organizations. personnel operated the equipment locally (if required) for test purposes prior to the regular dry runs. Dry runs were conducted to ensure that equipment would operate properly while connected in the same manner as at shot time. During all dry runs, both the arming and firing components as well as the interlock and monitoring indicators at the control point were carefully observed by a representative of the Assembly and Arming Organization in order to ensure proper operation. Interlock checks involved personnel who individually checked interlocks in the gas, arming, or firing signal lines; these checks were made after a number of dry runs proved that all equipment was operating properly. Personnel had to be present at the timing distribution station, the signal pit, and the zero area in order for the interlocks to be checked properly. Monitor checks were carefully made on the monitoring devices associated with the arming and firing equipment. If the monitors were found to be malfunctioning, the shot would be delayed until the monitors were functioning correctly. Arming operations, which involved an arming party and salvage party, made final checks and connections to the nuclear device and associated equipment in preparation for the firing. Final arming connections were made as close to H-hour as possible and only with the permission of the Test Director or the Associate Test Director. Timing of the final arming connections permitted experimenters maximum time to secure stations and vacate the forward areas. Timing of the final connections also permitted the weather panel to analyze data nearer to shot time in order to evaluate weather conditions.

The arming party was composed of personnel from several organizations, each having specific responsibilities in relation to the arming component, the nuclear device, or associated experiments. The arming party assembled at the control point (where the monitoring devices were carefully check α) to write that the arming and firing equipment was in safe condition. From the control point, the arming party proceeded to the timing distribution station where the monitors were again checked for proper indications. The Test Director was called for permission to complete the final connections for arming and firing. Final connections were never made until the Test Director was sure the forward area was clear of people not required during or following the arming.

Following arming operations at the device, the salvage party removed both the elevator hoist and the power transformer for tower shots. The party removed an AC power generator and a crane for balloon shots. Upon completion of these salvage operations, both arming and salvage parties, along with security inspectors, evacuated the area and proceeded toward the control point. The arming party stopped at the timing distribution station enroute to the control point and prepared it for the shot. At the control point, the arming party made final monitor checks to ensure that the device was ready to be fired and they reported back to the Test Director.

Disarming operations were essentially the reverse of arming operations but without the exhaustive checks required for arming. Routine disarming was accomplished during Operation PLUMBBOB because of adverse weather conditions, technical difficulties, and a possible misfire. The normal or routine disarming function was accomplished at least once for most tower shots and several times for those delayed for long periods after their first ready date. At one balloon shot (CHARLESTON) routine disarming was necessary because of weather delay. The disarming of CHARLESTON was accomplished essentially the same way as the disarmament of tower shots except that the salvaged equipment did not have to be replaced before disarming could proceed. Disarming as a result of technical difficulties was also performed for shot WHITNEY. The type of disarming procedure was very similar to that used for routine disarmament, but careful consideration had to be given to the probable cause of failure and its possible consequences. Disarming due to a "misfire" was accomplished once when DIABLO failed to fire at the completion of the timing sequence. For shot JOHN, the nuclear device was assembled and checked at Indian Springs Air Force Base under the scrutiny of an arming representative of the Test Director. Only a few DOD personnel were involved in the Arming Organization. If these DOD personnel were in close proximity to the nuclear devices and if they entered radioactive contaminated areas, they could have been subjected to radioactive exposure.

5.5.7 Sandia Support

Project 64.1 (Balloon Suspension Systems)

Sandia Corporation was assigned responsibility for suspending nuclear test devices from balloons. Project 64.1 personnel were responsible for the balloon suspension system. This system was active in 13 shots. Balloon installations were constructed in Areas 7, 9, and F (See ...ap, Figure 5-26). Each installation consisted of three guy winches 3,000 feet from ground zero. These winches were housed in concrete shelters covered with earth in order to prevent blast damage. A main winch was housed with a guy winch in one of the shelters. The main cable ran along the ground to GZ, through a sheave, and then to the balloon cab. The guy cables ran directly from each winch shelter to the balloon cab. All winches were capable of being run remotely as well as from ground zero. Two television cameras were mounted at ground zero and pointed upward. All remote controls were combined into one operational console located in the control room at the control point (CP-1). Here a console operator could run the winches, observe cable footages, observe cable tensions, and monitor the balloon's position by television. All balloon areas could be monitored from the one console.

54 C I -

÷

......

Ĩ

Project 64.2 (High Time Resolution Telemetry)

Project 64.2 made high time resolution measurements on every test event of Operation PLUMBBOB except LAPLACE, JOHN, SATURN, and RAINIER. In addition, project personnel supplied, installed, and operated release time equipment for the JOHN shot. During some UCRL events, a fiducial time marker system was also installed and operated on some UCRL events. The largest project effort was to monitor certain neutron sources used to initiate a fission-type weapon.

Project 64.3 (Neutron Sources)

Project 64.3 personnel were responsible for supplying certain neutron sources to the LASL and UCRL weapon assembly groups. This project was active for all shots except JOHN, and had special test equipment mounted on racks in an H-trailer and in an adjacent tent. The test equipment was used in preparing the sources prior to their installation in the vicinity of ground zero.

Project 64.4 (Balloon Cabs)

Project 64.4 personnel supported the balloon suspension system by constructing a device support structure. A Project 64.4 representative at Albuquerque coordinated the assembly for LASL cabs while Sandia representatives at Livermore coordinated the assembly for UCRL cabs. A plywood shelter was used to house the device cab in the vicinity of ground zero. This shelter was usually ready four days before the event; at that time, the device was moved to the zero area. Dry runs and checkouts were conducted prior to the shot. Approximately three hours before zero time, the device cab was transferred to the balloon, and arming began. One member of the balloon crew stayed at GZ as a member of the arming party. When arming was completed, all personnel returned to the control point and the balloon, remotely started, began to gain altitude.

5.5.8 AEC Support Group

This section describes the AEC Support Director's responsibilities in the Nevada Test Organization, including those in security, communications, engineering and construction, transportation, camp management, and the Visitor's Bureau. (The Support Director's responsibilities concerning radiological safety were described earlier in Chapter 2).

Security

The security staff under the Office of Assistant Manager for Test Operations, ALOO, handled the pre-operational planning for security operations. Among the activities preceding PLUMBBOB was the development of an instruction manual. "Joint AEC/DOD Security Instructions for Arrivals at Nevada Test Site," which was normally furnished to each test participant upon arrivel at NTS. These instructions emphasized basic security rules and regulations and provided information concerning NTS security ground rules. A contractor, Federal Services, Inc. (FSI), was responsible for physical security at the site. The hiring techniques used by FSI (260) suggest that DOD personnel were probably not involved in FSI operations. In addition to their PLUMBBOB activities at the Nevada Test Site, FSI personnel provided security for the JOHN device at Indian Springs Air Force Base. Security was maintained by AEC and FSI security personnel even when the JOHN device was transferred to the aircraft. An L-20 aircraft from Indian Springs Air Force Base participated in security ground sweeps and air sweeps of the NTS perimeter on D-1 days.

Communications

The communication service was sponsored by the Atomic Energy Commission's Communications Division, and provided by the support contractor, Reynolds Electrical and Engineering Company, Inc. (REECo). DOD provided some of the mobile and fixed stations used in the communications networks. (There were 29 mobile and 24 fixed stations, for a total of 53.) Among the various stations, a U.S. Air Force communication trailer was located at Smoky Mountain, Jr., and a microwave site was located on Smoky Mountain, Sr. The microwave site was used by the Air Operations Center at CP-1 for communications with Lookout Mountain Air Force radar personnel located eight miles to the west. A Sixth Army repeating station was also in operation at this location with maintenance performed by site technicians. Due to interference problems, this station was eventually relocated to Smoky Mountain, Jr. Off site, a U.S. Air Force Air Weather Operations station was located at Lincoln Mine. In addition to the 53 DOD stations, DOD personnel may have been involved in the communication efforts of other groups (e.g., CETG, Project 57, REECo, etc.).

Engineering and Construction

This activity provided for the design, fabrication, and installation of special support facilities in addition to those already available as part of the NTS complex. Major scientific stations designed by the AEC contractor, Holmes & Narver, included balloon launching facilities, seven towers (300 to 700 feet), line-of-sight, open and closed detector stations, coaxial cable connection pits, special purpose detector pits, and effects conduits. The construction of these facilities was accomplished mainly through contracts with Holmes & Narver, Reynolds Electrical and Engineering Company, Inc., and Silas-Mason*. Construction of the tower presented the most significant problem. The physes for each

^{*}Silas Mason Company, an AEC contracting firm, provided construction services for the Weapons Development Test Group and Civil Effects Test Group projects at the NTS. These services included constructing shot towers and building bunkers to house AEC diagnostic instruments.

tower included the following steps: foundation, steel erection, platform fabrication and erection, coaxial cable installation, cab installation, vacuum pipe installation, check-out period, and user occupancy period.

Transportation

The transportation group rented 804 vehicles in addition to using 469 AEC-owned vehicles. All requests for vehicles were made through and approved by the Las Vegas Branch Office, Atomic Energy Commission.

Camp Management

The AEC Support Group managed Camp Mercury which included housing, messing. medical, and other facilities to accommodate the personal needs of participants. In addition, the AEC Support Group provided office facilities, motor and equipment pools for security, engineering, and other support operations. During PLUMBBOB, peak population at Camp Mercury for the shot execution period (May-October 1957) fluctuated between 2,400 and 3,007. The peak was reached on 23 June 1957, and tapered off to between 1000-2000 for the last month of that period. At maximum population, the Test Director's organization comprised about 34 percent of the Mercury population, the Test Manager's staff was nine percent, and the contractors' was 47 percent, with the remaining 10 percent comprised of the more gransient personnel, such as visitors and VIPs.

Visitor's Bureau

The Visitor's Bureau was organized as a joint AEC/DOD activity reporting to the Support Director. The NTO, AEC, and DOD mutually agreed upon the staffing, which consisted of each organization's personnel plus their contractors. As the activity in charge of conducting the observer program and coordinating it with the other test activities, the Visitor's Bureau was responsible for the reception, security, messing, billeting, and radiological safety of all official observers. Briefings, tours, and transportation to the forward area were also provided to employee observers, FCDA observers, and the news media. The Visitor's Bureau organization, illustrated in Figure 5-30, was mutually agreed upon by the AEC and AFSWP Field Command. Reynolds Electrical and Engineering Company, Inc., and Federal Services, Inc. handled the administrative workload and the security liaison work. The Special Weapons Training Group, Sandia Base, assigned escort officers to the Visitor's Bureau on temporary duty status to help handle large official observer groups. The following list shows personnel used in the Visitor's Bureau:

Mercury

AEC - 1 civilian DOD - 3 officers, 2 enlisted men REECo - 3 civilians FSI - 1 inspector

Indian Springs Air Force Base

DOD - 1 officer, 1 enlisted man

Las Vegas AEC Office

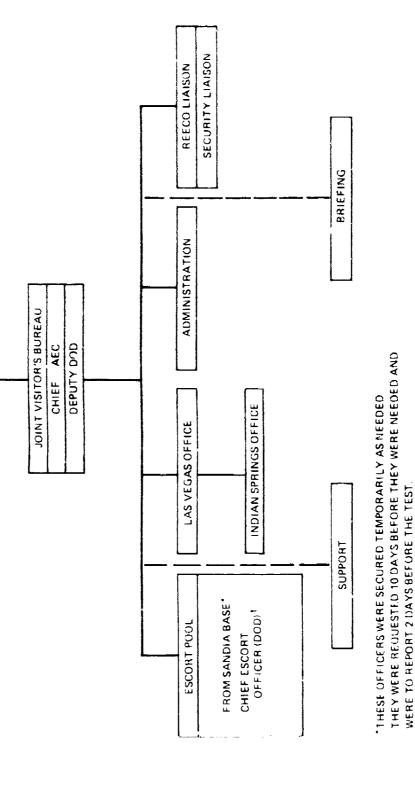
DOD - 1 officer, 1 enlisted man REECo - 2 civilians

With the Visitor's Bureau activation at the Nevada Test Site on 1 April 1957, planning and forward area construction began. Work consisted of the selection and construction (or rehabilitation) of observer areas in both Yucca Flat and Frenchman Flat. This involved painting benches, constructing telephone and power systems, and building snack bar shacks, etc.

Several visitor's programs were extremely active during PLUMBBOB. The official observer program was made up of personnel from the Army, Navy, Air Force, AEC, and representatives of Congress. These observers were usually housed at Indian Springs Air Force Base and were transported from the base to briefings, forward area tours, and the scheduled shots. Details of the official observer program, such as transportation, clearances, and rosters, were coordinated by AFSWP Headquarters. The number of official observers attending the various shots, as administered and billeted by the Visitor's Bureau of Indian Springs Air Force Base, were:

ŧ





.

TEST MANAGER

*INCLUDED MERCURY PERSONNEL

SHOT	DATE	NO. FORECAST	NO. WITNESSING SHOT
PRISCILLA	6/24/57	77	68
DIABLO	7/15/57	86	48
JOHN	7/19/57	100	93
STOKES	8/07/57	66	44
SMOKY	8/31/57	75	59
GALILEO	9/02/57	(Late arrivals for	SMOKY) 2
FIZEAU	9/14/57	(Bonus shot for e NEWTON arrivals)	ariy 48
NEWTON	9/16/57	86	32

Foreign observers included 130 representatives invited by DOD from all foreign countries with whom the U.S. had any formal defense agreements at that time. These witnessed BOLTZMANN, SMOKY, and NEWTON.

The Federal Civil Defense Administration (FCDA) observer program consisted of three different types, the first group (VIPs. headquarters personnel) received some classified information related to PRISCILLA, the military effects test shot at Frenchman Flat in which FCDA had several foreign test projects. The second group in the FCDA program consisted of members of the NATO Civil Defense Committee and the Swedish Civil Defense Director. French and German shelter designers were given the opportunity to observe the structures before and after a shot in which the structures were to be tested. The third group was composed of national, state, and local civil defense personnel whose attendance was considered beneficial to the civil defense program.

U.S. public news representatives and some foreign news representatives were permitted to attend those shots in which uncleared observer groups participated. Some of the AEC operations offices established an employee observer program for personnel connected with the weapons program. The AEC also invited certain individuals from related industries to attend events at NTS. DOD invited a hundred senior USAF personnel to attend the JOHN air rocket shot, while DOD invited Field Command and Headquarters personnel from AFSWP.

The Visitor's Bureau arranged programs which included appropriate briefings for official groups and for some special employee observer groups. The Department of Defense was normally represented by a colonel in these briefings.

j.

Pre-shot tours of the Nevada Test Site were arranged for all observers. Tours included visits to the military effects test area and the FCDA test area plus inspection of a typical tower and some instrumentation staff. Post-shot tours were arranged as necessary and depended upon both Radex conditions and visitor schedules.

Transportation for observers was furnished jointly by AEC and DOD. The AEC furnished bureau vehicles, while occasionally DOD provided drivers and additional sedans. Both the AEC and DOD furnished buses and drivers.

DOD personnel were clearly involved in Visitor's Bureau activities and so had the opportunity for exposure to radioactivity related to entry into NTS forward operational areas.

5.6 FEDERAL CIVIL DEFENSE ADMINISTRATION OPERATIONS

The PLUMBBOB FCDA studies were conducted through the FCDA Operations Office at the test site by the Civil Effects Test Group, which was formed for that purpose. The CETG projects were organized under Programs 30-39 (see Table 5-15). Approximately 60 projects were conducted under these programs in support of the principal FCDA objective, to protect the civilian population of the United States from the effects of nuclear weapons. Most such studies fell under one of six major categories: fallout studies; biomedical and physical aspects of prompt gamma and neutron radiation; blast effects on structures; biomedical effects of radiological contamination, decontamination, and training: blast: and instrumentation and support services. DOD participation for these is summarized in Table 5-16.

Fallout Studies

The CETG fallout studies were conducted by means of aerial monitoring and ground survey methods. Fallout patterns were surveyed and mapped in detail up to 600 miles from ground zero. The gamma measurements made by aerial survey agree with those made by ground survey to within 25 percent. These fallout maps assisted in refining the deposition activity forecast by the Fallout Prediction Unit during pre-detonation briefings. For each shot studied, 200 to 300 fallout

PROGRAM	Program 30 Shelters for Civil Population	Program 31 Structures, Equipment, Devices, and Components	Program 32 Radiological Counter- measures	Program 33 Biological Assessment of Biest Effects	Program 34 Physical Response to Blast Loading	Program 35 Radiological Defense Technologies	Program 35 Radiological Defanas Operations	Program 37 Radio- Ecological Aspects of Nuclear Fallout	Program 38 Effacts of Redicective Fellout on Foodstuffs	Program 39 Instruments tion and Dosimetry
PROJECT 57	1	1								
BOLTZMANN								37.2 37.2a 37.6	38.3	39.1 39.7a
FRANKLIN										39.1 39.5 39.6 39.7 39.7a 39.8
LASSEN										39.5
WILSON								37.2 37.2a 37.8		39.1 39.5 39.6 39.7a 39.8
PRISCILLA	0°.1 30.2 30.3 30.4 30.5 30.5a	31.1 31.2 31.4 31.5	32.4	33.2 33.3 33.4	34.1		36.1 36.2	37.2 37.2a	38.1 38.2 38.3	
COULOMB A Safety Experiment										
HOOD		31 1						37.2 37.2n		39.1 39.5 39.9
DIABLO			32.1 32.3 32.4					37.2 37.2a 37.6		39.1b 39.5
JOHN										
KEPLER		31.1	32.3	33 1				37.2 37.2a 37.6		39.1 39.5
OWENS		31.1	32.4							39.1
PASCAL A Sulety Experiment										
STOKES										39.1 39.5
		1								

Table 5-15. CETG PROJECTS CONDUCTED AT OPERATION PLUMBBOB*

¢.

いいいいい たいちゅうしん あいい あいのまる 御事の御事をとうない

*Bold print indicates projects with DOD participation.

1122日で、二人主人の人口を見たたちのため

PROGRAM	Program 30 Shetters for Civit Population	Program 31 Structures, Equipment, Devices, and Components	Program 32 Radiological Counter méésures	Program 33 Biological Assessment of Blast Effects	Program 34 Physical Response to Blast Loading	Program 35 Radiological Defense Technologies	Program 38 Radiological Defense Operations	Program 37 Radio Ecological Aspects of Nucleas Fallout	Program 38 Effects of Radioecti 1 Fallout on Foodstuffs	Program 3 Instruments tion and Dosimetry
SHASTA		31.1	32.1 32.3 32.4					37.2 37.2a 37.6		39.1
DOPPLER								37.5		39.1 39.5
PASCAL B Selets Experiment										1
FRANKLIN PRIME								37.5		39.1 39.5
SMOKY	30.5 30.6 30 7	31.1		33.2 33.3	34.2 34.3	35.2 35.3	36.1	37.1 37.2 37.2a 37.4 37.5 37.6		39.1 39.1a 39.1b 39.5 39.9
GALILEO			32.4a	33.1 33.2 33.4	34.3 34.4	35.2 35.3		37.1 37.2 37.2a 37.3 37.4 37.5 37.6		39.1a 39.3
WHEELER				 	 					
COULOMB B Safet, Experiment										
LAPLACE										39.1 39.1a
FIZEAU			32.1							39.1 39.5 39.6
NEWTON								37.2 37 2a		
HAINIEP										
WHITNEY			32.1					37.2 37 2a		
CHARLESTON										39.1 39.5 39.8
MORGAN		1		t	t		t	<u>├</u> ──	t	39.8

Table 5-15. CETG PROJECTS CONDUCTED AT OPERATION PLUMBBOB (Continued)

		TAB	LE 5-16			
		DOD PARTICIPATI BY PRO	ON IN CET OGRAM (119		ECTS	
Program	No. DOD Personnel Involved	No. DOD Personnel w/Non-zero Exposure	Non-ze Min	ero DOD Max	Exposures Mean	(m/R)
30	0	0	0	0	0	
31	0	0	0	0	0	
32	39	22	75	2595	998	
33	0	0	0	0	0	
34	1	1	1670	1670	1670	
35	0	0	0	0	0	
36	3	2	370	385	378	
37	8	7	20	830	452	
38	1	1	940	940	940	
39	26	13	35	1910	453	
TOTALS	77	46				

collecting trays were exposed and later processed in the laboratory. The following data were obtained from these studies:

- Beta and gamma energy spectra and decay properties of debris calculated by particle size and fallout time
- Radioactivity per particle relation as a function of particle size and time
- Certain physical and chemical characteristics relative to particle size and time of fallout.

Biomedical and Physical Aspects of Prompt Gamma and Neutron Radiation

Associated with these fallout studies were biomedical experiments to determine the persistence of fission products in the tissues of native rodents. One balloon detonation and one tower detonation of approximately the same yield were utilized for this purpose. In addition, measurement of the directional distribution of radiations at various distances from the hypocenter resulted in valuable data for determining the amount of shielding afforded by any type of structure against prompt bomb radiations. In conjunction with making precise measurements of radiation dosages, a number of large and small animal species were exposed to prompt radiations. Mice, monkeys, swine, and burros were used to develop inter-species relationships showing reactions to prompt radiations. The data obtained was elso correlated with the results of tests prior to PLUMBBOB.

Blast Effects on Structures

The CETG structures tests were largely FCDA-sponsored projects. The resulting data made important contributions to the development of designs for reinforced concrete dome shelters, a dual-purpose garage shelter, a family shelter, and a modular reinforced brick unit. Generally, the results of tests on structural environments were used to develop shelters which would be safer and more habitable in a nuclear target area. An array of fourteen French- and German-designed and financed shelters was also tested. Overpressures ranging from 75 psi to 200 psi were measured during these tests. More elaborately designed than comparable U.S. structures, these shelters were exposed to higher overpressures than the U.S. structures had been exposed to previously.

Biomedical Effects of Blast

Along with the structures test, a study was made of the biological environment produced inside shelters by blast effects. Data gathered concerning this study also included the biological response to different patterns of overpressure; the characteristics of blast-induced missiles (how objects are thrown against personnel), and the possible physical displacement of personnel by blast-induced winds (how personnel would be thrown by the blast).

Radiological Contamination, Decontamination and Training

CETG personnel conducted a radiological defense experiment in which they occupied a protective region in an area of heavy fallout. The experiments effectively demonstrated the magnitude of the radiation field and procedures for leaving the shelter and recovering a working area. The CETG also sponsored a series of training exercises for radiological defense leaders selected from state and local civil defense organizations.

Instrumentation and Supporting Services

A system of remote gamma radiation monitoring was conducted at stations from 30 to 300 miles away. Personnel could determine offsite radiation intensities resulting from fallout simply by dialing the station through the telephone network. The station would automatically reply with a coded signal giving the radiation level. This experiment showed that early data on close-in radiation levels could be obtained without exposing personnel to contamination.

The CETG studies involved both onsite and offsite activities. Many studies required that equipment be recovered as early as practicable after a nuclear detonation. This needed a means of minimizing the danger to personnel tasked with the recoveries. One of the CETG studies (Project 39.9) was directed to this purpose. It provided continuous, remote monitoring of radiation levels at various points of interest on shots in which CETG projects were active. Onsite locations were selected on the basis of early recovery requirements and the data obtained was utilized to determine safe recovery routes. Project 39.9 thus supplemented the ner tal Rad-safe procedures employed during PLUMBBOB.

the and the strand strand

. 1

:7

年年、山本市中市、東京市市市市市市市市市市市市市市市市市市市市

A 84

DOD participation in CETG projects was generally light as indicated in Table 5-16. The exceptions were Programs 32 and 39 where certain projects were conducted by military organizations, and Program 37 where the activities of the military participants are uncertain but may have occurred through participation in a training program.

The program and project descriptions which follow will describe the activities and movement of DOD personnel when known. When this information is not available, then the intent is to describe the activities required of project participants if a significant number of DOD personnel were involved. If DOD participation was not appreciable, then only general objectives are mentioned.

Programs 30, 31, and 34 were primarily concerned with the mechanical response of various structures, materials and devices to nuclear blast effects. Tests involving several different civilian shelters including some elaborate French (114) and German (113) designs were conducted in Program 30. Programs 31 and 34 were concerned with the performance of various structures, structural elements, and devices in response to nuclear blasts. Program 34 was generally

interested in the performance of higher strength materials and structural elements in the higher overpressure regions than Program 31. Among the devices tested in these two programs were cameras, filters, and antiblast valves. The data resulting from these studies made important contributions to the development of design for reinforced concrete dome shelters, a dual-purpose garage-shelter, a family shelter, and a modular reinforced brick unit.

<u>Program 32</u>. Four projects were conducted. The performing agency for Projects 32.3 and 32.4 was NRDL, and DOD personnel involvement was correspondingly heavy. Program 32 was primarily concerned with radiological countermeasures in terms of protection offered by shelters, simple structures, distance from the point of detonation (vertical and horizontal), and the effect of terrain attenuation. Due to the involvement of military personnel (See Table 5-15), the projects are described individually.

In Project 32.1 (90) a reinforced building was exposed to fallout from two shots and the resulting dose rates and fallout deposition inside and outside the structure were measured with various instruments and techniques. Participation was scheduled for a third shot, but was cancelled because of heavy fallout in an area the recovery team would have had to pass through. Protection factors and roof and ground contributions to the total dose rates at points within the structure were determined from the measurements. Comparisons were made with the results of theoretical and experimental studies. The equipment utilized for obtaining this data included remote monitoring systems affording continuous time measurements, film packs to provide integrated dose measurements, portable survey instruments, and sequential air samplers. These devices were mounted inside and outside the building prior to the shots. There were periodic recoveries in which film packs were exchanged, portable survey meters were read, and filters in the air samplers were changed.

The first recovery for shot DIABLO apparently occurred at H+12 and for shot SHASTA at H+14.5. These times are deduced from the data rather than being explicitly stated. No special Rad-safe considerations are mentioned, but it seems likely they were required. DOD participation is not evident.

The objective of Project 32.2 was to test the calibration and utility of a high-level aerial survey system designed for civil defense applications (119).

Aircraft flew in orbits over areas of known activity (levels of interest start at 20 to 100 mR/h). Two types of scintillation detectors were used in the aircraft. Ground and aircraft readings were compared to allow correlation of the two monitoring systems.

Project 32.3 (System Operation Exercise and Evaluation) was performed in and around an underground radiological shelter located within the fallout zone beyond the region of significant blast damage (300). The first phase involved evaluation of shelter performance and the ability of simple devices to predict the radiological environment outside the shelter. It was performed from within the shelter. The second phase involved precise determination of the exterior radiological environment by personnel outside the shelter. Personnel from NRDL were involved in both phases of this project. Phase II activities began 45 minutes after the detonation. Those active in Phase II are known to have worn special clothing and respirators.

The objectives of Project 32.4 were to provide documentary support for Project 32.3 and to study the following (290):

- The attenuation of gamma radiation emitted from a fallout field due to surface roughness of the terrain
- Comparison of fallout material from tower- and balloon-supported shots of equal-scaled height
- The use of small balloons as instrument platforms, and the stability of a new fallout collector.

The terrain attenuation study required both ground and aerial surveys to obtain measurements of radiation intensity vs. height. A helicopter was utilized for shot SHASTA. For shot DIABLO, a 60-ton crane was utilized because a helicopter was not available. These measurements began on D+2 for shot SHASTA and on D+5 for shot DIABLO. Radiation levels were generally less than 300 mR/h.

The remaining objectives involved collection of fallout. Recovery (by helicopter) as early as H+20 minutes is documented. The extent of DOD participation is unknown, but NRDL is known to have analyzed the fallout samples, and was listed as the performing agency.

<u>Program 33</u> was conducted to assess biomedical effects from nuclear blasts. Included were studies to determine the biological environment produced within shelters by blast effects, biological response to different patterns of overpressure, characteristics of blast-induced missiles, and displacement of personnel due to blast-induced winds. Involvement by the DOD in Program 33 was on a funding basis to the Lovelace Foundation.

<u>Programs 35 and 36</u> were primarily concerned with civilian radiological defense operations and technologies. Program 35 was concerned with advancing the state of the art while Program 36 was involved in providing personnel with background and experience in field operations. General activities included monitoring radiation fields, evaluation and testing of radiological instruments, and study of aerial and ground recovery methods. A study of gamma intensity as a function of shielding geometry was also conducted to provide data on attenuation and build-up factors for thick shields.

<u>Program 37</u>. Five of the seven projects conducted studies to assess the biological hazards associated with radioactive fallout from nuclear detonations. These studies (119) were divided into three primary areas:

- The delineation and characterization of fallout patterns
- The radiological, physical, and chemical properties of the fallout debris within these patterns
- The evaluation of biological availability and accumulation of radionuclides in plants and animals.

The delineation and characterization of fallout patterns was the primary responsibility of Projects 37.2 (Laboratory Analysis) and 37.2a (Field Surveys). Laboratory analysis was conducted by approximately 30 personnel at Mercury. In addition, certain specific fission-product analyses were conducted by the Chemical Analysis Group at AEP/UCLA and data reduction required a five-man group. The field survey group of Project 37.2a consisted of as many as 15 two-man teams who were responsible for installation, operation, and recovery of sampling and monitoring equipment.

「「「「「「」」」」」

Four teams of four men each conducted field persistence studies as part of Project 37.1, which was concerned with the longer term aspects of biological accumulation of the fission products on and in plants and native rodents. Project 37.3 utilized a single two-man team to obtain data on biological accumulation in agricultural environments.

Project 37.6 was a training program. Personnel from various scientific disciplines were trained in the techniques of environmental assessment with practical application under fallout conditions. Rotating project assignments were an integral part of their training. Among the mentioned participants in the training program were USAF veterinarians.

A description of pre-shot activities follows (222):

The program's activities for fallout studies for a detonation routinely began at 1500 hours on each scheduled D-1 day and consisted of a review of the weather forecast, of the possible uncertainties in the forecast, and of their probable influence on the predicted direction of the fallout pattern. This information was prepared by the NTS Weather Group and the Fallout Prediction Unit (FOPU) for the formal weather briefings of the Test Manager's Advisory Panel usually scheduled at 1600 hours, D-1 day. If the Advisory Panel's recommendations were to proceed with the detonation, Project 37.2a teams were assigned rendezvous (standby) locations along the predicted pattern and were dispatched from NTS.

In general, five to ten field teams were assigned standby locations near the 20-, 50-, 80-, and 120-mile sampling arcs along the fallout patterns predicted by FOPU. Communications with these teams were maintained by telephone and radio. Specific station assignments were transmitted between H-3.5 hours and H+4 hours, depending on the wind speed forecast (fallout time-of-arrival). Each team required 2.5 to 5 hours for the placement of twenty sampling stations and safe retirement from the area of potential contamination to a standby location. Post-shot activities for these teams and for a U.S. Geodetic Survey team that conducted aerial surveys began on D+1. The Project 37.2a field teams conducted road surveys and recovered samples. Laboratory processing usually began at approximately H+30 hours. If hot spots were indicated by the initial surveys, they were investigated and documented by two acrial teams from the Raw Materials Division of the AEC on D+2. On two shots, special teams recovered samples at H+5 hours and immediately returned them to Mercury for processing.

Project 37.1 recovery teams did not enter the field until D+3 (data for earlier times were provided by Project 37.2a recovery teams). Data from Project 37.2a teams were also utilized to direct Project 37.3 recovery teams to offsite farms exhibiting a dose rate of at least 2 mR/h at H+12 hours.

In Project 37.4 laboratory and field tests were conducted on germanium dosimeters to determine whether better knowledge of the characteristics of these devices could be utilized to improve accuracy and sensitivity of fast-neutron dosage measurements obtained near nuclear detonations (110). The expected improvements were not realized. DOD participation was not evident.

Chemical dosimetry studies to estimate human exposures to prompt and residual radiations from nuclear detonations were performed in Project 37.5. On and offsite activities were required (304). Offsite fallout measurements were made in conjunction with Project 37.2a. Close cooperation with the dosimetry studies conducted by Projects 39.1 and 39.16 is indicated.

<u>Program 38</u> consisted of four projects concerned with possible contamination of foodstuffs by radioactive fallout. One project (223) studied the ability of glass containers to withstand the effects of nuclear blasts. Another (227) was concerned with the effectiveness of various packaging materials and subsequent decontamination procedures. A similar study (226) of contamination of raw agricultural products considered post-harvest contamination of produce in bulk storage or processing situations, practical methods of decontamination, and the possible influence of processing operations on removal of contamination. The fourth (233) was a field training course.

<u>Program 39</u>. Several of the projects involved outside instrumentation and support services for the various CETG programs. The other projects were oriented toward assessing the biological effects of radiation on various animals for the ultimate purpose of extrapolation to man. DOD participation was heavy as suggested in Table 5-15. Most DOD personnel were from various military medical organizations.

The objective of Project 39.1 was to utilize film dosimetry techniques to measure gamma radiation from nuclear detonations. Two types of chemical dosimeters were utilized (295). Pre- and post-exposure measurements were taken at NTS by USAF School of Aviation Medicine personnel. Installation and recovery of the dosimeters were apparently accomplished by personnel of the projects which required the dosimetry measurements. This included Projects 2.3, 2.4, 2.5, 4.1, 30.1, 30.2, 30.3, 30.4, 39.1, 39.6, 39.6a, 39.7, 39.7a, and 39.8.

In Project 39.1a a film-taping technique designed and used by EG&G was utilized to measure integrated gamma dose at points along the ground and in selected structures for 15 shots (142). The data was taken primarily in support of CETG projects from Programs 30, 35, 37, and 39, but some fallout measurements and other special data were supplied to other projects (2.1, for example). The objective of Project 39.1b was to furnish neutron-dose measurements for other CETG projects. Personnel involved in this effort were the same as those involved in Project 39.5.

Project 39.2 provided instrumentation for measuring static and dynamic pressures in support of CETG Projects 32.1, 33.1, 33.2, and 34.4. Most of the instrumentation was self-recording (237). The remainder was apparently electronic recording. Three methods of remote actuation of these devices were discussed. Details of location, mounting, and installation during pre-shot periods were given. Recovery procedures are not discussed.

The objective of Part 1 of Project 39.3 was to measure transient air temperature at selected locations in the blast-biology underground shelter in Area 1 during shot GALILEO (161). Due to problems with the recorders, this objective was not met. The objective of Part II (conducted by the University of Rochester) was to evaluate thermal burns from a nuclear explosion on biological receivers. Pigs were used for the test. The original intent was to correlate the results from Parts I and II, but this could not be accomplished because of the recording problems. Recovery of one recorder at H+3.5 hours was indicated. High levels of

radiation limited exposure time to six or seven minutes, and the second recorder was recovered later. The instrumentation was provided by NRDL.

Project 39.4 was scheduled but later cancelled.

The objective of Project 39.5 was to gain information on the characteristics of neutron and gamma radiation at various distances from selected nuclear devices as a step in evaluating the doses received by the survivors of the bombings of Hiroshima and Nagasaki (204). The project complemented Projects 39.6, 39.6a, and 39.7, which involved animal exposure to irradiation. The ultimate goal of these projects was to provide reasonable estimates of the chronic effects of radiation on man. The experiments required placing detection devices as near as 500 yards from ground zero and recovering them soon after the detonations. Care was taken in mounting these devices to allow rapid recovery. DOD involvement included several members of the U.S. Air Force School of Aviation Medicine; they provided instrumentation for measuring gamma irradiation.

The main objective of Project 39.6 was to correlate neutron and gamma measurements with biological response. The program was conducted by the USAF School of Aviation Medicine (254;346). It involved exposing monkeys to neutron and gamma radiation such that a range of radiation doses was received by the different groups. All animals were monitored for short-term, acute radiation effects, and where mortality did not occur, they were monitored for long-term effects. Considerable data was obtained relating to symptoms shown during post-irradiation periods vs. radiation dose. The data was considered especially important due to similiarities of the monkey to man in certain physiological responses.

The objective of Project 39.6a was to expose a large animal (burro) to a nuclear detonation under conditions identical to the exposure of a smaller laboratory animal (monkey) (219). It was hoped these comparisons could eventually be extrupolated to man for use in estimating the response of humans to whole body irradiation. Considerable data was made available and, to this extent, the experiment was successful. There was substantial military involvement in this program. Many participants are known. The project interfaced with Projects 39.6, 39.1, and 39.1b. It utilized the animal facilities provided for Project 4.1 and

the laboratory facilities of Project 57. The study continued at the shot site for two months prior to moving to the University of Tennessee.

Long-term study of the delayed effects of acutely delivered nuclear radiation on small animals (mice) was the original objective of Project 39.7. A chronic infection in the animal colony caused this objective to be abandoned. The objective of Project 39.7a was to collect and evaluate information on the neutron effects on several species and sizes of mammals in internally controlled fields. This involved cooperation with Projects 39.5, 39.6, 39.7, and 39.8.

Project 39.8 was conducted by the Naval Medical Research Institute (208). Its objectives were to determine (in tissue-equivalent phantoms approximating the size of man) the relation of the air exposure or the incident dose to the absorbed dose in tissue-equivalent material, and the distribution of absorbed dose through the tissue-equivalent material. Both studies were made for initial neutron and gamma radiation from an atomic detonation. Several members of the military services were involved, and one served as Field Supervisor.

Project 39.9 utilized telemetering techniques for recording radiation data to supplement onsite and offsite Rad-safe. The offsite monitoring provided data in areas not otherwise covered, while the onsite monitoring provided information needed for early recovery parties. Offsite locations were usually unmanned and were accessed by telephone to automatic equipment. Onsite locations were unmanned, but those in high-radiation, early recovery areas utilized direct coupling to provide continuous readings to the control area. The onsite stations were housed in blast-protected units and were located in or adjacent to structures being studied by various CETG projects. Locations were selected on the basis of early recovery requirements of these projects. Data were utilized to ascertain Rad-safe routes for early recovery in hot areas, to determine time of recoveries, and to determine the nccessity for countermeasures.

CHAPTER 6 RADIATION ANALYSIS OF DOD PERSONNEL

6.1 INTRODUCTION

This chapter addresses data available on recorded exposures to ionizing radiation for approximately 18,000 DOD participants at Operation PLUMBBOB. It reflects information available as of 23 April 1981.

6.2 CHARACTERISTICS OF EXPOSURE DATA FOR PLUMBBOB PERSONNEL

During this test series, the principal device for recording and monitoring individual radiation exposures was the DuPont Type 559 film badge. This had both low and high range components. The low range component measured intensities of 0.02 to 10 roentgens, and the high range component recorded radiation levels of 10 to 300 roentgens. This packet of films, which had a lead shield covering both sides, was enclosed in a waterproof plastic covering, which comprised the film badge itself. Each film badge had an alligator clip for fastening it to clothing. In addition to film badges, self-reading pocket dosimeters were also used as exposure indicators for some personnel working in radiation areas. Film badges were processed by the Army's Lexington Blue Grass facility for Desert Rock personnel; other participants were serviced by REECo. Individuals were issued a numbered film badge; record was kept of his name and his film badge number. After badges were worn in contaminated areas, participants returned the badges for processing to determine their radiation exposure received. Each film badge reading was then recorded on a form for later transcription onto the individual's cumulative exposure card; this provided a permanent record of the his total radiation exposure.

6.3 DATA SOU CES

The military services developed the information pertaining to both identification of the individuals as well as the ionizing radiation dose they received. This data was obtained from a variety of sources:

- Reynolds Electrical and Engineering Company (REECo) was the principal source of dosimetry data. REECo is the DOE contractor charged with radiological safety support at the Nevada Test Site and has maintained a master file of dosimetry data for the Department of Energy since 1955. Most data is either on microfiche, microfilm, or summarized computer tapes indexed for retrieval. REECo has on file the original processed film badges for activities at NTS and has been provided supplementary material from various other repositories of dosimetry information. REECo also has microfilm records of a variety of source documents, such as contaminated area entry logs.
- Lexington-Blue Grass Signal Facility (located in Lexington, Kentucky), is an important source of dosimetry information for military personnel who participated in Exercise Desert Rock VII and VIII during Operation PLUMBBOB. This information is on microfilm but only covers the year 1957, when Lexington provided dosimetry services for Desert Rock. The Lexington films also provide identification of personnel by military unit.
- Information from the general public contributed to the identification of participants. In February 1978, the public was invited via mass media to call in by toll-free telephone to the Defense Nuclear Agency describing their participation in nuclear tests. Over 50,000 responses were received for further checking by the military services. The public provided identification and other helpful information for further research and verification.
- The General Services Administration (GSA) has been involved in both the identification of individuals and dose information. GSA operates the National Personnel Records Center (NPRC), located in St. Louis, Missouri. This is the main repository for medical and personnel records of individuals separated from the Armed Services. The determination of dose information from Army medical records was hampered by the fire that, in July 1973, destroyed 13-17 million Army records for personnel discharged between 1 November 1912 and 31 December 1959, and for members of the Army Air Corps/Air Force discharged between 31 December 1947 and 31 December 1963. The GSA also operates records storage which facilities provided some

operational data, principally supporting identification information with only limited dose information. The most useful of these were at Laguna Niguel, CA; San Bruno, CA; and Suitland, MD.

- The Veteran's Administration (VA) is a source of some dose information in that it maintains file copies or originals of medical or personnel records for personnel separated from the These records are required to Services. substantiate an individual's eligibility for medical or dental care, as well as any disability compensation, claims, and other authorized veteran benefits. The VA obtains files from the NPRC in St. Louis and usually only retains an individual's file while a case is under consideration. However, the VA does maintain a master computer file (BIRLS) which can provide some information on cases previously considered.
- DOD Nuclear Information and Analysis Center (DASIAC, formerly Defense Atomic Support Information and Analysis Center) provided information relative to identification of individuals and military units by identifying and reviewing a large body of reports available or listed in this bibliographic data base.

Some personnel identification and dose information is contained in official reports written relative to Operation PLUMBBOB. These include:

- AEC Test Manager's Report (260) provided some generalized dose information and total numbers of participants, but no specific data relative to individuals by name.
- AEC Test Director's Report (209) provided some individual identification data, but no dose data.
- The REECo Onsite Rad-Safety Report (334) provided some data on exposures, but no individual identification on dose data. This source also included radiation exclusion contours, residual radiation measurements, and some non-specific decontamination data.

- Technical after-action reports were written by project or program leaders. Some of these name individuals or list participants, but provide no other identification information and no dose data. These reports also provide prompt, neutron-induced and fallout radiation information for those projects concerned with such measurements.
- The Desert Rock VII and VIII Final Report (200) provides numbers of personnel participating in projects and total numbers. However, this report contains no identification data.
- The AFSWC PLUMBBOB Final Report (2) provides some dose data on pilots in the sampling program and some total numbers for project participation.
- Operation orders and schedules of events furnish some names and numbers of participants.

The above sources provided information of general applicability to the DOD participants in Operation PLUMBBOB. In addition, the Armed Forces have Service-unique sources:

- Morning reports, unit diaries, muster rolls, and ships' deck logs provide identification data on personnel assigned to participating units, absent from their home unit, or in transient status for the purpose of participating in a nuclear weapons test.
- Official travel or reassignment orders provide further identification information relative to transient or assigned personnel participating in the nuclear weapons tests.
- Discharge records are maintained by all Services and aid in identification.
- Military personnel records for individuals still on active duty provide information relative to that individual's assignment to participating units or attendance in transient status at the nuclear weapons test.
- Medical records for participating DOD personnel provide dose information in some cases (about 25%).

- Each Service also has an Adjutant General (or similar) concerned not only with the administration of its Service but also with the maintenance of records and the preservation of unit histories.
- After-action reports, security rosters, and vehicle loading rosters related to the military exercises provide identification information on participants.
- The Services' Reserve personnel activities provide both identification information on participants who may still be carried on active or inactive reserve roles, and dose information in medical records of some individuals.

Table 6-1 summarizes NTPR data sources which relate to the identification of personnel and the determination of dose.

6.4 GENERAL PERSONNEL GROUPINGS

Regardless of the organization to which an individual was administratively assigned, his possible exposure depended on the capacity in which he was physically operating at the time. There were three general groupings:

- Scientific project personnel. This group includes personnel concerned with the placement, recovery and evaluation of experimentation conducted at the shots. Personnel involved were assigned to the generally AEC design laboratories (UCRL, LASL, and Sandia). AFSWP personnel, and those Desert Rock personnel who were involved in the technical service and air operational training projects.
- Maneuver elements. This group includes units conducting planned troop maneuver activities and transportation; the their requisite field support elements such as communications, military police, etc., to accompany the maneuver troops; and whatever observers, controllers, evaluators and Rad-safe personnel were required during maneuver activities in the NTS operational areas.

SOURCE	DENTIFICATION DATA	DOSE DATA
REECo	x	X
Lexington Microfilm	x	X
GSA Repositories		
- Personnel Records (Separate	d) X	
- Medical Records (Separated)	x	X
Veterans Administration	X	X
DASIAC	x	
Defense Nuclear Agency	x	
Armed Services		
 Morning Reports, Diaries, Mu Rolls, Deck Logs 	ister X	•
- Orders	x	
- Discharge Records	x	
- Personnel Records (Active Du	ity) X	
- Medical Records (Active Duty	·)	X
- Administrative Service	x	
- After-Action Reports, Roster	rs X	
- Reserve Affairs	x	X
Other Sources		
- Internal Revenue Service	x	
- Defense Documentation Center	× X	
- Department of Energy	X	

Table 6-1. DATA SOURCES IN NTPR ROSTER OF DOD PARTICIPANTS.

Ľ

- Support elements. This group includes all other personnel who were necessary to support the test, but were not usually required to go into the operational areas with the project personnel or maneuver elements.
- 6.4.1 Before the Detonation
 - Scientific project personnel were involved in the layout, construction, equipment placement, installation and dry runs for the scientific projects and could have been exposed to ionizing radiation prior to the shots. Areas of the NTS were already contaminated by prior nuclear detonations and by earlier PLUMBBOB shots. Although entry into Radex areas was controlled, residual radiation in non-Radex areas (less than 10 mR/h) could have contributed to exposure over a period of time.
 - Maneuvers by troops required entry into operational areas at NTS for orientation, training and rehearsal purposes. Although these activities did not involve entry into any Radex area, there was an opportunity for exposure to low-level radiation from previous nuclear tests. Rehearsals also provided the opportunity for exposure prior to the shots. It should be noted that the troops needed to support the maneuver units during rehearsals included some personnel who were not a part of the actual maneuver itself, such as those necessary to help dig the defensive positions.
- 6.4.2 Detonation Time
 - Scientific project personnel on the ground were usually located well distant from surface ground zero, and few were exposed to initial radiation from the burst. Aircraft involved in air operational training and AFSWP projects were closer to the burst. None of the cloud sampler, cloud tracker or National Guard crews were exposed to appreciable initial radiation from the burst.
 - Maneuver elements were located safely distant from surface ground zero. None were exposed to appreciable initial radiation from the burst. Helicopter support aircraft were in this category.

• Support elements at Camp Desert Rock or Indian Springs were all far distant from surface ground zero. None were exposed to initial radiation from the burst.

6.4.3 After the Detonation

1

All the numbered operational areas around ground zero were closed until initial surveys of the area were completed. At that time controlled access to all areas were established. This time was delineated as R-hour.

> • Scientific project personnel. There was specific, pre-programmed entry into contaminated areas prior to R-hour for retrieval of timesensitive data, although most entries did not occur until after R-hour. Subsequent to D-Day, the scientific project personnel had recurrent opportunities for exposure to ionizing radiation depending on the number of entries required to gather data or to recover equipment.

4.4.4.4.4.4.

2. . S. & Mar.

+

- Maneuver elements. Troop maneuvers were not controlled by R-hour. In this case the Radex monitors accompanying the troops established the limits of troop penetration into contaminated areas. When the Rad-safe monitors with the troops determined that each maneuver element had advanced to a safe limit, the exercises were terminated. Troops from maneuver elements were also involved in subsequent entries into the area to recover equipment, inspect defensive positions, and visit the display areas; these entries provided recurrent opportunity for exposure.
- Support elements. These personnel did not normally enter the contaminated areas on D-Day although activities associated with the maneuver elements and scientific project personnel did require some exposure of some of the support elements in other operational areas. One example was the ground transportation required to remove maneuver elements following the exercise. After D-Day, such support elements as decontamination teams, construction engineers and signal personnel had recurring opportunity for exposures when they entered the Nevada Test Site areas to recover or to service the support equipment.

6.5 SUMMARIES OF PERSONNEL DOSE DATA

The personnel dose data available as of 23 April 1981 have been analyzed to address the following topics:

- Total person-rem.
- The personnel present at each series, subdivided by Service, organization and unit (if known).
- Who, among DOD participants at the nuclear tests, were film badged.
- The ionizing radiation dose as measured by film badges.
- The distribution of dose subdivided by service, organization and unit.

Table 6-2 gives the number of participants by shot for PLUMBBOB based on historical reports. For comparison, dose distribution is provided for those participants whose names have been matched with dose records: Figure 6-1 provides an overall look at dose distribution; Table 6-3 examines known participants by military service; the total number of known participants for PLUMBBOB is divided by major organizations in Table 6-4; in similar fashion this number of known participants is subdivided by unit in Table 6-5. There will be some differences in personnel numbers among the shot volumes, this series volume, and the census volume because their contents are based on successively later studies and data. However, the differences are not considered statistically significant.

The total number of personnel in Table 6-2 is obviously larger than those in the subsequent tables. There are several reasons for this difference:

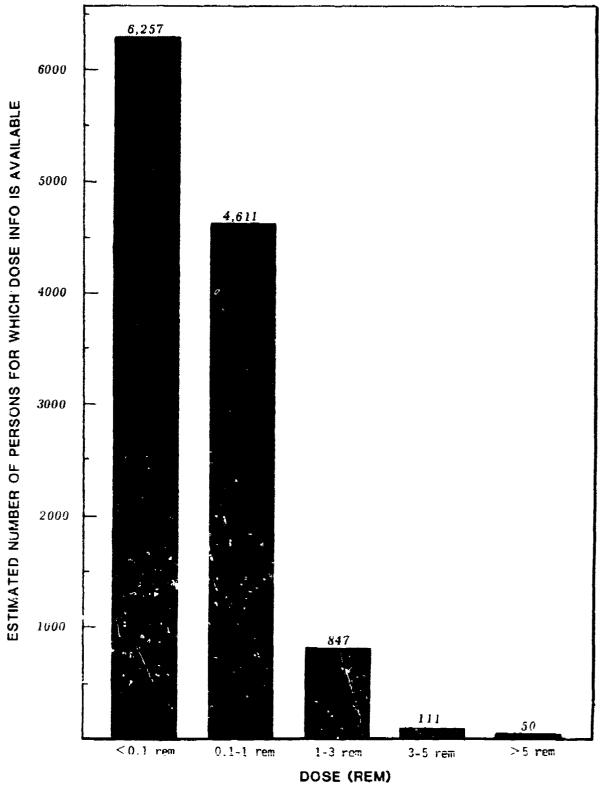
- Many personnel who participated at a project in one shot were the same ones who conducted that project at another shot.
- Some of the participants were not badged. Thus any numbers taken from the dosimetry records will automatically be lower than those from other sources.
- Identification of participants is not absolute.

SHOT	NIO TEST GROUP PROJECTS!	DESERT ROCK PROJECTS (200)\$	AFSWC (3)**
PROJECT 57	NO NUMBERS AVA	MIABLE	
BOLTZMANN	60	350	80
FRANKLIN	300	30	70
LASSEN	50	240	60
WILSON	170	870	70
PRISCILIA	300	1720	90
COULIMB A	0	Ą	10
HCOD	100	2760	280
DIABLO	40	1340	100
JOHN	50		60
KEPLER	70	1560	100
OWENS	90	720	70
PASCAL A	<u> </u>	560	0
STOKES	40	1360	70
SATURN	0	590	0
SHASTA	30	610	80
DOPPLER	35	1210	70
PASCAL B	0	0	: 0
FRANKLIN PRIME	20	1080	50
SMOKY	320	2230	190
GALILEO	120	320	60
WHEFLER	20	140	50
COLUMB B	0	0	15
LAPLACE	30	130	50
FIZEAU	6u	140	60
NEWION	15	80	60
RAINIER	18	30	20
WHITNEY	150	30	60
CHARLESTON	60	30	60_
MORGAN	40	0	50
TOTALS	2180	18820	1935

Table 6-2. PLUMBBOB DOD PERSONNEL PARTICIPATION BY SHOT* (Estimated Totals)

1760 Support Personnel for Series §1000 Support Personnel for Series **900 Support Personnel for Series そ ふなき

* If one eliminates the obvious duplications from shot to shot, the estimated total number of DOD personnel participating in the PLUMEROB series reduces from a total of 25,600 to about 18,000.



ŝ

Figure 6-1. DOSE DISTRIBUTION, PLUMBBOB SERIES.

Table 6-3. PLUMBBOB PERSONNEL PARTICIPATION (MILITARY OR CIVILIAN)

1

PARTICIPANTS NUMBER OF PARTICIPANTS NUMBER OF PARTICIPANTS					NUMBER	N.MHER, IN ITSE RANGE *	* ENA	
NUMBER OF PARTICIPANTS NUMBER OF PARTICIPANTS NUMBER OF PARTICIPANTS O.1 rem 1 rem 1105NT1F1E10 RY Less than to to to 1105NT1F1E10 RY Less than to to to 1105NT1F1E10 RY NAME 0.1 rem to to 1105NT1F1E10 RY NAME 0.1 rem to to 1105NT1F1E10 RY NAME 0.1 rem to to 7, 226 7,226 3,194 3.401 542 542 14 2,505 1,446 893 411 100 241 214 81 2,505 2,417 540 241 214 81 100 2,417 540 2,222 1,558 533 110 11 2,266 2,222 1,558 533 110 11 11 14, 80 11,876 6,257 4,611 847 11								
IIIENTIFIED IIIENTIFIED RY Less than to to HY NAME: NAME: NAME: I.IENTIFIED RY Less than to to 7, 226 7, 226 3, 194 3.401 542 342 466 442 3, 194 3.401 542 14 2, 505 1, 446 893 411 100 100 2, 505 1, 446 893 411 100 100 2, 505 1, 446 893 411 100 100 2, 505 1, 446 893 411 100 100 2, 205 2, 212 1, 558 533 110 100 14, 880 11, 876 6, 257 4, 611 847 11		NUMBER OF PARTICIPANIS	MARIER CE PARTICIPANIS		0.1 rem	l rem	3 rem	
7,226 7,226 3,194 3.401 542 466 442 371 52 14 2,505 1,446 893 411 100 2,417 540 241 214 81 2,417 540 241 214 81 2,417 540 241 214 81 2,256 2,222 1,558 533 110 14,880 11,876 6,257 4,611 847 1	PARTICI PANIS:	LIDENTLETED) BY NAME	IDENTIFIED BY NAME & FILM BADCE	Less than 0.1 rem	to I rem	3 rem	5 rem	Greater than 5 rem
466 442 371 52 14 E 2,505 1,446 893 411 100 2,417 540 241 214 81 2,417 540 241 214 81 2,256 2,222 1,558 533 110 14,80 11,876 6,257 4,611 847	ARMY	7,226	7,226	3,194	3,401	542	62	27
E 2,505 1,446 893 411 100 2,417 540 241 214 81 S 2,266 2,222 1,558 533 110 I 14,880 11,876 6,257 4,611 847	NAVY	466	442	371	52	14	2	°.
2,417 540 241 214 81 S 2,266 2,222 1,558 533 110 I 14,880 11,876 6,257 4,611 847	AIR RINCE	2,505	1,446	893	411	100	23	19
S 2, 266 2, 222 1, 558 533 110 14, 880 11, 876 6, 257 4, 611 847	MARINES	2,417	540	241	214	18	6	1
14,880 11,876 6,257 4,611 847	CIVILIANS	2,266	2,222	1,558	533	110	21	
	'WIQL	14,880	11,876	6,257	4,611	847	111	50

*In recording closes, only doses greater than 0.1 rem have been considered to be significant. This definition of a "significant recorded close" as being above 0.1 rem is somewhat arbitrary. It is intended to exclude ladge data which indicate either no exposure or minimal exposure. In addition, there are uncertainties regarding exposure to natural and other sources of radiation not related to weapons testing, uncertainties in film response, and the like.

、ない、たい、 あいしょう いいかないない ないないい

ン語をつきてきたろ

1. 3. F.

1

TROOP UNIT ABBREVIATIONS

The following is a list of the abbreviations used for PLUMBBOB troop units in Tables 6-4 and 6-5. (Names in brackets indicate home stations of participating units.)

UNIT

ABBREVIATION

1st MARINE DIV	tst Marine Division [Camp Pendleton, CA]
1st RSSU	Ist Rad-safe Support Unit [Ft. McClellan, AL]
2 SIG PLT (PHOTO)	2nd Signal Platoon (Photo) [[] Ft. Huachuca, AZ]
2 TR CO (TRUCK) 26 IR HN	2nd Transportation Company (Truck) 26th Transportation Battalion [Ft: Ord, CA]
3 MAW HQ	3rd Marine Air Wing Headquarters [El Toro, CA]
3rd LT SUPPORT CO 1st SERVICE BN	3rd Light Support Company, 1st Service Battalion, 1st Marine Division [Camp Pendleton,CA]
8 FIELD HOSP	8th Field Hospital [Ft. Lewis, WA]
8 TRANS CO	8th Transportation Company [Ft. Benning, GA]
21st HELO SQDN	21st Helicopter Squadron [Ft. Benning, GA]
26 TRANS BN (HQ & HQ CO)	26th Transportation Battalion (Headquarters and Headquarters Company) [Ft. Ord, CA]
31 TRANS CO	31st Transportation Company, 3rd Transport- ation Battalion [Ft. Benning, GA]
38 TR CO (HV)	38th Transportation Company (Heavy) [Ft. Ord, CA]
50 CHEM PLT	50th Chemical Platoon [Ft. Ord, CA]
53 QM SUB/SUP CO	53rd Quartermaster Detachment [Ft. Ord, CA]
82nd AIRBORNE	82nd Airborne Division [Ft. Bragg, NC]
84th ENG BN	84th Engineer Battalion (Company B) [Ft. Ord, CA]
138 TRANS DET	138th Transportation Detachment, 3rd Transportation Battalion [Ft, Benning, GA]

.

ABBREVIATION

UNIT

140 TRANS DET	140th Transportation Detachment, 3rd Transportation Battalion [Ft. Bragg, NC]
163 QM (LAUNDRY)	163rd Quartermaster Detachment [Ft. Lewis, WA]
232 SIGNAL CO	232nd Signal Company [Ft. Huachuca, AZ]
293 MP CO	293rd Military Police Company [Ft. Ord, CA]
526 ORD CO (HAM)	526th Ordnance Company (Helicopter and Maintenance)
531 TR CO (MED)	531st Transportation Company (Medium)
656 QM (PET SUP CO)	656th Quartermaster Detachment (Petroleum Supply Company) [Ft. Lee, VA]
802nd AIR DIV	802nd Air Division
3395th C/C TRNG	3395th Combat Crew Training Support Squadron
4925th TG	4925th Test Group (Atomic) [Kirtland AFB, NM]
4926th T SQDN	4926th Test Squadron [Kirtland AFB, NM]
4927th T SQDN	4927th Test Squadron [Kirtland AFB, NM]
4935th AIK BASE GP	4935th Air Base Group [Indian Springs AFB, NV]
4950th TG (N)	4950th Test Group (Nuclear) [Kirtland AFB, NM]
4952nd SUPP SQDN	4952nd Support Squadron [Kirtland AFB, NM]
AFSWC (HQ)	Air Force Special Weapons Center (Headquarters) [Kirtland AFB, NM]
AFSWP (HQ)	Armed Forces Special Weapons Project (Headquarters) [Washington, DC]
AFSWP (FC)	Armed Forces Special Weapons Project (Field Command) [Sandia Base, Albuquerque, NM]
AF HQ	Air Force Headquarters
AG SECT	Adjutant General Section, U.S. Army

231

ABBREVIATION	UNIT
ARMY ENG R&D	Army Engineer Research and Develop- ment Laboratory [Ft. Belvoir, VA]
AVIATION SECT	Aviation Section [Camp Desert Rock]
CDR HQ	Camp Desert Rock (headquarters)
CDR STAFF	Camp Desert Rock (staff)
CETG	Civil Effects Test Group
CO A	Company A, 1st Anti-tank Battalion, 1st Marine Division [Camp Pendleton, CA]
со в	Company B, 1st Motor Transportation Battalion, 1st Marine Division [Camp Pendleton, CA]
со с	Company C, 3rd Armoured Transportation Battalion, 1st Marine Division [Camp Pendleton, CA]
CO E	Company E, 2nd Battalion, 5th Marine Regiment, 1st Marine Division [Camp Pendleton, CA]
CO F	Company F, 2nd Battalion, 5th Marine Regiment, 1st Marine Division [Camp Pendleton, CA]
CO G	Company G, 2nd Battalion, 5th Marine Regiment, 1st Marine Division [Camp Pendleton, CA]
со н	Company 11, 2nd Battalion, 5th Marine Regiment, 1st Marine Division [Camp Pendleton, CA]
CWL	Chemical Warfare Laboratory [Ft, McClellan, AL]
DOFL	Diamond Ordnance Fuze Laboratory [Maryland]
ENGINEER SECT	Engineer Section [Camp Desert Rock]
ESL	Evans Signal Laboratory [Ft. Monmouth, NJ]
EVALUATION GP	Evaluation Group, Task Force WARRIOR
FINANCE SECT	Finance Section [Camp Desert Rock]

.

з

ABBREVIATION

F

ş

10.11

ŀ:

UNIT

Same and

きる風な演奏す

FOPU	Fallout Prediction Unit
HQ & HQ CO 3rd TRANS BN	Headquarters and Headquarters Company, 3rd Transportation Battalion [Ft. Benning, GA]
HaS CO 2nd BN 5th M	Headquarters and Support Company, 2nd Bat- talion, 5th Marine Regiment, 1st Marine Division [Camp Pendleton, CA]
HUMRRO GP	Human Resources Research Office [Depart- ment of the Army]
INSTRUCTOR GP	Instructor Group
ISAFB	Indian Springs Air Force Base [Indian Springs, NV]
LEX SIG DEPOT	Lexington Signal Depot [Lexington, KY]
MAG 15	Marine Attack Squadron 223, Marine Aircraft Group 15, 3rd Marine Aircraft Wing, (El Toro, CA]
MAG 33	Marine Air Group 33 [El Toro, CA]
MAG 36	Marine Air Group 36-[El Toro, CA]
MISC GARRISON CDR	Miscellaneous U.S. Army Garrison, Camp Desert Rock [Camp Irwin, CA]
NAU (Sandia)	Naval Administrative Unit (Sandia) [Sandia Base, Albuquerque, NM]
NASWF	Naval Air Special Weapons Facility [Sandia Base, Albuquerque, NM]
NASWP	Naval Air Special Weapons Project [Sandia Base, Albuquerque, NM]
NML	Naval Material Laboratory (Naval Shipyard, Brooklyn, NY]
NOL	Naval Ordnance Laboratory [Washington, DC]
NRDL	Navy Radiological Defense Laboratory (San Francisco, CA]
NRL	Naval Research Laboratory [Washington, DC]
PATHFINDERS	506th Pathfinder team for Task Force WARRIOR [Ft. 3ragg, NC]

ABBREVIATION	UNIT
PIO	Public Information Office
QM/R&D	Quartermaster Research and Development [Natick, MA]
QM/SECTION	Quartermaster Section [Camp Desert Rock]
RAD-SAFE SECT	Radiological Safety Section [Camp Desert Rock]
SAM USAF	School of Aero Space Medicine, U.S. Air Force [Brooks AFB, TX]
SIG SECT	Signal Section [Camp Desert Rock]
SGO/ARMY	Office of Surgeon General [Washington, DC]
SRI	Stanford Research Institute [Menlo Park, CA]
UNK REECo CDR	Unknown REECo Badged at Camp Desert Rock
USWB	United States Weather Bureau [Greensboro, NC]
USA/BRL	Army Ballistics Research Laboratory [Aberdeen Proving Ground, MD]
WADC	Wright Air Development Center [Wright- Patterson AFB, OH]
WSPG	White Sands Proving Ground [New Mexico]

Table 6-4. PLUMBBOB PERSONNEL PARTICIPATION FOR MAJOR ORGANIZATIONS

1:

1

				Ñ	NIMBER IN LOSE RANCE	SE RANCE	
	NUMBER OF PARTI CIPANIS	NUMBER OF PARTICIPANTS		0.1 rem	1 rem	3 rem	
MAJOR ORTANI ZATION:	I DENTIFIED BY NAME	IDENTIFIED BY NAME & FILM BADGE	Less than 0.1 rem	to 1 rem	to 3 rem	to 5 rem	Greater than 5 rem
AFSWP	1240	1211	767	283	133	28	
DESERT ROCK	2101	2101	667	935	134	22	13
AFSWC	2140	1189	800	256	68	22	22
NTO/MILITARY	192	192	123	60	80	1	
OBSERVERS	3150	3126	1698	1348	80		
USAC TRUDPS	2101	289	55	153	99	ъ,	++
ARMY TR. TEST	1202	1202	345	699	180	5	3
TECHNICAL AND TRAIL	TRAINING PHOGRAMS:	PANS:					
50.8	598	598	213	287	72	18	80
CBR	109	109	1	50	46	10	2

*Denotes small groups of nine persons or less.

;

204

519

723

864

OIHERS*

Table 6-5. PLUMBBOB PERSONNEL PARTICIPATION BY UNIT.

į.

1:

				MM	NUMBER IN LOSE RANGE	E RANGE	
AFSWP LNITS	NUMBER OF PARTICIPANTS IDENTIFIED BY NAME	NUMBER OF PARTICIPANTS IDENTIFIED BY NAME & FILM PADOE	Less than 0.1 rem	0.1 rem to 1 rem	3 trem 3 rem	3 ren to 5 ren	Greater than 5 rem
AFSWP (HQ)	19	61	13	4	5		
AFSWP (FC)	407	407	336	63	80		
NAU (Sandia)	59	59	46	10	e		
1st RSSU	47	47	14	14	12	7	
USA/BRL	66	61	18	10	26	7	
SOO/ARMY	179	179	100	17	2		
ONE	50	49	14	11	18	9	
ESL	27	27	10	80	90	-1	
JOHN	91	68	49	15	21	4	
DOFL	28	24	15	7	2		
ML	44	38	26	2	10		
NRL	59	56	37	18	1		
QM/RMD	21	21	10	8			
WSHC	36	36	6	22	ŝ		
SRI	26	26	12	2	12		
ARMY ENG RAD	39	39	21	14	7	6	
NOL	15	15	13				
SAM USAF	13	11	80	7			

,

, Jut.

Table 6-5. PLUMBBOB PERSONNEL PARTICIPATION BY UNIT (Continued)

,

			- 	ž	N MARER IN 1705	IN ITOSE RANGE		
								1
	NUMBER OF PARTICIPANTS	NUMBER OF PARTICIPANTS		0.1 rem	1 ren	3 rem	-1-	
DESERT ROCK	IDENTIFIED	IDENTIFIED BY	Less than	to	to 1	t to	Greater th	than
errun					1	1		Τ
POSTAL UNIT	4	4		4				
163 GM (LAUNDRY)	27	27	27					
232 SIGNAL CD	373	373	144	202	24	1	2	
26 TRANS BN (HQ & HQ CO)	88	88	57	21	10			
293 MP CD	113	113	33	75	3		63	
2 SIG PLT (PHOTO)	34	34	19	30	9	1		
2 TR (C) (TRUCK) 26 TR FN	94	94	22	69	5	1		
38 TR CC (HV) 26 TR BN	92	92	16	67	6			
50 CHEM PLT	88	88	91	41	24	6	4	_
526 (TRU) (CD (HAM)	153	153	113	22	14	4		
531 TR (D (MED)) 26 TR BN	110	110	51	55	4			
53 QM SUB/SUP CO	59	59	45	14				_
656 QM(PET SUP CD)	21	21	14	4				
8 FIELD HDSP	67	67	36	25	9		-	
AG SECT	27	27	11	16	_			
AVIATION SECT	37	37	18	19				
CDR STAFF	10	70	36	26	7	-1		

in the second se

ı.

Table 6-5. PLUMBBOB PERSONNEL PARTICIPATION BY UNIT (Continued)

۰.

- Š

-

.

				MN	NAMBER IN IDSE RANCE	E RANCE	
DESERT ROCK (NTIS (Cont.)	NUMBER OF PARTI CIPANTS 1.DENTI FIED BY NAME	NUMBER OF PARTICIPANTS IDENTIFIED BY NAME & FILM HADGE	Less than 0.1 ren	0.1 rem to 1 rem	1 rem to 3 rem	3 rem to 5 rem	Greater than 5 rem
DOS IMETRY TEAM	cu 	Ω		1	3		
ENGINEER SECT	21	21	16	5			
FINANCE SECT	14	14	13	1			
INSTRUCTOR OP	6	6	Þ	2	1	1	I
LEX SIG DEPOT	1	1			1		
01d	18	18	11	1	-		
QN SECTION	14	14	æ	9		100	
RAD-SAFE SECT	13	13	2	3	°.	2	ę
SIG SECT	13	13	11	62			
UNK REHOO CO.	13	13	80	ŝ			
MISC GARRISON CDR	83	83	45	38	-		
84th ENG BN	312	312	148	152	11		1
ank ha	128	128	18	42	9	2	

Table 6-5. PLUMBBOB PERSONNEL PARTICIPATION BY UNIT (Continued)

į

.

				WN	NUMBER IN LYSE RANCE	E RANCE		
ARMY TROOP TEST PROJECT 50.1	NUMBER (F PARTICIPANTS IDENTIFIED	NUMBER (F PARTICIPANTS IDENTIFIED BY	Less than	0.1 rem to	1 rem to	3 rem to	Greater than	น ส
INITS	BY NAME	NAME & FILM BADGE	0.1 rem	1 rem	3 rem	5 rem	5 rem	
TASK PORCE WARRICH	555	555	28	473	53			
PATHEINDERS	15	15		1	13			
EVALUATION OP HQ & HQ CO	50	20	4	16				
3rd TRANS HN	39	39	22	16	1			_
138 TRANS DET	54	54	51	г				
140 TRANS DET	47	47	44	e				
31 TRANS CO	148	148	95	45	80			
8 TRANS CD	136	136	62	12	2		1	
						_,		
8 2nd AIRHORNE	176	176	31	39	102	2	2	
HUMRRO GP	12	12	7	2	2	**	<u></u>	

÷

Table 6~5. PLUMBBOB PERSONNEL PARTICIPATION BY UNIT (Continued)

. .

≏ •

ső

ないたち

**

د ده موا . .

				MIN	NIMPER IN IOSE RANGE	e range	
MARINE THOOP TEST PROJECT 52.1 INITS	NUMHER OF PARTICIPANTS 1DENTIFIED RY NAME	NUMBER OF PARTICIPANIS IDENTIFIED BY NAME & FILM BADGE	Less than 0.1 rem	0.1 rem to 1 rem	1 ream to 3 ream	3 rem to rem	Greater than 5 rem
1st MARINE DIV	515		32	61	59	2	1
H & S CO 2nd BN 5th M	300	10		6	1		
3rd LT SUPPORT CD 1st SHRVICE HN	66		3				
Ø A	10	1		-			
8 B	24					-1	
ωc	43	0					
ΩE	140	11	m	9	2		
ωF	186	23	2	20	1		
80	195	16	2	14			
Ηœ	192	14		13	1		
MAG 36	226	44	21	21	2		
MAG 33	16	0					
3 MAW HQ	26	2		1		7	
MAG 15	162	6	e	G			

Table 6-5. PLUMBBOB PERSONNEL PARTICIPATION BY UNIT (Continued)

ŀ

٦

		4					
					NIMBER IN ITSE RANGE	F. RANCE	
		_					
AFSWC	NUMBER (F PARTI CIPANTS I DENTI FIED)	NUMBER (F PARTI CIPANIS IDENTI FLED BY NAME - ELLM PARTE	Less than 0.1 rem	0.1 rem to	1 ren to 1 rem	3 rem to	Greater than 5 rem
Salue Stin	BY NAME	8					
4925th TG	159	ę	2	7			
AFSWC (HQ)	57	57	38	19			
4950th TG (N)	126	51	23	14	9	ŝ	en .
4926th T SQN	252	192	54	78	34	11	14
4927th T SCDN	217	ŝ	4	1			
4935th AIR PASE GP	311	67	64	ŝ			
ISAFB	448	448	343	99	32	ۍ 	
21st HELD SQN	9	9		e	e		
4952nd SUPP SQNN	214	44	32	12			
NACHE	1	95	91		1		8
NASWP	27	27	26				
WADC	62	62	48	12	73		
AF HD	20	20	18	2			
802nd AIR DIV	14	4	3				
AIR NAT. CUARD	59	43	18	18	2		
3395th C/C TRNG	73	65	36	26	33		

*

: *

.

10 - F.

ī,

i,

1

Table 6-5. PLUMBBOB PERSONNEL PARTICIPATION BY UNIT (Continued)

1

si i

:

				WN	JEWAR EN LOSE RAWE	E RANKJE	
VIC)/ NILJ'FARY VIC)/ NILJ'FARY	NUMBER OF PARTICIPANIS 11)#NT1F1ED BY NAME	NUMBER OF PARTICIPANTS IDENTIFIED BY NAME & FILM PAIXE	Less than 0.1 rem	0.1 rem to 1 rem	1 rem to 3 rem	3 rem 5 rem	Greater than 5 rem
CFTU FORT & USWB	138 54	138 54	38 85 38	44 16	œ		

ONSERVER (ENCLASS) 58 34 22 12 (NCLASS) 58 357 317 40
-

.....

;

SUMMARY OF RADIOLOGICAL SAFETY AT PLUMBBOB

6.6

This analysis of the PLUMBBOB radiation safety program considers only the Department of Defense personnel (including those assigned to the AEC and its laboratories). As a result of the safety measures instituted at the time

- The total person rem was approximately 5,200. Assuming some 14,880 badged participants, this results in a mean dose of 0.35 rem.
- Out of 14,880 dose records, only 111 individuals (0.7% of all participants) exceeded 3R for the 13-week limit; of these 50 exceeded 5 R for the yearly limit.

6.6.1 Overall Results of the EDR Radiological Safety Program

The final report of Exercise Desert Rock VII and VIII contains no overall assessment of the Rad-safe program except to say that a total of 33,000 film badges were processed. Some additional results are quoted in the "After Action Reports" written by the responsible officers (8). The 50th Chemical Platoon, which provided Rad-safe monitors and decontamination services, reported the following results:

Personnel monitored	5,725
Personnel requiring decontamination	7
Vehicles monitored	867
Vehicles requiring decontamination	166

This platoon (which could expect higher than average doses because of its employment during the exercises) also reported on its cumulative dose for each man in the platoon: only two persons received "5 R or greater." The Signal Officer, whose personnel processed and read the film badges, reported that "this operation was highly successful and the statistics accumulated will provide adequate basis upon which to render scientific data for study.

For the period encompassed by shots BOLTZMANN, FRANKLIN, LASSEN and WILSON (7 May to 20 June 1957), one member of the 84th Engineer Battalion (Company B) showed a reading of 4.9 roentgens. Other troops received "warninglevel" exposures, but because of the regulations regarding film badge issue and turn-in, a period of one week could elapse before report of the film badge reading was made. Thus it is difficult to assign a reading to a particular shot. (291)

The equipment display officer at shot HOOD, who made several return trips to the display area in the days following the shot, received 7.2 roentgens. This is the only reading detected so far among Project 52.1 participants at shot HOOD in excess of the established Exercise Desert Rock criterion of five roentgens.

From 8 July to 30 July 1957, the period encompassing shots DIABLO, JOH'I, KEPLER, and OWENS, available film badge readings for Project 50.8 participants indicate that five cases exceeded the five roentgens-per-year exposure limit; three in the survey platoon, one in the 495th AAA Missile Battalion (Nike), and one in the air section. A member of the Radiological Safety Section showed a reading of 5.7 roentgens from 19 July to 24 July 1957, the period encompassing shots JOHN and KEPLER. The troops received "warning-level" exposures, but because of the usual one-week reporting delay, it is difficult to assign a reading to a particular shot.

One member of the 50th Chemical Platoon showed a reading of 5.5 roentgens from 15 July to 25 July 1957, the period for shots DIABLO to OWENS. Other troops received "warning-level" exposure, but because of the usual one-week reporting delay, it is difficult to assign a reading to a particular shot.

6.6.2 Overall Results of the NTO Radiological Safety Program

The results of the NTO onsite Rad-safe program are best described in the words of the Test Manager's Report (extracted on the following page, pp. 73 and 74, reference 260; note that this does not differentiate between DOD and AEC personnel):

Onsite Personnel Gamma Overexposure

Of the total of 9,000 individual radiation dosage records maintained by the Support Contractor, Nevada Test Organization, there were 22 individuals that exceeded the 3 R for the 13-week guide with only 2 exceeding the 5 R yearly limit. These over-exposures can be summarized as follows:

Three men received their dosage in small portions over the 13-week period and were over the 3 R guide by only a few milliroentgens.

Four men performed recovery operations in about a 10 R/h field and failed to provide proper shielding for their samples while returning to the CP.

Two men on separate recovery operations miscalculated their stay time.

Three men violated Rad-safety regulations and entered a radiation field in excess of 10 R/h without permission of the Test Director.

2

1

÷,

.

「「「「「「「」」」」をいまました。

8.1.1.1

Three men on initial helicopter radiological survey became overexposed when the pilot failed to pull out of the radiation field on instruction from the monitor.

Seven helicopter pilots received over 3 R for 13 weeks performing initial radiation surveys and recovery missions. Two of these exposures were over 5 R for the operation.*

There were some 17 personnel from the 4950th Test Group (Nuclear) performing cloud sampling missions that received over 3 R for 13 weeks or 5 $^{\rm R}$ for the operation. These had previously be authorized to receive 7.5 R for the operation.

There were 3 men from the U.S. Naval Special Weapon Facility, Kirtland Air Force Base, who received over 3 R for 13 weeks and 5 R for the operation. These men had previously been authorized to receive 15 R for the operation.

For Project 5.5 at shot JOHN, dosimeters in the ilot's cockpit of an F-89D aircraft measured 3.55 roentgens of gamma radiation. Those in the observer's cockpit recorded 2.44 roentgens of gamma radiation. (297)

^{*}This item on seven helicopter pilots was apparently placed in the Internal Exposure section of the reference in error. These seven cases when placed in "the Gamma Overexposure" category, bring the total up to 22, as previously mentioned.

Onsite Personnel Internal Exposure

Several incidents occurred during the series which could have led to internal exposures. Laboratory analysis of body fluid indicated that no significant exposures occurred. These exposures can be summarized as follows:

- During the Project 57 experiment one person removed his respiratory protective device while in the area of surface plutonium contamination.
- Twelve personnel were exposed to radioactive gas in a tower cab.
- Several personnel were exposed while removing and cutting a piece of plutonium-contaminated cable.
- Four personnel without respiratory protection entered a plutonium-contaminated tunnel. They left immediately after detecting the plutonium contamination.

REFERENCE LIST

The following list of references represents all the documents consulted during the preparation of the PLUMBBOB volumes. All documents used in writing this volume are cited in the text. The reference lists in the shot volumes contain only documents cited in those volumes.

AVAILABILITY INFORMATION

An availability statement has been included at the end of the reference citation for those readers who wish to read or obtain copies of source documents. The following addresses are being provided for that purpose.

Source documents, bearing an availability statement of DOE CIC, may be reviewed at the following address:

Department of Energy Coordination and Information Center (Operated by Reynolds Electrical & Engineering Co., Inc.) ATTN: Mr. Richard V. Nutley 2753 S. Highland P.O. Box 14100 Las Vegas, Nevada 89114 PTS: 598-3194

Source documents, bearing an availability statement of NTIS, may be purchased from the National Technical Information Service. When ordering by mail or phone please include both the price code and the NTIS number.

.....

National Technical Information Ser	vice	
5285 Port Royal Road Springfield, Virginia 22161		(703) 487-4650 (Sales Office)

Additional ordering information or assistance may be obtained by writing to the NTIS, Attention: Customer Service or calling (703) 487-4660.

REFERENCES

- 1. 21st Helicopter Squadron. "Special Orders Number 48." Donaldson AFB, SC: USAF. 06/20/57. 1 page.***
- 2. 4950th Test Group (Nuclear). "Final Report: Operation PLUMBBOB." Kirtland AFB, NM: AFSWC. 10/21/57. 167 pages. AD/A 995 104.*
- 3. 4950th Test Group (Nuclear). "Operation Plan 1-57, Operation PLUMBBOB." Kirtland AFB, NM: AFSWC. April 1957. 200 pages. AD/A 995 031.*
- 4. 4950th Test Group (Nuclear). [Film Badge Requirements.] Kirtland AFB, NM: AFSWC. 02/25/57. 2 pages.**
- 5. 4950th Test Group (Nuclear). [T-33 Contamination Study.] Kirtland AFB, NM: AFSWC. 10/07/57. 7 pages.**
- 6. 4th Marine Corps Provisional Atomic Exercise BDE. "Administrative Plan 1-57." Desert Rock VIII. Camp Pendleton, CA: 4th MCPAE BDE. 05/29/57. 80 pages.**
- 7. 4th Marine Corps Provisional Atomic Exercise BDE. "Administrative Plan 1-57," Desert Rock VII, Marine Corps, Annex G: Equipment Demonstration. Camp Pendleton, CA: 4th MCPAE BDE. 06/05/57. 20 pages.**
- 8. 79th Congress of the United States, 2nd Session. Public Law 585: Atomic Energy Act of 1946. Washington, DC: GPO. 08/01/46. 24 pages.
- 9. 83rd Congress of the United States, 2nd Session, Public Law 703: Atomic Energy Act of 1954. Washington, DC: GPO. 08/30/54. 16 pages.
- 10. AFSWP Field Command Training Division. "Principals of Radiation Detectors." Albuquerque, NM: AFSWP. 02/15/56. 36 pages.***
- 11. AFSWP Field Command. "Operation PILGRIM, Operational Planning Guide." Albuquerque, NM: AFSWP. January 1957. 23 pages.***
- 12. AFSWP Field Command, ODCS/WET. "Operational Summary: Operation PLUMBBOB." Albuquerque, NM: Field Command, DASA. 02/23/60. 73 pages. WT-1444. AD/B 951 751.*
- AFSWP. [Participation of Military Personnel Assigned to Nevada Test Organization in Exercise Desert Rock.] Mercury, NV: AFSWP. 07/10/57. 2 pages.**

Available from NTIS; order number appears before the asterisk.

^{**} Available at DOE CIC.

^{***} Not Available.

REFERENCES (Continued)

- 14. Air Force NTPR Program/SGPR. [Lists of Air Force Personnel at PLUMBBOB, Their Job Titles, Present Whereabouts; and Dose Rates."] Washington, DC: USAF, SGPR. 1978. 200 pages.***
- 15. Air Force Special Weapons Center, ASG. "Air Mission Summary for Shot FRANKLIN." Mercury, NV: AFSWC, Air Support Group. 06/10/57. 5 pages.***
- 16. Air Force Special Weapons Center, ASG. "Air Mission Summary for GALILEO Event." Mercury, NV: AFSWC, Air Support Group. 09/03/57. 3 pages.**

<u>^</u>

「ないのない」を読むのでのない。

ید را

- 17. Air Force Special Weapons Center, ASG. "Air Mission Summary for LAPLACE Event." Mercury, NV: AFSWC, Air Support Group. 09/09/57. 5 pages.***
- Air Force Special Weapons Center, ASG. "Air Mission Summary Report for CHARLESTON Event." Mercury, NV: AFSWC, Air Support Group. 09/29/57.
 3 pages.***
- 19. Air Force Special Weapons Center, ASG. "Air Mission Summary Report for HOOD Event." Mercury, NV: AFSWC, Air Support Group. 07/06/57.6 pages.**
- 20. Air Force Special Weapons Center, ASG. "Air Mission Summary Report for MORGAN Event." Mercury, NV: AFSWC, Air Support Group. 10/07/57. 2 pages.***
- 21. Air Force Special Weapons Center, ASG. "Air Mission Summary Report for NEWTON Event." Mercury, NV: AFSWC, Air Support Group. 09/17/57. 3 pages.***
- 22. Air Force Special Weapons Center, ASG. "Air Mission Summary Report for RAINIER Event." Mercury, NV: AFSWC, Air Support Group. 09/20/57. 2 pages.***
- 23. Air Force Special Weapons Center, ASG. "Air Mission Summary Report for WHEELER Event." Mercury, NV: AFSWC, Air Support Group. 09/07/57. 6 pages.***
- 24. Air Force Special Weapons Center, ASG. "Air Mission Summary Report for WHITNEY Event." Mercury, NV: AFSWC, Air Support Group. 09/22/57. 3 pages.***
- 25. Air Force Special Weapons Center, ASG. "Air Mission Summary Report." Mercury, NV: AFSWC, Air Support Group. 06/25/57. 4 pages.**
- 26. Air Force Special Weapons Center, ASG. "Air Mission Summary COULOMB A." Mercury, NV: AFSWC, Air Support Group. 07/02/57. 2 pages.***
- 27. Air Force Special Weapons Center, ASG. "Air Mission Summary, COULOMB B." Mercury, NV: AFSWC, Air Support Group. 09/07/57. 2 pages.***

Charles and a second second second second second second second second second second second second second second

REFERENCES (Continued)

- 28. Air Force Special Weapons Center, ASG. "Air Mission Summary, PASCAL A." Mercury, NV: AFSWC, Air Support Group. 09/28/57. 2 pages.***
- 29. Air Force Special Weapons Center, ASG. "Air Mission Summary, SATURN." Mercury, NV: AFSWC, Air Support Group. 08/10/57. 2 pages.***
- 30. Air Force Special Weapons Center, ASG. "Air Mission Summary, Shot BOLTZMANN." Mercury, NV: AFSWC, Air Support Group. 05/28/57. 11 pages.***
- 31. Air Force Special Weapons Center, ASG. "Air Mission Summary, Shot DIABLO." Mercury, NV: AFSWC, Air Support Group. 06/10/57. 4 pages.***
- 32. Air Force Special Weapons Center, ASG. "Air Mission Summary. Shot DOPPLER." Mercury, NV: AFSWC, Air Support Group. October 1957. 4 pages.***
- 33. Air Force Special Weapons Center, ASG. "Air Mission Summary, Shot FRANKLIN PRIME." Mercury, NV: AFSWC, Air Support Group. October 1957. 4 pages.***
- 34. Air Force Special Weapons Center, ASG. "Air Mission Summary, Shot JOHN." Mercury, NV: AFSWC, Air Support Group. 06/10/57. 4 pages.***
- 35. Air Force Special Weapons Center, ASG. "Air Mission Summary, Shot KEPLER." Mercury, NV: AFSWC, Air Support Group. 06/10/57. 4 pages.***
- 36. Air Force Special Weapons Center, ASG. "Air Mission Summary, Shot LASSEN." Mercury, NV: AFSWC, Air Support Group. 06/10/57. 2 pages.***
- 37. Air Force Special Weapons Center, ASG. "Air Mission Summary, Shot OWENS." Mercury, NV: AFSWC, Air Support Group. 06/10/57. 4 pages.***
- 38. Air Force Special Weapons Center, ASG. "Air Mission Summary, Shot SHASTA." Mercury, NV: AFSWC, Air Support Group. October 1957. 4 pages.***
- 39. Air Force Special Weapons Center, ASG. "Air Mission Summary, Shot STOKES." Mercury, NV: AFSWC, Air Support Group. 06/10/57. 4 pages.***
- 40. Air Force Special Weapons Center, ASG. "Air Mission Summary, Shot WILSON." Mercury, NV: AFSWC, Air Support Group. 06/21/57. 4 pages.***
- 41. Air Force Special Weapons Center, "Air Mission Summary Report for FIZEAU Event." Mercury, NV: AFSWC, Air Support Group. 09/16/57.4 pages.***
- 42. Air Operations Center. Air Operations Center History for the Month of August 1957. Kirtland AFB, NM: USAF. 1957. 5 pages.***
- 43. Albright, G; Beck, E; Ledoux, J; et al. "Evaluation of Buried Corrugated-Steel Arch Structures and Associated Components." Project 3.3. Albuquerque, NM: Field Command, DASA. 02/28/61. 112 pages WT-1422. AD 615 737.*

- 44. Albright, G; Ledoux, J; Mitchell, R. "Evaluation of Buried Conduits as Personnel Structures, Project 3.2" Albuquerque, NM: Field Command, DASA. 07/14/60. WT-1421. AD 691 406.*
- 45. Allardice, C.; Tr: pnell, E. <u>The Atomic Energy Commission</u>. New York: Praeger Publishers. 1974. 236 pages.
- 46. Anonymous. "25 Seconds of Atomic Explosion on the Nevada Desert," <u>Milwaukee</u> Sentinel. Milwaukee, WI: 07/06/57. 1 page.
- 47. Anonymous. "Biggest A-Blast in U.S. Jolts California Areas." <u>San Diego</u> Union. San Diego, CA: 07/06/57. 2 pages.
- 48. Anonymous. "Fourth Marine Corps Provisional Exercise Brigade Holds Maneuvers After Biggest 'A' Bomb." Camp Desert Rock: July 1957. 1 page.
- 49. Anonymous. "Gigantic Atomic Blast is Set Off in the Desert." (Unknown Newspaper). Nevada Test Site, NV: July, 1957. 1 page.
- 50. Anonymous. "Tired After 500-Foot Climb" and "HOOD Shot Set for July 3rd with Marine Brigade." Las Vegas Sun. Las Vegas, NV: 06/29/57. 3 pages.
- 51. Anonymous. [Collection of Newspaper Articles on the PLUMBBOB Weapons Test Series.] 1957. 230 pages.
- 52. Anonymous. [List of AF Unit Participation in CONUS and OCEANIC Series 1945-1962.] San Antonio, TX: Air Force NTPR. 12/01/79. 12 pages.***
- 53. Armed Forces Radiobiology Research Institute. <u>The Medical Effects of Nuclear</u> Weapons. Washington, DC: AFRRI. October, 1977. 300 pages.***
- 54. Armed Forces Special Weapons Project. [First] <u>History of AFSWP 1947-1954</u>, Volume VI; 1953 Chapter 3: Headquarters AFSWP: 1960. 900 pages.***
- 55. Army Artillery and Guided Missile School. <u>Detection of Atomic Burst and</u> <u>Radioactive Fallout, Plan of Troop Test</u>. Fort Sill, OK: U.S. Army. 04/15/57. 132 pages.***
- 56. Army Artillery and Missile School. <u>Detection of Atomic Burst and Radioactive</u> Fallout, Final Report. Fort Sill, OK: U.S. Army. 12/13/57. 364 pages.***
- 57. Atomic Energy Commission, "Status of Nuclear Test Reports." Oak Ridge, TN: AEC. 01/31/71. 107 pages. TID-9534.***
- 58. Atomic Energy Commission, Division of Military Application. [Participation of Navy Test Aircraft.] AEC, DMA. (Undated) 5 pages. MR & A7, Vol. 2.**

251

- 59. Atomic Energy Commission. "Continental Atomic Tests: Background Information For Observers: Operation PLUMBBOB." Mercury, NV:AEC.June 1957. 52 pages. AD/A 080 273.*
- 60. Atomic Energy Commission. "Draft Press Release on National Academy of Sciences Radiation Study." Washington, DC: AEC, Secretariat. 06/11/56. 17 pages. 604/18.***
- 61. Atomic Energy Commission. "Outline Test Manager's Report; Operation PLUMBBOB." Mercury, NV: AEC. 09/11/57. 6 pages.**
- 62. Atomic Energy Commission. "PLUMBBOB CTDN-22, Test Director's Operation Plan." Mercury, NV: AEC, 1957. (undated). AD/A 995 053.*
- 63. Atomic Energy Commission. "Annex G to Test Director's Operation Plan CTDN-22; Special Instructions, PRISCILLA." Mercury, NV: AEC. 06/20/57. (undated) CTDN-121,122.**
- 64. Atomic Energy Commission. "Annex J to Test Director's Operation Plan CTDN-22; Special Instructions, HOOD." Mercury, NV: AEC 06/29/57. CTDN-140,141.**
- 65. Atomic Energy Commission. "Annex M to Test Director's Operation Plan No. CTDN-22: Special Instructions, JOHN." Mercury, NV: AEC. 07/15/57. 4 pages.***
- 66. Atomic Energy Commission. "Annex P to Test Director's Operation Plan No. CTDN-22: Special Instructions, SHASTA." Mercury, NV: AEC. 07/23/57. 4 pages.***
- 67. Atomic Energy Commission. "Annex V to Test Director's Operation Plan No. CTDN-22: Special Instructions, WHEELER." Mercury, NV: AEC. 08/29/57. 4 pages. CTDN-233.**
- 68. Atomic Energy Commission. "Annex W to Test Director's Operation Plan CTDN-22; Special Instructions, GALILEO." Mercury, NV: AEC. 09/01/57. CTDN-250,251.**
- 69. Atomic Energy Commission. [Joint AEC/DOD Security Instructions for Arrivals at Nevada Test Site.] Mercury, NV: AEC 1957. 8 pages.***
- 70. Atomic Energy Commission. "Schedule of Events for PRISCILLA." Mercury, NV: AEC, OTD. 06/24/57. 10 pages.**
- 71. Atomic Energy Commission. "The Effects of Nevada Atomic Tests." [Washington, DC]: AEC. March 1957. 46 pages.**
- 72. Atomic Energy Commission. [Four Maps of Radiological Safety Activities, 1958 to 1960.] Las Vegas, NV: AEC 1960. 4 pages.***
- 73. Atomic Energy Commission. [General Correspondence.] Atomic Energy Commission. 1957. 6 pages.**

- 74. Atomic Energy Commission. [Program and Project Participation in Operation PLUMBBOB.] Washington, DC: AEC. 04/01/57. 13 pages. CTDN-22.**
- 75. Atomic Energy Commission. [Schedule of Events, D-Day, FRANKLIN.] Mercury, NV: AEC, OTD. 05/21/57. 1 page. CTDN-78.**
- 76. Atomic Energy Commission. [Test PLUMBBOB MH and S.] Las Vegas, NV: AEC. 1957. 0302-0C-11.**
- 77. Atomic Energy Commission. [Test PLUMBBOB; MR and A 7.] Las Vegas, NV: AEC. 1957.**
- 78. Atomic Energy Commission. [Test-NTS-MR and A 7; Project 58.] Las Vegas, NV: AEC. 1958.**
- 79. Atomic Energy Commission. [Test-PLUMBBOB 1&P July 1957 through June 1958.] Las Vegas, NV: AEC. (undated) 0302-0C-17.**

うちちませる ひたいしい

な無語を見いうのとうなど、

- 80. Atomic Energy Commission. [Test-PLUMBBOB MH & Radiation No. 1956 through June 1958.] Las Vegas, NV: AEC. 50 pages. 0302-0C-14.**
- 81. Atomic Energy Commission; Department of Defense. "Joint Public Education and Information Plan for Operation PLUMBBOB." AEC. (undated) 10 pages.**
- 82. Babers, F. [Personal Journal Account of Project 8.1]. Natick, M.A.: U.S. Army Quartermaster's Research and Development Branch. 1957. 200 pages.***
- 83. Babers, F.; McQuade, A. "Thermal Frotection of the Individual Soldier, Project 8.1." Albuquerque, NM: Field Command, DASA. 06/10/59. 48 pages. WT-1440. AD 460 399.*
- 84. Baldwin, R. "Experiences at Desert Rock VII and VIII." Washington, DC: HumRRO. March 1958. AD/A 044 440, AD 995 069.*
- 85. Ballard, G. [Notes from SAI Interview with Lt.Col. George Ballard, USMC (Ret.), Subject: Shots HOOD and PRISCILLA.] Houston, TX: U.S. Marine Corps. 10/04/80. 4 pages.***
- 86. Ballistic Research Laboratories. "Army Ordnance Test, Exercise VII and VIII, Project 50.7." Aberdeen, MD: BRL. 94/02/57. 35 pages. AD/A 995 040.*
- Bastian, C.; Robbiani, R. "Radar Detection and Observation of Nuclear Clouds, Part II." Desert Rock VII and VIII, Operation PLUMBBOB, Project 50.3. Fort Monmouth, NJ. 11/02/59. 50 pages. AD 344 156.*
- 88. Becquerel, H.; Curie, P. <u>Compte Rendu Hebdomadaire des Seances de</u> <u>L'Academie des Sciences. Paris, France: 1901. 1 page.***</u>

- Bowen, I.; Franklin, M; Fletcher, E; et al. "Secondary Missiles Generated by Nuclear-Produced Blast Waves, Project 33.2." Albuquerque, NM: LFMER. 10/28/63. 480 pages. WT-1468. AD 436 391.*
- Breslin, A.; Loysen, P.; Weinstein, M. "Protection Against Fallout Radiation in a Simple Structure, Project 32.1." Washington, DC: FCDA. 08/12/63. 63 pages. WT-1462. AD 611 231.*
- 91. Bridgman, L., Ed. Jane's All the World's Aircraft, 1955-1956. New York: McGraw-Hill. (1956.)
- 92. Bridgman, L., Ed. Jane's All the World's Aircraft, 1956-1957. New York: McGraw-Hill. (1956.)
- 93. Bridgman, L., Ed. Jane's All the World's Aircraft, 1951-1952. New York: McGraw-Hill. (1951.)
- 94. Bridgman, L., Ed. Jane's All the World's Aircraft, 1952-1953. New York: McGraw-Hill. (1952.)
- 95. Bridgman, L., Ed. Jane's All the World's Aircraft, 1953-1954. New York: McGraw-Hill. (1953.)
- 96. Bridgman, L., Ed. Jane's All the World's Aircraft, 1957-1958. New York: McGraw-Hill. (1957).
- 97. Broyles, C.D., et al., "Fireball Studies, Operation PLUMBBOB, Project 41.1a." Albuquerque, NM: Field Command AFSWP. April, 1959. 82 pages. WT-1517. AD/B 951 753.*
- 98. Bryant, E.J.; Day, J.D. "Effects of Rough Terrain on Drag-Sensitive Targets, Operation PLUMBBOB, Project 1.8b." Ballistic Research Laboratories 11/09/59. 28 pages. WT-1408. AD 344 937.*
- Bryant, E.J.; Keefer, J.H.; Swift, L.M.; et al. "Effects of Rough and Sloping Terrain on Airblast Phenomena, Operation PLUMBBOB," Projects 1.8a and 1.8c. Ballistic Research Laboratories; Stanford Research Institute. 07/05/62. 230 pages. WT-1407. AD 452 637.*
- 100. Bryant, E.; Keefer, J.H. "Basic Airblast Phenomena, Project 1.1." Albuquerque, NM: Field Command, DASA. 06/25/62. 202 pages. WT-1401. AD 344 935.*
- 101. Bultmann, E.; Morrison, T.; Johnson, M.R. "Full-Scale Field Tests of Dome and Arch Structures, Project 3.6." Albuquerque, NM: Field Command, DASA. 08/31/60. 168 pages. WT-1425. AD 355 561.*
- 102. Bultmann, E; McDonough, G.; Sinnamon, G. "Loading on Simulated Buried Structures at High Incident Overpressures, Project 1.7." Albuquerque, NM: Field Command, DASA. 94/18/60. 108 pages. WT-1406. AD 356 399.*

- 103. Bultmann, E.; Sevin, E.; Schiffman, T. "Blast Effects on Existing UPSHOT-KNOTHOLE and TEAPOT Structures, Project 3.4." Albuquerque, NM: Field Command, DASA. 05/06/60. 130 pages. WT-1423. AD 460 283.*
- 104. Butera, S. [Letter of Inquiry to Shot HOOD Participants.] Washington, DC: Marine Nuclear Test Personnel Review. 1978. 2 pages.***
- 105. Butera, S. [Letter of Response to Participants, Subject: Inquiry About Desert Rock VII at Shot HOOD.] Washington, DC: Marine Corps Nuclear Test Personnel Review. 05/23/78. 2 pages.***
- 106. Butler, R.E.; Miller, H.M. "Surface Alpha Monitoring as a Method of Measuring Plutonium Fallout." Albuquerque, NM: Field Command, DASA. January, 1961. 39 pages. WT-1513. AD 611 240.*
- 107. Brady, B. [Notes from SAI Interview with Lt.Col. Byron Brady, USMC, Subject: Shots HOOD and PRISCILLA.] 09/25/80. 5 pages.***
- 108. Canterbury, W.M., Brig. Gen., USAF. [Radiation Dosage Limitations for Atomic Cloud Samplers.] Kirtland AFB, NM: AFSWC. 01/14/57. 4 pages.**
- 109. Carp, G.; Johnson, O.; Baldwin, T.; et al. "Initial-Gamma Radiation Intensity and Neutron-Induced Gamma Radiation of NTS Soil, Operation PLUMBBOB, Project 2.5." Fort Monmouth, NJ: Field Command DASA. 04/11/61. WT-1414. AD/A 995 036.*
- 110. Cassen, B.; Gass, H.C. "Measurement and Permanent Recording of Fast Neutrons by Effects on Germanium Dosimeters, Project 37.4." University of California, Atomic Energy Project. 18 Pages. ITR-1492. AD/A 078 543.*
- 111. Chatham Electronics. Instruction Book and Maintenance Manual for Radiological Survey Meter FCDA Item No. CD V-F20. Livingston, N.J: Chatham Electronics. (Undated.) 15 pages.***
- 112. Chiment, J.; Goetz, J.; Facer, G.C. "Neutron and Gamma Radiation From Shot LAPLACE, Operation PLUMBBOB, Program 2." 11/20/59. 9 pages. WT-1541.***
- 113. Cohen, E.; Boettenhofer, A. "Test of German Underground Personnel Shelters," Project 30.7. Ammann and Whitney. July, 1960. 295 pages. WT-1454. AD 691 407.*
- 114. Cohen, E.; Dobbs, N. "Test of French Underground Personnel Shelters," Project 30.6. Ammann and Whitney. June, 1960. 295 pages. WT-1453. AD 611 259.*

- 115. Cohen, A.; Jachter, M.H.; Koehler, D.K.; et al. "Evaluation of New Types of Radiac Instruments, Project 2.6." Albuquerque, NM: Field Command, DNA. 01/10/79. 75 pages. WT-1415-Ex. AD/B 951 766.*
- 116. Considine, B. "A-Blast Seen 1,000 Miles Away." Yucca Flat, NV: 07/05/57. 1 page.***
- 117. Coogan, J. SATURN Shot Report. Mercury NV: REECo. 08/10/57. 25 pages.**
- 118. Cook, C.; Thompson, W.E.,; Tomnover, F.M.; et al. "Neutron-Induced Activities in Soil Elements, Operation PLUMBROB, Project 2.2." Albuquerque, NM: Field Command, DNA. 01/02/80. 82 pages. WT-1411-Ex. AD/A 995 019.*
- 119. Corsbie, R. "Operation PLUMBBOB, Civil Effects Test Group Project Summaries," Mercury, NV: FCDA. May 1957. 114 pages. AD/B 951 587.*
- 120. Cosenza, C.; Coy, R.; Kahle, D.; et al. "Instrumentation for Measuring Effects Phenomena Inside the Fireball, Project 8.3b." Albuquerque, NM: Field Command, DNA. 6/23/61. 224 pages. WT-1443-Ex. AD/A 995 020.*
- 121. Cowan, M. "Plutonium Contamination from One-Point Detonation of an XW-25." Albuquerque, NM: Field Command, DASA. 11/06/60. 138 pages. WT-1510.***
- 122. Cramer, J.W., CWO, USA, Ass't Adjutant Gen. [Form Letter, AMCML 201, Subject: Exposure to Ionizing Radiation with Hdqrs., Camp Desert Rock Memos 9 and 10.] Presidio, San Francisco: Sixth U.S. Army. (Undated.) 10 pages.***
- 123. Cruise, R.; Shipman, T.; Johnson, G. [General Correspondence Concerning Radiological Safety.] Los Alamos, NM: Los Alamos Scientific Laboratory. 1957. 4 pages.***
- 124. Davis, N.J. "Protection Afforded by Field Fortifications Against Nuclear Weapons Effects, Project 50.6." Fort Belvoir, VA: ERDL. 12/08/58. 61 pages. 1557-TR. AD 860 811.*
- 125. Deeds, F.; Fleming, F.; Stump, R. "Mine-Field Clearance by Nuclear Weapons, Project 6.1." Albuquerque, NM: Field Command, DASA. 08/16/60. 112 pages. WT-1435. AD 358 121.*

DELETED

126.

127. Defense Atomic Support Agency, Field Command. "Technical Summary of Military Effects, Programs 1-9," Operation PLUMBBOB. Albuquerque, NM: Field Command, DASA. 08/15/62. 230 pages. WT-1445. AD 995 075.*

DELETED

129. Denton, C. "Reporter Near Site Likens A-Blast to Raging Tornado." Yucca Flat, NV: 07/05/57. 1 page.***

- 130. Department of State, Bureau of Public Affairs, "Documents on Disarmament (1945-1959)." Washington, DC: GPO. August 1960. #7008.
- 131. Department of the Air Force. "PLUMBBOB Correspondence." U.S. Air Force. 1956. 150 pages.***
- 132. Department of the Army. "Atomic Energy Indoctrination." Washington, DC: AGO. 09/01/50. 145 pages. PAM 20-110.***
- 133. Department of the Army. Radiac Set AN/PDR-27. Washington, DC: AGO. August 1952. 116 pages. TM11-5543.***
- 134. Department of the Army. Radiac Set AN/PDR-39. Washington, DC: AGO. July 1956. 54 pages. TM11-5514A.***
- 135. Department of the Army. "Supplement to TM11-5514, Radiac Training Sets AN/PDR-T1A and AN/PDR-T1B, and Radiac Set AN/PDR-39." Washington, DC: AGO. 08/05/55. 84 pages.***
- 136. Derksen, W.; Monahan, T.; Bracciaventi, J.; et al. "Prediction of Thermal Protection of Uniforms, and Thermal Effects on a Standard Reference Material, Project 8.2." Albuquerque, NM: Field Command, DASA. 05/02/60. 50 pages. WT-1441. AD 360 876.*
- 137. Dick, J.L., Maj., USAF; Baker, T. "Monitoring and Decontamination Techniques for Plutonium Fallout on Large Area Surfaces." Albuquerque, NM: AFSWC. 03/03/67. 61 pages. WT-1512. AD 810 310.*
- 138. Dilanni, E.; Riggin, F.C. "Evaluation of Military Radiac, Project 2.8." Albuquerque, NM: Field Command, DASA. 11/09/59. 58 pages. WT-1417. AD 360 872.*
- 139. Director of Military Application. [Atomic Energy Commission Proposed Test Plans for CY 1957, Report to the General Manager by the DMA.] AEC. 02/08/57. 19 pages. AEC 944/8.**
- 140. Distenfel, D.; Weaver, C.; Goeke, R. "Final Report Unit 260 Mobile Off-site Radiation Data Collection." Santa Fe, NM: AEC, OTM. October 1957. 10 pages.***
- 141. Dolen, W.K.; et al. "Effects on Materials Exposed to a Nuclear Detonation, Operation PLUMBBOB, Project 41.1c." Albuquerque, NM: Field Command DASA. November 1964. 142 pages. WT-1519. AD 369 966.*

128.

Le vorte dites à l'actual d'an

...

- 142. Edgerton, Germeshausen & Grier, Inc. "Gamma Dosimetry by Film-Badge Techniques, Project 39.1a." Albuquerque, NM: Field Command, DASA. 07/17/59. 103 pages. WT-1466. AD 339 487L.*
- 143. Elder, G. "Effects of Nuclear Detonations on Nike Hercules, Operation PLUMBBOB, Project 6.5." 1960. ***
- 144. Elmgren, J. [Letter to the Office of Test Director, Subject: Recovery Crews for WHITNEY, with Layout Sketches and Records. Mercury, NV: Reynolds Electrical and Engineering Company, Inc. 09/10/57. 14 pages.**
- 145. Essington, E.; Forslow, E. "Distribution of Radioactivity in and near the RAINIER Rubble Chimney." Las Vegas, NV: Teledgne Isotopes. September, 1971. 81 pages. NV01229180. AD/A 076 360.*
- 146. Evans, R.D. <u>The Atomic Nucleus</u>. New York, NY: McGraw-Hill Publishing Co. 10/03/55. 972 pages.
- 147. Evans, W.A. "History of 4950th Test Group (Nuclear) in Operation PLUMBBOB." Kirtland AFB, NM: AFSWC. 01/06/58. 128 pages. SWC8S21045-1/3.***
- 148. Flathau, W.; Breckenridge, R.; Wiehle, C. "Blast Loading and Response of Underground Concrete-Arch Protective Structures, Project 3.1." Albuquerque, NM: Field Command, DASA. 06/05/59. 144 pages. WT-1420. AD/B 001 855.*
- 149. General Electric Company TEMPO. "Compilation of Local Fallout Data from Test Detonations, 1945-1962." Vol. I: Continental U.S. Tests, Extracted from DASA 12. Washington, DC: Defense Nuclear Agency. 1979. 600 pages. DNA1251-1[Ex].**
- 150. Gerster, M. "The Special Weapons Center and Atomic Testing." Kirtland, NM: AFSWC, 305 pages. K242.01-K242.04. January, 1957.***
- 151. Gilstad, D.; Weeber, C.G.; Kviljord, A.; et al. "Structural Response and Gas Dynamics of an Airship Exposed to a Nuclear Detonation, Operation PLUMBBOB, Project 5.2." Albuquerque, NM: Field Command, DASA. 04/25/60. 99 pages. WT-1431. AD 360 874.*
- 152. Gise, L. [Memorandum for Test Manager, Subject: AEC Unofficial Observers, with Attachment.] Washington, DC: AEC, Division of Military Application. 08/27/57. 4 pages.**
- 153. Gise, L.P., Ass't Director, DMA. [Memo to: R.F. Hertford, Manager, ALOO, Subject: USAF-AEC Agreement on Use of Lookout Mountain Lab at (29-2)-383, w/encl.] Washington, DC: Atomic Energy Commission, DMA. 04/30/57. 29 pages, AT292383.**
- 154. Glasstone, S.D.; Dolan, P.H. <u>The Effects of Nuclear Weapons</u>. Washington, DC: GPO. 1977. 653 pages.

- 155. Goetz, J.; Kaul, D.; et al. "Analysis of Radiation Exposure for Task Force Warrior, Shot SMOKY," Washington, DC: Defense Nuclear Agency. 05/31/79. 112 pages. DNA-4747F. AD/A 070 239.*
- 156. Goetz, J.; Kaul, D.; Klemm, J.; et al. "Analysis of Radiation Exposure for Task Force BIG BANG, Shot GALILEO, Exercise Desert Rock VII-VIII, Operation PLUMBBOB." Washington, DC: Defense Nuclear Agency. 12/07/79. 97 pages. DNA-4772F. AD/A 085 801.*
- 157. Goetz, J. [Calculations on Scaling DIABLO Equipment Display Area for HOOD.] McLean, VA: Science Applications, Inc. 66/02/80. 2 pages.***
- 158. Goldizen, V.C., et al. "Missile Studies with a Biological Target," Project 33.4." Albuquerque, NM: Lovelace Foundation; CETG. April 1960. 64 pages. DTL019-848. AD/A 077 510.*
- 159. Goode, T.; Shockley, W.; Cunny, R.; et al. "Soil Survey and Backfill Control in Frenchman Flat, Project 3.8." Albuquerque, NM: Field Command, DASA. 10/23/59. 174 pages. WT-1427. AD 460 289.*
- 160. Greene, W.; Minge, W.; Yost, M. "History of the AFSWC for 1 July-31 December 1957," Volume 1: Narrative; and Volume 2: Appendix. Kirtland AFB, NM: AFSWC. June, 1958. 212 pages. K242-01 K2823.***
- 161. Greig, A.; Pearse, H. "Thermal Radiation Measurements (Parts I and II), Project 39.3." [Washington, DC]: AEC. January, 1958. 38 pages. ITR-1502. AD/A 078 822.*
- 162. Gulley, W.; Metcalf, R.; Wilson, M; et al. "Evaluation of Eye Protection Afforded by an Electromechanical Shutter, Project 4.2." Albuquerque, NM: Field Command, DASA. 04/29/60. 54 pages. WT-1429. AD 615 738.*
- 163. Haas, P.; Shaull, J.; Behrens, W. "Effect of Nuclear Radiation on Semiconducter Devices, Project 6.2a." Albuquerque, NM: Field Command, DASA. 10/07/60. 22 pages. WT-1489. AD 339 501.*
- 164. Haas, P.; Wimenitz, F.; Hoadley, J.; et al. "Measurement of the Magnetic Component of the Electromagnetic Field Near a Nuclear Detonation, Project 5.2." Albuquerque, NM: Field Command, DASA. 05/08/82. 68 pages. WT-1436. AD/B 951 750.*
- 165. Halsey, J.; Barton, M. "Spectre of Ground Shocks Produced by Nuclear Detonations, Operation PLUMBBOB, Project 1.9." Albuquerque, NM: Field Command, DASA. 08/17/59. 99 pages. WT-1487. AD 491 311.*
- Hanlon, P.; Cooper, S.E.; Ives, J.S.; et al. "Field Test of a System for Measuring Blast Phenomena by Airborne Gauges, Operation PLUMBBOB, Project 1.2." White Oak, MD: Naval Ordnance Lab. 10/11/57. 20 pages. ITR-1402. AD/B 951 745.*

- 167. Hanscome, T.; Caldwell, P.; Gorbics, S.; et al. "Investigation of Effects of Nuclear Detonations on Electromagnetic Wave Propagation and Nuclear Radiation Detector Design, Project 2.7." Albuquerque, NM: Field Command, DNA. 01/09/80. 102 pages. WT-1416-Ex. AD/A 995 057.*
- 168. Harner, E.L. "Summary of Technical Experiments to Determine Effects of Atmospheric Nuclear Test Series on Military Targets," Washington, DC: DNA. May, 1976. 114 pages. DASIAC SR-156.***
- 169. Headquarters, Camp Desert Rock. "After Action Reports by Technical Services Chiefs, Operation PLUMBBOB, Camp Desert Rock VII and VIII. Camp Desert Rock, NV: Hdqrs. Camp Desert Rock. 1957. 100 pages. AD 080 236.*
- 170. Headquarters, Camp Desert Rock. [Memoranda, #1-33, May-June 1957.] Camp Desert Rock, NV: Hdqrs., Camp Desert Rock. 07/05/57. 107 pages. AD 080 257.*
- 171. Headquarters, Exercise Desert Rock VII & VIII. Operation Order Number 7, Exercise Desert Rock VII and VIII, Shot HOOD. Camp Desert Rock, NV: Hdqrs., Camp Desert Rock. 06/28/57. 39 pages.**
- 172. Headquarters, Exercise Desert Rock VII and VIII. "Report of Test, Infantry Troop Test, Exercise Desert Rock VII and VIII." Camp Irwin, CA: Hdqrs., Ex. Desert Rock. 12/11/57. 90 pages. AD/A 075 358.*
- 173. Headquarters, Exercise Desert Rock VII and VIII. "Operation Order 17; Desert Rock VII and VIII; SMOKY." Camp Desert Rock, NV: Hdqrs., Camp Desert Rock. 08/23/57. 60 pages. AD/A 995 039.*
- 174. Headquarters, Exercise Desert Rock VII and VIII. "Operation Order Number 1, Desert Rock VII, BOLTZMANN." Camp Desert Rock, NV: Hdqrs., Camp Desert Rock. 05/11/57. 23 pages. AD/A 080 266.*
- 175. Headquarters, Exercise Desert Rock VII and VIII. "Operation Order Number 10, Desert Rock VII and VIII, PASCAL A." Camp Desert Rock, NV: Hdqrs., Camp Desert Rock. 07/10/57. 11 pages. AD 080 252.*
- 176. Headquarters, Exercise Desert Rock VII and VIII. "Operation Order Number 11, Desert Rock VII and VIII, JOHN." Camp Desert Rock, NV: Hdqrs., Camp Desert Rock. 07/13/57. 23 pages. AD/A 080 253.*

The second second second second

- 177. Headquarters, Exercise Desert Rock VII and VIII. "Operation Order Number 12, Desert Rock VII and VIII, KEPLER," Camp Desert Rock, NV: Camp Desert Rock. 07/18/57. 25 pages. AD 080 254.*
- 178. Headquarters, Exercise Desert Rock VII and VIII. "Operation Order Number 13, Desert Rock VII and VIII, SHASTA." Camp Desert Rock. 07/02/57. 31 pages.***

Ţ.

.

1

ç

4

2

.

二日日本の一日日本の「日本」」「「「「「「「「「「「」」」」」」」

- 179. Headquarters, Exercise Desert Rock VII and VIII. "Operation Order Number
 14, Desert Rock VII and VIII, STOKES." Camp Desert Rock, NV: Hdqrs., Camp Desert Rock. 07/30/57. 22 pages.***
- 180. Headquarters, Exercise Desert Rock VII and VIII. "Operation Order Number 15, Desert Rock VII and VIII, SATURN." Camp Desert Rock, NV: Hdqrs., Camp Desert Rock. 08/21/57. 11 pages.***

- 181. Headquarters, Exercise Desert Rock VII and VIII. "Operation Order Number 16, Desert Rock VII and VIII, FRANKLIN PRIME." Camp Desert Rock, NV: Hdqrs., Camp Desert Rock. 08/12/57. 15 pages.***
- 182. Headquarters, Exercise Desert Rock VII and VIII. "Operation Order Number 18, Desert Rock VII and VIII, DOPPLER." Camp Desert Rock, NV: Camp Desert Rock. 08/15/57. 25 pages.***
- 183. Headquarters, Exercise Desert Rock VII and VIII. "Operation Order Number 2, Desert Rock VII and VIII, FRANKLIN." Camp Desert Rock, NV: Hdqrs., Camp Desert Rock. 05/15/57. 23 pages. AD/A 080 267.*
- 184. Headquarters, Exercise Desert Rock VII and VIII. "Operation Order Number 20 and 21, Desert Rock VII and VIII; WHEELER and LAPLACE." Camp Desert Rock, NV: Hdgrs., Camp Desert Rock. 08/28/57. 30 pages.***
- 185. Headquarters, Exercise Desert Rock VII and VIII. "Operation Order Number 3, Desert Rock VII, LASSEN." Camp Desert Rock, NV: Hdqrs., Camp Desert Rock. 05/21/57. 8 pages. AD/A 080 268.*
- 186. Headquarters, Exercise Desert Rock VII and VIII. "Operation Order Number 4, Desert Rock VII and VIII. WILSON." Camp Desert Rock, NV: Hdqrs., Camp Desert Rock. 05/29/57. 26 pages. AD/A 080 259.*
- 187. Headquarters, Exercise Desert Rock VII and VIII. "Operation Order Number 5, Desert Rock VII and VIII, PRISCILLA." Camp Desert Rock, NV: Hdqrs., Camp Desert Rock. 06/11/57. 40 pages. AD/A 080 260.*
- 188. Headquarters, Exercise Desert Rock VII and VIII. "Operation Order Number 6, Desert Rock VII and VIII, DIABLO." Camp Desert Rock, NV: Hdqrs., Camp Desert Rock. 06/23/57. 55 pages. M/A 080 250.*
- 189. Headquarters, Exercise Desert Rock VII and VIII. "Operation Order Number 8, Desert Rock VII and VIII, OWENS." Camp Desert Rock, NV: Hdqrs., Camp Desert Rock. 07/01/57. 55 pages.**
- 190. Headquarters, Exercise Desert Rock VII and VIII. "Operation Order Number 9, Desert Rock VII and VIII, DIABLO." Camp Desert Rock, NV: Hdqrs., Camp Desert Rock. 07/08/57, 16 Pages. AD/A 080 251.*
- 191. Headquarters, Exercise Desert Rock VII and VIII. Annex C: Rad-safety Plan for Opn. 07 [Desert Rock VII.] Camp Desert Rock, NV: Hdqrs., Camp Desert Rock. 06/28/57. 4 pages.***

- 192. Headquarters, Lexington Blue Grass. Letter to: S.E. Weary (JAYCOR); Subject: Film Badge Information. Lexington, KY: SDSRR-LQCP, Army Depot. 06/16/78. 2 pages.**
- 193. Headquarters, Sharpe General Depot. [Correspondence File, Subject: Monthly Cost Reports.] Lathrop, CA. 1957. 7 pages.***
- 194. Headquarters, Sharpe General Depot. [Memorandum, Subject: Request and Authorization for Civilian Travel at Government Expense.] Lathrop, CA. 1957. 3 pages.***
- 195. Headquarters, Sharpe General Depot. [Miscellaneous Telegrams 1957]. Lathrop, CA. 1957. 12 pages.***
- 196. Headquarters, Sharpe General Depot. [Special Orders, March-August, 1957]. Lathrop, CA. 1957. 25 pages.***
- 197. Headquarters, Sixth Army, OCG. "Camp Desert Rock Information Book, U.S. Army, 1957." Presidio, San Francisco: Sixth U.S. Army. (Undated) 14 pages.***
- 198. Headquarters, Sixth Army. "Directive for Exercise Desert Rock VII and VIII." Presidio, San Francisco: Sixth U.S. Army. 03/27/57. 35 pages. AD/A 995 041.*
- 199. Headquarters, Sixth Army. Change 1 to Directive for Exercise Desert Rock VII and VIII. Presidio, San Francisco: Hdgrs., Sixth Army. 05/15/57. 30 pages. AMGCT-4-354-21.***
- 200. Headquarters, Sixth Army. Exercise Desert Rock VII and VIII: Final Report of Operations. Presidio, San Francisco: Sixth U.S. Army. 11/25/57. 107 pages. AG-S-9531. AD/A 077 515.*
- 201. Headquarters, Sixth Army. Letter of Instruction, Subject: Use of Camp Desert Rock, Nevada, to Support Special Field Exercises, with 1 encl. Presidio, San Francisco: Sixth U.S. Army. 02/20/57. 4 pages. AD/A 080 256.*
- 202. Hertford, K., Manager, Albuquerque Operations. [Memorandum to Test Manager, Subject: Directive for Operation PLUMBBOB.] Albuquerque, NM: Atomic Energy Commission. ETP: CLL-3492. 03/13/57. 5 pages.***
- 203. Houghten, R.; Harvey, R. "Accuracy and Reliability of a Short-Baseline NAROL System, Project 6.4." Albuquerque, NM: Field Command, AFSWP. 03/03/58. 81 pages. ITR-1438. AD/A 995 005.*
- 204. Hunter, W.A., Col., USAF. [Letter to J.E. Reeves, Director, Test Division, Subject: Future Cloud Sampling Requirements.] Kirtland AFB, NM: AFSWC, Operations Division 05/09/57. 1 page.***

205. Hurst, G.S.; Ritchie, R.H. "Radiation Dosimetry for Human Exposures, Project 39.5." Oak Ridge, Tennessee: ORNL. March 1958. 147 pages. WT-1504. AD/B 951 581.*

206.

DELETED (See Reference 205)

- 207. Hynes, R.J., Lt. Col., USAF. [Letter to Test Manager, Subject: Film Badge Requirements.] Kirtland AFB, NM: Air Force Special Weapons Center. 02/25/57. 3 pages.***
- 208. Imirie, G.W.; et al. "Depth Dose Studies in Phantoms with Initial Bomb and Neutron Radiation." Naval Medical School; Brookhaven National Laboratory. October 1958. 61 pages. WT-1508. AD/B 951 725.*
- 209. Johnson, Gerald "Test Director's Report on Operation PLUMBBOB." Livermore, CA: University of California Radiation Laboratory. 11/15/57. 90 pages. UCRL 5166. AD/A 995 021.*
- 210. Johnson, G. [Memo to J.E. Reeves, Test Manager, Subject: Retention of F84-C Aircraft.] Mercury, NV: Atomic Energy Commission, NTO. 07/11/57. 1 page.***
- 211. Joint Board on Future Storage of Atomic Weapons. "Safety Criteria for Storage Handling of Plutonium Bearing Weapons." Washington, DC: Defense Atomic Support Agency. 1959. 25 pages.***
- 212. Jones, T.H. "A Prediction System for the Neutron-Induced Activity Contribution to Fallout Exposure Rates." San Francisco, CA: Naval Radiological Defense Laboratory. October 1956. 50 pages. NRDL-TR-1056. AD 639 446.*
- 213. Julian, A. "In-flight Structural Response of FJ-4 Aircraft to Nuclear Detonations, Operation PLUMBBOB, Project 5.3." Washington, DC: Bureau of Aeronautics. 02/10/60. WT-1432. AD 360 875.*
- 214. Kaericher, K.C.; Martin, T.P.; Banks, J.E. "Nuclear Radiation Received by Aircrews Firing the MB-I Rocket, Operation PLUMBBOB, Project 2.9." Albuquerque, NM: Field Command, DASA. 05/27/59. 18 pages. WT-1418. AD/B 951 740.*
- 215. Kennedy, E. "Documents to be Released at Senate Health Subcommittee Hearing Held in Salt Lake City on Health Effects of Nuclear Tests." Washington, DC: U.S. Senate. 04/17/79. 80 pages.
- 216. Kennedy, E. "Statements on Introduced Bills and Joint Resolutions." Washington, DC: U.S. Senate. 10/09/79. 5 pages. Vol. 125, No. 135.
- 217. Killian, B.; Emmons, A. "Field Radiological Defense Technical Operations," Washington, DC: Department of Commerce, OTS. 09/09/59. 32 pages. WT~1482. AD 611 235.*

- 218. Krey, P.; Wilsey, E., McNeilly, J.; et al. "Soil Activation by Neutrons, Project 2.1." Albuquerque, NM: Field Command, DASA. 05/16/60. 116 pages. WT-1410. AD/A 995 006.*
- 219. Kuhn, U.; Kyner, R. "Large-Animal Neutron-Gamma Irradiation Experiment," Project 39.6a." Oak Ridge, Tennessee: AEC. May 1958. 55 pages. ITR-1476. AD/A 077 512.*
- 220. Lapp, Ralph E.; Andrews, H.L. <u>Nuclear Radiation Physics</u>. 2nd Edition. New York, NY: Prentice-Hall, Inc. 1954. 532 pages.
- 221. Lariviere, P.D.; Brown, S.L; Sartor, J.D.; et al. "Local Fallout from Nuclear Test Detonations," in <u>Transport and Distribution of Local</u> (Early) Fallout From Nuclear Weapon Tests (U)." Edgewood Arsenal, MD: Army Nuclear Defense Laboratory May, 1965. 579 pages. DASA 1251. Vol. V.***
- 222. Larson, K.H. "Distribution, Characteristics, and Biotic Availability of Fallout, Operation PLUMBBOB, Projects 37.1, 37.2, 37.3, and 37.6." University of California. 07/26/66. 276 pages. WT-1488. AD/A 077 509.*
- 223. Laug, E.; Leininger, H. "Blast Effects on Glass Vacuum Containers, Project 38.1-11." Battle Creek, MI.: FCDA. March 1958. 14 pages. WT-1461. AD 611 236.*
- 224. Laursen, H. " The Use of Balloons to Suspend Nuclear Test Devices, Project 63.1." Albuquerque, NM: Sandia Corporation. 06/12/58. 71 pages. WT-1522. AD/A 995 078.*
- 225. Lee, W.; Krumboltz, H.; Glimber, G. "Attenuation of Electromagnetic Radiation Through an Ionized Medium, Project 6.3." Albuquerque, NM: Field Command, DASA. 06/13/60. 60 pages. WT-1437. AD 311 158.*
- 226. Leininger, H., Laug, E.; Chapman, R.; <u>et al.</u> "Effect of Fallout Contamination on Raw Agricultural Products, Project 38.1" Battle Creek, MI: FCDA. March 1958. 18 pages. WT-1497. AD 607 647.*
- 227. Leininger, H.; Laug, E.; McConnell, H.; et al. "Effect of Fallout Contamination on Processed Foods, Containers and Packaging, Project 38-1.I." Battle Creek, MI: FCDA. March 1958. 19 pages. WT-1496. AD 611 237.*
- 228. Leya, Charles, J., Jr. [Notes From SAI Interview with Former 1st Lt. Charles Leya, USMC, on Shot HOOD and Project 52.1, and Shot PRISCILLA and HOOD.] Newbury, NY: 09/27/80. 4 pages.***
- 229. Lobdell, M. "Radiological Defense Operations Photography, Project 36.3." Washington, DC: FCDA. 11/11/57. 42 pages. WT-1484. AD/A 995 067.*

- 230. Lock, H. "HOOD Shot" [One Marine's Personal Recollection.] Washington, D.C.: Marine Nuclear Test Personnel Review. 1979. 2 pages.***
- 231. Marine Corps Nuclear Test Personnel Review. Operation PLUMBBOB: List of Participation Units. Washington, DC: Marine Nuclear Test Personnel Review. 1979. 1 page.**

ş

÷

ちょうちょうない あちょうないないないない

4

出来にあ あきまたし

ź

- 232. Mather, R.L. "Chance Observations of Fallout Cloud Transit Radiation at Operation PLUMBBOB." San Francisco: NRDL. 01/30/59. 16 pages. NRDLTR344(Rev.). AD 239 961.*
- 233. McConnell, H.; Chapman, R.; Spiher, A.; et al. "Measuring and Monitoring Training Exercise: Foodstuffs," Project 38.3. Battle Creek, MI: FCDA. December, 1959. 28 pages. WT-1498. AD 611 238.*
- McDonnell, G.; Crosby, W.; Tessmer, C. "Effects of Nuclear Detonations on a Large Biological Specimen (Swine), Project 4.1." Albuquerque, NM: Field Command, DASA. 08/11/61. 200 pages. WT-1428. AD 460 308.*
- 235. McNeilly, J.H.; et al. "External Neutron Measurements, 1952 through 1958." Edgewood Arsenal, MD: U.S. Chemical Warfare Laboratories. March, 1968. 135 pages. CWLR-2377.***
- 236. Meszaros, J.; Burden, H.; Day, J. "Instrumentation of Structures for Airblast and Ground-Shock Effects, Project 3.7." Albuquerque, NM: Field Command, AFSWP. 12/06/57. 62 pages. ITR-1426. AD/B 951 598, AD 611 230.*
- 237. Meszaros, J.; Keefer, J.; Day, J. "Blast Measurements for CETG Projects, Project 39.2." Washington, DC: OTS. April 1960. 96 pages. WT-1501. AD 350 279.*
- 238. Metzger, H. <u>The Atomic Establishment</u>. Simon and Schuster: New York. 1972. 318 pages.
- 239. Miller, C.F. "Analysis of Radiological Decontamination Data Obtained from Field Tests." San Francisco, CA: NRDL. 04/03/59. 80 pages. TR-321. AD 219 720.*
- 240. Miller, C.F. "Some Properties of Radioactive Fallout: Balloon-Mounted Shot PRISCILLA." San Mateo, CA: URS Research Co. September 1969. 16 pages. URS7574.***
- 241. Miller, C.F. "Some Properties of Radioactive Fallout: Surface Detonation COULOMB C: Final Report." San Mateo, CA: URS Research Co. September 1969. 23 pages.***
- 242. Milligan, M.; Salop, J.; Weaver, C. [Letters to AEC and NRL, Subject: Results of Radiation Exposure.] Los Alamos, NM: Los Alamos Scientific Laboratory. 07/15/57. 3 pages.**

243. Morgan, K.Z. "Cancer and Low Level Ionizing Radiation." <u>Bulletin of the</u> <u>Atomic Scientists</u>. Chicago, Illinois: September 1978. 12 pages. Vol. 34, #7.***

244. Morgan, K.Z.; Turner, J.E. <u>Principles of Radiation Protection: A Textbook</u> of <u>Health Physics</u>. New York, NY: R.E. Krieger Publishing Co. 1973. 622 pages.

245. Morgenthau, M.; Meieram, H.B.; Showers, R.; et al. "Vol II: Compilation of Fallout Patterns and Related Data. Part 2: PLUMBBOB Through HARDTACK (U)." Edgewood Arsenal MD: Army Nuclear Defense Laboratory. August 1963. 456 pages. DASA1251 Vol. II.***

- 246. National Bureau of Standards. "Maximum Permissible Radiation Exposures to Man" (Addendum to National Bureau of Standards Handbook #59.)
 Washington, DC: NBS. 04/15/58. 7 pages. Handbook #59.**
- 247. Negron, R.; Murphy, H. [Notes of Telephone Interviews to Reconstruct Marine Activities at Shot HOOD.] Washington, DC: Marine NTPR. April 1978. 21 pages.***
- 248. Obermiller, S.; Lowery, C.; Jordan, C; et al. "Atmospheric Nuclear Weapons Tests (1945-1962): Exposure Criteria, Film Badge, and Decontamination Summary." Washington, DC: Defense Nuclear Agency. 10/23/79. 65 pages.***
- 249. Office of Test Information. "Background Information of Nevada Nuclear Tests." Las Vegas, NV: AEC. 07/15/57. 75 pages.***
- 250. Office of the Deputy Director. "Plan for the U.S. Army Infantry Battle Group Test, for Exercise Desert Rock VII and VIII." Camp Desert Rock, NV: Hqdrs., Camp Desert Rock. 1957. 125 pages. Ex Memo 1.***
- 251. Pearce, G. [Notes from SAI Interview with Lt. Col. Gary Pearce, USMC (Ret.), Equipment Officer, 4th MCPAEB.] McLean, VA. 04/22/80. 1 page.***
- 252. Perret, W. "Ground Motion Studies at High Incident Overpressure, Project 1.5." Albuquerque, NM: Field Command, DASA. 06/20/60. 85 pages. WT-1405. AD 611 229.*
- 253. Pickering, J. [Memo to AMD/RDR, Subject: USAF School of Aero Space Medicine Involvement in Atmospheric Nuclear Weapons Tests.] Brooks AFB, TX: US Air Force School of Aerospace Medicine. 06/08/78. 4 pages.***
- 254. Pickering, J.; Williams, D.; Melville, G. Biological Effects of Nuclear Radiation on the Monkey: Two-Year Evaluation, Project 39.6," (Supplement 1). Oak Ridge, TN: ORNL. June, 1959. 51 pages. WT-1542. AD 611 247.*

255. Placak, O., Carter, M.; Gilmore, R; et al. "Operation PLUMBBOB Offsite Radiological Safety Report." Mercury, NV: REECo. 1957. 194 pages. AD/A 075 357.*

- 256. Plum, W. "Performance of a High-Speed Spectrographic System, Project 8.3a." San Francisco, CA: NRDL. 09/20/57. 200 pages. ITR-1442. AD/A 077 501.*
- 257. Reed, J. "Operation PLUMBBOB: Blast and Prediction Units." Albuquerque, NM: Sandia Laboratory. 05/01/57. 12 pages. SCTM-186-57-51.***
- 258. Reeves, J. [Letter to Col. P.R. Wignall, CMDR, 4950th Test Group (Nuclear), Subject: Crew Dosage, MG-1 Shot.] Albuquerque, NM: Atomic Energy Commission. 03/05/57. 2 pages.***
- 259. Reeves, J. [Memo to Test Director, Subject: Participation of Military Personnel Assigned to the Nevada Test Organization in Desert Rock Exercises] Mercury, NV: w/encl. 07/17/57. 2 pages.***
- 260. Reeves, J. [Selected Extracts From: Report of the Test Manager, Operation PLUMBBOB.] Nevada Test Site. [AEC.] AD/A 995 683.*
- 261. Reeves, J. [Telex Concerning Shots SMOKY and GALILEO.] Mercury, NV: Nevada Test Organization. 1957. 6 pages.**
- 262. Reeves, J. [Telex to Distribution, Subject: Shots JOHN and OWENS.] Mercury, NV: Atomic Energy Commission. 07/13/57. 3 pages.***
- 263. Reeves, J. [Telexes from Test Manager to Division of Military Applications Following Detonations.] Mercury, NV: Atomic Energy Commission. 1957. 20 pages.**
- 264. Reinhardt, G.C., Col., USA; Kintner, W.R., Lt. Col. USA. "Atomic Weapons in Land Combat." Harrisburg, PA: Military Service Publishing Co. August 1954. 243 pages.***
- 265. Reynolds Electrical and Engineering Company, Inc. "Onsite Rad-safe Support, Shot MORGAN." Mercury, NV: REECo. 1957. 12 pages.**
- 266. Reynolds Electrical and Engineering Company, Inc. "Onsite Rad-safe Support, Shot PRISCILLA." Las Vegas, NV: REECo. 1957.**
- 267. Reynolds Electrical and Engineering Company, Inc. "Onsite Rad-safe Support, Shot HOOD." Mercury, NV: REECo. 1957. 7 pages.**
- 268. Reynolds Electrical and Engineering Company, Inc. "Onsite Rad-safe Support: Shots DIABLO through FRANKLIN PRIME". Mercury, NV: REECo, 1957.**
- 269. Reynolds Electrical and Engineering Company, Inc. "Onsite Rad-safe Support, COULOMB A." Mercury, NV: REECo. 07/01/57. 10 pages.**

- 270. Reynolds Electrical and Engineering Company, Inc. "Onsite Rad-safe Support, Shot FRANKLIN." Mercury, NV: REECo. 06/03/57. 10 pages.**
- 271. Reynolds Electrical and Engineering Company, Inc. "Onsite Rad-safe Support, Shot LASSEN." Mercury, NV: REECo. 06/19/57. 10 pages.**
- 272. Reynolds Electrical and Engineering Company, Inc. "Onsite Rad-safe Support, Shot WILSON." Mercury, NV: REECo. 06/22/57. 10 pages.**
- 273. Reynolds Electrical and Engineering Company, Inc. "Photographic Dosimetry, Third Supplemental Evaluation." Mercury, NV: REECo. 10/17/57. 7 pages.**
- 274. Reynolds Electrical and Engineering Company, Inc. [Access Permits, PASCAL A.] Mercury, NV: REECo. 07/14/57. 6 pages.**
- 275. Reynolds Electrical and Engineering Company, Inc. [FIZEAU Radiological Survey and Recovery Operations Access Permits.] Mercury, NV: REECo. 1957. 20 pages.**
- 276. Reynolds Electrical and Engineering Company, Inc. [Rad-safe Division Files, Subject: Radiological Safety Division Monitoring and Recovery Parties Access Plans.] Mercury, NV: Reynolds Electrical and Engineering Company, Inc. 09/25/57. 9 pages.**
- 277. Reynolds Electrical and Engineering Company, Inc. [Recovery Operations, PASCAL B.] Mercury, NV: REECo. 1957. 3 pages.**
- 278. Reynolds Electrical and Engineering Company, Inc. [REECo Dosimetry Records, 31 August 1957 and 1 August - 31 August 1957.] Mercury, NV: REECo. 1957.**
- 279. Reynolds Electrical and Engineering Company. "Monitor's Maze and Information Bulletins." Mercury, NV: REECo. (Undated.) 300 pages.**
- 280. Reynolds Electrical and Engineering Company. "Onsite Rad-safe Support, Shot GALILEO." Las Vegas, NV: REECo. 1957.**
- 281. Reynolds Electrical and Engineering Company. Radiological Safety Handbook for Nevada Test Site 1957. Mercury, NV: REECo. 1957. 29 pages.**
- 282. Reynolds Electrical and Engineering Company. [Access Permits for LAPLACE Recovery Operations.] Mercury, NV: REECo. 1957. 16 pages.**
- 283. Reynolds Electrical and Engineering Company, Inc. [Rad-safe Division Files, Subject: NEWTON Radiological Survey Access Permits and Isodose Maps.] Mercury, NV: Reynolds Electrical and Engineering Company. 1957. 11 pages.**
- 284. Richards, W.; Watson, B. "Operations of the Fallout Group of Project 50.3." Fort Monmouth, NJ: U.S. Army. 08/15/60. 77 pages. AD 252 267.*

- 285. Richmond, D.R.; et al. "Blast Biology A Study of the Primary and Tertiary Effects of Blast in Open Underground Protective Shelters." Oak Ridge, TN: ORNL, February, 1959. 68 pages. WT-1467. AD/A 077 511.*
- 286. Richmond, D.; White, C.; Sanchez, R. "The Internal Environment of Underground Structures Subjected to Nuclear Blast. II Effects of Mice Located in Heavy Concrete." Oak Ridge, TN.: ORNL. 05/31/60. 48 pages. WT-1507. AD 611 264.*
- 287. Rigotti, D.; Kinch, H.; Funsten, H.; et al. "Neutron Flux From Selected Nuclear Devices, Project 2.3." Albuquerque, NM: Field Command, DASA. 04/28/60. 63 pages. WT-1412. AD/A 995 074.*
- 288. Roebeck, G.G.; Woodward, R.L.; Muschler, W.K. "Water Contamination in Fallout Areas." Cincinnati, OH: Robert A. Taft Engineering Center. May, 1958. 50 pages.***

and the material depletion and the

22 日本語時代的日常中央教育

÷

- 289. Saunders, David I., MAJ., USA. "Final Report, Radiological Safety Section, Exercise Desert Rock VII and VIII," with 6 encls. Camp Desert Rock, NV: Hdgrs., Camp Desert Rock. 1957. 20 pages.***
- 290. Schuert, E.A. "Fallout Studies and Assessment of Radiological Phenomena, Project 32.4." Washington, DC: DNA. October 1979. 112 pages. WT-1465 (Ex.). AD/A 995 003.*
- 291. Science Applications, Inc. Film Badge Dosimetry Analysis: Exercise Desert VII-VIII. McLean, VA: SAI. 06/18/79. 345 pages.***

- 292. Sherwood, A.M., Maj., USAF. [Letter to J.E. Reeves, Test Manager, Subject: Air Photographic and Charting Service United States Air Force.] Los Angeles, CA: 1352nd Motion Picture Sqdn., USAF. 10/01/57. 2 pages.**
- 293. Sigoloff, S. "Remote Radiological Monitoring, Project 39.0." Mercury, NV: Civil Effects Test Group. 1960. 50 pages. WT-1509. AD/A 077 508.*
- 294. Sigoloff, S.; Logie, L.; Borella, H.; <u>et al.</u> "Radiation Measurements Utilizing the USAF Chemical Dosimeters, Project 39.1." Albuquerque, NM: Field Command, AFSWP. 1958. 66 pages. WT-1500. AD 339 464.*
- 295. Smith, R.J.; et al. "Initial Gamma Data from Nuclear Weapons Tests 1940-1962." Edgewood Arsenal, MD: U.S. Army Nuclear Defense Laboratory. July 1965. NDL-TR-53.***
- 296. Sobsey, C. "Biggest Blast of Series Damages Control House," Los Angeles Examiner. Los Angeles, CA: 06/25/57. 2 pages.
- 297. Stalk, G.; Gee, R.; Bednar, J.; et al. "In-flight Structural Response of an F-89D Aircraft to a Nuclear Detonation, Project 5.5." Albuquerque, NM: Field Command, DASA. 03/22/60. 56 pages. WT-1434. AD 357 975.*

- 298. Starbird, A. [Memo to: J.E. Reeves, Test Manager, Subject: Classified Film Report for Operation PLUMBBOB. W/encl.] Washington, DC: Atomic Energy Commission. 04/24/57. 5 pages.**
- 299. Strauss, Lewis. "Letter to President Eisenhower from Chairman of the AEC." AEC. 12/21/56. 2 pages.**
- 300. Strope, W. "Project 32.3: Evaluation of Countermeasure System Components and Operational Procedures." San Francisco, CA: Civil Effects Test Group. 08/14/58. 159 pages. WT-1464. AD 611 260.*
- 301. Suhosky, R. "Biggest Shot." Marine Corps, DOD. September 1957. 6 pages.***
- 302. Swift, L. "Project 1.4: Stress and Strain at High Incident Overpressures." Albuquerque, NM: Field Command, DASA. 05/10/60. 136 pages. WT-1404. AD 491 310.*
- 303. Swift, L.; Sachs, D.; Kriebel, A. "Air-blast Phenomena in the High-Pressure Region, Project 1.3." Albuquerque, NM: Field Command, DASA. 12/15/60. 134 pages. WT-1403. AD 611 257.*
- 304. Taplin, G.; Malin, K.; Griswold, M.; et al. "Chemical Dosimetry of Prompt and Residual Radiations from Nuclear Detonations, Project 37.5." Oak Ridge, TN: ORNL. July 1960. 34 pages. WT-1493. AD 611 249.*
- 305. Taylor, L.B. <u>History of the Air Force Atomic Cloud Sampling Volume 1</u> <u>Narrative and Volume 2, Appendix. Kirtland AFB, NM: AFSWC. January</u> 1963. 330 pages. K242.04-8.***
- 306. Taylor, L. "Radiation Protection Standards." Cleveland, OH: CRC Press. May 1977. 110 pages.***
- 307. Tomnovec, F.M. "Review of Neutron-Induced Activity Studies." ST: The Fields of Calculated Neutron-Induced Radiation Fields (U). San Francisco, CA: Naval Research Defense Lab. October, 1965. 76 pages. NRDL TR 860.***
- 308. Tompkins, R.; Weaver, C.; Peterson, G. "Neutron and Initial-Gamma Shielding, Project 2.4." Albuquerque, NM: Field Command, DASA. 01/23/61. 120 pages. WT-1413. AD/A 995 035.*
- 309. Tschirgi, H. [Statement by Brig. Gen. Harvey Tschirgi, USMC (Ret.), former C.G., 4th MCPAEB, to Capt. James MeNabb, MNTPR]. Washington, DC: Marine Corps NTPR. 1979. 1 page.***
- 310. United States Department of Commerce. "Local Climatological Data." [Readings Taken at McCarran Field, Las Vegas, from March to October, 1957.] Washington, DC: USGPO. 1957. 24 pages.***

311. U.S. Army, Office of the Chief of Military History. "Chapter 26: The Army and the New Look." (1n: <u>American Military History</u>.) Washington, DC: Department of the Army. 1969. 18 pages.

312. USAF, NTPR Brooks AFB. [Historical Files, PLUMBBOB Reading File, Nevada Test Site, 8V-3-15, Subject: Air Force Personnel in Operation PLUMBBOB Brooks AFB, TX:] U.S. Air Force. 1978. 5 pages.***

- 313. Vaile, R. "Isolation of Structures from Ground Shock, Project 3.5a." Albuquerque, NM: Field Command, DASA. 04/23/62. 68 pages. WT-1424-1.***
- 314. Van Horn, W.H. "Protection of Engineer Heavy Equipment Operators in Radiologically Contaminated Areas." Fort Belvoir, VA: Army, ERDL. 02/03/59. 69 pages. 1565-TR.
- 315. Walker, E.; Wignall, P. [Correspondence from USAF Commands to AEC, Subject: Sampler Crew Dosage.] United States Air Force. 1957. 4 pages.**
- 316. Walls, J. "In-flight Structural Response of the Model A4D-1 Aircraft to a Nuclear Explosion, Project 5.4." Albuquerque, NM: Field Command, DASA. 03/31/60. 186 pages. WT-1433. AD 355 562.*
- 317. Walls, J.; Heslin, N. "In-flight Structural Response of an HSS-1 Helicopter to a Nuclear Detonation, Project 5.1." Albuquerque, NM: Field Command, DASA. 07/25/60. 88 pages. WT-1430. AD 360 873.*

DELETED

318.

- 319. Weary, S.; Ozeroff, W.; Nelson, A.; <u>et al. Shot SMOKY, A Test of the PLUMBBOB Series</u>, 31 August 1957. Washington. DC: Defense Nuclear Agency. 05/31/81. DNA Report: 6004F. 154 pages.*
- 320. Werdig, G. "Public Health Offsite Activities Conducted by the Public Health Service." USPHS. June, 1964. 24 pages.***
- 321. Wignall, P.R., Col., USAF. [Letter to G.W. Johnson, OTD, Subject: Contamination Build-up Study, with encl.] Camp Mercury, NV: U.S. Air Force, Air Support Group. 06/04/57. 7 pages.***
- 322. Wignall, P.R., Col., USAF. [Letter to J.E. Reeves, Test Manager, Subject: Operating Procedures for Cloud Tracking with Attachments.] Camp Mercury, NV: USAF, Air Support Group. 06/04/57. 7 pages.**
- 323. Wignall, P.R., Col., USAF. [Memorandum to Test Manager, Subject: Crew Dosage, MB-1 Shot.] Kirtland AFB, NM: 4950th Test Group (Nuclear). 02/26/57. 4 pages.***

- 324. Wilcox, F. "Onsite Rad-safe Support, Shot COULOMB C." Mercury, NV: REECo. 12/12/57. 46 pages.**
- 325. Wilcox, F. "Onsite Rad-safe Support, Shot PASCAL C." Mercury, NV: REECo. 12/09/57. 45 pages.**
- 326. Wilcox, F. "Qualified Monitors." Mercury, NV: REECo. 05/13/57. 3 pages. NTS1263M.**
- 327. Wilcox, F. "Radiological Safety Training: Instructor's Handbook." Mercury, NV: REECo. January 1961. 145 pages.**
- 328. Wilcox, F.; et al. [REECo File, Subject: URANUS Event, 3/14/58, March 1958.] AEC, Office of the Test Manager. Mercury, NV. March 1958.
 19 pages.**
- Wilcox, F.; et al. [REECo File, Subject: VENUS Event, 2/22/58, and February - June 1958.] AEC, Office of the Test Manager. Mercury, NV.
 37 pages.***
- 330. Wilcox, F. [Memos: Radiological Data, Shot BOLTZMANN.] Mercury, NV: REECo. 05/28/57. 24 pages.**
- 331. Wilcox, F. [Memos: Radiological Data, Shot COULOMB B.[Mercury, NV: REECo. 09/09/57. 25 pages.**
- 332. Wilcox, F. [Notes and Records, Subject: Radiological Data, Shot WHEELER.] Mercury, NV: REECo. 1957. 20 pages.**
- 333. Wilcox, F. [Post-shot Activity Plans and Access Permits.] Mercury, NV: REECo. 02/24/58. 6 pages.**
- 334. Wilcox, F.; Goeke, R.; Weaver, C. "Operation PLUMBBOB Onsite Radiological Safety Support Report." Albuquerque, NM: REECo. 1957. 250 pages. OTO-57-2.**
- 335. Wilcox, F.; [Ed.] "Emergency Radiation Monitoring Team Training Manual, 1959. Mercury, NV: REECo. November 1959. 67 pages.***
- 336. Wilson, R.H.; Thomas, R.G.; Stannard, J.N. "Biomedical and Aerosol Studies Associated with a Field Release of Plutonium." University of Rochester Atomic Energy Project. November 1960. 70 pages. WT-15.1. AD/A 077 507.*
- 337. Winograd, Berton. "G. in Information in the Desert Rock A-Bomb Maneuvers." Washington, DC: HumRRO. March, 1954. 19 pages.***
- 338. York, Herbert F. (Compiler). Arms Control: Readings from <u>Scientific</u> American. San Francisco, CA: W.H. Freeman & Co. 1973. 427 pages.

- 339. YORK, E.; Boyd, R.; Blaylock, J. "Initial Neutron and Gamma Air-Earth Interface Measurements, Operation PLUMBBOB, Project 2.10." Albuquerque, NM: Field Command, DASA. 02/23/60. WT-1419. AD 454 381.*
- 340. [Continent and Pacific Historical Records, 1957], rolls 16, 17, and 19 (Boxes 40-44 and 47) Microfilmed Records. Nevada Test Site, NV: Reynolds Electrical and Engineering Co., Inc. 1957.***
- 341. [List of SMOKY Participants], (Undated). Department of Army.***
- 342. Military Participation in PLUMBBOB, Department of Defense OTI-57-3 through OTI-57-114. Washington, DC: Office of Public Information. May 1957.***
- 343. "Rules and Regulations." Federal Register. 01/13/77. 4 Liges.

÷

344. [Department of the Army. NTPR.] "Final Report of Army Review." Weshington, DC: 1979. 17 pages.*** .

「「「四日」、三川町二四町

- 345. Marine Nuclear Test Personnel Review. [Dosimetry Data fo. Exercise Desert Rock VII and VIII.] Washington, DC: 1979. 2 pages.***
- 346. Pickering, J.E.; et al. "Biological Effects of Nuclear Radiation on the Monkey (Macaca Mulatta), Project 39.6." Washington, DC: DNA. 10/01/79. 50 pages. WT-1505. AD/B 951 752.*

INDEX TO PROJECTS AT PLUMBBOB

. . .

PRECEDING PAGE BLANK-NOT FILMED

ţ

Index to Projects at PLUMBBOB

DOD Program/Project	Title	Sponsor	Page
PROGRAM 1	Blast and Shock Effects		111
Project 1.1	Basic Airblast Phenomena	Ballistic Research Laboratories	112
Project 1.2	Field Test of a System for Measur- ing Blast Phenomena by Airborne Gauges	U.S. Naval Ordnance Laboratory; American Machine and Foundry Com- pany and EG&G	112
Project 1.3	Airblast Phenomena in the High Pressure Region	Stanford Research Institute	116
Project 1.4	Ground Acceleration, Stress, and Strain at High Incident Overpressures	Sandia Corporation	116
Project 1.5	Ground Motion Studied at High Incident Overpressures	Sandia Corporation	116
Project 1.7	Loading on Simulated Buried Struc- tures at High Incident Over- pressures	Air Research and Development Command; Structural Research Laboratory of the University of Illinois	112
Project 1.8	Effects of Rough and Sloping Terrain on Airblast Phenomena	Ballistic Research Laboratories and Stanford Research Institute	112
Project 1.9	Spectra of Ground Shocks Produced by Nuclear Detonations	Air Research and Development Command, Ramo-Woolridge Corpor ation	112

405

のないのです。

ĩ

2

Index to Projects at PLUMBBOB (Continued)

DOD Program/Project Title Sponsor Page PROGRAM 2 Nuclear Radiation Effects 116 Project 2.0 Neutron and Gamma Radiation NRDL and U.S. Army Chemical Warfare Laboratories 117 Project 2.1 Soil Activation by Meutrons U.S. Army Chemical Warfare Laboratories, Evans Signal Labora-118 tory Neutron Induced Activity in U.S. Naval Radio-Project 2.2 Soil Elements logical Laboratory 120 Project 2.3 Neutron Flux from Selected Nuclear U.S. Army Chemical Warfare Laboratories 120 Project 2.4 Nuclear Rudiation Shielding U.S. Army Chemical Studies Warfaire Laboratories; Evans Signal Labora-120 tory Project 2.5 Initial Gamma Radiation Intensity Evans Signal Laboraand Neutron Induced Gamma Radiation 122 tory of NTS Soils Evaluation of New Radiac Instrument U.S. Army Signal Project 2.6 (1M-93)Research and Develop. ment Laboratory 122 Project 2.7 Radiowave Attenuation Studies U.S. Naval Research Laboratory 123 Project 2.8 Evaluation of Military Dosimeters U.S. Naval Material and Radiac Instruments Laboratory 123 Project 2.9 The Nuclear Radiation Dose Received AFSWC by Aircrews Firing the MB-1 Missile 128 Project 2.10 Initial Neutron and Gamma Air-Earth - Air Defense Command Interface Measurements (AFSWC); General Mills 128 Company

Index to Projects at PLUMBBOB (Continued)

DOD Program/Project Title Sponsor Page PROGRAM 3 Effects on Structures and Equipment 128 Project 3.1 Blast Loading and Response Under-**U.S.** Army Engineer ground Concrete Arch Protective Waterways Experiment Shelters Station and U.S. Naval Civil Engineering Laboratory; Ballistic Research Laboratories and U.S. Army Chemical Warfare Laboratories 128 Project 3.2 Evaluation of Buried Conduits as Defense Atomic Sup-Personnel Shelters port Agency; U.S. Bureau of Yards and Docks, Naval Civil Engineering Laboratory; Ballistic Research Laboratories; Army Engineer Waterways Experiment Station; Air Force Lookout Mountain Laboratory; Lovelace Foundation 128 Project 3.3 Evaluation of Earth-Covered Pre-U.S. Navy Bureau of fabricated Ammunition Storage Yards and Docks and Magazines as Personnel Shelters Naval Civil Engineering Laboratory 128 Project 3.4 Blast Effects on Existing UPSHOT-Armour Research KNOTHOLE and TEAPOT Structures Foundation, Structure Division of Headguarters Research Directorate; AFSWC, Kirtland AFB, NM 128 Project 3.5 Isolation of Structures from Stanford Research Ground Shock Institute 128 Project 3.o Fuil-scale Field Tests of Dome and AFSWC: American Arch Structures Machine and Foundry Company; Ballistic

Research Laboratories 128

.

Index to Projects at PLUMBBOB (Continued)

DOD Program/Project	Title	Sponsor	Page
Project 3.7	Instrumentation of Strictures for Airblast and Ground Shock Effects	Ballistic Research Laboratories	12 8
Project 3.8	Scil Survey and Backfill Control in Frenchman Flat	U.S. Army Engineer Waterways Experiment Station	128
PROGRAM 4	Biomedical Effects		128
Project 4.1	Effects of Nuclear Detonation on a Large Biological Specimen (Swine)	Walter Reed Army Institute of Research	129
Project 4.2	Evaluation of Eye Protection Af- forded by an Electromechanical Shutter	Aero Space Medical Research Laboratories; Tactical Air Command, USAF School of Avia- tion Medicine; U.S. Navy Radiological Defense Laboratory; Wright Patterson Aero Medical Laboratory, Nellis AFB Hospital	129
Project 4.3	Secondary Missiles Generated by Nuclear-Produced Blast Waves	Lovelace Foundation for Medical Education and Research; Civil Effects Test Group	130
PROGRAM 5	Effects on Aircraft Structures		131
Project 5.1	In-flight Structural Response of the HSS-1 Helicopter to a Nuclear Detonation	U.S. Navy Bureau of Aeronautics; Naval Air Special Weapons Facility	133
Project 5.2	Structural Response and Gas Dynamics of an Airship Exposed to a Nuclear Detonation	U.S. Navy Bureau of Aeronautics and Aero- nautical Structures Laboratory of Naval Air Material Center	133

Index to Projects at PLUMBBOB (Continued)

] ! ! !

DOD Program/Project	Title	Sponsor	Page
Project 5.3	In-flight Structural Response of the FJ-4 Aircraft to a Nuclear Detonation	U.S. Navy Bureau of Aeronautics and North American Aviation, Inc.; Naval Air Spe- cial Weapons Facility	158
Project 5.4	In-flight Structural Response of the A4D-1 Aircraft to a Nuclear Detonation	Douglas Aircraft Co.; AFSWC; and Naval Air Special Weapons Facility	158
Project 5.5	In-flight Structural Response of the F-89D Aircraft to a Nuclear Detonation	Wright Air Develop- ment Center; Northrop Aircraft, Inc.	136
PROGRAM 6	Electromagnetic Effects, Service Equipment, and Material		137
Project 6.1	Minefield Clearance by Nuclear Weapons	U.S. Army Engineer Research and Develop- ment Laboratory; 91st Engineer Battalion For Belvoir Picatinny Arsenal; Diamord Ordnance Fuze Labora- tory; U.S. Army Chem- ical Warfare Laborator ies; United Kingdom	-
Project 6.2	Measurement of the Magnetic Compo- nent of the Electromagnetic Field near a Nuclear Detonation	Diamond Ordnance Fuze Laboratories	138
Project 6.?a	Measurement of the Effects of Nuclear Radiation on Semiconductor Devices	Diamond Ordnance Fuze Laboratories	138
Project б.3	Attenuation of Electromagnetic Radiation Through an Ionized Medium	U 5. Naval Air Devel- o, ment Center; AFSWC	158
Project 6.4	Accuracy and Reliability of the Short-Baseline NAROL System	Air Force Cambridge Research Center	138

۰.

Index to Projects at PLUMBBOB (Continued)

DOD Program/Project	Title	Sponsor	Page
Project 6.5	Effects of Nuclear Detonation on Nike Hercules	White Sands Missile Range, Bell Telephone Laboratories	139
PROGRAM 8	Thermal Radiation Effects		141
Project 8.1	Thermal Protection of the Individ- ual Soldier	U.S. Army Quartermaste Research and Engineer Command; Atomic Energ Project at University of Rochester; Walter Reed Army Institute of Research	y
Project 8.2	Prediction of Thermal Protection of Uniforms, and Thermal Effects on Standard Materials	U.S. Naval Material Laboratory	141
Project 8.3a	Performance of a High-Speed Spectrographic System	Navy Radiological Defense Laboratory	142
Project 8.3b	Instrumentation for Measuring Effects Phenomena Inside the Fire- ball	Wright Air Develop- ment Center; Univer- sity of Dayton Re- search Institute; Allied Research Associates	142
PROGRAM 9	Support Photography		142
Project 9.1	Support Photography	Military Air Trans- port System, AFSWC; AFSWP Photographers (Joint Office of Test Information)	143

こうしょう 御御御 御御御御御子 しょうせい

とうないです。そうできょう

.

A ...

F

Index to Projects at PLUMBBOB (Continued)

AEC Program/Project	Title	Sponsor	Page
PROGRAM 10	Hydrodynamics		166
Project 10.1	Fireball Analysis	LASL	166
Project 10.2	Time of Arrival	LASL	166
PROGRAM 11	Radiochemistry		169
Project 11.1	Radiochemistry Analysis	LASL/AFSWC	169
Project 11.2	Radiochemistry Sampling	LASL/AFSWC	169
PROGRAM 12	Diagnostic Neutron Measurements		169
Project 12.1	Reaction Studies (PINEX)	LASL	169
Project 12.2	Diagnostic Neutron Measurements (ANNEX)	LASL	169
Project 12.3	Reaction Studies (PHONEX)	LASL	169
Project 12.4	(MONEX)	LASL	169
PROGRAM 13	Gamma Ray Measurements		169
Project 13.1	Alpha Yield Estimates and Reaction History	LASL/EG&G	169
Project 13.2	Telemetry	LASL/EG&G	169
Project 13.3	J-13 Explorations	LASL	169
PROGRAM 14	New Instrument Development	LASL	170

Index to Projects at PLUMBBOB (Continued)

AEC Program/Project	Title	Sponsor	Page
PROGRAM 15	Photophysics		170
Project 15.1	EG&G Photophysics	LASL/EG&G	170
Project 15.2	LASL Photophysics	LASL	170
PROGRAM 16	Bhangmeter Measurements		171
Project 16.1	Area I Measurements	LASL	171
Project 16.2	Temperature Measurements - Portable Recorder	LASL	171
Project 16.3	Area 4 Measurements	LASL	171
PROGRAM 17	Electromagnetic Measurements		171
Project 17.1	Electromagnetic Measurements	LASL	171
PROGRAM 18	Thermal Spectroscopy		171
Project 18.1	Thermal Radiation	LASL/NRL	171
Project 18.2	Thermal Padiation and Spectroscopy	LASL/NRL	171
Project 18.3	Thermal Radiation and Spectroscopy	LASL/NRL	171
Project 18.4	Thermal Radiation and Spectroscopy	LASL	171

PROGRAM 19

ġ,

Vulnerability Studies

Ś

:-}

Index to Projects at PLUMBBOB (Continued)

AEC Program/Project	Title	Sponsor	Page
PROGRAM 21	Radiochemistry		172
Project 21.1	Radiochemistry Analysis	UCRL	172
Project 21.2	Radiochemistry Sampling	UCRL/AFSWC	172
Project 21.3	Rocket Sampling	UCRL	172
PROGRAM 22	Reaction History, Electronic		172
Project 22.1	Nuclear Radiation Measurements	UCRL	172
Project 22.2	Remote Technique Development	UCRL	172
Project 22.3	Telemetry	UCRL	172
Project 22.4	Development Experiments	UCRL	172
PROGRAM 23	Reaction History, Photographic		172
Project 23.1	Flow and Capacity	UCRL	172
Project 23.3	Ball of Fire and Bhangmeter	UCRL/EG&G	172
Project 23.4	Cloud Photography	UCRL/EG&G	172
PROGRAM 25	Underground Yield	UCRL/ARF	174
PROGRAM 26	Underground Effects	UCRL/ARF/E	G LG 174

÷

÷

٩,

ş

Index to Projects at PLUMBBOB (Continued)

CETG Program/Project	Title	Sponsor	Page
PROGRAM 30	Shelters for Civil Population		208
30.1	Pilot Test Reinforced-Concrete Dome Mass Shelter	CETG/FCDA	208
30.2	Response of Dual-Purpose Reinforced- Concrete Mass Shelter	CETG/FCDA	208
30.3	Resistance of Family Shelters to Nuclear Effects	CETG/FCDA	208
30.4	Response of Protective Vaults to Blast Loadings	CETG/FCDA	208
30.5	Shelter and Structure Blast Instrumentation	CETG/FCDA	208
30.6	Structural TestFrench Shelters	CETG/FCDA	208
30.7	Structural TestGerman Shelters	CETG/FCDA	208
PROGRAM 31	Structures, Equipment, Devices, and Components		209
31.1	Thermal-Activated Air-Zero Locators	CETG/FCDA	209
31.2	Effects on Reinforced-Masonry Construction	CETG/FCDA	209
31.3	Nuclear Effects on Civil Air Transport	CETG/FCDA	20 9
31.4	Behavior of Doors Under Blast Loading	CETG/FCDA	209
31.5	Test and Evaluation of Pressure Sensitive Valves and Ventilation Equipment	CETG/FCDA	209
PRÖGRAM 32	Radiological Countermeasures		210
32.1	Attenuation Factors-Shielding and Decontamination	CETG/FCDA	210

2

.

Ę

Index to Projects at PLUMBBOB (Continued)

CETG Program/Project	Title	Sponsor	Page
32.2	Field Use and Development of Aerial Radiological Monitoring System	CETG/FCDA	210
32.3	System Operation Exercise and Evaluation	CETG/NRDL	211
32.4	Fallout Distribution and Radiation Contours	CETG/NRDL	21.
PROGRAM 33	Biological Assessment of Blast Effects		212
33.1	Primary and Tertiary Blast Effects	CETG/Love- lace Founda- tion	212
33.2	Missiles Secondary to Nuclear Blast	CETG/Love- lace Founda- tion	21 2
33.3	Displacement Potential of Blast	CETG/Love- lace Founda- tion	212
33.4	Missile Studies of Biological Target	CETG/Love- lace Founda- tion	212
PROGRAM 34	Physical Response to Blast Loading		209
34.1	Effects of a Non-Ideal Shock Wave on Blast Loading	CETG/Sandia	209
34.2	Comparison Tests of Reinforcing Steels	CETG/Sandia	209
34.3	Comparative Responses of Static and Dynamic Loadings	CETG/Sandia	209
34.4	Blast Effects on AEC Absolute Filters	CETG/Sandia	209

Ŷ

÷

ł

Index to Projects at PLUMBBOB (Continued)

CETG Program/Project	Title	Sponsor	Page
PROGRAM 35	Radiological Defense Technologies		212
35.1	Shielding from Fallout Gamma Radiation	CETG/FCDA	212
35.2	Decontamination Procedures in Residential Areas	CETG/FCDA	212
35.3	Radiological Defense Monitoring Techniques	CETG/FCDA	212
35.4	Evaluation of Civil Defense Radiological Instructions	CETG/FCDA	212
PROGRAM 36	Radiological Defense Operations		212
36.1	Field Radiological Defense Technical Operations	CETG/FCDA	212
36.2	Radiological Defense Monitoring and Data Evaluation	CETG/FCDA	212
36.3	Radiological Defense Operations Photography	CETG/FCDA	212
36.4	Aerial Monitoring Operations Development	CETG/FCDA	212
36.5	Padiological Defense Training Operation	CETG/FCDA	212
PROGRAM 37	Fadio-Ecological Aspects of Nuclear Fallout		212
۰. ۱	Biological Accumulation of Eission Products Fallout	100 A	213
; ` .	Piophysical Aspects of Fallout Phenomenology	PCLA/AFSWC Chemical Anal ysis Group at the Atomic Energy Projec PCLA Ain West en Service	•

2

Index to Projects at PLUMBBOB (Continued)

CETG Program/Project	Title	Sponsor	<u>Page</u>
37.2a	Identification and Documentation - Physical Aspects of Fallout	UCLA/AFSWC	212
37.3	Biological Accumulation of Fission Products in Agricultural Environ- ments	UCLA	213
37.4	Measurement of Fast Neutron Doses by Germanium Dosimeters	University of CA Atomic Energy Project	214
37.5	Measurement of Ionizing Radiation by Chemical Methods	UCLA	214
37.6	Application of Radio-Ecological Techniques	UCLA/AFSWC	213
PROGRAM 38	Effects of Radioactive Fallout on Foodstuffs		214
38.1 (I)	Effect of Fallout Contamination on Processed Foods, Containers, and Packaging	CETG(FDA); FCDA; HEW	214
38.1 (II)	Blast Effects on Glass Vacuum Containers	CETG(FDA); FCDA; HEW	214
PROGRAM 39	Instrumentation and Dosimetry		214
39.1	Gamma and Neutron Radiation Measurements	Air Force/School of Aero Space Medicine, Brooks AFB, TX	215
39.la	Gamma Dosimetry by Film Badge Techniques,	EG&G	215
39.lb	Neutron Dosimetry by the Threshold- Detector Technique		215
39.2	Measurement of Static and Dynamic Pressures in Support of Other CETG Projects		215

「「「「「「「」」」

A CONTRACTOR OF STREET, ST.

.

•:

A.4 .

7....

2

:

いたと思いまた。

こち ちゅう しゅうち

1

. month of a state

and the second se

.

Index to Projects at PLUMBBOB (Continued)

LEIG Program/Project	<u>Intle</u>	Sponsor	Page
39.3	Thermal Radiation Measurements in Underground Shelters		215
39.4	Cancelled		216
39.5	Radiation Dosimetry for Human Exposures	Oak Ridge Laboratory; USAF School of Aero Space Medicine; EG&G General Electric	216
39.6	Correlation of Neutron and Gamma Measurements with Biological Response	USAF/School of Aero Space Medicine, Brooks AFB, TX	216
39.6a	Exposure of Large Animal (Burro) to Nuclear Radiation for Use in Extrapolating the Response of Humans to Whole Body Radiation	AEC, Agricu ^v tural Research Labs	216
39.7	Long-term Study of the Delayed Effects of Acutely Delivered Nuclear Radiation on Small Animals		217
39.7a	Neutron Effects on Animals		217
39.7 b	(Tentative)		217
39.8	Depth-Dose Studies with Initial Gamma Radiation	Naval Medical Research Institute	י 217
39.9	Remote Radiological Monitoring	USAF School of Avi- ation Medicine	217
AEC Program/Project	<u>Title</u>	Sponsor	
PROGRAM 41	Fireball Studies		174
Project 41.1	Fireball Studies	Sandia Corporation	174
Project 41.2	Weapon Vulnerability	Sandia Corporation	174
Project 41.3	Neutrons vs. Altitude	Sandia Corporation	176

Index to Projects at PLUMBBOB (Continued)

1

Ŧ

DOD Program/Project	Title	Sponsor	Page
Program 50	U.S. Army		81
Project 50.1	Infantry Troop Tests (Task Force WARRIOR)	U.S. Army (Continental Army Command)	100
Project 50.2	Troop Observers	U.S. Army (Continental Army Command)	96
Project 50.3	Evaluation of Medium Range Detona- tion-Detection and Cloud Trecking System	U.S. Army Signal Re- search and Development Laboratories; 865th Aircraft Control and Warning Squadron	84
Project 50.4	Evaluation of Water Decontamination Methods	U.S. Army Engineer Re- search and Develop- ment Laloratories	86
Project 50.5	Evaluation of Shielding for Engineer Heavy Equipment	U.S. Army Engineer Re- search and Development Laboratories	
Project 50.6	Protection Afforded by Field Fortifications	U.S. Army Engineer Re- search and Development Laboratories	
Project 50.7	Test of Ordnance Material	Aberdeen Proving Ground and Ballistics Research Laboratories	87
Project 50.8	Detection of Atomic Burst	U.S. Army Artillery & Guided Missile School; Chemical Corps; Air Defense Board; Artil- lery Board and Air Weather Service	92
Program 51	U.S. Navy	:	101
Project 51.1	Radiological Safety Monitor Training	USN Bureau of Yards and Docks	101
Project 51.2	Navy Aircrew Indoctrination	COMAIR Plant. Virginia Squadron 1	182

٩.

١,

Index to Projects at PLUMBBOB (Continued)

DOD Program/Project	Title	Sponsor	Page
Project 51.3	Navy Heavy Attack Indoctrin- ation	COMAIRPAC	182
Program 52	U.S. Marine Corps		99
Project 52.1	Marine Brigade Exercise	U.S. Marine Corps, 4th Marine Corps Pro- visional Atomic Exer- cise Brigade	99
Project 52.2	Marine Corps Observers	U.S. Marine Corps	96
Project 52.3	Marine Fly-by Indoctrination A4D/F4D	FMF PAC Aircraft	184
Program 53	U.S. Air Force		18 3
Project 53.1	Aerial Sampling Mission	U.S. Air Force	149
Project 53.2	Ground Motion Studies	U.S. Air Force	184
Project 53.3	Aircrew Observers	U.S. Air Force, Air Defense Command	96
Project 53.4	Radiological Defense Training	Radiological Defense School, Lowry Air Force Base, Denver, CO Air Training Command	101
Project 53.5	Aircrew Indoctrination (Early Cloud Penetration)	Air Defense Command	184
Project 53.6	Aircrew Training	Strategic Air Command	182
Project 53.7	Indirect Bomb Damage Assessment - IBDA	Wright Air Develop- ment Command	185

Index to Projects at PLUMBBOB (Continued)

DOD Program/Project Title Sponsor Page Strategic Air Com-Project 53.8 Indirect Bomb Damage Assessment -185 IBDA mand Project 53.9 Photographic Reconnaissance Tactical Air Command, Air National Guard Tactical Re-Training connaissance Unit 185 Project 53.10 **Passive** Defense U.S. Air Force Office of Scientific Research (USAF Air Research and Development Command) 186

AEC Program/Project	Title	Sponsor	Page
PROGRAM 64	Sandia Balloon Support and Special Studies		197
Project 64.1	Balloon Suspension Systems	Sandia	197
Project 64.2	High Time Resolution Telemetry	Sandia	197
Project 64.3	Neutron Sources	Sandia	197
Project 64.4	Device Support Structures	Sandia	19 8
PROGRAM 71	Particulate Physics	Project 57	177
PROGRAM 72	Plutonium Inhilation	Project 57	177
Program 73	Plutonium Inhalation	Project 57	178
Program 74	Plutonium Decontamination	Project 57	178

DISTRIBUTION LIST

DEPARTMENT OF DEFENSE Armed Forces Staff College ATTN· Library Assistant Secretary of Defense, Public Affairs ATTN: PAO Defense Nuclear Agency ATTN: PAD ATTN: GC ATTN: BA ATTN: TISI 5 cy ATTN: NTPR 25 cy ATTN: TITL Defense Technical Information Center 12 cy ATIN: DD Field Command Defense Nuclear Agency ATTN: FCLS ATTN: FCTMO Interservice Nuclear Weapons School ATTN: TTV National Defense University ATTN: ICAF Tech Library DEPARTMENT OF THE ARMY Army Library ATTN: Military Doc Sec Army Nuclear Test Personnel Review ATTN: DAAG-AMR-R TAGO U.S. Army Center of Military History ATTN: DAMH U.S. Army Chemical School ATTN: ATZN-CM-CS ATTN: ATZN-CM-AL U.S. Army Comd & General Staff College ATTN: Library U.S. Army Nuclear & Chemical Agency ATTN: Library U.S. Army War College ATTN: Library DEPARTMENT OF THE NAVY Aviation History Unit Department of the Navy ATTN: Library Bureau of Medicine and Surgery

1

Department of the Navy ATTN: Asst for Med Surgery

Engineering Duty Officer School Department of the Navy ATIN: Library

DEPARTMENT OF THE NAVY (Continued)

Jammes Carson Breckinridge Library Department of the Navy ATTN: Library Div

Marine Corps Nuclear Test Personnel Review ATIN: Code MSR8-60

A 50 10

priktion.

Merchant Marine Academy ATTN: Director of Libraries

Naval Aviation School Command ATTN: Library

Naval Hospital Corps School ATTN: Library

Naval Ocean Systems Center ATTN: Library

Naval Oceanographic Office ATTN: Code 025, Historian

Naval Postgraduate School ATTN: Code 1424, Library

Naval Research Laboratory ATTN: Library

Naval School Naval Construction Battalion Center ATTN: Commanding Officer

Naval School of Health Sciences ATTN: Library

Naval Sea Systems Command ATTN: Nuclear Technology Div

Naval Surface Weapons Center ATTN· Library

Naval War College ATTN: Professor 8 Libraries

Naval Weapons Center ATTN: Code 233

Naval Weapons Evaluation Facility ATTN: Library

Navy Dept Library ATTN: Librm

Navy Nuclear Power School ATTN: Library

Navy Nuclear Test Personnel Review 2 cy ATTN: W. Loeffler

U.S. Naval Academy Nimitz Library ATTN: Documents & Reports Dept CENTRENT OF THE NAME (Continued)

frace of the Judge Advisen Repartment of the Navy 2018- code 73

. . .

 Sector corrected & Staff college ATTV - Library

 Merchant Munimer Academy 27739 (Ebrn)

Counteral Air Starton Cobrany Securized: of the Navy ATTV: Library

EPAKIMENT OF THE ADE FORCE

Academ, Nobrany, 20110 N. C. Asic Forsis Academy 400% Contrary

Artistako (etense Command Artist Historian

Air Form Formulications Service Attic mistorian

44 Force cogistions immand 477N. Historian

Air Earce Nuclear Test Personnel Review ATTN: HQ H≥AF/SGES

Tan Tenne School of Aerospace Medicine ATLN: Strughold Library

Air Fonce Systems Command MITH: Historian

Air Force Technical Applications Lenter ATTN: Historian

Air Force Weapons Laboratory Air Force Systems Command AITN: Tech Libnary

Air National Guard ATTN: Historian

Air Training Command ATTS Historian

Air University Cibrary Legarithms of the Air Force ATTN: ALL-LSE

Militar, Air Lift Command 1734 Historian

Commander-in-Chief Pacific Air Forces ATTN, Historian

Unisteend Air Command Department of the Air Force Attin: NPL-STINEC Clorary ATTN: Historian CEPARTMENT OF THE AIR FURCE (Continued) "actural for formand Lepartment of the Air Force ATM: Hostorian 1 1 Ave force Gloupational & Environalth Lab ATTH: NTPP LE TAPTMENT OF ENERGY Department of Energy ATTN: OMA uspartment of Energy Nevada Operations Office ATTN: Health Physics Div 2 cy ATTN: P. Nutley Gepartment of Energy Human Health & Assessments Division ATTN: EV-31 OTHER GOVERNMENT AGENCIES Centers for Disease Control U.S. Public Health Service ATTN: G. Caldwell Central Intelligence Agency ATTN: Office of Medical Services Department of Health & Human Svcs ATTN: Office of General Coursel Exec Ofc of The President Management & Budget Off Lib ATTN: Librn Library of Congress ATTN: Library Service Division ATTN: Science & Technology Div ATTN: Serial & Govt Publication National Atomic Museum ATTN: Historian Department of Commerce National Bureau of Standards ATTN: Libro National Technical Information Service 12 cy ATTN: Customer Services Occupational Safety & Health Admin ATTN: C. Wright Office of Health & Disability (ASPED) ATTN: R. Copeland Ofc of Workers Compensation Program Department of Labor ATTN: R. Larson 5.5. Coast Guard Academy Library ATTN: Librn

U.S. House of Representatives AUTN: Committee on Armed Syns.

ITHER GOVERNMENT AGENCIES (Continued) vibl House of Representatives Jommittee on Interstate & Foreign Commerce AITV: Subconmittee on Health & Envir Military Academy ATTN: Director of Libraries 2.5. Senate Committee on Armed Services ATTN: Committee on Veterans Affairs 2.5. Senate ATTN: Committee on Veterans Affairs Veterans Administration-RG Providence, R1 ATT: Director eterans Administration-PO Wontgomery, AL ATTA: Director Veterans Administration 20 Luneau A. ATTN: Director leterans Administration-R0 Anchorage, Ar ATTN: Director reterans Administration=R0
Phoenix, A2
ATTN: Director Relevans Administration-R0 Little Rock, AR ATTN: Director reterans Administration-PO Los Angeles, 14 ATTV: Director eterans Administration-RO San Francisco, GA ATTV: Director Veterans Administration-20 Denver, CO ATTN: Director .eterans Administration-R0 Hartford, C^{*} ATTN: Director Veterans Administration-RG Wilmington, DE ATTN: Director Veterans Administration-CO Washington, D. C. ATTM: Dept Veterans Senefit, Central Ofc. ATTM: Director ATTM: Board of Veteran Appeal Veterans Administration-R0 St. Petersburg, FL ATTN: Director

OTHER GOVER'MENT AGENCIES (Coutinued)

Veterans Administration-RD Atlanta, GA ATTN: Director

Yeterans Administration-90 Honolulu, H1 ATTN: Director

Veterans Administration-R0 Chicago, LL ATIN: Director

Veterans Administration-RO Seattle, WA ATTN: Director

Veterans Administration-RO [ndianapolis, 1% ATTN: Director

Veterans Administration-RO Des Moines, IA ATTN: Director

Veterans Administration-RO Wichita, KS ATTN: Director

Veterans Administration-RO Louisville, KY ATTN: Director

Veterars Administration-RD New Orleans, LA ATTN: Director

Veterans Administration-RO Togus, ME ATTN: Director

Veterans Administration-RO Baltimore, MD ATTN: Director

Veterans Administration-RO Boston, MA ATTN: Director

Veterans Administration-RO St. Paul. MN ATTY: Director

Veterans Administration-RO Jackson, MS ATTN: Director

Veterans Administration-R0 Huntington, WV ATTM: Director

Veterans Administration-RO St. Louis, MO ATTN: Director

Veterans Administration-RO Ft. Harrison, MT ATTN: Director

·····

· · · · · ·

OTHER GOVERNMENT AGENCIES (Continued)

Veterans Administration-RO Lincoln, NE ATTN: Director

Yeterans Administration-RD Reno, NV ATTN: Director

Veterans Administration-RO Manchester, NH ATTN: Director

Veterans Administration-RO Newark, NJ ATTN: Director

Veterans Administration-RO Milwaukee, WI ATTN: Director

Veterans Administration-RO Albuquerque, NM ATTN: Director

Veterans Administration-RO Buffalo, NY ATTN: Director

Veterans Administration-RO New York, NY AITN: Director

Veterans Administration-RO Winston-Salem, NC ATTN: Director

Veterans Administration-RO Fargo, ND ATTN: Director

Yeterans Administration-RO Cleveland, OH AlTh: Director

Veterans Administration-RO Muskogee, OK ATTN: Director

Veterans Administration-RO Portland, OR ATTN: Director

Veterans Administration-RG Pittsburgh, PA ATIN: Director

Veterans Administration-RO Philadelphia, PA ATTN: Director

Veterans Administration-RO San Francisco, CA ATTN: Director

Veterans Administration-R0 San Juan, Puerto Rico ATIN: Director

OTHER GOVERNMENT AGENCIES (Continued)

Yeterans Administration-RO Columbia, SC ATTN: Director

Veterans Administration-RO Sioux Falls, SD ATTN: Director

Veterans Administration-RO Houston, 1% ATTN: Director

Veterans Administration-R0 Waco, TX ATTN: Director

Veterans Administration-RO Salt Lake City, UT ATTN: Director

Veterans Administraiton-RO White River Junction, VT ATTN: Director

Veterans Administration-RO Roanoke, VA ATTN: Director

Veterans Administration-RO Cheyenne, WY ATTh: Director

Veterans Administration-RO San Diego, CA ATTN: Director

Veterans Administration-RO Boise, ID ATIN: Director

Veterans Administration-RO Detroit, MI ATTN: Director

Veterans Administration-RO Nashville, TN ATTN: Director

The White House ATTN: Domestic Folicy Staff

LEPARTMENT OF ENERGY CONTRACTORS

Lawrence Livermore National Lab ATTN: Tech Info Dept Library

Los Alamos National Scientific Lab ATTN: Library ATTN: ADPA MMS 195

Sandia National Lab ATTN: W. Hereford ATTN: Central Library

Reymolds Electrical & Engr Co., Inc ATTN: CIC ATTN: W. Brady OTHER

Adams State College ATTN: Librn

Akesa Public Library ATTN: Libra

Alabama State Dept of Archives & History ATTN: Military Records Div

Enversity of Mabama ATTN: Reference Dept, Dralier 3 ATTN: Director of Libraries (Reg)

University of Alaska Library at Anchorage ATTN: Librn

dniversity of Alaska ATTN. Director of Libraries

Albany Public Library ATTN: Librn

Alexander City State Jr College ATTN: Librn

Allegheny College ATTh: Librn

Allen County Public Library ATTN: Librn

Altoona Area Public Library ATTN: Librm

American Statistics Index Congressional Info Service, Inc ATTN: Cathy Jarvey

Anaheim Public Library ATTN: Libra

5

College of Wooster ATTN: Gov Docs

Angelo State University Library ATTN: Librn

Angelo lacoboni Public Library ATTN: Librn

Anoka County Library ATTN: Librn

Appalachian State University ATTN: Library Docs

Arizona State University Library ATTN: Librn

University of Arizona ATTN: Dir of Libraries (Reg)

Arkansas College Library ATTN: Library

Brooklyn College ATTN: Doc Div OTHER (Continued) Arkansas Library Comm ATTN: Library Arkansas State University ATTN: Library University of Arkansas ATTN: Gev Docs Div Austin Cullege ATTN: Librn Atlanta Public Library ATTN: Ivan Allen Dept Atlanta University ATTH: Librn Auburn University Library at Mongomery (Reg) ATTN: Libra C. W. Post Ctr Long Island University ATTN: Libra Bangor Public Library ATTN: Librn Bates College Library ATTN: Libm Baylor University Library ATTN: Docs Dept Beloit College Libraries ATTN: Serials Docs Dept Bemidji State College ATTN: Library State University College, B. F. Feinberg Lib ATTN: Gov Docs Akron University ATTN: Gov Docs Boston Public Library (Reg) ATTN: Docs Dept Bowdoin College ATTN: Librn Bowling Green State University ATTN: Lib Gov Docs Services Bradley University ATTN: Librn Brandeis University Libiary ATTN: Docs Section Brigham Young University ATTN: Librn Brigham Young University ATTN: Docs Collection Srookhaven National Laboratory

ATTN: Tech Library

ħ.

2

÷

10.3

Same and

A SALE

ir T

Broward County Library Sys ATTN: Librn

Brown University ATTN: Librn

Bucknell University ATTN: Reference Dept

Buffalo & Erie Co Public Library ATTN: Librn

State University Library of California at Fresno ATTN: Library

University Library of California at Los Angeles ATTN: Pub Affairs Serv U.S. Docs

University of California at San Diego ATTN: Docs Dept

State College Library of California at Stanislaus ATTN: Library

California State Polytechnic University Library ATTN: Librn

California State University at Northridge ATTN: Gov Doc

California State Library (Reg) ATTN: Librn

California State University at Long Beach Library ATTN: Librn

California State University ATTN: Librn

1

California State University ATTN: Librn

California University Library ATTN: Gov Pub Dept

California University Library ATTN: Librn

California University Library ATTN: Gov Docs Dept

California University Library ATTN: Docs Sec

University of California ATTN: Gov Docs Dept

Calvin College Library ATTN: Librn

Kearney State College ATTN: Gov Docs Dept

Cambria County Library Sys ATTN: Librn

Carleton College Library ATTN: Librn OTHER (Continued)

Carnegie Library of Pittsburgh ATTN: Librn

Carnegie Mellon University ATTN: Dir of Libraries

Carson Regional Library ATTN: Gov Pubs Unit

Case Western Reserve University ATTN: Librn

Casper College ATTN: Librn

University of Central Florida ATTN: Library Docs Dept

Central Michigan University ATTN: Library Docs Sec

Central Montana State College ATTN: Gov Docs

Central State University ATTN: Lib Docs Dept

Central Washington University ATTN: Lib Docs Sec

Central Wyoming College Library ATTN: Librn

Charleston County Library ATTN: Librn

Charlotte & Mechlenburg County Public Library ATTN: E. Correll

Chattanooga Hamilton County, Bicentennial Library ATTN: Librn

Chesapeake Public Library System ATTN: Librn

Chicago Public Library ATTN: Gov Pubs Dept

State University of Chicago ATTN: Librn

Chicago University Library ATTN: Dir of Libraries ATTN: Docs Processing

Cincinnati University Library ATTN: Librn

Citadel, Daniel Library ATTN: Librn

Claremont Colleges Libraries ATTN: Doc Collection

Clemson University ATTN: Dir of Libraries

other (Continued)

Cleveland Public Library ATTN: Docs Collection

Cleveland State University Library ATTN: Librn

Com Library ATTN: Docs Div

Colgate University Library ATTN: Ref Lib

Colorado State University Libraries ATTN: Librn

University of Colorado Libraries ATTN: Dir of Libraries

Columbia University Library ATTN: Docs Svc Ctr

Columbus & Franklin Cty Public Library ATTN: Gen Rec Div

Compton Library ATTN: Librn

Connecticut State Library (Reg) ATTN: Librn

University of Connecticut ATTN: Gov't of Connecticut

University of Connecticut ATTN: Dir of Libraries

Cornell University Library ATTN: Librn

Corpus Christi State University Library ATTN: Librn

Culver City Library ATTN: Librn

:

Curry College Library ATTN: Librn

University of North Carolina at Asheville ATTN: Librn

Dallas County Public Library ATTN: Librn

Dallas Public Library ATTN: Librn

Dalton Junior College Library ATTN: Librn

Dartmouth College ATTN: Librn

Davenport Public Library ATTN: Librn

Davidson College ATTN: Librn

OTHER (Continued)

Dayton & Montgomery City Public Library ATTN: Librn

University of Dayton ATTN: Librn

Decatur Public Library ATTN: Librn

Dekalb Community College SO CPUS ATTN: Librn

Delaware Pauw University ATTN: Librn

University of Delaware ATTN: Librn

Delta College Library ATTN: Librn

Delta State University ATTN: Librn

Denison University Library ATTN: Librn

Denver Public Library (Reg) ATTN: Docs Div

Dept of Library & Archives (Reg) ATTN: Librn

Detroit Public Library ATTN: Librn

Dickinson College Library ATTN: Librn

Dickinson State College ATTN: Librn

Alabama Agricultural Mechanical University & Coll ATTN: Librn

Drake University ATTN: Cowles Library

Drew University ATTN: Librn

Duke University ATTN: Pub Docs Dept

Duluth Public Library ATTN: Docs Sec

East Carolina University ATTN: Lib Docs Dept

East Central University ATTN: Librn

East Islip Public Library ATTN: Librn

East Orange Public Library ATTN: U.S. Gov't Depository

East Tennessee State University Sherrod Library ATTN: Docs Dept

East Texas State University ATTN: Library

Monmouth County Library Eastern Branch ATTN: Librn

Eastern Illinois University ATIN: Librn

Eastern Kentucky University ATTN: Librn

Eastern Michigan University Library ATTN: Library

Eastern Montana College Library ATTN: Docs Dept

Eastern New Mexico University ATTN: Librn

Eastern Oregon College Library ATTN: Librm

Eastern Washington University ATTN: Librn

Ei Paso Public Library ATTN: Docs & Genealogy Dept

Elko County Library ATTN: Librn

Elmire College ATIN: Librn

Elon College Library ATTN: Librn

Enoch Pratt Free Library ATTN: Docs Ofc

Enory University ATTN: Librn

Evansville & Vanderburgh Cty Public Library ATTN: Librm

Everett Public Library ATTN: Librm

Fairleigh Dickinson University ATTN: Depository Dept

Florida A & M University ATIN: Librn

Florida Atlantic University Library ATTN: Div of Pub Docs OTHER (Continued) Florida Institute of Technology ATTN: Library Florida International University Library ATTN: Docs Sec Florida State Library ATTN: Docs Sec Florida State University ATTN: Libro University of Florida ATIN: Dir of Library (Reg) ATIN: Docs Dept Fond Du Lac Public Library ATTN: Librn Ft Hays State University Ft Hays Kansas State College ATTN: Librn Ft Worth Public Library ATTN: Librn Free Public Library of Elizabeth ATTN: Libm Free Public Library ATTN: Librn Freeport Public Library ATTN: Librn Fresno Cty Free Library ATTN: Librn Gadsden Public Library ATTN: Librn Gardena Public Library ATTN: Libra Gardner Webb College ATTN: Docs Library Gary Public Library ATTN: Librn Geauga Cty Public Library ATTN: Librn Georgetown University Library ATTN: Gov Docs Room Georgia Institute of Technology ATTN: Librn Georgia Southern College ATTN: Librn Georgia Southwestern College ATTN: Dir of Libraries

Georgia State University Library ATTN: Librn

. . . .

.

University of Georgia ATTN: Dir of Libraries (Reg)

Glassboro State College ATTN: Librn

Gleeson Library ATTN: Librn

Graceland College ATTN: Librn

Grand Forks Public City-County Library ATTN: Librn

Grand Rapids Public Library ATTN: Dir of Lib

Greenville County Library ATTN: Librm

Grinnell College Library ATTN: Librn

Guam RFK Memorial University Library ATIN: Fed Depository Coll

University of Guam ATTN: Librn

Gustavus Adolphus College ATIN: Librn

South Dakota University ATTN: Librn

1

Hardin-Simmons University Library ATTN: Librn

Hartford Public Library ATTN: Librn

Harvard College Library ATTN: Dir of Lib

Harvard College Library ATTN: Serials Rec Div

Univers ty of Hawaii Library ATTN: Gov Docs Coll

Hawaii State Library ATTN: Fed Docs Unit

University of Hawaii at Monoa ATTN: Dif of Libraries (Reg)

University of Hawaii Hilo Campus Library ATTN: Librn

Haydon Burns Library ATTN: Librn

Hennepin County Library ATTN: Gov Docs

Henry Ford Community Lollege Library ATTN: Librn

OTHER (Continued) Herbert H. Lehman College ATTN: Lib Docs Div Hofstra University Library ATTN: Docs Dept Hollins College ATTN: Librn Hopkinsville Community College ATTN: Librn Wagner College ATTN: Librn University of Houston Library ATTN: Docs Div Houston Public Library ATTN: Librn **Tulane University** ATTN: Docs Dept Hoyt Public Library ATTN: Librn Humboldt State College Library ATTN: Docs Dept Huntington Park Library ATTN: Librn Hutchinson Public Library ATTN: Librn Idaho Public Library & Information Center ATTN: Librn Idaho State Library ATTN: Librn Idaho State University Library ATIN: Docs Dept University of Idaho ATTN: Dir of Libraries (Reg) ATTN: Docs Sec University of Illinois Library ATTN: Docs Sec Illinois State Library (Reg) ATIN: Gov Docs Br 1) Linois University at Urbana-Champaign ATTN: P. Watson Docs Lib Illinois Valley Community College ATTN: Library Illinois State University ATTN: Librn Indiana State Library (Reg) ATTN: Serial Sec

Indiana State University ATTN: Docs Library

(HHER (Continued)

ъ.,

Indiana University Library ATTN: Docs Dept

Indianapolis Marion County Public Library ATTN: Social Science Div

Iowa State University Library ATTN: Gov Docs Dept

Iowa University Library AITN: Gov Docs Dept

Butler University ATTN: Librn

Isaac Delchdo Cellege ATTN: Librn

James Madison University ATTN: Libra

Jefferson County Public Library Lakewood Regional Library ATTN: Librn

Jersey City State College ATIN: F. A. Inwin Library Periodicals Doc Sec

John Hopkins University ATTN: Docs Library

La Roche College ATTN: Librn

Pohnson Free Public Library ATIN: Librn

Kalamazoo Public Library ATIN: Librn

Kansas City Public Library ATTN: Docs Div

Kansas State Library ATTN: Librn

Yansas State University Library ATTN: Docs bept

University of Kansas ATTN: Dir of Library (Reg)

University of Texas ATTN: Lyndon B. Johnson School of Public Affairs Library

Maine Maritime Academy ATTN: Librn

University of Maine ATIN: Librn DIHER (Continued) Kent State University Library ATTN: Docs Div Kentucky Dept of Library & Archives ATTN: Docs Sec University of Kentucky ATTN: Gov Pub Dept ATTN: Dir of Lib (Reg) Kenyon College Library ATTN: Librn Lake Forest College ATTN: Librn Lake Sumter Community College Library ATTN. Librn Lakeland Public Library ATTN: Librn Lancaster Regional Library ATTN: Librn Lawrence University ATTN: Docs Dept Brigham Young University ATTN: Docs & Map Sec Lewis University Library ATTN: Librn Library and Statutory Dist & Svc 2 cy ATTN: Librn Earlham College ATTN: Librn Little Rock Public Library ATTN: Librn Long Beach Public Library ATTN: Librn Los Angeles Public Library ATTN: Serials Div U.S. Docs Louisiana State University ATTN: Gov Doc Dept ATTN: Dir of Libraries (Reg) Louisville Free Public Library ATTN: Librn

Louisville University Library ATTN: Librn

Manchester City Library ATTN: Librn

Mankato State College ATTN: Gov Pubs

University of Maine at Farmington ATTN: Dir of Librarles

Marathon County Public Library ATIN: Librn

Principia College ATTN: Librn

University of Maryland ATTN: McKeldin Library Docs Div

University of Maryland AITN: Librn

University of Massachusetts ATTN: Sov Docs Coll

Maui Public Library Kahulof Branch ATTN: Librn

McNeese State University ATTN: Librn

Memphis & Shelby County Public Library & Information Center ATTN: Librn

Memphis & Shelby County Public Library & Information Center ATTN: Librn

Memphis State University ATTN: Librn

Mercer University ATTN: Librn

1

Mesa County Public Library ATTN: Librn

Miami Dade Community College ATTN: Librn

University of Miami Library ATTN. Gov Pubs

Miami Public Library AttN: Docs Div

Miami University Library AlTN: Docs Dept

University of Santa Clara ATTN: Docs Div

Michigan State Library ATM: Librn

Michigan State University Library ATTN: Librn

OTHER (Continued) Michigan Tech University ATIN: Lib Docs Dept University of Michigan ATTN: Acq Sec Docs Unit Middlebury College Library ATTN: Librn Millersville State College ATTN: Librn State University of New York ATTN: Docs Librn Milwaukee Public Library ATTN: Librn Minneapolis Public Library ATTN: Librn University of Minnesota ATTN: Dir of Libraries (Reg) Minot State College ATTN: Librn Mississippi State University ATTN: Librn University of Mississippi ATTN: Dir of Libraries Missouri University at kansas City General ATTN: Librn University of Missouri Library ATTN: Gov Docs M.I.T. Libraries ATTN: Librn Mobile Public Library ATTN Gov Info Div Midwestern Giversity ATTN: Librn Montana State Library ATTN: Libra Montana State University Library ATTN: Librn University of Montana ATTN: Dir of Libraries (Reg) Montebello Library ATTG: Librn Morhead State College ATTN: Library Mt Prospect Public Library ATTN: Gov't Info Str Murray State University Library ATTN: Lib

.

Nassau Library System ATTN: Librn

Natrona County Public Library ATTN: Librn

Nebraska Library Community Nebraska Public Clearinghouse ATTN: Librn

University of Nebraska at Omaha ATTN: Univ Lib Docs

Nebraska Western College Library ATTN: Librn

University of Nebraska ATTN: Dir of Libraries (Req)

University of Nebraska Library ATTN: Acquisitions Dept

University of Nevada Library ATTN: Gov Pubs Dept

University of Nevada at Las Vegas ATTN: Dir of Libraries

New Hampshire University Library ATTN: Librn

New Hanover County Public Library ATTN: Librn

New Mexico State Library ATTN: Librn

New Mexico State University ATTN: Lib Docs Div

University of New Mexico ATTN: Dir of Libraries (Reg)

University of New Orleans Library ATTN: Gov Docs Div

New Orleans Public Library ATTN: Libra

New York Public Library ATTN: Librm

New York State Library ATTN: Docs Control Cultural Ed Ctr

State University of New York at Stony Brook ATTN: Main Lib Docs Sec

State University of New York Col Memorial Lib at Cortland ATTN: Librn

State University of New York

ATTN: Lib Docs Sec

North Texas State University Library ATTN: Librn OTHER (Continued)

State University of New York ATTN: Librn

New York State University ATIN: Docs Ctr

State University of New York ATTN: Docs Dept

New York University Library ATTN: Docs Dept

Newark Free Library ATTN: Librn

Newark Public Library ATTN: Librn

Niagara Falls Public Library ATTN. Librn

Nicholls State University Library ATTN: Docs Div

Nieves M. Flores Memorial Library ATTN: Librn

Norfolk Public Library ATTN: R. Parker

North Carolina Agricultural & Tech State University ATTN: Librn

University of North Carolina at Charlotte ATTN: Atkins Lib Doc Dept

University Library of North Carolina at Greensboro ATTN: Librn

University of North Carolina at Wilmington ATTN: Librn

North Carolina Central University ATTN: Librn

North Carolina State University ATTN: Librn

University of North Carolina at Wilmington ATTN: Librn

University of North Carolina ATTN: BA SS Div Docs

North Dakota State University Library ATTN: Docs Librn

University of North Dakota ATTN: Librn

University of North Dakota ATTN: Dir of Libraries

North Georgia College ATTN: Librn

1

Northeast Missouri State University ATTN: Librn

Northeastern Oklahoma State University ATTN: Librn

Northeastern University ATTN: Dodge Library

Northern Arizona University Library ATTN: Gov Docs Dept

Northern Illinois University ATTN: Librn

Northern Michigan University ATTN: Docs

Nortnern Montana College Library ATTN: Librn

Northwestern Michigan College ATTN: Librn

Northwestern State University ATTN: Librn

Northwestern State University Library ATTN: Librn

Northwestern University Library ATTN: Gov Pubs Dept

Norwalk Public Library ATTN: Librn

Northeastern Illinois University ATTN: Library

University of Notre Dame ATTN: Doc Ctr

Oakland Community College ATTN: Librn

Oakland Public Library ATTN: Libro

Oberlin College Library ATTN: Librn

Ocean County College ATTN: Librn

Ohio State Library ATTN: Librn

Ohio State University ATTN: Lib Docs Div

Ohio University Library ATTN: Docs Dept

Oklahoma City University Library ATTN: Librn

Oklahoma City University Library ATTN: Librn

OTHER (Continued)

Oklahoma Department of Libraries ATTN: U.S. Gov Docs

University of Cklahoma ATTN: Docs Div

Old Dominion University ATTN: Doc Dept Univ Lib

Olivet College Library ATTN: Librn

Omaha Public Library Clark Branch ATTN: Librn

Onondaga County Public Library ATTN: Gov Docs Sec

Oregon State Library ATTN: Librn

University of Oregon ATTN: Docs Sec

Ouachita Baptist University ATTN: Librn

Pan American University Library ATTN: Librn

Passaic Public Library ATTN: Librn

Queens College ATTN: Docs Dept

Pennsylvania State Library ATTN: Gov Pubs Sec

Pennsylvania State University ATTN: Lib Doc Sec

University of Pennsylvania ATTN: Dir of Libraries

University of Denver ATTN: Penrose Library

Peoria Public Library ATTN: Business, Science & Tech Dept

Free Library of Philadelphia ATTN: Gov Pubs Dept

Philipsburg Free Public Library ATTN: Library

Phoenix Public Library ATTN: Librn

University of Pittsburgh ATTN: Docs Office, G8

Plainfield Public Library ATTN: Librn -

The second section of the second

1. R'

Popular Creek Public Library District ATTN: Librn

Association of Portland Library ATTN: Librn

Portland Public Library ATIN: Librn

Portland State University Library ATTN: Librn

Pratt Institute Library ATTN: Librn

Louisiana Tech University ATTN: Librn

Princeton University Library ATTN: Docs Div

Providence College ATTN: Librn

Providence Public Library ATTN: Librm

Public Library Cincinnati & Hamilton County ATTN: Librn

Public prary of Nashville and Davidson County ct Librn

University of Puerto Rico ATTN: Doc & Maps Room

Purdue University Library ATTN: Librn

Quinebaug Valley Community College ATTN: Librn

Auburn University ATIN: Microforms & Docs Dept

Rapid City Public Library ATTN: Librn

Reading Public Library ATTN: Libro

Reed College Library ATTN: Libra

Augusta College ATTN: Librn

University of Rhode Island Library FITN: Gov Pubs Ofc

University of Rhode Island ATTN: Dir of Libraries

Pice University ATTN: Dir of Libraries

Louisiana College ATTN: Libro

OTHER (Continued) Richland County Public Library ATTN Librn Riverside Public Library ATTN: Librn University of Rochester Library AlTN: Docs Sec University of Rutgers Camden Library ATTN: Librn State University of Rutgers ATTN: Librn Rutgers University ATTN: Dir of Libraries (Reg) Rutgers University Law Library ATTN: Fed Docs Dept Salem College Library ATTN: Librn Samford University AITN: Librn San Antonio Public Library ATTN: Bus Science & Tech Dept San Diego County Library ATTN: C. Jones, Acquisitions San Diego Public Library ATTN: Librn San Diego State University Library ATTN: Gov Pubs Dept San Francisco Public Library ATTN: Gov Docs Dept San Francisco State College ATTN: Gov Pubs Coll San Jose State College Library ATTN: Docs Dept San Luis Obispo City-County Library ATTN: Librn Savannah Public & Effingham Liberty Regional Library ATTN: Libra Scottsbluff Public Library ATTN: Librn Scranton Public Library ATTN: Librn Seattle Public Library ATTN: Ref Docs Asst

OTHER (Continued) Selby Public Library

ATTN: Librn

Shawnee Library System AFTN: Librn

Shreve Memorial Library ATTN: Librn

Silas Bronson Public Library ATTN: Librn

Sioux City Public Library ATTN: Libre

Skidmore College ATTN: Librn

Slippery Rock State College Library ATIN: Librn

South Carolina State Library ATTN: Librn

University of South Carolina ATTN: Librm

University of South Carolina ATTN: Gov Docs

South Dakota School of Mines & Technical Library ATTN: Librn

South Jakota State Library STTN: Fed Docs Dept

university of South Dakota ATTN: Dors Librn

South Florida University Library ATTN: Librn

Southeast Missouri State University ATTN: Libm

Southeastern Massachusetts University Library ATTN: Docs Sec

University of Southern Alabama ATTN: Librn

Southern California University Library ATTN: Docs Dept

Southern Connecticut State College ATTN: Library

Southern Illinois University ATTN: Librn

Southern Illinois University ATTN: Docs Ctr

Southern Methodist University ATTN: Librn

ATTN: Library

UTHER (Continued)

Southern Oregon College ATTN: Library

Southern University in New Orleans Library ATTN: Librn

Southern Utah State College Library ATTN: Docs Dept

Southwest Missouri State College ATTN: Library

University of Southwestern Louisiana Libraries ATTN: Libra

Southwestern University ATTN: Librn

Spokane Public Library ATTN: Ref Dept

Springfield City Library ATTN: Docs Sec

St Bonaventure University ATTN: Librn

St Johns River Junior Cullege ATTN: Library

St Joseph Public Library ATTN: Librn

St Lawrence University ATTN: Librn

St Louis Public Library ATTN: Librn

St Paul Public Library ATTN: Librn

Stanford University Library ATTN: Gov Docs Dept

State Historical Soc Library ATTN: Docs Serials Sec

State Library of Massachusetts ATTN: Librn

State University of New York ATTN: Librn

Stetson University ATTN: Libro

University of Steubenville ATIN: Librn

Stockton & Sar Joaquin Public Library ATTN: Librn

Stockton State College Library ATTN: Librn

Albion College ATTN: Gov Docs Librn

الماليين ومراجع المراجع والمراجع والمتعاد والمروم والمتعاد والمتعار والمتعاد والمراجع والمتعاد والمراجع

-

N. B.

Superior Public Library ATTN: Librn

Swarthmore College Library ATTN: Ref Dept

Syracuse University Library ATTN: Docs Div

Tacoma Public Library ATTN: Librn

١.

łŦ

Hillsborough County Public Library at Tampa ATTN: Librn

Temple University ATIN: Librn

Tennessee Technological University ATTN: Librm

University of Tennessee ATTN: Dir of Libraries

College of Idaho ATTN: Librn

Texas A & M University Library ATTN: Librn

University of Texas at Arlington ATTN: Library Docs

University of Texas at San Antonio ATTN: Library

Texas Christian University ATTN: Librn

Texas State Library ATTN: U.S. Docs Sec

Texas Tech University Library ATTN: Gov Docs Dept

Texas University at Austin ATTN: Docs Coll

University of Toledo Library ATTN: Librn

Toledo Public Library ATTN: Social Science Dept

Torrance Civic Center Library ATTN: Librn

Traverse City Public Library ATTN: Librn

Trenton Free Public Library ATTN: Librn

Trinity College Library ATTN: Librn

Trinity University Library ATTN: Docs Coll

OTHER (Continued) Tufts University Library ATTN: Docs Dept University of Tulsa ATTN: Librn UCLA Research Library ATTN: Pub Affairs Svc/U.S. Docs Uniformed Services University of the Health Sciences ATTN: LRC Library University Libraries ATTN: Dir of Lib University of Maine at Oreno ATTN: Librn University of Northern Iowe ATTN: Library Upper Iowa College ATTN: Docs Coll Utah State University ATTN: Librn University of Utah ATTN: Special Collections University of Utah ATTN: Dir of Library Utica Public Library ATTN: Librn Valencia Library ATTN: Librn Valparaiso University ATTN: Librn Vanderbilt University Library ATTN: Gov Docs Sec University of Vermont ATTN: Dir of Libraries Virginia Commonwealth University ATTN: Librn Virginia Military Institute ATTN: Librn Virginia Polytechnic Institute Library ATTN: Docs Dept Virginia State Library ATTN: Serials Sec

University of Virginia ATTN: Pub Docs

Volusia County Public Library ATTN: Librn

Washington State Library ATTN: Docs Sec

Washington State University ATTN: Lib Docs Sec

Washington University Libraries ATTN: Dir of Lib

University of Washington ATTN: Docs Div

Wayne State University Library ATTN: Librn

Wayne State University Law Library ATTN: Docs Dept

Weber State College Library ATTN: Librn

Wesleyan University ATTN: Dors Librn

West Chester State College ATTN: Docs Dept

West Covina Library ATTN: Librn

Univeristy of West Florida ATTN: Librn

West Georgia College ATTN: Librn

West Hills Community College ATTN: Library

West Texas State University ATTN: Library

West Virginia College of Grad Studies Library ATTN: Librn

University of West Virginia ATTN: Dir of Libraries (Reg)

Westerly Public Library ATTN: Librm

Western Carolina University ATTN: Librn

Western Illinois University Library ATTN: Librn

Western Washington University ATTN: Librn

ł

ŝ

Western Wyoming Community College Library ATTN: Librn

Westmoreland City Community College ATTN: Learning Resource Ctr

OTHER (Continued)

Whitman Lollege ATTN: Librn

Wichita State University Library ATTN: Librn

Williams & Mary College ATTN: Docs Dept

Emporia Kansas State College ATTN: Gov Docs Div

William College Library ATTN: Librn

Williamantic Public Library ATTN: Librm

Winthrop College ATTN: Docs Dept

University of Wisconsin at Whitewater ATTN: Gov Docs Lib

University of Wisconsin at Milwaukee ATTN: Lib Docs

University of Wisconsin at Oshkosh ATTN: Librn

University of Wisconsin at Platteville ATIN: Doc Unit Lib

University of Wisconsin at Stevens Point ATTN: Docs Sec

÷

ł

-

University of Wisconsin ATTN: Gov Pubs Dept

University of Wisconsin ATTN: Acquisitions Dept

Worcester Public Library ATTN: Librn

Wright State University Library ATTN: Gov Docs Libro

Wyoming State Library ATTN: Librn

University of Wyoming ATTN: Docs Div

Yale University ATTN: Dir of Libraries

Yeshiva University ATTN: Librn

Yuma City County Library ATTN: Librn

Simon Schwob Mem Lib, Columbus Col ATTN: Librn

DEPARIMENT OF DEFENSE CONTRACTORS

Advanced Research & Applications Corp ATIN: H. Lee

JAYCOR ATTN: A. Nelson 5 cy ATTN: C. Lowery 10 cy ATTN: Health & Environment Div

JRB Associates 10 cy ATTN: L. Novotney

Kaman Tempo ATIN: DASIAC ATTN: E. Martin

Kaman Tempo ATTN: R. Miller

----- un tenter

DEPARTMENT OF DEFENSE CONTRACTORS (Continued)

Kaman Tempo ATTN: C. Jones

National Academy of Sciences ATTN: C. Robinette ATTN: Med Follow-up Agency ATTN: Natl Mat Advisory Bd

Pacific-Sierra Research Corp ATTN: H. Brode

R & D Associates ATTN: P. Haas

Science Applications, Inc ATTN: Tech Lib