





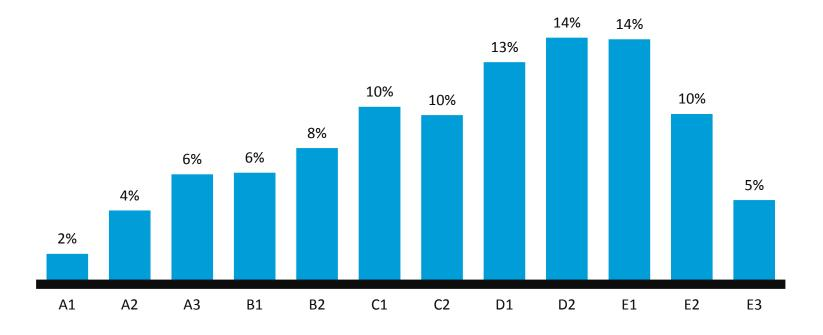




### THE INDIAN CONSUMER

### THE MIDDLE BURGEONS, THE TOP CONSOLIDATES

#### **National Consumer Classification System**



Base (000s) – 265,813 All Households



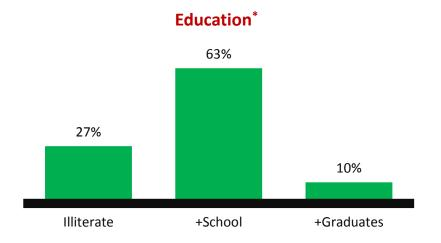


#### **INDIA DEMOGRAPHICS**

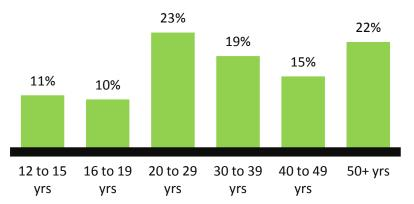


Population Projected to December 2013 on the basis of Census of India 2011 \* Individuals 12+, Base (000s) – 954,785





#### Age Distribution<sup>\*</sup>







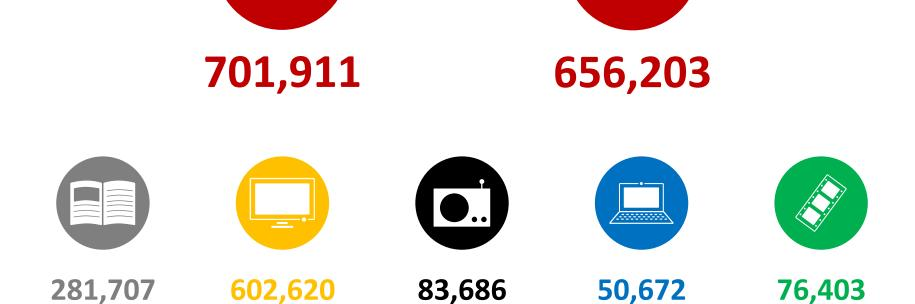
### MEDIA CONSUMPTION





Base (000s) – 954,785 Figures in 000s





MEDIA

## MEDIA CONSUMPTION

### **TOP PUBLICATIONS**

Publication	Language	Periodicity	Readership*
Dainik Jagran	Hindi	Daily	15,526
Hindustan	Hindi	Daily	14,245
Dainik Bhaskar	Hindi	Daily	12,855
Malayala Manorama	Malayalam	Daily	8,565
Daily Thanthi	Tamil	Daily	8,156
Rajasthan Patrika	Hindi	Daily	7,665
The Times Of India	English	Daily	7,253
Amar Ujala	Hindi	Daily	7,071
Mathrubhumi	Malayalam	Daily	6,136
Lokmat	Marathi	Daily	5,601





#### **TOP DAILIES**

Publication	Language	Periodicity	Readership*
Dainik Jagran	Hindi	Daily	15,526
Hindustan	Hindi	Daily	14,245
Dainik Bhaskar	Hindi	Daily	12,855
Malayala Manorama	Malayalam	Daily	8,565
Daily Thanthi	Tamil	Daily	8,156
Rajasthan Patrika	Hindi	Daily	7,665
The Times Of India	English	Daily	7,253
Amar Ujala	Hindi	Daily	7,071
Mathrubhumi	Malayalam	Daily	6,136
Lokmat	Marathi	Daily	5,601





### **TOP HINDI DAILIES**

Publication	Language	Periodicity	Readership*
Dainik Jagran	Hindi	Daily	15,526
Hindustan	Hindi	Daily	14,245
Dainik Bhaskar	Hindi	Daily	12,855
Rajasthan Patrika	Hindi	Daily	7,665
Amar Ujala	Hindi	Daily	7,071
Patrika	Hindi	Daily	4,628
Hari Bhoomi	Hindi	Daily	2,757
Prabhat Khabar	Hindi	Daily	2,718
Navbharat Times	Hindi	Daily	2,480
Punjab Kesari	Hindi	Daily	2,291





#### **TOP ENGLISH DAILIES**

Publication	Language	Periodicity	Readership*
The Times Of India	English	Daily	7,253
Hindustan Times	English	Daily	4,335
The Hindu	English	Daily	1,473
Mumbai Mirror	English	Daily	1,084
The Telegraph	English	Daily	937
The Economic Times	English	Daily	722
Mid Day	English	Daily	500
Deccan Herald	English	Daily	458
The Tribune	English	Daily	453
Deccan Chronicle	English	Daily	337





### TOP LANGUAGE DAILIES

Publication	Language	Periodicity	Readership*
Malayala Manorama	Malayalam	Daily	8,565
Daily Thanthi	Tamil	Daily	8,156
Mathrubhumi	Malayalam	Daily	6,136
Lokmat	Marathi	Daily	5,601
Ananda Bazar Patrika	Bengali	Daily	5,515
Eenadu	Telugu	Daily	5,380
Gujarat Samachar	Gujarati	Daily	4,339
Divya Bhaskar	Gujarati	Daily	3,770
Sandesh	Gujarati	Daily	3,724
Daily Sakal	Marathi	Daily	3,707





#### TOP MAGAZINES

Publication	Language	Periodicity	Readership*
Vanitha	Malayalam	Fortnightly	2,762
India Today	English	Weekly	1,531
Pratiyogita Darpan	Hindi	Monthly	1,492
Saras Salil	Hindi	Fortnightly	1,160
India Today	Hindi	Weekly	1,151
SamanyaGyan Darpan	Hindi	Monthly	1,132
Manorama Thozil Veedhi	Malayalam	Weekly	1,012
Grih Shobha	Hindi	Fortnightly	979
Mathrubhumi Arogya Masika	Malayalam	Monthly	928
Mathrubhumi Thozhilvartha	Malayalam	Weekly	874





### **TOP HINDI MAGAZINES**

Publication	Language	Periodicity	Readership*
Pratiyogita Darpan	Hindi	Monthly	1,492
Saras Salil	Hindi	Fortnightly	1,160
India Today	Hindi	Weekly	1,151
SamanyaGyan Darpan	Hindi	Monthly	1,132
Grih Shobha	Hindi	Fortnightly	979
Jagran Josh Plus	Hindi	Weekly	781
Cricket Samrat	Hindi	Monthly	652
Meri Saheli	Hindi	Monthly	589
Grehlakshmi	Hindi	Monthly	521
Sarita	Hindi	Fortnightly	476





### TOP ENGLISH MAGAZINES

Publication	Language	Periodicity	Readership*
India Today	English	Weekly	1,531
Pratiyogita Darpan	English	Monthly	583
The Sportstar	English	Weekly	543
General Knowledge Today	English	Monthly	540
Outlook	English	Weekly	452
Competition Success Review	English	Monthly	444
Readers Digest	English	Monthly	362
Filmfare	English	Fortnightly	276
Diamond Cricket Today	English	Monthly	271
Business Today	English	Fortnightly	264





### TOP LANGUAGE MAGAZINES

Publication	Language	Periodicity	Readership*
Vanitha	Malayalam	Fortnightly	2,762
Manorama Thozil Veedhi	Malayalam	Weekly	1,012
Mathrubhumi Arogya Masika	Malayalam	Monthly	928
Mathrubhumi Thozhilvartha	Malayalam	Weekly	874
Grihalakshmi	Malayalam	Monthly	826
Kumudam	Tamil	Weekly	769
Malayala Manorama	Malayalam	Weekly	661
Kungumam	Tamil	Weekly	658
Balarama	Malayalam	Weekly	621
Karmasangsthaan	Bengali	Weekly	614





### **RESPONSIBLE USE OF IRS DATA**

#### Usage of data

IRS data can only be used post subscription. Any divergence from this may have legal implications.

#### **Reporting Data**

Any analysis based on a respondent count of less than 30 cannot not be analyzed or published. A variable with respondent count of less than 30 does not meet the statistically valid threshold.

#### **Slicing and Cutting data**

We strongly advise against slicing data to a point where the unweighted respondent count does not fit the representation of the market or the target audience selected. E.g.:- Do not merge multiple demographic variables which would give preference to a particular publication or brand and which may or may not be representative of the overall market scenario.

#### Comparisons with previous rounds

Since the adoption of the new methodology, it would not be right to compare the results between the previous IRS rounds and the one starting with IRS 2013. For more information on the changes in methodology you could refer to the methodology document





# THANK YOU



