AUSTIN



BRAD KIRTLEY, Sports Information Director

Winfield Dunn Center

P.O. Box 4515, Clarksville, TN 37044

0: (931) 221-6561 | F: (931) 221-7562

kirtleyb@apsu.edu | www.LetsGoPeay.com

TONIGHT'S GAME



Austin Peay **GOVERNORS** (9-12, 3-4 OVC)



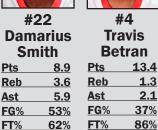
Murray State **RACERS** (12-8, 7-1 OVC)

Fastbreak

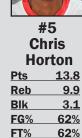
- This is Dave Loos' 24th season as Austin Peay head coach and he is 380-345 at APSU-the winningest basketball coach in Ohio Valley Conference history-and 462-398 all-time in his 28th season as a college head coach.
- For the first time since the 1996 season Dave Loos is only the Austin Peay basketball coach. He stepped down as APSU Athletics Director last April.
- APSU was picked to finish third behind Southeast Missouri and Murray State in the OVC West Division in the preseason poll.
- Since 1993-94, Austin Peay has finished at .500 or above in the OVC for 19 of the last 20 seasons, that one season being 2012-13.
- In 2013, the Governors failed to reach the OVC tourney for the first time in Dave Loos' coaching career. They have appeared in 28 of the last 29 OVC tourneys.
- Senior guard Travis Betran and senior forward Will Triggs were named Preseason All-OVC as voted by the conference coaches and sports information directors.
- The Governors enter the contest 9-12 and 3-4 in the OVC after defeating Tennessee Tech. 83-69. Saturday.
- Senior forward Will Triggs (17 points, 13 rebounds) contributed his season's first double-double while guard Travis Betran recorded his season's fifth 20-point outing.
- Murray State comes in after sweeping Tennessee Tech and Jacksonville State last weekend, beating Jacksonville State, 73-65 last Saturday.
- The Racers, who beat the Govs 89-67 in Murray earlier this season, are led by freshman guard Cameron Payne (14.9 ppg) and transfer T.J. Sapp (13.9 ppg) while guard Jeffrey Moss (13.2 ppg) had seven threes against Tennessee Tech.

AUSTIN PEAY PROBABLE STARTERS













SCHEDULE/RESULTS

	5	CHEDULE/ RESULT	5
NOVEMB	ER		
Sat.	4	Central Missouri (Exhibition)	W, 78-75
Fri.	8	Oakland City	W, 84-69
Thu.	14	at #13 Memphis (FSS)	L, 69-95
Tue.	19	Southern Illinois	W, 72-70
Central N	/lichig	gan Tournament	
Thu.	21	Central Michigan	L, 75-90
Fri.	22	Cal State Northridge	L, 77-80
Sat.	23	Montana State	W, 78-72
Sat.	30	at Youngstown State	W, 88-86
DECEMB	ER		
Wed.	4	East Tennessee	L, 74-80
Sat.	7	at Samford	L, 63-85
Sat.	14	Liberty	W, 77-61
Tue.	17	at Vanderbilt (CSS)	L, 56-58
Thu.	19	Lipscomb	L, 83-88
Sat.	21	at East Tennessee	L, 79-84
Mon.	30	Dalton State	W, 93-57
JANUARY	,		
Thu.	2	UT Martin •	W, 81-68
Sat.	4	Southeast Missouri •	W, 80-74
Sat.	11	at Murray State •	L, 67-89
Thu.	16	at SIU Edwardsville •	L, 67-71
Sat.	18	at Eastern Illinois •	L, 64-67
Thu.	23	Jacksonville State •	L, 58-71
Sat.	25	Tennessee Tech • CSS	W, 83-69
Fri.	31	Murray State • CBS SN	8 p.m.
FEBRUAF	RY		
Thu.	6	at Tennessee State •	7 p.m.
Sat.	8	at Belmont •	4 p.m.
Thur.	13	Eastern Illinois •	7 p.m.
Sat.	15	SIU Edwardsville •	7:30 p.m.
Wed.	19	at Morehead State •	6 p.m.
Sat.	22	Eastern Kentucky •	7:30 p.m.
Thur.	27	at Southeast Missouri •	7 p.m.
MARCH			
Sat.	1	at UT Martin	4 p.m.
OVC Tour	name	ent • Municipal Auditorium •	
Wed.	5	First Round .	6/8 p.m.
Thurs.	6	Quarterfinals	6/8 p.m.
Fri.	7	Semifinals (ESPNU)	6:30/9 p.m.
Sat.	8	Championship (ESPN2)	6 p.m.

MEDIA CENTER

All times central. Key: † - Exhibition contest, • - OVC contest

RADIO • Govern	ors Radio Network
Play-by-Play	David Loos
Analyst	Brad Kirtley
WVRY 105.1-FM	, WKFN 540-AM, ESPN 100.7 FM,
letsgopeay.com	

TELEVISION	CBS Sports)	
Play-by-Play	Ed Cohen	
Analyst	Kevin Lehman	

DETAILING TONIGHT'S GAME

What You Should Know...

THE SERIES: This is the 119th meeting between the two OVC rivals, Austin Peay and Murray State, with the Governors trailing, 78-41. The Racers won this season's earlier meeting, 89-67, Jan. 11 in Murray. Dexter Fields led six Racers in double figures with 20 points. Travis Betran and Will Triggs each had 17 for the Govs. The loss was the Govs sixth straight in the series.

Deeper Meanings...

WHAT A WIN WOULD MEAN: It would make the Governors 10-12 heading into next Thursday's road contest at Tennessee State...it would make the Govs 4-4 in the OVC...it would make the Govs 4-4 in 2014...it would improve the Govs to 8-3 at home... they would go to 4-1 at home in OVC play...it would improve the Govs to 42-78 against Murray State... it would give Dave Loos a 20-33 record against Murray State...it would make Loos 1-5 all-time against Murray State coach Steve Prohm...it would be Dave Loos' 463rd career victory.

WHAT A LOSS WOULD MEAN: The Govs would drop to 9-13 overall...they would fall two games below the .500 mark in OVC play at 3-5...they would end January at 3-5...it would drop APSU's home mark to 7-4...it would be APSU's seventh straight loss in the series...Loos would drop to 462-399 overall and 380-346 as the Governors head coach.

GOVS BY	OVS BY STARTING LINEUP										Record			
Williams	В	etran		Dyson				Tr	Triggs Horton			2-3		
Smith	В	etran			Dyson			Triggs		Horton			5-7	
Smith	В	etran		Arentsen				Tr	iggs		Horton			2-0
Smith	В	etran		Williams			Tr	iggs		Horton			0-1	
Smith	В	etran		Arentsen			Fr	Freeman Horton			0-1			
GOVS PO	OVS POINT OF VIEW													
	1	2	3	4	5	6	7	8	9	10	11-15	16-25	26+	Avg.
Wins (9)	0	2	0	0	0	3	0	0	0	0	2	0	1	+12.4
Losses (12)	0	1	2	0	2	1	0	0	0	0	2	1	2	-10.3

			G	OVI	ERNO	ORS	ROSTER
No.	Name	Pos.	Ht.	Wt.	Class	Ехр	Hometown (High School/JC)
1	Fred Garmon	G	5-11	175	Jr.	JC	Kennett, Mo. (Mineral Area JC)
2	Zavion Williams	G	5-10	170	R-So.	TR	Clarksville, Tenn. (Lipscomb)
4	Travis Betran	G	6-3	185	Sr.	1L	Harlem, N.Y. (Kilgore College)
5	Chris Horton	C/F	6-8	195	So.	1L	Decatur, Ga. (Columbia)
10	Will Triggs	F	6-6	230	Sr.	3L	Edwardsville, Ill. (Edwardsville)
11	Thomas Greer	G	6-5	180	R-Jr.	2L	Atwood, Tenn. (West Carroll)
12	Jeremy Purvis	G	5-10	150	Sr.	1L	Clarksville, Tenn. (Jackson State CC)
15	Chris Freeman	F	6-6	205	Jr.	2L	San Antonio, Texas (Muhlenberg (Ky.))
20	Cory Arentsen	G	6-5	185	So.	1L	Breese, III. (Mater Dei)
21	Preston Herring	F	6-7	180	So.	1L	Lester, Ala. (West Limestone)
22	Damarius Smith	G	6-2	190	Jr.	JC	Clarksville, Tenn. (Vincennes (Ind.))
23	Serigne Mboup	F/C	6-7	190	So.	JC	Dakar, Senegal (New Mexico Military Institute)
24	Ed Dyson	F	6-4	190	Jr.	JC	Washington, D.C. (Cloud County (Kan.) CC)
25	Josh Ledbetter	F	6-6	200	Fr.	HS	Shepherd, Mich. (Shepherd HS)
Pro	nunciation Guide	=					
Loos	S					like	e "juice"
Cory	/ Arentsen					arr	nt-sen
Trav	is Betran					be	e-tran
	gne Mboup					Su	h-RENE Boop
Dan	narious Smith					Du	h-MARE-ee-us
Zavi	on Williams					ZA	Y-vee-un

TALE OF THE TAPE	APSU	MUR
Scoring Offense	74.7	73.8
Scoring Defense	75.9	69.9
Field-Goal Percentage	48.7	45.7
Field-Goal Percentage Defense	44.5	43.8
3-pt. Field-Goal Percentage	33.7	36.7
3-pt. Field-Goal Percentage Defense	34.0	33.4
Free-Throw Percentage	65.7	65.1
Rebounding Average	34.1	36.3
Rebound margin	-0.8	+1.8
Assists Average	15.2	12.8
Turnovers Average	16.2	13.0
Blocks Average	5.3	4.4
Steals Average	6.8	5.3

2013-14	UVC	SIANI	DINGS	
	Ove	rall		
West				
Murray State	7-1	.875	12-8	.600
SIU Edwardsville	4-4	.500	7-14	.333
Eastern Illinois	4-5	.444	7-13	.350
Austin Peay	3-4	.429	9-12	.429
Southeast Missouri	3-5	.375	11-10	.524
UT Martin	2-6	.250	7-16	.304
East				
Belmont	7-1	.875	16-7	.696
Morehead State	5-2	714	14-8	.636
Eastern Kentucky	5-3	.625	14-7	.667
Jacksonville State	4-5	.444	10-14	.417
Tennessee Tech	3-4	.429	10-12	.455
Tennessee State	1-8	.111	2-21	.087

GOVS VS. OVC	
Belmont	30-11
Eastern Illinois	24-15
Eastern Kentucky	60-49
Jacksonville State	17- 4
Morehead State	51-52
Murray State	41-78
SIU Edwardsville	2- 2
Southeast Missouri	33-18
Tennessee Martin	69-25
Tennessee State	43-27
Tennessee Tech	69-69

GUVS CAREE	RSIARIS
Player	13-14/Car
Will Triggs	20/71
Chris Freeman	1/4
Travis Betran	21/52
Chris Horton	20/51
Jeremy Purvis	0/12
Cory Arentsen	3/4
Zavion Williams	6/6
Ed Dyson	17/17
Damarius Smith	16/16
Preston Herring	1/1



APAUSTIN Peay State University

GENERAL INFORMATION

Location	Clarksville, TN
Founded	1929
Enrollment	10,597
Nickname	Governors, Govs
School Colors	Red and White
Conference	Ohio Valley
President	Timothy Hall
Faculty Representative	Dr. Bruce Myers
Athletics Director	Derek van der Merwe

HOME ARENA

Arena Winfield Dunn Center/Dave	e Aaron Arena
Capacity	7,257
First Game in the Dunn Center	Jan. 1, 1975
Record in the Dunn Center	352-143

BASKETBALL HISTORY First Year of Basketball
All-Time OVC Record
All-Time OVC Tournament Record35-28 OVC Tournament Championships4
NCAA Tournament Appearances
NIT Tournament Appearances2005, 2007
Other Tournament Appearances2009 (CIPT)

TEAM INFORMATION

......2011 (CBI)

2012-13 Overall Record	8-23
Home Away Neutral	5-8 2-12 1-3
OVC Record	4-12
Home Away	2-6 2-6
OVC Finish	6th/OVC West
Starters Returning/Lost	3/2
Letterwinners Returning/Lost	8/7

BASKETBALL STAFF

Dave Loos
Memphis, 1970
380-345 (23)
462-398 (27)
(931) 221-7904
Bret Campbell
Corey Gipson
Charles "Bubba" Wells
Andy Schmitt
Joni Johnson, LAT, ATC

MORE MEDIA INFORMATION

FOR OUR MEDIA...

INTERVIEWS: All interview requests should be submitted to the APSU Sports Information Office...

- HEAD COACH: Head coach Dave Loos typically will be available during the week for interview.
- PLAYERS: All interviews with players will take place before or after practice. No
 interviews will be granted following the shoot-around on the day of a game. Media
 should request players al least 24 hours in advance. Under no circumstances are
 basketball players to be contacted directly by the media.
- PRE-GAME: Head coach Dave Loos often will be unavailable for interview during game day.
- POST-GAME: After a brief cooling period and before going on-air for his post-game radio show, APSU head coach Dave Loos and players will visit with the media in an interview area located in the second floor Governors Club room. Provide a list of names to Brad Kirtley or another member of the sports information for post-game interviews.

OVC TELECONFERENCE: All 12 OVC head coaches will be available for seven minutes during designated Tuesdays during the season. Contact Brad Kirtley or Kyle Schwartz at the Ohio Valley Conference (615-371-1698) for the phone number and full schedule of coaches.

ON THE WEB: Notes, statistics and schedules on Governors Basketball may be found on the internet at www.LetsGoPeay.com, Austin Peay State University's official athletics Web site. APSU's media guide also is available online only. Information on OVC basketball is accessible on the internet at OVCSports.com.

CREDENTIALS & PARKING: For games at the Dunn Center, contact Brad Kirtley at kirtleyb@ apsu.edu at least 24 hours prior to the game.

APSU SPORTS INFORMATION STAFF

Brad Kirtley*	Sports Information Director	kirtleyb@apsu.edu	931-221-6561
Cody Bush	Sports Information Coordinator	bushc@apsu.edu	931-221-7561
Colby Wilson*	Sports Information Assistant	wilsonrc@apsu.edu	931-221-6562
Office Phone: (931) 221-7561 *-main Men's Basketball contacts			

Office Fax: (931) 221-7562

Mailing Address: Shipping Address:

APSU Sports Information Office
P.O. Box 4515
Clarksville, TN 37044
APSU Sports Information Office
681 Summer Street
Clarksville, TN 37040

OVC DIVISIONAL PLAY

OVC in second year of divisional play

For the second time this year the OVC will use divisional play for men's and women's basketball. The addition of Belmont, July 1, 2012, gave the OVC 12 member institutions, the largest the Conference has been since it was formed in 1948 (the OVC is currently the nation's eighth-oldest Division I conference). The East Division



includes Belmont, Eastern Kentucky, Jacksonville State, Morehead State, Tennessee State and Tennessee Tech. The West Division includes Austin Peay, Eastern Illinois, Murray State, Southeast Missouri State, SIUE and UT Martin. Some of the factors in determining the divisions included geography and balance while also being mindful of matchups and rivalries (both current and future).

OVC tourney begins fourth season of current format

After debuting a new format and home for the OVC Tournament in 2011, the tournament will once again return to Municipal Auditorium in Nashville this year. Once again the top eight men's and women's teams will qualify for the tournament and advance to play in Nashville (as opposed to playing first round games in campus sites) under a merit-based format. The No. 1 and 2 seeds will receive two byes to the semifi nals while the No. 3 and 4 seeds will receive one bye into the quarterfinals. The first round will include the No. 5 seed against the No. 8 seed and the No. 6 seed against the No. 7 seed. Now that divisional play is used, the winner of each division is guaranteed one of he top two seeds while seeds 3-8 will be based on overall conference record regardless of division.



GOVERNORS STATE: (LAST SATURDAY REVIEW)

What went right?

- Damarius Smith returned as point guard after missing the Jacksonville State game with ankle sprain. He finished with a career-high 18 points and nine assists in 40 minutes against Tennessee Tech.
- Will Triggs tallied his season's first double-double with 17 points and 13 rebounds against Tennessee Tech. The 13 rebounds were a career high.
- After going 3-of-13 from threepoint territory against Jacksonville State, the Governors went 7-of-12 (58 percent) against Tennessee Tech.
- After scoring seven points against Jacksonville State, senior guard Travis Betran, a preseason All-OVC selection, scored a game-high 20 points, going 4-of-7 from three and a perfect 8-of-8 at the free-throw line.



Senior guard Travis Betran

- The Governors converted 25-of-37 (68 percent) from the field against Tennessee
 Tech, the second best field goal percentage they shot this season and the best
 against a Division I opponent.
- The Governors connected on 26 of 32 free throw attempts against Tennessee Tech, the 81.3 percentage a season best.

What went wrong?

- The Governors permitted 18 offensive rebounds to Tennessee Tech, the 15th time they have permitted double-digit offensive rebounds this season.
- Chris Horton failed to lead the Governors in rebounding for the first time in 21 games this season as Will Triggs earned that honor with 13.
- The Governors turned it over 18 times, the 10th time this season they have committed 18 or more turnovers this season.

GOVERNORS DECREE

GUARANTEE GAMES: In his 24th season as head coach, Dave Loos and his basketball program annually have helped supplement the APSU budget with "guarantee" games. In fact, with this season's three games (Memphis, Vanderbilt, Central Michigan), APSU has played 89 games for direct guarantee money or as part of tournaments where at least one game has not been at a neutral site.

PRESEASON ALL-OVC SELECTIONS: Senior guard Travis Betran (17.2 ppg) and senior forward Will Triggs (13.7 ppg) were named Preseason All-OVC in a vote of conference coaches and sports information directors. Last season the Governors fialed to have a player named to the preseason team for the first time since 2006-07.

51ST OVC SEASON: Austin Peay began playing OVC basketball in the 1963-64 season, meaning 2013-14 is APSU's 51st as a member. Austin Peay ended the 2012-13 season with an 4-12 OVC record. The Governors are now 400-360 (.526) during their near five decades as an OVC competitor. Before APSU head coach Dave Loos took over in 1990-91. APSU owned a 165-207 OVC mark.

LetsGoPeay.com

ABOUT THE 2013-14 GOVS

- Senior forward Will Triggs was a prep teammate of former Gov forward and 1,000-point scorer Anthony Campbell as a sophomore. As a prep senior, Triggs recorded double-doubles in 28 games.
- Redshirt junior guard Thomas Greer played for his father, Mike, at West Carroll High School where he was a Class A Mr. Basketball nominee. His sister Addy, was a former walk-on player at UT Martin.
- Junior forward Chris Freeman played for his uncle, former Kentucky star Reggie Warford, two years ago at Muhlenberg County HS. His cousin, Derick Warford played football with New England. Another cousin, Bob Lanier, is a former Detroit Pistons star and is a member of NBA Hall of Fame.
- Senior guard Travis Betran, a Harlem, N.Y., native, didn't begin playing basketball until he was in fifth grade, but became a regular at Rucker Park, the most famous streetball court in the country.
- Sophomore forward Preston Herring was a secondteam Alabama All-State selection as a 6-3 guard in 2009-10. A little more than a year later he earned All-State honors as a 6-7 forward/center, growing four inches in a little more than a year.
- Sophomore center/forward Chris Horton was a member of three straight high school state championships at Columbia High School in Decatur, Ga. Horton's father. Eddie, played for Austin Peay back in the mid-1970s.
- Sophomore guard Cory Arentsen played his AAU
 Basketball for the St. Louis Eagles, a program that
 produced former Govs' guard Colby Pierce and
 center Zac Schlader.
- Walk-on senior guard Jeremy Purvis was a teammate of prep All-American Alex Poythress, now at Kentucky, at Northeast High School.
- When redshirt sophomore Zavion Williams scored 28 points for Lipscomb against SIUE as a freshman it was the most points by a Bison since 2002. In earning A-Sun Freshman of the Week honor, he became the program's first to earn such distinction.
- Junior guard Damarius (DeeDee) Smith's brother, Amius Smith, was an All-OVC defensive back for the Governors football team. Smith also was a former teammate of Zavion Williams at Lipscomb before transferring to Vincennes Community College.
- Sophomore forward Serigne Mboup has a 6-10 older brother Alioune who plays for Division II Henderson State.
- Junior transfer guard Fred Garmon has a brother, Dontavis Jones, who played basketball for Mineral Area Community College and then later at Henderson State.
- The father of junior guard Ed Dyson serves as pastor of the Word of Life Pray Praise & Worship Center in Maryland.
- Walk-on forward Josh Ledbetter, who averaged 14.8 points and 8.8 rebounds per game as a prep senior in Michigan, is the stepson of APSU football coach Kirby Cannon.

GOVS BY THE NUMBERS		
8 TH	Where Dave Loos, who is in his 24th APSU season, ranks among Division I head coaches for longest tenure at his current school.	
2	Number of Governors–Travis Betran and Will Triggs– named to the Preseason All-OVC basketball team.	
4	Number of OVC tournament championships the Governors have claimed.	
4	Number of times point guard Damarius Smith has recorded double-digit assists this season.	
4	Number of junior college transfers the Govs added to the 2013-14 roster.	
9	Number of times center Chris Horton captured the OVC Freshman of the Week honor a year ago.	
10	Number of double-doubles Chris Horton has recorded this season.	

OVCDN IN SECOND YEAR

The OVC launched the OVC Digital Network (OVCDN) in August 2012. The OVCDN is the exclusive home for live web streamed athletic contests involving OVC schools. Overall 2013-14 marks the eighth year the OVC has streamed live events. Starting with the re-branding of the streaming in 2012-13, events were offered free of charge and in an HD format and featured improved quality thanks to an investment in new equipment conference-wide. Fans also find it easier to log onto OVCDigitalNetwork.com and access the streams and can do so without any registration. The events are available on any computer, tablet or smart phone without needing any special downloads or apps thanks new streaming technology.

TV/ONLINE VIEWING

Fans can catch APSU men and women's basketball games on the internet at the OVC Digital Network. Every APSU home game and OVC contest, including the OVC Basketball Tourney, will be available online in 2013-14. Austin Peay home games are produced by APSU's Mass Communications department—Peay Nation Broadcasting—and broadcast on cable access Channel 99, U-verse 99 and CDE Lightband Channel 9.

BRACKETBUSTER ERA OVER

One obvious schedule change for the Govs this season is it no longer includes an ESPN BracketBusters game. The series started in 2003 and Austin Peay became the first Ohio Valley Conference team to participate in 2004. However, it was decided that last season's BracketBusters would be the last.

FINDING THE RANGE: In Austin Peay's previous three games, they shot a combined 10-of-42 (24 percent) from behind the arc. Against Tennessee Tech they shot 7-of-12 (58 percent).

FREE THROW HIGH: After going 2-of-11 at the free throw line in the first half against Jacksonville State and 14 of 27 for the game, the Govs shot a season best 81 percent (26 of 32) from the line against Tennessee Tech. Senior guard Travis Betran led the Govs in free-throw percentage, going 8-for-8.

RETURN TO SENDER: After blocking five shots against Jacksonville State, sophomore center Chris Horton's three blocks

against Tennessee Tech moved him to 164 career blocks and into second on the all-time block list, passing Reggie Crenshaw (1994-98/163). Horton still has a ways to go to break the all-time record of 257 by Josh Lewis (2000-04).

BREAKS
SLUMP: After
scoring just seven points against
Jacksonville
State, Travis Betran led the Govs
in scoring with
20 points versus
Tennessee Tech,
the fifth time his
season the senior
guard reached

the 20-point threshold.

CATCHING FIRE: After starting the game 1-for-5 from the field against Tennessee Tech, the Govs went 24-of-33 (72.7 percent) the game's remainder. The 68 percent shooting effort was their second highest percentage this season and best during OVC play.

STRANGE STAT: Despite permitting 18 offensive rebounds, the Govs outrebounded Tennessee Tech, 29-27, the seventh time in the last 10 games they have out-rebounded the opponent.

SMASHING RETURN: After missing Thursday's game with an ankle sprain, junior guard Damarius Smith had a seasonhigh 18 points against Tennessee Tech, topping his previous high of 16 recorded against Montana State, Nov. 11. Smith also led the team with nine assists on the night, playing all 40 minutes.

WILLFULLY: Senior forward Will Triggs

recorded his season's first double-double and career's fifth against Tennessee Tech, scoring 17 points and pulling down 13 rebounds. The 13 rebounds represented a career best.

INSIDER TRADING: Chris Horton scored 12 points on 5-of-5 shooting against Tennessee Tech. The Govs' starting inside players Horton and Will Triggs shot a combined 10-of-14 (71 percent) from the field against the Golden Eagles.

STREAK SNAPPED; With this 13-rebound effort against Tennessee Tech, Triggs was APSU's rebound leader, snapping Chris Horton's streak of being the Govs rebound leader or co-leader in every

previous game (20) this season.

TURNING THE PAGE: Despite an 18-turnover outing, the Governors pulled off the victory against Tennessee Tech, making it the first time this season in nine games this season against Division I opponents they had won committing 18 or more turnovers.

POINTED
OUT: Not one but two point guards missed the Jan. 23 game with Jacksonville State. Starting point guard Damarius Smith rolled

an ankle in the previous Wednesday's practice and was unable to play. In addition, his backup Fred Garmon, who was coming off playing 16 minutes—his most since the season opener—also missed the game with nagging knee issues. Sophomore Zavion Williams started in his place while junior Thomas Greer also got minutes at the position.

MILESTONE REACHED: With a first-half free throw against Eastern Illinois, senior forward Will Triggs cracked the 1,000-point career milestone. The Edwardsville, Ill., native became the 33rd Governor in history to reach that coveted figure. He finished the game with 15 points.

DOUBLE-DOUBLE: With his 13 points and 11 rebounds against Eastern Illinois it made it back-to-back double-doubles for Horton and 10 for the season. He is now moved up to fifth in Division I for double-doubles this season.



Preseason All-OVC forward Will Triggs



Govs Moving Up The	e Career	Charts	į
<u>Points</u>	Season	GP	<u>Pts</u>
1. Charles "Bubba" Well	s 1993-97	105	2267
Nick Stapleton	1998-02	116	2073
Drake Reed	2005-09	131	1991
4. Tom Morgan	1952-58	108	1850
5. Otis Howard	1974-78	108	1718
6. Howard Wright	1967-70	73	1700
7. Wes Channels	2006-10	133	1700
8. Anthony Davis	2001-05	124	1645
9. Trenton Hassell	1998-01	84	1626
10.James "Fly" Williams	1972-74	54	1541
29.Will Triggs	2010-	116	1038
	0	0.0	FOM
Field Goals Made 1. Charles "Bubba" Wells	Season	<u>GP</u>	FGM 870
		105	870
2. Nick Stapleton	1998-02	116	758
3. Drake Reed	2005-09	131	745
3. Otis Howard	1974-78	108	723
5. Tom Morgan	1952-58	108	701
6. Howard Wright	1967-70	73	693
7. James "Fly" Williams	1972-74	54	632
8. Anthony Davis	2001-05	124	603
Lenny Manning	1981-84	80	597
10.Trenton Hassell	1998-01	84	579
29.Will Triggs	2010-	116	377
Field Goals Attempted	Season	GP	FGA
 Tom Morgan 	1952-58	108	1721
2. Charles "Bubba" Well	s 1993-97	105	1667
3. Nick Stapleton	1998-02	116	1660
4. Howard Wright	1967-70	73	1593
5. Otis Howard	1974-78	108	1588
6. Anthony Davis	2001-05	124	1435
7. Drake Reed	2005-09	131	1421
8. James "Fly" Williams	1972-74	54	1392
9. Wes Channels	2006-10	133	1343
10.Trenton Hassell	1998-01	84	1228
3 Pointers Made	Season	GP	3GM
1. Joe Sibbitt	1994-98	118	319
2. Todd Babington	2004-07	130	251
3. Nick Stapleton	1998-02	116	244
4. Wes Channels	2006-10	133	226
5. Maurice Hampton	2002-06	126	193
6. Anthony Campbell	2008-12	113	180
7. Donald Tivis	1988-91	87	175
8. Vincent Brooks 1984		111	149
9. Rhet Wierzba		118	142
	2000-03	124	139
10 Anthony Davis 11.Travis Betran	2001-05 2012 -	124 52	139
2 Dointors Attompted	Coccon	CD	201
3 Pointers Attempted 1. Joe Sibbitt	Season 1994-98	<u>GP</u> 118	3GA 830
Todd Babington Nick Stanlaton	2004-07	130	667
Nick Stapleton Was Channels	1998-02	116	662
4. Wes Channels	2006-10	133	587
5. Maurice Hampton	2002-06	126	514
6. Anthony Campbell	2008-12	113	500
7. Donald Tivis	1988-91	87	489
8. Anthony Davis	2001-05	124	447
Jermaine Savage	1992-96	113	409
10.Rhet Wierzba	2000-03	118	401
14.Travis Betran	2012-	52	350
Free Throws Made	Season	GP	FTM
1 Drake Reed	2005-09	131	476
Tom Morgan	1952-58	108	448
3. Charles "Bubba" Well	s 1993-97	105	433
4. Jim Beshears	1959-62	60	386
Doug Stamper	1961-64	70	381
6. Wes Channels	2006-10	133	362
7. Trenton Hassell	1998-01	84	346
8. Howard Wright	1967-70	73	314

9. Nick Stapleton 10.Anthony Davis 13. Will Triggs	1998-02 2001-05 2010 -	116 124 116	313 300 284
Free Throws Attempted 1. Drake Reed 2. Tom Morgan 3. Charles "Bubba" Wells 4. Wes Channels 5. Jim Beshears 6. Doug Stamper 7. Will Triggs 8. Lamonte Ware 1987- 9. Trenton Hassell 9. Adrian Henning	2005-09 1952-58	GP 131 108 105 133 60 70 116 103 84 127	FTA 694 637 580 515 506 494 475 469 444
Total Rebounds 1. Tom Morgan 2. Otis Howard 3. Drake Reed 4. Reggie Crenshaw 5. Tommy Brown 6. John Fraley 7. Ralph Garner 8. Josh Lewis 9. Charles "Bubba" Wells 10.Fernandez Lockett 20.Will Triggs	Season 1952-58 1974-78 2005-09 1994-98 1988-91 2008-11 1973-77 2000-03 1993-97 2003-07 2009 -		Reb. 1431 973 794 780 765 759 757 748 720 703 550
Total Assists 1. Norman Jackson 2. Colby Pierce 3. Derek Wright 4. Caleb Brown 5. Trenton Hassell 6. Greg Franklin 7. Nick Stapleton 8. Wes Channels 9. Anthony Davis 10.Tom Santel	Season 1974-78 1993-97 2004-07 2007- 10 1998-01 1989-93 1998-02 2006-10 2001-05 1969-72		Ast. 637 593 464 391 375 358 337 312 286 277
Charles "Bubba" Wells Zac Schlader Marcel Williams 11.Will Triggs	Season 2000-03 2012- 1994-98 2008-11 2000-03 1999-01 37-89,90-92 5 1993-97 2002-06 2008-10 2010-		Blks 257 164 163 128 105 102 102 96 79 74 64
Total Steals 1. Derek Wright 2. Colby Pierce 3. Anthony Davis 4. Lamonte Ware 5. Donald Tivis 6. Reggie Crenshaw 7. Wes Channels 8. Maurice Hampton 9. Charles "Bubba" Wells 10.Caleb Brown	Season 2004-07 1993-97 2001-05 37-89,90-92 1988-91 1994-98 2006-10 2002-06 5 1993-97 2007-10		Stls 228 195 193 180 179 165 164 160 139 139



New Scoreboard, LED boards for DC

A year after having a new state-of-the-art playing surface installed, the Dunn Center now has a new center-scoreboard assembly that is 21-feet wide and 14 ½-feet tall and weighs more than 9,000 pounds. It consists of four LED video screens that face each court side—the video screens are 9 feet, 5 inches tall and 16 feet, 2 inches wide.

BOARD EDGE: When the Governors gained a 27-25 rebounding edge against Eastern Illinois it was the third straight game the Govs held the rebound advantage.

FREE-DOM: APSU connected on 15 of 21 free throws against Eastern Illinois, with the 71.4 percent representing the first time the Govs shot 70 percent or better at the line in the previous seven games.

BOUNCE BACK: After being held to a season-low five points against Murray State, sophomore center Chris Horton bounced back 20 points on 8-of-11 shooting and 11 rebounds against SIUE. It was the fifth time this season Horton has scored 20 or more points. It also was his season's ninth double-double.

BREAK OUT BROKEN: After the Christmas break, senior guard Travis Betran scored in double figures the first four contests and shot 26 of 49 (53 percent) from the floor in four games, including 16 three pointers. But that hot streak ended in Illinois. Betran went a combined 6-of-20.

DOUBLE-FIGURE REBOUNDS: When Chris Horton grabbed 11 rebounds against Eastern Illinois, it was the 12th time in 19 games he reached double-figure rebounds and the 21st in his two-season career.

NUMBERS TELL THE STORY: When Eastern Illinois out-shot the Govs 53.1 percent to 48.9 percent, it left the Govs 0-7 when the opponent wins the field-goal shooting battle.

RESERVE ENERGY: Before making his first start against SIUE since the Central Michigan game in mid-November, sophomore guard Zavion Williams came off the bench to score double figures in four straight games. During the four-game streak Williams averaged 15.2 ppg, shooting 62.5 percent from the floor.

DIME THROWER: Junior guard Damarius Smith had 10 assists against Southeast Missouri, Jan. 4, his fourth double-digit assist outing



2013-14 OVC PRESEASON POLL

PL Team (1st-place votes)	Points
East	
1. Eastern Kentucky (18)	128
2. Belmont (6)	116
3. Morehead State	74
4. Jacksonville State	72
5. Tennessee State	60
6. Tennessee Tech	42
West	
1. Southeast Missouri (13)	117
Murray State (11)	117
3. Austin Peay	90
4. UT Martin	66
5. Eastern Illinois	58
6. SIUE	44
· · · · · · · · · · · · · · · · · · ·	

2013-14 PRESEASON ALL-OVC

OVC PRESEASON PLAYER OF THE YEAR

Tyler Stone, F, 6-8, 230, Sr., Southeast Missouri

PRESEASON TEAM

Travis Betran %, G, 6-3, 185, Sr., APSU Glenn Cosey %, G, 6-0, 182, Sr., EKU Nino Johnson, F, 6-9, 245, Jr., SEMO Missouri

J.J. Mann, G/F, 6-6, 215, Sr., Belmont

Patrick Miller *&, G, 6-1, 195, Jr., TSU

Tyler Stone, #^@, F, 6-8, 230, Sr., SEMO

Myles Taylor @, F, 6-7, 250, Jr., UT Martin

Will Triggs, F, 6-6, 230, Sr., APSU

Corey Walden, % G, 6-2, 206, Jr., EKU

Brian Williams, G, 6-1, 175, Sr., JSU

KEY: * - 1st team 2012-13, # - 2nd team 2012-13, ^ - 2nd team 2011-12; % - 0VC All-Newcomer team 2012-13; @ All-Newcomer team 2011-12;

& - OVC All-Newcomer team 2010-11;

NCAA RANKINGS

Top 50 Rankings			
Category	Rank	Actual	
Field Goal Percentage	16	48.7	
Assists	45	15.2	
Blocked Shots	34	5.3	
Total Block Shots	27	112	
Total Assists	24	320	
Free Throw Attempts	45	530	
Fouls Per Game	28	16.9	

Category	Individual	Rank	Actual
FG%	Chris Horton	7	61.6%
Rebounds	Chris Horton	17	9.9
Tot Rbds	Chris Horton	9	207
Blocks	Chris Horton	17	3.05
Tot Blks	Chris Horton	11	61
APG	Damarius Smith	21	5.9
Tot Asst	Damarius Smith	23	118
3FG Atts	Travis Betran	26	146
Dbl-dbls	Chris Horton	10	10

of the season. With his three assists against Murray State, he is the Govs' first 100-assist producer since Caleb Brown had 161 in 2010-11. The single-season high for double-digit assists is six by Norman Jackson, set in 1976-77.

MOVING UP ON: Senior guard Travis Betran's 16 points against SEMO gave him 750 points in his Govs career.

RECORD BREAKER: Sophomore center Chris Horton set a school and Dunn Center record with eight blocked shots, Jan. 2, against UT Martin. It broke the record of seven that John Fraley established on March 3, 2011 and Horton had tied five times, including the SIU contest. Nov. 19.

HORTON HEARS A WHO: Sophomore center Chris Horton came two blocks short of recording his first career triple double against UT Martin, Jan. 2. He finished with 16 points, 12 rebounds and a school-record eight blocks. Horton's double-double was his seventh this season.

FIVE ALIVE: In the 81-68 win against UT Martin, the Govs finished with five players (Chris Horton 16, Zavion Williams 16, Travis Betran 15, Will Triggs 15, Damarius Smith 11) in double figures scoring-wise for the first time since turning the feat versus Lipscomb, Dec. 12.

BENCHMADE: Sophomore guard Zavion Williams came off the bench to scored 16 points, tying for the team high, and recorded seven assists, matching his career best, against UT Martin. Williams also collected three steals.

DC MILESTONE: The Governors' 93-57 win against Dalton State was the 350th win in the Dunn Center (350-144, .709).

HEATING UP: Austin Peay's 69.8 percent field-goal percentage (37-53) against Dalton State was the second highest by an OVC team this season, trailing only Morehead State's 72.3 percent shooting against Chattanooga.

CLIMBING THE LADDER: With his nine three-point attempts (six makes) against Dalton State, senior guard Travis Betran became the 17th Gov to reach 300 career three-point attempts.

BETRAIN ROLLING: A game after Cory Arentsen knocked down seven three pointers against East Tennessee, Travis Betran tied his career single-game high for three-pointers made with six (Southeast Missouri, Jan. 3, 2013) against Dalton State.

TRIGGSANOMICS: Will Triggs' four rebounds against Dalton State propelled him past 500 in his career, making him the 27th Gov to pass that milestone.

DEE DEE DISHES: Junior guard Damarius Smith tied his career high with 12 assists against Dalton State. He originally set the mark against Liberty, Dec. 14. It was the third time this season he has recorded double-digit assists.

ASSISTED LIVING: The Govs' 27 assists against Dalton State shattered their season best 22, set against Oakland City in the opener. The 27 assists were the most by the Govs since they had 30 against Brescia, Dec. 28, 2010.

JUMP FORWARD: After shooting 23 of 31

GOVS VS. 13-14 OPPONENTS	
School	W- L
Belmont	30-10
Cal State Northridge	0- 1
Central Michigan	0- 1
Dalton State	1- 0
Foot Tonnogoo	20.40

Daitori State	<u> </u>
East Tennessee	30-40
Eastern Illinois	24-14
Eastern Kentucky	60-49
Jacksonville State	17- 3
Liberty	1- 1
Lipscomb	40-31
Memphis	4-19
Montana State	1- 0
Morehead State	51-52
Murray State	41-78
Oakland City	4- 0
Samford	15- 7
Southern Illinois	6- 9
SIU Edwardsville	2- 2

LOOS VS. 13-14 OPPONENTS

33-18

69-25

43-27

69-69

1-14

8-8

Southeast Missouri

Tennessee Martin

Tennessee State

Tennessee Tech

Youngstown State

Vanderbilt

School	W- L
Belmont	15- 11
Cal State Northridge	0- 1
Central Michigan	0- 1
Dalton State	1- 0
East Tennessee	2- 4
Eastern Illinois	24-14
Eastern Kentucky	34-17
Jacksonville State	17- 3
Liberty	1- 1
Lipscomb	7- 12
Memphis	1- 9
Montana State	1- 0
Morehead State	27-20
Murray State	19-34
Oakland City	4- 0
Samford	12-6
Southern Illinois	2- 5
SIU Edwardsville	2-2
Southeast Missouri	33-18
Tennessee Martin	31-11
Tennessee State	30-18
Tennessee Tech	30-25
Vanderbilt	0-8
Youngstown State	2- 0



(74 percent) against Vanderbilt, Lipscomb and East Tennessee, sophomore center Chris Horton saw his shooting percentage rise to 62.5..

CORY MEASURES: Cory Arentsen's seven three pointers against East Tennessee not only were a career best but were the most by a Governor since TyShwan Edmondson had seven against Tennessee State, Jan. 15, 2011.

CAREER HIGH: Cory Arentsen's 21 points against ETSU not only was his first career 20-point contest but only his second career double-digit effort as well.

BOOP A DOOP: Sophomore forward Serigne Mboup came off the bench to score a careerhigh 10 points on 4-of-6 shooting against ETSU. He tied his career-best with six rebounds. After setting a personal mark for minutes played with 15 against Lipscomb, he bested it with 19 minutes at East Tennessee. For the pre-Christmas week, Mboup played 44 minutes off the bench, scoring 18 points while grabbing 16 rebounds.

SOPHOMORE RUSH: APSU's top three scorers (Chris Horton 23, Cory Arentsen 21, Serigne Mboup 10) against East Tennessee were sophomores.

OVC AWARD: Sophomore Chris Horton put together his season's sixth double-double with 16 points, going 8-of-11 from the floor, and 10 rebounds against Vanderbilt. It backed up his OVC Player of the Week effort of 21 points, and 11 rebounds against Liberty. Horton also blocked four shots. It was Horton's first career OVC Player of the Week honor after earning OVC Freshman of the Week nine times a year ago.

DIME DELIVERY: For the second time this

season, junior guard Damarius Smith posted a double-digit assist total, with a career-high 12 against Liberty. It was the highest total posted by a Gov since Derek Wright had 12 assists at UT Martin, Jan. 3, 2008.

20-20: Travis Betran's 23 points and Chris Horton's 21 against Liberty marked the first time two Govs scored 20 since Will Triggs and Travis Betran had 20 each against Morehead State, Jan. 9, 2013.

THIEVERY: With 12 thefts against Samford, Dec. 7, it was the second time this season the Govs reached double-digit steals. They had 14 steals in their loss at Memphis in mid-November.

MOVING UP: Senior guard Travis Betran hit four three-point field goals versus ETSU giving him 101 total in his career. He became the 19th Gov to record at least 100 career threes.

COACHING MILESTONE: The Governors' 88-86 win against Youngstown State was the 375th Austin Peay win for head coach Dave Loos.

DEALING DIMES: Damarius Smith's 10 assists against YSU were the most by a Gov since Caleb Brown had 10 against Chattanooga, Jan. 3, 2011.

HORTON EARNS HONOR: Sophomore center Chris Horton was named to Central Michigan all-tourney team. In three games, he averaged 15.3 points and 8.7 rebounds. He shot 68 percent from the floor and 73 percent from the free throw line. He also had eight blocks.

CAREER NIGHT: Horton capped his strong week by stepping to the forefront against Montana State, scoring a career-high 23 points. **BOUNCE BACK EFFORT:** Redshirt sopho-

from a costly late-game turnover in the Govs' loss to Cal State Northridge, scored an APSU career-best 21 points off the bench. His college career high is 28 points against SIU Edwards-ville when playing for Lipscomb in 2011-12.

MAKING A POINT: A night after scoring 11

more guard Zavion Williams, bouncing back

MAKING A POINT: A night after scoring 11 points and dishing out four assists against Cal State Northridge in his first point-guard start, Damarius Smith was even better against Montana State. He finished with 16 points, nine rebounds and a team-best six assists.

RECORD BREAKER: With Chris Horton blocking seven shots and fellow sophomore Preston Herring batting away three more, the Govs finished the contest with 13 blocks against SIU. It not only was the Dunn Center record for blocks but also the program mark. The previous mark was 11, originally set in 2003 against UT Martin and tied in 2010 against Brescia.

GOVS ADD HIGH SCORING PREP GUARD: Guard Josh Robinson, who was the second-leading 2012-13 scorer in the St. Louis Metro area, signed a national letter of intent to play basketball at APSU. The 6-3, 180-pound Robinson averaged 25.4 ppg as a junior for St. Mary's High School, shooting 49 percent from the floor (234 of 477) and 33 percent (49 of 150) from three-point range. He also got to the free throw line 185 times (average of 7.1 per game), connecting on 78 percent of those free tosses. In fact, he went from being a 64.5 percent free-throw shooter as a sophomore to nearly 80 percent a year later.

THE LAST TIME

APSU Player 40+ points

Derek Wright (43), at SoutheaBst Missouri (1/29/08)

APSU Player 30+ Pts

Travis Betran (30), vs. Southeast Missouri (1/3/13)

Opponent 30+ Pts

Jarekious Bradley (30), Southeast Missouri (1/4/14)

APSU two players 20+ points

Chris Horton (23), Cory Arentsen vs. East Tennessee (12/21/13)

APSU freshman 25+ points

Will Triggs (25), at Tennessee Tech (2/7/11)

APSU 20+ points in half

Will Triggs (21), second half, at Southeast Missouri (1/3/13)

APSU six players in double figures

Brown (16), Edmondson (21), Baker (14), Fraley (11), Terry (12), Campbell (20), at Lipscomb (11/18/10)

APSU five players in double figures

Horton (16), Williams (16), Betran (15), Triggs (15), Smith (11) vs. UT Martin (1/2/14)

APSU 3 reserves in double figures

Herdie Lawrence (19), Justin Blake (11), Chris Freeman (10) vs. UT Martin (2/23/12)

APSU 15+ rebounds

Chris Horton (17) vs. Oakland City (11/8/13)

APSU 2 rebounders in double figures

Melvin Baker (13), John Fraley (13), Youngstown State (2/18/12)

APSU 3 rebounders in double figures

Edmondson (11), Triggs (11), Fraley (10), Eastern Illinois (2/24/11)

APSU 10+ assists

Damarius Smith (10) vs. Southeast Missouri, (1/4/14)

APSU 5+ steals

Zavion Williams (5) at Samford (12/7/13)

APSU 6+ 3-pointers

Travis Betran (6) vs. Dalton State (12/30/13)

APSU 5+ blocks

Chris Horton (5) vs. Jacksonville State (1/23/14)

APSU player with a double-double

Will Triggs, 17 points, 13 rebounds,vs. Tennessee Tech (1/25/14)

APSU player with a triple-double

Trenton Hassell, 27 points, 13 rebounds, 12 assists, UT Martin (2/22/01)

Two APSU players with double-double

TyShwan Edmondson 22 points/10 rebounds; Melvin Baker 17 points/11 rebounds, at Memphis (12/16/10)

APSU made 12 or more 3FGs

12 vs, Utah Valley (12/28/12)

APSU scored 100+ points

Berea, 108-53 (11/28/12)

Opponent scored 100+ points

Southeast Missouri, L 108-81, (2/28/13)

APSU won in overtime

vs. Morehead State, 86-82 (1/9/13)

APSU lost in overtime

vs. Cal State Northridge, 80-77 (11/22/13)

APSU won in double OT

Southeast Missouri, 67-64, 2/05/00

APSU lost in double OT

Morehead State, 67-65, 3/07/09 (OVC tourney championship game)

Last APSU player to hit game-winning shot in final second.

Travis Betran (buzzer), 84-81, Morehead State (1/9/12)





Dave Loos

Head Coach

24th APSU Season, Memphis

Dave Loos is in his 24th APSU season, the longest coaching tenure in APSU basket-ball history. The dean of Ohio Valley Conference coaches owns a 380-345 Govs record and 462-398 overall mark in his 27th season. His 454 wins entering the season ranked 28th among all active Division I coaches. It also includes Loos' 82-53 mark at Christian Brothers (Memphis).

Loos' 320th APSU win, Dec. 9, 2009, moved him past former Murray State and UT Martin coach Cal Luther (319 wins) as the OVC's all-time wins leader. In 2008-09, he moved past legendary Western Kentucky coach E.A. Diddle into second place.

Loos also owns 238 OVC victories during his impressive tenure and is 81 games (238-157) above .500 during his 23 seasons, even after an inauspicious 16-26 mark in the first three seasons.

Under Loos, the Govs have had 13 winning seasons in the last 18 years, including the 2007-08 team's 24-11 mark.

His 2006-07 OVC Coach of the Year honor was his fifth such honor. He is the only coach in APSU history to earn more than one OVC "Coach of the Year" honor and is the only coach in OVC history to win five such honors. He also was named the 2002-03 Tennessee Sports Writers Association "Coach of the Year."

When the Governors played at Tennessee State, Jan. 30, 2012, it was Loos' 800th game as a college head coach.

He has coached such notables as Charles "Bubba" Wells, APSU's all-time scoring leader and former NBA player who now is a Governors assistant, and Trenton Hassell, who played nine NBA seasons. Loos, in fact, has coached Austin Peay's top three career scoring leaders—Wells, guard Nick Stapleton and forward Drake Reed, the three-time first-team All-OVC player who now is playing in Libya.

Loos stepped down as APSU athletics director last April after serving 16 seasons in the position.

LOOS' CAREER RECORD BY YEAR

Year	School	Overall Record	Pct.	Confe Record	erence Se Pct.	ason Finish	Tourney Finish	Postseason	Awards/Notes
1982-83	Christian Brothers	16-14	.533	NCCOIG	100	1 1111311	t3rd(1-1)	NAIA District 1st rd.	Awards/ Notes
1983-84	Christian Brothers	21-15	.583	9-5	.643		1st (3-0)	NAIA District r/u	
1984-85	Christian Brothers	25-10	.714	12-2	.857	1st	1st (3-0)	NAIA District 1st rd.	VSAC, NAIA District 24, Area V Coach of Year
1985-86	Christian Brothers	20-14	.588			2nd	(2-1)	NAIA District 1st rd.	
1990-91	Austin Peay	15-14	.517	6-6	.500	t-3rd	0-1		OVC Coach of the Year
1991-92	Austin Peay	11-17	.393	6-8	.429	t-5th	0-1		
1992-93	Austin Peay	7-20	.259	4-12	.250	t-8th	0-1		
1993-94	Austin Peay	11-16	.407	10-6	.625	3rd	0-1		
1994-95	Austin Peay	13-16	.448	8-8	.500	5th	2nd (2-1)		
1995-96	Austin Peay	19-11	.633	10-6	.625	3rd	3-0	NCAA 1st Round	OVC Coach of the Year
1996-97	Austin Peay	17-14	.548	12-6	.500	t-1st	2nd (2-1)		
1997-98	Austin Peay	17-11	.607	11-7	.625	4th	1-1		
1998-99	Austin Peay	11-16	.407	9-9	.500	t-3rd	0-1		
1999-00	Austin Peay	18-10	.643	11-7	.611	t-3rd	0-1		
2000-01	Austin Peay	22-10	.688	10-6	.625	4th	2nd (2-1)		
2001-02	Austin Peay	14-18	.438	8-8	.500	4th	1-1		
2002-03	Austin Peay	23-8	.742	13-3	.813	t-1st	1st (3-0)	NCAA 1st Round	OVC Coach of the Year
2003-04	Austin Peay	22-10	.688	16-0	1.000	1st	2nd (2-1)	NIT 2nd round	OVC Coach of the Year
2004-05	Austin Peay	13-19	.406	9-7	.563	t-5th	2nd (2-1)		
2005-06	Austin Peay	17-14	.548	11-9	.550	t-5th	0-1		
2006-07	Austin Peay	21-12	.636	16-4	.800	1st	2nd (2-1)	NIT 1st Round	OVC Coach of the Year
2007-08	Austin Peay	24-11	.706	16-4	.800	1st	1st (3-0)	NCAA 1st Round	
2008-09	Austin Peay	19-14	.576	13-5	.722	t-2nd	2nd (2-1)	CBIT 1st Round	
2009-10	Austin Peay	17-14	.548	11-7	.611	t-3rd	0-1		
2010-11	Austin Peay	20-14	.588	13-5	.706	t-2nd	1-1	CBI 1st Round	
2011-12	Austin Peay	12-20	.375	8-8	.500	t-6th	0-1		
2012-13	Austin Peay	8-23	.268	4-12	.250				
2013-14	Austin Peay	9-12	.429	3-4	.428				
Career	28 Seasons	462-398	.537						
Austin Pea	24 Seasons	380-345	.524	238-157	.603				

LOOS QUICK FACTS



FULL NAME: Dave Loos BORN: March 5, 1947 HOMETOWN: St. Louis, Mo. HIGH SCHOOL: Mehlville, 1965 ALMA MATER: Memphis, 1970

PLAYING CAREER: Dave Loos Memphis basketball, point guard, 1966-69

Memphis baseball, shortstop, 1967-69; All-Missouri Valley, 1969

COACHING CAREER:

Memphis State University, Graduate Assistant (1970); Christian Brothers University, Assistant Coach and Head Baseball Coach (1971-74); Christian Brothers University, Head Coach (1982-86); Memphis State University, Assistant Coach (1986-90); Austin Peay State University, Head Coach (1990-present)

CAREER HIGHLIGHTS: Five-time OVC Coach of the Year 1990-91, 1995-96, 2002-03, 2003-04, 2006-07... Tennessee Sportswriters Assocation Coach of the Year, 1995-96 and 2002-03...Inducted into the Memphis (M-Club) Athletic Hall of Fame, 2002...Inducted into Missouri Basketball Coaches Hall of Fame, 2007... Inducted into APSU Athletics Hall of Fame, 2008.

LOOS-LEAF NOTEBOOK

MEMBER OF FOUR HALLS OF FAME: APSU head coach Dave Loos was inducted into the Austin Peay Athletics Hall of Fame, Feb. 16, 2008. It was the fourth athletics-related Hall of Fame to honor him. In Spring 1997, Loos was inducted into the St. Louis Amateur Baseball Hall of Fame; Loos was a former prep and amateur baseball star in Missouri during the 1960s and later coached American Legion baseball in the city. A former two-sport star (baseball and basketball) in college, he was inducted into the Memphis (M-Club) Athletic Hall of Fame in Fall 2002. In June 2007, Loos was inducted into the Missouri Basketball Coaches Hall of Fame.

RECORD SURPASSED: APSU head coach Dave Loos, who surpassed the career Austin Peay wins mark in 2007, now owns the record for wins coaching in the OVC. Loos now has 371 wins. In 2008-09, Loos became only the second coach in league history to accumulate 300 wins as an OVC coach. He entered 2009-10 with 314 wins, needing six victories to surpass Cal Luther, who recorded 319 wins while coaching at both Murray State (1958-74) and UT Martin (1992-99). Loos surpassed the mark, Dec. 9, at Ohio. Loos also owns the record for wins while at a single league school.

LOOS TENURE ENDS AS NCAA COMMITTEE MEMBER: In December, 2008, Dave Loos was appointed to the NCAA Division I Men's Basketball Issues Committee. His appointment ended Sept. 1, 2012. The NCAA Division I Men's Basketball Issues Committee is charged with oversight of all issues pertaining to NCAA Division I men's basketball. The committee works closely with the National Association of Basketball Coaches (NABC) on legislation and other issues, as well as the National Basketball Association and USA Basketball. The committee's primary duties are to ensure the appropriate oversight of the sport, with an emphasis on recruiting activities and to enhance the development and public perception of the sport. The committee also makes policy recommendations per topics unrelated to legislative and playing rules issues.



Dave Loos became the program's all-time winningest coach in Winter 2007, surpassing the legendary Dave Aaron (258 wins, 1946-62). As a result of his accomplishment, outgoing president, Dr. Sherry Hoppe, at the behest of several boosters, had the playing floor named Dave Loos Court.

LOOS STEPS DOWN AS APSU ATHLETICS

DIRECTOR: For the first time since 1997, Dave Loos will have just one title beside his name... basketball coach. In April, Loos stepped down as APSU's athletics director after serving 16

Loos Career Coaching Milestones

FIRST WIN NOV. 15, 1982 CHRISTIAN BROTHERS 53, TENN. WESLEYAN 48

50TH WIN JAN. 19, 1985 CHRISTIAN BROTHERS 64, DAVID LIPSCOMB 61

100TH WINAUSTIN PEAY 71, TENNESSEE MARTIN 64

150TH WIN FEB. 10, 1996 AUSTIN PEAY 84, SOUTHEAST MISSOURI 71

200TH WIN FEB. 4, 1999 AUSTIN PEAY 82, MOREHEAD STATE 69

250TH WIN JAN 31, 2002

AUSTIN PEAY 86, EASTERN ILLINOIS 64

300TH WIN MARCH 2, 2004

AUSTIN PEAY 75, TENNESSEE STATE 71

341ST WIN JAN. 13, 2007

259TH APSU WIN TO BECOME PROGRAM'S ALL-TIME WINNINGEST BASKETBALL COACH AUSTIN PEAY 68, SOUTHEAST MISSOURI 67

350TH WIN FEB. 12, 2007 AUSTIN PEAY 89, TENNESSEE STATE 44

400TH WIN DEC. 3. 2009

AUSTIN PEAY 76, SOUTHEAST MISSOURI 71 (OT)

402ND WIN320TH APSU WIN TO BECOME OVC'S ALL-TIME WINNINGEST COACH

AUSTIN PEAY 68, OHIO 66

432ND WIN FEB. 26, 2011

AUSTIN PEAY 75, SOUTHEAST MISSOURI 52 350TH APSU VICTORY

457TH NOV. 30, 2013

AUSTIN PEAY 88, YOUNGSTOWN STATE 86 375TH APSU VICTORY years as the department's athletics director. Since 2006, he was the only Division I basketball coach who also served in the department's top athletics administrator's position. He was at the forefront of APSU return to scholarship football just five years ago after spending more than a decade in non-scholarship status. Yet, perhaps one of his greatest sources of pride as Athletics Director came in both 2002-03 and 2008-09 when APSU's Athletic Department was awarded the OVC Academic Achievement Banner as the league's top academic program. The Governors/Lady Govs captured 33 OVC championships with Loos as the program's athletics director.

LOOS CHANGE

- 38 All-OVC selections, including 19 first teamers
- Three OVC Players of the Year
 - · Charles "Bubba" Wells, 1996-97
 - Trenton Hassell, 2000-01
 - Drake Reed, 2005-07
- Two All-Americans
 - Bubba Wells, 1996-97, Athlon Preseason third team
 - Trenton Hassell, 2000-01, Playboy
- Two NBA Draftees
- Bubba Wells, Dallas Mavericks, 2nd round, 1997
- Trenton Hassell, Chicago Bulls, 2nd round, 2001
- 28 Professional Players, 4 currently
 - Bubba Wells, Dallas Mavericks (1997-98), Chicago Bulls (1998-99)
 - Trenton Hassell, Chicago Bulls (2001-03);
 Minnesota Timberwolves (2003-07);
 Dallas Mavericks (2007-08),
 New Jersey Nets (2008-10)

2013-14 NUMBERS BREAKDOWN

REHIND THE NUMBERS

DAVE LOOS RECORD I	N
Dave Loos record at Austin Peay	in
1-point games	18-10
2-point games	24-28
3-point games	32-27
4-point games	26-21
5-point games	19-17
	26-17
6-point games	
7-point games	15-19
8-point games	16-11
9-point games	12-17
10-point games	11-23
11-point games	15-11
12-point games	11-12
13-point games	16-7
14-point games	11-16
15-point games	21-8
16-point games	14-11
17-point games	6-12
18-point games	11-11
19-point games	5-9
20-point games	5-7
21-point games	5-7
22-point games	12-8
23-point games	9-3
24-point games	9-2
25-point games	3-4
26-point games	3-2
27-point games	3-2
	3-2
28-point games 29-point games	2-2
30-point games	3-1
31-point games	2-5
32-point games	1-0
33-point games	3-1
34-point games	1-1
35-point games	0-3
36-point games	2-0
37-point games	0-1
38-point games	0-1
39-point games	0-2
40-point games	0-0
41-point games	0-0
42-point games	0-1
43-point games	0-1
44-point games	0-0
45-point games	1-1
46-point games	0-1
47-point games	0-0
48-point games	0-0
49-point games	0-0
50-point games	0-0
51-point games	0-0
52-point games	0-0
53-point games	0-0
54-point games	0-0
55-point games	3-0
60-point games	2-0


Irms Balla Controlled (including OT	
Jump Balls Controlled (including OT Austin Peay	18
Opponents	4
оррононо	
How APSU's First Points Were Score	
Lay-up	9
Jump Shot	0
Free Throw Putback	3
Three-Pointer	9
Dunk	2
Who Scored APSU's First Points	
Travis Betran	<u>5</u>
Will Triggs	
Ed Dyson Chris Horton	<u>4</u> 6
Damarius Smith	2
Preston Herring	1
T testori i terring	<u>_</u>
Games as Leading Scorer	13-14/Career
Ed Dyson	3/3
Travis Betran	9/26
Will Triggs	5/11
Cory Arentsen	0/1
Chris Horton	6/7
Zavion Williams	1/1
Games as Leading Rebounder	13-14/Career
Chris Horton	20/38
Will Triggs	4/23
Chris Freeman	1/7
Jeremy Purvis	0/1
Preston Herring	0/1
Damarius Smith	1/1
Games as Assists Leader	13-14/Career
Damarius Smith	15/15
Travis Betran	2/12
Will Triggs	0/8
Cory Arentsen	0/1
Jeremy Purvis	0/4
Chris Horton	0/1
Zavion Williams	6/10
Ed Dyson	1/1
Fred Garmon	1/1
Double-Doubles	13-14/Career
Chris Horton	9/16
Will Triggs	1/5
Chris Freeman	0/2
D. M. Fir. of Occiden	40.44/0
Double-Figure Scoring	13-14/Career
Will Triggs Travia Petrop	13/44 13/39
Travis Betran Chris Horton	15/26
Zavion Williams	9/9
Chris Freeman	1/8
Damarius Smith	7/7
Ed Dyson	5/5
Cory Arentsen	1/2
Thomas Greer	0/2
Jeremy Purvis	0/2
Preston Herring	0/1
Serigne Mboup	1/1
20-Point Games	13-14/Career
Travis Betran	5/16
Chris Horton	5/6
Will Triggs	0/4
Cory Arentsen	1/2
Zavion Williams	2/2
10 Pahaund Camaa	12 14/0
10-Rebound Games	13-14/Career
Chris Horton Will Triggs	12/21 1/5
Chris Freeman	0/2
	012
3-Block Games	13-14/Career
Chris Horton	12/28

Chris Freeman

1/1

FIELD GOAL SHOOTING They outshoot their opponent......9-4 Their opponent outshoots them......0-8 They shoot the same0-0 Opponent shoots 45 percent or better......3-9 They shoot below 45 percent1-5 FREE THROW SHOOTING They attempt more free throws than their opponent......8-5 They attempt fewer free throws than their opponent......1-6 They attempt the same number of free throws......0-1 They make more free throws than their opponent............7-5 They make fewer free throws than their opponent.........2-7 They make the same number of free throws0-0 REBOUNDING They out-rebound their opponent4-6 They are out-rebounded by their opponent5-6 They are equal in rebounding......0-0 **TURNOVERS** They commit fewer turnovers than opponent4-4 They commit more turnovers than opponent......5-8 They commit same number of turnovers0-0 AT HALFTIME They lead at half......6-4 They trail at half......3-6 They are tied at half......0-2 They go into overtime0-1 OPPOSITION SCORING The opposition scores less than 60 points0-2 The opposition scores 70-79 points......4-2 The opposition scores 100+ points......0-0 **GOVS SCORING** The Govs score less than 60 points0-2 The Govs score 60-69 points0-5 The Govs score 90-99 points1-0 The Govs score 100+ points0-0 INSIDE THE POINTS The Govs have more points in the paint......7-6 The Govs have fewer points in the paint2-5 The Govs have same number of points in the paint......0-1 The Govs have more points off turnovers4-3 The Govs have fewer points off turnovers......5-9 The Govs have same number of points off turnovers......0-0 The Govs have more second-chance points2-3 The Govs have fewer second-chance points7-8 The Govs have same second-chance points0-1 The Govs have more bench points......4-3 The Govs have fewer bench points4-7 The Govs have same number of bench points.....1-2 RECORD BY MONTH November.....4-3 February0-0 March......0-0 RECORD BY DAY Monday......1-0 Tuesday......1-1 Wednesday......0-1 Thursday......1-4 Friday......1-1 Saturday5-4 Sunday0-0

GOVERNORS WHEN...





ORY ARENTSEN

6-5 • 185 • Sophomore • Guard Breese, III. (Mater Dei HS)


CAREER AUSTIN PEAY STATISTICS

Year	GP	GS	Min	Avg	FG	FGA	Pct	3G	3GA	Pct	FT	FTA	Pct	Off	Def	Tot	Avg	PF	FO	Ast	TO	Blk	Stl	Pts	Avg
2012-13	31	1	393	12.7	39	87	.448	31	68	.456	11	16	.688	9	43	52	1.7	18	0	26	20	0	14	120	3.9
2013-14	20	3	224	11.2	23	63	.365	20	56	.357	5	6	.833	10	26	36	1.8	15	0	18	8	2	9	71	3.6
TOTAL	51	4	617	12.1	62	150	.413	51	124	.411	16	22	.727	19	69	88	1.7	33	0	44	28	2	23	191	3.8

- Connected 3-5 3 FGs in season opener against Oakland City in scoring nine points in only 12 minutes.
- Made it two straight games with at least one three-pointer by connecting for one against Memphis.
- Knocked down 3-4 first-half 3FGs against Central Michigan. Also had 3 rebounds.
- Came off the bench for career-best 21 points, all coming on 7 three-pointers, at East Tennessee State.
- Making season's start in Ed Dyson's absence, scored 7 points, grabbed a career-high 7 rebounds and dished out 5 assists against Dalton State.
- Connected on two three-pointers off the bench at SIU Edwardsville, adding 2 assists, 2 steals and 3 rebounds in a season-high 24 minutes.
- Scored 7 points most since Dec. 30 against Jacksonville State.

2013-14 GAI	Min	FGM		3GM			Pct	Off-Tot	PF	Α	TO	Blk	StI	Pts
Oakland City	12	_	.600		.600		.000		0	0	0	0	0	9
at Memphis	13	_	.250		.250	0-0	.000	0-2	1	2	0	0	1	3
SIU	4		.000		.000		.000		1	0	0	0	0	0
at CMU	16	3-5	.600	3-4	.750	0-0	.000	0-3	1	0	1	1	0	9
CSN	4	0-3	.000	0-3	.000	0-0	.000	0-1	0	0	0	0	0	0
Montana State	0+	0-0	.000	0-0	.000	0-0	.000	0-0	0	0	0	0	0	0
at YSU	3	0-1	.000	0-1	.000	0-0	.000	0-1	1	0	0	0	0	0
ETSU	2	0-0	.000	0-0	.000	0-0	.000	0-0	1	0	1	0	0	0
at Samford	4	0-2	.000	0-2	.000	0-0	.000	1-1	0	0	0	0	0	0
Liberty	7	0-1	.000	0-1	.000	0-0	.000	0-0	2	0	0	0	0	0
at Vanderbilt	DNP													
Lipscomb	8	0-1	.000	0-0	.000	0-0	.000	1-3	0	2	0	0	0	0
at ETSU	22	7-10	.700	7-10	.700	0-0	.000	0-2	3	3	1	1	1	21
Dalton State	23	3-9	.333	1-7	.142	0-0	.000	2-7	1	5	0	0	1	7
UT Martin	23	1-6	.167	1-6	.167	0-0	.000	3-6	0	0	1	0	1	3
SEM0	12	1-1	1.000	1-1	1.000	0-0	.000	0-0	0	0	1	0	1	3
at Murray State	1	0-0	.000	0-0	.000	0-0	.000	0-0	0	0	0	0	0	0
at SIUE	24	2-4	.500	2-4	.500	0-0	.000	0-0	1	2	2	0	2	6
at EIU	29	0-3	.000	0-2	.000	3-4	.750	3-4	1	3	1	0	2	3
Jax State	14	2-5	.400	1-3	.333	2-2	1.000	0-1	1	0	0	0	0	7
TTU	3	0-0	.000	0-0	.000	0-0	.000	0-0	1	1	0	0	0	0
Murray State <at< td=""><td>TSU</td><td></td><td></td><td></td><td></td><td></td><td></td><td></td><td></td><td></td><td></td><td></td><td></td><td></td></at<>	TSU													
at Belmont`r5t4	9													
EIU														
SIUE														
at Morehead St.														
EKU														
at SEMO														
at UT Martin														

SCORING	21 at East Tennessee State (12/21/13)
FGM	7 m.r. at East Tennessee State (12/21/13)
FG%	.777 (7-9) vs. Berea (11/28/12)
3FGM	7 at East Tennessee State (12/21/13)
3FGA	10 at East Tennessee State (12/21/13)
FTM	4 at Eastern Illinois (2/14/13)
FT%	1.000 (2-2) m.r. vs. Jacksonville State (1/23/14)
REB	7 vs. Dalton State (12/30/13)
AST	5 vs. Dalton State (12/30/13)
STL	2 m.r. at Eastern Illinois (1/18/14)
BLK	1 m.r. at East Tennessee State (12/21/13)
MIN 2013-14 SCORING	29 at Eastern Illinois (1/18/14) SEASON BESTSsame
2013-14 SCORING	SEASON BESTSsame
2013-14 SCORING FGM	SEASON BESTSsamesame
2013-14 SCORING FGM FG%	SEASON BESTSsamesame700(7-10) at East Tennessee State (12/21/13)
2013-14 SCORING FGM	SEASON BESTSsamesamesame .700(7-10) at East Tennessee State (12/21/13)same
2013-14 SCORING FGM FG% 3FGM	SEASON BESTSsamesame700(7-10) at East Tennessee State (12/21/13)
2013-14 SCORING FGM FG% 3FGM 3FGA	SEASON BESTSsamesame700(7-10) at East Tennessee State (12/21/13)samesame
2013-14 SCORING FGM FG% 3FGM 3FGA FTM	SEASON BESTSsamesamesamesamesamesamesamesamesamesame
2013-14 SCORING FGM FG% 3FGM 3FGA FTM FT%	SEASON BESTSsamesamesamesamesamesamesamesamesamesame 3at Eastern Illinois (1/18/14) 1.000(2-2) vs. Jacksonville State (1/23/14)
2013-14 SCORING FGM FG% 3FGM 3FGA FTM FT% REB	SEASON BESTSsamesamesamesamesamesamesame 3at Eastern Illinois (1/18/14) 1.000(2-2) vs. Jacksonville State (1/23/14)same
2013-14 SCORING FGM FG% 3FGM 3FGA FTM FT% REB	SEASON BESTSsamesamesamesamesamesamesame 3at Eastern Illinois (1/18/14) 1.000(2-2) vs. Jacksonville State (1/23/14)samesame
2013-14 SCORING FGM FG% 3FGM 3FGA FTM FT% REB AST STL	SEASON BESTSsamesamesamesamesame 3at Eastern Illinois (1/18/14)samesame 2m.r. at Eastern Illinois (1/18/14)



JRAVIS BETRAN

6-3 • 185 • Junior • Guard Harlem, N.Y. (Kilgore College)

CAREER AUSTIN PEAY STATISTICS


Year	GP	GS	Min	Avg	FG	FGA	Pct	3G	3GA	Pct	FT	FTA	Pct	Off	Def	Tot	Avg	PF	FO	Ast	TO	Blk	Stl	Pts	Avg
2012-13	31	31	1072	34.6	178	414	.430	84	204	.412	92	109	.844	14	55	69	2.2	49	0	84	80	9	40	532	17.2
2013-14	21	21	661	31.5	90	243	.370	52	146	.356	50	58	.862	3	25	28	1.3	23	0	44	49	2	13	282	13.4
TOTAL	52	52	1733	33.3	268	657	.408	136	350	.389	142	167	.850	17	80	97	1.9	72	0	128	129	11	53	814	15.7

- OVC leading returning scorer struggled in opener in scoring just 5 points on 1-7 FG shooting against Oakland City.
- Snapped scoring slump with 16 points vs. Southern Illinois.
 Connected on go-ahead three-point play with 1:02 left.
- Matched SIU numbers with 16 points, including 5-13 FGs.
- Scored 17 points on 5-18 FGs vs. Cal State Northridge.
 Matched career-high with 15 3FG attempts.
- Torched Youngstown State for season-high 24 points, including 7-for-7 from the free-throw line.
- Went for 20 points in the following matchup against ETSU, hitting a season-high four three-pointers.
- Season-best 6-for-11 shooting night against Liberty, leading the Govs with 23 points, including 4 three-pointers.
- Equaled season-high with 24 points on 9-for-13 shooting and career-high tying 6 three-pointers against Dalton State.
- Nailed 4 three-pointers en route to 15 points in 27 minutes before a back injury forced him from the OVC opener against UT Martin.

- Hit three-pointer to give the Govs lead for good in comeback win against Southeast Missouri; he finished with 16 points against the Redhawks.
- · Tied for team high with 17 points at Murray State.
- Hit 4 three-pointers and was 8-for-8 from the free-throw line in a 20-point outing against Tennessee Tech, his season's fifth 20-point peformance.

Opponent		FGM		3GM	_		Pct	Off-Tot	PF	Α	TO	Blk	StI	Pts
Oakland City	18	_	.143	_	.200		1.000	_	1	5	1	0	1	5
at Memphis	28		.222	1-5	.200	0-0	.000	0-0	1	1	3	0	0	5
SIU	36	5-13	.384	2-7	.286	4-6	.667	0-1	1	2	2	0	2	16
at CMU	34	5-13	.384	3-8	.375	3-4	.750	0-0	1	2	3	0	0	16
CSN	41	5-18	.278	3-15	.200	4-4	1.000	0-2	0	2	2	0	1	17
Montana State	15	0-3	.000	0-3	.000	0-0	.000	0-0	1	1	1	0	0	0
at YSU	38	7-17	.412	3-6	.500	7-7	1.000	0-3	3	1	4	0	1	24
ETSU	34	6-16	.375	4-10	.400	4-4	1.000	0-3	0	1	7	1	1	20
at Samford	26	5-14	.357	2-9	.222	1-3	.333	0-2	2	3	3	0	1	13
Liberty	36	6-11	.545	4-6	.667	7-8	.875	0-3	0	1	0	1	1	23
at Vanderbilt	29	3-13	.230	1-4	.250	1-1	1.000	0-1	1	0	0	0	1	8
Lipscomb	37	3-11	.272	2-8	.250	3-3	1.000	0-2	3	1	6	0	0	11
at ETSU	21	2-8	.250	1-5	.200	0-0	.000	0-2	0	1	2	0	0	5
Dalton State	27	9-13	.692	6-9	.667	0-0	.000	1-2	0	6	1	0	1	24
UT Martin	27	5-11	.455	4-7	.571	1-1	1.000	0-0	2	3	0	0	0	15
SEM0	36	5-13	.384	3-7	.429	3-4	.750	0-1	2	2	1	0	0	16
at Murray State	39	7-12	.583	3-5	.600	0-1	.000	0-0	1	3	2	0	0	17
at SIUE	36	3-11	.272	1-6	.167	2-2	1.000	1-2	0	3	3	0	0	9
at EIU	35	4-12	.333	3-9	.333	0-0	.000	0-0	0	3	0	0	0	11
Jax State	31	3-10	.300	1-5	.200	0-0	.000	1-2	1	2	4	0	2	7
πυ	36	4-8	.500	4-7	.571	8-8	1.000	0-0	3	1	4	0	1	20
Murray State														
at TSU														
at Belmont														
EIU														
SIUE														
at Morehead St.														
EKU														
at SEMO														
at UT Martin														

CAREER BEST	re
SCORING	30 at Southeast Missouri (1/3/13)
FGM	12 at Southeast Missouri (1/3/13)
FG%	.692 (9-13) vs. Dalton State (12/30/13)
3FGM	6 m.r. vs. Dalton State (12/30/13)
3FGA	15 m.r. vs. Cal State Northridge (11/22/13)
FTM	10 at UT Martin (1/5/13)
FT%	1.000 (10-for-10) at UT Martin (1/5/13)
REB	6 vs. Western Carolina (11/20/12)
AST	6 m.r. vs. Dalton State (12/30/13)
STL	3 m.r. vs. Eastern Illinois (1/19/13)
BLK	2 m.r. at Jacksonville State (1/24/13)
MIN	41 m.r. vs. Cal State Northridge (11/22/13)
2013-14 SEA	SON BESTS 24r. vs. Dalton State (12/30/13)
FGM	9vs. Dalton State (12/30/13)
FG%	same
3FGM	6vs. Dalton State (12/30/13)
3FGA	15vs. Cal State Northridge (11/22/13)
FTM	8vs. Tennessee Tech (1/25/14)
FT % 1	000(8-8) vs. Tennessee Tech (1/25/14)
REB	3m.r. vs. Liberty (12/14/13)
AST	same
STL	2vs. Southern Illinois (11/19/13)
BLK	1m.r. vs. Liberty (12/14/13)
MIN	same
† - school record	‡ - tied school record m.r most recently



4ED DYSON

6-4 • 190 • Junior • Guard/Forward Washington, D.C. (Cloud County CC)

CAREER AUSTIN PEAY STATISTICS

Year	GP	GS	Min	Avg	FG	FGA	Pct	3G	3GA	Pct	FT	FTA	Pct	Off	Def	Tot	Avg	PF	FO	Ast	TO	Blk	Stl	Pts	Avg
2013-14	18	17	375	20.8	45	94	.479	13	34	.382	19	28	.679	5	33	38	2.1	34	1	22	28	0	9	122	6.8
TOTAL	18	17	375	20.8	45	94	.479	13	34	.382	19	28	.679	5	33	38	2.1	34	1	22	28	0	9	122	6.8

- In first Govs' game scored team-high 17 points on 7-10 FGs, including 3 dunks in 27 minutes versus Oakland City.
- Made it two straight double-digit scoring contests with 11 points against Memphis.
- · Led team in assists with three against Southern Illinois.
- Snared season-high 5 rebounds and dished out 3 assists to go with 7 points vs. Cal State Northridge.
- Efficient 15-point effort against East Tennessee State; hit 6-for-9 from the field in 24 minutes of action.
- · Scored 10 points on 4-of-7 shooting against Liberty.
- Team-high 15 points on 5-for-8 shooting, including two three-pointers, against Lipscomb.
- Missed two contests due to injury before returning to limited action against Southeast Missouri.
- Scored 9 points and added 4 rebounds and a career-high 4 assists before fouling out against Jacksonville State.
- Played just 18 minutes due to foul trouble against Tennessee Tech, but scored 8 points.

2013-14 GAI	Min	FGM			1 Pct		Pct	Off-Tot	PF	Α	TO	Blk	Stl	Pts
Oakland City	27		.700	_	.333		1.000		2	1	1	0	1	17
at Memphis	22	_	.454	_	1.000		.000		2	0	3	0	1	11
SIU	21		.667	_	.000		.667		4	3	2	0	0	6
at CMU	22	_	.250		.500	_	.000	-	1	1	2	0	2	3
CSN	22		.500	_	.333		1.000		0	3	3	0	1	7
Montana State	26		.333	_	.000		.000	-	0	2	3	0	2	2
at YSU	7	_	.500	_	.000		.667	-	1	1	2	0	0	4
ETSU	24	_	.667		.333	_	1.000	-	1	1	0	0	0	15
at Samford	10	_	.500		.000		.000	0-1	2	0	1	0	0	4
Liberty	34	4-7	.571	2-2	1.000	0-2	.000	0-1	1	2	1	0	0	10
at Vanderbilt	36	1-9	.111	0-3	.000	0-0	.000	0-6	2	2	2	0	0	2
Lipscomb	28	5-8	.625	2-5	.400	3-5	.600	0-1	3	2	3	0	1	15
at ETSU	20	2-3	.667	1-2	.500	2-2	1.000	0-0	3	0	1	0	0	7
Dalton State	INJ													
UT Martin	INJ													
SEM0	6	1-2	.500	0-1	.000	0-0	.000	0-2	1	0	0	0	0	2
at Murray State	16	0-3	.000	0-0	.000	0-0	.000	0-1	2	0	0	0	0	0
at SIUE	2	0-0	.000	0-0	.000	0-0	.000	0-1	0	0	2	0	0	0
at EIU	DNP													
Jax State	34	2-8	.250	1-3	.333	4-6	.667	0-4	5	4	0	0	1	9
πυ	18	3-4	.750	2-3	.667	0-0	.000	1-2	4	0	2	0	0	8
Murray State														
at TSU														
at Belmont														
EIU														
SIUE														
at Morehead St.														
EKU														
at SEMO														
at UT Martin														

SCORING	17vs. Oakland City (11/8/13)
FGM	7vs. Oakland City (11/8/13)
FG%	.750(3-4) vs. Tennessee Tech (1/25/14)
3FGM	2m.r. vs. Tennessee Tech (1/25/14)
3FGA	5vs. Lipscomb (12/19/13)
FTM	4vs. Jacksonville State (1/23/14)
FT%	1.000(2-2) m.r. vs. East Tennessee State (12/21/13)
REB	6at Vanderbilt (12/17/13)
AST	4vs. Jacksonville State (1/23/14)
STL	2vs. Central Michigan (11/21/13)
BLK	NA
	36at Vanderbilt (12/17/13) EASON BESTS
2013-14 \$	EASON BESTS
2013-14 S SCORING	EASON BESTSsame
2013-14 S SCORING FGM	EASON BESTSsamesame
2013-14 S SCORING FGM FG%	EASON BESTSsamesame
2013-14 S SCORING FGM FG% 3FGM	EASON BESTSsamesamesame
2013-14 S SCORING FGM FG% 3FGM 3FGA	EASON BESTSsamesamesamesame
2013-14 S SCORING FGM FG% 3FGM 3FGA FTM	EASON BESTSsamesamesamesamesame
2013-14 S SCORING FGM FG% 3FGM 3FGA FTM FT%	EASON BESTSsamesamesamesamesamesamesame
2013-14 S SCORING FGM FG% 3FGM 3FGA FTM FT% REB	EASON BESTSsamesamesamesamesamesamesamesame
2013-14 S SCORING FGM FG% 3FGM 3FGA FTM FT% REB AST	EASON BESTSsamesamesamesamesamesamesamesame
2013-14 S SCORING FGM FG% 3FGM 3FGA FTM FT% REB AST STL	### ##################################



CHRIS FREEMAN

6-6 • 205 • Junior • Forward San Antonio, Texas (Muhlenberg (Ky.) HS)

CAREER AUSTIN PEAY STATISTICS

Year	GP	GS	Min	Avg	FG	FGA	Pct	3G	3GA	Pct	FT	FTA	Pct	Off	Def	Tot	Avg	PF	F0	Ast	TO	Blk	Stl	Pts	Avg
2011-12	27	1	246	9.1	31	55	.564	0	0	.000	19	23	.826	17	33	50	1.9	36	1	4	17	8	4	81	3.0
2012-13	28	2	455	16.3	55	118	.466	0	1	.000	36	57	.632	36	77	113	4.0	60	1	14	26	18	8	146	5.2
2013-14	20	1	191	9.6	30	49	.612	0	0	.000	9	16	.563	12	31	43	2.2	28	0	3	15	10	4	69	3.5
TOTAL	75	4	892	11.9	116	222	.523	0	1	.000	64	96	.667	65	141	206	2.7	124	2	21	58	36	16	296	3.9

- Scored 1 point and grabbed 1 rebound off bench in opener against Oakland City.
- Came off bench for 10 points against Memphis, including 8 in the second half.
- Perfect 3-3 FG vs. Southern Illinois while also grabbing 5 rebounds in 13 minutes off bench.
- Scored 6 points, grabbed season-best 7 rebounds and blocked 3 shots vs. Central Michigan.
- Scored 6 points on 3-of-4 shooting in road win at Youngstown State
- Played team-high 12 minutes off the bench against Liberty, scoring 4 points and grabbing 2 rebounds.
- Scored 8 points in 16 minutes against Dalton State, hitting all three shots from the field.
- · 4 points, 3 rebounds in 11 foul-plagued minutes at Murray State.
- · Pulled down his 200th career rebound at SIU Edwardsville.
- Made season's first start at Eastern Illinois, scoring 9 points on perfect shooting (4-4 from the field, 1-1 from the line) in 11 minutes

2013-14 GAI	Min	FGM		3GM			Pct	Off-Tot	PF	Α	TO	RII∕	StI	Pts
Oakland City	10		.000		.000	-	.500	0-1	1	1	2	0	0	
at Memphis	16	_	.625	_	.000		.000	3-4	0	0	1	0	1	10
SIU	13	_	1.000	_	.000		1.000	-	4	0	0	1	0	-
at CMU	14		.750	_	.000		.000	2-7	1	1	1	3	0	
CSN	13		.000	_	.000		.500	2-7	1	0	0	0	1	
Montana State	4		.500	_	.000		.000	0-0	0	0	0	1	0	-
at YSU	13		.750	_	.000		.000	0-0	3	0	1	0	0	-
ETSU	5		.000	_	.000		.000	0-2	4	0	0	1	0	
at Samford	11	_	.000	_	.000		1.000		0	0	2	0	0	-
Liberty	12	_	.400	_	.000		.000	1-2	1	0	2	0	0	-
at Vanderbilt	6	_	.000	_	.000		.000	0-1	0	0	1	1	1	
Lipscomb	2	_	.000	_	.000		.000	0-0	2	0	1	0	0	
at ETSU	DNP	0-0	.000	0-0	.000	0-0	.000	0-0		-		-	0	— `
Dalton State	16	3-3	1.000	0-0	.000	2-3	.667	0-1	0	0	2	1	1	8
UT Martin	4		.500		.000		.000	0-1	0	0	0	1	0	
SEMO	9	_	.500	_	.000		.000	0-3	0	1	0	0	0	2
at Murray State	11	_	.667	_	.000		.000	0-3	4	0	0	0	0	-
at SIUE	4	_	.000	_	.000		.000	1-1	1	0	1	0	0	(
at EIU	11	_	1.000	_	.000		1.000		3	0	1	0	0	,
Jax State	13		.500	_	.000		.000	2-3	2	0	0	1	0	2
TTU	4		.000	_	.000		.000	0-0	1	0	0	0	0	
Murray State	•		.000		.000	- 0 0	.000	- 0 0		Ť	Ť	Ť	Ů	H`
at TSU														
at Belmont														
EIU														
SIUE														
at Morehead St.														
EKU														
at SEMO														
at UT Martin														

CAREER B	ESIS
SCORING	15 vs. Lipscomb (12/18/12)
FGM	4 m.r. vs. Belmont (2/9/13)
FG%	1.000 (4-4) m.r. at Eastern Illinois (1/18/14)
3GM	N/A
3GA	1 vs. Gardner-Webb (11/21/12)
FTM	7 vs. Lipscomb (12/18/12)
FT%	1.000 (4-4) vs. Youngstown State (2/18/12)
REB	12 vs. Samford (11/9/12)
AST	3 vs. Western Carolina (11/20/12)
STL	2 m.r. vs. Utah Valley State (12/28/12)
BLK	3 m.r. vs. Central Michigan (11/21/13)
MIN 2013-14 5	36 vs. Western Carolina (11/20/12) BEASON BESTS
MIN	
MIN 2013-14 5	
MIN 2013-14 S SCORING	SEASON BESTS
MIN 2013-14 S SCORING FGM	SEASON BESTS 10vs. Memphis (11/14/13)
MIN 2013-14 S SCORING FGM FG%	SEASON BESTS 10vs. Memphis (11/14/13) 5vs. Memphis (11/14/13)
MIN 2013-14 S SCORING FGM FG% 3FGM	5EASON BESTS 10vs. Memphis (11/14/13) 5vs. Memphis (11/14/13) 1.000(4-4) at Eastern Illinois (1/18/14)
MIN 2013-14 S SCORING FGM FG% 3FGM 3FGA	5EASON BESTS 10vs. Memphis (11/14/13) 5vs. Memphis (11/14/13) 1.000(4-4) at Eastern Illinois (1/18/14) NA
MIN 2013-14 S SCORING FGM FG% 3FGM 3FGA FTM	5EASON BESTS 10vs. Memphis (11/14/13) 5vs. Memphis (11/14/13) 1.000(4-4) at Eastern Illinois (1/18/14) NA NA
MIN	5EASON BESTS 10vs. Memphis (11/14/13) 5vs. Memphis (11/14/13) 1.000(4-4) at Eastern Illinois (1/18/14) NA NA 2m.r. vs. Dalton State (12/30/13)
MIN 2013-14 S SCORING FGM FG% 3FGM 3FGA FTM FT%	SEASON BESTS 10vs. Memphis (11/14/13) 5vs. Memphis (11/14/13) 1.000(4-4) at Eastern Illinois (1/18/14) NA NA 2m.r. vs. Dalton State (12/30/13) 1.000(2-2) m.r. at Samford (12/7/13)
MIN 2013-14 S SCORING FGM FG% 3FGM 3FGA FTM FT% REB AST	10vs. Memphis (11/14/13) 5vs. Memphis (11/14/13) 1.000(4-4) at Eastern Illinois (1/18/14) NA NA 1.000r. vs. Dalton State (12/30/13) 1.000(2-2) m.r. at Samford (12/7/13) 7vs. Central Michigan (11/21/13)
MIN 2013-14 S SCORING FGM FG% 3FGM 3FGA FTM FT% REB AST STL	SEASON BESTS 10vs. Memphis (11/14/13) 5vs. Memphis (11/14/13) 1.000(4-4) at Eastern Illinois (1/18/14) NA NA 2m.r. vs. Dalton State (12/30/13) 1.000(2-2) m.r. at Samford (12/7/13) 7vs. Central Michigan (11/21/13) 1vs. Central Michigan (11/21/13)
MIN 2013-14 S SCORING FGM FG% 3FGM 3FGA FTM FT% REB	10vs. Memphis (11/14/13) 5vs. Memphis (11/14/13) 1.000(4-4) at Eastern Illinois (1/18/14) NA NA 2m.r. vs. Dalton State (12/30/13) 1.000(2-2) m.r. at Samford (12/7/13) 7vs. Central Michigan (11/21/13) 1vs. Central Michigan (11/21/13) 1r. vs. Cal State Northridge (11/22/13)



FRED GARMON

5-11 • 175 • Junior • Guard Kennett, Mo. (Mineral Area CC)

CAREER AUSTIN PEAY STATISTICS

Year	GP	GS	Min	Avg	FG	FGA	Pct	3G	3GA	Pct	FT	FTA	Pct	Off	Def	Tot	Avg	PF	FO	Ast	TO	Blk	Stl	Pts	Avg
2013-14	16	0	172	10.8	8	30	.267	2	15	.133	2	8	.250	1	12	13	8.0	24	0	13	9	0	13	20	1.3
TOTAL	16	0	172	10.8	8	30	.267	2	15	.133	2	8	.250	1	12	13	0.8	24	0	13	9	0	13	20	1.3

- · Tallied 7 points off bench in opener against Oakland City.
- · Collected 4 steals and 2 assists against Memphis.
- Had 2 steals and 2 assists off bench vs. Southern Illinois.
- In season-high 18 minutes at Samford, scored two points and collected two steals.
- Did not score but had two assists and a steal at Vanderbilt in 15 minutes of action.
- · Tallied 2 points in 16 minutes of action at Eastern Illinois.

2013-14 GAI	ME-B	Y-GAI	ME B	REAL	(DO	٧N								
Opponent	Min	FGM	Pct	3GM	Pct	FTM	Pct	Off-Tot	PF	Α	TO	Blk	StI	Pts
Oakland City	17	2-4	.500	1-3	.333	2-2	1.000	0-1	2	1	0	0	0	7
at Memphis	13	1-3	.333	1-2	.500	0-2	.000	0-1	2	2	1	0	4	3
SIU	15	0-4	.000	0-3	.000	0-2	.000	0-0	1	2	0	0	2	0
at CMU	11	0-1	.000	0-1	,000	0-0	.000	0-1	1	0	2	0	1	0
CSN	3	_	.000		.000		.000		0	0	1	0	0	0
Montana State	14	0-0	.000	0-0	.000	0-2	.000	0-0	2	2	0	0	0	0
at YSU	5	0-1	.000	0-1	.000	0-0	.000	0-0	1	0	0	0	0	0
ETSU	DNP													
at Samford	18	1-4	.250	0-1	.000	0-0	.000	0-0	2	1	1	0	2	2
Liberty	DNP													
at Vanderbilt	15		.000	_	.000	_			2	2	2	0	1	0
Lipscomb	7	1-3	.333	0-0	.000	0-0	.000	0-1	1	0	1	0	1	2
at ETSU	11	1-3	.333	0-1	.000	0-0	.000	1-2	1	2	0	0	0	2
Dalton State	9	1-1	1.000	0-0	.000	0-0	.000	0-2	2	1	0	0	0	2
UT Martin	8	0-2	.000	0-1	.000	0-0	.000	0-1	2	0	1	0	1	0
SEM0	6	0-1	.000	0-1	.000	0-0	.000	0-1	2	0	0	0	1	0
at Murray State	4	0-1	.000	0-1	.000	0-0	.000	0-1	1	0	0	0	0	0
at SIUE	DNP													
at EIU	16	1-2	.500	0-0	.000	0-0	.000	0-1	2	0	0	0	0	2
Jax State	INJ													
πυ	INJ													
Murray State														
at TSU														
at Belmont														
EIU														
SIUE														
at Morehead St.														
EKU														
at SEMO														
at UT Martin														

CAREER BES	STS
SCORING	7vs. Oakland City (11/8/13)
FGM	2vs. Oakland City (11/8/13)
FG%	1.000(1-1) vs. Dalton State (12/30/13)
3FGM	1m.r. vs. Memphis (11/14/13)
3FGA	3m.r. vs. Southern Illinois (11/19/13)
FTM	2vs. Oakland City (11/8/13)
FT%	1.000vs. Oakland City (11/8/13)
REB	2m.r. vs. Dalton State (12/30/13)
AST	2m.r. at East Tennessee State (12/21/13)
STL	4vs. Memphis (11/14/13)
BLK	NA
MIN	18at Samford (12/7/13)
	ASON BESTS
SCORING	same
FGM	same
FG%	same
3FGM	same
3FGA	same
FTM	same
FT%	same
REB	same
AST	same
STL	same
BLK	same
MIN	same
† - school reco	rd ‡ - tied school record m.r most recently



THOMAS GREER

6-5 • 180 • R-Junior • Guard Atwood, Tenn. (West Carroll HS)

CAREER AUSTIN PEAY STATISTICS

Year	GP	GS	Min	Avg	FG	FGA	Pct	3G	3GA	Pct	FT	FTA	Pct	Off	Def	Tot	Avg	PF	FO	Ast	TO	Blk	Stl	Pts	Avg
2011-12	22	0	132	6.0	4	16	.250	2	6	.333	1	4	.250	4	9	13	0.6	14	0	8	11	0	5	11	0.5
2012-13	20	0	164	8.2	10	23	.435	5	11	.455	13	17	.765	1	10	11	0.6	16	0	13	13	1	3	38	1.9
2013-14	8	0	37	4.6	2	6	.333	1	3	.333	6	12	.500	0	5	5	0.6	8	0	0	5	0	2	11	1.4
TOTAL	50	0	333	6.7	16	45	.356	8	20	.400	20	33	.606	5	24	29	0.6	38	0	21	29	1	10	60	1.2

- Scored one point (1-2 FT) in opener against Oakland City.
- · Hit four free-throws in reserve role at Samford.
- Made one of two from the line against Dalton State in seasonhigh 10 minutes.
- Hit season's first three against UT Martin in the OVC opener.
- Saw one minute of action at Murray State.

2013-14 GA	ME-B	Y-GAI	ME B	REA	KD0\									
Opponent	Min	FGM	Pct	3GM	l Pct	FTM	Pct	Off-Tot	PF	Α	TO	Blk	Stl	Pts
Oakland City	3	0-0	.000	0-0	.000	1-2	.500	0-0	1	0	0	0	0	1
at Memphis	3	0-1	.000	0-1	.000	0-0	.000	0-0	1	0	0	0	0	0
SIU	DNP													
at CMU	3	0-0	.000	0-0	.000	0-0	.000	0-0	0	0	1	0	0	0
CSN	DNP													
Montana State	DNP													
at YSU	DNP													
ETSU	DNP													
at Samford	6	0-1	.000	0-0	.000	4-6	.667	0-0	1	0	0	0	1	4
Liberty	DNP													
at Vanderbilt	DNP													
Lipscomb	DNP													
at ETSU	DNP													
Dalton State	10	0-0	.000	0-0	.000	1-2	.500	0-1	2	0	2	0	0	1
UT Martin	4	1-2	.500	1-1	1.000	0-2	.000	0-2	0	0	0	0	1	3
SEM0	DNP													
at Murray State	1	0-0	.000	0-0	.000	0-0	.000	0-0	0	0	0	0	0	0
at SIUE	DNP													
at EIU	DNP													
Jax State	7	1-2	.500	0-1	.000	0-0	.000	0-2	3	0	2	0	0	2
πυ	DNP													
Murray State														
at TSU														
at Belmont														
EIU														
SIUE														
at Morehead St.														
EKU														
at SEMO														
at UT Martin														

SCORING	11 m.r. vs. SEMO (02/28/13)
GM	4 vs. Morehead State (1/9/13)
FG%	1.000 (4-4) vs. Morehead State (1/9/13)
3FGM	3 vs. Morehead State (1/9/13)
3FGA	3 vs. Morehead State (1/9/13)
FTM	4 m.r. at Samford (12/7/13)
FT%	1.000 (4-4) at Eastern Kentucky (2/20/13)
REB	4 vs. Berea (11/28/12)
AST	2 m.r. vs. Memphis (12/8/12)
STL	3 vs. MTSU (11/26/11)
BLK	1 at DePaul (11/17/12)
MIN	16 vs. Berea (11/28/12)
	EASON BESTS
2013-14 SE	ASON BESTS
	EASON BESTS 4at Samford (12/7/13)
2013-14 SE SCORING FGM	
SCORING	4at Samford (12/7/13)
SCORING FGM	4at Samford (12/7/13) 1m.r. vs. Jacksonville State (1/23/14)
SCORING FGM FG%	4at Samford (12/7/13) 1m.r. vs. Jacksonville State (1/23/14) .500m.r. vs. Jacksonville State (1/23/14)
SCORING FGM FG% 3FGM	4at Samford (12/7/13) 1m.r. vs. Jacksonville State (1/23/14) .500m.r. vs. Jacksonville State (1/23/14) 1vs. UT Martin (1/2/14)
FGM FG% 3FGM 3FGA	4at Samford (12/7/13) 1m.r. vs. Jacksonville State (1/23/14) .500m.r. vs. Jacksonville State (1/23/14) 1vs. UT Martin (1/2/14) 1.000vs. UT Martin (1/2/14)
SCORING FGM FG% 3FGM 3FGA FTM	4at Samford (12/7/13) 1m.r. vs. Jacksonville State (1/23/14) .500m.r. vs. Jacksonville State (1/23/14) 1vs. UT Martin (1/2/14) 1.000vs. UT Martin (1/2/14)same
SCORING FGM FG% 3FGM 3FGA FTM	4at Samford (12/7/13) 1m.r. vs. Jacksonville State (1/23/14) .500m.r. vs. Jacksonville State (1/23/14) 1vs. UT Martin (1/2/14) 1.000vs. UT Martin (1/2/14) same .667(4-6) at Samford (12/7/13)
SCORING FGM FG% 3FGM 3FGA FTM FT% REB	4at Samford (12/7/13) 1m.r. vs. Jacksonville State (1/23/14) .500m.r. vs. Jacksonville State (1/23/14) 1vs. UT Martin (1/2/14) 1.000vs. UT Martin (1/2/14) same .667(4-6) at Samford (12/7/13) 2m.r. vs. Jacksonville State (1/23/14)
SCORING FGM FG% 3FGM 3FGA FTM FT% REB AST	4at Samford (12/7/13) 1m.r. vs. Jacksonville State (1/23/14) .500m.r. vs. Jacksonville State (1/23/14) 1vs. UT Martin (1/2/14) 1.000vs. UT Martin (1/2/14) same .667(4-6) at Samford (12/7/13) 2m.r. vs. Jacksonville State (1/23/14) NA
SCORING FGM FG% 3FGM 3FGA FTM FT% REB AST STL	4at Samford (12/7/13) 1m.r. vs. Jacksonville State (1/23/14) .500m.r. vs. Jacksonville State (1/23/14) 1vs. UT Martin (1/2/14) 1.000vs. UT Martin (1/2/14) same .667(4-6) at Samford (12/7/13) 2m.r. vs. Jacksonville State (1/23/14) NA 1m.r. vs. UT Martin (1/2/14)



PRESTON HERRING

6-7 • 185 • Sophomore • Forward Lester, Ala. (West Limestone HS)

CAREER AUSTIN PEAY STATISTICS

Year	GP	GS	Min	Avg	FG	FGA	Pct	3G	3GA	Pct	FT	FTA	Pct	Off	Def	Tot	Avg	PF	FO	Ast	TO	Blk	Stl	Pts	Avg
2012-13	25	0	197	7.9	21	40	.525	6	8	.750	14	25	.560	14	23	37	1.5	18	0	8	13	6	6	62	2.5
2013-14	16	1	103	6.4	10	14	.714	0	0	.000	10	17	.588	4	14	18	1.1	8	0	3	3	9	1	30	1.9
TOTAL	41	1	300	7.3	31	54	.574	6	8	.750	24	42	.571	18	37	55	1.3	26	0	11	16	15	7	92	2.2

- Sophomore forward collected 3 points and grabbed 2 rebounds in 10 minutes against Oakland City.
- Blocked career-best 3 shots against Southern Illinois in 7 minutes.
- Went perfect 4-4 FTs while dishing out career-best 2 assists vs.
 Cal State Northridge.
- Logged season-high 12 minutes off the bench against East Tennessee State, scoring four points and pulling down three rebounds.
- Season-best 4 points and 4 rebounds against Dalton State.
- Scored 2 points, grabbed 2 rebounds and blocked 2 shots in 10 minutes of action at Murray State.
- Efficient 5-minute outing at SIU Edwardsville, with a blocked shot and 2 points.
- In first career start, scored 2 points in 8 minutes at Eastern Illinois.

2013-14 GAI	ME-B	Y-GAM	ΕВ	REAL	(DOV	۷N								
Opponent	Min	FGM F	ct	3GM	Pct	FTM	Pct	Off-Tot	PF	Α	TO	Blk	Stl	Pts
Oakland City	10	1-1 1.	000	0-0	.000	1-3	.333	1-2	0	0	0	0	0	3
at Memphis	5	1-1 1.	000	0-0	.000	0-0	.000	0-1	0	0	0	0	0	2
SIU	7	0-0 .0	000	0-0	.000	0-0	.000	0-1	1	0	0	3	0	0
at CMU	1	0-0 .0	000	0-0	.000	0-0	.000	0-0	0	0	0	0	0	0
CSN	11	0-0 .0	000	0-0	.000	4-4	1.000	0-0	2	2	0	0	0	4
Montana State	3	1-1 1.	000	0-0	.000	0-0	.000	0-3	4	0	0	0	0	2
at YSU	2	1-1 1.	000	0-0	.000	0-2	.000	0-0	0	0	0	0	0	2
ETSU	12	1-2 .5	500	0-0	.000	2-3	.667	2-3	0	1	1	1	1	4
at Samford	8	0-1 .0	000	0-0	.000	2-2	1.000	1-2	0	0	0	1	0	2
Liberty	4	0-0 .0	000	0-0	.000	0-0	.000	0-0	0	0	0	1	0	0
at Vanderbilt	DNP													
Lipscomb	DNP													\bot
at ETSU	DNP													
Dalton State	13	2-2 1.	000	0-0	.000	0-0	.000	0-4	1	0	0	0	0	4
UT Martin	1	0-0 .0	000	0-0	.000	0-0	.000	0-0	0	0	0	0	0	0
SEM0	DNP													
at Murray State	10	1-2 .5	500	0-0	.000	0-0	.000	0-2	0	0	1	2	0	2
at SIUE	5	1-1 1.	000	0-0	.000	0-0	.000	0-0	0	0	1	1	0	2
at EIU	8	1-2 .5	500	0-0	.000	0-0	.000	0-0	0	0	0	0	0	2
Jax State	3	0-0 .0	000	0-0	.000	1-3	.333	0-0	0	0	0	0	0	1
πυ	DNP													
Murray State														
at TSU														
at Belmont														
EIU														
SIUE														L
at Morehead St.														\bot
EKU														
at SEMO														
at UT Martin														

CAREER BE	ESTS
SCORING	10 vs. UT Martin (3/2/13)
FGM	3 vs. UT Martin (3/2/13)
FG%	1.000 (2-2) m.r. vs. Dalton State (12/30/13)
3FGM	2 at Illinois State (12/22/12)
3FGA	2 at Illinois State (12/22/12)
FTM	4 m.r. vs. Cal State Northridge (11/22/13)
FT%	1.000 (4-4) m.r. vs. Cal State Northridge (11/22/13)
REB	4 m.r. vs. Dalton State (12/30/13)
AST	2 m.r. vs. Cal State Northridge (11/22/13)
STL	1 m.r. vs. UT Martin (3/2/13)
BLK	3 vs. Southern Illinois (11/19/13)
MIN	17 vs. Oakland City (12/5/12)
	EASON BESTS
SCORING	4m.r. vs. Dalton State (12/30/13)
FGM	2vs. Dalton State (12/30/13)
FG%	1.000(2-2) vs. Dalton State (12/30/13)
3FGM	NA
3FGA	NA
FTM	4vs. Cal State Northridge (11/22/13)
FT%	1,000(4-4) vs. Cal State Northridge (11/22/13)
REB	4vs. Dalton State (12/30/13)
AST	2vs. Cal State Northridge (11/22/13)
STL	1vs. East Tennessee State (12/4/13)
BLK	same
MIN	13vs. Dalton State (12/30/13)
† - school red	cord ‡ - tied school record m.r most recently



CHRIS HORTON

6-8 • 210 • Sophomore • Center Decatur, Ga. (Columbia HS)

CAREER AUSTIN PEAY STATISTICS

Year	GP	GS	Min	Avg	FG	FGA	Pct	3G	3GA	Pct	FT	FTA	Pct	Off	Def	Tot	Avg	PF	FO	Ast	TO	Blk	Stl	Pts	Avg
2012-13	31	31	767	24.7	109	202	.540	0	0	.000	36	65	.554	76	136	212	6.8	77	4	26	61	100	22	254	8.2
2013-14	21	20	635	30.2	117	190	.616	0	0	.000	56	91	.615	67	140	207	9.9	53	1	16	26	64	14	290	13.8
TOTAL	52	51	1402	27.0	226	392	.577	0	0	.000	92	156	.590	143	276	419	8.1	130	5	42	87	164	36	544	10.5

2013-14 HIGHLIGHTS AND NOTABLES

- Snared career-best 17 rebounds to go with 10 points—8th career double-double—against Oakland City in opener. Also blocked 3 shots and collected career-tying 3 steals.
- Swatted away five shots against Memphis while also scoring nine points and grabbing eight rebounds.
- Tied school mark for single-game blocks (7) against SIU, including one that prevented possible game-tying basket in closing seconds. Also had 10 rebounds.
- Tallied 8 points and grabbed 7 rebounds vs. Central Michigan. Also had 2 blocks and 2 assists.
- Collected season's second double-double with 15 points and 10 rebounds vs. Cal State Northridge. Converted career-best 5
- Scored a career-high 23 points on 10-for-14 shooting against Montana State.
- Earned College Sports Madness OVC Player of the Week honors following the Central Michigan Tournament, where he averaged 15.3 points and 8.6 rebounds over three games.
- Quietly put together season's third double-double with 17-point, 10-rebound effort to go with four blocks at Youngstown State.

- Posted season's fourth double-double at Samford, scoring 11 points despite 3-for-11 shooting and pulling down 10 rebounds.
- Earned yet another double-double, this time against Liberty with a 21-point, 11-board effort.
- Led all scorers with 16 points on 8-of-11 shooting and grabbed 10 rebounds at Vanderbilt.
- Despite being held without a block for the first time in 2013-14, led all scorers with 23 points on 10-of-14 shooting and added 9 rebounds at East Tennessee State.
- Set school and Dunn Center record with 8 blocked shots against UT Martin; also had 16 points and 12 rebounds for season's seventh double-double.
- Led Govs with 21 points and 12 boards in comeback victory against Southeast Missouri; hit career-high 7 free throws.
- Ninth double-double and third 20-10 game in 2013-14 with a 20-point, 11-rebound effort at SIU Edwardsville, hitting 8-for-11 from the floor.
- Pulled down 400th career rebound as part of a 13-point, 11-rebound effort at Eastern Illinois.

CAREER BESTS

 Just missed a double-double against Tennessee Tech with a 12-point, 9-rebound effort.

2013-14 GAI	Min	_			Pct		Pct	Off-Tot.	PF	Α	TO	Blk	StI	Pts
Oakland City	30	4-6		_	.000		.400		2	1	2	3	3	10
at Memphis	25	4-8			.000	_	.500		4	2	2	5	1	9
SIU	23	1-5		_	.000		.800		4	1	1	7	0	6
at CMU	26	4-5			.000		.000		1	2	1	2	1	8
CSN	32	5-9			.000		.714	-	4	0	1	1	0	15
Montana State	32	10-14		_	.000		.750		3	0	1	4	1	23
at YSU	30	8-11		_	.000			3-10	2	0	2	4	1	17
ETSU	30	5-10		0-0	.000		1.000		4	1	2	2	0	13
at Samford	29	3-11	.272	0-0	.000	5-6	.833	3-10	1	2	1	2	0	11
Liberty	36	8-10	.800	0-0	.000	5-10	.500	4-11	2	1	1	4	1	21
at Vanderbilt	32	8-11	.727	0-0	.000	0-0	.000	5-10	1	0	0	1	1	16
Lipscomb	32	5-6	.833	0-0	.000	4-6	.667	1-9	3	0	2	3	1	14
at ETSU	35	10-14	.714	0-0	.000	3-4	.750	3-9	1	2	2	0	1	23
Dalton State	24	3-5	.600	0-0	.000	0-0	.000	2-10	1	1	1	1	0	6
UT Martin	33	7-12	.583	0-0	.000	2-4	.500	3-12	5	0	1	8	0	16
SEM0	37	7-13	.538	0-0	.000	7-8	.875	5-12	2	0	0	3	1	21
at Murray State	15	2-9	.222	0-0	.000	1-2	.500	3-7	4	0	1	3	0	5
at SIUE	34	8-11	.727	0-0	.000	4-7	.571	3-11	1	1	0	1	0	20
at EIU	31	5-9	.556	0-0	.000	3-6	.500	4-11	3	0	4	1	1	13
Jax State	35	5-6	.833	0-0	.000	1-6	.167	2-6	3	0	0	5	0	11
πυ	34	5-5 1	1.000	0-0	.000	2-5	.400	2-9	2	2	1	3	1	12
Murray State														
at TSU														
at Belmont														
EIU														
SIUE														
at Morehead St.														
EKU														
at SEMO														
at UT Martin														

SCORING	23 m.r. at East Tennessee State (12/21/13)
FGM	10 m.r. at East Tennessee State (12/21/13)
FG%	1.000 (6-6) at SIUE (2/16/13)
3FGM	
3FGA	
FTM	7 vs. Southeast Missouri (1/4/14)
FT%	1.000 (3-3) vs. East Tennessee State (12/4/13)
REB	17 vs. Oakland City (11/8/13)
AST	5 at Illinois State (12/22/12)
STL	3 m.r. vs. Oakland City (11/8/13)
BLK	8 vs. UT Martin (1/2/14) †
MIN	39 at UT Martin (1/5/13)
2013-14 SEA	same
FGM	same
	1.000(5-5) vs. Tennessee Tech (1/25/14)
3FGM	
3FGA	
FTM	same
FT%	same
REB	same
AST	2m.r. vs. Tennessee Tech (1/25/14)
STL	3vs. Oakland City (11/8/13)
BLK	same
MIN	36vs. Liberty (12/14/13)
† - school record	d ‡ - tied school record m.r most recently





OSH LEDBETTER

6-6 • 200 • Freshman • Forward Shepherd, Mich. (Shepherd HS)

CAREER AUSTIN PEAY STATISTICS

Year	GP	GS	Min	Avg	FG	FGA	Pct	3G	3GA	Pct	FT	FTA	Pct	Off	Def	Tot	Avg	PF	FO	Ast	TO	Blk	Stl	Pts	Avg
2013-14	0	0	0	0.0	0	0	.000	0	0	.000	0	0	.000	0	0	0	0.0	0	0	0	0	0	0	0	0.0
TOTAL	0	0	0	0.0	0	0	.000	0	0	.000	0	0	.000	0	0	0	0.0	0	0	0	0	0	0	0	0.0

2013-14 HIGHLIGHTS AND NOTABLES

Walk-on frontcourt prospect expected to be redshirt candidate.

2013-14 GAI	NE-B	Y-GAN	/IE B	REAL	(DO	WN							
Opponent	Min	FGM	Pct	3GM	Pct	FTM	Pct	Off-Tot	PF	Α	TO	Blk Stl	Pts
Oakland City	DNP												
at Memphis	DNP												
SIU	DNP												
at CMU	DNP												
CSN	DNP												
Montana State	DNP												
at YSU	DNP												
ETSU	DNP												
at Samford	DNP												
Liberty	DNP												
at Vanderbilt	DNP												
Lipscomb	DNP												
at ETSU	DNP												
Dalton State	DNP												
UT Martin	DNP												
SEMO	DNP												
at Murray State	DNP												
at SIUE	DNP												
at EIU	DNP												
Jax State	DNP												
TTU	DNP												
Murray State													
at TSU													
at Belmont													
EIU													
SIUE													
at Morehead St													
EKU													
at SEMO													
at UT Martin													

CAREER BESTS			
SCORING			
FGM			
FG%			
3FGM			
3FGA			
FTM			
FT%			
REB			
AST			
STL			
BLK			
MIN			
2013-14 SEASON	N BESTS		
SCORING	1 220.0		
FGM			_
FG%			
3FGM			_
3FGA			
FTM			
FT%			
REB			
AST			
STL			_
BLK			
MIN			
† - school record	‡ - tied school record	m.r most recently	



SERIGNE MBOUP

6-7 • 190 • Sophomore • Forward/Center Dakar, Senegal (New Mexico Miliary Institute)

CAREER AUSTIN PEAY STATISTICS

Year	GP	GS	Min	Avg	FG	FGA	Pct	3G	3GA	Pct	FT	FTA	Pct	Off	Def	Tot	Avg	PF	FO	Ast	TO	Blk	Stl	Pts	Avg
2013-14	18	0	139	7.7	12	20	.600	0	0	.000	15	28	.536	15	20	35	1.9	20	0	4	14	8	5	39	2.2
TOTAL	18	0	139	7.7	12	20	.600	0	0	.000	15	28	.536	15	20	35	1.9	20	0	4	14	8	5	39	2.2

- In first Division I game, forward grabbed 5 rebounds and scored 4 points—all FTs—against Oakland City.
- · Scored career's first basket against Southern Illinois.
- Had 2 blocks and 2 points off bench against Central Michigan.
- In a 10-minute cameo at Vanderbilt, pulled down a career-high 6 rebounds, scored two points and blocked a shot.
- In career-high 15 minutes, scored six points and added four rebounds against Lipscomb.
- Career-best 10 points and 6 rebounds off the bench at East Tennessee State.
- 3 points in 12 minutes against Dalton State.
- Played 12 minutes at Murray State, scoring 2 points and grabbing 3 rebounds.

Opponent	Min	FGM	Pct	3GM	Pct	FTM	Pct	Off-Tot	PF	Α	TO	Blk	Stl	Pts
Oakland City	12	0-0	.000	0-0	.000	4-6	.667	3-5	1	1	3	1	0	4
at Memphis	6	0-0	.000	0-0	.000	1-2	.500	0-1	0	0	1	0	2	1
SIU	3	1-1	1.000	0-0	.000	0-0	.000	0-1	0	0	0	0	0	2
at CMU	9	1-2	.500	0-0	.000	0-1	.000	1-1	4	0	1	2	0	2
CSN	4	0-0	.000	0-0	.000	2-4	.500	0-0	1	0	0	0	1	2
Montana State	7	0-0	.000	0-0	.000	1-2	.500	0-0	0	0	0	1	0	1
at YSU	1	0-0	.000	0-0	.000	0-0	.000	0-0	0	0	0	0	0	0
ETSU	DNP													
at Samford	5	0-0	.000	0-0	.000	2-2	1.000	1-1	1	0	1	1	0	2
Liberty	DNP													
at Vanderbilt	10	1-4	.250	0-0	.000	0-0	.000	3-6	2	1	2	1	0	2
Lipscomb	15	3-4	.750	0-0	.000	0-0	.000	3-4	4	0	2	0	0	6
at ETSU	19	4-6	.667	0-0	.000	2-5.	.400	4-6	2	2	1	0	0	10
Dalton State	12	0-0	.000	0-0	.000	3-6	.500	0-3	1	0	1	1	0	3
UT Martin	8	0-0	.000	0-0	.000	0-0	.000	0-2	2	0	0	0	1	0
SEM0	5	1-1	1.000	0-0	.000	0-0	.000	0-0	1	0	0	0	0	2
at Murray State	12	1-1	1.000	0-0	.000	0-0	.000	0-3	1	0	0	0	1	2
at SIUE	2	0-1	.000	0-0	.000	0-0	.000	0-1	0	0	1	0	0	0
at EIU	1	0-0	.000	0-0	.000	0-0	.000	0-0	0	0	0	0	0	0
Jax State	DNP													
πυ	8	0-0	.000	0-0	.000	0-0	.000	0-1	0	0	1	1	0	0
Murray State														
at TSU														
at Belmont														
EIU														
SIUE														
at Morehead St.														
EKU														
at SEMO														
at UT Martin														

COODING	10 at Fact Tonnesses State (10 (01 (12)
SCORING	10at East Tennessee State (12/21/13)
FGM	4at East Tennessee State (12/21/13)
	1.000(1-1) m.r. at Murray State (1/11/14)
3FGM	NA
3FGA	NA
FTM	4vs. Oakland City (11/8/13)
FT%	1.000(2-2) at Samford (12/7/13)
REB	6m.r. at East Tennessee State (12/21/13)
AST	2at East Tennessee State (12/21/13)
STL	2vs. Memphis (11/14/13)
BLK	2vs. Central Michigan (11/21/13)
MIN	19at East Tennessee State (12/21/13)
2013-14 SE/	
2013-14 SE/	ASON BESTS
SCORING	same
SCORING FGM	same
SCORING FGM FG%	same same
FGM FGW 3FGM	samesamesame
SCORING FGM FG% 3FGM 3FGA	samesamesamesamesame
SCORING FGM FG% 3FGM 3FGA FTM	samesamesamesamesamesame
SCORING FGM FG% 3FGM 3FGA FTM FT%	samesamesamesamesamesamesamesame
SCORING FGM FG% 3FGM 3FGA FTM FT% REB	samesamesamesamesamesamesamesame
SCORING FGM FG% 3FGM 3FGA FTM FT% REB AST	samesamesamesamesamesamesamesamesamesame
SCORING FGM FG% 3FGM 3FGA FTM FT% REB AST STL	samesamesamesamesamesamesamesamesamesamesame
SCORING FGM FG% 3FGM 3FGA FTM FT% REB AST STL BLK	samesamesamesamesamesamesamesamesamesamesamesame
SCORING FGM FG% 3FGM 3FGA FTM FT% REB AST STL	samesamesamesamesamesamesamesamesamesamesamesamesame



JEREMY PURVIS

5-10 • 150 • Senior • Guard Clarksville, Tenn. (Jackson State CC)

CAREER AUSTIN PEAY STATISTICS

Year	GP	GS	Min	Avg	FG	FGA	Pct	3G	3GA	Pct	FT	FTA	Pct	Off	Def	Tot	Avg	PF	FO	Ast	TO	Blk	Stl	Pts	Avg
2012-13	21	12	441	21.0	20	56	.357	15	38	.395	13	19	.684	4	35	39	1.9	23	0	48	23	3	19	68	3.2
TOTAL	21	12	441	21.0	20	56	.357	15	38	.395	13	19	.684	4	35	39	1.9	23	0	48	23	3	19	68	3.2

2013-14 HIGHLIGHTS AND NOTABLES

 Walk-on joined the squad Dec. 18, 2012 and moved into starting lineup, starting 12 of 21 contests.

Opponent	Min	FGM	Pct	3GM	Pct	FTM	Pct	Off-Tot	PF	Α	TO	Blk :	Stl	Pt
Oakland City	DNP													
at Memphis	DNP													
SIU	DNP													
at CMU	DNP													
CSN	DNP													
Montana State	DNP													
at YSU	DNP													
ETSU	DNP													
at Samford	DNP													
Liberty	DNP													
at Vanderbilt	DNP													
Lipscomb	DNP													
at ETSU	DNP													
Dalton State	DNP													
UT Martin	DNP													
SEMO	DNP													
at Murray State	DNP													
at SIUE	DNP													
at EIU	DNP													
Jax State	DNP													
TTU	DNP													
Murray State														
at TSU														
at Belmont														
EIU														
SIUE														
at Morehead St														
EKU														
at SEMO														
at UT Martin														

	44
SCORING	11 at Eastern Illinois (2/14/13)
FGM	3 m.r. at Eastern Illinois (2/14/13)
FG%	1.000 (3-for-3) at Eastern Illinois (2/14/13)
3FGM	3 vs. Utah Valley State (12/28/12)
3FGA	6 vs. Utah Valley State (12/28/12)
FTM	4 vs. SIU Edwardsville (1/17/13)
FT%	1.000 (4-for-4) vs. SIU Edwardsville (1/17/13)
REB	5 vs. Murray State (1/12/13)
AST	5 vs. Lipscomb (12/18/12)
STL	3 vs. SIU Edwardsville (1/17/13)
BLK	1 m.r. at UT Martin (1/5/13)
MIN	41 at UT Martin (1/5/13)
	EASON BESTS
2013-14 S	EASON BESTS
SCORING	NA
SCORING	NA
SCORING FGM	NA NA
SCORING FGM FG%	NA NA
SCORING FGM FG% 3FGM	NA NA .NA
SCORING FGM FG% 3FGM	NA NA .NA NA
SCORING FGM FG% 3FGM 3FGA FTM	NA NA NA NA NA
SCORING FGM FG% 3FGM 3FGA FTM FT%	NA NA NA NA NA NA NA
SCORING FGM FG% 3FGM 3FGA FTM FT%	NA NA NA NA NA NA NA NA
SCORING FGM FG% 3FGM 3FGA FTM FT% REB AST	NA
SCORING FGM FG% 3FGM 3FGA FTM FT% REB AST STL	NA



DAMARIUS SMITH

6-2 • 190 • Junior • Guard Clarksville, Tenn. (Vincennes CC)

CAREER AUSTIN PEAY STATISTICS

Year	GP	GS	Min	Avg	FG	FGA	Pct	3G	3GA	Pct	FT	FTA	Pct	Off	Def	Tot	Avg	PF	FO	Ast	TO	Blk	Stl	Pts	Avg
2013-14	20	16	627	31.4	60	113	.531	12	34	.353	46	74	.622	18	53	71	3.6	50	2	118	79	5	29	178	8.9
TOTAL	20	16	627	31.4	60	113	.531	12	34	.353	46	74	.622	18	53	71	3.6	50	2	118	79	5	29	178	8.9

- In first game, local product came off bench to score 9 points (4-6 FGs) and dish out 5 assists against Oakland City. Also had 2 steals
- Came off bench to score 6 points and dish out 3 assists against Memphis.
- Scored 12 points against SIU, including season's first 2 three pointers. Started second half and played 30 minutes.
- Came off bench to score 9 points and dish out 3 assists vs.
 Central Michigan.
- Starting first game, tallied 11 points, including 4-6 FTs, while dishing out 4 assists in career-best 41 minutes against Cal State-Northridge
- Exploded for Govs career-highs in points (16) and rebounds (9) against Montana State.
- Dished out 10 assists at Youngstown State, his first career double-digit assist effort.
- Team-high seven assists to go with seven points and five rebounds against East Tennessee State.
- Tied career high with 3 steals at Samford.

- Career-best 12 assists to go along with 5 points, 6 rebounds and 3 steals against Liberty.
- Tied career high with 2 made threes and added three steals in just 21 foul-plagued minutes at Vanderbilt.
- Despite early foul trouble, tallied 12 points and 8 assists against Lipscomb, his former school.
- · Equaled career high with 12 assists against Dalton State.
- 11 points, 6 assists in team-high 36 minutes in the OVC opener against UT Martin.
- In double digit assists again with 10 against Southeast Missouri, playing all 40 minutes.
- 11 points and 5 assists at SIU Edwardsville, but missed potential game-tying lay-up with five seconds remaining.
- Rolled an ankle in practice and missed the Jacksonville State game.
- Returned from injury to post a career-high 18 points and 9 assists - while playing 40 minutes - against Tennessee Tech.

at EIU 29 1-3 .333 0-2 .000 3-3 1.000 0-1 0 4 6 0 0 Jax State INJ	2013-14 GAI	ME-B	Y-GA	ME B	REA	KD0\	٧N								
at Memphis 19 3-6 .500 0-1 .000 0-0 .000 0-2 3 3 4 1 0 SIU 30 5-8 .625 2-3 .667 0-3 .000 1-4 1 2 6 0 1 at CMU 17 4-6 .667 0-0 .000 0-1 .000 1-1 3 3 1 0 0 CSN 41 3-5 .600 1-3 .333 4-6 .667 1-4 5 4 4 1 1 Montana State 37 4-7 .571 1-4 .250 7-12 .583 0-9 4 6 2 0 1 ETSU 38 2-4 .500 0-0 .000 3-6 .500 1-5 2 7 6 0 2 at Samford 33 1-6 .167 0-4 .000 1-2 .500	Opponent	Min	FGN	1 Pct	3GN	1 Pct	FTM	Pct	Off-Tot	PF	Α	TO	Blk	Stl	Pts
SIU	Oakland City	19	4-6	.667	0-1	.000	1-3	.333	2-3	0	5	4	0	2	9
at CMU 17 4-6 .667 0-0 .000 0-1 .000 1-1 3 3 1 0 0 0 CSN 41 3-5 .600 1-3 .333 4-6 .667 1-4 5 4 4 1 1 Montana State 37 4-7 .571 1-4 .250 7-12 .583 0-9 4 6 2 0 1 at YSU 35 3-4 .750 0-0 .000 0-0 .000 3-4 4 10 4 0 1 ETSU 38 2-4 .500 0-0 .000 3-6 .500 1-5 2 7 6 0 2 at Samford 33 1-6 .167 0-4 .000 4-5 .800 2-3 2 3 6 0 3 Liberty 37 2-8 .250 0-1 .000 1-2 .500 2-6 1 12 5 0 3 at Vanderbilt 21 3-5 .600 2-2 1.000 1-2 .500 2-6 1 12 5 0 3 at Vanderbilt 21 3-5 .600 2-2 1.000 1-2 .500 2-6 1 12 5 0 3 at ETSU 28 1-6 .167 1-3 .333 1-2 .500 0-5 1 5 6 0 2 1 at ETSU 28 1-6 .167 1-3 .333 1-2 .500 0-5 1 5 6 0 2 1 1 2 4 1 3 UT Martin 36 3-4 .750 1-1 1.000 0-0 .000 0-2 1 12 4 1 3 UT Martin 36 3-4 .750 1-1 1.000 0-0 .000 0-2 1 12 4 1 3 UT Martin 36 3-4 .750 1-1 1.000 0-0 .000 0-2 1 12 4 1 3 at SIUE 37 3-7 .429 1-3 .333 4-5 .800 0-2 4 5 1 0 2 at EIU 29 1-3 .333 0-2 .000 3-3 1.000 0-1 0 4 6 0 0 0 Jax State INU TTU 40 5-7 .714 1-1 1.000 7-9 .778 0-2 3 9 2 0 1 Murray State at TSU at Belmont EIU SIUE at Morehead St. EKU at SEMO	at Memphis	19	3-6	.500	0-1	.000	0-0	.000	0-2	3	3	4	1	0	6
CSN	SIU	30	5-8	.625	2-3	.667	0-3	.000	1-4	1	2	6	0	1	12
Montana State	at CMU	17	4-6	.667	0-0	.000	0-1	.000	1-1	3	3	1	0	0	9
at YSU 35 3-4 .750 0-0 .000 0-0 .000 3-4 4 10 4 0 1 ETSU 38 2-4 .500 0-0 .000 3-6 .500 1-5 2 7 6 0 2 at Samford 33 1-6 .167 0-4 .000 4-5 .800 2-3 2 3 6 0 3 Liberty 37 2-8 .250 0-1 .000 1-2 .500 2-6 1 12 5 0 3 At Vanderbilt 21 3-5 .600 2-2 1.000 1-2 .500 1-1 5 1 4 0 3 Lipscomb 24 4-6 .667 1-2 .500 3-4 .750 1-6 3 8 3 0 1 at ETSU 28 1-6 .167 1-3 .333 1-2 .500 0-5 1 5 6 0 2 Dalton State 29	CSN	41	3-5	.600	1-3	.333	4-6	.667	1-4	5	4	4	1	1	11
ETSU 38 2-4 .500 0-0 .000 3-6 .500 1-5 2 7 6 0 2 at Samford 33 1-6 .167 0-4 .000 4-5 .800 2-3 2 3 6 0 3 Liberty 37 2-8 .250 0-1 .000 1-2 .500 2-6 1 12 5 0 3 at Vanderbilt 21 3-5 .600 2-2 1.000 1-2 .500 1-1 5 1 4 0 3 Lipscomb 24 4-6 .667 1-2 .500 3-4 .750 1-6 3 8 3 0 1 at ETSU 28 1-6 .167 1-3 .333 1-2 .500 0-5 1 5 6 0 2 Dalton State 29 4-4 1.000 1-1 1.000 4-7 .571 0-2 3 6 4 0 2 Lipscomb 40 3-5 .600 0-1 .000 2-4 .500 1-5 2 10 5 2 1 at Murray State 37 3-7 .429 1-3 .333 4-5 .800 0-2 4 5 1 0 2 at EIU 29 1-3 .333 0-2 .000 3-3 1.000 0-1 0 4 6 0 0 Jax State INU TTU 40 5-7 .714 1-1 1.000 7-9 .778 0-2 3 9 2 0 1 Murray State at TSU at Belmont EIU SIUE 37 SIUE 31 Morehead St. EKU at SEMO	Montana State	37	4-7	.571	1-4	.250	7-12	.583	0-9	4	6	2	0	1	16
at Samford 33 1-6 .167 0-4 .000 4-5 .800 2-3 2 3 6 0 3 Liberty 37 2-8 .250 0-1 .000 1-2 .500 2-6 1 12 5 0 3 at Vanderbilt 21 3-5 .600 2-2 1.000 1-2 .500 1-1 5 1 4 0 3 Lipscomb 24 4-6 .667 1-2 .500 3-4 .750 1-6 3 8 3 0 1 at ETSU 28 1-6 .167 1-3 .333 1-2 .500 0-5 1 5 6 0 2 Dalton State 29 4-4 1.000 1-1 1.000 0-0 .000 0-2 1 12 4 1 3 UT Martin 36 3-4 .750 1-1 1.000 4-7 .571 0-2 3 6 4 0 2 SEMO 40 <td>at YSU</td> <td>35</td> <td>3-4</td> <td>.750</td> <td>0-0</td> <td>.000</td> <td>0-0</td> <td>.000</td> <td>3-4</td> <td>4</td> <td>10</td> <td>4</td> <td>0</td> <td>1</td> <td>6</td>	at YSU	35	3-4	.750	0-0	.000	0-0	.000	3-4	4	10	4	0	1	6
Liberty 37 2-8 .250 0-1 .000 1-2 .500 2-6 1 12 5 0 3 at Vanderbilt 21 3-5 .600 2-2 1.000 1-2 .500 1-1 5 1 4 0 3 Lipscomb 24 4-6 .667 1-2 .500 3-4 .750 1-6 3 8 3 0 1 at ETSU 28 1-6 .167 1-3 .333 1-2 .500 0-5 1 5 6 0 2 Dalton State 29 4-4 1.000 1-1 1.000 0-0 .000 0-2 1 12 4 1 3 UT Martin 36 3-4 .750 1-1 1.000 4-7 .571 0-2 3 6 4 0 2 SEMO 40 3-5 .600 0-1 .000 2-4 .500 1-5 2 10 5 2 1 at Murray State 37 2-6 .333 0-1 .000 0-0 .000 2-3 3 3 2 0 0 at SIUE 37 3-7 .429 1-3 .333 4-5 .800 0-2 4 5 1 0 2 at EIU 29 1-3 .333 0-2 .000 3-3 1.000 0-1 0 4 6 0 0 Jax State INU TTU 40 5-7 .714 1-1 1.000 7-9 .778 0-2 3 9 2 0 1 Murray State at TSU 40 5-7 .714 1-1 1.000 7-9 .778 0-2 3 9 2 0 1 Murray State at SEMO EIU 5 1 5 1 5 1 5 1 5 1 5 1 5 1 5 1 5 1 5	ETSU	38	2-4	.500	0-0	.000	3-6	.500	1-5	2	7	6	0	2	7
at Vanderbilt 21 3-5 600 2-2 1.000 1-2 .500 1-1 5 1 4 0 3 Lipscomb 24 4-6 .667 1-2 .500 3-4 .750 1-6 3 8 3 0 1 at ETSU 28 1-6 .167 1-3 .333 1-2 .500 0-5 1 5 6 0 2 Dalton State 29 4-4 1.000 1-1 1.000 0-0 .000 0-2 1 12 4 1 3 UT Martin 36 3-4 .750 1-1 1.000 4-7 .571 0-2 3 6 4 0 2 SEMO 40 3-5 .600 0-1 .000 2-4 .500 1-5 2 10 5 2 1 at SIUE 37 3-7 .429 1-3 .333 4-5 .	at Samford	33	1-6	.167	0-4	.000	4-5	.800	2-3	2	3	6	0	3	6
Lipscomb 24 4-6 .667 1-2 .500 3-4 .750 1-6 3 8 3 0 1 at ETSU 28 1-6 .167 1-3 .333 1-2 .500 0-5 1 5 6 0 2 Dalton State 29 4-4 1.000 1-1 1.000 0-0 .000 0-2 1 12 4 1 3 UT Martin 36 3-4 .750 1-1 1.000 4-7 .571 0-2 3 6 4 0 2 SEMO 40 3-5 .600 0-1 .000 2-4 .500 1-5 2 10 5 2 1 at Murray State 37 2-6 .333 0-1 .000 0-0 .000 2-3 3 3 2 0 0 at EIU 29 1-3 .333 0-2 .000 3-3	Liberty	37	2-8	.250	0-1	.000	1-2	.500	2-6	1	12	5	0	3	5
At ETSU 28 1-6 .167 1-3 .333 1-2 .500 0-5 1 5 6 0 2 Dalton State 29 4-4 1.000 1-1 1.000 0-0 .000 0-2 1 12 4 1 3 UT Martin 36 3-4 .750 1-1 1.000 4-7 .571 0-2 3 6 4 0 2 SEMO 40 3-5 .600 0-1 .000 2-4 .500 1-5 2 10 5 2 1 At Murray State 37 2-6 .333 0-1 .000 0-0 .000 2-3 3 3 2 0 0 At SIUE 37 3-7 .429 1-3 .333 4-5 .800 0-2 4 5 1 0 2 At EIU 29 1-3 .333 0-2 .000 3-3 1.000 0-1 0 4 6 0 0 Jax State INJ TTU 40 5-7 .714 1-1 1.000 7-9 .778 0-2 3 9 2 0 1 Murray State at TSU EIU SIUE At Morehead St. EKU At SEMO	at Vanderbilt	21	3-5	.600	2-2	1.000	1-2	.500	1-1	5	1	4	0	3	9
Dalton State 29	Lipscomb	24	4-6	.667	1-2	.500	3-4	.750	1-6	3	8	3	0	1	12
UT Martin 36 3-4 .750 1-1 1.000 4-7 .571 0-2 3 6 4 0 2 SEMO 40 3-5 .600 0-1 .000 2-4 .500 1-5 2 10 5 2 1 at Murray State 37 2-6 .333 0-1 .000 0-0 .000 2-3 3 3 2 0 0 at SIUE 37 3-7 .429 1-3 .333 4-5 .800 0-2 4 5 1 0 2 at EIU 29 1-3 .333 0-2 .000 3-3 1.000 0-1 0 4 6 0 0 Jax State INJ TTU 40 5-7 .714 1-1 1.000 7-9 .778 0-2 3 9 2 0 1 Murray State at TSIU at Belmont EIU SIUE at Morehead St. EKU at SEMO	at ETSU	28	1-6	.167	1-3	.333	1-2	.500	0-5	1	5	6	0	2	4
SEMO 40 3-5 600 0-1 .000 2-4 .500 1-5 2 10 5 2 1 at Murray State 37 2-6 .333 0-1 .000 0-0 .000 2-3 3 3 2 0 0 at SIUE 37 3-7 .429 1-3 .333 4-5 .800 0-2 4 5 1 0 2 at EIU 29 1-3 .333 0-2 .000 3-3 1.000 0-1 0 4 6 0 0 Jax State INJ INJ <td< td=""><td>Dalton State</td><td>29</td><td>4-4</td><td>1.000</td><td>1-1</td><td>1.000</td><td>0-0</td><td>.000</td><td>0-2</td><td>1</td><td>12</td><td>4</td><td>1</td><td>3</td><td>9</td></td<>	Dalton State	29	4-4	1.000	1-1	1.000	0-0	.000	0-2	1	12	4	1	3	9
at Murray State 37 2-6 .333 0-1 .000 0-0 .000 2-3 3 3 2 0 0 at SIUE 37 3-7 .429 1-3 .333 4-5 .800 0-2 4 5 1 0 2 at EIU 29 1-3 .333 0-2 .000 3-3 1.000 0-1 0 4 6 0 0 Jax State INJ Murray State 3 9 2 0 1 At Belmont 5-7 .714 1-1 1.000 7-9 .778 0-2 3 9 2 0 1 SIUE 3 3 2 0 1 0 2 3 9 2 0 1 SIUE 3 3 2 0 0 0 - 0 - 0 2 0 1 <td>UT Martin</td> <td>36</td> <td>3-4</td> <td>.750</td> <td>1-1</td> <td>1.000</td> <td>4-7</td> <td>.571</td> <td>0-2</td> <td>3</td> <td>6</td> <td>4</td> <td>0</td> <td>2</td> <td>11</td>	UT Martin	36	3-4	.750	1-1	1.000	4-7	.571	0-2	3	6	4	0	2	11
at SIUE 37 3-7 .429 1-3 .333 4-5 .800 0-2 4 5 1 0 2 at EIU 29 1-3 .333 0-2 .000 3-3 1.000 0-1 0 4 6 0 0 TTU 40 5-7 .714 1-1 1.000 7-9 .778 0-2 3 9 2 0 1 Murray State at TSU at Belmont EIU EIU SIUE at Morehead St. EKU at Morehead St. EKU at SEMO a	SEM0	40	3-5	.600	0-1	.000	2-4	.500	1-5	2	10	5	2	1	8
at EIU 29 1-3 .333 0-2 .000 3-3 1.000 0-1 0 4 6 0 0 TTU 40 5-7 .714 1-1 1.000 7-9 .778 0-2 3 9 2 0 1 Murray State at TSU at Belmont EIU EIU SIUE 3 9 2 0 1 <td>at Murray State</td> <td>37</td> <td>2-6</td> <td>.333</td> <td>0-1</td> <td>.000</td> <td>0-0</td> <td>.000</td> <td>2-3</td> <td>3</td> <td>3</td> <td>2</td> <td>0</td> <td>0</td> <td>4</td>	at Murray State	37	2-6	.333	0-1	.000	0-0	.000	2-3	3	3	2	0	0	4
SIUE SIUE	at SIUE	37	3-7	.429	1-3	.333	4-5	.800	0-2	4	5	1	0	2	11
TTU 40 5-7 .714 1-1 1.000 7-9 .778 0-2 3 9 2 0 1 Murray State at TSU at Belmont EIU SIUE at Morehead St. EKU at SEMO	at EIU	29	1-3	.333	0-2	.000	3-3	1.000	0-1	0	4	6	0	0	5
Murray State at TSU at Belmont EIU SIUE at Morehead St. EKU at SEMO	Jax State	INJ													
at TSU at Belmont EIU SIUE at Morehead St. EKU at SEMO	πυ	40	5-7	.714	1-1	1.000	7-9	.778	0-2	3	9	2	0	1	18
at Belmont EIU SIUE at Morehead St. EKU at SEMO	Murray State														
EIU	at TSU														
SIUE at Morehead St. EKU at SEMO	at Belmont														
at Morehead St. EKU at SEMO	EIU														
EKU at SEMO	SIUE														
at SEMO	at Morehead St.														
	EKU														
at UT Martin	at SEM0														
	at UT Martin														

CAREER B	ESTS (* - DENOTES FROM LIPSCOMB 2011-12 SEASON)
SCORING	18vs. Tennessee Tech (1/25/14)
FGM	5m.r. vs. Tennessee Tech (1/25/14)
FG%	1.000(5-5) vs. Kennesaw State (12/3/11) *
3FGM	2m.r. at Vanderbilt (12/17/13)
3FGA	4m.r. at Samford (12/7/13)
FTM	7m.r. vs. Tennessee Tech (1/25/14)
FT%	1.000(3-3) at Eastern Illinois (1/18/14)
REB	9vs. Montana State (11/23/13)
AST	12m.r. vs. Dalton State (12/30/13)
STL	3m.r. vs. Dalton State (12/30/13)
BLK	2vs. Southeast Missouri (1/4/14)
MIN	41vs. Cal State Northridge (11/22/13)
2013-14 S SCORING	EASON BESTSsame
FGM	same
FG%	1.000(4-4) vs. Dalton State (12/30/13)
3FGM	same
3FGA	same
FTM	same
FT%	same
REB	same
AST	same
STL	same
BLK	same
MIN	same
† - school red	cord ‡ - tied school record m.r most recently





LL TRIGGS

6-6 • 225 • Senior • Forward Edwardsville, III. (Edwardsville HS)

CAREER AUSTIN PEAY STATISTICS

Year	GP	GS	Min	Avg	FG	FGA	Pct	3G	3GA	Pct	FT	FTA	Pct	Off	Def	Tot	Avg	PF	F0	Ast	TO	Blk	Stl	Pts	Avg
2010-11	34	10	562	16.5	80	160	.500	0	1	.000	59	92	.641	74	84	158	4.6	61	2	19	43	19	19	219	6.4
2011-12	31	9	648	20.9	67	141	.475	0	0	.000	57	104	.548	53	68	121	3.9	47	0	37	28	20	11	191	6.2
2012-13	30	29	874	29.1	141	261	.540	0	1	.000	84	151	.556	61	97	158	5.3	74	0	59	70	16	25	366	12.2
2013-14	21	20	615	29.3	89	165	.539	0	1	.000	84	129	.651	36	77	113	5.4	42	0	22	43	9	14	262	12.5
TOTAL	116	68	2699	23.3	377	727	.519	0	3	.000	284	476	.597	224	326	550	4.7	224	2	137	184	64	69	1038	8.9

2013-14 HIGHLIGHTS AND NOTABLES

- Scored 10 points in opener while also grabbing 7 rebounds, including 5 on offensive glass, against Oakland City.
- · Had 9 points against Memphis.
- Scored team-high 17 points vs. SIU, going 5-7 FG. Also was 7-8 at FT line.
- Scored 12 points on 5-7 FGs to go with 7 rebounds vs. Central Michigan.
- Garnered 17 points, incluing 7-8 FTs, against Cal State Northridge.
- Scored 12 points against Liberty, including 8-10 from the line.
- 11 points, season-high 8 rebounds at Vanderbilt despite shooting just 3-for-15.
- Made 18-of-22 free throws (.818 pct.) from Dec. 7-17.
- · Scored 12 points in just 16 minutes against Dalton State.
- 15 points on 5-for-9 shooting in the conference opener against UT Martin.
- Scored all 14 of his points in the second half in Austin Peay's comeback win against Southeast Missouri.

- Tied for team-high with 17 points his fourth straight doubledigit effort - at Murray State, adding a 2014-best 7 rebounds as well.
- Season-best performance in homecoming at SIU Edwardsville, with a season-high tying 17 points and a season-best 9 rehounds
- Scored his 1,000th career point at Eastern Illinois, part of a 15-point evening that saw him connect on 6-10 from the field.
- · Scored team-high 16 points in loss to Jacksonville State.
- Posted season's first double-double with a 17-point, 13-rebound outing against Tennessee Tech.
- Has scored in double figures in eight straight games dating back to Dec. 30.

CAREER BESTS

Opponent	Min	FGM	Pct	3GM	Pct	FTM	Pct	Off-Tot	PF	Α	TO	Blk	Stl	Pts
Oakland City	19	4-5	.800	0-0	.000	2-7	.286	5-7	2	2	3	0	0	10
at Memphis	29	3-6	.500	0-0	.000	3-5	.600	0-3	2	1	2	2	1	9
SIU	34	5-7	.714	0-0	.000	7-8	.785	2-6	3	1	0	1	0	17
at CMU	30	5-7	.714	0-0	.000	2-2	1.000	1-7	2	0	2	0	0	12
CSN	31	5-9	.556	0-0	.000	7-8	.785	2-3	4	1	2	0	3	17
Montana State	34	2-7	.286	0-0	.000	5-8	.625	0-2	2	1	2	0	2	9
at YSU	34	4-8	.500	0-0	.000	1-3	.333	1-6	1	4	1	1	0	9
ETSU	33	3-4	.750	0-0	.000	2-3	.667	1-5	3	0	0	1	1	8
at Samford	28	2-6	.333	0-0	.000	5-6	.833	1-4	0	1	1	0	0	9
Liberty	28	2-4	.500	0-0	.000	8-10	.800	1-3	3	1	1	1	0	12
at Vanderbilt	31	3-15	.200	0-1	.000	5-6	.833	4-8	3	1	3	0	1	11
Lipscomb	31	4-7	.571	0-0	.000	1-2	.500	1-3	2	0	3	0	1	9
at ETSU	26	3-7	.428	0-0	.000	1-2	.500	2-5	2	0	6	0	1	7
Dalton State	16	5-6	.833	0-0	.000	2-5	.400	0-4	2	0	1	0	0	12
UT Martin	33	5-9	.556	0-0	.000	5-10	.500	1-5	0	1	0	1	0	15
SEM0	29	4-7	.571	0-0	.000	6-9	.667	0-4	3	0	1	0	1	14
at Murray State	23	6-14	.429	0-0	.000	5-9	.556	4-7	3	1	4	1	0	17
at SIUE	35	7-10	.700	0-0	.000	3-5	.600	3-9	1	3	5	9	1	17
at EIU	29	6-10	.600	0-0	.000	3-5	.600	2-3	1	2	1	0	0	15
Jax State	29	6-8	.750	0-0	.000	4-8	.500	2-6	1	0	1	0	1	16
πυ	33	5-9	.556	0-0	.000	7-8	.785	3-13	2	2	4	1	1	17
Murray State														
at TSU														
at Belmont														
EIU														
SIUE														
at Morehead St.														
EKU														
at SEMO														
at UT Martin														

SCORING	29 at Southeast Missouri (1/3/13)
FGM	14 at Southeast Missouri (1/3/13)
FG%	1.000 (6-6) vs. Murray State (2/5/11)
3FGM	
3FGA	1 vs. Oakland (11/27/10)
FTM	8 m.r. vs. Liberty (12/14/13)
FT%	1.000 (8-8) vs. DePaul (11/17/12)
REB	13 vs. Tennessee Tech (1/25/14)
AST	5 m.r. vs. Tennessee State (2/7/13)
STL	4 vs. Tennessee State (2/7/13)
BLK	3 m.r. vs. UT Martin (1/28/12)
MIN	43 vs. Tennessee State (2/7/13)
	EASON BESTS
	FASON RESTS
2013-14 S	EASON BESTS 17m.r. vs. Tennessee Tech (1/25/14)
2013-14 S Scoring	
2013-14 S SCORING FGM	17m.r. vs. Tennessee Tech (1/25/14)
2013-14 S SCORING FGM FG%	17m.r. vs. Tennessee Tech (1/25/14) 7at SIU Edwardsville (1/16/14)
2013-14 S SCORING FGM FG% 3FGM	17mr. vs. Tennessee Tech (1/25/14) 7at SIU Edwardsville (1/16/14) .833(5-6) vs. Dalton State (12/30/13)
2013-14 S SCORING FGM FG% 3FGM 3FGA	17mr. vs. Tennessee Tech (1/25/14) 7at SIU Edwardsville (1/16/14) .833(5-6) vs. Dalton State (12/30/13) NA
2013-14 S SCORING FGM FG% 3FGM 3FGA FTM	17mr. vs. Tennessee Tech (1/25/14) 7at SIU Edwardsville (1/16/14) .833(5-6) vs. Dalton State (12/30/13) NA 1at Vanderbilt (12/17/13)
	17mr. vs. Tennessee Tech (1/25/14) 7at SIU Edwardsville (1/16/14) .833(5-6) vs. Dalton State (12/30/13) NA 1at Vanderbilt (12/17/13)same
2013-14 S SCORING FGM FG% 3FGM 3FGA FTM FT%	17mr. vs. Tennessee Tech (1/25/14) 7at SIU Edwardsville (1/16/14) .833(5-6) vs. Dalton State (12/30/13) NA 1at Vanderbilt (12/17/13)same 1.000(2-2) at Central Michigan (11/21/13)
2013-14 S SCORING FGM FG% 3FGM 3FGA FTM FT% REB	17mr. vs. Tennessee Tech (1/25/14) 7at SIU Edwardsville (1/16/14) .833(5-6) vs. Dalton State (12/30/13) NA 1at Vanderbilt (12/17/13)same 1.000(2-2) at Central Michigan (11/21/13)same
2013-14 S SCORING FGM FG% 3FGM 3FGA FTM FT% REB AST	17mr. vs. Tennessee Tech (1/25/14) 7at SIU Edwardsville (1/16/14) .833(5-6) vs. Dalton State (12/30/13) NA 1at Vanderbilt (12/17/13)same 1.000(2-2) at Central Michigan (11/21/13)same 4at Youngstown State (11/30/13)
2013-14 S SCORING FGM FG% 3FGM 3FGA FTM FT% REB AST STL	17mr. vs. Tennessee Tech (1/25/14) 7at SIU Edwardsville (1/16/14) .833(5-6) vs. Dalton State (12/30/13) NA 1at Vanderbilt (12/17/13)same 1.000(2-2) at Central Michigan (11/21/13)same 4at Youngstown State (11/30/13) 3vs. Cal State Northridge (11/22/13)



ZAVION WILLIAMS

5-10 • 170 • R-Sophomore • Guard Clarksville, Tenn. (Lipscomb/West Creek HS)

CAREER AUSTIN PEAY STATISTICS

Year	GP	GS	Min	Avg	FG	FGA	Pct	3G	3GA	Pct	FT	FTA	Pct	Off	Def	Tot	Avg	PF	FO	Ast	TO	Blk	Stl	Pts	Avg
2013-14	21	6	446	21.2	68	151	.450	13	46	.283	46	63	.730	6	41	47	2.2	49	0	57	56	3	29	195	9.3
TOTAL	21	6	446	21.2	68	151	.450	13	46	.283	46	63	.730	6	41	47	2.2	49	0	57	56	3	29	195	9.3

- After sitting out last season as transfer, got first taste of Govs basketball against Oakland City. Scored 8 points and dished out 3 assists in victory.
- Produced first APSU double-digit performance with 10 points against Memphis. Also had 4 assists and 3 steals.
- Tallied 10 points and dished out 3 assists vs. Central Michigan.
- Coming off the bench, scored career-high 21 points against Montana State, including an 11-for-14 outing from the free-throw line
- Came off the bench to score 20 points at Youngstown State, hitting 8-for-11 from the floor and dishing out four assists.
- Scored all eight of his points in the second half of Austin Peay's loss at Vanderbilt.
- Facing Lipscomb, his old school, came off the bench for 14 points in 16 minutes.
- Held scoreless for first time as a Gov at East Tennessee State, but did have a season-high 6 rebounds.
- Shot 70 percent from the field (7-10) and hit all 3 three-point attempts en route to 17 points against Dalton State.

- Tied career high with 7 assists and tied for the Govs lead with 16 points in OVC-opening win against UT Martin.
- 16 points off the bench at Murray State, adding career-high tying 7 assists.
- Returned to starting lineup at SIU Edwardsville, but was held to 2 points in 21 minutes.
- With the Govs missing two guards, played a career-high tying 34 minutes against Jacksonville State.
- Scored 8 points in 24 minutes off the bench against Tennessee

Opponent	Min	FGM	Pct	3GN	1 Pct	FTM	Pct	Off-Tot	PF	Α	TO	Blk	Stl	Pts
Oakland City	22	3-9 .	_		.000	-	1.000		2	3	1	0	1	8
at Memphis	21	4-6 .			.000		.333	0-2	3	4	4	0	3	10
SIU	14	1-5 .		0-2	.000		.750	0-0	2	2	1	1	0	5
at CMU	17	4-10 .	400	0-3	.000	2-3	.667	1-4	4	3	3	0	1	10
CSN	23	1-5 .:	200	1-2	.500	0-0	.000	0-1	1	2	5	0	0	3
Montana State	28	4-9 .	444	2-2	1.000	11-14	1.786	0-5	2	2	0	0	0	21
at YSU	32	8-11 .	727	1-2	.500	3-4	.750	0-1	4	4	2	0	2	20
ETSU	22	2-9 .:	222	1-5	.200	2-3	.667	0-1	3	6	3	0	1	7
at Samford	22	2-7 .:	286	0-3	.000	4-4	1.000	2-3	3	3	3	0	5	8
Liberty	6	1-2 .	500	0-0	.000	0-1	.000	0-0	1	0	2	0	1	2
at Vanderbilt	20	4-9 .	444	0-3	.000	0-1	.000	0-1	3	1	0	0	1	8
Lipscomb	16	3-8 .	375	2-4	.500	6-6	1.000	1-3	2	1	1	1	0	14
at ETSU	18	0-4 .	000	0-2	.000	0-0	.000	0-6	4	2	0	0	0	0
Dalton State	21	7-10 .	700	3-3	1.000	0-0	.000	0-4	2	2	7	0	1	17
UT Martin	23	7-11 .	636	1-2	.500	1-2	.500	0-3	2	7	2	0	3	16
SEM0	20	4-7 .	571	1-3	.333	3-5	.600	0-0	2	0	1	0	2	12
at Murray State	31	7-12 .	583	1-4	.250	1-2	.500	0-4	3	7	2	0	1	16
at SIUE	21	1-3	333	0-2	.000	0-0	.000	0-2	1	2	6	0	0	2
at EIU	11	1-2 .	500	0-1	.000	2-2	1.000	0-2	1	1	0	0	2	4
Jax State	34	1-8 .	125	0-1	.000	2-2	1.000	1-3	1	5	7	1	0	4
πυ	24	3-4 .	750	0-1	.000	2-2	1.000	0-1	3	2	3	0	3	8
Murray State														
at TSU														
at Belmont														
EIU														
SIUE														
at Morehead St.														
EKU														
at SEMO														
at UT Martin														
														1

	TS (* - DENOTES FROM 2011-12 SEASON AT LIPSCOMB)
SCORING	28vs. SIU Edwardsville (11/22/11) *
FGM	9vs. Gardner-Webb (11/13/11) *
FG%	.750(3-4) vs. Tennessee Tech (1/25/14)
3FGM	3vs. Dalton State (12/30/13)
3FGA	5m.r. vs. East Tennessee State (12/4/13)
FTM	13vs. SIU Edwardsville (11/22/11) *
FT%	1.000(6-6) vs. Lipscomb (12/19/13)
REB	8at East Tennessee State (1/21/12) *
AST	7m.r. at Murray State (1/11/14)
STL	6vs. Gardner-Webb (11/13/11) *
BLK	1m.r. vs. Lipscomb (12/19/13)
2013-14 SE	34m.r. vs. Jacksonville State (1/23/14) ASON BESTS
	ASON BESTS
2013-14 SE SCORING	ASON BESTS 21vs. Montana State (11/23/13)
2013-14 SE SCORING FGM	ASON BESTS 21vs. Montana State (11/23/13) 8at Youngstown State (11/30/13)
2013-14 SE SCORING FGM FG%	ASON BESTS 21vs. Montana State (11/23/13) 8at Youngstown State (11/30/13) same
2013-14 SE SCORING FGM FG% 3FGM	ASON BESTS 21vs. Montana State (11/23/13) 8at Youngstown State (11/30/13) same same
2013-14 SE SCORING FGM FG% 3FGM 3FGA	ASON BESTS 21vs. Montana State (11/23/13) 8at Youngstown State (11/30/13) same same same
2013-14 SE SCORING FGM FG% 3FGM 3FGA FTM	ASON BESTS 21vs. Montana State (11/23/13) 8at Youngstown State (11/30/13) same same 11vs. Montana State (11/23/13)
2013-14 SE SCORING FGM FG% 3FGM 3FGA FTM FT%	ASON BESTS 21vs. Montana State (11/23/13) 8at Youngstown State (11/30/13) same same 11vs. Montana State (11/23/13) same
2013-14 SE SCORING FGM FG% 3FGM 3FGA FTM FT% REB	ASON BESTS 21vs. Montana State (11/23/13) 8sat Youngstown State (11/30/13) same same 11vs. Montana State (11/23/13) same 6at East Tennessee State (12/21/13)
2013-14 SE SCORING FGM FG% 3FGM 3FGA FTM FT% REB	ASON BESTS 21vs. Montana State (11/23/13) 8at Youngstown State (11/30/13) same same 11vs. Montana State (11/23/13) same 6at East Tennessee State (12/21/13) 7vs. UT Martin (1/2/14)
2013-14 SE SCORING FGM FG% 3FGM 3FGA FTM FT% REB AST STL	ASON BESTS 21vs. Montana State (11/23/13) 8at Youngstown State (11/30/13) same same 11vs. Montana State (11/23/13) same 6at East Tennessee State (12/21/13) 7vs. UT Martin (1/2/14) 5at Samford (12/7/13)

AUSTIN PEAY MEN'S BASKETBALL Austin Peay Combined Team Statistics (as of Jan 25, 2014) All games

RECORD:	OVERALL	HOME	AWAY	NEUTRAL
ALL GAMES	9-12	7-3	1-8	1-1
CONFERENCE	3-4	3-1	0-3	0-0
NON-CONFERENCE	6-8	4-2	1-5	1-1

					Total		3-Poir	nt	F-Thro	W		Rebou	ınds									
##	Player	gp-gs	min	avg	fg-fga	fg%	3fg-fga	3fg%	ft-fta	ft%	off	def	tot	avg	pf	dq	a	to	blk	stl	pts	avg
05	HORTON, Chris	21-20	635	30.2	117-190	.616	0-0	.000	56-91	.615	67	140	207	9.9	53	1	16	26	64	14	290	13.8
04	BETRAN, Travis	21-21	661	31.5	90-243	.370	52-146	.356	50-58	.862	3	25	28	1.3	23	0	44	49	2	13	282	13.4
10	TRIGGS, Will	21-20	615	29.3	89-165	.539	0-1	.000	84-129	.651	36	77	113	5.4	42	0	22	43	9	14	262	12.5
02	WILLIAMS, Zavion	21-6	446	21.2	68-151	.450	13-46	.283	46-63	.730	6	41	47	2.2	49	0	57	56	3	29	195	9.3
22	SMITH, Damarius	20-16	627	31.4	60-113	.531	12-34	.353	46-74	.622	18	53	71	3.6	50	2	118	79	5	29	178	8.9
24	DYSON, Ed	18-17	375	20.8	45-94	.479	13-34	.382	19-28	.679	5	33	38	2.1	34	1	22	28	0	9	122	6.8
20	ARENTSEN, Cory	20-3	224	11.2	23-63	.365	20-56	.357	5-6	.833	10	26	36	1.8	15	0	18	8	2	9	71	3.6
15	FREEMAN, Chris	20-1	191	9.6	30-49	.612	0-0	.000	9-16	.563	12	31	43	2.2	28	0	3	15	10	4	69	3.5
23	MBOUP, Serigne	18-0	139	7.7	12-20	.600	0-0	.000	15-28	.536	15	20	35	1.9	20	0	4	14	8	5	39	2.2
21	HERRING, Preston	16-1	103	6.4	10-14	.714	0-0	.000	10-17	.588	4	14	18	1.1	8	0	3	3	9	1	30	1.9
01	GARMON, Fred	16-0	172	10.8	8-30	.267	2-15	.133	2-8	.250	1	12	13	8.0	24	0	13	9	0	13	20	1.3
11	GREER, Thomas	8-0	37	4.6	2-6	.333	1-3	.333	6-12	.500	0	5	5	0.6	8	0	0	5	0	2	11	1.4
	Team										33	29	62					5				
	Total	21	4225		554-1138	.487	113-335	.337	348-530	.657	210	506	716	34.1	354	4	320	340	112	142	1569	74.7
	Opponents	21	4225		561-1262	.445	149-438	.340	323-436	.741	255	477	732	34.9	431	-	309	304	67	172	1594	75.9

TEAM STATISTICS	APSU	OPP
SCORING	1569	1594
Points per game	74.7	75.9
Scoring margin	-1.2	-
FIELD GOALS-ATT	554-1138	561-1262
Field goal pct	.487	.445
3 POINT FG-ATT	113-335	149-438
3-point FG pct	.337	.340
3-pt FG made per game	5.4	7.1
FREE THROWS-ATT	348-530	323-436
Free throw pct	.657	.741
F-Throws made per game	16.6	15.4
REBOUNDS	716	732
Rebounds per game	34.1	34.9
Rebounding margin	-0.8	-
ASSISTS	320	309
Assists per game	15.2	14.7
TURNOVERS	340	304
Turnovers per game	16.2	14.5
Turnover margin	-1.7	-
Assist/turnover ratio	0.9	1.0
STEALS	142	172
Steals per game	6.8	8.2
BLOCKS	112	67
Blocks per game	5.3	3.2
ATTENDANCE	24241	37767
Home games-Avg/Game	10-2424	9-4196
Neutral site-Avg/Game	-	2-0

Score by Periods	1st	2nd	OT	Totals
Austin Peay	745	820	4	1569
Opponents	752	835	7	1594

	Date	Opponent		Score	Att.
	11/8/13	OAKLAND CITY	W	84-69	2105
	11/14/13	at Memphis	L	69-95	15785
	11/19/13	SOUTHERN ILLINOIS	W	72-70	2505
	11-21-13	at Central Michigan	L	75-90	1252
	11-22-13	vs Cal-State Northridge	Lot	77-80	0
	11-23-13	vs Montana State	W	78-72	0
	11/30/13	at Youngstown State	W	88-86	1460
	12/4/13	EAST TENNESSEE STATE	L	74-80	2273
	12/07/13	at Samford	L	63-85	1096
	12/14/13	LIBERTY	W	77-71	2022
	12/17/13	at Vanderbilt	L	56-58	8422
	12/19/13	LIPSCOMB	L	83-88	2307
	12/21/13	at East Tennessee State	L	79-84	2257
	12/30/13	DALTON STATE	W	93-57	1886
*	1/2/14	UT MARTIN	W	81-68	2616
*	1/4/14	SOUTHEAST MISSOURI	W	80-74	3186
*	01/11/14	at Murray State	L	67-89	5272
*	01/16/14	at SIUE	L	67-71	1359
*	01/18/14	at Eastern Illinois	L	64-67	864
*	1/23/14	JACKSONVILLE STATE	L	59-71	2208
*	1/25/14	TENNESSEE TECH	W	83-69	3133

^{* -} Conference game

AUSTIN PEAY MEN'S BASKETBALL Austin Peay Combined Team Statistics (as of Jan 25, 2014) Conference games

RECORD:	OVERALL	HOME	AWAY	NEUTRAL
ALL GAMES	3-4	3-1	0-3	0-0
CONFERENCE	3-4	3-1	0-3	0-0
NON-CONFERENCE	0-0	0-0	0-0	0-0

					Total		3-Point		F-Throw		Rebounds											
##	Player	gp-gs	min	avg	fg-fga	fg%	3fg-fga	3fg%	ft-fta	ft%	off	def	tot	avg	pf	dq	а	to	blk	stl	pts	avg
10	TRIGGS, Will	7-6	211	30.1	39-67	.582	0-0	.000	33-54	.611	15	32	47	6.7	11	0	9	16	3	4	111	15.9
05	HORTON, Chris	7-6	219	31.3	39-65	.600	0-0	.000	20-38	.526	22	46	68	9.7	20	1	3	7	24	3	98	14.0
04	BETRAN, Travis	7-7	240	34.3	31-77	.403	19-46	.413	14-16	.875	2	3	5	0.7	9	0	17	14	0	3	95	13.6
02	WILLIAMS, Zavion	7-2	164	23.4	24-47	.511	3-14	.214	11-15	.733	1	14	15	2.1	13	0	24	21	1	11	62	8.9
22	SMITH, Damarius	6-6	219	36.5	17-32	.531	3-9	.333	20-28	.714	3	12	15	2.5	15	0	37	20	2	6	57	9.5
20	ARENTSEN, Cory	7-2	106	15.1	6-19	.316	5-16	.313	5-6	.833	6	8	14	2.0	4	0	6	5	0	6	22	3.1
24	DYSON, Ed	5-4	76	15.2	6-17	.353	3-7	.429	4-6	.667	1	9	10	2.0	12	1	4	4	0	1	19	3.8
15	FREEMAN, Chris	7-1	56	8.0	9-13	.692	0-0	.000	1-2	.500	3	11	14	2.0	11	0	1	2	2	0	19	2.7
21	HERRING, Preston	5-1	27	5.4	3-5	.600	0-0	.000	1-3	.333	0	2	2	0.4	0	0	0	2	3	0	7	1.4
11	GREER, Thomas	3-0	12	4.0	2-4	.500	1-2	.500	0-2	.000	0	4	4	1.3	3	0	0	2	0	1	5	1.7
23	MBOUP, Serigne	6-0	36	6.0	2-3	.667	0-0	.000	0-0	.000	0	7	7	1.2	4	0	0	2	1	2	4	0.7
01	GARMON, Fred	4-0	34	8.5	1-6	.167	0-3	.000	0-0	.000	0	4	4	1.0	7	0	0	1	0	2	2	0.5
	Team										9	11	20					2				
	Total	7	1400		179-355	.504	34-97	.351	109-170	.641	62	163	225	32.1	109	2	101	98	36	39	501	71.6
	Opponents	7	1400		184-407	.452	47-139	.338	94-126	.746	81	147	228	32.6	139	-	94	90	22	49	509	72.7

TEAM STATISTICS	APSU	OPP
SCORING	501	509
Points per game	71.6	72.7
Scoring margin	-1.1	-
FIELD GOALS-ATT	179-355	184-407
Field goal pct	.504	.452
3 POINT FG-ATT	34-97	47-139
3-point FG pct	.351	.338
3-pt FG made per game	4.9	6.7
FREE THROWS-ATT	109-170	94-126
Free throw pct	.641	.746
F-Throws made per game	15.6	13.4
REBOUNDS	225	228
Rebounds per game	32.1	32.6
Rebounding margin	-0.4	-
ASSISTS	101	94
Assists per game	14.4	13.4
TURNOVERS	98	90
Turnovers per game	14.0	12.9
Turnover margin	-1.1	-
Assist/turnover ratio	1.0	1.0
STEALS	39	49
Steals per game	5.6	7.0
BLOCKS	36	22
Blocks per game	5.1	3.1
ATTENDANCE	11143	7495
Home games-Avg/Game	4-2786	3-2498
Neutral site-Avg/Game	-	0-0

Score by Periods	1st	2nd	Totals
Austin Peay	231	270	501
Opponents	245	264	509

	Date	Opponent		Score	Att.
*	1/2/14	UT MARTIN	W	81-68	2616
*	1/4/14	SOUTHEAST MISSOURI	W	80-74	3186
*	01/11/14	at Murray State	L	67-89	5272
*	01/16/14	at SIUE	L	67-71	1359
*	01/18/14	at Eastern Illinois	L	64-67	864
*	1/23/14	JACKSONVILLE STATE	L	59-71	2208
*	1/25/14	TENNESSEE TECH	W	83-69	3133

^{* -} Conference game

AUSTIN PEAY MEN'S BASKETBALL Austin Peay Team Game-by-Game (as of Jan 25, 2014) All games

TEAM STATISTICS

				Total		3-Point	ers	Free thre	ows		Rebou	nds								
Opponent	Date	Score		fg-fga	pct	3fg-fga	pct	ft-fta	pct	off	def	tot	avg	pf	a	t/o	blk	stl	pts	avg
OAKLAND CITY	11/8/13	84-69	W	29-55	.527	6-18	.333	20-36	.556	16	30	46	46.0	14	20	17	4	8	84	84.0
at Memphis	11/14/13	69-95	L	29-63	.460	4-14	.286	7-19	.368	8	19	27	36.5	19	15	22	8	14	69	76.5
SOUTHERN ILLINOIS	11/19/13	72-70	W	23-52	.442	4-18	.222	22-33	.667	9	25	34	35.7	22	13	13	13	5	72	75.0
at Central Michigan	11-21-13	75-90	L	30-57	.526	7-18	.389	8-11	.727	10	23	33	35.0	19	12	18	8	5	75	75.0
vs Cal-State Northridge	11-22-13	77-80	Lot	21-54	.389	6-26	.231	29-37	.784	13	19	32	34.4	18	14	18	3	8	77	75.4
vs Montana State	11-23-13	78-72	W	24-48	.500	3-11	.273	27-42	.643	5	29	34	34.3	18	12	12	6	8	78	75.8
at Youngstown State	11/30/13	88-86	W	35-60	.583	4-10	.400	14-20	.700	9	22	31	33.9	20	20	16	5	5	88	77.6
EAST TENNESSEE STAT	12/4/13	74-80	L	25-54	.463	6-18	.333	18-25	.720	10	23	33	33.8	18	17	20	6	6	74	77.1
at Samford	12/07/13	63-85	L	16-57	.281	2-20	.100	29-37	.784	19	19	38	34.2	14	13	19	4	12	63	75.6
LIBERTY	12/14/13	77-71	W	25-48	.521	6-10	.600	21-33	.636	8	20	28	33.6	11	17	12	7	6	77	75.7
at Vanderbilt	12/17/13	56-58	L	23-67	.343	3-13	.231	7-10	.700	15	23	38	34.0	19	8	14	3	9	56	73.9
LIPSCOMB	12/19/13	83-88	L	28-54	.519	7-19	.368	20-26	.769	9	26	35	34.1	23	14	22	4	5	83	74.7
at East Tennessee State	12/21/13	79-84	L	30-61	.492	10-23	.435	9-15	.600	11	27	38	34.4	17	17	20	1	5	79	75.0
DALTON STATE	12/30/13	93-57	W	37-53	.698	11-20	.550	8-16	.500	6	38	44	35.1	13	27	19	4	7	93	76.3
UT MARTIN	1/2/14	81-68	W	30-59	.508	8-18	.444	13-26	.500	9	28	37	35.2	16	17	9	10	9	81	76.6
SOUTHEAST MISSOURI	1/4/14	80-74	W	27-52	.519	5-14	.357	21-31	.677	6	22	28	34.8	15	13	9	5	7	80	76.8
at Murray State	01/11/14	67-89	L	28-63	.444	4-11	.364	7-14	.500	13	26	39	35.0	22	14	13	6	2	67	76.2
at SIUE	01/16/14	67-71	L	25-48	.521	4-15	.267	13-19	.684	9	26	35	35.0	9	16	22	2	5	67	75.7
at Eastern Illinois	01/18/14	64-67	L	23-47	.489	3-14	.214	15-21	.714	10	17	27	34.6	11	13	13	1	5	64	75.1
JACKSONVILLE STATE	1/23/14	59-71	L	21-49	.429	3-13	.231	14-27	.519	9	21	30	34.3	17	11	14	7	4	59	74.3
TENNESSEE TECH	1/25/14	83-69	W	25-37	.676	7-12	.583	26-32	.813	6	23	29	34.1	19	17	18	5	7	83	74.7
Austin Peay		1569		554-1138	.487	113-335	.337	348-530	.657	210	506	716	34.1	354	320	340	112	142	1569	74.7
Opponents		1594		561-1262	.445	149-438	.340	323-436	.741	255	477	732	34.9	431	309	304	67	172	1594	75.9

Games played: 21 Points/game: 74.7 FG Pct: 48.7 3FG Pct: 33.7 FT Pct: 65.7 Rebounds/game: 34.1 Assists/game: 15.2 Turnovers/game: 16.2 Assist/turnover ratio: 0.9 Steals/game: 6.8 Blocks/game: 5.3

AUSTIN PEAY MEN'S BASKETBALL Austin Peay Opponent Game-by-Game (as of Jan 25, 2014) All games

OPPONENT STATISTICS

				Total		3-Pointe	ers	Free thre	ows		Rebou	nds								
Opponent	Date	Score		fg-fga	pct	3fg-fga	pct	ft-fta	pct	off	def	tot	avg	pf	а	t/o	blk	stl	pts	avg
OAKLAND CITY	11/8/13	84-69	W	25-61	.410	10-23	.435	9-17	.529	11	16	27	27.0	26	15	15	3	6	69	69.0
at Memphis	11/14/13	69-95	L	37-69	.536	4-13	.308	17-24	.708	16	34	50	38.5	20	23	21	4	15	95	82.0
SOUTHERN ILLINOIS	11/19/13	72-70	W	27-66	.409	2-10	.200	14-23	.609	19	29	48	41.7	27	11	15	2	5	70	78.0
at Central Michigan	11-21-13	75-90	L	29-69	.420	8-27	.296	24-26	.923	18	18	36	40.2	14	19	8	2	8	90	81.0
vs Cal-State Northridge	11-22-13	77-80	Lot	27-59	.458	5-11	.455	21-25	.840	15	21	36	39.4	28	15	19	3	11	80	8.08
vs Montana State	11-23-13	78-72	W	26-64	.406	8-23	.348	12-15	.800	11	27	38	39.2	29	9	16	2	4	72	79.3
at Youngstown State	11/30/13	88-86	W	27-59	.458	8-26	.308	24-30	.800	9	19	28	37.6	19	19	12	1	11	86	80.3
EAST TENNESSEE STAT	12/4/13	74-80	L	30-64	.469	7-22	.318	13-25	.520	16	25	41	38.0	19	17	16	4	9	80	80.2
at Samford	12/07/13	63-85	L	28-51	.549	13-22	.591	16-20	.800	8	28	36	37.8	24	25	20	7	11	85	8.08
LIBERTY	12/14/13	77-71	W	28-62	.452	5-19	.263	10-13	.769	15	22	37	37.7	20	14	15	2	5	71	79.8
at Vanderbilt	12/17/13	56-58	L	19-51	.373	4-20	.200	16-24	.667	12	31	43	38.2	14	9	19	9	5	58	77.8
LIPSCOMB	12/19/13	83-88	L	25-52	.481	13-28	.464	25-33	.758	6	22	28	37.3	26	17	16	0	10	88	78.7
at East Tennessee State	12/21/13	79-84	L	30-64	.469	7-23	.304	17-20	.850	8	22	30	36.8	12	12	12	5	13	84	79.1
DALTON STATE	12/30/13	93-57	W	19-64	.297	8-32	.250	11-15	.733	10	16	26	36.0	14	10	10	1	10	57	77.5
UT MARTIN	1/2/14	81-68	W	25-66	.379	6-21	.286	12-16	.750	15	28	43	36.5	21	12	13	4	7	68	76.9
SOUTHEAST MISSOURI	1/4/14	80-74	W	29-58	.500	7-22	.318	9-15	.600	11	24	35	36.4	24	12	18	3	4	74	76.7
at Murray State	01/11/14	67-89	L	30-63	.476	8-21	.381	21-28	.750	13	25	38	36.5	16	15	10	6	4	89	77.4
at SIUE	01/16/14	67-71	L	28-57	.491	6-21	.286	9-15	.600	5	17	22	35.7	17	17	10	0	12	71	77.1
at Eastern Illinois	01/18/14	64-67	L	26-49	.531	7-16	.438	8-11	.727	8	17	25	35.1	17	14	12	4	4	67	76.5
JACKSONVILLE STATE	1/23/14	59-71	L	24-55	.436	6-16	.375	17-18	.944	11	27	38	35.2	19	13	13	3	11	71	76.2
TENNESSEE TECH	1/25/14	83-69	W	22-59	.373	7-22	.318	18-23	.783	18	9	27	34.9	25	11	14	2	7	69	75.9
Opponents		1594		561-1262	.445	149-438	.340	323-436	.741	255	477	732	34.9	431	309	304	67	172	1594	75.9
Austin Peay		1569		554-1138	.487	113-335	.337	348-530	.657	210	506	716	34.1	354	320	340	112	142	1569	74.7

Games played: 21 Points/game: 75.9 FG Pct: 44.5 3FG Pct: 34.0 FT Pct: 74.1 Rebounds/game: 34.9 Assists/game: 14.7 Turnovers/game: 14.5 Assist/turnover ratio: 1.0 Steals/game: 8.2

Blocks/game: 3.2

AUSTIN PEAY MEN'S BASKETBALL Austin Peay Points-Rebounds-Assists (as of Jan 25, 2014) All games

				01	02	04	05	10	11	15	20	21	
Opponent	Date	Score		GARMON,FR	WILLIAMS,Z	BETRAN,TRA	HORTON,CH	TRIGGS,WIL	GREER,THO	FREEMAN,C	ARENTSEN,C	HERRING,PR	SMI
OCU	11/8/13	84-69	W	7-1-1	8-2-3	5-2-5	10-17-1	10-7-2	1-0-0	1-1-1	9-1-0	3-2-0	
at MEM	11/14/13	69-95	L	3-1-2	10-2-4	5-0-1	9-8-2	9-3-1	0-0-0	10-4-0	3-2-2	2-1-0	
SIU	11/19/13	72-70	W	0-0-2	5-0-2	16-1-2	6-10-1	17-6-1	DNP	8-5-0	0-1-0	0-1-0	اِ
at CMU	11-21-13	75-90	L	0-1-0	10-3-3	16-0-2	8-7-2	12-7-0	0-0-0	6-7-1	9-3-0	0-0-0	
vs CSUN	11-22-13	77-80	L	0-0-0	3-1-2	17-2-2	15-10-0	17-3-1	DNP	1-3-0	0-1-0	4-0-2	
vs MSU	11-23-13	78-72	W	0-0-2	21-5-0	0-0-1	23-9-0	9-2-1	DNP	4-0-0	0-0-0	2-3-0	1
at YSU	11/30/13	88-86	W	0-0-0	20-1-4	24-3-1	17-10-0	9-6-4	DNP	6-2-0	0-1-0	2-0-0	(
ETSU	12/4/13	74-80	L	DNP	7-1-6	20-3-1	13-9-1	8-5-0	DNP	0-0-0	0-0-0	4-3-1	
at SAM	12/07/13	63-85	L	2-0-1	8-3-3	13-2-3	11-10-2	9-4-1	4-0-0	2-3-0	0-1-0	2-2-0	
LIBERTY	12/14/13	77-71	W	DNP	2-0-0	23-3-1	21-11-1	12-3-1	DNP	4-2-0	0-0-0	0-0-0	!
at VANDY	12/17/13	56-58	L	0-1-2	8-1-1	8-1-0	16-10-0	11-8-1	DNP	0-1-0	DNP	DNP	
LIP	12/19/13	83-88	L	2-1-0	14-3-1	11-2-1	14-9-0	9-3-0	DNP	0-0-0	0-3-2	DNP	1
at ETSU	12/21/13	79-84	L	2-2-2	0-6-2	5-2-1	23-9-2	7-5-0	DNP	DNP	21-2-3	DNP	
DSC	12/30/13	93-57	W	2-2-1	17-4-2	24-2-6	6-10-1	12-4-0	1-1-0	8-1-0	7-7-5	4-4-0	(
UTM	1/2/14	81-68	W	0-1-0	16-3-7	15-0-3	16-12-0	15-5-1	3-2-0	2-1-0	3-6-0	0-0-0	
SEMO	1/4/14	80-74	W	0-1-0	12-0-0	16-1-2	21-12-0	14-4-0	DNP	2-3-1	3-0-0	DNP	1
at MUR	01/11/14	67-89	L	0-1-0	16-4-7	17-0-3	5-7-0	17-7-1	0-0-0	4-3-0	0-0-0	2-2-0	
at SIUE	01/16/14	67-71	L	DNP	2-2-2	9-2-3	20-11-1	17-9-3	DNP	0-1-0	6-3-2	2-0-0	
at EIU	01/18/14	64-67	L	2-1-0	4-2-1	11-0-3	13-11-0	15-3-2	DNP	9-3-0	3-4-3	2-0-0	
JSU	1/23/14	59-71	L	DNP	4-3-5	7-2-2	11-6-0	16-6-0	2-2-0	2-3-0	7-1-0	1-0-0	
TTU	1/25/14	83-69	W	DNP	8-1-2	20-0-1	12-9-2	17-13-2	DNP	0-0-0	0-0-1	DNP	

AUSTIN PEAY MEN'S BASKETBALL Austin Peay Team High/Low Analysis (as of Jan 25, 2014) All games

Austin Peay - TEAM GAME HIGHS

88	POINTS	93		DALTON STATE (12/30/13)
84				
Section				
FIELD GOALS MADE 37 DALTON STATE (1/30/13) FIELD GOAL ATTEMPTS 67 at Vanderbilt (12/17/13) FIELD GOAL ATTEMPTS 67 at Vanderbilt (12/17/13) FIELD GOAL ATTEMPTS 67 at Vanderbilt (12/17/13) FIELD GOAL PERCENTAGE 689 (37-53) DALTON STATE (12/30/13) FIELD GOAL PERCENTAGE 6/66 (25-37) TENNESSEE TECH (1/25/14) 3 PT FIELD GOALS MADE 11 DALTON STATE (12/30/13) 3 PT FIELD GOALS MADE 11 DALTON STATE (12/30/13) 3 PT FIELD GOALS MADE 11 DALTON STATE (12/30/13) 3 PT FIELD GOALS MADE 10 at East Tennessee State (12/21/13) 3 PT FIELD GOALS MADE 10 at East Tennessee State (12/21/13) 3 PT FIELD GOALS MADE 10 at East Tennessee State (12/21/13) 3 PT FIELD GOALS MADE 10 at East Tennessee State (12/21/13) 3 PT FIELD GOALS MADE 10 at East Tennessee State (12/21/13) 5 PT FIELD GOALS MADE 10 at East Tennessee State (12/21/13) 5 PT FIELD GOALS MADE 10 at East Tennessee State (12/21/13) 5 PT FIELD GOALS MADE 10 at East Tennessee State (12/21/13) 5 PT FIELD GOALS MADE 10 at East Tennessee State (12/21/13) 5 PT FIELD GOALS MADE 10 at East Tennessee State (12/21/13) 5 PT FIELD GOALS MADE 11 DALTON STATE (12/30/13) 5 PT FIELD GOALS MADE 12 at Samford (12/07/13) 5 PT FIELD GOALS MADE 12 at Samford (12/07/13) 5 PT FIELD GOALS MADE 12 at Samford (12/07/13) 5 PT FIELD GOALS MADE 12 at Samford (12/07/13) 5 PT FIELD GOALS MADE 12 at Samford (12/07/13) 5 PT FIELD GOALS MADE 12 at Samford (12/07/13) 5 PT FIELD GOALS MADE 12 at Samford (12/07/13) 5 PT FIELD GOALS MADE 12 at Samford (12/07/13) 5 PT FIELD GOALS MADE 12 at Samford (12/07/13) 5 PT FIELD GOALS MADE 12 at Samford (12/07/13) 5 PT FIELD GOALS MADE 12 at Samford (12/07/13) 5 PT FIELD GOALS MADE 12 at Samford (12/07/13) 5 PT FIELD GOALS MADE 12 at Samford (12/07/13) 5 PT FIELD GOALS MADE 12 at Samford (12/07/13) 5 PT FIELD GOALS MADE 12 at Samford (12/07/13) 5 PT FIELD GOALS MADE 12 at Samford (12/07/13) 5 PT FIELD GOALS MADE 12 at Samford (12/07/13) 5 PT FIELD GOALS MADE 12 at Samford (12/07/13) 5 PT FIELD GOALS MADE 12 at Samford (12/07/13) 5 PT FIELD GO				,
FIELD GOALS MADE 35				
FIELD GOAL ATTEMPTS	FIELD GOALS MADE			
FIELD GOAL ATTEMPTS				
63	FIELD GOAL ATTEMPTS			
FIELD GOAL PERCENTAGE				
FIELD GOAL PERCENTAGE 678 (37-53) DALTON STATE (12/30/13) 676 (25-37) TENNESSEE TECH (1/25/14) 3 PT FIELD GOALS MADE 11 DALTON STATE (12/30/13) 3 PT FIELD GOALS MADE 10 at East Tennessee State (12/21/13) 3 PT FG ATTEMPTS 26 vs Cal-State Northridge (11-22-13) 3 PT FG PERCENTAGE 600 (6-10) LIBERTY (12/14/13) 583 (7-12) TENNESSEE TECH (1/25/14) FREE THROWS MADE 29 at Samford (12/07/13) FREE THROW ATTEMPTS 42 vs Montana State (11-23-13) 37 at Samford (12/07/13) 37 vs Cal-State Northridge (11-22-13) FREE THROW PERCENTAGE 813 (26-32) TENNESSEE TECH (1/25/14) FREE THROW PERCENTAGE 814 (29-37) vs Cal-State Northridge (11-22-13) FREE THROW PERCENTAGE 815 (29-37) vs Cal-State Northridge (11-22-13) FREE THROW PERCENTAGE 816 OAKLAND CITY (11/8/13) ASSISTS 91 DALTON STATE (1/2/30/13) ASSISTS 92 DALTON STATE (1/2/30/13) ASSISTS 92 DALTON STATE (1/2/30/13) STEALS 14 at Memphis (11/14/13) 15 At Memphis (11/14/13) 16 UT MARTIN (1/2/14) TURNOVERS 17 AT MEMPHIS (11/14/13) 18 LOCKED SHOTS 18 SOUTHERN ILLINOIS (11/19/13) 19 LOCKED SHOTS 19 AT SUMPRISH (1/21/14) TURNOVERS 20 AT MURRY STATE (1/21/14) TURNOVERS 21 LIPSCOMB (1/21/19/13) 22 AT Memphis (11/14/13) 23 AT MURRY STATE (0/11/11/14)				
1	FIELD GOAL PERCENTAGE	.698	(37-53)	
3 PT FIELD GOALS MADE 11		.676		TENNESSEE TECH (1/25/14)
3 PT FG ATTEMPTS 26 vs Cal-State Northridge (11-22-13) 27 at East Tennessee State (12/21/13) 28 at East Tennessee State (12/21/13) 29 liberty (12/14/13) 29 vs Cal-State Northridge (11-22-13) 20 vs Cal-State Northridge (11-22-13) 21 vs Montana State (11-23-13) 22 vs Montana State (11-23-13) 23 at Samford (12/07/13) 24 vs Cal-State Northridge (11-22-13) 25 vs Cal-State Northridge (11-22-13) 26 vs Cal-State Northridge (11-22-13) 27 vs Cal-State Northridge (11-22-13) 28 vs Cal-State Northridge (11-22-13) 29 vs Cal-State Northridge (11-22-13) 29 vs Cal-State Northridge (11-22-13) 20 vs Cal-State Northridge (11-22-13) 20 OAKLAND CITY (11/8/13) 21 OALTON STATE (12/30/13) 22 At Youngstown State (11/30/13) 23 At Youngstown State (11/30/13) 24 At Memphis (11/14/13) 25 At Amford (12/07/13) 26 OAKLAND CITY (11/8/13) 27 DALTON STATE (12/30/13) 28 At Samford (12/07/13) 29 OAKLAND CITY (11/8/13) 20 OAKLAND CITY (11/8/13) 21 At Samford (12/07/13) 21 At Samford (12/07/13) 22 At Memphis (11/14/13) 23 LIPSCOMB (12/19/13) 24 At Memphis (11/14/13) 25 At Murray State (01/11/14)	3 PT FIELD GOALS MADE		, ,	, ,
23		10		at East Tennessee State (12/21/13)
3 PT FG PERCENTAGE	3 PT FG ATTEMPTS	26		vs Cal-State Northridge (11-22-13)
S83		23		at East Tennessee State (12/21/13)
FREE THROWS MADE 29	3 PT FG PERCENTAGE	.600	(6-10)	LIBERTY (12/14/13)
PREE THROW ATTEMPTS		.583	(7-12)	TENNESSEE TECH (1/25/14)
FREE THROW ATTEMPTS 42 vs Montana State (11-23-13) 37 at Samford (12/07/13) 38 vs Cal-State Northridge (11-22-13) FREE THROW PERCENTAGE 813 (26-32) TENNESSEE TECH (1/25/14) 784 (29-37) at Samford (12/07/13) 784 (29-37) vs Cal-State Northridge (11-22-13) REBOUNDS 46 OAKLAND CITY (11/8/13) ASSISTS 44 DALTON STATE (12/30/13) ASSISTS 27 DALTON STATE (12/30/13) 20 at Youngstown State (11/30/13) 20 OAKLAND CITY (11/8/13) STEALS 14 at Memphis (11/14/13) 12 at Samford (12/07/13) BLOCKED SHOTS 13 SOUTHERN ILLINOIS (11/19/13) TURNOVERS 22 at SIUE (01/16/14) TURNOVERS 22 at Memphis (11/14/13) FOULS 23 LIPSCOMB (12/19/13) 10 LIPSCOMB (12/19/13) ENDOME (11/14/13) FOULS 24 at Murray State (01/11/14)	FREE THROWS MADE	29	, ,	at Samford (12/07/13)
37		29		vs Cal-State Northridge (11-22-13)
FREE THROW PERCENTAGE 813 (26-32) TENNESSEE TECH (1/25/14) .784 (29-37) at Samford (12/07/13) .784 (29-37) vs Cal-State Northridge (11-22-13) REBOUNDS 46 OAKLAND CITY (11/8/13) ASSISTS 27 DALTON STATE (12/30/13) 20 at Youngstown State (11/30/13) STEALS 14 at Memphis (11/14/13) BLOCKED SHOTS 13 SOUTHERN ILLINOIS (11/19/13) TURNOVERS 22 at SIUE (01/16/14) 12 tipscomb (12/19/13) 5FOULS 23 LIPSCOMB (12/19/13) FOULS 14 Auman State (01/11/14) 15 Combine (11/14/13) 16 Combine (11/14/13) 17 Combine (11/14/13) 18 Colling (11/14/13) 19 Combine (11/14/13) 10 UT MARTIN (1/2/14) 10 UT MARTIN (1/2/14) 11 Combine (11/14/13) 12 Augusta (11/14/13) 13 SOUTHERN ILLINOIS (11/19/13) 14 Augusta (11/14/14) 15 Combine (11/14/14) 16 Combine (11/14/14) 17 Combine (11/14/14) 18 Combine (11/14/13) 19 Combine (11/14/13) 10 Combine (11/14/13) 10 Combine (11/14/13) 10 Combine (11/14/13) 10 Combine (11/14/13) 11 Combine (11/14/13) 12 Augusta (11/14/13) 12 Augusta (11/14/13) 13 SOUTHERN ILLINOIS (11/19/13) 14 Augusta (11/14/13) 15 Combine (11/14/13) 16 Combine (11/14/13) 17 Combine (11/14/13) 18 Combine (11/14/13) 19 Combine (11/14/13) 10 Combine (11/14/13) 10 Combine (11/14/13) 11 Combine (11/14/13) 12 Augusta (11/14/13) 13 Combine (11/14/13) 14 Augusta (11/14/13) 15 Combine (11/14/13) 16 Combine (11/14/13) 17 Combine (11/14/13) 18 Combine (11/14/13) 19 Combine (11/14/13) 10 Combine (11/14/13) 10 Combine (11/14/13) 10 Combine (11/14/13) 11 Combine (11/14/13) 12 Augusta (11/14/13) 13 Combine (11/14/13) 14 Augusta (11/14/13) 15 Combine (11/14/13) 16 Combine (11/14/14) 17 Combine (11/14/14) 18 Combine (11/14/14) 1	FREE THROW ATTEMPTS	42		vs Montana State (11-23-13)
FREE THROW PERCENTAGE		37		at Samford (12/07/13)
1784 (29-37) at Samford (12/07/13)		37		vs Cal-State Northridge (11-22-13)
T84	FREE THROW PERCENTAGE	.813	(26-32)	TENNESSEE TECH (1/25/14)
REBOUNDS 46 OAKLAND CITY (11/8/13) A4 DALTON STATE (12/30/13) ASSISTS 27 DALTON STATE (12/30/13) 20 at Youngstown State (11/30/13) 20 OAKLAND CITY (11/8/13) STEALS 14 at Memphis (11/14/13) 12 at Samford (12/07/13) BLOCKED SHOTS 13 SOUTHERN ILLINOIS (11/19/13) 10 UT MARTIN (1/2/14) TURNOVERS 22 at SIUE (01/16/14) 12 at Memphis (11/14/13) FOULS 23 LIPSCOMB (12/19/13) 19 LIPSCOMB (12/19/13) 22 at Murray State (01/11/14)		.784	(29-37)	at Samford (12/07/13)
ASSISTS 27 DALTON STATE (12/30/13) ASSISTS 27 DALTON STATE (12/30/13) 20 at Youngstown State (11/30/13) 20 OAKLAND CITY (11/8/13) STEALS 14 at Memphis (11/14/13) 12 at Samford (12/07/13) BLOCKED SHOTS 13 SOUTHERN ILLINOIS (11/19/13) 10 UT MARTIN (1/2/14) TURNOVERS 22 at SIUE (01/16/14) 22 LIPSCOMB (12/19/13) 5OULS 23 LIPSCOMB (12/19/13) 5OULS 23 LIPSCOMB (12/19/13) 50 At Murray State (01/11/14)		.784	(29-37)	vs Cal-State Northridge (11-22-13)
ASSISTS 27	REBOUNDS	46		OAKLAND CITY (11/8/13)
20 at Youngstown State (11/30/13) 20 OAKLAND CITY (11/8/13) STEALS 14 at Memphis (11/14/13) 12 at Samford (12/07/13) BLOCKED SHOTS 13 SOUTHERN ILLINOIS (11/19/13) 10 UT MARTIN (1/2/14) TURNOVERS 22 at SIUE (01/16/14) 22 LIPSCOMB (12/19/13) 5OULS 23 LIPSCOMB (12/19/13) LIPSCOMB (12/19/13) 24 at Murray State (01/11/14)		44		DALTON STATE (12/30/13)
20 OAKLAND CITY (11/8/13) STEALS	ASSISTS	27		DALTON STATE (12/30/13)
STEALS 14 at Memphis (11/14/13) 12 at Samford (12/07/13) BLOCKED SHOTS 13 SOUTHERN ILLINOIS (11/19/13) 10 UT MARTIN (1/2/14) TURNOVERS 22 at SIUE (01/16/14) 22 LIPSCOMB (12/19/13) 22 at Memphis (11/14/13) FOULS 23 LIPSCOMB (12/19/13) 22 at Murray State (01/11/14)				at Youngstown State (11/30/13)
12 at Samford (12/07/13) BLOCKED SHOTS 13 SOUTHERN ILLINOIS (11/19/13) 10 UT MARTIN (1/2/14) TURNOVERS 22 at SIUE (01/16/14) 22 LIPSCOMB (12/19/13) 22 at Memphis (11/14/13) FOULS 23 LIPSCOMB (12/19/13) 24 at Murray State (01/11/14)		20		OAKLAND CITY (11/8/13)
BLOCKED SHOTS 13 SOUTHERN ILLINOIS (11/19/13) 10 UT MARTIN (1/2/14) TURNOVERS 22 at SIUE (01/16/14) 22 LIPSCOMB (12/19/13) 22 at Memphis (11/14/13) FOULS 23 LIPSCOMB (12/19/13) 24 at Murray State (01/11/14)	STEALS			at Memphis (11/14/13)
TURNOVERS 22 at SIUE (01/16/14) 22 LIPSCOMB (12/19/13) 22 at Memphis (11/14/13) FOULS 23 LIPSCOMB (12/19/13) 24 at Murray State (01/11/14)		12		at Samford (12/07/13)
TURNOVERS 22 at SIUE (01/16/14) 22 LIPSCOMB (12/19/13) 22 at Memphis (11/14/13) FOULS 23 LIPSCOMB (12/19/13) 22 at Murray State (01/11/14)	BLOCKED SHOTS	13		SOUTHERN ILLINOIS (11/19/13)
22 LIPSCOMB (12/19/13) 22 at Memphis (11/14/13) FOULS 23 LIPSCOMB (12/19/13) 22 at Murray State (01/11/14)				UT MARTIN (1/2/14)
22 at Memphis (11/14/13) FOULS 23 LIPSCOMB (12/19/13) 22 at Murray State (01/11/14)	TURNOVERS			
FOULS 23 LIPSCOMB (12/19/13) 22 at Murray State (01/11/14)				LIPSCOMB (12/19/13)
22 at Murray State (01/11/14)		22		at Memphis (11/14/13)
\mathcal{I}	FOULS			
22 SOUTHERN II LINOIS (11/19/13)				
22 GOOTHERWIELING (TITTATO)		22		SOUTHERN ILLINOIS (11/19/13)

AUSTIN PEAY MEN'S BASKETBALL Austin Peay High/Low Analysis (as of Jan 25, 2014) All games

Opponent - GAME HIGHS

POINTS	95		at Memphis (11/14/13)
	90		at Central Michigan (11-21-13)
	89		at Murray State (01/11/14)
	88		LIPSCOMB (12/19/13)
	86		at Youngstown State (11/30/13)
FIELD GOALS MADE	37		at Memphis (11/14/13)
	30		at Murray State (01/11/14)
	30		at East Tennessee State (12/21/13)
	30		EAST TENNESSEE STATE (12/4/13)
FIELD GOAL ATTEMPTS	69		at Central Michigan (11-21-13)
	69		at Memphis (11/14/13)
FIELD GOAL PERCENTAGE	.549	(28-51)	at Samford (12/07/13)
	.536	(37-69)	at Memphis (11/14/13)
3 PT FIELD GOALS MADE	13		LIPSCOMB (12/19/13)
	13		at Samford (12/07/13)
3 PT FG ATTEMPTS	32		DALTON STATE (12/30/13)
	28		LIPSCOMB (12/19/13)
3 PT FG PERCENTAGE	.591	(13-22)	at Samford (12/07/13)
	.464	(13-28)	LIPSCOMB (12/19/13)
FREE THROWS MADE	25		LIPSCOMB (12/19/13)
	24		at Youngstown State (11/30/13)
	24		at Central Michigan (11-21-13)
FREE THROW ATTEMPTS	33		LIPSCOMB (12/19/13)
	30		at Youngstown State (11/30/13)
FREE THROW PERCENTAGE	.944	(17-18)	JACKSONVILLE STATE (1/23/14)
	.923	(24-26)	at Central Michigan (11-21-13)
REBOUNDS	50		at Memphis (11/14/13)
	48		SOUTHERN ILLINOIS (11/19/13)
ASSISTS	25		at Samford (12/07/13)
	23		at Memphis (11/14/13)
STEALS	15		at Memphis (11/14/13)
	13		at East Tennessee State (12/21/13)
BLOCKED SHOTS	9		at Vanderbilt (12/17/13)
	7		at Samford (12/07/13)
TURNOVERS	21		at Memphis (11/14/13)
	20		at Samford (12/07/13)
FOULS	29		vs Montana State (11-23-13)
	28		vs Cal-State Northridge (11-22-13)

AUSTIN PEAY MEN'S BASKETBALL Austin Peay High/Low Analysis (as of Jan 25, 2014) All games

Austin Peay - GAME LOWS

POINTS	56		at Vanderbilt (12/17/13)
	59		JACKSONVILLE STATE (1/23/14)
	63		at Samford (12/07/13)
	64		at Eastern Illinois (01/18/14)
	67		at Murray State (01/11/14)
	67		at SIUE (01/16/14)
FIELD GOALS MADE	16		at Samford (12/07/13)
	21		vs Cal-State Northridge (11-22-13)
	21		JACKSONVILLE STATE (1/23/14)
FIELD GOAL ATTEMPTS	37		TENNESSEE TECH (1/25/14)
	47		at Eastern Illinois (01/18/14)
FIELD GOAL PERCENTAGE	.281	(16-57)	at Samford (12/07/13)
	.343	(23-67)	at Vanderbilt (12/17/13)
3 PT FIELD GOALS MADE	2		at Samford (12/07/13)
	3		vs Montana State (11-23-13)
	3		at Vanderbilt (12/17/13)
	3		at Eastern Illinois (01/18/14)
	3		JACKSONVILLE STATE (1/23/14)
3 PT FG ATTEMPTS	10		at Youngstown State (11/30/13)
	10		LIBERTY (12/14/13)
3 PT FG PERCENTAGE	.100	(2-20)	at Samford (12/07/13)
	.214	(3-14)	at Eastern Illinois (01/18/14)
FREE THROWS MADE	7		at Memphis (11/14/13)
	7		at Vanderbilt (12/17/13)
	7		at Murray State (01/11/14)
FREE THROW ATTEMPTS	10		at Vanderbilt (12/17/13)
	11		at Central Michigan (11-21-13)
FREE THROW PERCENTAGE	.368	(7-19)	at Memphis (11/14/13)
	.500	(7-14)	at Murray State (01/11/14)
	.500	(8-16)	DALTON STATE (12/30/13)
	.500	(13-26)	UT MARTIN (1/2/14)
REBOUNDS	27		at Memphis (11/14/13)
	27		at Eastern Illinois (01/18/14)
ASSISTS	8		at Vanderbilt (12/17/13)
	11		JACKSONVILLE STATE (1/23/14)
STEALS	2		at Murray State (01/11/14)
	4		JACKSONVILLE STATE (1/23/14)
BLOCKED SHOTS	1		at East Tennessee State (12/21/13)
	1		at Eastern Illinois (01/18/14)
TURNOVERS	9		UT MARTIN (1/2/14)
	9		SOUTHEAST MISSOURI (1/4/14)
FOULS	9		at SIUE (01/16/14)
	11		LIBERTY (12/14/13)
	11		at Eastern Illinois (01/18/14)

AUSTIN PEAY MEN'S BASKETBALL Austin Peay High/Low Analysis (as of Jan 25, 2014) All games

Opponent - GAME LOWS

POINTS	57		DALTON STATE (12/30/13)
	58		at Vanderbilt (12/17/13)
	67		at Eastern Illinois (01/18/14)
	68		UT MARTIN (1/2/14)
	69		OAKLAND CITY (11/8/13)
	69		TENNESSEE TECH (1/25/14)
FIELD GOALS MADE	19		at Vanderbilt (12/17/13)
	19		DALTON STATE (12/30/13)
FIELD GOAL ATTEMPTS	49		at Eastern Illinois (01/18/14)
	51		at Samford (12/07/13)
	51		at Vanderbilt (12/17/13)
FIELD GOAL PERCENTAGE	.297	(19-64)	DALTON STATE (12/30/13)
	.373	(19-51)	at Vanderbilt (12/17/13)
3 PT FIELD GOALS MADE	2	(., .,	SOUTHERN ILLINOIS (11/19/13)
0 1 1 1 1 2 2 2 0 0 1 2 0 1 1 1 2 2 1 1 1 1	4		at Memphis (11/14/13)
	4		at Vanderbilt (12/17/13)
3 PT FG ATTEMPTS	10		SOUTHERN ILLINOIS (11/19/13)
	11		vs Cal-State Northridge (11-22-13)
3 PT FG PERCENTAGE	.200	(2-10)	SOUTHERN ILLINOIS (11/19/13)
01110121021111102	.200	(4-20)	at Vanderbilt (12/17/13)
FREE THROWS MADE	8	(120)	at Eastern Illinois (01/18/14)
THEE TIMESTON, IEE	9		OAKLAND CITY (11/8/13)
	9		SOUTHEAST MISSOURI (1/4/14)
	9		at SIUE (01/16/14)
FREE THROW ATTEMPTS	11		at Eastern Illinois (01/18/14)
THEE THROW ATTEMN TO	13		LIBERTY (12/14/13)
FREE THROW PERCENTAGE	.520	(13-25)	EAST TENNESSEE STATE (12/4/13)
THEE THROW I ENGENTINGE	.529	(9-17)	OAKLAND CITY (11/8/13)
REBOUNDS	22	(7 17)	at SIUE (01/16/14)
KEBOONBO	25		at Eastern Illinois (01/18/14)
ASSISTS	9		vs Montana State (11-23-13)
7,001010	9		at Vanderbilt (12/17/13)
STEALS	4		vs Montana State (11-23-13)
o i e i e i e i e i e i e i e i e i e i	4		SOUTHEAST MISSOURI (1/4/14)
	4		at Murray State (01/11/14)
	4		at Eastern Illinois (01/18/14)
BLOCKED SHOTS	0		LIPSCOMB (12/19/13)
BEGGRED SHOTS	0		at SIUE (01/16/14)
TURNOVERS	8		at Central Michigan (11-21-13)
TORNOVERS	10		DALTON STATE (12/30/13)
	10		at Murray State (01/11/14)
	10		at SIUE (01/16/14)
FOULS	12		at East Tennessee State (12/21/13)
. 5525	14		at Central Michigan (11-21-13)
	14		at Vanderbilt (12/17/13)
	14		DALTON STATE (12/30/13)
	14		DALION STATE (12100113)

AUSTIN PEAY MEN'S BASKETBALL Austin Peay Player High/Low Analysis (as of Jan 25, 2014) All games

Austin Peay - INDIVIDUAL GAME HIGHS

Points	24		BETRAN, Travis vs Dalton State (12/30/13)
	24		BETRAN, Travis at Youngstown State (11/30/13)
	23		HORTON, Chris at East Tennessee State (12/21/13)
	23		BETRAN, Travis vs Liberty (12/14/13)
	23		HORTON, Chris vs Montana State (11-23-13)
Field Goals Made	10		HORTON, Chris at East Tennessee State (12/21/13)
	10		HORTON, Chris vs Montana State (11-23-13)
Field Goal Att.	18		BETRAN, Travis vs Cal-State Northridge (11-22-13)
	17		BETRAN, Travis at Youngstown State (11/30/13)
FG Pct (min 5 made)	1.000	(5-5)	HORTON, Chris vs Tennessee Tech (1/25/14)
	.833	(5-6)	HORTON, Chris vs Jacksonville State (1/23/14)
	.833	(5-6)	TRIGGS, Will vs Dalton State (12/30/13)
	.833	(5-6)	HORTON, Chris vs Lipscomb (12/19/13)
3-Point FG Made	7		ARENTSEN, Cory at East Tennessee State (12/21/13)
	6		BETRAN, Travis vs Dalton State (12/30/13)
3-Point FG Att.	15		BETRAN, Travis vs Cal-State Northridge (11-22-13)
	10		ARENTSEN, Cory at East Tennessee State (12/21/13)
	10		BETRAN, Travis vs East Tennessee State (12/4/13)
3-Pt FG Pct (min 2 made)	1.000	(3-3)	WILLIAMS, Zavion vs Dalton State (12/30/13)
	1.000	(2-2)	SMITH, Damarius at Vanderbilt (12/17/13)
	1.000	(2-2)	DYSON, Ed vs Liberty (12/14/13)
	1.000	(2-2)	WILLIAMS, Zavion vs Montana State (11-23-13)
Free Throws Made	11		WILLIAMS, Zavion vs Montana State (11-23-13)
	8		BETRAN, Travis vs Tennessee Tech (1/25/14)
	8		TRIGGS, Will vs Liberty (12/14/13)
Free Throw Att.	14		WILLIAMS, Zavion vs Montana State (11-23-13)
	12		SMITH, Damarius vs Montana State (11-23-13)
FT Pct (min 3 made)	1.000	(8-8)	BETRAN, Travis vs Tennessee Tech (1/25/14)
	1.000	(7-7)	BETRAN, Travis at Youngstown State (11/30/13)
	1.000	(6-6)	WILLIAMS, Zavion vs Lipscomb (12/19/13)
	1.000	(4-4)	WILLIAMS, Zavion at Samford (12/07/13)
	1.000	(4-4)	BETRAN, Travis vs East Tennessee State (12/4/13)
	1.000	(4-4)	HERRING, Preston vs Cal-State Northridge (11-22-13)
	1.000	(4-4)	BETRAN, Travis vs Cal-State Northridge (11-22-13)
	1.000	(3-3)	SMITH, Damarius at Eastern Illinois (01/18/14)
	1.000	(3-3)	BETRAN, Travis vs Lipscomb (12/19/13)
	1.000	(3-3)	HORTON, Chris vs East Tennessee State (12/4/13)
Rebounds	17		HORTON, Chris vs Oakland City (11/8/13)
	13		TRIGGS, Will vs Tennessee Tech (1/25/14)
Assists	12		SMITH, Damarius vs Dalton State (12/30/13)
	12		SMITH, Damarius vs Liberty (12/14/13)
Steals	5		WILLIAMS, Zavion at Samford (12/07/13)
	4		GARMON, Fred at Memphis (11/14/13)
Blocked Shots	8		HORTON, Chris vs UT Martin (1/2/14)
	7		HORTON, Chris vs Southern Illinois (11/19/13)
Turnovers	7		WILLIAMS, Zavion vs Jacksonville State (1/23/14)
	7		WILLIAMS, Zavion vs Dalton State (12/30/13)
	7		BETRAN, Travis vs East Tennessee State (12/4/13)
Fouls	5		DYSON, Ed vs Jacksonville State (1/23/14)
	5		HORTON, Chris vs UT Martin (1/2/14)
	5		SMITH, Damarius at Vanderbilt (12/17/13)
	5		SMITH, Damarius vs Cal-State Northridge (11-22-13)

AUSTIN PEAY MEN'S BASKETBALL Austin Peay Opponent High/Low Analysis (as of Jan 25, 2014) All games

OPPONENT INDIVIDUAL GAME HIGHS

Points	32		PERRY, Kendrick at Youngstown State (11/30/13)
	30		BRADLEY, Jarekious vs Southeast Missouri (1/4/14)
	29		Jackson, Desmar vs Southern Illinois (11/19/13)
	27		SMITH, Martin vs Lipscomb (12/19/13)
	27		BURRUS, Antwan vs Liberty (12/14/13)
Field Goals Made	12		Jackson, Desmar vs Southern Illinois (11/19/13)
	11		BRADLEY, Jarekious vs Southeast Missouri (1/4/14)
	11		BURRUS, Antwan vs Liberty (12/14/13)
Field Goal Att.	21		Jackson, Desmar vs Southern Illinois (11/19/13)
	19		BRADLEY, Jarekious vs Southeast Missouri (1/4/14)
FG Pct (min 5 made)	.727	(8-11)	MERRIWEATHER, A.J. vs East Tennessee State (12/4/13)
	.714	(5-7)	MERRIWEATHER, A.J. at East Tennessee State (12/21/13)
	.714	(5-7)	SMITH, Malcolm vs Lipscomb (12/19/13)
	.714	(5-7)	HAIN, Bobby at Youngstown State (11/30/13)
	.714	(5-7)	DIXON JR., Michael at Memphis (11/14/13)
3-Point FG Made	6		BRADLEY, Jarekious vs Southeast Missouri (1/4/14)
	6		HAMPTON, J.C. vs Lipscomb (12/19/13)
3-Point FG Att.	14		HAMPTON, J.C. vs Lipscomb (12/19/13)
	10		SAMARRIPPAS, Jeremia vs Tennessee Tech (1/25/14)
	10		BRADLEY, Jarekious vs Southeast Missouri (1/4/14)
3-Pt FG Pct (min 2 made)	1.000	(2-2)	SANKEY, Khion vs Lipscomb (12/19/13)
,	1.000	(2-2)	WILLIAMS, Josh vs Lipscomb (12/19/13)
	1.000	(2-2)	Drew, Landon vs Cal-State Northridge (11-22-13)
Free Throws Made	13	, ,	PERRY, Kendrick at Youngstown State (11/30/13)
	12		Hicks, Stephan vs Cal-State Northridge (11-22-13)
Free Throw Att.	16		PERRY, Kendrick at Youngstown State (11/30/13)
	14		SMITH, Martin vs Lipscomb (12/19/13)
FT Pct (min 3 made)	1.000	(12-12)	Hicks, Stephan vs Cal-State Northridge (11-22-13)
	1.000	(7-7)	WEBER, Ryan at Youngstown State (11/30/13)
	1.000	(7-7)	FOWLER, Chris at Central Michigan (11-21-13)
	1.000	(6-6)	RACKLEY, Darion vs Jacksonville State (1/23/14)
	1.000	(6-6)	RILEY, Jalen at East Tennessee State (12/21/13)
	1.000	(6-6)	HIBBITTS, Blake at Central Michigan (11-21-13)
	1.000	(6-6)	JACKSON, Joe at Memphis (11/14/13)
	1.000	(5-5)	TAYLOR, Myles vs UT Martin (1/2/14)
	1.000	(5-5)	REMBERT, Rashawn at East Tennessee State (12/21/13)
	1.000	(4-4)	McCAY, Javon vs Tennessee Tech (1/25/14)
	1.000	(4-4)	WILLIAMS, Brian vs Jacksonville State (1/23/14)
	1.000	(4-4)	MOORE, Avery vs Jacksonville State (1/23/14)
	1.000	(4-4)	STONE, Tyler vs Southeast Missouri (1/4/14)
	1.000	(4-4)	WILLIAMS, Josh vs Lipscomb (12/19/13)
	1.000	(4-4)	BURRUS, Antwan vs Liberty (12/14/13)
	1.000	(4-4)	Beane, Anthony vs Southern Illinois (11/19/13)
	1.000	(4-4)	DIXON JR., Michael at Memphis (11/14/13)
	1.000	(3-3)	OLIVIER, Chris at Eastern Illinois (01/18/14)
	1.000	(3-3)	SANDERS, John Caleb vs Liberty (12/14/13)
Rebounds	14	· ,	TAYLOR, Myles vs UT Martin (1/2/14)
	12		EGWUONWU, Paul vs Montana State (11-23-13)
	12		SIMMONS, Rayshawn at Central Michigan (11-21-13)
Assists	9		KEENE, Marcus at Youngstown State (11/30/13)
	8		PAYNE, Cameron at Murray State (01/11/14)
	8		KELLY, Raijon at Samford (12/07/13)
Steals	6		PERRY, Kendrick at Youngstown State (11/30/13)

	-	MaCLAIN Datay at Fast Tannassas Ctats (12/21/12)
	5	McCLAIN, Petey at East Tennessee State (12/21/13)
DI 1 101 1	5	Greene, Josh vs Cal-State Northridge (11-22-13)
Blocked Shots	3	SIAKAM, James at Vanderbilt (12/17/13)
	2	CARTER, Ladon vs Tennessee Tech (1/25/14)
	2	OLIVIER, Chris at Eastern Illinois (01/18/14)
	2	FAIRELL, Jonathan at Murray State (01/11/14)
	2	WILLIAMS, Jarvis at Murray State (01/11/14)
	2	CLEVELAND, Antonius vs Southeast Missouri (1/4/14)
	2	MARTINEZ, Javier vs UT Martin (1/2/14)
	2	PODERIS, Lukas at East Tennessee State (12/21/13)
	2	JONES, Damian at Vanderbilt (12/17/13)
	2	MOATS, Shelby at Vanderbilt (12/17/13)
	2	WILLIAMS, Tim at Samford (12/07/13)
	2	HARRIS, Hunter vs East Tennessee State (12/4/13)
	2	Hale-Emerson, Tre vs Cal-State Northridge (11-22-13)
	2	GOODWIN, Shaq at Memphis (11/14/13)
	2	MORTON, Brandon vs Oakland City (11/8/13)
Turnovers	6	MCCLELLAN, Eric at Vanderbilt (12/17/13)
	6	Jackson, Desmar vs Southern Illinois (11/19/13)
Fouls	5	HUNTER, Jamal vs Jacksonville State (1/23/14)
	5	OLIVIER, Chris at Eastern Illinois (01/18/14)
	5	WILLIAMS, Jarvis at Murray State (01/11/14)
	5	CLEVELAND, Antonius vs Southeast Missouri (1/4/14)
	5	BRADLEY, Jarekious vs Southeast Missouri (1/4/14)
	5	SMITH, Terence vs UT Martin (1/2/14)
	5	HARRIS, Hunter at East Tennessee State (12/21/13)
	5	SMITH, Malcolm vs Lipscomb (12/19/13)
	5	SMITH, Andrew vs Liberty (12/14/13)
	5	BRADLEY, Michael at Samford (12/07/13)
	5	PODERIS, Lukas vs East Tennessee State (12/4/13)
	5	HARRIS, Hunter vs East Tennessee State (12/4/13)
	5	NORMAN, Eric vs Montana State (11-23-13)
	5	Williams, Trevone vs Cal-State Northridge (11-22-13)
	5	Maxwell, Stephen vs Cal-State Northridge (11-22-13)
	5	Jackson, Desmar vs Southern Illinois (11/19/13)
	5	DULIN, Byron vs Oakland City (11/8/13)
	•	Dollin, Dirini do dalidad dig (1 norto)