

TABLE OF CONTENTS

2010 QUICK FACTS GENERAL

Location	Cincinnati, OH 45221
Founded	1819
Enrollment	39,667
Affiliation	NCAA Division I
Conference	BIG EAST
Nickname	Bearcats
Colors	Red & Black
Home Field (Dimensions: LF-CF-RF)	Marge Schott Stadium (325-365-400)
President	
Alma Mater, Yr.	Ball State, '66
Athletic Director	Mike Thomas
Alma Mater, Yr.	Colorado State, '83
Faculty Representative	Dr. Fritz Russ

SPORTS COMMUNICATIONS

Assistant AD/Media Relations	Micahel Harris
Associate SID	Ryan Koslen
Associate SID	Lara Thornton
Assistant SID	Jeremy Martin
Assistant SID/Baseball Contact	John Berry
Office	513-556-0618
Cell	614-557-7933
Email	john.berry@uc.edu
Web Site	
Sports Communications Fax	(513) 556-0619
Mailing Address	Richard E. Lindner Center
	Suite 860, 2751 O'Varsity Way, Cincinnati, OH 45221-0021

KEY PHONE NUMBERS

Athletics Department	(513) 556-4603
Baseball Office	(513) 556-1577

MEDIA INFORMATION

Baseball information can be found on the official University of Cincinnati Athletics website www.GoBEARCATS.com. Credentialed media members also can be placed on an e-mail listserv by contacting UC baseball contact John Berry.



CincinnatiB aseball	2-3
University of Cincinnati	4-5
All-American City	6-7
Marge Schott Stadium	
Richard E. Lindner Varsity Village	10-11
Academic Services	12-13
Strength & Conditioning	14
Sports Medicine	15
UC's CATAPULT	16
BIG EAST Conference	
Dr. Gregory Williams, President	18
Mike Thomas, Director of Athletics	
Brian Cleary - Head Coach	
Greg Mamula - Assistant Coach	
Scott Humes - Volunteer Assistant	22
J.D. Heilmann - Assistant Coach	
Support Staff	
2010 Season Preview	
2010 Rosters	
2010 Player Profiles	
2010 Opponents	
UC Series vs. All Opponents	
2009 Season Review	
2009 Season Statistics	38
2009 Game Results	39
UC Baseball History	
UC Baseball Honors	
Individual Career Records	
Individual Season Records	
Team Re cords	45
Glenn Sample	46

EDITORIAL

Cincinnati Sports Communications Department

EDITOR

John Berry

OTHER CONTRIBUTERS

Mike Harris, Jeremy Martin, Jason Barron, Lindsay Brash, Megan Roehm

DESIGN

Lara Thornton

PRINTING

Post Printing Minster, Ohio

PHOTOGRAPHY

Brett Hansbauer

CONTRIBUTING PHOTOGRAPHY AND IMAGES

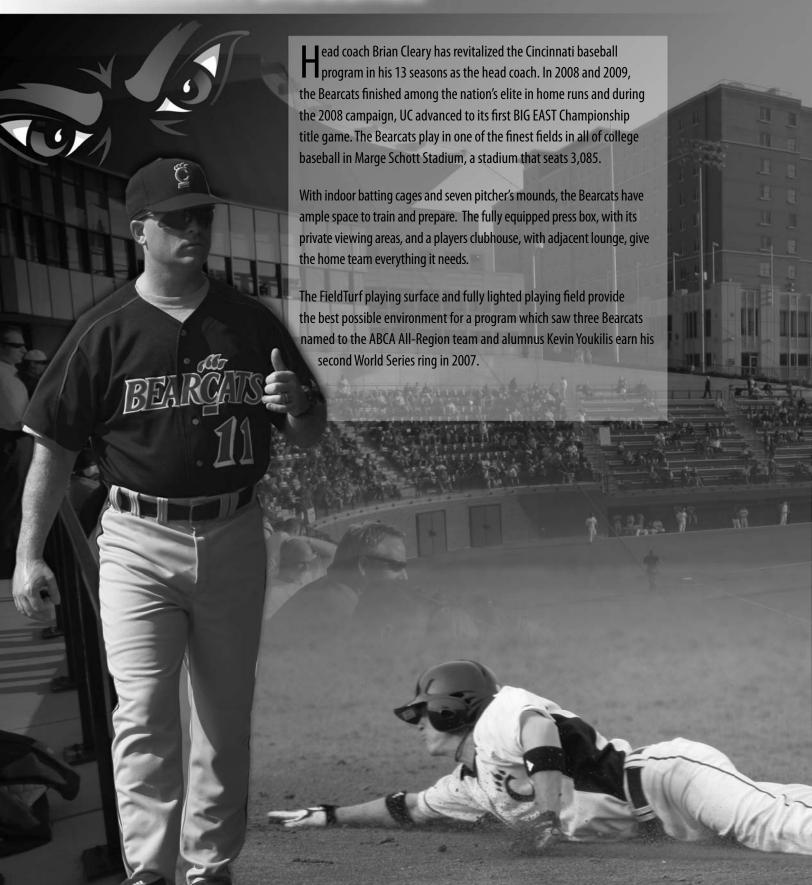
Ashley Kempher, Lisa Ventre, UC Photographic Services, Mayhew and Pepper Photography, Cincinnati Reds, Cincinnati Bengals, Cincinnati Zoo and Botanical Garden, Cincinnati USA Regional Chamber, and Kings Island. The 2010 Cincinnati Baseball Media Guide was published by the Cincinnati Sports Communications office with the intent to serve all media and followers of Bearcats baseball. Additional copies may be purchased for \$8. Mail orders should include \$3 for postage and handling.

Cincinnati's Sports Communications staff would like to extend its thanks to all BIG EAST and opponent sports information offices, and all members of past sports information staffs that have assisted in compiling information that is intergral to the production of this guide.

Any corrections or additions are welcome and should be directed to John Berry at john.berry@uc.edu.



CINCINNATI BASEBALL







GoBEAR<u>É</u>ATS.com

UNIVERSITY OF CINCINNATI

The University of Cincinnati traces its origins to 1819, the year in which Cincinnati College and the Medical College of Ohio were chartered. In 1870, the City of Cincinnati established the University of Cincinnati, which later absorbed the earlier institutions. In 1906, the University of Cincinnati created the first cooperative education program in the United States through its College of Engineering. For many years, the University was the second-oldest and second-largest municipal university in the country. In 1968, UC became a "municipally sponsored, state affiliated" institution, entering a transitional period culminating on July 1, 1977 when UC became one of Ohio's state universities. The University of Cincinnati is classified as a Research Extensive University by the Carnegie Commission, and is ranked as one of America's Top 25 public research universities.

ACADEMIC EXCELLENCE

At the University of Cincinnati, excellence is a hallmark of the academic programs. U.S. News and World Report ranks 12 UC programs among the Top 10 in the country, while another 26 programs are listed among the Top 50 in the nation.

Money Magazine's Elite Values in Higher Education, Kaplan's Unofficial, Unbiased Insider's Guide to the 320 Most Interesting Colleges, Octameron's College Match: A Blueprint for Choosing the Best School for You and Yahoo's Internet Life have all ranked the University of Cincinnati's programs among the best in the nation.

Undergraduate students in any college may apply to the University Honors Scholars Program. If selected as an Honors student, the rewards for being an outstanding student include smaller classes, honors housing, special advising, and scholarships worth up to \$60,000 over four years.

UC's cornerstone scholarship program is Cincinnatus, which awards more than 1,400 scholarships totaling over \$11 million.

CINCINNATI FIRSTS

UC has been the source of many contributions to society, including:

- the first electric organ
- the first oral polio vaccine
- the first observations of the National Weather Service
- the first safe anti-knock gasoline
- · the first antihistamine
- · the first use of lasers to remove brain tumors
- the first bachelor's degree program in nursing and first emergency medicine residency program
- the first degree program offered via satellite

CINCINNATI SPORTS FIRSTS

- Cincinnati hosted one of the first night football games in the United States in 1923.
- George Smith, captain of the 1934 football team, wore a device to protect a facial injury, a fore-runner of the facemask.
- In 1961, Hank Hartong became college football's first soccer-style kicker.
- UC was the first school to make five consecutive appearances in the men's basketball Final Four, 1959-63.

FAMOUS BEARCATS



TED CORBITT Olympic Marathoner



MILLER HUGGINS Yankees Manager,



SANDY KOUFAX Los Angeles Dodgers, Track and Field



DAVID PAYNE Baseball Hall of Fame Baseball Hall of Fame Olympic Silver Medalist



OSCAR ROBERTSON BECKY RUEHL Basketball Hall of Fame Olympic Diver





JACK TWYMAN Basketball Hall of Fame



MARY WINEBERG Track and Field Olympic Gold Medalist



A LOOK AT THE UNIVERSITY

- In fiscal year 2006, UC earned more than \$332 million in grants and contracts. Research funding has quadrupled in the past 20 years, and the University's National Science Foundation ranking has climbed from a placement of 76th to 45th in the nation.
- UC's annual endowment is \$1.185 billion, ranking 54th in the U.S. and 17th among public institutions.
- UC offers 98 doctoral degree programs, 170 master's degree programs, 167 bachelor's degree programs, and 139 associate degree programs.
- The Carnegie Commission has designated UC as a Research Extensive University.
- The University of Cincinnati has an economic impact of over \$2 billion annually on the state's economy.
- · The University of Cincinnati is the home of cooperative education. The first co-op program in America was offered at UC in 1906, and UC's co-op program is now the second largest in the country.
- The University of Cincinnati is the Greater Cincinnati area's second-largest employer with 9,000 employees and ranks seventh in the state of Ohio.
- UC's library system contains over three million books and subscriptions to 39,787 periodicals ranking it among the top research libraries in the country.

UNIVERSITY OF CINCINNATI NATIONAL RANKINGS

National Science Foundation Research and Development Rank: 45th

Association of University Technology Managers

Income on Patents and Licenses: 28th in U.S., 1st in Ohio

U.S. News and World Report

College of Law: 52nd Cooperative Education: 4th College of Pharmacy: 32nd College of Medicine: 40th College of Nursing: 48th Opera/Voice: 3rd Musical Conducting: 5th Music: 6th Music Composition: 9th Orchestra/Symphony: 9th Drama: 37th Creative Writing: 46th Paleontology: 7th

Environmental Engineering: 20th Aerospace Engineering: 31st Industrial Engineering: 37th Civil Engineering: 48th

Criminal Justice: 3rd Pediatrics: 4th Otolaryngology: 18th AIDS Center: 26th Neurology: 28th Geriatrics: 29th Pulmonary Disease: 32nd Cancer Center: 33rd Rheumatology: 35th

Endocrinology: 39th Speech and Language Pathology: 39th

Cardiology: 43rd Audiology: 44th

Design Intelligence

For nine straight years, professionals across the nation have ranked UC's interior design program as the nation's best. UC's undergraduate architecture program is ranked No. 2 in the United States



Mission Statement

The University of Cincinnati is a public comprehensive system of learning and research. The excellent faculty have distinguished themselves world wide for their creative pedagogy and research especially in problem solving and the application of their discoveries. The University system is designed to serve a diverse student body with a broad range of interests and goals. It is a place of opportunity. In support of this mission, the University of Cincinnati strives to provide the highest quality learning environment, world renowned scholarship, innovation and community service, and to serve as a place where freedom of intellectual interchange flourishes.



DAVID CANARY Actor



CHARLES DAWES U.S. Vice President, **Nobel Peace Prize**



HEATHER FRENCH Miss America, 2000



KIRSTEN HAGLUND ALBERT SABIN Miss America, 2008



Developer of Polio Vaccine



JOSEPH STRAUSS Designer of Golden Gate Bridge



WILLIAM HOWARD TAFT President, Supreme **Court Justice**

ALL-AMERICAN CITY



GoBEARCATS.com





Duke Energy Cent

HELCOME UNIVERSITY OF CINCINNATI

CINCINNATI

CINCINNATI at a Glance

Cincinnati is ranked in the Top 10 by *Fortune Magazines* as a great place to live and work due to its variety of cultural, recreational, entertainment and sports activities, its excellent and affordable housing and its low crime rate.

Esquire Magazine ranked Cincinnati No. 7 on its list of "Cities that Rock."

Cincinnati's Fine Arts Fund, the oldest in the nation, ranks among the top three in the U.S. for total dollars raised by a united arts campaign.

Over 100 museums and galleries are located in the Greater Cincinnati area.

Cincinnati's over 20,000 acres of city and county parks give it one of the largest park systems (per capita) of major U.S. cities.

Cincinnati's list of festivals and events include Oktoberfest-Zinzinnati (the world's second-largest next to the original in Munich), the internationally famous Tall Stacks reunion of historic riverboats, the Cincinnati Flower Show, Riverfest, Kidsfest, A Taste of Cincinnati, and the Black Family Reunion.

The Cincinnati Public Library along with the Hamilton County Library combine for the third largest total circulation in the U.S.



FORTUNE

MARGE SCHOTT STADIUM

The University of Cincinnati opened its state-of-the-art, on-campus baseball stadium in May 2004. It was named Marge Schott Stadium in the spring of 2006 after the Marge and Charles J. Schott Foundation made a \$2 million gift to the Richard E. Lindner Varsity Village. Marge Schott was a well-known Cincinnati philanthropist who held controlling interest in the Cincinnati Reds from 1985 to 1999. She passed away in March, 2004, leaving the majority of her estate to the foundation.

The Stadium opened in time for the Bearcats' 2004-season closing series against UAB. The opening game was played on Thursday night, May 20 before a crowd of 2,200.

Recently voted the favorite road stadium in the BIG EAST Conference to visit, Marge Schott Stadium is located directly east of the spot where Johnny Bench Field, the Bearcats' previous home, sat for a number of years. Amenities of the stadium include:

- Seating capacity of 3,085
- · Indoor batting cages and pitchers' mounds
- A fully-equipped press box with private viewing areas
- A professional-style players' clubhouse and lounge
- Dressing rooms for coaches
- Full laundry and equipment facilities
- · State-of-the-art training room
- FieldTurf playing surface
- A fully-lighted playing field
- Dimensions of 325 down the lines, 365 to the power alleys and 400 to centerfield











RICHARD E. LINDNER VARSITY VILLAGE

The future arrived for the University of Cincinnati athletics program in May, 2006 with the completion of the Richard E. Lindner Varsity Village.

The extensive renovation and upgrade of all of UC's athletics facilities, and the construction of some new venues, positions the Bearcats' sports programs to compete among the nation's best.

The term "village" aptly applies because the close proximal location and interconnection of the facilities provides ease of use and access to services for all of the sports teams and their student-athletes, similar to that of a small town.

There was nothing small about the vision for Varsity Village, a \$105 million project, over half of which was privately financed.

The centerpiece of the project was the construction of the Richard E. Lindner Center. Its purpose is to serve as the home for all of the sports programs as well as the centralized support services.

Located between Nippert Stadium and Fifth Third Arena, the Lindner Center is a futuristic eight-story structure which houses offices, locker rooms, and reception and meeting space for each of the sport programs. The administrative services and support areas are also housed in the building.

The emphasis of the Lindner Center programming is on the studentathlete. One entire floor of the building is devoted to the Nancy Hamant Academics Center, which contains study facilities for UC's 560 student-athletes, including over 80 computer stations.

A new athletics training center, equipped with state-of-the-art diagnostic and treatment equipment, including three hydrotherapy pools, is included in the Lindner Center. The University Health Services for students has been relocated to the Lindner Center and provides expanded medical coverage conveniently located for UC student-athletes. An MRI diagnostic center is also part of the building, making UC the first school in the country to have one in its athletics facilities.

Space for strength and conditioning training in the adjacent Fifth Third Arena has been doubled to 18,000 square feet and has been furnished with the latest in weight training equipment. A new 12,000-square foot practice gymnasium will ease the scheduling of workouts and practices.

While the Lindner Center provides for the present and future of UC athletics, it also recognizes and celebrates UC's proud past. The ground level of the five-story atrium features the George and Helen Smith Museum detailing the history of both the athletics program and the University. Sports histories are portrayed in graphic murals and on video screens. A five-story trophy case, making it one of the world's largest, houses the Bearcat's championship memorabilia.

The unique building was designed by signature architect Bernard Tschumi. UC graduate Eva Maddox (DAAP 1966) orchestrated the design of the museum.

Varsity Village created three new sports venues and made significant upgrades and enhancements to two others.

The new baseball stadium, named for late Cincinnati Reds owner and area philanthropist Marge Schott, opened late in the 2004 season. UC's tennis program benefits from a new on-campus tennis center. The swimming and diving teams have a new training and competition home, the Keating Aquatics Center, in the nearby new student recreation center.

UC's track and soccer complex was totally renovated and permanent seating for 1,400 was added, along with a press box, and reopened as the Ben and Dee Gettler Stadium.

Nippert Stadium, which has been the home to UC football and the activities of just about every other outdoor sport since 1902, has undergone significant improvements in seating and other accoutrements for the spectators, such as expanded concourses and concessions areas, and a new video board. Teams benefit from field-level game day locker rooms and a grass-like FieldTurf artificial playing surface.

Even UC's Marching Band benefited with the creation of the Rockwern Band Center.

Landscaping has created a major walkway, O'Varsity Way, that leads visitors through the heart of Varsity Village. The Raymond D. Sheakley Lawn and Victory Plaza provide gathering and activities space for UC fans attending events.







GoBEAR<u>Č</u>ATS.сом

ACADEMIC SERVICES

The Cincinnati baseball team works as hard off the field in the classroom as they do on the field preparing for each game. To accomplish that, the student-athletes have to have all the tools and the University of Cincinnati provides that with state-of-the art study lounges, computer labs, and a personal academic advisor.

The baseball program's academic advisor Kelly Hinton and the Academic Services Office works with coaches, faculty, and administrators to help make the student-athlete's academic and athletic experience as enriching and rewarding as possible. In a one-on-one setting, Hinton helps the student-athletes stay abreast of the eligibility requirements of their particular colleges, assists with the coordination of class schedules, and monitors their progress in their respective programs and toward graduation.

Hinton meets weekly with all first-year baseball players to better monitor their academic progress and assist with adjustment to college. Tutoring and educational assistance are also readily accessible.



SERVICES PROVIDED FOR STUDENT-ATHLETES

Academic Advising: The UC Academic Services staff provides information regarding policies, procedures, course selection, selection of major and minor areas of study as well as NCAA and university quidelines for adequate academic progress.

Priority Registration: Student-athletes meet with an advisor in their college in order to obtain a check sheet and a graduation plan. The student-athlete then meets with an athletic academic advisor during priority registration in order to register for the quarter. Priority registration allows student-athletes to register for classes around practice and competition schedules.

Counseling: Individual work is done with student-athletes with specific concerns such as decision-making, adjustment to college, communications, relationships, test-anxiety and necessary study skills. Appropriate referrals are made to other campus resources.

Monitoring Academic Progress: Progress reports are used to gather classroom performance information from professors. This information is shared with the student-athlete and his/her coach so everyone can keep abreast of the current academic progress.

Tutorials: Services are provided for one-on-one and small group tutoring. Student-athletes may submit requests for a tutor assignment in most courses.

Career Development and Placement: The interests and strengths of each student-athlete are continually measured to prepare the student-athlete for a career beyond college. In addition to aiding career exploration and placement, this program provides assistance in securing summer employment opportunities and internships opportunities and post-graduate scholarships.








NANCY HAMANT ACADEMIC CENTER

The opening of the Richard E. Lindner Athletic Center pays huge dividends for student-athletes in terms of academics as the building houses the spacious Nancy Hamant Academic Center on the entire fifth floor.

The center, named in honor of the longtime faculty athletics representative, The Hamant Academics Center gives student-athletes a variety of ways to fulfill their study needs. The large study room is furnished to accommodate a variety of study habits and features 71 computer stations, a 50-person study room, five group meeting rooms and over 14 individual tutor rooms.





STRENGTH & CONDITIONING

S trength and conditioning is one of the most important ingredients of any successful intercollegiate athletic program. To help the Bearcats' student-athletes maximize their athletic potential, UC combines a modern, comprehensive facility with the latest techniques in strength training.

No area of the baseball program is given greater attention and emphasis than strength and conditioning.

With the opening of the Richard E. Lindner Athletics Center, the Bearcats utilize an 18,000-square foot strength training facility. The new center includes over \$1 million in Hammer Strength equipment and a five-lane running track.

The mirror-covered room is trimmed in red and black and features a tuflex floor made especially for weight training facilities. The modernized weight facility is highlighted by a quadraphonic sound system.

Dave Andrews is the director of UC's olympic strength training and conditioning program. Andrews has a proven record of success developing student-athletes and helping them achieve their full potential and he works directly with the UC baseball team.

Strength and conditioning is on-going. Programs are tailored to enable athletes to maintain strength during the peak physical demands of a playing season and increase strength through more extensive training during the off-season.





Ć

SPORTS MEDICINE

The University of Cincinnati's sports medicine program is responsible not only for helping student-athletes make speedy recoveries from injuries, but in preventing injuries from occurring.

UC's sports medicine program is a comprehensive approach to the injury care and the wellness of the University's over 500 student-athletes, utilizing state-of-the-art diagnostic and treatment equipment with the latest methods in the care and prevention of injuries. Its objectives are simple: to prevent injuries, to rehabilitate injuries, to adjust to the stress following injuries and to educate student-athletes about various wellness issues. The goal is to get UC's athletes back in the classroom and on the playing field functioning at 100 percent capacity. The goal is attained in several ways. New student-athletes are carefully examined before they participate to detect potential problems. Student-athletes are afforded state-of-the-art therapeutic care.

The opening of the Richard E. Lindner Athletics Center in May 2006 provides a new, state-of-the-art sports medicine facility that caters to the needs of UC's student-athletes. Features of the facility include over 4,000 square feet of space for treatment and taping, spacious office suites for training staff and physicians, a physicians exam area, pharmacy, and x-ray facilities.


A highlight is the hydrotherapy facility which has a three-level, 5,000 gallon, two-treadmill exercise pool, and two 12-person whirlpools (one for hot and one for cold therapy). The sports medicine facility is located one floor below the new University Health Services Center, providing easy access to physicians and services. University Radiology has an MRI diagnostic center as part of the new complex.

Under the direction of Assistant Director of Athletics for Sports Medicine Jeff Carrico, UC's athletics training staff is the backbone of the sports medicine program. Trainers are present at every practice and event to monitor the health of the student-athletes and respond to injuries.

Dr. W. Kenneth Stephens, a fellow in the American College of Sports Medicine and member of the American Medical Society for Sports Medicine, has served as the Bearcats' team physician for the past 30 years. UC's University Health Service provides a staff of medical professionals accessible to student-athletes 24 hours a day.

Dr. Angelo Colosimo and the staff of the University Orthopedics Associates of Cincinnati is on call to address orthopedic injuries, performing all orthopedic surgeries and supervising post-operation rehabilitation programs.

The UC Medical College provides nationally-recognized specialists who are immediately accessible. University Hospital, a nationally-recognized medical center, is immediately adjacent to the campus, providing UC student-athletes the absolute best in health and medical care.





UC'S CATAPULT

BIG EAST Championships in every sport within the next five years, continued leadership by UC student-athletes in academics, and community engagement are the main goals of CATAPULT, an action plan for University of Cincinnati athletics unveiled by Director of Athletics Mike Thomas.

Thomas' five-year vision for UC's 18-sport intercollegiate program was launched six months into his tenure at UC. The plan focuses on three main initiatives: winning BIG EAST team championships, highlevel academic achievement, and a comprehensive integration with the Greater Cincinnati Community.

"It is critically important for our student-athletes, past, present and future, along with our coaches, staff, alumni, and fans to know that we are 100 percent committed to being a championship program within the BIG EAST," said Thomas. "Setting specific goals will keep all of our stakeholders focused on where we need to go. The title of the program, CATAPULT, is truly symbolic of what our department is poised to do over the next five years, which is to leap over the rest of the BIG EAST, and go all the way to the top."

The basic components of CATAPULT are:

CHAMPIONSHIPS: UC will win a BIG EAST championship in every sport within the next five years. The Bearcats picked up their first BIG EAST championship in 2006 as the men's soccer team captured the regular-season title.

ACADEMICS: UC student-athletes will set the pace academically by continuing to lead the general student body in graduation rates and over a five-year period outperform the general student body in grade point average. UC student-athletes are graduating at a 59 percent rate, which exceeds the 49 percent rate of school's general student body and is on par with the national student-athlete rate of 62 percent. In the most recent compilation of the grade-point averages, UC student-athletes posted an accumulated grade point average of 3.07 while the overall GPA of the UC student body was 2.969.

TOGETHER: UC student-athletes, coaches, and staff will respect and honor the privilege of competing as Cincinnati Bearcats. All participants recognize that UC's goals cannot be achieved without engaging the UC family and the Cincinnati community.



BIG EAST CONFERENCE

With 30 years under its belt, The BIG EAST Conference continues on a path of success in and out of the athletic arena. The goals have always been the same. The league wants and expects to compete at the highest level and does so with integrity and sportsmanship. The commendable performances of the student-athletes at BIG EAST schools are the indicators of the league's proud tradition of success.

The BIG EAST has gone through membership changes since its birth, but the 2009-10 academic year will mark the conference's fifth straight with the same 16-member group, the nation's largest Division I-A conference.

In 2008-09, BIG EAST student-athletes again succeeded on the national stage. The Connecticut women's basketball team won its sixth national championship by defeating conference foe Louisville in an all-BIG EAST NCAA title game. The Notre Dame women's soccer team reached the NCAA championship game and the Syracuse field hockey squad advanced to the NCAA Final Four. Three BIG EAST women's cross country teams finished in the top 10 at the NCAA Championships. West Virginia was fourth followed by Villanova in sixth place and Georgetown in ninth.

Individually in women's sports, Providence's Dannette Doetzel won the 10,000 meters at the NCAA Outdoor Track & Field Championships. Connecticut's Maya Moore was the conference's sixth winner of the Wade Trophy as the top player in women's basketball. Notre Dame's Kerri Hanks won the Hermann Trophy, the top award in women's soccer.

On the men's side, Connecticut and Villanova advanced to the Final Four in basketball. The 2008-09 campaign was arguably the best men's basketball season in the history of the BIG EAST with the league setting NCAA standards with three No. 1 tournament seeds, four teams in the round of the Elite Eight and five in the Sweet 16.

The St. John's men's soccer team reached the NCAA College Cup before losing in the national semifinals.

BIG EAST football has maintained its high profile and its reputation as a balanced group. Seven of the league's eight squads were nationally ranked or received votes in the national polls in 2008. Cincinnati was the league champion. The BIG EAST, a charter member of the Bowl Championship Series, has won three of its last four BCS bowl games. West Virginia, Louisville and Connecticut also have won or shared league crowns over the past four seasons.

The BIG EAST has continued to produce student-athletes who were at the forefront of athletic and academic achievement. In 2008-09, 19 BIG EAST players were chosen to their respective ESPN The Magazine Academic All-America Teams, including eight first-team selections. Nearly 400 student-athletes have earned academic all-America honors.

The BIG EAST became the nation's largest Division I-A conference in 2005-06 when five new members began competing. The new schools were: University of Cincinnati, DePaul University, University of Louisville, Marquette University and the University of South Florida.

BIG EAST institutions reside in nine of the nation's top 34 largest media markets, including New York, Chicago, Philadelphia, Washington, D.C., Tampa, Pittsburgh, Hartford, Milwaukee and Cincinnati. With its newest members, BIG EAST markets contain almost one fourth of all television households in the U.S.

Since opening its doors in 1979, the league has won 26 national championships in six different sports and 126 student-athletes have won individual national titles.

The BIG EAST has enjoyed tremendous basketball success, especially in this decade. In 2008-09, the BIG EAST produced four of the eight Final Four teams in men's and women's basketball. It was only the second time in NCAA history that one conference placed that many Final Four teams in the same season.

In 2003-04, Connecticut became the first school in NCAA history to win the men's and women's NCAA basketball titles in the same season. In '02-03, the BIG EAST became the first conference in NCAA history to win the men's and women's titles in the same year when the Syracuse men and the Connecticut women captured their respective national championships. In men's basketball, BIG EAST squads have won three of the last 11 NCAA championships. BIG EAST women's teams have taken six of the last 10 NCAA titles.

Proactive movement has been a signature strategy for the conference that was born in 1979. The BIG EAST continually turns challenges into opportunities to become stronger. In 2009-10, the BIG EAST will add men's lacrosse to its growing list of sports, which will increase its total to 24 sport championships. The first women's golf championship was held in the spring of 2003. Women's lacrosse and rowing were added in 2001.

The BIG EAST became a reality on May 31, 1979, following a meeting of athletic directors from Providence College, St. John's, Georgetown and Syracuse universities.

Seton Hall, Connecticut and Boston College completed the original seven school alliance.

While the membership has both increased and changed, the focus of the BIG EAST

has not wavered. The conference reflects a tradition of broad based programs, led by administrators and coaches who place a constant emphasis on academic integrity. Its student athletes own significantly high graduation rates and their record of scholastic achievement notably show a balance between intercollegiate athletics and academics.

Any successful organization has been fortunate to have outstanding leadership. Michael Tranghese, the league's first full-time employee, and for 11 years the associate to Dave Gavitt, became Commissioner in 1990. In his first year, he administered the formation of The BIG EAST Football Conference.

For 2009-10, the BIG EAST will undergo one significant change. Tranghese stepped down from his position on June 30, 2009. John Marinatto, who has served as senior associate commissioner, has moved into the Commissioner's chair.

The league has long been considered a leader in innovative concepts in promotion and publicity, particularly regarding television. Those efforts have resulted in unparalleled visibility for BIG EAST student athletes. The conference has enjoyed long-standing relationships with CBS, ESPN, Inc. and ABC.

BIG EAST men's basketball games are regular sellouts at campus and major public arenas, including the annual men's BIG EAST Championship in Madison Square Garden. The women's basketball championship has led all conferences in attendance for the past six years. Attendance figures also are significant in soccer and baseball.

More than 550 BIG EAST student-athletes have earned all America recognition and dozens have won individual NCAA national championships. The BIG EAST has been well represented in U.S. or foreign national and Olympic teams. Several athletes earned gold medals in each of the last six summer Olympiads.

The BIG EAST has its headquarters in Providence where the conference administers to more than 5,500 athletes.





UNIVERSITY PRESIDENT

GREGORY H. WILLIAMS

Gregory H. Williams serves as the 27th president of the University of Cincinnati, one of the nation's top 25 public research universities. He began his tenure at UC on November 1, 2009.

From 2001-2009, President Williams served as president of The City College of New York (CCNY), the flagship college of The City University of New York. He has worked as a university administrator for over 30 years, serving in a variety of posts at The George Washington University, The University of Iowa and The

Ohio State University. Prior to becoming CCNY's president, he was Dean of the Law School and Carter C. Kissell Professor of Law at The Ohio State University. Early in his career, Dr. Williams was a Deputy Sheriff, and he later worked as an aide to a U.S. Senator.

President Williams has published three books and a number of articles and book reviews for The New York Times, The Los Angeles Times and The Washington Post. He is best known for his award-winning and best selling memoir, Life on the Color Line: The True Story of a White Boy Who Discovered He Was Black. As a result of his autobiography, he has been featured on a number of national programs including "Oprah," "Dateline NBC with Tom Brokaw," "Larry King Live," ABC's "Nightline with Ted Koppel" and "Fresh Air with Terri Gross" of National Public Radio.

In 1995, Life on the Color Line was selected as Book of the Year by The Los Angeles Times. In 1996, the Gustavus Myers Center for the Study of Human Rights in North America named Life on the Color Line an "Outstanding Book on the Subject of Human Rights." It is often required reading for entering students at U.S. colleges and universities.

Currently, Dr. Williams serves as Chair of the Commission on Access, Diversity and Excellence (CADE) of the Association of Public and Land Grant Universities (APLU, formerly the National Association of State Universities and Land-Grant Colleges), and he is a past president of the Association of American Law Schools.

During his tenure at CCNY, Dr. Williams' leadership brought the college increased national recognition. Enrollment increased by nearly 50% – including an increase in new freshmen, under new, more rigorous admissions standards, with the largest incoming honors class in the college's history. According to US News and World Report, City College is the most diverse college campus in the nation, where Hispanics are the largest group. As a result of his leadership, the State of New York has begun to invest close to \$1 billion dollars in new science facilities and a new home for the CCNY School of Architecture. Dr. Williams also led CCNY's first capital campaign in history, which has raised over \$330,000,000.

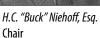
President Williams has received numerous awards. Among them are the "Governor's Tribute to African-American Leaders of Excellence in State Service" (2004) from New York Governor George Pataki for his significant contributions to the people of the state, the Austrian Cross of Honor in Science and Art, First Class (2006), and the "Dean of the Year" award given by the National Association of Public Interest Law (1999). He also was the first recipient of the National Bar Association's A. Leon Higginbotham, Jr. Award for Outstanding Contributions to the Preservation of Human and Civil Rights (1999).

President Bill Clinton invited Dr. Williams to the White House in 1998 as part of his "Call to Action" to promote pro bono work and diversity in the legal profession.

President Williams has earned five degrees, including a JD and PhD from George Washington University, and he holds four honorary doctorates.

UNIVERSITY BOARD OF TRUSTEES







Sandra W. Heimann Vice Chair



C. Francis Barrett, Esq. Secretary







Stanley M. Chesley, Esq.



Gary Heiman







Robert E. Richardson, Jr. Jeffrey L. Wyler



UNIVERSITY MISSION STATEMENT

The University of Cincinnati serves the people of Ohio, the nation, and the world as a premier, public, urban research university dedicated to undergraduate, graduate, and



professional education, experience-based learning, and research. We are committed to excellence and diversity in our students, faculty, staff, and all of our activities. We provide an inclusive environment where innovation and freedom of intellectual inquiry flourish. Through scholarship, service, partnerships, and leadership, we create opportunity, develop educated and engaged citizens, enhance the economy and enrich our University, city, state and global community.

18 GOBEARCATS.COM



DIRECTOR OF ATHLETICS



MIKE THOMAS

COLORADO STATE '83 » FIFTH YEAR

A 24-year veteran of college athletics administration, Thomas was named as the University of Cincinnati's Director of Athletics on October 20, 2005. Since taking the reins of the

department with 18 teams and 560 student-athletes, Thomas has championed student-athlete development and significant external growth, while also authoring a detailed plan for competitive success in the BIG EAST Conference and on the national level.

In May of 2006, Thomas introduced his vision for Bearcats Athletics, aptly titled CATAPULT — an acronym for championships, academics, and together. Thomas's five-year vision for UC's 18-sport intercollegiate program was launched on the six-month anniversary of his hiring. The plan focuses on three main initiatives: winning BIG EAST team championships, high-level academic achievement, and a comprehensive integration with the UC Campus and Greater Cincinnati Community.

By the end of 2008-09, the third year under the CATAPULT plan, UC's sports teams continue to excel in academics as a whole as the student-athletes combined to achieve a grade-point average (GPA) of 3.034 and continued to graduate at a rate of 16 percent higher than the overall student body. Those numbers will continue to grow as more and more students receive the benefits of the recently expanded and redefined academic services office and the NCAA CHAMPS/Life Skills program.

In 2007-08, Cincinnati was second in the 16-member BIG EAST with five teams garnering BIG EAST Academic Excellence Awards for posting the highest grade-point average in their respective sports (football, men's cross country, women's golf, women's swimming and diving, and women's indoor track and field).

This past year, two teams garnered BIG EAST Academic Excellence Awards (lacrosse and women's swimming), while five athletes earned the league's Scholar-Athlete Sport Excellence Award in their respective sport, tying

THE MIKE THOMAS FILE

Personal Information
Wife: Jenifer

Children: Vince, Joey, Mick, and Meredith Education: Colorado State (1983),

B.S. in business administration Western Illinois (1986), M.S. in athletics administration

YEARS	POSITIONS	SCH00L
1985-86	Marketing and Promotions Associ	ciate lowa
1986-93	Assistant Director of Athletics	Denver
1993-00	Associate Director of Athletics	Virginia
2000-05	Director of Athletics	Akron
2005-pres.	Director of Athletics	Cincinnati

the University of Notre Dame for the most individual awards in the conference.

In 2006, Thomas hired head football coach Brian Kelly and the football team has made program history in the three seasons since. Kelly led UC to a school-record 11 wins in 2008, along with the school's first BIG EAST Conference Championship, and an appearance in the 75th FedEx Orange Bowl, the first Bowl Championship Series appearance by Cincinnati. The Bearcats' 21 wins since 2007-08 marks the first time UC has won 10 or more games in back-to-back seasons.

UC Athletics produced two BIG EAST team titles, five all-Americans, one all-Region selection, and 28 all-BIG EAST honorees in 2008-09.

In March 2007 UC Athletics was recognized in the 2006-07 Diversity in Athletics Award, presented by the Laboratory for Diversity in Sport at Texas A&M University. The award recognizes the NCAA Division I athletics departments that excel in various areas of diversity. UC was one of just 10 programs nationwide to earn the Diversity in Athletics Award for the graduation of African American male student-athletes.

On the external side, the University of Cincinnati is growing at a tremendous rate.

UC established single-season attendance records for football in each of the past two years, as it posted eight of the Top-12 crowds in Nippert Stadium history. In just four years at UC, Thomas has seen the average attendance in football skyrocket as it has almost doubled (16,016 to 31,965).

In terms of donor development, the UCATS office has reached all-time highs for participation with over 3,800 donors joining the club in 2008-09 (double its total two years ago) and annual fund donations at a record high. Thomas' work on the multi-phase "Raising the Bar" capital campaign, which will fund various initiatives for the football program, was crucial in the program raising its first \$5 million over a six-week period.

Fund raising and major gifts are on-going processes at UC with plans to build a new outdoor sports complex with a bubble which will serve as a practice venue for football, a competition site for lacrosse, and be accessible to the UC and Greater Cincinnati communities. The department is also studying the potential renovations and/or expansions of both Nippert Stadium and Fifth Third Arena. The Nippert Stadium renovation is critical as two months before the first football game of 2009, season ticket sales for UC football broke the all-time record.

Beginning in the fall of 2008, all UC teams were outfitted exclusively in adidas footwear, uniforms, training apparel, and accessories as the department signed its first across-the-board shoe and apparel contract. The four-year contract aligns UC with other adidas marketing partners such as the NFL, MLS, and an 11-year exclusive all-league partnership with the NBA.

Later in 2008-09, Thomas reached an agreement with IMG College, a division of IMG Worldwide, for a new 12-year multimedia rights partnership.

Prior to coming to UC, Thomas spent five years as the Director of Athletics at the University of Akron and seven years as associate athletics director at the University of Virginia, an institution known for achieving impressive success both academically and athletically, before bringing that model to Akron. Virginia finished in the Top 25 in the Director's Cup in each year of Thomas' tenure there while at the same time was in the top ten nationally in student-athlete graduation rates.

Under Thomas' direction, Akron rose from last place to second among Mid-American Conference schools in the Director's Cup annual rankings. Simultaneously, Akron vaulted from last to second place in the MAC Academic Achievement Awards. Thomas increased the financial base of the Akron athletics program through increasing corporate sponsorship levels by 500 percent and boosted annual giving to athletics to its highest level in the school's history. Community support was rallied, with marked increases shown in football and basketball attendance. During this time period, the Zips won their first MAC football championship and the hiring of men's basketball coach Keith Dambrot has led to unparalleled success on the hardwood.

Support services and facilities for academic support for student-athletes were significantly increased, which resulted in a significant improvement in grade point averages and graduation rates of UA student-athletes.

Thomas coordinated over \$140 million in facility construction and renovation, including \$25 million in capital improvements at Akron, including a new indoor fieldhouse, a football practice complex, and a softball facility. He also spearheaded the new on-campus football stadium and was instrumental in the initial fundraising and planning stages of the facility which opened in September of 2009.

Recognized for his administrative acumen by his peers, Thomas presently serves on several national and conference committees, including the NCAA Division I Championship/Sports Management Cabinet (where he also serves as the NCAA men's basketball liaison to the cabinet), the NCAA Men's Basketball Issues Committee, and he also chairs the BIG EAST Championship and Competition Committee. Thomas has also previously served as a member of the NCAA Division I Championships/Competition Cabinet, the NCAA Division I Women's Basketball Issues Committee, the NCAA Division I Academics/Eligibility/Compliance Cabinet, the NCAA Postseason Bowl Licensing Subcommittee, and the Division 1A Athletics Director's Association Legislative Review Committee.

Twice during his career, Thomas has received distinction for his efforts and dedication as a director of athletics, garnering the General Robert R. Neyland Outstanding Athletics Director Award in 2005 at Akron and then again in April of 2008 at Cincinnati.

Prior to his experience at Virginia, Thomas spent seven years at the University of Denver as assistant athletics director for internal operations, and one year at the University of Iowa in marketing and promotions, and operations.

Thomas, 49, received his B.S. degree in Business Administration from Colorado State University in 1983, and his M.S. degree in Athletic Administration from Western Illinois University in 1986. He and his wife, Jenifer, have four children: Vince, Joey, Mick, and Meredith.





BRIANCLEARY

Head Coach » 14th season overall 14th season at Cincinnati

n 13 seasons at the University of Cincinnati, Brian Cleary has established himself as one of the top coaches in UC baseball history. After

taking over a struggling program in 1997, Cleary has led the Bearcats to 335 wins in his career, ranking second on the school's all-time win list behind the legendary Glenn Sample.

The 41-year-old Cleary has established a strong core of athletes. Due to his energy and passion to deliver a winning product for the University, he has upgraded the talent level within the program thanks to an emphasis on aggressive recruiting. With the influx of talent, Cleary has set his sights on taking the program to the NCAA Tournament after a 30-plus year absence.

For the past five seasons, Cleary has rebuilt a team that's poised to contend for BIG EAST championships. With the completion of the state-of-the-art Marge Schott Stadium and the signing of five straight top recruiting classes, the foundation has been built to allow Cincinnati to compete for BIG EAST Championships and NCAA Tournament appearances for years to come.

THE BRIAN CLEARY FILE

personal information

Wife: Valerie

Children: Kevin (12), Michael (10), and Kaelin (8) Education: Fairfield, '90 (BA in Management) Playing Experience: Fairfield, 1987-90

Four-time letterwinner; two-time Metro Atlantic Conference All-Academic Selection

coaching experience Career Record: 335-403-1 Coaching Experience: 19 seasons

Louisville (1991), assistant coach; Notre Dame (1992-93), assistant coach/recruiting coordinator; Tulane (1994), assistant coach/recruiting coordinator; Tulane (1995-96), associate head coach/recruiting coordinator; Cincinnati (1997-present), head coach, Assistant Coach — British Nationial Team (2007,09).

Year at Cincinnati: 14th

cleary coaching year-by-year

Year	School	Position	Record
1991	Louisville	Assistant Coach	32-30
1992	Notre Dame	Assistant Coach	48-15
1993	Notre Dame	Assistant Coach	46-16
1994	Tulane	Assistant Coach	41-24
1995	Tulane	Associate Head Coach	32-26
1996	Tulane	Associate Head Coach	43-20
1997	Cincinnati	Head Coach	12-46
1998	Cincinnati	Head Coach	15-38
1999	Cincinnati	Head Coach	30-29
2000	Cincinnati	Head Coach	35-25
2001	Cincinnati	Head Coach	34-24
2002	Cincinnati	Head Coach	26-29-1
2003	Cincinnati	Head Coach	15-39
2004	Cincinnati	Head Coach	15-40
2005	Cincinnati	Head Coach	25-30
2006	Cincinnati	Head Coach	32-26
2007	Cincinnati	Head Coach	28-28
2008	Cincinnati	Head Coach	39-20
2009	Cincinnati	Head Coach	29-29
Total			335-403-1

Regarded as one of the top coaches in country to develop hitters, Cleary has coached 40 position players that have either been drafted or signed as a free agents. Of those 40 players, only seven were drafted out of high school.

One of those 40 players was Mike Spina, who cemented himself as one of the top hitters in Bearcats history in just two years of action. After breaking UC's single-season home run record and tying the program's single-season RBI record with 21 home runs and 79 RBI in 2008, Spina drove in 69 runs and broke his own single-season home runs record with 23 in 2009. Additionally, Spina ranks in the Top 10 in UC's career record books in slugging percentage (.703, 1st), home runs (44, 3rd), on-base percentage (.443, 4th), and RBI (148, 6th).

Alongside his experience on the collegiate level, Cleary has also served two stints coaching on the international level. Cleary coached the British National Team in the Baseball World Cup (2009) and the European Championships (2007). During his time with the teams, Cleary served as an assistant coach and worked primarily with the pitchers, helping the squad capture a second place finish at the European Championships in 2007 and a second-round appearance at the Baseball World Cup in 2009.

The fortunes of the Bearcats were never better in 2008 as Cleary's charges set a school record for wins in a season (39) and conference wins in a season (19). UC battled for the BIG EAST regular season championship all year, finishing second in the standings and advancing to the championship game of the postseason tournament. At the conclusion of the year, another mark was matched as four of Cleary's players were selected in the MLB Draft (Josh Harrison, Dan Osterbrock, Tony Campana and Mike Spina). None of those players were drafted out of high school.


The progression began to show dividends during the 2006 season as Cleary guided the Bearcats to their sixth 30-win season ever and first post-season appearance since 2001. Following the season, Logan Parker became the 11th draft pick in the Cleary era when the Cincinnati Reds selected him in the 12th round of the MLB Draft.

The 2005 season brought an improvement of 10 victories from the year before, as the Bearcats finished the campaign with a 25-30 mark. The season concluded with Josh Kay and Mark Haske both being selected in the MLB Draft. Later in 2005, UC's recruiting class received honorable mention nationally from *Collegiate Baseball* magazine.

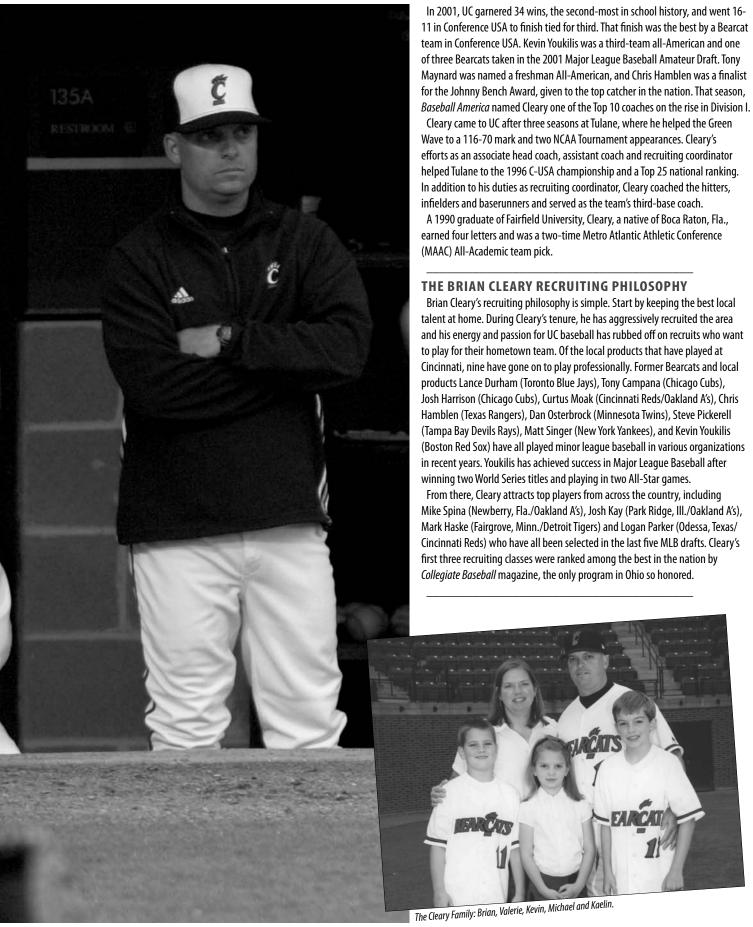
Cleary made an immediate impact upon joining the Bearcat family. After inheriting a team that won only five games in 1996, Cleary pushed his teams to increased win totals each of his first four years. After winning 12 games in his first year, he increased that total to 15 in 1998, 30 in 1999 and 35 in 2000.

The 1999 squad posted a breakthrough 30-29 season, shattering 17 individual and eight team records and finishing as the eighth most improved team in the nation (12-game improvement). The 30 wins marked just the third 30-win season in UC's 115 years of baseball and the first winning campaign since 1995.

In 2000, the Bearcats won a school record 35 games and advanced to the finals of the C-USA Tournament. The squad also set four individual and eight school records.











GREGMAMULA

Assistant Coach » 1st season

Greg Mamula enters his first season as an assistant coach for Cincinnati after serving as the head coach at West Chester University of Pennsylvania for the past three years. During his tenure at West Chester, he averaged 41 wins per season while compiling an overall coaching record of 124-45 (.734).

Regarded as one of the top young head coaches in NCAA Division II baseball, Mamula was named the PSAC-East Coach of the Year and the Atlantic Region Coach of the Year in 2009, while his team finished the year seventh in the nation after reaching the Division II College World Series. His 2009 team set the school record for wins in a season with 46, breaking the previous mark of 45 set one year earlier.

In all three years at West Chester University, Mamula led his squad to the NCAA Mid-Atlantic Regional Tournament title game and a Top-30 ranking. His team ranked among the best statistically in several offense and pitching categories in all of Division II baseball. Over his three seasons, they hit .334 and had a 3.66 team ERA. Mamula mentored two PSAC-East Players of the Year, two conference Pitchers of the Year, and one conference Rookie of the Year in addition to 29 all-conference players, 13 all-region, and four all-America performers.

Mamula's coaching resume includes five years as an assistant coach at the University of Delaware (2001-2006), where he was regarded as one of the hardest working recruiting coordinators in the region. He was also an assistant for three years at Shippensburg University (1999-2001) where he was the infielders coach and assisted with recruiting and hitting. While at Delaware as the team's recruiting coordinator, Mamula brought in 17 all-conference performers, which included two all-Americans, and 12 players who were selected in the MLB draft — none of which were drafted out of high school. In his final year at Delaware, the Blue Hens offense led all of Division I baseball in home runs (111), doubles (143), and slugging



The Mamula Family: Greg, Melissa, Reid, and Allison.

As a player, Mamula was a four-year starter as an infielder at St. Bonaventure University. There he was an Atlantic 10 All-Academic Team Selection his junior and senior seasons and his senior year was named team captain.

Mamula and his wife Melissa live in Cincinnati and have two children, Reid and Allison.



SCOTTHUMES

Volunteer Assistant » 1st season

Head Coach Brian Cleary has brought on Scott Humes for the 2010 season to serve as a volunteer assistant.

Humes comes to UC after serving as Director of Baseball Operations in 2008 and as a volunteer assistant in 2009 for Florida International University.

Humes will be working with the outfielders while coaching first base on game days.

Humes has coached baseball throughout Southeast Ohio as the head coach of the Midland Indians from 2003-06 and as an assistant at both Moeller High School and Wyoming High School.

GoBEAR<u>Ć</u>AIS.coм





J.D.HEILMANN

Pitching Coach » 1st season

Following seven years as an assistant coach at Xavier University, former University of Cincinnati pitcher J.D. Heilmann is back at UC, entering his first season as the Bearcats pitching coach.

Heilmann, who is regarded as one of the top young pitching coaches in college baseball, is known for his

ability to develop and relate to pitchers. Heilmann's skills were never more evident than in 2008 when he coached a XU pitching staff that posted a league-best ERA of 3.39 in Atlantic 10 play, which included 2008 draft pick Charlie Leesman and free-agent signee Michael Lucas. Leesman was the second-highest draft pick in program history.

Heilmann was an integral part of the Musketeers success in 2009 as Xavier won its first Atlantic 10 Tournament title and earned an automatic bid to the NCAA Tournament. He served as the pitching coach and recruiting coordinator from 2006-09.

In his first two seasons at Xavier, Heilmann's primary on-field duties were outfielders, base running, and bunting, and he also assisted in local and regional recruiting. During those two years, he coached outfielder Jay Johnson, who was eventually a 13th-round draft pick by the Boston Red Sox.

Prior to coaching at Xavier, Heilmann briefly coached at Division II Northern Kentucky University and at local Division III power Mount St. Joseph. At both stops, Heilmann was in charge of the development of the pitching staff, as well as assisting in recruiting. While at Mount St. Joseph, Heilmann played a key role in the Lions' success, which included a Heartland Conference Championship and a NCAA Regional runner-up finish in 2000.

In addition to his years on the collegiate level, Heilmann spent five summers as both an assistant and head coach in the nationally-recognized Midland summer baseball organization. He helped guide his teams to success on the national level, evidenced by a fourth-place finish in 1999 and two second-place finishes in 1997 and 2002.

Heilmann, who played for the Bearcats in 1997, earned a communications degree while completing his eligibility at the University of Cincinnati following a transfer from Ball State. A 1993 Moeller High School graduate, Heilmann helped the Crusaders capture a state baseball championship, while earning all-city and all-league honors.

Heilmann and his wife, Raegene, son, Dax, and daughter, Ryley, reside in Batavia.



The Heilmann Family: J.D., Raegene, Dax, and Ryley.

SUPPORT STAFF



Bob Arkeilpane Deputy AD



Dave Andrews Strength & Conditioning



John Berry Sports Information



Jeff Hericks **Equipment Manager**



Chris Balske **Athletics Trainer**



Shane Pharo Student Manager



Bryan Mai Student Manager



2010 SEASON PREVIEW

Following a season that saw the University of Cincinnati baseball team reach the BIG EAST Baseball Championships in back-to-back seasons for the first time since joining the conference in 2006, the Bearcats look to continue their ascent to conference prominence in 2010. UC lost 57 percent of its home run total and 45 percent of its RBI totals in Mike Spina, Lance Durham, and Cameron Satterwhite, along with its all-time saves leader in Jake Geglein, but the Bearcats have a large group of young players looking to step in and make their mark on Cincinnati baseball.

CATCHERS

UC has all four catchers back behind the plate in 2010 in senior Jimmy Jacquot, junior Nick Rohlfs, sophomore Braden Kline, and redshirt freshman Cramer Dethy. Jacquot and Rohlfs split duty last season and both displayed their potential at different points of the season.

Jacquot and Rohlfs hit .248 and .226, respectively, but the duo single handedly helped the Bearcats triumph in clutch situations. Rohlfs led UC to a come-frombehind win with a career-high five RBI performance against rival Louisville on April 5 in front of a nationally-televised audience on ESPNU to snap a six-game losing skid mid-way through the season, while Jacquot helped UC take two of three games at St. John's in a crucial three-game set late in the season after hitting .692 with two home runs in the series.

Dethy and Kline are UC's other catchers, adding depth to a strong group of signal callers.

INFIELDERS

Arguably the most experienced group for the Bearcats in 2010 will be their infielders. UC lost a vital part of its infield in third baseman Mike Spina, who was drafted by the Oakland A's in the 11th round of the 2009 Major League Baseball Draft and also finished his career ranked third in UC history in home runs (44) and sixth in RBI (148), but the three other positions are filled with experience.

The double-play combination of junior shortstop Chris Peters and sophomore

second baseman T.J. Jones started 50 games side-by-side a year ago giving the Bearcats leadership up the middle. Jones is Cincinnati's top returning hitter from a year ago after hitting .327 with four home runs and 32 RBI. Peters, who is a rangy defender, vastly improved his offensive game from his freshman campaign to his sophomore campaign, hitting .252 with three round-trippers and 31 RBI in 2009.

Last season, freshman Cory Hough primarily played first base following an early-season injury from incumbent first baseman Kevin Johnson. Both players return in 2010 giving head coach Brian Cleary some depth at the position.

Freshman Logan Jackson and sophomore Kiley Jones are set to compete for the starting position at third base, while senior Beach Brooks provides the versatility to play several positions throughout the infield.

OUTFIELDERS

Senior Jamel Scott is penciled in as the starting centerfielder for UC in 2010 and looks to recapture his form from 2008 after an injury-plagued 2009 campaign. Scott, who when healthy is one of the top stolen base threats in the country, will be playing next to a familiar teammate in Justin Riddell.

Riddell got off to a hot start last season and completed his sophomore season with a .297 average, six home runs, and 30 RBI.

Junior college transfer Mikel Huston and sophomore Kendal Coleman are the other two outfielders with collegiate experience after Huston played two years at Seward County Community College and Coleman finished his rookie season with the Bearcats hitting .256 with 12 RBI in 34 games.

Additionally, Cleary welcomes freshmen Jake Proctor, Marcus Heath, and redshirt freshman Anthony Howard to Clifton. Proctor is in contention for one of the starting outfield spots.

PITCHERS

Nine pitchers return from the 2009 squad and they will be joined by a talented group of freshmen arms. Senior Tyler Smith will serve as captain for the Bearcats



GoBEAR<u>Č</u>ATS.сом



Tyler Smith

this season and anchors the group on the mound. Junior Dan Jensen, senior Andrew Burkett, and sophomore Brian Sand all had solid years in 2009 and had productive off-seasons in their respective summer leagues.

Senior Brian Garman, junior Nick Johnson, sophomore Sam Slavik, and junior Dan Glozer all saw valuable time during the 2009 campaign giving UC a variety of options on the mound.

The incoming class of Thomas Gentile, Christian McElroy, Zach Isler, Andrew Strenge, Derek Cox, James, Jones, Jason Pascuzzi, and Heath give Cincinnati an explosive talent pool of young pitchers and all are in the running to make immediate contributions.

2010 NUMERICAL ROSTER

NO.	NAME	POS.	HT.	WT.	B/T	CL	Hometown/High School/Last College
2	T.J. Jones	INF	5-8	175	R/R	So.	Cincinnati, Ohio/La Salle
3	Chris Peters	INF	5-10	165	R/R	Jr.	Tipp City, Ohio/Tipp City
4	Mikel Huston	0F	6-1	179	L/R	Jr.	Greeley, Colo./Northridge/Seward County CC
5	Jamel Scott	INF/OF	5-4	147	R/R	Sr.	Dublin, Ohio/Dublin Scioto
7	Kendal Coleman	OF	6-0	188	L/R	So.	Hillsboro, Ohio/Hillsboro
8	Justin Riddell	OF	6-0	214	R/R	Jr.	Lexington, Ky./Lexington Catholic
9	Jimmy Jacquot	C	6-1	197	R/R	Sr.	Swansea, Ill./Belleville East/Southwestern Illinois College
10	Kevin Johnson	1B/LHP	6-5	215	L/L	Sr.	Willard, Ohio/Willard
14	Nick Johnson	RHP	5-11	215	R/R	Jr.	Delphos, Ohio/St. John's
15	Beach Brooks	INF	5-11	185	R/R	Sr.	Winter Haven, Fla./Winter Haven/Daytona Beach CC
17	Logan Jackson	INF	6-1	211	R/R	Fr.	Lexington, Ky./Tates Creek
18	Braden Kline	C	6-1	192	R/R	So.	Warsaw, Ind./Warsaw Community
20	Sam Slavik	RHP	6-4	216	R/R	R-So.	Coldwater, Ohio/Coldwater
21	Tyler Smith	RHP	6-3	201	R/R	Sr.	Bryan, Ohio/Bryan/Ohio Wesleyan
23	Jake Proctor	0F	6-2	207	R/R	Fr.	Cincinnati, Ohio/Oak Hills
24	Kiley Jones	INF	6-0	209	R/R	So.	Louisville, Ky./Eastern
25	Thomas Gentile	LHP	5-11	179	L/L	Fr.	Westerville, Ohio/St. Francis DeSales
26	Andrew Strenge	RHP	6-1	179	R/R	Fr.	Yardley, Pa./Holy Ghost Prep
28	Marcus Heath	RHP/OF	6-5	198	R/R	Fr.	Burghill, Ohio/Kinsman Badger
29	Andrew Burkett	RHP	6-4	206	R/R	Sr.	Crystal Lake, III./Prairie Ridge/Elgin CC
30	Brian Garman	LHP	5-11	202	L/L	Sr.	Wapakoneta, Ohio/Wapakoneta
31	Cramer Dethy	C	5-10	167	R/R	R-Fr.	Loveland, Ohio/Kings
32	Derek Cox	RHP	6-3	174	R/R	Fr.	Mason, Ohio/Mason
33	Josh Godfrey	LHP	5-11	229	L/L	R-Jr.	Cincinnati, Ohio/Glen Este/Wabash Valley
34	Dan Glozer	RHP	6-1	203	R/R	R-Jr.	North Royalton, Ohio/North Royalton/Okaloosa-Walton CC
37	James Jones	LHP	6-4	202	L/L	Fr.	Kings Mills, Ohio/Kings
38	Anthony Howard	0F	6-0	173	R/R	R-Fr.	Cincinnati, Ohio/Walnut Hills
42	Nick Rohlfs	C	6-0	197	R/R	Jr.	Loveland, Ohio/Moeller
43	Jason Pascuzzi	LHP	6-1	169	R/L	Fr.	Strongsville, Ohio/Strongsville
44	Cory Hough	LHP/1B	6-0	186	L/L	So.	Springboro, Ohio/Springboro
45	Chris McElroy	RHP	6-4	201	R/R	Fr.	Middletown, Ohio/Monroe
47	Brian Sand	RHP	6-3	210	R/R	R-Jr.	Cincinnati, Ohio/Oak Hills
48	Zach Isler	RHP	6-5	233	R/R	Fr.	Union, Ky./Covington Catholic
49	Dan Jensen	RHP	6-8	220	R/R	Jr.	Centerville, Ohio/Centerville/Sinclair

COACHES

- 11 Brian Cleary Head Coach (14th Season)
- 13 J.D. Heilmann Assistant Coach (1st Season)
- 6 Greg Mamula Assistant Coach (1st Season)
- 27 Scot Humes Volunteer Assistant Chris Balske - Trainer

Dave Andrews - Strength Coach Bryan Mai & Shane Pharo - Managers



PLAYER PROFILES



2009 Summer: Helped the Cincinnati Steam win a second straight Great Lakes Summer League Championship ... hit .257 for the summer with five doubles and nine RBI in 23 games.

2009 Season (Freshman): Played in 50 games, making 44 starts ... one of three UC players to hit over .300 on the season, finishing with a .327 average ... led the Bearcats with four triples and added four home runs with 32 RBI ... batted .350 over the final 42 games of the season ... finished second in in triples (3) and seventh in on-base percentage (.475) in conference-only action ... named BIG EAST Player of the week after hitting .571 (8-of-14), scoring five runs, and adding eight hits with a double, a home run, and four RBI as Cincinnati took two of three games from Seton Hall in the final series of the season to claim the final spot in the 2009 BIG EAST Championships ... posted 18 multi-hit games, including a season-high five hits versus Xavier (4/29) ... owned seven multi-RBI contests, including two three-RBI games at Kentucky (3/25) and against Seton Hall (5/15) ... hit first career home run against Louisville (4/4).

High School: Earned second-team all-Ohio honors as a junior and honorable mention all-Ohio honors as a senior at La Salle High School ... three-time first-team all-conference selection and team MVP during sophomore, junior, and senior seasons ... part of NABF National Championship teams in 2006 and 2007 ... hit .380, drove in 33 runs, and stole 18 bases during senior campaign.

Personal: Born Aug. 25, 1989 ... son of Robert Jones III and Cindy Samuel ... majoring in sports administration.

T.J. JONES' CAREER STATISTICS

Year	Avg.	GP-GS	AB	R	Н	2B	3B	HR	RBI	BB	SO 5	B-ATT
2009	.327	50-44	168	38	55	11	4	4	32	27	35	2-3
Career	.327	50-44	168	38	55	11	4	4	32	27	35	2-3



2009 Summer: Played in 24 games for the Mohawk Valley DiamondDogs of the New York Collegiate League ... hit .239 with five RBI and was a perfect 3-for-3 in stolen bases.

2009 Season (Sophomore): Started all 58 games at shortstop ... completed the campaign with a .252 batting average and added three home runs and 31 RBI ... finished third on the squad with 15 doubles and was second on the team with nine stolen bases ... collected 14 multi-hit games, including two three-hit contests versus Xavier (4/29) and Seton Hall (5/15) ... had nine multi-RBI games, including three-RBI tilts against Bradley (3/7) and Xavier (4/29) ... hit first career home run against Bradley (3/8) ... strung together a nine-game hitting streak from March 6 to March 14.

2008 Season (Freshman): Played in 52 games, with 46 starts at shortstop ... finished the season with a .241 batting average, four extra base hits, and drove in 18 runs ... scored a run in seven straight games from May 3 to May 11, including a career-best three runs versus Mount St. Joseph's (5/6) ... owned a six-game hitting streak from May 6 to May 16 ... had eight

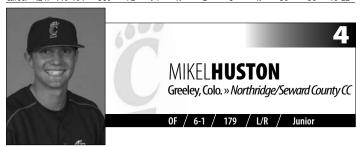
multi-hit games, including two three-hit games versus Georgetown (4/19) and Rutgers (5/3) ... turned in best performance against South Florida in the BIG EAST Tournament going 2-for-4, with three RBIs.

High School: Earned second team all-Ohio honors as a senior at Tipp City High School ... twice earned all-conference first-team accolades and was a one-time honorable mention ... a two-time recipient of all-area recognition ... hit .415 as a junior and .430 as a senior ... finished career with 20 doubles.

Personal: Born Dec. 29, 1988 ... son of Jeff and Cheryl Peters ... majoring in business.

PETERS' CAREER STATISTICS

Year	Avg.	GP-GS	AB	R	Н	2B	3B	HR	RBI	BB	SO.	SB-ATT
2008	.241	52-46	162	32	39	4	0	0	18	23	22	7-8
2009	.252	58-58	218	40	55	15	2	3	31	35	36	9-14
Career	.247	110-104	380	72	94	19	2	3	49	58	58	16-22



Prior to UC: Played two years at Seward County Community College, where he earned Region VI and Jayhawk West first-team honors ... hit .417 with 86 hits and 40 RBI's during his sophomore year.

High School: Four-time district champion playing at Northridge High ...first-team all-state performer his senior year and honorable mention all-state his junior year ... conference player of the year his senior year ... played in the Colorado Top-50 All-Star Game ... hit .507 and drove in 27 RBI during senior campaign.

Personal: Born, Jan. 23, 1989 ... son of Mike and Sheri Huston ... majoring in economics.



2009 Season (Junior): Played in 34 games, making 27 starts ... missed a good portion of the season due to a shoulder injury ... hit .262 for the season and drove in 12 runs with five doubles and a triple ... ranked first on the team with 12 stolen bases and stole a career-high tying four bases against Notre Dame (4/9) ... collected nine multi-hit games and three multi-RBI games ... reached base safely in the opening 10 games of the season and hit .391 during that stretch.

2008 Summer: Played for the Delaware Cows in the Great Lakes League ... played in 36 games, making 31 starts, and hit .288 ... ranked second on the team with 36 hits.

2008 Season (Sophomore): Played in 57 games, making 56 starts at second base ... ranked second on the team with 35 stolen bases and finished the season ranked 17th nationally in stolen bases per game (0.61) ... had eight multi-steal games, including a career-high four stolen bases versus Marshall (3/5) ... owned a 10-game hitting streak from March 29 to April 12 and a 17-game hitting streak from April 27 to May 23 ... scored at least one run in 11 consecutive games ranging from Apr. 22 to May 6 ... scored more than one run on 13 occasions, including a season-best three runs at Ohio (3/26) ... hit .311 with 38 RBI on the season ...



posted a team-best nine sacrifice hits ... hit .353 with three RBIs, three stolen bases, and six runs scored in the BIG EAST Tournament.

Summer 2007: Played for the Delaware Cows of the Great Lakes League ... played in just nine games before injuring wrist ... hit .280 with a double and three RBI in limited action.

2007 Season (Freshman): Played in 43 games, with 31 starts at second base as a true freshman ... batted .230 with four extra base hits (two doubles, two triples) and nine RBI ... ranked fourth on the team with seven stolen bases ... posted first multi-steal game at West Virginia (4/14) ... tallied seven multi-hit performances ... turned in best game of season vs. Chicago State (3/18), going 2-for-4 with a triple, two runs and two RBI.

High School: Named first-team All-Ohio as a senior at Dublin Scioto High ... a three-time all-conference pick, including two first-team mentions ... earned all-district first-team honors as a senior ... ranked as the 31st best prospect in Ohio by *Buckeye Scout ...* played for Team Ohio in the Sunbelt Classic and in the district all-star game ... a two-time all-conference selection in football.

Personal: Born June 20, 1988 ... son of Gerald and Michelle Henderson ... majoring in secondary education.

SCOTT'S CAREER STATISTICS

Year	Avg.	GP-GS	AB	R	Н	2B	3B	HR	RBI	BB	S0	SB-ATT
2007	.230	43-31	113	15	26	2	2	0	9	8	23	7-11
2008	.311	57-56	235	50	73	8	1	1	38	27	28	35-44
2009	.262	34-27	122	29	32	5	1	0	12	10	23	12-15
Career	.279	134-114	470	94	131	15	4	1	59	45	74	54-70



2009 Season (Freshman): Played in 34 games, making 21 starts ... hit .256 with five doubles and 12 RBI ... first career hit went for a triple versus Western Michigan (3/14) ... had three multi-hit and two multi-RBI contests ... two three-hit games came against Wright State (3/31) and Xavier (3/29) ... went 2-for-3 with a career-high three RBI versus Notre Dame (4/11).

High School: Four-year letterman and three-time honorable mention all-Ohio in football at Hillsboro High School ... four-year letterwinner in baseball and earned three all-league honors, including first-team honors during junior and senior seasons ... first-team all-district junior and senior seasons and hit .615 as a senior.

Personal: Born Sept. 20, 1990 ... son of Melonie and Scott White ... cousin T.J. Turner played football at Michigan State ... majoring in exploratory studies.

COLEMAN'S CAREER STATISTICS

Year	Avg.	GP-GS	AB	R	Н	2B	3B	HR	RBI	BB	SO.	SB-ATT
2009	.256	34-21	82	18	21	5	1	0	12	13	16	1-2
Career	.256	34-21	82	18	21	5	1	0	12	13	16	1-2



2009 Summer: Played in 24 games for the Watertown Wizards of the New York Collegiate League ... hit one home run and drove in nine runs ... was a perfect 2-for-2 in stolen bases.

2009 Season (Sophomore): Played in 54 games making 50 starts ... finished fourth on the team with a .294 batting average ... belted six home runs, drove in 30 runs, and added 11 doubles ... as an everyday outfielder, completed the season with a perfect 1.000 fielding percentage ... got off to a hot start at the BIG EAST/Big Ten Baseball Challenge hitting .615 with three home runs and four RBI ... named to the BIG EAST/Big Ten Challenge All-Tournament team ... owned an eight-game hitting streak from Feb. 20 to March 7 ... notched 13 multi-hit games, including a career-high four hits versus Purdue (2/20) and St. John's (4/17) ... had a career-best four RBI against Dayton on March 10.

2008 Summer: Played in 32 games and made 27 starts for the Delaware Cows in the Great Lakes League ... hit .280 with four home runs and 18 RBI ... owned a slugging percentage of .480, which ranked second on the team.

2008 Season (Freshman): Played in 40 games, making 35 starts as a true freshman ... finished the season with a .272 average, five doubles, and 15 RBI ... had 10 multi-hit games, including three three-hit games against Chicago State (2/29), Miami (0H) (4/1), and USF (5/23) ... had six multi-RBI games, including a season-high three RBI versus Miami (0H) (4/1) ... hit first career home run on April 21 vs. Xavier.

High School: A first-team all-state selection as a senior at Lexington Catholic High School ... a two-time all-city choice ... earned the Big Stick Award for hitting three home runs during squad's Spring Break trip to Florida ... team was No. 1 in Kentucky all season and was runner-up in region ... reached as high as 17th in the *Baseball America* national poll ... helped team win state title in 2006.

Personal: Born Oct. 17, 1988 ... son of Mike and Fran Riddell ... majoring in marketing.

RIDDELL'S CAREER STATISTICS

Year	Avg.	GP-GS	AB	R	Н	2B	3B	HR	RBI	BB	SO.	SB-ATT
2008	.272	40-35	125	21	34	5	0	2	15	11	23	4-5
2009	.294	54-50	187	34	55	11	2	6	30	26	45	1-1
Career	.285	94-85	312	55	89	16	2	8	45	37	68	5-6



2009 Summer: Played in 24 games for the Front Royal Cardinals of the Shenandoah Valley League ... hit .237 with two home runs and 16 RBI.

2009 Season (Junior): Played in 45 games and made 35 starts at catcher ... hit .248 with six home runs and 16 RBI ... after getting off to a slow start, finished the season batting .314 over the final 27 games ... had a seven-game hitting streak from May 5 to May 12 ... had best series of the season April 17-19 at St. John's, batting .692 with two home runs, three RBI, and collecting three hits each contest ... hit first home run as a Bearcat on March 7 versus Bradley and also drove in a career-high four RBI against the Braves ... had seven multi-hit games and four multi-RBI games on the season.

Prior to UC: Two-time all-conference, two-time all-region, and two-time all-metro selection junior and senior seasons in high school ... all-region and all-conference selection at Southwestern Illinois College ... played on the NJCAA National All-Star Team ... hit .370 with 10 home runs in last season at SW Illinois College.

Personal: Born June 15, 1988 ... son of Jim and Joyce Jacquot ... majoring in finance.

JACQUOT'S CAREER STATISTICS

Year	Avg.	GP-GS	AB	R	Н	2B	3B	HR	RBI	BB	SO	SB-ATT
2009	.248	45-35	125	25	31	2	1	6	16	18	26	1-1
Career	.248	45-35	125	25	31	2	1	6	16	18	26	1-1

GoBEAR<u>C</u>ATS.com



KEVIN JOHNSON

Willard, Ohio » Willard

1B/LHP / 6-5 / 215 / L/L / Senior

2009 Season (Junior): Drafted by the Florida Marlins in the 38th round of the Major League Baseball First-Year Player Draft ... played in 21 games, splitting time between pitching and first base ... hit .207 with two RBI ... made 11 appearances on the mound, including seven starts ... finished with a 3-3 record and earned first win of the season against Bradley (3/7) after completing 6.0 shutout innings with four strikeouts ... struck out a career-high seven batters en route to second win of the season versus Miami (0H) (3/24).

2008 Summer: Played for the St. Cloud Riverbats in the Northwoods League ... claimed Rawlings Finest in Field Award with a .991 fielding percentage at first base for the Riverbats ... finished the summer with a .313 average, five home runs, and 34 RBI.

2008 Season (Sophomore): Started 59 games ... hit .249 for the year with seven home runs and 34 RBI ... had 13 multi-hit games and 10 multi-RBI games ... had two four-hit games versus Chicago State (3/2) and Georgetown (4/20) ... made five appearances as a pitcher, including four starts ... won three straight starts at Butler (4/16), vs. Morehead State (4/23), and vs. Mount St. Joseph (5/16) ... pitched 17.1 innings, struck out 10 batters and walked just five ... finished the season with a 3.63 ERA.

Summer 2007: Played for the Stark County Terriers of the Great Lakes League ... played in all-star game as a two-way player ... batted .404 in 21 games with three doubles, one triple and five RBI ... made nine pitching appearances, going 0-3 with a 3.63 ERA ... struck out 13 in 17.1 innings and held opponents to .200 batting average.

2007 Season (Freshman): Played in 20 games as a hitter (11 starts) and made nine appearances out of the bullpen ... earned all 11 starts in the month of May, earning eight hits and eight RBI during the stretch ... made big splash during first career start vs. Morehead State (5/2), going 2-for-4 with a home run and four RBI ... had three hits, including a pair of doubles, and two RBI in win over Miami (OH) on May 16 ... threw 10.1 innings out of the bullpen, striking out 11 ... turned in sparkling 3.1 perfect innings of relief with three strikeouts vs. Villanova (4/29) ... struck out career-high four in two innings against Butler (4/25).

High School: A two-time all-state selection, earning first-team honors as a senior at Willard High ... earned first-team all-conference selections all four years ... named a preseason all-American prior to senior year ... earned a pair of first-team all-district awards ... played in the district and Mizuno All-Star Games following senior season ... held a career average of .412 with 14 home runs and 109 RBI ... helped team to a district title and a regional runner-up during senior campaign ... was also a two-time all-conference and all-district selection in basketball. **Personal:** Born Dec. 3, 1987 ... son of Earl and Sue Johnson ... majoring in exploratory studies.

Honors: Bearcat Scholar (2007).

KEVIN JOHNSON'S CAREER HITTING STATISTICS

Year	Avg.	GP-GS	AB	R	Н	2B	3B	HR	RBI	BB	SO	SB-ATT
2007	.163	20-11	49	6	8	3	0	1	8	4	20	0-1
2008	.249	59-59	221	30	55	5	1	7	34	35	58	0-1
2009	.207	17-7	29	2	6	4	0	0	2	3	5	0-0
Career	.231	96-77	299	38	69	12	1	8	44	42	83	0-2

CAREER PITCHING STATISTICS

Year	ERA	W-L	App	GS	CG	SV	IP	Н	R	ER	BB	SO
2007	6.97	0-0	9	0	0	0	10.1	5	9	8	10	11
2008	3.63	3-0	5	4	0	0	17.1	23	8	7	5	10
2009	8.04	3-3	11	7	0	0	31.1	45	31	28	19	25
Career	6.56	6-3	25	11	0	0	59.0	73	48	43	34	46



NICK **JOHNSON**Delphos, Ohio » St. John's

RHP / 5-11 / 215 / R/R / Junior

2009 Season (Sophomore): Pitched in nine games, making one start ... finished the season pitching 9.1 innings, with eight strikeouts compared to one walk, and gave up 16 hits ... missed the final half of the season with an arm injury.

2008 Season (Freshman): Made 13 appearances, including eight starts ... pitched 46.2 innings and held a record of 3-2 ... went five-plus innings in four of his eight starts ... had 18 strikeouts on the season and went the season without giving up a home run ... pitched a season-high seven innings and gave up just two hits in the win over Ohio (3/26) ... earned first career win after going 5.1 innings and giving up just three hits against Chicago State (3/1) ... finished the year with a 4.05 ERA.

High School: A three-time all-conference first-team selection at Delphos St. John's High School ... twice named to the All-Ohio second team ... touted as area player of the year following junior and senior seasons ... held a career record of 17-5, with a 1.43 ERA and 273 strikeouts ... hurled two no-hitters as a prep ... listed No. 284 on *Baseball America*'s list of the Top-300 high school prospects in the nation ... also a two-time all-conference choice as a quarterback on the football field ... chosen MVP of the state championship game in 2005.

Personal: Born July 9, 1988 ... son of Jeff Johnson and Jane Hemker ... brother, Adam played baseball at Oakland University, while cousin Kris Moorman played at Ohio State ... majoring in exploratory studies.

NICK JOHNSON'S CAREER STATISTICS

Year	ERA	W-L	App	GS	CG	SV	IP	Н	R	ER	BB	SO
2008	4.05	3-2	13	8	0	0	46.2	53	27	21	17	18
2009	7.71	0-0	9	1	0	0	9.1	16	12	8	6	8
Career	4.66	3-2	22	9	0	0	56.0	69	39	29	23	26



BEACH BROOKS

Winter Haven, Fla. » Winter Haven » Daytona Beach CC

INF / 5-11 / 185 / R/R / Senior

2009 Season (Junior): Played in 36 games making 27 starts ... hit .242 with four home runs and 13 RBI ... added six doubles and scored 20 runs on the season ... collected five multi-hit games, including two three-hit games against Western Michigan (3/14) and Pittsburgh (3/22) ... knocked in a season-high three RBI on a 2-for-4 performance at St. John's (4/17) ... hit first home run as a Bearcat on March 15 versus Western Michigan and hit three home runs in a fourgame stretch from March 15 to March 22.

Prior to UC: Two-time all-district and all-region selection as a junior and a senior at Winter Haven High School ... all-state selection as a junior in high school ... high school team played in three consecutive state championships ... played two years at Daytona Beach Community College ... hit .275 with one home run and 23 RBIs during freshman season at Daytona Beach CC ... hit .340 with two home runs and 33 RBIs in 2008.

Personal: Born June 1, 1987 ... son of Beach and Carol Brooks ...majoring in operational management.



BROOKS' CAREER STATISTICS

Year	Avg.	GP-GS	AB	R	Н	2B	3B	HR	RBI	BB	SO 9	SB-ATT
2009	.242	36-27	91	20	22	6	0	4	13	13	33	0-0
Career	.242	36-27	91	20	22	6	0	4	13	13	33	0-0

17

LOGAN JACKSON

Lexington, Ky. » Tates Creek

INF / 6-1 / 211 / R/R / Freshman

High School: Four-year letterwinner at Tates Creek High School ... played five different positions, including catcher, third base, first base, pitcher, and shortstop ... first-team all-city performer his freshman and sophomore years ... second-team all-city and all-state his senior year ... finished with a career .428 batting average and 15 home runs.

Personal: Born, Aug. 28, 1990 ... son of Anna and David Jackson ... majoring in exploratory studies.



18

BRADEN KLINE

Warsaw, Ind. » Warsaw Community

C / 6-1 / 192 / R/R / Sophomore

2009 Summer: Played for the Richmond RiverRats of the Prospect League ... played in 28 games and drove in eight runs.

2009 Season (Freshman): Played in 10 games making two starts ... recorded first career hit on May 10 at West Virginia ... made first career start on May 5 against Ohio.

High School: Honorable mention all-Indiana selection as a senior ... three-time all-conference selection at Warsaw Community High School ... high school team won the sectional championship in 2006 ... played for the Indiana Bulls and were Mid-American National Champions.

Personal: Born Aug. 15, 1989 ... son of Ann and Barry Kline ... majoring in physical therapy.

KLINE'S CAREER STATISTICS

Year	Avg.	GP-GS	AB	R	Н	2B	3B	HR	RBI	BB	SO.	SB-ATT
2009	.125	10-2	8	1	1	0	0	0	0	1	3	0-0
Career	.125	10-2	8	1	1	0	0	0	0	1	3	0-0



20

SAM **SLAVIK**Coldwater, Ohio » Coldwater

RHP / 6-4 / 216 / R/R / R-Sophomore

2009 Summer: Made 10 appearances out of the bullpen for the Grand Lake Mariners of the Great Lakes League ... completed 16.1 innings of work while opponents hit only .203 against him.

2009 Season (Redshirt Freshman): Appeared in 14 games making two starts ... completed the season with a 4.76 ERA, marking the third best ERA on the squad ... struck out 22 batters and walked only 10 in 28.1 innings of work ... pitched a season-high 4.0 innings three times ... combined to pitch 5.2 innings of work in his last four outings and gave up just one earned run during that stretch ... struck out a season-high four batters on April 1 versus Indiana.

2008 Summer: Made eight starts for the Grand Lake Mariners of the Great Lakes League ... owned a 7.16 ERA in 36.2 innings.

2008 Season (Freshman): Redshirted.

High School: A two-year all-conference selection at Coldwater High School ... part of league championship teams as a freshman and sophomore ... held a record of 35-9 and a 1.42 ERA during last three summer seasons and two prep campaigns ... earned All-Ohio second-team plaudits in football during senior year ... served as treasurer of National Honors Society.

Personal: Born April 3, 1988 ... son of Bruce and Darlene Slavik ... majoring in biology.

SLAVIK'S CAREER STATISTICS

Year	ERA	W-L	Арр	GS	CG	SV	IP	Н	R	ER	BB	SO.
2009	4.76	1-0	14	2	0	1	28.1	35	18	15	10	22
Career	4.76	1-0	14	2	0	1	28.1	35	18	15	10	22



21

TYLER SMITH

Bryan, Ohio » Bryan » Ohio Wesleyan

RHP / 6-3 / 201 / R/R / Senior

2009 Season (Junior): Made 19 appearances and five starts ... struck out 40 batters compared to 19 walks in 51.1 innings of work ... went 15.0 consecutive innings without giving up a run spanning from March 14 to March 28 ... struck out a season-high nine batters in 5.0 innings en route to first win of the season versus Western Michigan (3/14) ... received a no-decision after pitching 4.1 innings and giving up one earned run in the regular-season finale versus Seton Hall (5/15) that UC eventually won, 6-5, to clinch a spot in the BIG EAST Conference Championship.

2008 Season (Sophomore): Made 13 appearances on the mound, including 12 starts ... pitched 52.2 innings and finished with a 4.27 ERA ... collected 50 strikeouts compared to 23 walks ... finished with a 3-3 record and gave up only four home runs ... pitched a career-best 8.0 innings and struck out a career-high 11 batters in a 7-4 win over Chicago State (3/2).

Summer 2007: Played for the Columbus All-Americans of the Great Lakes Summer League ... appeared in nine games, making five starts ... held a 3-1 record and a 4.56 ERA, with 21 strikeouts in 25.2 innings of work.

Ohio Wesleyan: Posted a 6-2 record and a 5.02 ERA during one season at OWU ... appeared in 15 games, drawing nine starts and hurling two complete games ... struck out 46 in 61 innings of work ... tossed six shutout innings, allowing three hits and striking out six to grab first career win against Ramapo (3/10) ... crafted a two-hit shutout with six strikeouts vs. Greenville (3/15) ... pitched a complete game with 12 strikeouts to beat Earlham (3/31) ... pitched 2.2 shutout innings of relief to earn the win over Mount St. Joseph in an NCAA Regional contest (5/17).

High School: Earned first-team all-conference and all-district honors as a senior at Bryan High School ... selected for a spot on the All-Mizuno Team in 2006 ... grabbed first-team all-conference honors in football and honorable mention in basketball as a senior ... went 4-4 with a 2.63 ERA and hit .380 as a prep.

Personal: Born Feb. 10, 1988 ... son of Mike and Denise Smith ... majoring in marketing

SMITH'S CAREER STATISTICS

Year	ERA	W-L	App	GS	CG	SV	IP	Н	R	ER	BB	SO
2007*	5.02	6-2	15	9	2	0	61.0	71	46	34	41	46
2008	4.27	3-3	13	12	0	0	52.2	51	29	25	23	50
2009	6.49	3-4	19	5	0	0	51.1	60	43	37	19	40
Career!	5.37	6-7	32	17	0	0	104.0	111	72	62	42	90

*Ohio Wesleyan University !Cincinnati totals only





JAKE **Proctor**

Cincinnati, Ohio » Oak Hills

OF / 6-2 / 207 / R/R / Freshman

High School: Three-sport athlete at Oak Hills High School ... accumulated 11 varsity letters, including four in baseball and basketball, and three in football ... named the Greater Miami Conference Player of the Year during his final year of baseball ... three-time all-conference selection ... first-team all-city performer his senior year ... first-team all-conference performer as a safety for the football team ... hit .453 with 46 RBI, 38 runs scored, and four home runs during senior season.

Personal: Born Dec. 15, 1990 ... son of Linda and Joe Vennemeyer and Harry Proctor ... majoring in secondary education.



KILEY **JONES**Louisville, Ky. » *Eastern*

INF / 6-0 / 209 / R/R / Sophomore

2009 Season (Freshman): Played in 21 games making 18 starts ... hit .220 on the season with two home runs and drove in 12 runs ... had two multi-hit games and three-multi-RBI games ... collected first career hit in a 3-for-5 performance and also drove in a season-high three runs at St. John's (4/19) ... belted first career home run on May 5 against Ohio.

High School: Three-time all-district, two-time all-region, and two-time first-team all-Kentucky at Eastern High School ... played in the 2007 Kentucky Junior All-Star Game ... a Top 50 prospect in the state of Kentucky as a senior ... holds 17 school records at Eastern High School ... owned a .415 career batting average and hit 20 career home runs, 63 career doubles, and drove in 157 career runs.

Personal: Born July 14, 1989 ... son of John and Nancy Jones ... majoring in sports administration

KILEY JONES' CAREER STATISTICS

Year	Avg.	GP-GS	AB	R	Н	2B	3B	HR	RBI	BB	SO :	SB-ATT
		21-18										
Career		22 0 1-18	59	4	13	2	0	2	10	12	19	0-0



THOMAS **GENTILE**Westerville, Ohio » St. Francis DeSales

LHP / 5-11 / 179 / L/L / Freshman

High School: First-team all state, all-district, and all-conference performer his senior year ... started the district championship game and earned the victory as a freshman ... holds school records in a season in ERA (0.77), strikeouts (130), and innings pitched (73.0) ... three-year letterwinner in football ... compiled a 22-2 record as a quarterback, including a 13-1 record his senior year.

Personal: Born April 16, 1991 ... son of Jim and Dana Gentile ... father Jim played baseball at Ohio State ... majoring in health sciences.



ANDREW **STRENGE** Yardley, Pa. » *Holy Ghost Prep*

RHP/ 6-1 / 179 / R/R / Freshman

High School: First-team all-Southeastern Pennsylvania his senior year ... first-team all-conference selection in his junior and senior seasons ... named Most Valuable Player in his conference during senior campaign ... two-time first-team *Courier Times* Golden Team selection during his junior and senior seasons ... finished his career with a 15-1 record, a 1.29 ERA, and 152 strikeouts.

Personal: Born Feb. 14, 1990 ... son of Michael and Theresa Strenge ... majoring in exploratory studies.



MARCUS **HEATH**Burghill, Ohio » Kinsman Badger

RHP/OF / 6-5 / 198 / R/R / Freshman

High School: Four-sport athlete at Badger High, where he earned 13 varsity letters, including four in baseball, four in golf, three in basketball, and two in soccer ... first-team all-conference performer in baseball all four years ... two-time league and district champion while splitting time between centerfield and pitcher ... finished his career with a .550 batting average and 25 home runs.

Personal: Born Oct. 12, 1990 ... son of Derek and Janelle Fumeroia ... majoring in criminal justice.



ANDREW **BURKETT**Crystal Lake, III. » *Prairie Ridge* » *Elgin CC*RHP 6-4 / 206 / R/R / Senior

2009 Summer: Owned a 2.48 ERA after pitching 29.0 innings for the St. Cloud Riverbats ... struck out 31 and walked 12 batters en route to a 1-2 record.

2009 Season (Junior): Made 24 appearances on the mound including one start ... finished with 38 strikeouts and 12 walks in 38.2 innings of work ... gave up just one earned run, struck out 12 and walked only one batter from March 10 to March 24 ... picked up first UC win on March 15 with 2.0 innings of scoreless relief ... struck out a season-high five batters in 2.0 innings of relief against Miami (OH) (3/24).

Prior to UC: All-conference and all-region selection at Prairie Ridge High School ... all-conference, all-region, and first-team Division II Junior College All-America selection ... Region 4 Pitcher of the Year for Elgin CC ... part of Elgin CC team that won a conference championship, regional championship, and sectional championship in 2008 ... Elgin CC finished fifth in the nation in 2008.

Personal: Born Nov. 23, 1987 ... son of Dan and Jeri Burkett ... majoring in criminal justice.

BURKETT'S CAREER STATISTICS

Year	ERA	W-L	App	GS	CG	SV	IP	Н	R	ER	BB	SO
2009	6.75	2-2	24	1	0	1	38.2	44	34	29	12	38
Career	6.75	2-2	24	1	0	1	38.2	44	34	29	12	38

30 GoBEAR<u>C</u>ATS.coм





BRIAN GARMAN

Wapakoneta, Ohio » Wapakoneta

LHP / 5-11 / 202 / L/L / Senior

2009 Summer: Played for the Brainerd Lakes Area Lunkers of the Northwoods League ... made five starts and threw one complete game ... finished with a 2-2 record and had an ERA of 4.86.

2009 Season (Junior): Made 17 appearances on the season including 11 starts ... went five-plus innings in six of 11 starts ... struck out 51 men and walked 25 in 62.1 innings of work ... top performance came on March 14, going 7.2 innings and giving up six hits and one unearned run against Western Michigan ... went 7.0 innings giving up just two earned runs in a win over Rutgers (3/27) ... picked up fourth win of the season after giving up six hits, three earned runs, and striking out a career-high nine batters in a 6-3 win over Villanova (4/26).

Summer 2008: Played for the Lima Locos of the Great Lakes League ... started eight games and ranked seventh in the league in opponent batting average (.214) ... made nine appearances and finished with a 1-3 record and a 3.12 ERA.

2008 Season (Sophomore): Made 15 appearances, including nine starts ... struck out 39 batters and gave up just 18 walks in 53.1 innings of work and finished with a 5-3 record ... struck out a season-high seven batters vs. Marshall (3/5) ... pitched five innings or more in final four starts of the season ... pitched 6.1 innings, struck out five, gave up six hits, and earned the win against South Florida (5/23) to propel Cincinnati into the BIG EAST Championship game.

Summer 2007: Played for the Lima Locos of the Great Lakes League ... named to all-league second team after leading GLCSL with 50 strikeouts ... posted a 3-1 record and a 2.66 ERA in nine starts ... limited opponents to a .233 batting average.

2007 Season (Freshman): Made 14 appearances, including first-ever start against Morehead State (5/2) ... earned win vs. Eagles with four solid innings ... posted career-high three strikeotus in 1.1 innings against Villanova (4/28) ... tallied 15 strikeouts in 21 innings of work.

High School: A second-team All-Ohio selection as a senior at Wapakoneta High ... named conference, district and county player of the year in 2006 ... a three-time all-conference selection ... tabbed MVP of Western Buckeye League All-Star Game ... holds school record for career wins (17) and lowest ERA (2.01), along with single season marks for stikeouts (99) and ERA (0.92) ... holds the second-longest streak in Ohio with 34 consecutive scoreless innings.

Personal: Born July 19, 1988 ... son of Ron and Pam Garman ... majoring in criminal justice.

Honors: Topcat Scholar (2007), Bearcat Scholar (2007).

GARMAN'S CAREER STATISTICS

Year	ERA	W-L	App	GS	CG	SV	IP	Н	R	ER	BB	SO
2007	9.00	1-2	14	1	0	0	21.0	33	23	21	16	15
2008	6.24	5-3	15	9	0	0	53.1	65	40	37	18	39
2009	9.24	4-7	17	11	0	0	62.1	97	66	64	25	51
Career	8.03	10-12	46	21	0	0	136.2	195	129	122	59	105



CRAMER **DETHY**

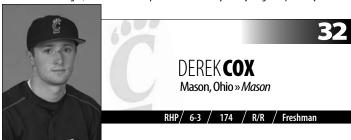
Loveland, Ohio » Kings

C / 5-10 / 167 / R/R / R-Freshman

2009 Season (Freshman): Redshirted.

High School: Three-time first-team all-conference selection ... three-time Defensive Player of the Year selection ... team Most Valuable Player and an all-city Prep All-Star during senior season ... played on two-time WWBA National Champion Midland Redskins ... owned a fielding percentage of 1.000 over final three seasons at Kings High School.

Personal: Born Aug. 2, 1989 ... son of Stephen and Traci Dethy ... majoring in Exploratory Studies.



High School: Three-sport athlete at Mason High ... participant in the East/West Baseball All-Star game his senior year ... helped team compile an overall record of 36-19 during his junior and senior seasons ... graduated cum laude.

Personal: Born Jan. 17, 1991 ... son of Terry and Adrienne Cox ... majoring in business administration.



2009 Season (Junior): Redshirted.

Prior to UC: Played on a Glen Este High School team that won a league and sectional title in 2005 ... two-time recipient of Cy Young Award for high school team and also received the Cy Young Award in 2005 from the conference ... during sophomore season at Wabash CC, pitched 85.1 innings and struck out 96 batters, while only walking 35.

Personal: Born Nov. 27, 1987 ... son of Walt and Toni Godfrey ... majoring in criminal justice.



2009 Season (Junior): Made 16 appearances, all out of the bullpen ... finished the campaign with 14 strikeouts and 10 walks in 23.2 innings ... picked up first win at UC after throwing 4.2 innings and striking out three against Xavier (3/11) ... also earned wins at Kentucky (3/25) and versus Ohio (5/5) ... finished with a perfect 3-0 record on the season.

Prior to UC: First-team all-Ohio selection as a junior at North Royalton High School ... named to the all-county team and was the *Cleveland Plain Dealer* Player of the Year as a junior ... helped North Royalton to three conference championships.

Personal: Born Aug. 21, 1987 ... son of Paul and Linda Glozer ... majoring in economics.

GLOZER'S CAREER STATISTICS

Year	ERA	W-L	App	GS	CG	SV	IP	Н	R	ER	BB	SO
2009	5.70	3-0	16	0	0	0	23.2	23	19	15	10	14
Career	5.70	3-0	16	0	0	0	23.2	23	19	15	10	14

GOBEARCATS.com





JAMES **JONES**

Kings Mills, Ohio » Kings

LHP / 6-4 / 202 / L/L / Freshman

High School: Three-year letterwinner in baseball ... earned first-team all-conference honors his senior year and second-team honors his junior year.

Personal: Born, Jan. 7, 1991 ... son of Vince and Kelly Jones ... majoring in business.



ANTHONY**HOWARD**Cincinnati, Ohio » Walnut Hills

OF / 6-0 / 173 / R/R / R-Freshman

High School: Two-sport athlete at Walnut Hills High School ... led the league in stolen bases during junior campaign and was a two-time first-team all-conference selection ... hit .380 for his career during high school and broke the school record for home runs and stolen bases.

Personal: Born August 3, 1990 ... son of Vickie Jones ... majoring in marketing.



42

NICK **ROHLFS**Loveland, Ohio » Moeller

C / 6-0 / 197 / R/R / Junior

2009 Season (Sophomore): Played in 28 games making 21 starts ... hit .226 with one home run and 12 RBI ... missed the last half of the season due to an injury ... had two multi-hit games and two multi-RBI games ... went a perfect 3-for-3 at Pittsburgh (3/20) ... hit lone home run of the season on March 22 in 9-5 win over Pittsburgh ... went 3-for-5 at the plate and drove in a careerhigh five RBI in an ESPNU nationally-televised come-from-behind win over Louisville (4/5).

2008 Summer: Played for the Kentucky Royals.

2008 Season (Freshman): Saw action in nine games, making five starts ... finished the season with a .238 average and had four RBI and three runs scored ... hit first career home run at 0hio (4/22) ... collected a season-high three hits and drove in a season-high tying two runs at 0hio (4/22) ... tied season-high with two RBI versus Mount St. Joseph (5/6).

High School: Tallied four doubles and five RBI as a senior at Moeller High School ... part of a team that was ranked No. 1 in the state prior to tournament... won a pair of league crowns ... honored with the Moeller's Leader Award following senior campaign ... received the Crusader Award during freshman year.

Personal: Born Nov. 6, 1988 ... son of Mike and Lindsay Rohlfs ... cousin Dan Feichtner played baseball at UC in 1996-97 ... majoring in biology.

ROHLF'S CAREER STATISTICS

Year	Avg.	GP-GS	AB	R	Н	2B	3B	HR	RBI	BB	SO	SB-ATT
2008	.238	9-5	21	3	5	0	0	1	4	2	3	1-1
2009	.226	28-21	62	9	14	3	0	1	12	7	13	1-1
Career	.229	37-26	83	12	19	3	0	2	16	9	16	2-2



JASON **PASCUZZI** Strongsville, Ohio » *Strongsville*

LHP / 6-1 / 169 / R/L / Freshman

High School: Helped lead team to a state championship his freshman year and a regional runner-up his sophomore year ... two-time All-Northeast Ohio Conference performer ... 2008 CABA World Series Most Valuable Pitcher ... 2009 Rawlings Perfect Game Central Region Preseason Team honorable mention ... 2009 *ESPN Rise* All-Northeast Ohio Preseason team ... three-time Academic All-Northeast Ohio Conference ... in 79 career innings pitched, he posted an ERA of 1.42, struck out 86, and won 11 qames.

Personal: Born June 11, 1990 ... son of Mike and Marcia Pascuzzi ... majoring in mechanical engineering.



CORY **HOUGH**Springboro, Ohio » *Springboro*

LHP/1B / 6-0 / 186 / L/L /Sophomore

2009 Season (Freshman): Played in 32 games, making 20 starts as a pitcher and first baseman ... hit .198 with three home runs and nine RBI ... recorded first hit in first career game against Ohio State (2/22) ... posted two multi-hit and multi-RBI games ... hit first career home run on April 29 versus Xavier ... both multi-hit games came in back-to-back games at West Virginia (5/10) and at Ohio (5/12) ... made four appearances on the mound, including two starts ... picked up first career save with 3.0 innings of relief against Bradley on March 7.

High School: Three-time second-team all-Ohio selection ... named all-area three times, including Dayton area Player of the Year as a senior ... conference Player of the Year as a senior ... named a TPX Preseason All-American prior to senior season ... part of Springboro team that won two league titles and two sectional championships.

Personal: Born Nov. 10, 1989 ... son of Jim and Jackie Hough ... majoring in sports administration.

HOUGH'S CAREER STATISTICS

Year	Avg.	GP-GS	AB	R	Н	2B	3B	HR	RBI	BB	S0	SB-ATT
2009	.198	32-20	86	10	17	2	0	3	9	13	18	0-0
Career	.198	32-20	86	10	17	2	0	3	9	13	18	0-0



CHRIS**McELROY**Middletown, Ohio » Monroe

RHP/ 6-4 / 201 / R/R / Freshman

High School: Three-year letterwinner at Monroe High School ... first-team all-league and all-district his senior year ... earned second-team all-conference as a catcher his junior year ... helped lead team to league championships his sophomore and senior seasons, and was a district champion and Sweet 16 finalist his sophomore season ... as a pitcher, he compiled a record of 8-0 during his final season.

Personal: Born, Dec. 22, 1990 ... son of Jamie and Karl Walker ... majoring in exploratory studies.





BRIAN **SAND**

Cincinnati, Ohio » Oak Hills

RHP/ 6-3 / 210 / R/R / R-Junior

2009 Summer: Helped the Cincinnati Steam win a second straight Great Lakes Summer League Championship ... made seven appearances, including five starts ... registered a 3.93 ERA and owned a 3-0 record ... threw two complete games and pitched 34.1 innings for the season ... did not give up a home run in 133 at-bats.

2009 Season (Sophomore): Made 22 appearances, including four starts ... struck out 22 and walked 11 in 37.0 innings ... pitched at least 3.0 innings six times ... struck out a season-high four batters at Ohio (5/5) ... gave up one hit or less in 10 of 22 appearances.

Summer 2008: Played for the Cincinnati Steam of the Great Lakes League ... named a GLSCL all-star ... ranked 10th in the GLSCL with a 2.40 ERA ... finished with a 4-0 record in seven starts and struck out 31 batters, while walking just nine in 30.0 innings of work.

2008 Season (Redshirt Freshman): Made 18 appearances out of the bullpen in first season of collegiate competition ... made collegiate debut with a shutout inning vs. Bowling Green (3/12) ... earned first career win with 3.2 innings of work against Toledo (3/25) ... pitched three shutout innings, allowing just one hit at Wright State (4/9) ... struck out two hitters in two of last three appearances of season.

Summer 2007: Played for JB Yeager of the American Legion League.

2007 Season (Freshman): Redshirted as a true freshman.

High School: Awarded two varsity letters at Oak Hills High ... named team's most improved player as a senior ... held a 3-1 career record with a 4.20 ERA ... struck out 24 in 29 innings of work ... graduated in top five percent of high school class.

Personal: Born Aug. 30, 1988 ... son of Don and Rebecca Sand ... chosen for the Lindner Honors PLUS business program at UC ... majoring in accounting.

Honors: Topcat Scholar (2007), Bearcat Scholar (2007).

SAND'S CAREER STATISTICS

Year	ERA	W-L	App	GS	CG	SV	IP	Н	R	ER	BB	SO
2008	6.43	1-0	18	0	0	0	21.0	32	16	15	6	12
2009	6.08	0-1	22	4	0	0	37.0	55	34	25	11	22
Career	6.21	1-1	40	4	0	0	58.0	87	50	40	17	34





RHP/ 6-5 / 233 / R/R / Freshman

48

High School: Four-year letterwinner in baseball at Covington Catholic... earned first-team all-Kentucky honors as a senior ... two-time *Cincinnati Enquirer* All-Stars first-team honoree ... three-time 35th District Champion ... team compiled a 110-37-1 record in his four years ... finished career with a 17-3 record as a pitcher, including 12-0 his senior year ... hit .367 for his career with 137 RBI.

Personal: Born, Oct. 31, 1990 ... son of Bill and Amy Isler ... majoring in accounting.



DAN **JENSEN**Centerville, Ohio » Centerville » Sindair

RHP/ 6-8 / 220 / R/R / Junior

2009 Summer: Played for the Mat-Su Miners of the Alaskan League ... helped Mat-Su capture the Alaskan League title ... finished with a 1.89 ERA and owned a 1-0 record ... struck out 23 and walked only four batters in 19.0 innings of work.

2009 Season (Sophomore): Made 25 appearances out of the bullpen ... posted a 4.60 ERA, which was second best on the squad ... struck out 18 and walked 13 in 31.1 innings ... picked up first UC win on Feb. 27 at Davidson after throwing 2.1 innings of relief without relinquishing a hit ... struck out a season-high four batters in 1.2 innings of relief against Notre Dame (4/11) ... also picked up wins versus Dayton (3/10) and at St. John's (4/17).

Prior to UC: All-Ohio, all-league, and all-area selection as a senior ... during final season at Centerville, owned a 0.70 ERA ... had a 3.90 ERA during one season at Sinclair CC ... Centerville team won league and district titles in 2007.

Personal: Born July 25, 1989 ... son of Phil and Jennifer Jensen.

JENSEN'S CAREER STATISTICS

Year	ERA	W-L	App	GS	CG	SV	IP	Н	R	ER	BB	SO
2009	4.60	3-4	25	0	0	0	31.1	35	18	16	13	18
Career	4.60	3-4	25	0	0	0	31.1	35	18	16	13	18



GoBEAR<u>C</u>ATS.com



2010 OPPONENTS

FLORIDA ATLANTIC FEB. 19-21 **FAU STADIUM**

Location	Boca Raton, Fla.
Enrollment	2 6,000
	Owls
Conference	SunB elt
Home Field	FAU Stadium (2,000)
Press Box	(561) 756-0653
Head Coach	John McCormack (Lynn '90)
Record at School (Y	rs.) 30-26 (1)
Overall Record (Yrs.	.) Same
2009 Record	30-26
2009 Conference Re	ecord/Finish 12-17/8th
Baseball SID	Jared Smith
Office	(561) 702-5537
Email	jsmit295@fau.edu
Website	fausports.com

PENN STATE FEB. 26 **AL LANG STADIUM**

Location State College, Pa.
Enrollment4 4,112
Nickname Nittany Lions
Conference B ig Ten
Home Field Medlar Field at Lubrano Park (5,406)
Press Box (814) 865-2552
Head Coach Robbie Wine (Oklahoma St. '02)
Record at School (Yrs.) 131-146 (5)
Overall Record (Yrs.) Same
2009 Record
2009 Conference Record/Finish 8-16/8th
Baseball SID Justin LaFleur
Office (814) 865-1757
Email jal47@psu.edu
Website gopsusports.com

PURDUE FEB. 27 **JACK RUSSELL STADIUM**

Location West Lafeyette, Ind.
Enrollment40,090
Nickname Boilermakers
Conference B ig Ten
Home FieldLambert Field (1,100)
Press Box (765) 494-1522
Head Coach Doug Schreiber (Purdue '86)
Record at School (Yrs.) 310-304 (11)
Overall Record (Yrs.) Same
2009 Record
2009 Conference Record/Finish 11-12/6th
Baseball SID Matt Rector
Office(765) 494-3196
Email recter@purdue.edu
Website purduesports.com

OHIO STATE FEB. 28 NAIMOLI COMPLEX

Location	Columbus, Ohio
Enrollment	5 5,014
Nickname	Buckeyes
Conference	B ig Ten
Home Field E	Bill Davis Stadium (4,450)
Press Box	(614) 292-0021
Head Coach	Bob Todd (Missouri '71)
Record at School (Yrs.)) 873-454-2 (22)
Overall Record (Yrs.)	997-536-2 (26)
2009 Record	42-19
2009 Conference Reco	ord/Finish 18-6/1st
Baseball SID	Jerry Emig
Office	(614) 688-0343
Email	emig.2@osu.edu
Website	OhioStateBuckeyes.com

YOUNGSTOWN STATE MARCH 5-7 MARGE SCHOTT STADIUM

Location	. Youngstown, 0 hio
Enrollment	1 4,682
Nickname	Penguins
Conference	Horizon League
Home Field East	twood Field (6,000)
Press Box	(330) 750-1818
Head Coach Rich Pasquale	(Francis Marion '91)
Record at School (Yrs.)	39-68 (2)
Overall Record (Yrs.)	123-140-1 (6)
2009 Record	16-35
2009 Conference Record/Fir	nish 10-14/6th
Baseball SID	John Vogel
Office	(330) 941-1480
Email	javogel@ysu.edu
Website	YSUsports.com

LEMOYNE MARCH 10 MARGE SCHOTT STADIUM

٠,
Y.
00
ns
nt
ld
/A
7)
0)
8)
23
/A
ne
12
lu
m

NIAGARA MARCH 12-14 MARGE SCHOTT STADIUM

MINITE SCHOLL STADIOM
Location Niagara, N.Y.
Enrollment
Nickname Purple Eagles
Conference Metro Atlantic Athletic
Home Field Sal Maglie Stadium (4,000)
Press BoxN/A
Head Coach. Rob McCoy (Dakota Wesleyan '02)
Record at School (Yrs.) 20-25 (1)
Overall Record (Yrs.) Same
2009 Record 20-35
2009 Conference Record/Finish 14-10/5th
Baseball SID Kevin Carver
Office (716) 286-8586
Email kcarver@niagara.edu
Website purpleagles.com

TOLEDO MARCH 19-21 MARGE SCHOTT STADIUM

MANGE SCHOLL STADIOM
LocationToledo,0 hio
Enrollment2 3,064
Nickname Rockets
Conference Mid-American Conference
Home Field Baseball Complex at Scott Park (1,000)
Press Box (419) 530-3089
Head Coach Cory Mee (Notre Dame '92)
Record at School (Yrs.) 129-189 (6)
Overall Record (Yrs.) Same
2009 Record 24-30
2009 Conference Record/Finish 14-12/2nd West
Baseball SID Brian DeBenedictis
Office(419) 530-4919
Email brian.debenedictis@utoledo.edu
Website utrockets.com

BUTLER MARCH 23 **BULLDOG PARK**

Location Indianapolis, Ind.
Enrollment4,200
Nickname Bulldogs
Conference Horizon League
Home Field Bulldog Park (500)
Press Box (317) 828-9312
Head Coach Steve Farley (Minnesota '81)
Record at School (Yrs.)440-536-1 (19)
Overall Record (Yrs.) 493-581-1 (21)
2009 Record
2009 Conference Record/Finish 6-20/7th
Baseball SID Josh Rattray
Office(317) 940-9994
Email jrattray@butler.edu
Website butlersports.com

DAYTON MARCH 24 TIME WARNER CABLE STADIUM

Location	Dayton, Ohio
Enrollment	7,700
Nickname	Flyers
Conference	Atlantic 10
Home Field Time Warner Cable	e Stadium (2,000)
Press Box	(937) 229-2255
Head Coach Tony Vittor	io (Hanover '88)
Record at School (Yrs.)	249-248 (11)
Overall Record (Yrs.)	473-446 (18)
2009 Record	38-19
2009 Conference Record/Finish	21-6/1st
Baseball SID	Seth liames
Office	(937) 229-4419
Email iiamesse@not	tes.udayton.edu
Website Da	aytonFlyers.com
	Enrollment

VILLANOVA MARCH 26-28 VILLANOVA BALLPARK AT PLYMOUTH

VILLANOVA	DALLI AIRK AL I LIMOUTI
Location	Villanova,P a.
Enrollment	
Nickname	Wildcats
Conference	BIG EAST
Home Field	. Villanova Ballpark at Plymouth (750)
Press Box	(860) 490-6398
Head Coach	Joe Godri (Pittsburgh '90)
Record at Sch	ool (Yrs.)211-204-3 (8)
Overall Record	d (Yrs.) Same
2009 Record	22-28
2009 Confere	nce Record/Finish 6-20/12th
Baseball SID	David Berman
Office	(610) 519-4122
Email	david.berman@villanova.edu
Website	villanova.com

KENTUCKY MARCH 30 MARGE SCHOTT STADIUM

LocationLexington, Ky.
Enrollment2 7,000
Nickname Wildcats
ConferenceS outheastern
Home Field Cliff Hagan Stadium (3,000)
Press Box (859) 257-9011
Head Coach Gary Henderson (San Diego St. '84)
Record at School (Yrs.)
Overall Record (Yrs.) Same
2009 Record
2009 Conference Record/Finish 12-18/9th
Baseball SID Brent Ingram
Office(859) 257-3838
Email brent.ingram@uky.edu
Website UKathletics.com

USF APRIL 1-3 MARGE SCHOTT STADIUM

Location Tampa,F la.
Enrollment4 6,174
Nickname Bulls
Conference BIG EAST
Home Field Red McEwen Field (1,500)
Press Box (330) 883-9506
Head CoachLelo Prado (Tampa '85)
Record at School (Yrs.)
Overall Record (Yrs.) 697-503-2 (20)
2009 Record
2009 Conference Record/Finish 18-9/2nd
Baseball SID Brad Borghetti
Office(813) 974-4029
Email bborghetti@admin.usf.edu
Website GoUSFBulls.com

MOREHEAD STATE APRIL 7 MARGE SCHOTT STADIUM

Location	Morehead, K y.
Enrollment	
Nickname	Eagles
Conference	Ohi o Valley
Home Field	Allen Field (1,200)
Press Box	(606) 783-5309
Head Coach	Jay Sorg (Morehead State '94)
Record at School	(Yrs.)38-65 (2)
Overall Record (Y	rs.) Same
2009 Record	20-32
2009 Conference	Record/Finish 12-10/3rd
Baseball SID	Nick VanDemark
Office	(606) 783-5481
Email n.van	demark@moreheadstate.edu
Website	MSUEagles.com

SETON HALL APRIL 9-11 **OWEN T. CARROLL FIELD**

OWEN IN CANNOLL LILLED	
Location South Orange, N.J.	
Enrollment9,700	
Nickname Pirates	
Conference BIG EAST	
Home Field Owen T. Carroll Field (1,000)	
Press Box (973) 670-2752	
Head Coach Rob Sheppard (Seton Hall '92)	
Record at School (Yrs.)132-176-1 (6)	
Overall Record (Yrs.)Same	
2009 Record	
2009 Conference Record/Finish 13-14/9th	
Baseball SID Joe Montefusco	
Office(973) 761-9493	
Email joseph.montefusco@shu.edu	
Website shupirates.com	

WRIGHT STATE APRIL 13 + MAY 2-5 MCKIE FIELD AT HAYDEN PARK MARGE SCHOTT STADIUM * NISCHWITZ STADIUM

11154111	TIL DIADION
Location	Dayton, Ohio
Enrollment	17,622
Nickname	Raiders
	Horizon League
Home Field	Nischwitz Stadium (750)
	N/A
Head Coach	. Rob Cooper (Miami, Fla. '94)
Record at School	(Yrs.) 157-135 (4)
Overall Record (Yi	rs.) Same
2009 Record	33-30
2009 Conference	Record/Finish 14-12/7th
BaseballSI D	TBA
Office	TBA
Email	TBA
Website	wsuraiders.com

ST. JOHN'S APRIL 16-18 MARGE SCHOTT STADIUM

Location	Queens, N.Y.
Enrollment	2 0,352
Nickname	Red Storm
Conference	BIG EAST
Home Field Jack Kais	ser Stadium (3,500)
Press Box	(718) 990-2724
Head Coach Ed Blankme	yer (Seton Hall '76)
Record at School (Yrs.)	470-285-3 (14)
Overall Record (Yrs.)	Same
2009 Record	30-22
2009 Conference Record/Fir	nish 16-11/4th
Baseball SID	Tim Brown
Office	(718) 990-1521
Email bro	wnt1@stjohns.edu
Website Re	dStormSports.com

OHIO APRIL 20 VA MEMORIAL STADIUM

Location	Athens, Ohio
Enrollment	2 8,751
Nickname	Bobcats
Conference	Mi d-American
Home Field Bol	b Wren Stadium (4,000)
Press Box	(740) 593-0526
Head Coach	. Joe Carbone (Ohio '70)
Record at School (Yrs.).	614-520-2 (21)
Overall Record (Yrs.)	Same
2009 Record	29-24
2009 Conference Record	d/Finish 18-9/7th
Baseball SID	Jason Corriher
Office	(740) 593-1298
	corriher@ohio.edu
Website	ohiobobcats.com

NOTRE DAME APRIL 23-25 FRANK ECK STADIUM

Location No	otre Dame, Ind.
Enrollment	8 ,371
Nickname	Fighting Irish
Conference	BIG EAST
Home Field Frank Eck S	tadium (2,500)
Press Box (574) 631-9018
Head Coach Dave Schrage	(Creighton '83)
Record at School (Yrs.)	97-72-1 (3)
Overall Record (Yrs.)	573-625-1 (22)
2009 Record	36-23
2009 Conference Record/Finish.	15-12/5th
Baseball SID	Aichael Bertsch
Office(574) 631-8642
Emailmb	ertsc1@nd.edu
Website	und.com

XAVIER APRIL 27-28 HAYDEN FIELD • MARGE SCHOTT STADIUM

1AY DEN FIELD	* MAKGE SCHOTT STADIUN
Location	Cincinnati, Ohio
Enrollment	6,700
Nickname	Musketeers
Conference	Atlantic 10
Home Field	Hayden Field (500)
Press Box	(513) 532-2781
Head Coach	Scott Googins (Ohio Wesleyan '92)
Record at School	ol (Yrs.) 114-120 (4)
Overall Record	(Yrs.) Same
2009 Record	39-21
2009 Conference	e Record/Finish 18-9/3rd
Baseball SID	Jenna Willhoit
Office	(513) 745-3961
Email	willhoitj@xavier.edu
Website	GÓXAVIER.com

WEST VIRGINIA APRIL 30 - MAY 2 MARGE SCHOTT STADIUM

Location Morgantown, W. Va.
Enrollment2 8,839
Nickname Mountaineers
Conference BIG EAST
Home Field Hawley Field (1,500)
Press Box (304) 293-5988
Head Coach Greg Van Zant (West Virginia '84)
Record at School (Yrs.) 450-362-1 (16)
Overall Record (Yrs.) Same
2009 Record 37-18
2009 Conference Record/Finish 17-10/3rd
Baseball SIDSteve Stone
Office(304) 293-2821
Email steve.stone@mail.wvu.edu
Website MSNsportsNET.com

CONNECTICUT MAY 8-9 J.O CHRISTIAN FIELD

J.O CHRISTIAN FILLD									
Location	Storrs, Conn.								
Enrollment	29,383								
Nickname	Huskies								
Conference	BIG EAST								
Home Field	J.O. Christian Field								
Press Box	(860) 486-2018								
Head Coach	Jim Penders (UConn '94)								
Record at School (Yrs.) 196-148-2 (6)								
Overall Record (Yrs.)	Same								
2009 Record	36-24								
2009 Conference Reco	ord/Finish 14-13/6th								
Baseball SID	Kristen Altieri								
Office	(860) 486-3531								
Email k	risten.altieri@uconn.edu								
Website	UConnHuskies.com								

MIAMI (OH) MAY 11-12 MCKIE FIELD AT HAYDEN PARK * MARGE SCHOTT STADIUM

Location	Oxford, Ohio
Enrollment	1 5,766
Nickname	RedHawks
Conference	Mi d-American
Home Field McKie Field	l at Hayden Park (1,000)
Press Box	(513) 529-4331
Head Coach Dan	Simonds (Davidson '87)
Record at School (Yrs.)	113-110 (4)
Overall Record (Yrs.)	132-145 (5)
2009 Record	30-25
2009 Conference Record/	Finish 15-12/4th East
BaseballS ID	Michael Weisman
Office	(513) 529-1601
Emailw	eismamh@muohio.edu
Website	MURedHawks.com

PITTSBURGH MAY 14-16 MARGE SCHOTT STADIUM

MININGE SCHOLL STADIOM							
Location Pittsburgh, Pa.							
Enrollment3 3,574							
Nickname Panthers							
Conference BIG EAST							
Home Field Trees Field (500)							
Press BoxN/A							
Head Coach Joe Jordano (Westminster '85)							
Record at School (Yrs.) 328-292-2 (12)							
Overall Record (Yrs.) 611-410-2 (22)							
2009 Record 28-21							
2009 Conference Record/Finish 13-13/7th							
Baseball SID Mendy Nestor							
Cell (412) 849-9470							
Email mnestor@athletics.pitt .edu							
Website pittsburghpanthers.com							

GEORGETOWN MAY 20-22 MARGE SCHOTT STADIUM

MAKGE SCHUTT STADIUM
Location Washington, D.C.
Enrollment1 5,318
Nickname Hoyas
Conference BIG EAST
Home Field Shirley Povich Field (1,500)
Press Box (267) 304-2440
Head Coach Pete Wilk (Rollins '87)
Record at School (Yrs.) 201-387 (11)
Overall Record (Yrs.) Same
2009 Record 17-34
2009 Conference Record/Finish 8-18/10th
Baseball SID Drew Wiseman
Office (202) 687-6591
Email caw67@georgetown.edu
Website guhoyas.com

2010 BIG EAST CHAMPIONSHIP

MAY 26-30, 2010/CLEARWATER, FLA.

The BIG EAST Conference announced in July of 2009 that Bright House Networks Field will host the 2010 and 2011 BIG EAST Baseball Championship after serving as host in 2006, 2008, and 2009.

Regarded as one of the top minor league playing facilities in the nation, Bright House Networks Field serves as the spring training site for the Phillies, and it has housed the Phillies' Florida State League affiliate Clearwater Threshers since the facility opened in 2004.





UC SERIES VS. ALL OPPONENTS (SINCE 1958)

	W	L	T	First	Las
Akron	8	5	0	1988	2006
Alabama	0	3	0	2004	2004
Alice Lloyd	2	0	0	1992	1992
Arkansas State	0	1	0	1962	1962
Army	1	0	0	1969	1969
Ashland	5	3	0	1972	199
Auburn	0	1	0	1971	197
Austin Peay	2	5	0	1979	200
Ball State	13	11	1	1960	200
Bellarmine	18	9	0	1967	199
Belmont	1	1	0	1988	198
Bethune-Cookman	1	0	0	1993	199
Bluefield State	1	0	0	1993	199
Bowling Green	11	30	0	1963	200
Bradley	23	17	0	1958	200
Brooklyn	2	0	0	1973	197
Brown	2	0	0	1974	197
Butler	18	9	0	1971	200
Capital	0	1	0	1983	198
Carson-Newman	1	0	0	1985	198
Central Michigan	3	3	0	1975	197
Central State	12	2	0	1962	198
Charleston Southern	11	0	0	1999	199
Charleston (WV)	11	0	0	1987	198
Charlotte	15	14	0	1996	200
Chicago State	6	2	0	1982	200
Clemson	1	1	0	1980	198
Cleveland State	22	2	0	1975	200
Coastal Carolina	11	1	0	1977	197
Columbus (Ga.)	5	3	0	1972	197
Connecticut	5	5	0	2006	200
Cornell	11	2	0	1980	199
Cumberland	2	4	0	1970	199
Dartmouth	2	1	0	2007	200
Davidson	2	2	0	1998	200
Dayton	68	32	0	1959	200
Denison	3	2	0	1983	199
Detroit	0	2	0	1977	200
Drake	11	0	0	1958	196
Duke	10	7	0	2000	200
Duquense	2	0	0	1994	199
East Carolina	3	8	1	2002	200
East Tennessee State	1	0	0	1985	198
Eastern Kentucky	25	29	0	1962	200
Eastern Michigan	3	3	0	1974	198
Elon	0	1	0	1964	196
Erskine	1	0	0	1989	198
Ferris State	3	0	0	1987	199
Florida	0	3	0	2006	200
Florida Atlantic	0	6	0	2005	200
Florida Southern	2	0	0	1959	195
Florida State	2	21	0	1978	199
Furman	3	2	0	1984	200
Georgetown	6	3	0	2006	200
Georgetown (KY)	1	0	0	1985	198
Georgia Tech	0	5	0	1978	199
Hanover	23	5	0	1958	199
Heidelberg	1	1	0	1989	198
High Point	2	1	0	2006	200

2 (2INCE 13	958)				
	W	L	Ţ	First	Last
Houston	7	24	0	1958	2005
Indiana	4	11	0	1962	2009
Indiana-SE	1	1	0	1989	1989
Indiana State	2	10	0	1977	1990
Illinois	2	2	0	1985	1985
Illinois-Chicago	11	0	0	2000	2000
Illinois College	1	0	0	1979	1979
Illinois State	0	1	0	1998	1998
IPFW	11	1	0	1985	1985
IUPUI	2	0	0	1995	1995
<u>Jacksonville</u>	1	1	0	1965	1974
Jacksonville AFB	1	0	0	1961	1961
Kent State	4	4	0	1968	2005
Kentucky	11	29	0	1968	2009
Kentucky State	5	1	0	1978	2005
Kentucky Wesleyan	1	1	0	1973	1973
Kenyon	1	0	0	1958	1958
LeMoyne	Firs	tMe eting]	2010	2010
Lewis	2	0	0	1983	1983
Lincoln	1	0	0	1979	1979
Louisville	68	72	0	1964	2009
Loyola (La.)	1	0	1	1966	1966
Marian	4	2	0	1971	1991
Marshall	19	10	0	1967	2008
Memphis	28	55	0	1962	2005
Miami (Fla.)	0	6	0	1969	2008
Miami (Ohio)	31	45	1	1958	2009
Michigan	1	2	0	1961	2009
Michigan State	2	3	0	1969	1971
Morehead State	29	22	0	1971	2009
Mount St. Joseph	4	0	0	1998	2008
Murray State	1	0	0	1962	1962
Nebraska	0	1	0	1998	1998
Niagara	4	3	0	2006	2008
Nicholls State	2	0	0	1966	1966
North Carolina A&T	4	2	0	2006	2007
North Carolina State	3	4	0	1995	2001
Northwestern	1	5	0	1972	1992
Northwestern State	0	1	0	1997	1997
Northern Kentucky	28	14	0	1972	1996
Northern Illinois	4	0	0	2000	2000
Notre Dame	11	20	0	1968	2009
Oakland	3	0	0	2006	2006
Ohio	30	35	0	1963	2009
Ohio State	15	49	2	1961	2009
Oklahoma State	1	3	0	1967	1997
Olivet Nazarene	1	0	0	1986	1986
Otterbein	1	0	0	1979	1979
Penn State		t Meeting		2010	2010
	1				
Pfeiffer Pittsburgh	5	0	0	1964	1964
	1	5	0	2000	2009
Princeton		0	1	1972	1972
Purdue Ouinniniae	5	9	0	1958	2009
Quinnipiac	2	1	0	1973	1973
Rice	0	1	0	1997	1997
Rio Grande	3	0	0	1979	1983
Ripon	1	0	0	1979	1979
Rollins	5	9	0	1959	1980
Rutgers	4	9	0	2006	2009
St. John's	5	5	0	2006	2009

	W	L	T	First	Last
St. Joseph (IN)	2	6	0	1961	1965
Saint Louis	47	43	0	1958	2005
Seton Hall	5	4	0	2006	2009
Shawnee State	0	1	0	2002	2002
South Carolina	12	26	0	1971	1991
South Carolina-Aiken	1	1	0	1986	1986
Southeast Louisiana	2	0	0	1966	1966
Southern Connecticut	1	0	0	1993	1993
Southern Illinois	3	17	0	1963	1976
SIU-Edwardsville	0	1	0	1977	1977
Southern Miss	9	37	0	1985	2005
Southwestern	2	0	0	1962	1962
Stetson	0	2	1	1961	1972
Tampa	1	0	0	1961	1961
TCU	2	10	0	2002	2005
Tennessee	2	12	0	1958	2002
Tennessee Tech	2	0	0	1958	1958
Thomas More	22	5	0	1969	1999
Toledo	14	14	1	1963	2008
Trevecca Nazarene	1	0	0	1990	1990
Tulane	7	35	0	1976	2004
Tulsa	3	4	0	1961	1970
UAB	20	38	0	1992	2005
UNC-Wilmington	0	1	0	1964	1964
USF	14	26	0	1996	2009
Valdosta State	1	0	0	1971	1971
Valparaiso	1	0	0	1985	1985
Vanderbilt	1	9	0	1988	2004
Villa Madonna	8	2	0	1962	1968
Villanova	5	4	0	2006	2009
Va. Commonwealth	1	1	0	2003	2003
Virginia Tech	14	37	0	1979	1991
Wake Forest	1	5	0	2002	2005
West Virginia	12	14	0	1986	2009
West Virginia Wesleyan	0	1	0	1992	1992
Western entuck y (0	4	0	1990	1999
Western Michigan	5	4	0	1961	2009
Winthrop	1	3	0	2003	2003
Wilmington	13	4	0	1978	1997
Wisconsin	0	2	0	1976	1976
Wofford	10	0	0	1989	2001
Wright State	30	33	1	1971	2009
Xavier	67	41	1	1958	2009
Youngstown State	9	5	0	1987	2008
TOTALS	1085	1200	11		

LONGEST RIVALRIES Cincinnati vs. Louisville140 games 1964 to 2009	
Cincinnati vs. Xavier109 games 1958 to 2009	
Cincinnati vs. Dayton100 games 1959 to 2007	
Cincinnati vs. Saint Louis90 games 1958 to 2005	
Cincinnati vs. Memphis83 games 1962 to 2004	

2010 Opponents in Bold.

2009 SEASON REVIEW

THREE PLAYERS SELECTED IN 2009 MLB DRAFT: Senior Mike Spina and junior Lance Durham were selected by the Oakland A's and the Toronto Blue Jays, respectively, on Day 2 of the 2009 Major League Baseball First-Year Player Draft. Spina, who returned for his senior season after being drafted in the 45th round by the Minnesota Twins in 2008, was drafted with the 12th pick in the 11th round by the A's, while Durham was selected with the 19th pick in the 14th round by the Blue Jays. Junior Kevin Johnson became the third UC baseball player to be drafted in the 2009 MLB Draft when he was selected with the 17th pick in the 38th round by the Florida Marlins.



DUO BRINGS HOME BIG EAST HONORS:

Prior to the 2009 BIG EAST Tournament, the conference announced that senior Mike Spina and junior Lance Durham both were second-team all-BIG EAST honrees. It marked the second consecutive year that Spina earned second-team accolades, while it was the first BIG EAST all-conference selection for Durham.

Spina led the Bearcats and the BIG EAST in home runs with 23 and finished third in the league in RBI (69), third in total bases (148), third in walks (38), and fifth in slugging percentage (.670). Spina's

23 home runs broke the UC single-season home runs record, which he set in 2008 with 21 home runs. In his first season with Cincinnati, Durham finished the season with a .427 batting average and a league-best 99 hits, while finishing second in the conference in on-base percentage (.508). In just one season at UC, Durham finished first on UC's single-season batting average and singleseason hits charts.



Lance Durham

WALK-OFF WEEKEND: Needing to win two-of-three games against Seton Hall in the final conference series of the regular-season, Cincinnati used a pair of walk-off's to clinch a spot in the 2009 BIG EAST Tournament, marking Cincinnati's third appearance in the BIG EAST Conference tournament and first time the Bearcats have made the tournament in back-to-back seasons. After splitting the first two games of the series, UC trailed 5-4 in the ninth and was down to its final strike. Senior Cameron Satterwhite blooped a two-out single in between the Pirates center fielder, right fielder, and second baseman to score sophomore Chris Peters, sending the game to extra innings. In the bottom of the 10th inning, freshman T.J. Jones started a twoout rally with a single through the left side before moving to second base on a single up the middle by Peters. With two on and two out, Durham singled off the first baseman's glove allowing Jones to score from second, sending Cincinnati to a 6-5, 10th-inning win.

WE'RE GOING TO EXTRAS: With Cincinnati's extra-inning 6-5 win over Seton Hall in its regular-season finale, the Bearcats ended the season 4-0 in extra-inning games. UC's first extra-inning triumph came against Davidson, where the Bearcats topped the Wildcats 11-10 in 10 innings. On April 9, Cincinnati rallied for a 5-4 win over Notre Dame to improve to 2-0 on the season in extra-inning contests. On April 25 vs. Villanova, Cincinnati trailed 9-8 in the 10th inning with two outs. Senior Mike Spina delivered a solo home run on a one ball, two strikes count to tie the game at 9-9. During the next at-bat junior Lance Durham homered giving UC the walk-off win and improving the Bearcats to 3-0 in extras.

KING OF THE HILL: For almost one month in the middle of the 2009 season, Jake Geglein was tied atop the University of Cincinnati career saves list with Curtis Moak (1998-01), a 25th-round selection by the Cincinnati Reds in 2001. On Friday, April 17, 2009, Geglein recorded a six-out save against St. John's to preserve an 11-8 win and move past Moak on UC's career saves list with



16. Geglein collected nine saves on the season, which ranked second in the BIG EAST. His four saves in league play ranked first. With his save against Ohio on May 12, Geglein notched the 20th and final save of his career, becoming the first UC player to reach 20 career saves. Geglein also finished his career tied for 10th in the conference record books with nine career saves in BIG EAST contests.

"BULL"S-EYE: Lance "Bull" Durham, the son of former MLB player Leon Durham, put together a record-setting season in his first season with the Red and Black. In 2009, Durham led the team and the BIG EAST with a .427 batting average. Durham also led the conference in hits (99), and was second in on-base percentage (.502). In 58 games, Durham had 35 multi-hit games and he reached base safely in 55 games. Durham's 99 hits broke Kevin Youkilis' previous single-season hits record of 96 hits set in 1999, and he fell one hit shy of becoming the first Bearcat to notch 100 hits in a season. Durham also broke another long-standing UC record with a .427 average this season. Mark Gabbard previously held the record with a .413 average during the 1993 campaign. Durham's .427 average ranked 12th in the NCAA. On April 29 vs. Xavier, Durham hit his seventh home run of the year, which landed on top of Fifth Third Arena becoming the first player to achieve that feat in a game. It is estimated that Durham hit the home run about 500 feet. Durham was a second-team all-BIG EAST selection, a first-team ABCA All-Region selection, and a third-team Pro-Line/ NCBWA All-American.

RECORD WATCH: UC had several players make a splash on the UC single $season \, and \, career \, record \, charts \, in \, 2009. \, With \, a \, home \, run \, against \, Seton$ Hall on May 14, senior Mike Spina broke his own single-season school record with 23 home runs. Spina also finished with 69 RBI, ranking fifth on the single-season list. Spina finished his career with 44 career home runs, ranking third in school history. Spina's 148 career RBI ranks sixth also ranks in the career Top 10 in batting average (.358), sacrifice flies (10), slugging percentage (.700), and on-base percentage (.443). Senior Cameron Satterwhite collected 52 doubles for his career, which tied for fifth on the UC career doubles list, and he became the seventh player in Bearcats history to reach 50 career doubles with three doubles at West Virginia May 9-10. The Cincinnati native also ranks seventh on the career home runs chart with 32 and is tied for sixth on the sacrifice flies chart with 10. Senior Jake Geglein set the UC all-time saves record with 20 career saves. Geglein also ranks fifth in career appearances with 84. In the single-season books, Geglein's nine saves in 2009 tied for second on the single-season charts.

NO LONGER A FRESHMAN: Freshman T.J. Jones was one of the catalysts at the top of the order for UC in the second half of the 2009 season. After starting the season 1-for-14 (.071), Jones moved from the bottom of the order to the top of the order. In the 42 games since March 20, Jones was second on the team in batting average, hitting .351. During that span, Jones led the team in triples (4) and was third on the team with 32 RBI. For the season, Jones hit .327, ranking in the Top 10 among freshman batting averages in the conference.

2009 Season Recap

2009 Record		29-29
	Home	21-13
	Away	8-11
	Neutral	0-5
BIG EAST Conference		13-14
BIG EAST Finish		t-8th
	Home	8-4
	Away	5-10
BIG EAST Tournament		0-2

2009 MLB Draft Picks

Mike Spina 11th Rd., Oakland A's Lance Durham 14th Rd., Toronto Blue Jays Kevin Johnson 38th Rd., Florida Marlins

All-BIG EAST Conference

Mike Spina Second team Lance Durham Second Team

Pro-Line/NCBWA All-American

Lance Durham Third Team

ABCA All-Region

Lance Durham First Team Mike Spina Second team

BIG EAST Honors

T.J. Jones Player of the Week (May 17) Justin Riddell Weekly Honor Roll (Feb. 23) Kevin Johnson Weekly Honor Roll (March 9) Mike Spina Weekly Honor Roll (March 15) Lance Durham Weekly Honor Roll (April 13, April 27) Jimmy Jacquot Weekly Honor Roll (April 20) Michael Hill Weekly Honor Roll (May 4) Jake Geglein Weekly Honor Roll (May 17)

BIG EAST/Big Ten Challenge All-

Tournament Team

Justin Riddell Jamel Scott



2009 SEASON STATISTICS

2009 SEASON STATISTICS 2009 Final Results																								
overall Record:	29-29	Ho	me: 21	-13		Aw	ay: 8	3-11				В	IG EAS	T: 13-	14		Но	me: 8-4		Awa	ay: 5-	10		
2009 Fina Name	I Ba t AVG		Field AB	din R	g St H	ati: 2B	stic 3B	S HR	RBI	TB	SLG%	ВВ	НВР	SO	GDP	OBS	%	SF/SH	SB-SBA	PC)	A	E	FLD%
.ance u l 2ham Mike Spina	.427 .342	58-58 58-58	232 228	45 52	99 78	18 7	1	9 23	53 69	146 154	.629 .675	35 38	3 7	42 52	3	.50 .44		3/0 3/0	1-2 2-3	272 50		26 13	4 15	.987 .928
.J. Jone	.327	50-44	168	38	55	11	4	4	32	86	.512	27	10	35	1	.44	14	2/6	2-3	92	2 9	93	8	.959
ustin iddell hris efers	.294 .252	54-50 58-58	187 218	34 40	55 55	11 15	2	6 3	30 31	88 83	.471 .381	26 35	6 2	45 36	1 1	.39 .35		0/3 1/2	1-1 9-14	80 90		1	0 16	1.000
am. Satterwhite	.249		213	42	53	19	1	9	39	101	.474	28	8	55	Ö	.35		1/2	1-1	110		6	4	.967
amel c ó tt Cendal o l eman	.262 .256	34-27 34-21	122 82	29 18	32 21	5 5	1 1	0	12 12	39 28	.320 .341	10 13	3 1	23 16	1 0	.33		1/1 2/1	12-15 1-2	61		9	4	.946 .800
mmy Japarot	.248		125	25	31	2	1	6	16	53	.424	18	4	26	0	.36		0/0	1-1	197		26	2	.991
Beach roboks	.242	36-27	91	20 9	22 14	6 3	0	4 1	13 12	40 20	.440 .323	13 7	4	33 13	0	.35		2/1	0-0	36		52	7 2	.926 .988
lick Rohlfs illey J os ne	.226 .220	28-21 21-18	62 59	4	13	2	0	2	10	21	.356	12	0	19	0	.34		1/4 1/0	1-1 0-0	143		19 2	1	.889
čevin Jo bn s	.207	17-7	29	2	6	4	0	0	2	10	.345	3	0	5	0	.28		0/2	0-0	73		10	1	.988
Zach olla í os Eory o l lgh	.204 .198	36-11 32-20	49 86	13 10	10 17	2	0	0	5 9	12 28	.245 .326	11 13	0	7 18	0	.35		0/0 0/1	1-6 0-0	29 193		0 16	2 0	.935 1.000
orian West	.179	24-10	39	10	7	0	0	2	8	13	.333	6	2	12	0	.30)6	2/0	1-1	1		0	0	1.000
raden lin k	.125	10-2	8	1	1	0	0	0	0	1	.125	1	0	3	0	.22		0/0	0-0	23		4	0	1.000
otals Opponents	.285 .318	58-58 58-58						72 60	353 397 1	923 030	.462 .492	296 194	50 61	440 376	7 6	.38 .39		19/23 15/41	33-50 57-76	1501 1485			79 78	.965 .963
2009 Fina						CIIO	/CDO	- CV	ın			FD	nn.	CO	20	20	ш	AD	D/A	wn i	ınn	DI/	CEA	CIIA
Name Michael II Hi	ERA 7.06	W-L 3-5	APP 14	GS 14	CG	SHO 0	/ CBU	5V	IP 80.1	ŀ 10₄				SO 60	2B 26	3B 2	HR 10	AB 326	•	WP H 11	1BP 8	O BK	SFA 3	SHA 7
rian ar t nan	9.24	4-7	17	11	0		/0	0	62.1	97				51	23	1	13	276		4	4	2	1	4
ake eg G ein Jan nsken	2.97 4.60	6-1 3-4	29 25	0	0		/0 /0	9 0	39.1 31.1	37 35				40 18	5 13	1 1	2		.245 .285	1 0	2	1	2	4
am v Sk a	4.76	1-0	14	2	0	0	/0	1	28.1	3.5	5 18	15	10	22	7	0	7	117	.299	5	2	0	1	1
)an loz@er Brian an⊗l	5.70 6.08	3-0 0-1	16 22	0 4	0		/0 /0	0	23.2 37.0	23 55			10 11	14 22	5 15	0 1	5 3		.242 .346	4 1	3 6	1 1	1 2	1
yler Simni	6.49	3-4	19	5	0		/0 /0	0	51.1	60		37	19	40	10	2	1			7	14	0	1	6
Ándrew urlætt	6.75	2-2	24	1	0		/0	1	38.2	44			12	38	12	1	5			5	9	1	1	3
Billy Welsh Nick Jo lm s	7.58 7.71	1-2 0-0	18 9	11 1	0		/0 /0	0	57.0 9.1	94 10				32 8	25 3	2 1	7 1		.360 .372	2 1	3 2	0	1 0	5 1
Cevin Jo o ms	8.04	3-3	11	7	0	0	/0	0	31.1	4.	31	28	19	25	8	1	3	132	.341	1	7	0	2	3
	11.32	0-0	4	2	0		/0	1						6	2	2	0			3	1	0	0	
otals Opponents		29-29 29-29	58 58	58 58	4		/0 /1		500.1 495.0			374 343				15 13		2094 1998		45 49	61 50	8 16	15 19	
												Ë												Á
												5					3	2000						
											1							1						
								I	_			7.					9							À
							Á	1							17	7	2		1					
1	Ι,					17	1	1	addas	A		1	166	Ú	b			1						1
						4	1		1	5			0		4		À							1
						0				6	A		7						A.					1
						1/			1	X	11		1/	-				a	1		1	4	V	

GOBEAR<u>C</u>ATS.com



2009 GAME RESULTS

<u>200</u>	<u>9 GAME R</u>	<u>KESU</u>	LI2									
Date	Opponent	Result	Score	R	Н	E	R	Н	E	Overall	BE	Pitcher of record
2/20	vs. Purdue	L	10-11	10	15	3	11	17	0	0-1-0	0-0-0	GEGLEIN (L 0-1)
2/21	vs. Michigan	L	1-6	1	9	0	6	9	0	0-2-0	0-0-0	SMITH (L 0-1)
2/22	vs. Ohio State	L	5-6	5	11	1	6	10	1	0-3-0	0-0-0	GARMAN (L 0-1)
2/27	at Davidson	W	11-10 (10)	11	13	2	10	15	3	1-3-0	0-0-0	JENSEN (W 1-0)
3/4	MIAMI (OH)	L	8-11	8	8	0	11	13	2	1-4-0	0-0-0	JENSEN (L 1-1)
3/6	BRADLEY	W	11-10	11	12	3	10	12	2	2-4-0	0-0-0	GEGLEIN (W 1-1)
3/7	BRADLEY	W	16-2	16	14	1	2	9	2	3-4-0	0-0-0	JOHNSON, K. (W 1-0)
3/7	BRADLEY	L	4-8 (7)	4	7	5	8	9	3	3-5-0	0-0-0	BURKETT (L 0-1)
3/8	BRADLEY	W	10-5	10	10	1	5	9	0	4-5-0	0-0-0	GARMAN (W 1-1)
3/10	DAYTON	W	10-6	10	13	1	6	13	4	5-5-0	0-0-0	JENSEN (W 2-1)
3/11	XAVIER	W	7-4	7	11	0	4	8	1	6-5-0	0-0-0	GLOZER (W 1-0)
3/13	W. MICHIGAN	L	2-6	2	7	0	6	15	2	6-6-0	0-0-0	HILL (L 0-1)
3/14	W. MICHIGAN	W	6-1	6	13	1	1	6	1	7-6-0	0-0-0	GARMAN (W 2-1)
3/14	W. MICHIGAN	W	14-10	14	14	2	10	17	1	8-6-0	0-0-0	SMITH (W 1-1)
3/15	W. MICHIGAN	W	4-3	4	7	2	3	7	0	9-6-0	0-0-0	BURKETT (W 1-1)
3/20	at Pittsburgh *	Ĺ	4-18	4	6	2	18	23	0	9-7-0	0-1-0	GARMAN (L 2-2)
3/21	at Pittsburgh *	Ĺ	0-5	0	6	2	5	9	0	9-8-0	0-2-0	HILL (L 0-2)
3/22	at Pittsburgh *	W	9-5	9	13	0	5	12	1	10-8-0	1-2-0	SMITH (W 2-1)
3/24	MIAMI (OH)	W	11-5	11	6	0	5	8	1	11-8-0	1-2-0	JOHNSON, K. (W 2-0)
3/25	at Kentucky	W	12-6	12	12	3	6	6	3	12-8-0	1-2-0	GLOZER (W 2-0)
3/27	at Rutgers *	W	6-3	6	5	0	3	11	2	13-8-0	2-2-0	GARMAN (W 3-2)
3/28	at Rutgers *	L VV	0-3 0-2	0	6	1	2	5	1	13-9-0	2-2-0	
3/28	•		4-7	4	6	2	7	12	1	13-10-0	2-3-0 2-4-0	HILL (L 0-3) SMITH (L 2-2)
	at Rutgers *	L			0 14		12	15				
3/31	WRIGHT STATE	L	10-12	10		3			0	13-11-0	2-4-0	BURKETT (L 1-2)
4/1	INDIANA	L	4-16 2-12	4	9	1	16	22	2	13-12-0	2-4-0	JOHNSON, K. (L 2-1)
4/3	LOUISVILLE *	L	3-13	3	8	2	13	16	2	13-13-0	2-5-0	GARMAN (L 3-3)
4/4	LOUISVILLE *	L	7-12	7	6	2	12	11	1	13-14-0	2-6-0	SMITH (L 2-3)
4/5	LOUISVILLE *	W	10-9	10	12	2	9	13	3	14-14-0	3-6-0	GEGLEIN (W 2-1)
4/9	NOTRE DAME *	W	5-4 (11)	5	10	0	4	14	1	15-14-0	4-6-0	GEGLEIN (W 3-1)
4/11	NOTRE DAME *	W	7-3 (7)	7	7	0	3	6	4	16-14-0	5-6-0	HILL (W 1-3)
4/11	NOTRE DAME *	L	2-6	2	6	0	6	10	0	16-15-0	5-7-0	GARMAN (L 3-4)
4/14	XAVIER	L	8-12	8	10	3	12	14	2	16-16-0	5-7-0	JENSEN (L 2-2)
4/15	MIAMI (OH)	L	1-6	1	9	1	6	11	1	16-17-0	5-7-0	JOHNSON, K. (L 2-2)
4/17	at St. John's *	W	11-8	11	14	1	8	10	0	17-17-0	6-7-0	JENSEN (W 3-1)
4/18	at St. John's *	L	8-16	8	9	3	16	20	0	17-18-0	6-8-0	GARMAN (L 3-5)
4/19	at St. John's *	W	9-4	9	17	0	4	10	0	18-18-0	7-8-0	HILL (W 2-3)
4/21	MOREHEAD STAT		10-5	10	7	3	5	11	1	19-18-0	7-8-0	BURKETT (W 2-2)
4/24	VILLANOVA *	W	16-2	16	17	1	2	6	4	20-18-0	8-8-0	WELSH (W 1-0)
4/25	VILLANOVA *	W	9-8 (10)	9	14	1	8	15	4	21-18-0	9-8-0	GEGLEIN (W 4-1)
4/26	VILLANOVA *	W	4-3	4	6	1	3	8	2	22-18-0	10-8-0	GARMAN (W 4-5)
4/28	at Xavier	L	9-10	9	8	3	10	13	0	22-19-0	10-8-0	JENSEN (L 3-3)
4/29	XAVIER	W	19-3	19	22	1	3	7	1	23-19-0	10-8-0	JOHNSON, K. (W 3-2)
5/1	at USF *	L	2-8	2	6	0	8	13	0	23-20-0	10-9-0	WELSH (L 1-1)
5/2	at USF *	W	4-2	4	9	0	2	5	1	24-20-0	11-9-0	HILL (W 3-3)
5/3	at USF *	L	5-8	5	7	2	8	15	3	24-21-0	11-10-0	GARMAN (L 4-6)
5/5	OHIO	L	1-7 (7)	1	5	1	7	6	2	24-22-0	11-10-0	SAND (L 0-1)
5/5	OHIO	W	12-8 (7)	12	14	3	8	10	1	25-22-0	11-10-0	GLOZER (W 3-0)
5/6	BUTLER	L	3-5 (7)	3	7	1	5	6	2	25-23-0	11-10-0	JOHNSON, K. (L 3-3)
5/6	BUTLER	W	6-3 (7)	6	7	1	3	6	1	26-23-0	11-10-0	SMITH (W 3-3)
5/9	at West Virginia *	ŧ L	9-15	9	13	2	15	12	2	26-24-0	11-11-0	SMITH (L 3-4)
5/9	at West Virginia *		2-9	2	9	0	9	16	3	26-25-0	11-12-0	HILL (L 3-4)
5/10	at West Virginia *		3-18	3	10	3	18	20	0	26-26-0	11-13-0	GARMAN (L 4-7)
5/12	at Ohio	W	7-6	7	10	2	6	7	0	27-26-0	11-13-0	SLAVIK (W 1-0)
5/14	SETON HALL *	W	5-4	5	7	0	4	8	1	28-26-0	12-13-0	GEGLEIN (W 5-1)
5/15	SETON HALL *	Ĺ	6-8	6	11	1	8	13	2	28-27-0	12-14-0	JENSEN (L 3-4)
5/15	SETON HALL *	W	6-5 (10)	6	16	0	5	13	0	29-27-0	13-14-0	GEGLEIN (W 6-1)
5/19	vs. Louisville	L	2-12 (7)	2	4	1	12	13	0	29-28-0	13-14-0	HILL (L 3-5)
5/20	vs. St. John's	Ĺ	2-12 (7)	2	5	2	12	16	1	29-29-0	13-14-0	WELSH (L 1-2)
	ference game	_	2 12		3		12	10		27 27-0	13 17 0	WLLJII (L 1-Z)
— COIII	crence guine											

GoBEAR<u>É</u>ATS.com



UC BASEBALL HISTORY

- **1900** Miller Huggins, who would later play and mange in the majors for 30 seasons, serves as captain of a Bearcat team that went 2-3, including a 13-2 loss to the Cincinnati Reds. Huggins was elected to the Baseball Hall of Fame in 1964 after winning 1,413 games as a manager.
- **1910** John Binder crafts the first no-hitter in Cincinnati history, blanking Denison in a nine-inning game.
- **1924** Ethan Allen, who would go on to play for 13 seasons in the Major Leagues, bats .473, the highest single season mark in program history.
- **1928** The Bearcats record the first baseball conference championship in program history, using a 9-3 record to win the Buckeye Conference.
- **1930** For the second time in three years, UC wins the Buckeye Conference, this time sharing the title with Miami (OH). Amidst the campaign, UC records the longest game in school history, a 21-inning affair against Miami (OH).
- **1952** The Bearcats explode for a school-best 16 runs in one inning in a 22-8 win over Morehead State.
- **1954** Legendary basketball coach Ed Jucker takes over as head coach of the baseball team for his first of seven seasons. That same year, Hall of Famer Sandy Koufax plays his only season of baseball at Cincinnati, posting a 3-1 record and a 2.81 ERA.
- 1958 The Jucker-led Bearcats win the East Division of the Missouri Valley Conference.
- **1960** UC paces the East Division of the MVC again, but falls to Houston in the title game to wind up second in the league.
- 1961 The winningest head coach in Cincinnati baseball history, Glenn Sample, takes over the reigns of the Bearcats. In his first season, Sample leads UC to a 19-5-2 record, the MVC Championship and a District IV Playoffs appearance. Bill Faul becomes Cincinnati's first baseball all-American, as he is named a first-team choice. Faul also sets a UC best with 24 strikeouts in one game.
- **1962** Faul is honored as the Bearcats' first ever two-time all-American when he earns third-team recognition.
- ${\it 1964} \cdot {\it The Bearcats}$ turn the first triple play in school history in a game against Louisville.

- 1965 Neil Rubinstein throws the second no-hitter in UC history, a seven-inning gem against Hanover. That same season, Billy Wolff is selected a first-team all-American. The Bearcats are MVC East Division Champions for the fourth time, but get swept by Saint Louis in the divisional playoffs.
- 1967 For the second time in seven seasons, the Sample-led Bearcats win the MVC Championship and make another appearance in the district playoffs. During the season, Jose Worrall tosses the third no-hitter at UC with seven hitless innings against Ohio State. Pat Maginn garners second-team all-American accolades.
- **1969** UC takes the MVC East Division crown, before falling to Tulsa in two of three contests in the MVC playoffs.
- **1970** The Bearcats' final year in the MVC brings a seventh divisional title, but a fifth runner-up finish as Tulsa sweeps UC.
- **1973** Tim Burman and Chuck Poston combine for a seven-inning no-hitter, the fourth hitless gem in school history, against Quinnipiac.
- **1974** The Bearcats qualify for the district playoffs for the third time.
- **1979** Cincinnati wins what is then a school-record 28 games under Sample.
- **1982** Mark Thompson's seven-inning no-hitter against Wright State goes down as the fifth in program history.
- 1985 Led by head coach Tom Higgins, the Bearcats win a school-record 29 games.
- **1988** Jim Schmitz's second season as head coach is a good one as the Bearcats win 31 games, setting a new mark for wins in a season.
- 1992 The Bearcats move into a totally rebuilt Meyers Field to play their home games.
- **1994** On May 22, Meyers Field is renamed Johnny Bench Field, honoring the former Cincinnati Reds catcher.
- 1995 The Bearcats win a school-best 34 games and capture the Great Midwest Regular Season Championship. A 1-2 record in the post-season tournament costs the Bearcats a shot at an NCAA tournament berth. Also that season, Chris Murphy completes a five inning no-hitter versus IUPUI, the sixth hitless gem ever at Cincinnati.
- **1997** Brian Cleary takes over as head coach of the Bearcats.



40 GoBEAR<u>C</u>ATS.coм



- **1999** The Bearcats establish an NCAA record for greatest ninth inning comeback, scoring 12 runs in the bottom of the ninth to overcome a 15-4 deficit in a 16-15 win against Ohio. Chris Hamblen becomes the first Bearcat ever to be named a freshman all-American.
- **2000** Under third-year head coach Cleary, the Bearcats win a school-record 35 games, before falling in the finals of the Conference USA Tournament to Houston.
- **2001** Kevin Youkilis closes out the top offensive career in school history by being drafted in the eighth round of the Major League Baseball Draft by the Boston Red Sox, becoming the highest drafted Bearcat in school history. Pitcher Tony Maynard was named the program's second freshman all-American. The Bearcats also set a school record for most C-USA wins in a season with 16, with three players in Youkilis, Hamblen and Matt Singer each earning first-team all-conference honors.
- **2002** For the second consecutive year, the Bearcats have a freshman all-American as pitcher Kyle Markle is named honorable mention.
- $\boldsymbol{2003}$ After serving as the Bearcats' home for 10 seasons, Johnny Bench Field closes its gates.
- **2004** On May 22, the Bearcats open the doors to Marge Schott Stadium, hosting UAB in the first game in the new park. The Blazers beat Cincinnati, 14-3, in the contest.
- **2005** The Bearcats play their first full season in Marge Schott Stadium, holding a 16-13 home record. Shortstop Mark Haske makes history on the next-to-last day of the regular season when he turns an unassisted triple play. The unassisted feat is the first in school history and the second ever turned by a UC team.
- **2006** UC embarks on its first season as a member of the BIG EAST Conference. The Bearcats qualify for the conference tournament. Freshmen Steve Blevins and Josh Harrison are both named freshman all-Americans.
- **2007** In his first season in a Bearcats uniform, Tony Campana wins the NCAA stolen bases title and sets a school record with 60 steals. Lefthander Dan Osterbrock is named UC's first all-BIG EAST first-team honoree.
- **2008** UC won a school-record 39 games and played in its first BIG EAST Championship game, falling to Louisville, 6-3. Josh Harrison was a second-team all-America selection by *Collegiate Baseball* and Harrison and Tony Campana earned first-team all-BIG EAST honors.
- **2009** Senior Mike Spina broke his own school record with 23 home runs and junior Lance Durham hit a single-season school-record .427 as Cincinnati made the BIG EAST Tournament and finished with a 29-29 record.

UC RETIRED NUMBERS



SAMPLE 1

Coached the Bearcats for 21 seasons, amassing a 391-333-7 record. Directed UC to four NCAA tournament berths and two Missouri Valley Conference titles while sending more than 50 players on to the professional ranks. Played football and baseball as a student and later served as UC's head wrestling coach and assistant athletic director. Sample is a member of the University of Cincinnati Athletics Hall of Fame.





A former three-sport standout at Cincinnati, Jucker coached the UC baseball team for seven seasons (1954-60), leading it to an 87-39-1 overall record. His 1956 club became the first team in school history to advance to the NCAA Championship and the 1958 team won a Missouri Valley Conference title. Jucker also coached the men's basketball team to two national titles and is a member of the University of Cincinnati Athletic Hall of Fame.



GoBEAR<u>C</u>ATS.com



UC BASEBALL HONORS

ABCA ALL-REGION					
2001	Chris Hamblen				
	Kevin Youkilis				
2002	Chris Hamblen				
2007	Dan Osterbrock (1st)				
	Tony Campana (2nd)				
	Josh Harrison (2nd)				
2008	Dan Osterbrock (1st)				
	Josh Harrison (1st)				
	Cameron Satterwhite (2nd)				
2009	Lance Durham (1st)				

JOHNNY BENCH AWARD FINALIST

Mike Spina (2nd)

Chris Hamblen 2001

JOHNNY BENCH AWARD SEMIFINALIST

Chris Hamblen 2002

BASEBALL WEEKLY NATIONAL PLAYER OF THE WEEK

2002 Joe List

COSIDA ACADEMIC ALL-AMERICA

2001 Craig Tewes (2nd) Jack Nelson (3rd) 2006

COSIDA ACADEMIC ALL-DISTRICT

2001 **Craig Tewes** Jack Nelson (1st) 2004 2005 Mark Muscenti (2nd) 2006 Jack Nelson (1st) Mark Muscenti (2nd)

CONFERENCE USA SCHOLAR ATHLETE OF THE YEAR

2001 Matt Singer

JIMMY NIPPERT AWARD

Bob Heheman 2001 Matt Singer

BIG EAST PLAYER OF THE YEAR

2008 Josh Harrison

ALL-DIC EACT

ALT-RIG F	ASI
2006	Steve Blevins (2nd)
	Josh Harrison (3rd)
	Logan Parker (3rd)
2007	Dan Osterbrock (1st)
	Tony Campana (2nd)
	Neall French (2nd)
	Josh Harrison (2nd)
2008	Jash Harrison (1st)
	Tony Campana (1st)
	Dan Osterbrock (2nd)
	Mike Spina (2nd)
	Cameron Satterwhite (3rd)
	Ryan Baker (3rd)
2009	Lance Durham (2nd)

Mike Spina (2nd)

RIG FAST PI AVER OF THE WEEK

RIG FY21	PLAYER OF THE WEEK
2006	Steve Blevins (Pitcher)—twice
	Jon DeLuca (Hitter)
	Logan Parker (Hitter)
	Glen Simon (Pitcher)
2007	Steve Blevins (Pitcher)
	Tony Campana (Hitter)
	Dan Osterbrock (Pitcher)
2008	Josh Harrison (Hitter)
	Mike Spina (Hitter)
	Dan Osterbrock (Pitcher)
	Michael Hill (Pitcher)
	Tony Campana (Hitter)
2009	T.J. Jones (Hitter)

CONFERENCE USA ALL-DECADE TEAM

Kevin Youkilis

ALL-COI	NFERENCE USA	
1996	Steve Barhorst (2nd)	
	Jerry Merrill (HM)	
1997	John Carney (3rd)	
1999	Matt Singer (1st)	
	Anthony Snowell (2nd)	
	Craig Tewes (2nd)	
	Kevin Youkilis (2nd)	
2000	Matt Singer (1st)	
	Kevin Youkilis (1st)	
	Curtus Moak (2nd)	
2001	Chris Hamblen (1st)	
	Matt Singer (1st)	
	Kevin Youkilis (1st)	
	Rrett Clark (2nd)	

Brett Clark (2nd) Curtus Moak (2nd) Craig Tewes (2nd) 2002 Joe List (1st) Brad Schutz (1st) Chris Hamblen (2nd) 2004 Steve Pickerell (2nd)

C-USA ALL-FRESHMAN

~ ~ ~ ~ ~ ~ ~ ~ ~ ~	
1996	Corey Hinton
1998	Matt Singer
	Craig Tewes
1999	Chris Hamblen
2001	Tony Maynard

C-USA ALL-TOURNAMENT

2000 Curtus Moak **Brad Schutz** Matt Singer Craig Tewes

C-USA ACADEMIC MEDAL

1996	Bill Jung
1998	Bill Jung
2002	Mark Muscenti
	Jim Olds
2003	Mark Muscenti
	Jim Olds
2004	Jim Olds
2005	Dustin Alvey
	Jim Olds ´

C-USA PLA	AYER OF THE WEEK
1998	Matt Singer (Hitter)
	Craig Tewes (Hitter)
1999	Joe List (Pitcher)
	Anthony Snowell (Hitter)
	Craig Tewes (Hitter)
2000	Kevin Youkilis (Hitter)
2001	B.J. Borsa (Pitcher)
	Chris Hamblen (Hitter)

Kevin Youkilis (Hitter)

2002	Brad Dorrmann (Hitter) Nate Fish (Hitter)
2003	Nate Bouldin (Pitcher)
2005	Jon DeLuca (Hitter)
	Logan Parker (Hitter)

Jamie Baker (1st) Todd Cox (2nd)

ALL-GREAT MIDWEST

1992

	Bili Metzinger (2na)
	Bob Meyer (2nd)
	Troy Muckerheide (2nd)
	Chris Newton (2nd)
1993	Mark Gabbard (1st)
	Todd Cox (2nd)
	Bob Meyer (2nd)
	Troy Muckerheide (2nd)
	Steve Spille (2nd)
1994	Steve Sloan (2nd)
1995	Steve Barhorst (1st)
	Chris Holt (1st)
	Shannon Morgan (1st)
	Troy Muckerheide (1st)
	Matt Primack (1st)
	Jerry Merrill (2nd)
	Chris Murphy (2nd)
	Steve Sloan (2nd)

GREAT MIDWEST MOST VALUABLE PLAYER

1995 Chris Holt

GREAT MIDWEST ALL-TOURNAMENT

~	
1992	Jamie Baker
	Chad DiSalle
	Chris Newton
1994	Matt Primack

ALL-METRO

ALL MILI	NV
1980	Jim Braun
	Jack Kuzniczci
	Darryl Harris
1983	Lalo Berezo
1986	Pat Abbatiello
	Mike Kinnett
1987	Pat Abbatiello
	Mark Martin
	John Young
1988	Judd Johnson
	Todd Seymour
1989	Tony Elsbrock
1990	Jamie Baker
	Tony Elsbrock
1991	Mike Mottice
	Ken Schnieder

METRO ALL-TOURNAMENT

MEINO	ALL IVVILINAIII
1987	Kerry Byrne
	Mike Kinnett
	John Young
1990	Dave Abbott
	Mike Mottice
1991	Dave Abbott

ALL-AMERICANS



Steve Barborst 1996, Hon, Mention



Tim Burman 1974 Hon Mention





Bill Faul 1961, 1st team 1962, 3rd team



Pat Maginn 1967, 2nd team



Billy Wolff 1965, 1st team



2000. 2nd team 2001. 2nd & 3rd team



2008, 2nd team



Lance Durham 2009, 3rd team

FRESHMAN ALL-AMERICANS



Chris Hamblen 1999





2001





GoBEARCATS.com



INDIVIDUAL CAREER RECORDS

		ANCE
BATTING AV	ERAGE (MIN. 250 AE	1004 07
	MikeK innett Kevin Youkilis	
3 367	MarkG abbard	1990-93
4 359	MikeS pina	2008-09
5 358	Josh Harrison	2006-08
6 355	Tony Elsbrock	1988-91
7353	Tim Deffinger	1976-79
.353	John Young	1985-87
9351	JackK uzniczci	1977-80
	Steve Pickerell	
GAMES PLAY		1000 01
1 230	Craig Tewes	1998-01
230	Kevin Youkilis	1998-01
3 229	MattS inger Mark Muscenti	۱۳-۵۶۶۱
5 206	JonD eLuca	2003-00
206	Kevin Wilson	1009_01
	ChuckB arlage	
8 198	Troy Muckerheide	1997-95
9 195	PatA bbatiello	1984-87
10 193	Mike Kinnett	1984-87
AT BATS	M-44C:	1000 01
1 922	MattSinger	1998-01
2 833	Kevin Youkilis Craig Tewes	ا 1000 م 1000 م
3 0Z I	JonD eLuca	ו ט-סללו 20 כחחב
4 /94	SteveB arhorst	1003-00
J / JJ	Troy Muckerheide	מל-כללו זמ בממו
7 716	Mark Muscenti	1992-93 2002-04
7 / 10 0 607	Josh Harrison	2005-00
0 007	ChrisH amblen	1000_200
10 674	Jack Nelson	1999-2002 2003-06
674	ScottH eller	1005-00
0/ 4	500001 CIICI	1775 70
RUNS SCORE		
1 279	Kevin Youkilis	1998-01
2 226	MattSinger	1998-01
	Josh Harrison	
4 190	Craig Tewes	1998-01
5 165	SteveBarhorst	1993-96
165	PatA bbatiello	1984-87
	TroyMuc kerheide	
8 155 0 149	Mike Kinnett Chris Hamblen	1984-87 1000 2001
	Ryan Minges	
	nyun minges	1,,,,,,,,,,,,,,,,,,,,,,,,,,,,,,,,,,,,,,
HITS		
1 316	MattSinger	1998-0
2 313	Kevin Youkilis	1998-01
3 25/	Craig Tewes	1998-01
4 246	Josh Harrison	2006-08
5 244	Steve Barhorst	1993-96
	Mike Kinnett	
/ 220 0 210	Chris Hamblen	1999-02
0 219	TroyMuc kerheide Jon DeLuca	2002 04
10 212	Mark Martin	1984-87
		1701 07
DOUBLES		
1 /2	MattSinger	1998-01
258	Kevin Youkilis	1998-01
35/	Craig Tewes	1998-01
453	Josh Harrison	2006-08
5 52	Cameron S atterwhite	2007-05
	Steve B arhorst	
	MikeK innett ChrisH amblen	
	Jack Kuzniczci	
7	Troy Muckerheide	۱۵۰۲/۶۱
44	John Young	1985-87
	J	
TRIPLES	La Fata and D	2005.0
1 12	LaFringeH ayes	2005-06
	Billy Wolff	
	HudieC amp	
10	JohnMe yer	1965-67
10	lke M isali	1952-55
7 10	Anthony Snowell	1998-00
/9	Tony Campana	2007-08
9	Nick H odge Jerry L ux	1980-82
9	Jerry L ux Logan Parker	15/ ו-/4 2005 ממכ
9	LUYAIIF AIKEI	2005-00

RECORI	DS	
HOME RUNS		
153	Kevin Youkilis Matt Singer	1998-01
3 44	MikeS pina ChrisH amblen	2008-09
438	ChrisH amblen	1999-02
6 37	Craig TewesPat A bbatiello	1998-01
732	Cameron Satterwhite	2007-09
8 31 9 30	Ryan Minges 199 MattP rimack	17, 99-01 1993-96
10 26	Aaron Moll	2001-04
26	Steve Pickerell	2003-04
RUNS BATTED	IN MattSinger	1009_01
2 214	Craig Tewes	1998-01
3 203 4 171	Kevin Youkilis	1998-01
5 153	losh Harrison	2006-08
6 148	Mike S pina	2008-09
137	Mark Martin Troy Muckerheide	1992-95
9 135	MattP rimack	1993-96
	Pat Abbatiello MikeK innett	
133	MikeK innett Cameron S atterwhite	2007-09
TOTAL BASES		
1 552	MattS inger Kevin Youkilis	1998-01
3 430	Crain Tewes	1998-01
4 383	ChrisH amblen 19	999-2002
	Josh Harrison MikeK innett	
7 355	Pat A hhatiello	1984-87
8 341	Steve Barhorst	1993-96
10 330	Steve Barhorst Troy Muckerheide Cameron Satterwhite	2007-09
WALKS		
1 206	Kevin Youkilis	
2 166	Craig Tewes Matt Singer	1998-01
4 117	Matt Primack	1993-96
5 107	ChuckB arlage	1988-91
7 106	MarkMus centi JohnHans berry	1972-75
106	RickLinz PatA bbatiello	1973-76
9 105	Kevin Wilson	1984-87 1998-01
HIT BY PITCH		
176	MarkMus centi	
	Josh Har rison Kevin Youkilis	
4 32	Matt Singer	1998-01
32	Craig Tewes ErikE itel	1998-01
6 23	Aaron Moll	2002-03
7 18	JonD eLuca	2003-06
17	Nick Maragas Brad S chutz	2000-03
17	MikeS pina	2008-09
STRIKEOUTS		
1 217	Brian Szarmach 199	2003-07
3 165	Kevin Wilson	1998-01
	Matt Singer Aaron Moll	
151	Craig Tewes	1998-01
7 144	Cameron S atterwhite	2007-09
8 132 9 131	Chuck Barlage Brad Schutz	2000-03
10 126	Brad Schutz Pat Abbatiello	1984-87
SACRIFICE FLI		
1 21	Josh Har rison	
13	Craig Tewes Kevin Youkilis	1998-01
412	MattSinger	1998-01
5 11 6 10	Matt Singer Tony Hesketh Jon De Luca	1995-96 2003-06
10	JackN elson	2003-06
10	Mike S pina Cameron S atterwhite	2007-09
109	Matt Primack	1993-96
9	Cameron Satterwhite	2007-09

SACRIFICE HIT	rs	
131	Kevin Wilson	1998-01
2 21	Steve Soloria	1986-89
	Scott Heller	
	NateFish 19	
	John Cassius	
18	Jerry Me rrill	1994-96
/ /	TimD effinger	19/6-/9
0 16	Ryan Minges 199 Adam Yeager	7,99-01
16	RickLinz	2000-06 1073 ₋ 76
16	Jerry Lux	1971-74
10	JC11 J L UX	.,,,,,
STOLEN BASES	S	
1 104	Tony Campana	2007-08
2 63	Josh Har rison	2006-08
3 61	TroyMuc kerheide	1992-95
4 54	Jamel S cott 2	007-pr.
5 52	PatMag innSteve Barhorst	1965-6/
048 7 47	Mike Cox	1001 02
/4/ 47	Jim N ageleisen	1067-60
9 46	RickLi nz	1973-76
10 45	Ken Schneider	1990-91
SLUGGING PE	RCENTAGE	
1703	MikeS pina SteveP ickerell	2008-09
2683	Steve Pickerell	2003-04
3675	Billy Wolff	1963-65
462/	Kevin Youkilis	1998-01
5	John Young Logan Parker	2005-07
599	Matt Singer	1998-01
8 571	Tony Flsbrock	1988-91
9570	Tony Elsbrock Mike Kinnett	1984-87
10564	Ken Schneider	1990-91
ON-BASE PER		1000 01
	Kevin Youkilis John Hansberry	
2403 3 460	MikeCurley	19/2-/3
4 443	MikeS nina	2008-09
5 441	MikeS pina Craig Tewes	1998-01
6439	Josh Har rison	2006-08
7438	Mike Kinnett	1984-87
.438	Steve Pickerell	2003-04
9435	NickHodge Matt Singer	1980-82
10432	Matt Singer	1998-01
EARNED RUN	AVG (MIN. 75.0 INNIN	IGS)
1 1.42	BillFaul	1960-62
2 1.66	WilburErnst	1954-56
3 1.75	Jose Worall Scott Simonds	1967
4 2.26	Scott's imonds	1965-6/
	Carmine Lemma Carl Bouldin	
7 2.50	Bruce Raible	1968_60
8 2 69	TimB urman	1972-74
9 2.73	Jerry Faul	1962-64
10 2.79	Garý Wilkins	1968-70
WINS	D O- 4 I-	2006.00
	Dan Os terbrock B.J.B orsa	
10	Tim B urman	2000-03 1077_7 <i>1</i>
	Carmine Lemma	
	Curtus Moak	
6 18	TonyC ento	1996-99
18	Bill M etzinger	1989-92
8 17	BillFaul	1960-62
	AndyL auderback	
16	Bob O'Brien	19/7-80
APPEARANCE:	s	
	CurtusMoak	1998-01
2 94	Joe Byrne	1982-85
3 90	Jim Steele	1996-99
	D (M. I	
4 88	PatMur phy	1988-91
5 85	PatMur phy Jake Geglein	2006-09
5 85 6 82	PatMur phy Jake Geglein Keith P hillips	2006-09 1992-95
5 85 6 82 7 80	PatMur phy	2006-09 1992-95 1994-97
5 85 6 82 7 80 8 70	PatMur phy Jake Geglein Keith P hillips	2006-09 1992-95 1994-97 1995-97

STARTS	
1 59	B.J.B orsa2000-03
2 43	KeithB ecker 1995-97
3 39	TonyC ento
39	JoeList 1999-2002
39	DavidO uery 1981-84
636	DavidQ uery
36	Michael Hill 2007-09
8. 35	DaveS ala1984-86
9 33	Mark Thompson 1981-84
10 32	Chad DiSalle 1992-94
37	TonyMaynard 2001-05
32	TonyMa ynard2001-05 Greg Wahl1972-75
52	dreg Wallinson 1772 73
COMPLETE G	AMFS
1 20	Bill Faul 1960-62
20	BillM etzinger1989-92
3 18	CarmineLemma 1958-61
Δ 16	Tim Burman 1972-74
5 14	BruceR aible1968-69
14	Bob Re chtin1973-76
7 13	B.J.B orsa2000-03
	DavidQ uery1981-84
13	Scott Simonds 1965-67
10 12	lorry Faul 1062-64
10 12	Jerry Faul1962-64 Greg Wahl1972-75
12	dieg waiii 1972-73
SAVES	
	JakeG eglein 2006-09
7 15	Curtus Moak 1998-01
2 13	JoeB yrne1982-85
3 13 4 12	Shannon Morgan 1995-97
5 10	JimS teele1996-99
6 0	Josh K ay2004-05
7 8	Pat Murphy1988-91
γο Q 7	Nate Bouldin 2002-03
7	Rick Harrmann 1971-72
7	Ron S chmitt
7	Sean Sullins1992-93
7	Billy Welsh2007-09
,	1107 1101
INNINGS PIT	CHED
1 363.0	B.J.B orsa2000-03
1 363.0 2 265.1	B.J.B orsa2000-03 TonyC ento1996-99
1 363.0 2 265.1 3 255.0	B.J.B orsa
1 363.0 2 265.1 3 255.0 4 246.2	B.J.B orsa
1 363.0 2 265.1 3 255.0 4 246.2 5 245.0	B.J. B orsa
1 363.0 2 265.1 3 255.0 4 246.2 5 245.0 6 235.2	B.J.B orsa
1 363.0 2 265.1 3 255.0 4 246.2 5 245.0 6 235.2	B.J.B orsa
1 363.0 2 265.1 3 255.0 4 246.2 5 245.0 6 235.2 7 232.2 8 231.1	B.J.B orsa
1 363.0 2 265.1 3 255.0 4 246.2 5 245.0 6 235.2 7 232.2 8 231.1 9 225.2	B.J.B orsa
1 363.0 2 265.1 3 255.0 4 246.2 5 245.0 6 235.2 7 232.2 8 231.1 9 225.2	B.J.B orsa
1 363.0 2 265.1 3 255.0 4 246.2 5 245.0 6 235.2 7 232.2 8 231.1 9 225.2	B.J.B orsa
1 363.0 2 265.1 3 255.0 4 246.2 5 245.0 6 235.2 7 232.2 8 231.1 9 225.2 10 224.1	B.J.B orsa
1 363.0 2 265.1 3 255.0 4 246.2 5 245.0 6 235.2 7 232.2 8 231.1 9 225.2 10 224.1 STRIKEOUTS 1 284	B.J.B orsa
1 363.0 2 265.1 3 255.0 4 246.2 5 245.0 6 235.2 7 232.2 8 231.1 9 225.2 10 224.1 STRIKEOUTS 1 284 2 277	B.J.B orsa
1 363.0 2 265.1 3 255.0 4 246.2 5 245.0 6 235.2 7 232.2 8 231.1 9 225.2 10 224.1 STRIKEOUTS 1 284 2 277 3 277	B.J.B orsa
1 363.0 2 265.1 3 255.0 4 246.2 5 245.0 6 235.2 7 232.2 8 231.1 9 225.2 10 224.1 STRIKEOUTS 1 284 2 277 3 271 4 255	B.J.B orsa
1 363.0 2 265.1 3 255.0 4 246.2 5 245.0 6 235.2 7 232.2 8 231.1 9 225.2 10 224.1 STRIKEOUTS 1 284 2 277 3 271 4 255 5 215	B.J.B orsa
1 363.0 2 265.1 3 255.0 4 246.2 5 245.0 6 235.2 7 232.2 8 231.1 9 225.2 10 224.1 STRIKEOUTS 1 284 2 277 3 271 4 255 5 215 6 194	B.J.B orsa
1 363.0 2 265.1 3 255.0 4 246.2 5 245.0 6 235.2 7 232.2 8 231.1 9 225.2 10 224.1 STRIKEOUTS 1 284 2 277 3 271 4 255 5 215 6 194 7 194	B.J.B orsa
1 363.0 2 265.1 3 255.0 4 246.2 5 245.0 6 235.2 7 232.2 8 231.1 9 225.2 10 224.1 STRIKEOUTS 1 284 2 277 3 271 4 255 5 215 6 194 7 190	B.J.B orsa
1 363.0 2 265.1 3 255.0 4 246.2 5 245.0 6 235.2 7 232.2 8 231.1 9 225.2 10 224.1 STRIKEOUTS 1 284 2 277 3 271 4 255 5 215 6 194 7 190	B.J.B orsa
1 363.0 2 265.1 3 255.0 4 246.2 5 245.0 6 235.2 7 232.2 8 231.1 9 225.2 10 224.1 STRIKEOUTS 1 284 2 277 3 271 4 255 5 215 6 194 7 190 190 9 184 10 182	B.J.B orsa
1 363.0 2 265.1 3 255.0 4 246.2 5 245.0 6 235.2 7 232.2 8 231.1 9 225.2 10 224.1 STRIKEOUTS 1 284 2 277 3 271 4 255 5 215 6 194 7 190 190 9 184 10 182	B.J.B orsa
1 363.0 2 265.1 3 255.0 4 246.2 5 245.0 6 235.2 7 232.2 8 231.1 9 224.1 STRIKEOUTS 1 284 2 277 3 271 4 255 5 215 6 194 7 190 190 9 184 10 182 182	
1 363.0 2 265.1 3 255.0 4 246.2 5 245.0 6 235.2 7 232.2 8 231.1 9 225.2 10 224.1 STRIKEOUTS 1 284 2 277 3 271 4 255 5 215 6 194 7 190 9 184 10 182 182	B.J.B orsa
1 363.0 2 265.1 3 255.0 4 246.2 5 245.0 6 235.2 7 232.2 8 231.1 9 225.2 10 224.1 STRIKEOUTS 1 284 2 277 3 271 4 255 5 215 6 194 7 190 190 9 184 10 182 182 BATTING AV 1 194.	B.J.B orsa
1 363.0 2 265.1 3 255.0 4 246.2 5 245.0 6 235.2 7 232.2 8 231.1 9 225.2 10 224.1 STRIKEOUTS 1 284 2 277 3 271 4 255 5 215 6 194 7 190 190 9 184 10 182 182 BATTING AV 1 194 2 198	B.J.B orsa
1363.0 2265.1 3255.0 4246.2 5245.0 6235.2 7232.2 8231.1 9224.1 STRIKEOUTS 1284 2277 3271 4255 5215 6194 7190 182 182 BATTING AV 1194 2198 3206	B.J.B orsa
1 363.0 2 265.1 3 255.0 4 246.2 5 245.0 6 235.2 7 232.2 8 231.1 9 224.1 STRIKEOUTS 1 284 2 277 3 271 4 255 5 215 6 194 7 190 9 184 10 182 182 BATTING AV 1 194 2 198 3 206 4 209	B.J.B orsa
1 363.0 2 265.1 3 255.0 4 246.2 5 245.0 6 235.2 7 232.2 8 231.1 9 225.2 10 224.1 STRIKEOUTS 1 284 2 277 3 271 4 255 5 215 6 194 7 190 190 9 184 10 182 182 BATTING AV 1 194 2 198 3 206 4 209 5 212	B.J.B orsa
1 363.0 2 265.1 3 255.0 4 246.2 5 245.0 6 235.2 7 232.2 8 231.1 9 225.2 10 224.1 STRIKEOUTS 1 284 2 277 3 271 4 255 5 215 6 194 7 190 9 184 10 182 182 BATTING AV 1 194 2 198 3 206 4 209 5 212 6 217	
1 363.0 2 265.1 3 255.0 4 246.2 5 245.0 6 235.2 7 232.2 8 231.1 9 225.2 10 224.1 STRIKEOUTS 1 284 2 277 3 271 4 255 5 215 6 194 7 190 9 182 182 BATTING AV 1 194 2 198 3 206 4 209 5 212 6 217 7 218	
1 363.0 2 265.1 3 255.0 4 246.2 5 245.0 6 235.2 7 232.2 8 231.1 9 225.2 10 224.1 STRIKEOUTS 1 284 2 277 3 271 4 255 5 215 6 194 7 190 9 182 182 BATTING AV 1 194 2 198 3 206 4 209 5 212 6 217 7 218	



Jake Geglein

Matt Singer



INDIVIDUAL SEASON R

1 427 LanceD ur	
1 427 LanceD ur	N. 100 AB)
2 /4/ 11 1/ 1	ham2009
	bard1993
3 413 Tony Elsbi	ock1991
4 407 MikeK inn	ett1985
.407 Kevin You	kilis1999
6405 Kevin You	kilis2001
7 398 Tim Deffir	nger1979
8391 Matt Si ng	
9 390 Steve Bar	norst1996
	er1984
GAMES PLAYED	
1 60 MarkB eld	her2000
60 RvanM in	ges2000
	er2000
60 Anthony S	nowell2000
60 Craig Tew	es2000
60 Kevin Wils	son2000
60 Kevin You	kilis2000
8 59 Tony Cam	
	blen1999
	son2008
	ns on2008
	atterwhite2008
	er1999
59 Craig Tew	es1999
	son1999
	kilis1999
57 Keviii 10u	KIII3 1777
AT BATS	
1 263 Tony Cam	nana 2008
2 255 BrettClar	2001
3 246 Ryan Min	
4 243 Brad Schu	
5 242 MattSing	er 2000
6 240 Chris Ham	
7 238 MattSi ng	er 1999
238 Matt Sing	er2001
	son2008
10 237 Tony Cam	
10 237 1011y Cari	paria2007
RUNS SCORED	
1 85 Kevin You	kilis1999
2 81 Kevin You	
3 75 Kevin You	kilis2000
4 73 Anthony S	nowell1999
5 70 Brett Clar	c2001
70 MattSing	er1999
7 69 MattSing	er2001
8 67 Josh Harri	
	son2006
9 66 Josh Harri	son2008
	son2008
9 66 Josh Harri	son2008
9 66 Josh Harri 10 63 Ken Schno	son2008 eider1991
9 66 Josh Harri 10 63 Ken Schno	son
966 Josh Harri 1063 Ken Schno HITS 199 LanceD ur 296 Kevin You 393 Matt Sing	son
966 Josh Harri 1063 Ken Schno HITS 199 LanceD u 296 Kevin You	son
966 Josh Harri 1063 Ken Schno HITS 199 LanceD ut 296 Kevin You 393 Matt Sing	son
966 Josh Harri 1063 Ken Schno HITS 199 LanceD ut 296 Kevin You 393 Matt Sing 490 Josh Harri	son
966Josh Harri 1063Ken Schno HITS 199LanceD ur 296Kevin You 393Matt Sing 490Josh Harri 589Tony Cam 688BradS chu	son
966Josh Harri 1063Ken Schno HITS 199LanceD ut 296Kevin You 393Matt Sing 490Josh Harri 589Tony Cam 688BradS chu 785SteveB ar 85Kevin You	son
966Josh Harri 1063Ken Schno HITS 199LanceD ut 296Kevin You 393Matt Sing 490Josh Harri 589Tony Cam 688BradS chu 785SteveB ar 85Kevin You	son
966Josh Harri 1063Ken Schno HITS 199LanceD ur 296Kevin You 393Matt Sing 490Josh Harri 589Tony Cam 688BradS chu 785SteveB ar 85Kevin You 984BrettC lari 84JoshHarri	son
966Josh Harri 1063Ken Schno HITS 199LanceD ur 296Kevin You 393Matt Sing 490Josh Harri 589Tony Cam 688BradS chu 785SteveB ar 85Kevin You 984BrettC lari 84JoshHarri	son
966Josh Harri 1063Ken Schno HITS 199LanceD ur 296Kevin You 393Matt Sing 490Josh Harri 589Tony Cam 688BradS chu 785SteveB ar 85Kevin You 984BrettC lari 84Josh Harri 84Matt Sing	son
9. 66. Josh Harri 10. 63. Ken Schno HITS 1. 99. LanceD ur 2. 96. Kevin You 3. 93. Matt Sing 4. 90. Josh Harri 5. 89. Tony Cam 6. 88. BradS chu 7. 85. SteveB ar 85. Kevin You 9. 844 Brett Clari 84. Josh Harri 84. Matt Sing	son
966Josh Harri 1063Ken Schno HITS 199LanceD ur 296Kevin You 393Matt Sing 490Josh Harri 589Tony Cam 688BradS chu 785SteveB ar 85Kevin You 984BrettC lari 84Josh Harri 84Matt Sing	son
966Josh Harri 1063Ken Schno HITS 199LanceD ur 296Kevin You 393Matt Sing 490Josh Harri 589Tony Cam 688BradS chu 785SteveB ari 85Kevin You 984BrettC lari 84JoshHarri 84MattSing 84MikeS pin DOUBLES 125MikeK inn	son
966Josh Harri 1063Ken Schno HITS 199LanceD ut 296Kevin You 393Matt Sing 490Josh Harri 589Tony Cam 688BradS chu 785SteveB ar 85Kevin You 984BrettC lari 84JoshHar ri 84MattS ing 84MikeS pin DOUBLES 125MikeK inn 223Kevin You	son
966Josh Harri 1063Ken Schno HITS 199LanceD ur 296Kevin You 393Matt Sing 490Josh Harri 589Tony Cam 688BradS chu 785SteveB ari 85Kevin You 984BrettC lari 84JoshHarri 84MattSing 84MikeS pin DOUBLES 125MikeK inn	son
966Josh Harri 1063Ken Schno HITS 199LanceD ut 296Kevin You 393Matt Sing 490Josh Harri 589Tony Cam 688BradS chu 785SteveB ar 85Kevin You 984BrettC lari 84JoshHar ri 84MattS ing 84MikeS pin DOUBLES 125MikeK inn 223Kevin You	son
966Josh Harri 1063Ken Schno HITS 199LanceD ur 296Kevin You 393Matt Sing 490Josh Harri 589Tony Cam 688BradS chu 785SteveB ar 85Kevin You 984BrettC lar 84Josh Harri 84Matt Sing 84MikeS pin DOUBLES 125MikeK inn 223Kevin You 322Josh Harri 421Cameron S	son
966Josh Harri 1063Ken Schno HITS 199LanceD ur 296Kevin You 393Matt Sing 490Josh Harri 589Tony Cam 688BradS chu 785SteveB ar 85SteveB ar 85Stevin You 984BrettC lar 84JoshHarri 84MattS ing 84MikeS pin DOUBLES 125MikeK inn 223Kevin You 322Josh Harri 421Cameron S 21MattS ing	son
966Josh Harri 1063Ken Schne HITS 199LanceD ur 296Kevin You 393Matt Sing 490Josh Harri 589Tony Cam 688BradS chu 785SteveB ari 85Kevin You 984Brett Clari 84JoshHarri 84MattS ing 84Mike S pin DOUBLES 125MikeK inn 223Kevin You 322Josh Harri 421Cameron S 21MattS ing 21Kevin You 21Kevin You 21MattS ing 21Kevin You 21	son
966 Josh Harri 1063 Ken Schno HITS 199 LanceD ur 296 Kevin You 393 Matt Sing 490 Josh Harri 589 Tony Cam 688 BradS chu 785 SteveB ar 85 Kevin You 984 BrettC lari 84 Josh Harri 84 MattS ing 84 MikeS pin DOUBLES 125 MikeK inn 223 Kevin You 322 Josh Harri 421 Cameron S 21 MattS ing 21 MattS ing 21 Kevin You 720 SteveB ar	son
966Josh Harri 1063Ken Schno HITS 199LanceD ur 296Kevin You 393Matt Sing 490Josh Harri 589Tony Cam 688BradS chu 785SteveB ari 85Kevin You 984Brett Clar 84Josh Harri 84Matt Sing 84Mike Spin DOUBLES 125Mike Kinn 223Kevin You 322Josh Harri 421Cameron S 21Matt Sing 21Kevin You 720SteveB ari 20Logan Pai	son
966Josh Harri 1063Ken Schno HITS 199LanceD ur 296Kevin You 393Matt Sing 490Josh Harri 589Tony Cam 688BradS chu 785SteveB ar 85Kevin You 984BrettC lar 84JoshHarri 84MattS ing 84MikeS pin DOUBLES 125MikeK inn 223Kevin You 322Josh Harri 421Cameron S 21MattS ing 21Kevin You 720SteveB ar 20Logan Pai 20Logan Pai 20MattS ing	son
966Josh Harri 1063Ken Schno HITS 199LanceD ur 296Kevin You 393Matt Sing 490Josh Harri 589Tony Cam 688BradS chu 785Steve B ari 84Josh Harri 84Josh Harri 84Matt Sing 84Mike S pin DOUBLES 125Mike K inn 223Kevin You 322Josh Harri 421Cameron S 21Matt Sing 21Kevin You 720Steve B ari 20Logan Pai	son
966Josh Harri 1063Ken Schno HITS 199LanceD ur 296Kevin You 393Matt Sing 490Josh Harri 589Tony Cam 688BradS chu 785SteveB ar 85Kevin You 984BrettC lar 84JoshHarri 84MattSing 84MikeS pin DOUBLES 125MikeK inn 223Kevin You 322Josh Harri 421Cameron S 21MattSing 21Kevin You 720SteveB ar 20Logan Pai 20Logan Pai 20MattSing	son

RECORDS
TRIPLES
1. 9 Billy Wolff. 1965 2. 8 TonyCampana 2008 3. 7 JoeB arbieri 1950 7 LaFringeH ayes 2005 7 LoganP arker 2006 6. 6 AnthonyS nowell 1999 7 5 Hudie Camp. 1969 5 MikeCusumano 1971 5 Don Good 1971 5 Ike M isali 1955
5LaFringeHayes 2006 5JohnMe yer 1965 HOME RUNS 123 MikeS pina 2009 221 MikeS pina 2008 319 Kevin Youkilis 2000
4. .18 Kevin Youkilis .2001 5. .17 Matt Singer .1999 6. .15 John Carney .1997 15 .15 .194 .2002 15 .194 .195 .1999 9 .14 .037 Hard doerfer .1985 14 .194 .194 .194 14 .195 .196 .196 14 .196 .196 .196 14 .196 .196 .196 14 .196 .196 .196 14 .196 .196 .196 14 .196 .196 .196 14 .196 .196 .196 14 .196 .196 .196 14 .196 .196 .196 15 .196 .196 .196 .196 16 .196 .196 .196 .196 .196 17 .196 .196 .196 .196 .196 .196 18 .196 .196 .196 .196 .196 .196 .196 .196 .196 .196 .196 .196 .196 .196 .
14 Cameron Satterwhite2008 RUNS BATTED IN
1 79 MattSinger
79 MikeSpina 2008 3. 72 Kevin Youkilis 1999 4 .69 Logan Parker 2006 69 MikeSpina 2009 6 .66 ChrisHamblen 2011
765
1 166 MattSi nger
2. 163 Mike Spina 2008 3. 158 Kevin Youkilis 1999 4. 157 Kevin Youkilis 2000 5. 154 Mike Spina 2009 6. 150 Kevin Youkilis 2001 7. 149 Cameron Satterwhite 2008 8. 146 LanceD urham 2009 9. 141 Logan Parker 2006 10. 138 Matt Singer 2000
WALKS 2000 1
HIT BY PITCH
1
7. 12 MattSi nger 1999 12 Craig Tewes 1999 12 Kevin Youkilis 2001 10 11 Mark Belcher 2000 11 K.B. Johns on 1988 11 Craig Tewes 2000
•
STRIKEOUTS
182 BrianS zarmach2006 259 JudM cMillin1997 59 Kevin Wilson2001
458 RyanM inges2000 58 Kevin Johns on2008
6 57 RyanM inges
55 Caryu aniel

SACRIFICE FLIES	SACRIFICE FLI	
1	SACRIFICE FLI	
9		
3. 7 MattP rimack. 1995 7 Craig Tewes. 2000 5. 6 TonyH esketh. 1995 6 JackN elson 2006 6 Logan Parker 2006 6 Cameron Satterwhite 2007 9. 5 TonyH esketh 1996 5 CoreyHi inton 1999 5 DaleN orris 1998 SACRIFICE HITS 1. 15 JerryMe rrill 1995 2. 14 Kevin Wilson. 2000 3. 12 Adam Yeager 2006 4. 11 Greg Baker 1995 11. Steve Soloria 1987 6. 10. JerryLux 1977 10. Brandon Moore 1998 8. 99 CaryD aniel 1997 9 ScottH eller 1997 9 JeffL eytze 1997 9 JeffL eytze 1997 9 JeffL eytze 1997 9 Jamel Scott 2008 9 Kevin Wilson 2008 3. 35 Jamel Scott 2008 3. 35 Jamel Scott 2008 6. 28 Mike Cox 1992 7. 25 Steve Barhorst 1995 24 Adam Yeager 2006 6. 28 Mike Cox 1992 7. 25 Steve Barhorst 1995 25 Tim Coyne 1982 9. 24 PatMag inn 1965 24 TroyMuc kerheide 1995 25 Tim Coyne 1982 9. 24 PatMag inn 1965 24 TroyMuc kerheide 1995 3. 731 Mike Spina 2008 4. 729 Mark Gabbard 1995 3. 731 Mike Spina 2008 4. 729 Mark Gabbard 1991 3. 731 Mike Spina 2008 4. 729 Mark Gabbard 1991 3. 731 Mike Spina 2008 4. 729 Mark Gabbard 1993 5. 171 Kevin Youkilis 2000 6. 714 Kevin Youkilis 2001 7. 710 John Young 1987 8. 697 Matt Singer 1999 9. 694 Steve Pickerell 2003 10. 683 Mike Mottice 1991 1. 549 Kevin Youkilis 2001 7. 500 K. B. Johnson 1988 8. 498 Mark Muscenti 2006 9. 491 Mike Curley 1973 1. 0. 885 John Hansberry 1973 1. 0. 680 Bill Faul 1995 2. 1. 1. Craig Tewes 1999 9. 694 Steve Pickerell 2003 10. 683 Mike Mottice 1991 10. 485 John Zaksek 1999 11. 549 Kevin Youkilis 2000 7. 500 K. B. Johnson 1988 8. 498 Mark Muscenti 2000 9. 185 Tim B urman 1974 10. 199 Carmine Lemma 1995 11. 1. Chris H olt 1995 12. 1. 1. Chris H olt 1995 13. 1. 1. Chris H olt 1995 14. 1. 15 John Son 1988 15. 171 Kevin Youkilis 1996 15. 1. 2. 40 John Son 1988 18. 498 Mark Muscenti 1996 19. 185 Tim B urman 1974 10. 199 Carmine Lemma 1996 19. 19 Jim Martini 1999 19. Jim Martini 1999 19. Jim Martini		
7 Craig Tewes	3 7	MattPrimack 1995
5. 6 TonyH esketh 1995 6. JackN elson 2006 6. Logan Parker 2006 6. Cameron Satterwhite 2007 9. 5 TonyH esketh 1996 5 CoreyHi nton 1999 5 DaleN orris 1962 5 Todd Seymour 1988 SACRIFICE HITS 1995 2. 14 Kevin Wilson 2000 3. 12 Adam Yeager 2006 4. 11 Greg Baker 1995 11 SteveSoloria 1987 6. 10 JerryLux 1972 10 Brandon Moore 1998 8. 9 CaryD aniel 1997 9 Scotth eller 1997 9 Jamels cott 2008 9 Kevin Wilson 1999 STOLEN BASES 1. 60 TonyC ampana 2007 2. 44 TonyC ampana 2008 3. 35 Jamels Cott 2008 4. 2008 35 Ken Schneider 1991 5. 32 Josh Har rison 2008 6. 28 Mike Cox 1992 7. 255 Steve Barbrost 1995 254 Troy Muckerheide 1995 244 Troy Muckerheide 1995 244 Troy Muckerheide 1995 244 Troy Muckerheide 1995 245 Tim Coyne 1995 246 Adam Yeager 2007 SLUGGING PERCENTAGE 1991 1. 779 Billy Wolff 1965 2. 741 Tony Elsbrock 1991 3. 731 Mike Spina 2008 4. 729 Mark Gabbard 1993 5. 717 Kevin Youkilis 2000 6. 714 Kevin Youkilis 2001 7. 710 John Young 1997 9. 694 StevePickerell 2003 10 683 Mike Mottice 1991 0N-BASE PERCENTAGE 1. 549 Kevin Youkilis 2001 7. 710 John Young 1997 9. 694 StevePickerell 2003 10 683 Mike Mottice 1991 0N-BASE PERCENTAGE 1. 549 Kevin Youkilis 2000 7. 500 K.B. Johnson 1988 8. 498 Mark Muscenti 2006 9. 491 Mike Curley 1973 10 485 John Zakek 1998 11 15 Craig Tewes 1999 12 16 30 30 30 30 30 30 30 3	7	Crain Tewes 2000
6. Logan Parker 2006 6. Cameron Satterwhite 2007 9. 5. TonyH esketh 1996 5. CoreyHi inton 1999 5. DaleN orris 1988 SACRIFICE HITS 1. 15. JerryMe rrill 1995 2. 14. Kevin Wilson 2000 3. 12. Adam Yeager 2006 4. 11. Greg Baker 1995 6. 10. JerryLux 1972 10. Brandon Moore 1998 8. 9. CaryD aniel 1997 9. ScottH eller 1997 9. JeffLeytze 1997 9. JamelS cott 2008 9. Kevin Wilson 1999 STOLEN BASES 1. 60. TonyC ampana 2007 2. 44. TonyC ampana 2008 3. 35. JamelS cott 2008 3. 35. JamelS cott 2008 3. 35. JamelS cott 2008 6. 28. Mike Cox 1992 7. 25. Steve Barhorst 1995 24. TroyMuc kerheide 1995 3. 731 MikeS pina 2008 4. 729 Mark G abbard 1993 5. 717. Kevin Youkilis 2000 6. 714 Kevin Youkilis 2001 7. 710 John Young 1987 8. 697 Matt Singer 1999 9. 694 Steve Pickerell 2003 10. 683 Mike Mottice 1991 0N-BASE PERCENTAGE 1. 549 Kevin Youkilis 2001 7. 710 John Young 1987 8. 697 Matt Singer 1999 9. 694 Steve Pickerell 2003 10. 683 Mike Mottice 1991 0N-BASE PERCENTAGE 1. 549 Kevin Youkilis 2000 6. 502 LanceD urham 2009 7. 500 K.B. Johnson 1988 8. 498 Mark Muscenti 2006 9. 491 Mike Curley 1973 4. 507 Kevin Youkilis 2000 7. 500 K.B. Johnson 1988 8. 498 Mark Muscenti 2006 9. 491 Mike Curley 1973 10. 485 John Zaksek 1988 EARNED RUN AVG (MIN. 50.0 INNINGS) 1. 0.80 Bill Faul 1996 5. 1.54 Andy Lauderback 1991 0N-BASE PERCENTAGE 1. 549 Kevin Youkilis 2000 9. 491 Mike Curley 1973 10. 485 John Zaksek 1988 EARNED RUN AVG (MIN. 50.0 INNINGS) 1. 0.80 Bill Faul 1996 9. 1997 9. 1998 9. 1999 9.	5 6	TonyH esketh1995
9. 5 TonyHesketh	6	JackN elson2006
9. 5 TonyHesketh	6	Logan Parker2006
5 CoreyHi Inton. 1999 5 DaleN orris. 1962 5 ToddS eymour 1988 SACRIFICE HITS 1 15 Jerry Me rrill. 1995 2 14 Kevin Wilson. 2000 3 12 Adam Yeager 2006 4 111 Greg Baker. 1995 11 Steve Soloria 1987 6 10 Jerry Lux. 1972 10 Brandon Moore 1998 8 9 GaryD aniel. 1997 9 Scotth eller. 1997 9 Jeffle vtze. 1997 9 Jeffle vtze. 1997 9 Jamel S. cott. 2008 9 Kevin Wilson. 1999 STOLEN BASES 1 60 Tony Campana 2007 2 44 Tony Campana 2008 3 35 Jamel S. cott. 2008 3 35 Jamel S. cott. 2008 3 35 Jens Cott. 2008 3 35 Jens Cott. 2008 3 35 Jens Cott. 2008 6 28 Mike Cox. 1992 7 25 Steve Barhorst 1995 25 Tim Coyne. 1982 9 24 Pat Mag inn. 1965 24 Troy Muc kerheide 1995 24 Troy Muc kerheide 1995 24 Troy Muc kerheide 1995 24 Adam Yeager 2007 SLUGGING PERCENTAGE 1 779 Billy Wolff. 1965 2 741 Tony Elsbrock. 1991 3 731 Mike Spina 2008 4 729 Mark Gabbard. 1993 5 717 Kevin Youkilis. 2000 6 714 Kevin Youkilis. 2001 7 710 John Young 1987 8 697 Matt Singer 1999 9 694 Steve Pickerell 2003 10 683 Mike Mottice 1991 ON-BASE PERCENTAGE 1 549 Kevin Youkilis. 2001 7 710 John Hansberry 1973 4 507 Kevin Youkilis. 2001 7 500 K.B. Johnson 1988 8 498 Mark Muscenti 2006 9 491 Mike Curley 1973 10 485 John Zaksek 1988 EARNED RUN AVG (MIN. 50.0 INNINGS) 1 0.80 Bill Faul 1966 9 491 Mike Curley 1973 10 485 John Zaksek 1988 EARNED RUN AVG (MIN. 50.0 INNINGS) 1 1 Chrish olt 1995 9 1 1996 9 1997 9 Silly Burman 1974 1 540 1999 9 1815 1999 9 1999 9 1900 1999 9 1916 1999 9 1916 1999 9 1916 1999 9 1916 1999 9 1917 1999 9 1918 1999 9 1918 1999 9 1919 1995 9 1918 1999 9 1919 1995 9 1918 1999 9 1919 1999 9 1919 1999 9 1919	9 5	Tony Hesketh 1996
5. ToddS eymour 1988 SACRIFICE HITS 1995 1. 1.5 Jerry Me rrill 1995 2. 14 Kevin Wilson 2000 3. 12 Adam Yeager 2006 4. 11. Greg Baker 1995 11. Steve Soloria 1987 6. 10. JerryLux 1972 10. Brandon Moore 1998 8. 9. CaryD aniel 1997 9. ScottH eller 1997 9. Jamel Scott 2008 9. Kevin Wilson 1999 STOLEN BASES 1 60. TonyC ampana 2007 2. 44. TonyC ampana 2008 3. 35. JamelS cott 2008 3. 35. JamelS cott 2008 3. 35. JamelS cott 2008 3. 35. Jamel Scott 2008 3. 35. Jamel Scott 2008 3. 35. Jamel Scott 2008 3. 20 Josh Harrison 2008 6. 28 Mike Cox 1992 7. 25. Steve Barhorst 1995 25. Tim Coyne 1982 9. 24. PatMagin 1965 24. Troy Muckerhe	5	CoreyHi nton1999
SACRIFICE HITS 1995	5	DaleN orris1962
115. Jerry Me rrill	5	Todd S eymour1988
3. 12. Adam Yeager	SACKIFICE HII	larryMarrill 1995
3. 12. Adam Yeager	7 14	Kevin Wilson 2000
4	3 12	Adam Yeager2006
6	4 11	Greg Baker1995
8	11	Steve Soloria1987
8	0 10 10	Jerry Lux
9	8 9	CarvDaniel 1997
9	9	ScottH eller1997
9. Kevin Wilson	9	leffl evtze 1997
\$\frac{50}{2}\$. \text{A4} \text{TonyCampana} \text{2008} \\ 3. \text{A5} \text{ConyCampana} \text{2008} \\ 3. \text{35} \text{KenSchneider} \text{1991} \\ 5. \text{32} \text{Josh Har rison} \text{2008} \\ 6. \text{28} \text{Mike Cox} \text{1992} \\ 7. \text{25} \text{Steve Barhorst} \text{1995} \\ 25 \text{TimCoyne} \text{1995} \\ 24 \text{PatMag inn} \text{1965} \\ 24 \text{Troy Muckerheide} \text{1995} \\ 24 \text{Adam Yeager} \text{2007} \\ \$\frac{5}{2} \text{Tinc Myne} \text{1996} \\ 24 \text{Adam Yeager} \text{2007} \\ \$\frac{5}{2} \text{Tinc Myne} \text{1991} \\ 3 \text{731} \text{Mike Spina} \text{2008} \\ 4 \text{729} \text{Mark Gabbard} \text{1993} \\ 5 \text{717} \text{Kevin Youkilis} \text{2000} \\ 6 \text{729} \text{Mark Gabbard} \text{1997} \\ 3 \text{710} \text{John Young} \text{1987} \\ 8 \text{697} \text{Matt Singer} \text{1999} \\ 9 \text{694} \text{5teve Pickerell} \text{2003} \\ 10 \text{683} \text{Mike Mottice} \text{1991} \\ \text{ON-BASE PERCENTAGE} \text{1} \text{549} \text{kevin Youkilis} \text{2001} \\ 2 \text{511} \text{Craig Tewes} \text{1999} \\ 3 \text{508} \text{John Hansberry} \text{1999} \\ 6 \text{502} \text{LanceD urham} \text{2000} \\ 5 \text{503} \text{kevin Youkilis} \text{2000} \\ 5 \text{500} \text{Keyin Youkilis} \text{2000} \\ 7 \text{500} \text{Keyin Youkilis} \text{2000} \\ 7 500	9	JamelS cott2008
160. TonyC ampana	9	Kevin Wilson1999
160. TonyC ampana	STOLEN RASE	5
2. 44 TonyCampana 2008 3. 35 JamelS cott. 2008 35 Ken Schneider 1991 5. 32 Josh Harrison 2008 6. 28 Mike Cox 1992 7. 25 Steve Barhorst 1995 25 Tim Coyne 1982 9. 24 Pat Mag inn 1965 24 Troy Muckerheide 1995 24 Adam Yeager 2007 SLUGGING PERCENTAGE 1. 779 Billy Wolff 1965 2. 741 Tony Elsbrock 1991 3. 731 MikeS pina 2008 4. 729 Mark Gabbard 1993 5. 717 Kevin Youkilis 2000 6. 714 Kevin Youkilis 2001 7. 710 John Young 1987 8. 697 Matt Singer 1999 9. 694 Steve Pickerell 2003 10. 683 Mike Mottice 1991 ON-BASE PERCENTAGE 1. 549 Kevin Youkilis 2001 2. 511 Craig Tewes 1999 3. 508 John Hansberry 1973 4. 507 Kevin Youkilis 2000 5. 503 Kevin Youkilis 2000 5. 503 Kevin Youkilis 2000 7. 500 K. B. Johnson 1988 8. 498 Mark Muscenti 2009 7. 500 K. B. Johnson 1988 8. 498 Mark Muscenti 2009 7. 500 K. B. Johnson 1988 8. 498 Mark Muscenti 2009 7. 500 K. B. Johnson 1988 8. 498 Mark Muscenti 2006 9. 491 Mike Curley 1973 10. 485 John Zaksek 1988 EARNED RUN AVG (MIN. 50.0 INNINGS) 1. 0.80 Bill Faul 1962 2. 0.87 WilburErmst 1956 3. 1.41 Carl Bouldin 1959 4. 1.51 Scott'S imonds 1965 5. 1.54 AndyL auderback 1974 1.55 Bill Faul 1967 9. 1.85 Tim B urman 1974 10. 1.99 Carmine Lemma 1974 9 Jim Martini 1979 9 Bill Metzinger 1992 9 Dan Osterbrock 2007	1 60	TonyCampana2007
35. Ken Schneider 1991 5	2 44	Tony Campana2008
5	335	JamelS cott2008
6. 28 Mike Cox. 1992 7. 25 Steve Barhorst. 1995 25 TimC oyne. 1982 9. 24 PatMag inn. 1965 24 Troy Muckerheide 1995 24 Adam Yeager 2007 SLUGGING PERCENTAGE 1. 779 Billy Wolff. 1965 2. 741 Tony Elsbrock. 1991 3. 3731 MikeS pina 2008 4. 729 MarkG abbard. 1993 5. 717 Kevin Youkilis. 2000 6. 714 Kevin Youkilis. 2001 7. 710 John Young. 1987 8. 697 Matt Singer. 1999 9. 694 StevePickerell 2003 10. 683 Mike Mottice 1991 ON-BASE PERCENTAGE 1. 549 Kevin Youkilis. 2001 2. 511 Craig Tewes. 1999 3. 508 John Hansberry. 1973 4. 507 Kevin Youkilis. 2000 5. 503 Kevin Youkilis. 2000 5. 503 Kevin Youkilis. 1999 6. 502 LanceD urham 2009 7. 500 K.B. Johnson 1988 8. 498 Mark Muscenti. 2006 9. 491 MikeC urley. 1973 10. 485 John Zaksek. 1988 EARNED RUN AVG (MIN. 50.0 INNINGS) 1. 0.80 Bill Faul 1962 2. 0.87 Wilbur Ernst 1956 3. 1.41 Carl Bouldin. 1959 4. 1.51 Scott's imonds 1965 5. 1.54 Andy Lauderback. 1974 1.54 Urtus Moak 2000 7. 1.55 Bill Faul 1967 9. 1.85 TimB urman 1974 10. 1.99 Carmine Lemma 1978 WINS 1. 11 ChrisH olt 1995 9. Jim Martini 1979 9. Bill Metzinger. 1992 9. Jan Os terbrock 2006 9. 8 ChrisM urphy 1995	35	Ken's chneider1991
9	5 32 6 78	Mike Cov 1997
9	7 25	Steve Barhorst1995
9	25	Tim Coyne1982
24. Iroy Muckerheide. 1995 24. Adam Yeager	9 24	PatMag inn1965
\$\textbf{SUGGING PERCENTAGE} 1	24	Troy Muckerheide1995
1	24	Adam Yeager2007
1	SLUGGING PE	RCENTAGE
3. 731 MikeSpina 2008 4. 729 MarkG abbard 1993 5. 717 Kevin Youkilis. 2000 6. 714 Kevin Youkilis. 2001 7. 710. John Young 1987 8. 697 Matt Singer 1999 9. 694 StevePickerell 2003 10. 683 Mike Mottice 1991 ON-BASE PERCENTAGE 1. 549 Kevin Youkilis. 2001 2. 511 Craig Tewes. 1999 3. 508 John Hansberry 1973 4. 507 Kevin Youkilis. 2000 5. 503 Kevin Youkilis. 2000 5. 503 Kevin Youkilis. 1999 6. 502 LanceD urham 2009 7. 500 K.B. Johnson 1988 8. 498 Mark Muscenti 2006 9. 491 Mike Curley. 1973 10. 485 John Zaksek 1988 EARNED RUN AVG (MIN. 50.0 INNINGS) 1. 0.80 Bill Faul 1962 2. 0.87 WilburErnst 1956 3. 1.41 Carl Bouldin. 1959 4. 1.51 Scott Simonds 1965 5. 1.54 Andyl auderback 1974 1.54 CurtusMoak 2000 7. 1.55 Bill Faul 1967 9. 1.85 Tim Burman 1974 10. 1.99 Carmine Lemma 1978 WINS 1. 1. (ChrisH olt. 1995 WINS 1. 1. (ChrisH olt. 1995 MINS 1. 1. (ChrisH olt. 1999 MINS MINS 1. (ChrisH olt. 1995 MINS MINS 1. (ChrisH olt. 1999 MINS MINS 1. (ChrisH olt. 1995 MINS MINS 1. (ChrisH olt. 1995 MINS MINS 1. (ChrisH olt. 1995	1779	Billy Wolff1965
4. 729. MarkG abbard. 1993 5. 717. Kevin Youkilis. 2000 6. 714. Kevin Youkilis. 2001 7. 710. John Young. 1987 8. 697. Matt Singer. 1999 9. 694. StevePickerell 2003 10. 683. Mike Mottice 1991 ON-BASE PERCENTAGE 1. 549. Kevin Youkilis. 2001 2. 511. Craig Tewes. 1999 3. 508. John Hansberry 1973 4. 507. Kevin Youkilis. 2000 5. 503. Kevin Youkilis. 2000 5. 503. Kevin Youkilis. 2000 7. 500. K.B. Johnson 1988 8. 498. Mark Muscenti 2006 9. 491. MikeCurley. 1973 10. 485. John Zaksek. 1988 EARNED RUN AVG (MIN. 50.0 INNINGS) 1. 0.80. Bill Faul 1962 2. 0.87. Wilbur Ernst 1956 3. 1.41. Carl Bouldin. 1959 4. 1.51. ScottSimonds 1965 5. 1.54. AndyL auderback 1974 1.54. Curtus Moak 2000 7. 1.55. Bill Faul 1961 8. 1.75. Jose Worall 1961 8. 1.75. Jose Worall 1967 9. 1.85. TimB urman 1974 10. 1.99. Carmine Lemma 1978 WINS 1. 11. ChrisH olt 1995 9. Imm Burman 1974 9. TonyCento. 1999 9. Jim Martini 1979 9. Bill Metzinger. 1992 9. DanOs terbrock 2006 9. En Mory Cento. 2007 9. DanOs terbrock 2006 9. En Mory Cento. 2008 9. En Mory Cento. 2008 9. En Mory Cento. 2008 9. En KorisM urphy 1995	2741	Tony Elsbrock1991
5	3/31	MikeS pina2008
6	5 717	Kevin Youkilis 2000
7. 710. John Young. 1987 8. 697. Matt Singer. 1999 9. 694. SteveP ickerell. 2003 10. 683. Mike Mottice. 1991 ON-BASE PERCENTAGE 1. 549. Kevin Youkilis. 2001 2. 511. Craig Tewes. 1999 3. 508. John Hansberry. 1973 4. 507. Kevin Youkilis. 2000 5. 503. Kevin Youkilis. 1999 6. 502. LanceD urham. 2009 7. 500. K.B. Johnson. 1988 8. 498. Mark Muscenti. 2006 9. 491. MikeCurley. 1973 10. 485. John Zaksek. 1988 EARNED RUN AVG (MIN. 50.0 INNINGS) 1. 0.80. Bill Faul 1962 2. 0.87. WilburErnst 1956 3. 1.41. Carl Bouldin. 1959 4. 1.51. ScottSimonds 1965 5. 1.54. AndyL auderback. 1974 1.54. CurtusMoak 2000 7. 1.55. Bill Faul 1967 9. 1.85. TimB urman 1974 10. 1.99. Carmine Lemma 1978 WINS 1. 11. ChrisH olt. 1995 3. 9. SteveB levins 2006 9. Tim B urman 1974 9. TonyC ento. 1999 9. Jim M artini. 1979 9. Bill M etzinger. 1992 9. Dan Os terbrock 2008 9. 8. ChrisM urphy 1995		
No.	7 710	John Young 1987
No.	8697	Matt Singer1999
No.	9694	StevePickerell2003
1. 549 Kevin Youkilis 2001 2. 511 Craig Tewes 1999 3. 508 John Hansberry 1973 4. 507 Kevin Youkilis 2000 5. 503 Kevin Youkilis 1999 6. 502 LanceD urham 2009 7. 500 K.B. Johnson 1988 8. 498 Mark Muscenti 2006 9. 491 Mike Curley 1973 10. 485 John Zaksek 1988 EARNED RUN AVG (MIN. 50.0 INNINGS) 1. 0.80 Bill Faul 1962 2. 0.87 WilburE rnst 1952 3. 1.41 Carl Bouldin 1955 4. 1.51 ScottS imonds 1965 5. 1.54 AndyL auderback 1974 1.54 Curtus Moak 2000 7. 1.55 Bill Faul 1967 9. 1.85 Tim	10	wike wotuce1991
2. 511. Craig Tewes. 1999 3. 508. John Hansberry 1973 4. 507. Kevin Youkilis. 2000 5. 503. Kevin Youkilis. 1999 6. 502. LanceD urham 2009 7. 500. K.B. Johnson 1988 8. 498. Mark Muscenti 2006 9. 491. MikeCurley. 1973 10. 485. John Zaksek 1988 EARNED RUN AVG (MIN. 50.0 INNINGS) 1. 0.80. Bill Faul 1962 2. 0.87. WilburE mst 1956 3. 1.41. Carl Bouldin. 1959 4. 1.51. ScottSimonds 1965 5. 1.54. Andyl. auderback 1974 1.54. CurtusMoak 2000 7. 1.55. Bill Faul 1961 8. 1.75. Jose Worall 1967 9. 1.85. TimB urman 1974 10. 1.99. Carmine Lemma 1958 WINS 1. 11. ChrisH olt 1995 WINS 1. 11. ChrisH olt 1995 2. 10. JoeB yrne. 1985 3. 9. SteveB levins 2006 9. Tim B urman 1974 9. TonyC ento. 1999 9. Jim M artini. 1979 9. Bill M etzinger. 1992 9. Dan Os terbrock 2008 9. 8. ChrisM urphy 1995	ON-BASE PER	CENTAGE
3508. John Hansberry	1 549	Kevin Youkilis2001
4. 507 Kevin Youkilis. 2000 5. 503 Kevin Youkilis. 1999 6. 502 LanceD urham 2009 7. 500 K.B. Johnson. 1988 8. 498 Mark Muscenti 2006 9. 491 MikeCurley. 1973 10. 485 John Zaksek. 1988 EARNED RUN AVG (MIN. 50.0 INNINGS) 1. 0.80 Bill Faul 1962 2. 0.87 Wilbur Ernst 1956 3. 1.41 Carl Bouldin. 1959 4. 1.51 Scott Simonds 1965 5. 1.54 Andy Lauderback 1974 1.54 Curtus Moak 2000 7. 1.55 Bill Faul 1961 8. 1.75 Jose Worall 1967 9. 1.85 TimB urman 1974 10. 1.99 Carmine Lemma 1958 WINS 1. 11 Chris Holt 1995 WINS 1. 11 Chris Holt 1995 WINS 1. 11 Chris Holt 1995 3. 9 Steve B levins 2006 9 Tim B urman 1974 9 Tony Cento. 1999 9 Jim Martini 1979 9 Bill Metzinger. 1992 9 Dan Os terbrock 2007 9 Dan Os terbrock 2007 9 Dan Os terbrock 2008 9. 8 Chris M urphy 1995	2511	Craig Tewes1999
5. 503 Kevin Youkilis. 1999 6. 502 LanceD urham 2009 7. 500 K.B. Johnson 1988 8. 498 Mark Muscenti. 2006 9. 491 MikeCurley. 1973 10. 485 John Zaksek. 1988 EARNED RUN AVG (MIN. 50.0 INNINGS) 1. 0.80 BillFaul 1962 2. 0.87 WilburErnst 1956 3. 1.41 Carl Bouldin. 1959 4. 1.51 ScottS imonds 1965 5. 1.54 AndyL auderback 1974 1.54 CurtusMoak 2000 7. 1.55 BillFaul 1961 8. 1.75 Jose Worall 1967 9. 1.85 TimB urman 1974 10. 1.99 Carmine Lemma 1958 WINS 1. 11 ChrisH olt 1995 WINS 1. 11 ChrisH olt 1995 2. 10 JoeB yrne 1985 3. 9 SteveB levins 2006 9 Tim B urman 1974 9 TonyC ento 1999 9 Jim M artini 1979 9 BillM etzinger 1992 9 DanOs terbrock 2008 9. 8 ChrisM urphy 1995		
6. 502 LanceD urham 2009 7. 500 K.B. Johnson 1988 8. 498 Mark Muscenti 2006 9. 491 Mike Curley 1973 10. 485 John Zaksek 1988 EARNED RUN AVG (MIN. 50.0 INNINGS) 1. 0.80 BillFaul 1962 2. 0.87 WilburErnst 1956 3. 1.41 Carl Bouldin 1959 4. 1.51 ScottS imonds 1965 5. 1.54 Andyl auderback 1974 1.54 CurtusMoak 2000 7. 1.55 BillFaul 1961 8. 1.75 Jose Worall 1967 9. 1.85 TimB urman 1974 10. 1.99 Carmine Lemma 1958 WINS 1. 11 ChrisH olt 1995 2. 10 JoeB yrne 1985 3. 9 SteveB levins 2006 9 TimB urman 1974 9 TonyC ento 1999 9 JimMartini 1979 9 BillM etzinger 1992 9 DanOs terbrock 2007 9 DanOs terbrock 2007 9 DanOs terbrock 2006 9 TimB urphy 1995	3508	John Hansberry1973
7 500 K.B. Johnson	4507	Kevin Youkilis2000
9	4507 5503	Kevin Youkilis2000 Kevin Youkilis1999
10	4507 5503 6502 7500	Kevin Youkilis
Carrier Carr	4507 5503 6502 7500 8498	Kevin Youkilis. 2000 Kevin Youkilis. 1999 LanceD urham 2009 K.B. Johnson 1988 Mark Muscenti 2006
10.80 BillFaul 1962 20.87 WilburErnst 1956 31.41 Carl Bouldin 1959 41.51 ScottSimonds 1965 51.54 AndyL auderback 1974 1.54 CurtusMoak 2000 71.55 BillFaul 1961 81.75 Jose Worall 1967 91.85 TimB urman 1974 101.99 Carmine Lemma 1958 WINS 1	4507 5503 6502 7500 8498 9491	Kevin Youkilis. 2000 Kevin Youkilis. 1999 LanceD urham 2009 K.B. Johnson. 1988 Mark Muscenti. 2006 MikeC urley. 1973
20.87 WilburErnst 1956 31.41 Carl Bouldin 1959 41.51 ScottS imonds 1965 51.54 Andyl auderback 1974 1.54 CurtusMoak 2000 71.55 BillFaul 1961 81.75 Jose Worall 1967 91.85 TimB urman 1974 101.99 Carmine Lemma 1958 WINS 111 ChrisH olt 1995 210 JoeB yrne 1985 39 SteveB levins 2006 9 TimB urman 1974 9 TonyC ento 1999 9 JimM artini 1979 9 BillM etzinger 1992 9 DanOs terbrock 2007 9 DanOs terbrock 2008 9 8 ChrisM urphy 1995	4507 5503 6502 7500 8498 9491	Kevin Youkilis. 2000 Kevin Youkilis. 1999 LanceD urham 2009 K.B. Johnson. 1988 Mark Muscenti. 2006 MikeC urley. 1973
3 1.41 Carl Bouldin	4507 5503 6502 7500 8498 9491 10485	Kevin Youkilis. 2000 Kevin Youkilis. 1999 LanceD urham 2009 K.B. Johnson 1988 Mark Muscenti 2006 MikeC urley 1973 John Zaksek 1988
41.51 Scott's imonds 1965 51.54 AndyL auderback 1974 1.54 Curtus Moak 2000 71.55 Bill Faul 1961 81.75 Jose Worall 1967 91.85 TimB urman 1974 101.99 Carmine Lemma 1958 WINS 111 ChrisH olt 1995 210 JoeB yrne 1985 39 SteveB levins 2006 9TimB urman 1974 9TonyCento 1999 9TimB urman 1974 9TonyCento 1999 9TimB urman 1979 9Ti	4507 5503 6502 7500 8498 9491 10485	Kevin Youkilis. 2000 Kevin Youkilis. 1999 LanceD urham 2009 K.B. Johnson 1988 Mark Muscenti. 2006 MikeCurley. 1973 John Zaksek 1988 AVG (MIN. 50.0 INNINGS) BillFaul 1962
1.54. Curtus Moak 2000 7 1.55. Bill Faul 1961 8 1.75. Jose Worall 1967 9 1.85. Tim Burman 1974 10 1.99. Carmine Lemma 1958 WINS 1 11. Chris Holt. 1995 2 10. Joe Byrne 1985 3 9. Steve Blevins 2006 9 Tim Burman 1974 9. Tony Cento 1999 9. Jim Martini 1979 9. Bill Metzinger 1992 9. Dan Os terbrock 2007 9. Dan Os terbrock 2008 9 8. Chris Murphy 1995	4507 5503 6502 7500 8498 9491 10485 EARNED RUN 10.80 20.87	Kevin Youkilis
1.54. Curtus Moak 2000 7 1.55. Bill Faul 1961 8 1.75. Jose Worall 1967 9 1.85. Tim Burman 1974 10 1.99. Carmine Lemma 1958 WINS 1 11. Chris Holt. 1995 2 10. Joe Byrne 1985 3 9. Steve Blevins 2006 9 Tim Burman 1974 9. Tony Cento 1999 9. Jim Martini 1979 9. Bill Metzinger 1992 9. Dan Os terbrock 2007 9. Dan Os terbrock 2008 9 8. Chris Murphy 1995	4507503650275008498949110485 EARNED RUN 10.8020.873	Kevin Youkilis
71.55 BillFaul 1961 81.75 Jose Woral 1967 91.85 TimB urman 1974 101.99 Carmine Lemma 1958 WINS 111 ChrisH olt 1995 210 JoeB yrne 1985 39 SteveB levins 2006 9 TimB urman 1974 9 TonyCento 1999 9 JimMartini 1979 9 BillM etzinger 1992 9 DanOs terbrock 2007 9 DanOs terbrock 2008 98 ChrisM urphy 1995	4507503650275008498949110485 EARNED RUN 10.8020.873	Kevin Youkilis
101.99	4 507 5 503 6 502 7 500 8 498 9 491 10 485 EARNED RUN 1 0.80 2 0.87 3 1.41 4 1.51 5 1.54	Kevin Youkilis
101.99	4 507 5 503 6 502 7 500 8 498 9 491 10 485 EARNED RUN 1 0.80 2 0.87 3 1.41 4 1.51 5 1.54	Kevin Youkilis
1	4 507 5 503 6 502 7 500 8 498 9 491 10 485 EARNED RUN 1 0.80 2 0.87 3 1.41 4 1.51 5 1.54	Kevin Youkilis
1.	4. 507 5. 503 6. 502 7. 500 8. 498 9. 491 10. 485 EARNED RUN 1. 0.80 2. 0.87 3. 1.41 4. 1.51 5. 1.54 7. 1.55 8. 1.75 9. 1.85	Kevin Youkilis. 2000 Kevin Youkilis. 1999 LanceD urham 2009 K.B. Johnson 1988 Mark Muscenti 2006 Mike Curley. 1973 John Zaksek 1988 AVG (MIN. 50.0 INNINGS) Bill Faul 1962 Wilbur Ernst 1956 Carl Bouldin 1959 Scott Simonds 1965 Andyl auderback 1974 Curtus Moak 2000 Bill Faul 1961 Jose Worall 1967 Tim B urman 1974
2. .10 JoeB yrne .1985 3. .9 .5 teve B levins .2006 9 Tim B urman .1974 9 Tony Cento .1999 9 Jim M artini .1979 9 Bill M etzinger .1992 9 Dan Os terbrock .2007 9 Dan Os terbrock .2008 9 & Chris M urphy .1995	4. 507 5. 503 6. 502 7. 500 8. 498 9. 491 10. 485 EARNED RUN 1. 0.80 2. 0.87 3. 1.41 4. 1.51 5. 1.54 7. 1.55 8. 1.75 9. 1.85	Kevin Youkilis. 2000 Kevin Youkilis. 1999 LanceD urham 2009 K.B. Johnson 1988 Mark Muscenti 2006 Mike Curley. 1973 John Zaksek 1988 AVG (MIN. 50.0 INNINGS) Bill Faul 1962 Wilbur Ernst 1956 Carl Bouldin 1959 Scott Simonds 1965 Andyl auderback 1974 Curtus Moak 2000 Bill Faul 1961 Jose Worall 1967 Tim B urman 1974
3. 9. Steve B levins. 2006 9. Tim B urman 1974 9. TonyC ento. 1999 9. Jim M artini. 1979 9. Bill M etzinger. 1992 9. Dan Os terbrock. 2007 9. Dan Os terbrock. 2008 9. 8. Chris M urphy. 1995	4 507 503 6 503 6 502 7 500 8 498 9 491 10 485 EARNED RUN 1 0.80 2 0.87 3 1.41 4 1.51 5 1.54 1.54 7 1.55 8 1.75 9 1.85 10 1.99 WINS	Kevin Youkilis
9. Tim Burman 1974 9. TonyCento. 1999 9. Jim Martini. 1979 9. Bill Metzinger. 1992 9. Dan Os terbrock 2008 9. Ball Mety urphy 1995	4 507 503 6 502 7 500 8 498 498 9 491 10 485 EARNED RUN 1 0.80 2 0.87 3 1.41 4 1.51 5 1.54 7 1.55 1.54 7 1.55 8 1.75 9 1.85 10 1.99 WINS 1 11 11 11	Kevin Youkilis. 2000 Kevin Youkilis. 1999 LanceD urham 2009 K.B. Johnson. 1988 Mark Muscenti 2006 Mike Curley. 1973 John Zaksek 1988 AVG (MIN. 50.0 INNINGS) Bill aul Bill Faul 1962 Wilbur Ernst 1956 Carl Bouldin 1959 Scott Simonds 1965 Andy Lauderback 1974 Curtus Moak 2000 Bill Faul 1961 Jose Worall 1967 Tim B urman 1974 Carmine Lemma 1958 Chrish olt 1995
9TonyCento	4 507 503 6 503 6 502 7 500 8 498 9 491 10 485 EARNED RUN 1 0.80 2 0.87 3 1.41 4 1.51 5 1.54 7 1.55 8 1.75 9 1.85 10 1.99 185 10 1.99 WINS 1 11 11 12 110	Kevin Youkilis
9IimMartini	4 507 503 6 503 6 502 7 500 8 498 9 491 10 485 EARNED RUN 1 0.80 2 0.87 3 1.41 4 1.51 5 1.54 7 1.55 8 1.75 9 1.85 10 1.99 WINS 1 11 11 2 10 3 9	Kevin Youkilis. 2000 Kevin Youkilis. 1999 LanceD urham 2009 K.B. Johnson 1988 Mark Muscenti 2006 Mike Curley 1973 John Zaksek 1988 AVG (MIN. 50.0 INNINGS) 1988 Bill Faul 1962 Wilbur Ernst 1956 Carl Bouldin 1959 Scott Simonds 1965 Andy Lauderback 2000 Bill Faul 1961 Jose Worall 1967 Tim B urman 1974 Carmine Lemma 1958 Chrish olt 1995 JoeB yrne 1985 Steve B levins 2006
9Bill M etzinger	4. 507 5. 503 6. 502 7. 500 8. 498 9. 491 10. 485 EARNED RUN 1. 0.80 2. 0.87 3. 1.41 4. 1.51 5. 1.54 7. 1.55 8. 1.75 9. 1.85 10. 1.99 WINS 1. 11 2. 10 3. 9	Kevin Youkilis. 2000 Kevin Youkilis. 1999 LanceD urham 2009 K.B. Johnson 1988 Mark Muscenti 2006 Mike Curley. 1973 John Zaksek 1988 AVG (MIN. 50.0 INNINGS) Bill Faul 1962 WilburErnst 1956 Carl Bouldin 1959 Scott Simonds 1965 AndyL auderback 1974 Curtus Moak 2000 Bill Faul 1961 Jose Worall 1967 Tim B urman 1974 Carmine Lemma 1958 Chrish olt 1995 Joe Byrne 1985 Steve B levins 2006 Tim B urman 1974
9 2008 9 8 Chris M urphy	4 507 5 503 6 502 7 500 8 498 9 491 10 485 EARNED RUN 1 0.80 2 0.87 3 1.41 4 1.51 5 1.54 7 1.55 8 1.75 9 1.85 10 1.99 WINS 1 11 2 10 3 9 9	Kevin Youkilis. 2000 Kevin Youkilis. 1999 LanceD urham 2009 K.B. Johnson. 1988 Mark Muscenti 2006 Mike Curley. 1973 John Zaksek 1988 AVG (MIN. 50.0 INNINGS) 1818 Bill Faul 1962 Wilbur Ernst 1956 Carl Bouldin 1959 Scott Simonds 1965 Andy Lauderback 1974 Curtus Moak 2000 Bill Faul 1961 Jose Worall 1967 Tim B urman 1974 Carmine Lemma 1958 Chrish olt 1995 JoeB yrne 1985 Steve B levins 2006 Tim B urman 1974 Tim B urman 1974 TonyC ento 1999
9 8 Chris M urphy	4 507 5 503 6 502 7 500 8 498 9 491 10 485 EARNED RUN 1 0.80 2 0.87 3 1.41 4 1.51 5 1.54 1.54 7 1.55 8 1.75 9 1.85 10 1.99 WINS 1 11 2 10 3 9 9 9	Kevin Youkilis. 2000 Kevin Youkilis. 1999 LanceO urham 2009 K.B. Johnson 1988 Mark Muscenti 2006 Mike Curley. 1973 John Zaksek 1988 AVG (MIN. 50.0 INNINGS) Bill Faul 1962 WilburE rnst 1956 Carl Bouldin 1959 Scott Simonds 1965 AndyL auderback 1974 Curtus Moak 2000 Bill Faul 1961 Jose Worall 1967 Tim B urman 1974 Carmine Lemma 1958 Chris H olt. 1995 Loe Byrne. 1985 Steve B levins 2006 Tim B urman 1974 Tony Cento. 1999 Jim Martini 1979 Jim Martini 1979 Jim Martini 1979 Joli Martini 1979 Jony Cento. 1992 Jill Martini 1979
8 ChadP ennington2002	4 507 5 503 6 502 7 500 8 498 9 491 10 485 EARNED RUN 1 0.80 2 0.87 3 1.41 4 1.51 5 1.54 1.54 7 1.55 8 1.75 9 1.85 10 1.99 WINS 1 11 2 10 3 9 9 9 9 9	Kevin Youkilis. 2000 Kevin Youkilis. 1999 LanceD urham 2009 K.B. Johnson 1988 Mark Muscenti 2006 Mike Curley. 1973 John Zaksek 1988 AVG (MIN. 50.0 INNINGS) Bill Faul 1962 WilburErnst 1956 Carl Bouldin 1959 Scott Simonds 1965 Andyl auderback 1974 Curtus Moak 2000 Bill Faul 1961 Jose Worall 1967 Tim B urman 1974 Carmine Lemma 1958 Chrish olt 1955 Chrish olt 1995 Jose Byrne 1985 Chrish University 1976 Tim B urman 1974 Carmine Lemma 1974 Carmine Lemma 1974 Tony Cento 1999 Jim Martini 1979 Jim Martini 1979 Jan Osterbrock 2007
	4 507 500 8 498 9 491 110 485 EARNED RUN 1 0.80 2 0.87 3 1.41 4 1.51 5 1.54 7 1.55 8 1.75 9 185 10 1.99 WINS 1 11 11 2 10 3 9 9 9 9 9 9	Kevin Youkilis. 2000 Kevin Youkilis. 1999 LanceD urham 2009 K.B. Johnson. 1988 Mark Muscenti 2006 MikeC urley. 1973 John Zaksek. 1988 AVG (MIN. 50.0 INNINGS) 1888 Bill Faul 1962 WilburE rnst 1956 Carl Bouldin 1959 Scott's imonds 1965 Andy Lauderback 1974 Curtus Moak 2000 Bill Faul 1961 Jose Worall 1967 Timb Burman 1974 Carrish olt 1995 JoeB yrne 1985 Steve B levins 2006 Tim B urman 1974 TonyC ento 1999 Jim M artini 1979 Bill M etzinger 1992 Dan Os terbrock 2007 Dan Os terbrock 2008

APPEARANCE	S	
137	CurtusMoak	.2001
234	Jim Steele	.1999
3	Shannon Morgan	1995
530	PatMur phy ShannonMor gan NateB ouldin	.2002
30	Josh K ay Keith P hillips	.2005
7 29	Rob Re el	.1994 2003
29	Jake Geglein	.2003
10 26	Jake G eglein Joe Byrne Kyle D iEduardo	.1985
26	Kyle D iEduardo	.2001
26	Jake Geglein Curtus Moak	2000
26	Todd Rup recht	.1994
26	Jake G eglein Curtus Moak Todd Rup recht Jim S teele	.1998
CTADTC		
1 16	KeithB ecker	.1995
l 16	Steve B levins	.2006
16	B.J.B orsa	1999
5 15	TonyC ento	.2001
15	George Glinatsis	.1991
15	JoeList	.1995 2001
15	TonyMa ynard	.2005
15	TonyMa ynard BillM etzinger	.1991
COMPLETE GA	MFS	
1 11	Rill Matzinger	.1992
2 10	Jerry Faul	.1964
39	Jerry Faul	.1962 1050
8	Bill M etzinger	.1991
8	BillM etzinger Bob Re chtin TimB urman	.1976
77	TimB urman	.1974
7	Bill Faul	. 1991 1991.
7	AndyL auderback	.1976
7	DennyNag el	.1972
/	DennyNag el Bruce Raible Bruce Raible	.1968 1060
	Diucenaible	.1505
SAVES	ChannanMannan	1005
1 12	ShannonMor gan	. 1993 2009
9	Josh K ay Curtus Moak	.2005
9	Curtus Moak JoeB yrne	.2000
7	Sean Sullins	.1903 1993
86	Sean Sullins Nate Bouldin	.2002
l h	A LUDTON	700h
105	Greg Gunderson AndyL auderback Curtus Moak	۱987. 197 <i>۵</i>
5	Curtus Moak	.2001
5	Ron S chmitt	.1965
5	Ron S chmitt	.1998 1000
		. 1 2 2 2
INNINGS PITO	CHED Christ of	1005
2 104.0	ChrisH olt B.J. Borsa	.1993
1 3 1017	Kill M etzinger	1991
101.2	B.J.B orsa SteveB levins	.2003
1 6 990	Dan Osterhrock	7008
7 96.1	Bill M etzinger	.1992
8 95.1	GeorgeG linatsis	.1991
994.2	Bill M etzinger George G linatsis Tony Maynard Dan Osterbrock	.2005 2007
	Dan Osterbrock	.2007
STRIKEOUTS	Dille 1	100
1 109	BillFaul	.1961 1067
3 103	Tony Cento	.1902
498	Chris M urphy George G linatsis Carmine Lemma	.1995
5 91	GeorgeG linatsis	.1991
783	Bruce Raible	.1969
882	Bruce Raible Jerry Faul Dan Os terbrock	.1964
82	Dan Os terbrock	.2007
80	Carmine Lemma DaveS ala	. 1955 198 <i>6</i>
BATTING AVG	AGAINST (MIN. 50.0 IP)	10/1
1 / 164	BillFaul DonN esbitt	.1955
3 166	Roh∩'Rrian	1070
4174	Jorny Faul	.1964
	Committee I	
5177	Jerry Faul	1959. 1094
5177 6180 7186	Carmine Lemma Dave Sala Carl Bouldin	.1959 .1986 .1959
5177 6180 7186	Carmine Lemma Dave Sala Carl Bouldin TimBurman	.1959 .1986 .1959 .1974
5177 6180 7186 186 9194	Carmine Lemma	.1959 .1986 .1959 .1974 .1974



TEAM RECORDS

TEAM RECORDS Single Game	
•	72 vs. Miami (OH), 1930
Runs	26 vs. UAB, 1993
	37 vs. Rice, 1997
Hits	
Doubles	9 at Xavier, 2002
Triples	5 vs. Wittenberg, 1955
Home Runs	8 vs. USF, 2002
Total Bases	54 vs. UAB, 1993
Runs Batted In	24 vs. UAB, 1993
Stolen Bases	10 vs. Drake, 1960
Errors	11 vs. S. Illinois, 1963
Double Plays	5, twice (vs. S. Carolina, 1985)
	(vs. Xavier, 2008)
Single Season	
Games Played	60, 2000 (35-25)
Games Won	39, 2008 (39-20)
Games Lost	46, 1997 (12-46)
W-L Pct	769, 1961 (19-5-2)
At Bats	2,088, 2008
Runs	495, 1999 and 2001

Games Won	39, 2008 (39-20)
Games Lost	46, 1997 (12-46)
W-L Pct	769, 1961 (19-5-2)
At Bats	2,088, 2008
Runs	495, 1999 and 2001
Batting Avg	326, 1979
Hits	652, 2008
Doubles	128, 1999
Triples	22, 1971
Home Runs	88, 1991
Total Bases	1,061, 1999
Walks	319, 2001
Slugging Pct	518, 1991
Stolen Bases	133, 2008
Putouts	1,571, 2000
Assists	697, 2000
Double Plays	72, 2000
Errors	140, 1982
Fielding Pct	976, 1992
Runs Allowed	565, 1997
Innings Pitched	523.2, 2000
Saves	
Earned Run Average	1.84, 1955
Strikeouts	
Walks Allowed	324, 1991

,	vs. Miami (OH), 1930
Victory Margin	21 vs. Kenyon, 1958
Biggest Inning	vs. Morehead St., 1952
Triple Plays	2, vs. Louisville, 1964 at USF, 2005 (unassisted by Mark Haske)

UC All-Time No-Hitters Chris Murphy vs. IUPUI, 1995 (5 inn.) Mark Thompson vs. Wright State, 1982 (7 inn.)

Tim Burman and Chuck Poston vs. Quinnipiac, 1973 (7 inn.) Jose Worrall vs. Ohio State, 1967 (7 inn.) Neil Rubinstein vs. Hanover, 1965 (7 inn.) John Binder vs. Denison, 1910 (9 inn.)

1956, 1961, 1967, 1971, 1974

...... 21 innings

SINGLE GAME RECORDS

Hitting At-Bats	۵
Waldman vs. Miami (OH), 19: Whitaker vs. Miami (OH), 19:	30
Runs	.6
four times, most recently Kevin Youkilis vs. Dayton, 20	•
Hits	
five times, most recently Logan Parker vs. West Virginia, 200	•
Doubles	
10 times, most recently	•
Jon DeLuca vs. USF, 201 Logan Parker vs. West Virginia, 200	06
Triples	
13 times, most recently	•
Chris Peters vs. Xavier, 20	
Home Runs	
10 times, most recently Cameron Satterwhite vs. Ohio, 20	•
,	
Total Bases	
three times, most recently Cameron Satterwhite vs. Ohio. 201	•
, ,	
Runs Batted Infour times, most recently	
Steve Pickerell vs. Xavier, 200	•
Stolen Bases	.6
Tony Campana at N.C. A&T, 200	07
Walks	
Justin Riddell vs. Morehead State, 200	•
Pitching Innings Pitched	10
Sylverius Kunz vs. Miami (OH), 19:	
Strikeouts	
Bill Faul vs. Jacksonville Naval Station, 19	
,	
Walks	
Willis Conatser vs. Dayton, 19:	
Hit Batters	
Terry Cadle vs. Louisville, 19	70
Wild Pitches	
Keith Becker vs. UNCC, 199	
Balks	
Denny Nagel vs. Hanover, 19: Waldman vs. Miami (OH), 19:	
Waldillali VS. Midill (UT), 19.	



Whitaker vs. Miami (OH), 1930

Tony Campana

UC BASEBALL THROUGH THE YEARS*


				_	
Year 1949	Coach Bud Bonar	<u>W</u>	L		<u>Pct.</u>
1949	Bonar's Career	C	IU 10	 1	344
1950	Hank Zureick				
1951	Hank Zureick Zureick's Career	9	/	0	563
1952	John Beckel			0	
1953	John Beckel			0	
	Beckel's Career	14	21	0	400
1954	Ed Jucker				
1955	Ed Jucker				
1956	Ed Jucker				
1957	Ed Jucker				
1958	Ed Jucker				
1959 1960	Ed JuckerEd Jucker				
1900	Jucker's Career				
1961	Glenn Sample	19	5	2	769
1962	Glenn Sample	/		0	607
1963 1964	Glenn Sample				
1965	Glenn Sample				
1966	Glenn Sample				
1967	Glenn Sample				
1968	Glenn Sample				
1969	Glenn Sample				
1970	Glenn Sample	15	13	1	534
1971	Glenn Sample				
1972	Glenn Sample	24	16	1	790
1973	Glenn Sample				
1974 1975	Glenn Sample				
1975	Glenn Sample				
1977	Glenn Sample				
1978	Glenn Sample				
1979	Glenn Sample				
1980	Glenn Sample				
1981	Glenn Sample	12	29	0	293
	Sample's Career	391	.349	9	528
1982	Pat Quinn				
1982	Pat Quinn Quinn's Career				
	Quinn's Career	14	32	0	304
1982 ———— 1983 1984	Quinn's Career Tom Higgins	.14	32	0	354
1983	Quinn's Career Tom Higgins Tom Higgins	.14 17	32 31	0 0	304
1983 1984	Quinn's Career Tom Higgins	14 17 13 29	31 29	0 0 11	354 314 537
1983 1984 1985	Quinn's Career Tom Higgins Tom Higgins Tom Higgins		31 29 25	0 1 00	354 314 537 482
1983 1984 1985 1986	Quinn's Career		32 29 25 28	0 01 0 0	304 354 314 537 482
1983 1984 1985 1986	Quinn's Career	.17 .13 .29 .26 .85	32 29 25 28 21	0 0 0 0 1	304 354 537 482 430
1983 1984 1985 1986 	Quinn's Career	.14 17 29 26 85 31	32 31 29 25 28 113 21	0 10 0 0	304 354 537 482 430 596
1983 1984 1985 1986 1987 1988 1989	Quinn's Career	.14 .17 .13 .29 .26 .85 .31	32	0 100	304 354 537 482 430 596 571
1983 1984 1985 1986 	Quinn's Career	.14 .17 .13 .29 .26 .85 .31 .21	32	0 000	304 354 537 482 430 596 571 412
1983 1984 1985 1986 1987 1988 1989 1990	Quinn's Career	.14 .17 .29 .26 .31 .28 .21 .23	32	0	304 354 314 537 482 430 596 571 412 442 505
1983 1984 1985 1986 1987 1987 1988 1989 1990	Quinn's Career	.14 .17 .29 .26 .85 .31 .28 .21 .23 .103	32	0	304354314537482430596571412422483
1983 1984 1985 1986 1987 1988 1989 1990	Quinn's Career	.14	32	0	304354314537482430596571412442505
1983 1984 1985 1986 1987 1988 1989 1990	Quinn's Career	.14 .17 .13 .29 .26 .85 .28 .21 .23 .23 .23 .25 .25	32	0	3043543145374824305965714124242438458
1983 1984 1985 1986 1987 1988 1989 1990 1991 1992	Quinn's Career	.14	32	0	304354314537482430596571412442505483458472
1983 1984 1985 1986 1987 1987 1988 1989 1990 1991 1992 1993 1994	Quinn's Career	.14	32	0	304354354314537482430596571412442505483458472
1983 1984 1985 1986 1987 1987 1988 1989 1990 1991 1992 1993 1994 1995	Quinn's Career	.14	32	0	304354314537482430596571412442505483458472356255
1983 1984 1985 1986 1987 1987 1988 1989 1990 1991 1992 1993 1994	Quinn's Career	14	32	0	304354314537482596571412442505483458472356356356238
1983 1984 1985 1986 1987 1987 1989 1990 1991 1992 1993 1994 1995 1996	Quinn's Career	14	32	0	304354314537482596571412442505483458472356
1983 1984 1985 1986 1987 1988 1989 1990 1991 1992 1993 1994 1995 1996	Quinn's Career	14	32	0	304354314537482596571412442505483458472356356255356
1983 1984 1985 1986 	Quinn's Career	14	32	0	304354314537482596571412442505483458472356255255255
1983 1984 1985 1986 1987 1988 1989 1990 1991 1992 1993 1994 1995 1996 1997 1998 1999	Quinn's Career	14	32	0	304354314537482596571412442505483458472356255356238356
1983 1984 1985 1986 	Quinn's Career	14	32	0	304354314537482596596571442442458472356255618238356238356
1983 1984 1985 1986 	Quinn's Career	14	32	0	304354314537482596596571442442455458472356255618238356207283356275588
1983 1984 1985 1986 1987 1988 1989 1990 1991 1992 1993 1994 1995 1996 1997 1998 1999 2000 2001 2002	Quinn's Career	14	32	0	304354314537482596571412442505483458472356356238356238356238356
1983 1984 1985 1986 	Quinn's Career	14	32	0	304354314537482596571412505483458472356255618238356207283508508583586473586
1983 1984 1985 1986 1987 1988 1989 1990 1991 1992 1993 1994 1995 1996 1997 1998 1999 2000 2001 2002 2003 2004	Quinn's Career	14	32	0	304354314537482571412505442505472356255356238356238356238356238356238356238326
1983 1984 1985 1986 	Quinn's Career	14	32	0	304354314537482596571442505483458472356255618238238238283508283586473273
1983 1984 1985 1986 1987 1988 1989 1990 1991 1992 1993 1994 1995 1996 1999 2000 2001 2002 2003 2004 2005	Quinn's Career	14	32	0	304354314537482596571442505483458472356255618238356273283588473273
1983 1984 1985 1986 	Quinn's Career	14	32	0	304354314537482596571412442505483472356255356257283356278278278278278278500
1983 1984 1985 1986 	Quinn's Career	14	32	0	304354314537482596571412442505483458472356255618255283356283588273455501
1983 1984 1985 1986 	Quinn's Career	14	32	0	304354314537482596571412442505483458472356255618255283356283588273455501
1983 1984 1985 1986 	Quinn's Career	14	32	0	304354314537482591412505442505483458472356255618238356273583583583583583583583583583583583583

*complete records only available since 1949.

Miscellaneous Records

NCAA Tourney Appearances

Longest Game



GoBEAR<u>Č</u>ATS.сом

Reeswing

Vector O Series Baseball Bats

Reebok continues the bat technology revolution with the new Vector O Series of baseball bats. A pure aerodynamic concept so simple, yet technologically advanced, the O-Ports engineered into the handle can produce less drag than our #1 competitor.

Less drag ▶ Faster swing speed ▶ More distance





Image shows side view of flow lines around shaft.

www.reebokobat.com

Reebok YOUR MOVE

SPOK



