



July 17, 2013

## Ontario Liberals ahead

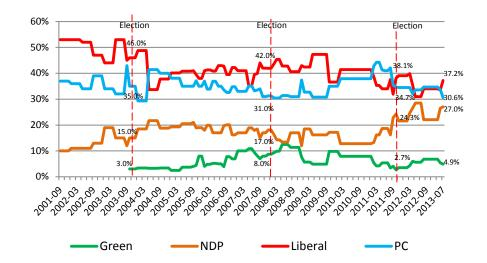
#### **METHODOLOGY**

Between July 12<sup>th</sup> and 14<sup>th</sup>, 2013, Nanos Research conducted a random telephone survey of 500 Ontarians 18 years and older. A random telephone survey of 500 Ontarians is accurate plus or minus 4.4 percentage points, 19 times out of 20.

For 425 decided voters, the margin of error is accurate plus or minus 4.8 percentage points, 19 times out of 20.

Any use of this research data should identify it as a "Nanos Survey".

**QUESTION:** For those parties you would consider voting for PROVINCIALLY, could you please rank your top two current <u>local</u> preferences? [First Ranked Preference]



### **BALLOT**

Decided Voters (Margin of Error) *	Liberal Party	Progressive Conservative Party	NDP	Green Party	Margin of Error	Undecided
	%	%	%	%	%	%
Ontario 2013-07 (n=425)	37.2	30.6	27.0	4.9	±4.8	15.0
Male (n=227)	38.8	36.0	21.9	3.3	±6.6	12.4
Female (n=198)	35.3	24.3	32.9	6.7	±7.1	17.9
18 to 29 (n=83)**	30.4	26.8	37.5	5.4	±10.9	18.8
30 to 39 (n=74)**	39.1	30.4	23.9	4.3	±11.6	16.4
40 to 49 (n=95)**	45.0	25.0	26.7	3.3	±10.2	10.4
50 to 59 (n=73)**	34.4	33.3	27.1	5.2	±11.7	15.0
60 plus (n=100)**	35.9	37.1	21.0	6.0	±10.0	14.8

<sup>\*</sup>Percentages may not add up to 100 due to rounding or other party mentions

Inquiries should be directed to: Nik Nanos, FMRIA (613) 234-4666 x237 nnanos@nanosresearch.com www.nanosresearch.com Download our app to get the latest Nanos Numbers streamed to you.



<sup>\*\*</sup>Small sample size



# trusted insight and strategy

NANOS RESEARCH GROUP Ottawa • Toronto • Montreal • Calgary • Vancouver • Halifax • Buffalo




# The Nanos Approach

At Nanos Research, we are experts at helping public-facing companies and organizations connect with the "hearts and minds" of customers or the general public. Our advantage comes from over 20 years experience in understanding the numbers and building upon them to provide strategic insight and intelligence in support of our clients' business, marketing, public affairs and communications needs.










### **Getting Started**

At Nanos, we believe that small steps can lead to large insights. We are regularly in the field with national omnibus surveys. We'll sit down with you to learn about your challenges and work on your challenge together. The results can be used to conduct a strategic assessment of your current challenge or can be the basis of a broader mission plan for you to achieve your market or mind share objectives.

### The Right Solution for the Right Job

- Strategy Retainer
- Strategic Assessment
- Telephone Surveys
- Online Surveys
- eConsultation Polling and Online Dialogue
- Focus Groups
- Elite in-depth interviews
- Mystery Shopping
- Management Consulting





Our team is headed by Nik Nanos, a leader in the market and public opinion research industry recognized for the quality of his work, the insightfulness of his counsel and his professional integrity. Media organizations regularly call upon Nik Nanos and Nanos Research to capture the public pulse and analyze complex issues.

For the recent national election, Nanos was the official pollster for CTV News and the Globe and Mail, Canada's national newspaper.





### The Nanos Research Group

Our group of companies is a national team of like-minded research professionals and organizations bound by a common commitment to quality research, quality service and superior research outcomes.













www.jenkinsresearch.ca www.thinkwellresearch.ca

www.justasonmi.com

### Contact us today for your next research or strategy project.

Nik Nanos FMRIA
President and Chief Executive Officer
North America Toll-free 1(888) 737-5505 ext.223
(613) 234-4666 ext. 237
nnanos@nanosresearch.com

