

## 2012 FACTS & FIGURES



## **CONTENTS**

(EY		

04

WHO WE ARE AND WHAT WE DO

INTERNATIONAL OPERATIONS 16

TERRIALIONAL OF ERAFIONS

DOMESTIC OPERATIONS 18

2012 IN NUMBERS 19

CITIZENSHIP HIGHLIGHTS

OUR COMMITMENT

© Copyright 2013 Saudi Aramco All Rights Reserved

03 **Saudi Aramco** Facts & Figures 2012

OUR OPERA	ATIONAL HIGHLIGHTS IN 2012
9.506	MILLION BPD OF CRUDE OIL PRODUCTION (AVERAGE PER DAY)
3.479	BILLION BARRELS OF CRUDE OIL PRODUCTION (ANNUAL)
10.72	BILLION STANDARD CUBIC FEET OF GAS PRODUCTION (AVERAGE PER DAY)
3.924	TRILLION STANDARD CUBIC FEET OF GAS PRODUCTION (ANNUAL)
199	OIL EXPLORATION AND DEVELOPMENT WELLS COMPLETED
100	GAS EXPLORATION AND DEVELOPMENT WELLS COMPLETED
OUR RESER	VES
260.2	BILLION BARRELS OF RECOVERABLE CRUDE OIL AND CONDENSATE RESERVES
284.8	TRILLION CUBIC FEET OF GAS RESERVES
OUR PROD	UCTION/PROCESSING CAPACITY
<b>12.0</b>	MILLION BARRELS PER DAY OF CRUDE OIL PRODUCTION CAPACITY
13.23	BILLION STANDARD CUBIC FEET PER DAY OF GAS PROCESSING CAPACITY

### **OUR STRATEGIC INTENT**

IN 2020, SAUDI ARAMCO IS THE WORLD'S LEADING INTEGRATED ENERGY AND CHEMICALS COMPANY FOCUSED ON MAXIMIZING INCOME, FACILITATING THE SUSTAINABLE AND DIVERSIFIED EXPANSION OF THE KINGDOM'S ECONOMY, AND ENABLING A GLOBALLY COMPETITIVE AND VIBRANT ENERGY SECTOR

The Saudi Arabian Oil Company (Saudi Aramco), a fully integrated, global petroleum and chemicals enterprise, is the state-owned oil company of the Kingdom of Saudi Arabia. Through our 80-year history we have become a world leader in hydrocarbons exploration, production, refining, distribution, shipping and marketing, and the world's top exporter of crude oil and natural gas liquids (NGLs).

We report to the Supreme Council for Petroleum and Minerals Affairs, chaired by the Custodian of the Two Holy Mosques, King 'Abd Allah ibn 'Abd Al-'Aziz Al Sa'ud. Headquartered in Dhahran, Saudi Arabia, Saudi Aramco has offices and operations throughout the Kingdom. Our subsidiaries also have offices in North America, Europe and Asia. Our subsidiaries and affiliates are located in Saudi Arabia, China, the United States, Japan, the Republic of Korea, India, the United Kingdom, the Netherlands, Singapore, the United Arab Emirates and Egypt.

WHO WE ARE AND WHAT WE DO

Our operations span the Kingdom, including its territorial waters in the Arabian Gulf and the Red Sea, with production and distribution linking market zones around the world and including the following key business areas:

• **Upstream** (exploration and production): Responsible for finding crude oil and natural gas onshore and offshore, managing field development for optimal long-term production, and efficiently extracting crude oil, condensates and natural gas.

#### • Downstream:

Refining crude oil and condensates, fractionating natural gas, and selling and distributing natural gas, NGLs, petrochemicals and petroleum fuels. Downstream operates oil refineries, natural gas fractionation facilities, petrochemical plants, and petroleum and natural gas product distribution facilities.



WHO WE ARE AND WHAT WE DO WHO WE ARE AND WHAT WE DO



# OUR CORPORATE VALUES FXCFIIFNCF

**SAFETY** 

ACCOUNTABILITY

INTEGRITY

**CITI7FNSHIP** 

Our Corporate Values of Excellence, Safety, Accountability, Integrity and Citizenship guide our business conduct and underpin all of our operations. Employees are expected to live by these values and promote them throughout the business.

Saudi Aramco manages conventional crude oil reserves of 260.2 billion barrels and gas reserves of 284.8 trillion standard cubic feet. In 2012, we produced 3.479 billion barrels of oil, about one in every eight barrels of the world's crude oil production and the most we have produced in a single year in our history. Our gas production, in terms of raw gas to gas plants, was 3.924 trillion standard cubic feet, an 8.3 percent increase from 2011 and also the most in a single year in our history. We also produced 482 million barrels of NGLs, including 82 million barrels of condensate.

Saudi Aramco and its subsidiaries own or have equity interest in domestic and international refineries with a total worldwide refining capacity of almost 4.5 million barrels per day (bpd), of which our equity share is 2.4 million bpd, making us the world's sixth-largest refiner. In 2012, we increased our refined products production from 495 million barrels in 2011 to 507 million barrels. Exports of our refined products also increased by 2.4 percent to 126 million barrels. Crude oil exports increased by 100 million barrels to 2.521 billion barrels in 2012, with 53.2 percent exported to the Far East. In compiling these achievements, we continued to meet our commitments to our customers. Demand for oil and gas products is forecast to grow at a healthy pace supported by abundant resources, and Saudi Aramco continues to significantly contribute to maintaining the global availability of these resources. We play a key role in the global economy by maintaining substantial spare crude oil production capacity to contribute stability to worldwide oil prices.



To realize our full potential, we have embarked on an ambitious program of strategic transformation. The program made significant progress in 2012 with its goal to further diversify our business portfolio; support the Kingdom's economic diversification; and develop an agile, flexible and efficient organization to succeed well into the future.





### CORPORATE CITIZENSHIP

Saudi Aramco's corporate citizenship vision is to be an influential leader in creating social and economic opportunities for the Kingdom and in other locations where our affiliates do business. We have a responsibility to make a positive impact in society. With this vision in mind, we strive to play an important leadership role in each of the four pillars of our citizenship strategy:

### **ECONOMY**

### Sustaining growth and development

Saudi Aramco is leveraging its core strengths and global leadership position to drive sustainable growth of the economy. Our comprehensive approach starts with our long-term mindset, which allows us to leverage our core business, develop local content, enable entrepreneurship, and build a competitive workforce in the Kingdom.

### COMMUNITY

### Helping communities thrive

Saudi Aramco is committed to playing a central role in strengthening the communities where we do business. Our approach to helping communities thrive focuses on building a culture of safety, promoting community health and well-being, and targeting our charitable giving.

#### **KNOWLEDGE**

### **Building the Kingdom's knowledge base**

Saudi Aramco is committed to raising educational standards and developing a knowledge base for the Kingdom's future. We dedicate significant resources and project management capacity toward supporting the government in developing an array of programs

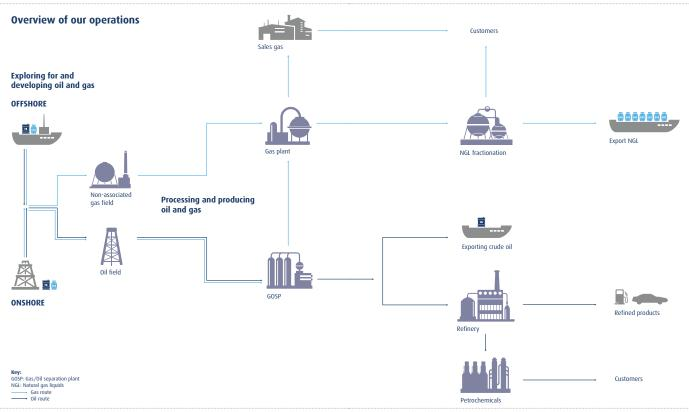
and institutions aimed at advancing national educational ambitions. We help build the Kingdom's knowledge base for the future by developing programs that nurture innovation, inspire Saudi Arabia's young people, and strengthen education, especially in science, technology, engineering and mathematics.

### **ENVIRONMENT**

### Advancing environmental solutions

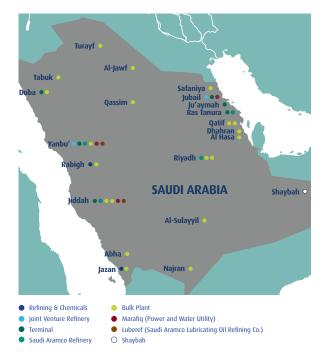
Saudi Aramco's goal is to supply the market with oil and hydrocarbon products to enable economic growth and prosperity while improving petroleum's environmental performance through sustainability-driven research and development. We carefully manage our operations in a sustainable manner by reducing our environmental impacts, efficiently meeting the world's energy demands, and protecting biodiversity.







DOMESTIC OPERATIONS 2012 IN NUMBERS



Recoverable Crude Oil and Condensate	Billions of barrels
2012	260.2
2011	259.7
2010	260.1
2009	260.1
2008	259.9

Recoverable Gas (associated and nonassociated)	Trillions of SCF	
2012	284.8	
2011	282.6	
2010	279.0	
2009	275.2	
2008	263.0	

2012 IN NUMBERS 2012 IN NUMBERS

Crude Oil Production	Annual/billions of barrels	Daily/millions of barrels
2012	3.479	9.506
2011	3.310	9.067
2010	2.887	7.910
2009	2.888	7.913
2008	3.266	8.924

Raw Gas to Gas Plants	Billions of scfd
2012	10.72
2011	9.882
2010	9.388
2009	8.556
2008	8.336

Delivered Sales Gas and Ethane Gas (trillions of BTUs per day)	Sales Gas	Ethane Gas
2012	7.980	1.509
2011	7.369	1.399
2010	7.236	1.334
2009	6.313	1.114
2008	6.588	1.022

NGL from hydrocarbon gases	Millions of barrels	 Sulfur Recovery	Millions of metric tons	
2012	482.0	2012	4.092	
2011	461.4	2011	4.579	
2010	445.0	2010	3.200	
2009	410.2	2009	3.214	
2008	402.2	2008	3.163	

2012 IN NUMBERS 2012 IN NUMBERS

DOMESTIC REFINING CAPACITY					
THOUSAND	THOUSANDS OF BARRELS PER DAY				
550	RAS TANURA				
120	RIYADH				
90	JIDDAH				
240	YANBU'				

DOMESTIC JOINT VENTURE REFINING CAPACITY THOUSANDS OF BARRELS PER DAY		
400	PETRO RABIGH (SAUDI ARAMCO OWNERSHIP: 38%)	
400	SAMREF - YANBU'(SAUDI ARAMCO OWNERSHIP: 50%)	
300	SASREF - JUBAIL (SAUDI ARAMCO OWNERSHIP: 50%)	

	DNAL JOINT VENTURE REFINING CAPACITY 5 OF BARRELS PER DAY	
1,105 MOTIVA (SAUDI ARAMCO AFFILIATE OWNERSHIP:		
650	S-OIL (SAUDI ARAMCO AFFILIATE OWNERSHIP: 35%)	
400	SHOWA SHELL SEKIYU K.K. (SHOWA SHELL) (SAUDI ARAMCO OWNERSHIP: 15%)	
240	FUJIAN REFINING AND PETROCHEMICAL COMPANY LTD (SA AFFILIATE OWNERSHIP: 25%)	

	<b>ING CAPACITY</b> OF BARRELS PER DAY
1,000	WHOLLY OWNED DOMESTIC
1,100	DOMESTIC JOINT VENTURES
2,395	INTERNATIONAL JOINT VENTURES
4,495	<b>WORLDWIDE</b> (SAUDI ARAMCO SHARE 2,400)

### 2012 EXPORTS BY REGION

ASIA (%)

**CRUDE OIL REFINED PRODUCTS** 

26.5 NGL\*

**EUROPE** (%)

**CRUDE OIL REFINED PRODUCTS** 

NGL\*

**UNITED STATES** (%) 16.5 **CRUDE OIL** 

2012 EXPORTS BY REGION

REFINED PRODUCTS

NGL\*

**MEDITERRANEAN** (%)

\* Includes sales on behalf of SAMREF and SASREF

\* Includes sales on behalf of SAMREF and SASREF

67.1 NGL\*

OTHER (%)

**CRUDE OIL** 

**REFINED PRODUCTS** 

**CRUDE OIL** 

**REFINED PRODUCTS** 

5.6

2012 IN NUMBERS 2012 IN NUMBERS

### **CRUDE OIL, NATURAL GAS AND REFINED PRODUCTS**

PRODUCTION/EXPORTS

2011 201	ude Oil and Refined Products (billions of barrels) 2011 20
3.310 <b>3.4</b>	ude Oil Production, excl. NG blended 3.310 <b>3.</b>
2.421 <b>2.5</b>	ude Oil Exports 2.421 <b>2</b> .
ssels 0.556 <b>0.6</b>	ude Oil Transported Using Company or Chartered Vessels 0.556 <b>0.</b>
0.495 <b>0.5</b>	fined Products Production 0.495 <b>0.</b>
0.123 <b>0.1</b>	fined Products Exports 0.123 <b>0.</b>
2.421 <b>2.5</b> ssels 0.556 <b>0.6</b> 0.495 <b>0.5</b>	ude Oil Exports 2.421 2. ude Oil Transported Using Company or Chartered Vessels 0.556 0. effined Products Production 0.495 0.

Natural Gas	2011	2012
Feed to Gas Plants (billions of SCF daily)	9.882	10.72
Sales Gas (methane) (trillions of BTUs daily)	7.369	7.980
Ethane (trillions of BTUs daily)	1.399	1.509
Total Delivered Gas (trillions of BTUs daily)	8.768	9.489

Natural Gas Liquids (Production)	2011	2012
NGL Production from Hydrocarbon Gases (millions of barrels)		
Propane	175.8	188.6
Butane	113.9	122.6
Condensate	93.15	81.91
Natural Gasoline	78.47	88.87
Total NGL Production	461.4	482.0

Natural Gas Liquids (Produced for Sale)	2011	2012
NGL Sales from Hydrocarbon Gases (millions of barrels)		
Propane	164.8	170.6
Butane	96.21	97.33
Condensate	12.95	8.661
Natural Gasoline	58.04	56.72
<b>Total NGL Exports</b> (excludes sales on behalf of SAMREF and SASREF)	332.0	333.3

## **PRINCIPAL PRODUCTS MANUFACTURED AT IN-KINGDOM REFINERIES** (MILLIONS OF BARRELS)

2012	Ras Tanura	Yanbu'	Riyadh	Jiddah	Total Domestic
LPG	4.075	2.814	1.820	1.029	9.737
Naphtha	14.53	(1.536)	-	4.797	17.79
Gasoline	39.60	17.62	11.95	5.118	74.29
Jet Fuel/Kerosene	6.658	(1.030)	2.776	(.0776)	8.326
Diesel	71.33	34.57	22.49	7.017	135.4
Fuel Oil	34.80	34.29	.0688	7.070	76.23
Asphalt and Misc.	7.790	-	6.737	3.162	17.69
Total	178.8	86.72	45.84	28.12	339.5

## **SAUDI ARAMCO SHARE** (MILLIONS OF BARRELS)

2012	Samref	SASREF	Petro Rabigh	Total JV	Grand Total
LPG	(0.672)	1.429	-	.7565	10.49
Naphtha	-	12.35	8.132	20.48	38.28
Gasoline	24.04	2.178	7.186	33.41	107.7
Jet Fuel/Kerosene	11.06	10.00	5.006	26.07	34.39
Diesel	19.17	12.43	13.31	44.92	180.3
Fuel Oil	16.06	14.20	11.86	42.13	118.4
Asphalt and Misc.	-	-	-	-	17.69
Total	69.66	52.60	45.50	167.8	507.2

<sup>\*</sup>Negative figures primarily indicate products that were reprocessed into other refined products

### **DOMESTIC PRODUCT SALES BY REGION**

(MILLIONS OF BARRELS)

2012	Central	Eastern	Western	Total
LPG	1.932	6.285	5.537	13.75
Gasoline	64.37	35.22	76.33	175.9
Jet Fuel/Kerosene	7.742	2.846	14.17	24.76
Diesel	80.05	58.98	114.4	253.4
Fuel Oil	.2419	2.293	94.97	97.50
Asphalt and Misc.	7.314	8.702	6.966	22.98
Total	161.6	114.3	312.4	588.4

Sulfur	2011	2012
Sulfur Recovery (millions of metric tons)	4.579	4.092
Sulfur Exports (excludes sales on behalf of SAMREF and SASREF, millions of metric tons)	2.899	2.513

CITIZENSHIP HIGHLIGHTS CITIZENSHIP HIGHLIGHTS



**WORKFORCE** AS OF 31 DECEMBER 2011

54,041 TOTAL WORKFORCE

**5,259 SAUDI WORKFORCE** (86% TOTAL)

7,782 EXPAT WORKFORCE (14% TOTAL)

### **FCONOMY**

### Our highlight achievements in 2012 include:

- 29% increase from 2011 in the number of Saudi employees hired.
- Over \$26 billion in material and service procurement spending awarded locally.
- **5,590** Saudi high school graduates and vocational college graduates trained in our apprenticeship program.
- 190 participants completed our Women in Business program.
- 284 trainees participated in Wa'ed, our entrepreneur development initiative.

29% INCREASE FROM 2011 IN THE NUMBER OF SAUDI EMPLOYEES HIRED

MATERIAL AND SERVICE PROCUREMENT

SPENDING AWARDED LOCALLY

TRAINEES PARTICIPATED IN WA'ED, OUR ENTREPRENEUR DEVELOPMENT INITIATIVE

### COMMUNITY

### Our highlight achievements in 2012 include:

- Over **1 million** teachers and students educated on fire safety and evacuation drills at schools.
- 9,000 employees participated in our Wellness Program, an increase of 517% over 2011.
- 23,490 employees and community members experienced Saudi Aramco's 3D Healthy Lifestyle Gallery and Clinic.
- 42,879 visitors to our Safe Driving Challenge.
- 14 traffic police and highway security command center systems upgraded.
- 100% of Saudi Aramco health-care facilities now have expanded smoke-free zones around them.

9,000 EMPLOYEES PARTICIPATED IN OUR WELLNESS PROGRAM, AN INCREASE OF 517% OVER 2011

EMPLOYEES AND COMMUNITY MEMBERS EXPERIENCED SAUDI ARAMCO'S 3D HEALTHY LIFESTYLE GALLERY AND CLINIC

14 TRAFFIC POLICE AND HIGHWAY SECURITY COMMAND CENTER SYSTEMS UPGRADED

CITIZENSHIP HIGHLIGHTS CITIZENSHIP HIGHLIGHTS

### **KNOWLEDGE**

### Our highlight achievements in 2012 include:

- 10,000 Saudi youth reached and 100,000 learning hours delivered by mobile iSpark.
- 87% increase from 2011 in patents granted to Saudi Aramco by the United States Patent and Trademark Office.
- 595 high school teachers trained in science and math, a 27% increase on the previous year.
- **4,200** students in 100 schools used Mathletics, our online educational tool.
- 2.2 million visitors attended our Cultural Programs in Dhahran, Riyadh, Jiddah and al-Hasa.
- 29,643 students visited our Mobile Library.
- More than 50 Innovation Awareness events held across the company.
- 28 Saudi Aramco-built public schools renovated.

10,000	SAUDI YOUTH REACHED AND 100,000 LEARNING HOURS DELIVERED BY MOBILE ISPARK
595	HIGH SCHOOL TEACHERS TRAINED IN SCIENCE AND MATH, A 27% INCREASE ON THE PREVIOUS YEAR
4,200	STUDENTS IN 100 SCHOOLS USED MATHLETICS, OUR ONLINE EDUCATIONAL TOOL

### **ENVIRONMENT**

### Our highlight achievements in 2012 include:

- 8.87% reduction in facilities energy intensity.
- 3.07% reduction in total energy consumption.
- 7% reduction in sulfur dioxide emissions from our upstream facilities.
- 91 environmental compliance assessments carried out at Saudi Aramco facilities.
- 972 tons of paper, carton, plastic, glass and aluminum, and 11,263 toner cartridges collected for recycling.
- 30,000 houses surveyed for energy efficiency performance.
- 100,000 mangrove seedlings planted along the Gulf Coast; a 100% increase on last year.
- Flaring of 68,100 barrels of crude oil avoided by introducing a program of zero flaring of fluids in offshore well intervention programs.

<b>8.87</b> %	REDUCTION IN FACILITIES ENERGY INTENSITY
3.07%	REDUCTION IN TOTAL ENERGY CONSUMPTION


72 TONS OF PAPER, CARTON, PLASTIC, GLASS AND ALUMINUM RECYCLED

OUR COMMITMENT OUR COMMITMENT

Saudi Aramco has grown tremendously during its 80-year history. Once strictly an oil and gas production company, we have now grown our refining business and ventured into petrochemicals while exploring renewables. With this expansion has come a substantial increase in the complexity of the decisions we must make. Also trending upward in relation to our growth have been volatility, financial market risk, and an increasingly complex domestic development agenda.

Growth will require changes in how we develop our strategy, for the short and long term alike. Our Strategy Development and Corporate Decision Making Initiative is designed to help us ensure an agile corporate decision-making process that enables us to continue to compete effectively as we grow – across our multiple businesses and in the face of challenges.

To achieve our 2020 strategic intent, to continue to provide safe and reliable operations, and to execute with excellence and strong controls – we must perform at an even higher level. Our multi-billion dollar investments are futile without investing in the skilled workforce to manage and operate them. Our goal remains to further develop our people to be the best they can be, whether that be as a leader, a technician, an operator or a professional. We will continue to challenge our employees with appropriate developmental opportunities and meaningful work assignments to engage, inspire, motivate and retain our best people.



Our commitment is to continue to attract the most talented and motivated men and women in the industry as we become a global employer of choice, because we offer the most challenging career opportunities that enrich their learning and allow them to develop and see the real impact and result of their work – on themselves, on our company, on the Kingdom, and on the world.

At Saudi Aramco, we do more because what we do makes it possible for people around the globe to achieve more, live more and be more. That's true today, and we are hard at work to ensure that it's true in the tomorrow we are shaping.