



## WELCOME

When the RFL was awarded the rights to host the Rugby League World Cup 2013 it had a clear vision of what it hoped to achieve in staging the premier event in International Rugby League. Delivering the best ever Rugby League World Cup may be a convenient sound bite but, in reality, achieving that would demand successful performance against a number of criteria.

it could continue its work funding the development of the sport around the globe. Given the previous experience in 2000, the RFL was adamant that financial performance for the tournament was of the highest priority. To achieve our objectives in this area, we clearly required full stadia, providing a vibrant atmosphere and colourful landscape for all who attended. I am therefore delighted to their investment. to report that, in respect of all our objectives; revenues, attendance figures, viewers on television and a consistently excellent matchday experience, the tournament delivered on all fronts and the financial return to the RLIF will be in excess of £3.7

From a spellbinding Opening Ceremony at the magnificent Millennium Stadium when the blue touch paper was well and truly lit through to the sold out Final at Old Trafford; none of the intervening 26 games disappointed, indeed most if not all, out performed expectations. In addition, full houses at Huddersfield, Rochdale, Halifax, Leigh and Workington provided enduring memories that will live long in the minds of those who attended, not to mention the unique fervour of France's matches in Perpignan and Avignon together with the spectacle of USA v Cook Islands at Bristol played out in front of over 7,000 fully engaged fans.

The tournament delivered in a wider sense as well, providing wonderful experiences for 5,000 dancers, 3,000 choir members and thousands of young people participating in the entertainment wrapped around the actual matches. In addition, the extensive Community Programme also saw the Trophy Tour reach two million people and an Education Programme, adopted by nearly 500 schools, provided reading opportunities for 3000 youngsters. Grassroots Rugby League can always be relied upon to support Nigel Wood, RLWC2013 Tournament Director

First amongst those was the the sport's major events and 25 matchday festivals provided opportunities requirement to maximise the for 5,000 youngsters together with the Cultural Programme and the Day financial return to the Rugby League to Remember Scheme whereby local businesses provided never-to-be-International Federation in order that forgotten experiences for children to participate.

> Commercially of course, the tournament was a resounding success. Despite the difficult economic backdrop against which the tournament was staged, commercial sponsors and partners recognised the opportunity to be part of the biggest multi nation event of the year and many strong new brands were attracted to our sport. The extensive broadcast coverage provided by the BBC and Premier TV and by the other forms of new media did justice

> In all aspects, the RFL is extremely proud to have hosted the Rugby League World Cup 2013. We believe that the success factors that were identified as being aspirational in advance of the World Cup were comprehensively delivered against and consequently the tournament has grown in stature and will no doubt be improved upon further by the 2017 hosts.

> I would like to close by thanking everybody who made their involvement with the tournament such a gratifying and rewarding experience. The volunteers, chosen to offer a unique identity to the event, the dedicated staff who worked tirelessly throughout the tournament and the athletes and team managers who of course served up the entertainment day in and day out. However above all, of course, the tournament came alive thanks to the passionate support and engagement of Rugby League fans in this country, and from overseas, who ensured that this great celebration of International Rugby League was enjoyed by all who came into contact with it and in so doing provided a wonderful platform to take the sport forward for the next decade.

## QUALIFICATION

The Rugby League World Cup 2013 featured 14 nations, 12 direct entrants and two qualifiers from the Atlantic and European zones.

### Road to Rugby League World Cup 2013

Those two qualifying competitions were held in 2011.

**The Atlantic Zone** featured the USA, Jamaica and South Africa with the matches taking place in New Jersey, USA in mid-October.

The USA beat South Africa 40-4 in the opening game with Jamaica winning 20-6 against South Africa in the second.

This set up a decider, the USA qualifying for the World Cup finals for the first time in their history with a convincing 40-4 win over Jamaica.

	W	L	D	PF	PA	+/-	Pts
USA	2	0	0	80	8	72	4
JAMAICA	1	1	0	24	46	22	2
SOUTH AFRICA	0	2	0	10	60	50	Ο





























A week later Lebanon overcame Russia 36-0 in Vereya, southwest of Moscow, with Italy beating Serbia 54-6 in Belgrade. The final games took place in Belgrade with Russia overcoming Serbia 36-28 before the crunch game between Italy and Lebanon.

In a dramatic contest Lebanon were leading 19-18 with just a minute remaining when Italy equalised with a drop goal. The draw meant that Lebanon had missed out on qualifying at the last hurdle for the second successive time. Italy qualified for the World Cup for the first time in their history

	W	L	D	PF	PA	+/-	Pts
ITALY	2	0	1	163	31	132	5
LEBANON	2	0	1	147	23	124	5
RUSSIA	1	2	0	42	152	-110	2
SERBIA	О	3	0	38	184	-146	0

# COMPETING NATIONS, GROUPS AND FORMAT

Competing nations were split into four groups; two groups of four and two groups of three with matches played on a round robin basis and incorporating cross group games for the groups of three. The top three nations in groups A and B would progress to the quarter-finals along with the top nation from groups C and D.

Group A	Group B			
Australia	New Zealand			
England	France			
Fiji	Papua New Guinea			
Ireland	Samoa			
Group C	Group D			
<b>Group C</b> Scotland	Group D Wales			
Scotland	Wales			



## TOURNAMENT RESULTS

the closed roof of the Millennium header. The opening game saw encounter which set the tone for the whole competition.

England raced into a 10-0 lead but four tries in a devastating 18-minute spell either side of half time saw the Kangaroos hold off a spirited English challenge for a 28-20 victory. Italy then produced the first surprise of the tournament with a 32-16 victory over host nation

The games came thick and fast over the next two weeks with record crowds and closely fought contests. Craven Park, Hull saw a nail-biting contest between France and Papua New Guinea with a drop-goal from William Barthau snatching a dramatic 9-8 win for France, Papua New Guinea were left to rue a last-gasp missed penalty.

Almost 15,000 spectators packed into The Halliwell Jones Stadium in Warrington to see the holders New Zealand take on Samoa. In an electric atmosphere they witnessed some fast action and bone-crunching tackles before the Kiwis ran out 42-24 victors.

A record crowd for a game at Spotland Stadium in Rochdale saw Fiii overcome Ireland 32-14 while in Cumbria, the biggest attendance for almost 20 years at Derwent Park, Workington witnessed a real thriller between Tonga and Scotland.

The tournament kicked off on The Scots twice came from behind to overcome a England booked their place in the quarter-finals with a formidable Tonga team. Danny Brough, the Super 34-12 victory over Fiji in front of over 25,000 spectators Saturday, October 26th under League Man of Steel, put them 26-24 ahead with a at the KC Stadium while over 10,000 attended The conversion late in the game but as the hooter sounded Shay, Halifax to see Tonga beat Italy 16-0. Tonga touched down for what looked like a dramatic Stadium, Cardiff with a double- late winner. However, after an agonising wait, the video In the quarter-finals another bumper crowd at the

> over 7,000 saw one of the biggest upsets of the whole ended with Fiji overcoming Samoa 22-4. competition with the Tomahawks winning 32-20. The exploits of the USA team eventually made the pages. The semi-finals, entitled The Big Hit, were staged as of the New York Times.

Sports in Avignon. New Zealand may have overwhelmed Cup encounters. the French 48-0 but the home supporters cheered their team off the pitch at the final whistle.

The John Smith's Stadium in Huddersfield set a new contest. However, with just 60 seconds remaining a stadium record attendance as England registered their moment of brilliance from Shaun Johnson resulted in first win of the tournament with a comprehensive 42-0 the Kiwi half back scoring one of the best tries seen victory over Ireland.

Racecourse Stadium in Wrexham when they beat going down 64-0. Wales 24-16 to qualify for the knockout stages. There was another thriller at Derwent Park, Workington with The stage was set for a repeat of the last World Cup

Sports Village when Tonga took on the Cook Islands. trophy. The 10.544 spectators were treated to a thrilling contest with Tonga edging it 22-16. Over 18,000 were at Headingley Carnegie Stadium to see New Zealand beat Papua New Guinea 56-10 and Thomond Park in Limerick hosted Australia's 50-0 win over Ireland.

Headingley Carnegie Stadium saw New Zealand beat Scotland 40-4 with Australia overwhelming the USA England take on Australia in a thrilling Rugby League broke new ground in the South West at Wrexham 62-0. Over 22,000 filled the DW Stadium when World Cup newcomers USA faced the Cook in Wigan to see England beat France 34-6 and the big Islands at The Memorial Stadium in Bristol. A crowd of South Sea Islands battle at The Halliwell Jones Stadium

> a double-header at Wembley in front of 67,575 fans. First up were England whose match against New The first game on French soil saw a sold out Parc des Zealand turned out to be one of the best ever World

> England looked to have booked their place in the final when they led 18-14 after 70 minutes of a pulsating at Wembley to level the scores. He then coolly slotted over the conversion to put his side into the final. Fill The USA dream continued at the Glyndwr University were no match for Australia in the other semi-final

> Scotland and Italy locked at 30-30 on the final whistle. final between Australia and New Zealand but this time. in front of 74,468 fans at Old Trafford, the Kangaroos Another attendance record was broken at Leigh gained revenge winning 34-2 to lift the World Cup

Group A									
Team	Pld	W	D	L	PF	PA	+/-	Pts	
Australia	3	3	0	0	112	22	90	6	Q
England	3	2	0	1	96	40	56	4	C }
Fiji	3	1	0	2	46	82	-36	2	<u> </u>
Ireland	3	0	0	3	14	124	-110	0	0
Group B							6	-	
Team	Pld	w	D	L	PF	PA	+/-	Pts	
New Zealand	3	3	0	0	146	34	112	6	G C
Samoa	3	2	0	1	84	52	32	4	Q
France	3	16	0	2	15	78	-63	2	Q
PNG	3	0	0	3	22	103	-81	0	46.00
	1144	40	4		-141	100	1000	120	No.
Group C						W.			
Team	Pld	w	D		PF	PA	+/-	Pts	1
Scotland	3	2	1	0	78	62	16	NEC.	Q
Tonga HOL	3	2	o	01/8	62	42	20	4,	
Italy	3	1	1	10	62	62	0	3	
					<b>1</b> 5.00	2955		1	
Group D	8		1	11/	No.	) e	-L	410	
Team	Pld	w	D	ary.	PF	PA	+/-	Pts	
USA	3	2	0	1	64	58	6	4	G (
Cook Islands			0	2	64	78	-14	<u> 2</u>	
Wales	3	0	0	3	56	84	-28	0	
						0031			11/1
1 T. S. L. W.	N. Sal	Million P		Victoria de la composición dela composición de la composición dela composición de la				7 1 5 4	1, 15

## TOURNAMENT RESULTS

Date	Kick off time (local)	Venue	Home team	Away team	Group	Result	Man of the Match	Attendance	Match Officials
Saturday 26th October 2013	14.30	Millennium Stadium, Cardiff	Australia	England	А	28-20	Johnathan Thurston (Australia)	45,052	Referee - H. Perenara, T Judges: G. Atkins & R. Hicks, Video Ref: B. Thaler
Saturday 26th October 2013	16.30	Millennium Stadium, Cardiff	Wales	Italy	C/D	16-32	Joshua Mantellato (Italy)	45,052	Referee - A. Klein, T Judges: J. Thompson & J. Periera, Video Ref: S. Hayne
Sunday 27th October 2013	16.00	MS3 Craven Park, Hull	Papua New Guinea	France	В	8-9	William Barthau (France)	7,451	Referee - B. Cummins, T Judges: J. Child & C. Sharrad, Video Ref: P. Bentham
Sunday 27th October 2013	18.00	The Halliwell Jones Stadium, Warrington	New Zealand	Samoa	В	42-24	Dean Whare (New Zealand)	14,965	Referee - R. Silverwood, T Judges: T. Roby & J. Cobb, Video Ref: T. Alibert
Monday 28th October 2013	20.00	Spotland Stadium, Rochdale	Fiji	Ireland	А	32-14	Kevin Naiqama (Fiji)	8,872	Referee - P. Bentham, T Judges: M. Craven & A. Martin, Video Ref: H. Perenara
Tuesday 29th October 2013	20.00	Derwent Park, Workington	Tonga	Scotland	С	24-26	Sika Manu (Tonga)	7,630	Referee - S. Hayne , T Judges: W. Turley & M. Thomason, Video Ref: A. Klein
Wednesday 30th October 2013	20.00	The Memorial Stadium, Bristol	USA	Cook Islands	D	32-20	Junior Paulo (USA)	7,247	Referee - B. Thaler, T Judges: G. Stokes & C. Leatherbarrow, Video Ref: R. Silverwood
Friday 1st November 2013	20.00	Parc des Sports, Avignon	New Zealand	France	В	48-0	Shaun Johnson (New Zealand)	17,518	Referee - P. Bentham, T Judges: G. Atkins & R. Hicks, Video Ref: S. Hayne
Saturday 2nd November 2013	14.30	John Smiths Stadium, Huddersfield	England	Ireland	А	42-0	Ryan Hall (England)	24,375	Referee - T. Alibert, T Judges: J. Thompson & J. Periera, Video Ref: H. Perenara
Saturday 2nd November 2013	20.00	Langtree Park, St Helens	Australia	Fiji	А	34-2	Johnathan Thurston (Australia)	14,137	Referee - R. Silverwood, T Judges: J. Child & T. Roby, Video Ref: B. Thaler
Sunday 3rd November 2013	14.00	The Glyndwr University Racecourse Stadium, Wrexham	Wales	USA	D	16-24	Joseph Paulo (USA)	8,019	Referee - B. Cummins, T Judges: C. Sharrad & J. Cobb, Video Ref: P. Bentham
Sunday 3rd November 2013	16.00	Derwent Park, Workington	Scotland	Italy	С	30-30	Raymond Nasso (Italy)	7,260	Referee - H. Perenara, T Judges: M. Craven & A. Martin, Video Ref: T. Alibert
Monday 4th November 2013	20.00	MS3 Craven Park, Hull	Papua New Guinea	Samoa	В	4-38	Anthony Milford (Samoa)	6,871	Referee - S. Hayne, T Judges: G. Atkins & C. Leatherbarrow, Video Ref: A. Klein
Tuesday 5th November 2013	20.00	Leigh Sports Village	Tonga	Cook Islands	C/D	22-16	Chris Taripo (Cook Islands)	10,544	Referee - A. Klein, T Judges: W. Turley & M. Thomason, Video Ref: R. Silverwood
Thursday 7th November 2013	20.00	Salford City Stadium	Scotland	USA	C/D	22-8	Matthew Russell (Scotland)	6,041	Referee - T. Alibert, T Judges: J. Child & T. Roby, Video Ref: H. Perenara

Date	Kick off time (local)	Venue	Home team	Away team	Group	Result	Man of the Match	Attendance	Match Officials
Friday 8th November 2013	20.00	Headingley Carnegie Stadium, Leeds	New Zealand	Papua New Guinea	В	56-10	Sonny Bill Williams (New Zealand)	18,180	Referee - A. Klein, T Judges: T. Roby & R. Hicks, Video Ref: R. Silverwood
Saturday 9th November 2013	14.30	The KC Stadium, Hull	England	Fiji	Α	34-12	Sam Burgess (England)	25,114	Referee - B. Cummins, T Judges: J. Thompson & G. Atkins, Video Ref: S. Hayne
Saturday 9th November 2013	20.00	Thomond Park, Limerick	Australia	Ireland	А	50-0	Daly Cherry- Evans (Australia)	5,021	Referee - P. Bentham, T Judges: J. Cobb & G. Stokes, Video Ref: T. Alibert
Sunday 10th November 2013	14.00	The Gnoll, Neath	Wales	Cook Islands	D	24-28	Elliot Kear (Wales)	3,270	Referee - R. Silverwood, T Judges: C. Leatherbarrow & W. Turley, Video Ref: A. Klein
Sunday 10th November 2013	16.00	The Shay, Halifax	Tonga	Italy	С	16-0	Fuifui Moimoi (Tonga)	10,266	Referee - B. Thaler, T Judges: C. Sharrad & T. Roby, Video Ref: P. Bentham
Monday 11th November 2013	20.00	Gilbert Brutus Stadium, Perpignan	France	Samoa	В	6-22	Anthony Milford (Samoa)	11,576	Referee - H. Perenara, T Judges: R. Hicks & J. Child, Video Ref: S. Hayne
Friday 15th November 2013	20.00	Headingley Carnegie Stadium, Leeds	New Zealand	Scotland	Q/F1	40-4	Roger Tuivasa-Sheck (New Zealand)	16,207	Referee - B. Cummins, T Judges: J. Thompson & R. Hicks, Video Ref: S. Hayne
Saturday 16th November 2013	13.00	The Glyndwr University Racecourse Stadium, Wrexham	Australia	USA	Q/F 2	62-0	Brett Morris (Australia)	5,762	Referee - H. Perenara, T Judges: J. Periera & T. Roby, Video Ref: P. Bentham
Saturday 16th November 2013	20.00	DW Stadium, Wigan	England	France	Q/F 3	34-6	Sam Tomkins (England)	22,276	Referee - A. Klein, T Judges: G. Atkins & J. Child, Video Ref: B. Thaler
Sunday 17th November 2013	15.00	The Halliwell Jones Stadium, Warrington	Samoa	Fiji	Q/F 4	4-22	Aaron Groom (Fiji)	12,766	Referee - R. Silverwood, T Judges: C. Sharrad & J. Cobb, Video Ref: P. Bentham
Saturday 23rd November 2013	13:00	Wembley Stadium	New Zealand	England	S/F 1	20-18	Sam Burgess (England)	67,575	Referee - B. Cummins, T Judges: J. Child & G. Atkins, Video Ref: A. Klein
Saturday 23rd November 2013	15.30	Wembley Stadium	Australia	Fiji	S/F 2	64-0	Johnathan Thurston (Australia)		Referee - R. Silverwood, T Judges: R. Hicks & T. Roby, Video Ref: B. Thaler
Saturday 30th November 2013	14.30	Old Trafford	New Zealand	Australia	Final	2-34	Johnathan Thurston (Australia)	74,468	Referee - R. Silverwood, T Judges: J. Child & G. Atkins, Video Ref: A. Klein

## PLAYER STATS AT A GLANCE

The world's greatest players were on show during Rugby League World Cup 2013 and not surprisingly they dominated the games they played in, which is shown by the comprehensive statistical review of the tournament.

**OFFLOADS** 

Sonny Bill Williams

followed by his Australian counterpart **Johnathan Thurston** with 74. Australians Brett Morris and Jarryd Hayne were joint top try-scorers with nine apiece while New Zealand's wing sensation Roger Tuivasa-Sheck was just one behind with eight, with nine, Greg Inglis was in second place with eight followed by England full-back alongside England wing Ryan Hall.

breaks of the tournament with 10, a figure equalled by Australian three-quarter Remarkably though, France's **Eloi Pelissier** made 152 tackles in just three matches. Jarryd Hayne.

Fellow three-quarter Greg Inglis topped the Tackle Busts chart with 37 in five games with Tuivasa-Scheck second on 31 in his five games. Samoan full-back Anthony Milford notched up 30 in just four matches.

New Zealand half-back **Shaun Johnson** was the leading points scorer with 76 However, when it came to offloads New Zealand forward **Sonny Bill Williams** was way out in front. His tally of 24 was almost double the amount of the second-placed player Paul Gallen (13). Another Kiwi, half back Kieran Foran had the most Try Assists Sam Tomkins on seven.

Australian forward Paul Gallen made most metres with 854 and his 112 carries, was The top tackler in the whole competition was Simon Mannering. The New Zealand second only to team mate Cameron Smith on 139. Tuivasa-Scheck made the most second row made 162 in five games with team-mate Issac Luke second with 155.

854

139 MOST CARRIES Cameron Smith





# TOP PERFORMERS

### **Most Points**

Rank	Player	Team		Appearances	Points	
1	Shaun Johnson	New Zealand		6	76	
2	Johnathan Thurston	Australia		5	74	
3	Kevin Sinfield	England		5	38	
4	Jarryd Hayne	Australia		5	36	
4	Brett Morris	Australia	100	5	36	
6	Ryan Hall	England		5	32	
6	Roger Tuivasa-Sheck	New Zealand		6	32	
8	Wes Naiqama	Fiji		4	26	
8	Danny Brough	Scotland		4	26	
10	Chris Taripo	Cook Islands		2	24	
10	Anthony Milford	Samoa		4	24	

## Carries

Rank	Player	Team	Appearances	Carries
1	Cameron Smith	Australia	6	139
2	Paul Gallen	Australia		112
3	Issac Luke	New Zealand		107
4	Cooper Cronk	Australia		89
4	Johnathan Thurston	Australia		89
6	Sonny Bill Williams	New Zealand		88
7	Andrew Fifita	Australia	6	85
8	James Tamou	Australia		84
9	Sam Tomkins	England	5	83
10	Roger Tuivasa-Sheck	New Zealand		81

## **Most Tries**

Rank	Player	Team	Appearances	Tries
1	Brett Morris	Australia	5	9
1	Jarryd Hayne	Australia	5	9
3	Roger Tuivasa-Sheck	New Zealand	6	8
3	Ryan Hall	England	5	8
5	Antonio Winterstein	Samoa	4	5
5	Cooper Cronk	Australia	5	5
7	Billy Slater	Australia	4	4
7	Bryson Goodwin	New Zealand	6	4
7	Christiaan Roets	Wales	2	4
7	Darius Boyd	Australia	5	4
7	Manu Vatuvei	New Zealand	4	4
7	Matthew Russell	Scotland		4
7	Shaun Johnson	New Zealand	6	4

### Metres

Rank	Player	Team	Appearances	Metres
1	Paul Gallen	Australia	6	854
2	Roger Tuivasa-Sheck	New Zealand		789
3	Issac Luke	New Zealand	6	718
4	Andrew Fifita	Australia	6	711
5	James Tamou	Australia	6	654
6	Brett Morris	Australia	5	641
7	Greg Inglis	Australia	5	629
8	Jarryd Hayne	Australia	5	621
9	Cameron Smith	Australia	6	603
10	Ben Matulino	New Zealand		573

# TOP PERFORME

## Initial Breaks

Rank	Player	Team		Appearances	Initial Breaks
1	Jarryd Hayne	Australia	- 23	5	10
	Roger Tuivasa-Sheck	New Zealand		6	10
3	Darius Boyd	Australia		5	6
	Sonny Bill Williams	New Zealand		5	5
4	Sam Burgess	England		4	5
	Cooper Cronk	Australia		5	5
4	Kallum Watkins	England	-	5	5
	Johnathan Thurston	Australia		5	5
4	Brett Morris	Australia		5	5
	Ryan Hall	England		5	5
4	Anthony Milford	Samoa		4	5
	Manu Vatuvei	New Zealand		4	5

Tackle Busts

Rank	Player	Team	Appearances	Tackle Busts
1	Greg Inglis	Australia	5	37
2	Roger Tuivasa-Sheck	New Zealand	6	31
3	Anthony Milford	Samoa	4	30
4	Jarryd Hayne	Australia	5	26
5	Andrew Fifita	Australia	6	24
5	Joseph BJ Leilua	Samoa		24
7	Sam Tomkins	England	5	23
7	Matthew Russell	Scotland	4	23
9	Sam Burgess	England	4	22
9	Elliott Kear	Wales		22

## Offloads

Rank	Player	Team	Appearances	Offloads
 1	Sonny Bill Williams	New Zealand	5	24
2	Paul Gallen	Australia	6	13
3	Sam Kasiano	New Zealand	5	12
4	Issac Luke	New Zealand	6	11
 4	Anthony Milford	Samoa	4	11
4	Corey Parker	Australia	5	11
 7	Joseph BJ Leilua	Samoa	4	9
7	Menzie Yere	Papua New Guinea	3	9
 9	Andrew Fifita	Australia	6	8
9	Sam Burgess	England	4	8
9	Ben Matulino	New Zealand	5	8
9	Dean Whare	New Zealand	5	8

### Tackles

капк	Player	Team	Appearances	Tackies
1	Simon Mannering	New Zealand	5	162
2	Issac Luke	New Zealand	6	155
3	Cameron Smith	Australia	6	154
4	Eloi Pelissier	France	3	152
5	Jayson Bukuya	Fiji	5	150
6	Paul Gallen	Australia	6	148
6	Luke Douglas	Scotland	4	148
8	Tariq Sims	Fiji	5	146
9	Rory Kostjasyn	Ireland	3	140
10	Elijah Taylor	New Zealand	6	136

## **BROADCAST**

Rugby League World Cup 2013 was the first tournament to have all games televised live. The UK host broadcasters were BBC Sport and Premier Sports.

Seven live matches were shown on terrestrial television (BBC1 and BBC2) with satellite channel Premier Sport broadcasting all matches live.

The BBC coverage totalled 22 hours including highlights packages. The average audience for the live matches on BBC 1 was 1.66 million, hitting a peak of 2.8 million for the England v New Zealand semi-final.

There was a total of 834 hours of television coverage of the tournament in the four key markets – UK, Australia, New Zealand and Ireland, with a total audience in these markets of 18.8 million. The tournament was broadcast into 114 territories worldwide with a reach of over 134m viewers.



## IN THE MEDIA

The tournament generated unprecedented media coverage for the sport in the UK, stretching beyond the traditional areas and sports outlets to consumer and national publications.

During the tournament consumer and national press articles reached a readership of 660 million people.

During the tournament broadcast pieces other than match coverage and highlights programming reached an audience of almost 26 million.

Social Media played a pivotal role in informing and engaging with fans and created a strong interactive community in the build up to and during the tournament.



2.4m visits

to RLWC2013.com during the tournament



28,000

Followers on Twitter



## COMMERCIAL PARTNERS

Rugby League World Cup 2013 was supported by a family of commercial partners who benefitted from the profile generated by the tournament.





## **ECONOMIC IMPACT**

England and Wales were proud hosts of Rugby League World Cup 2013. The tournament was staged across 21 venues over five weeks and had a significant impact on those communities.

An important driver for securing and hosting major events is the economic impact that they generate for national and local economies. Rugby League World Cup 2013 performed well, achieving a Direct Economic Impact of £9.6 million for the hosts England and Wales.

The showpiece occasions within the tournament also delivered strongly for the cities in which they were staged demonstrating the great benefit that the sport's major events can bring to cities.

The Direct Economic Impact for Cardiff, which hosted the Opening Ceremony, was £8.5 million. London, which staged The Big Hit semi-finals, experienced a Direct Economic Impact of £12.3 million. The final at Old Trafford, saw a Direct Economic Impact worth £8.4 million to Manchester.

NOTE: Research carried out by Repucom on behalf of RLWC2013 which focused on England and Wales with no allocation of expenditure being taken into account from the matches in France or Ireland. Direct Economic Impact is defined as all 'new money' brought into host region economy due to the staging of RLWC2013. This could include non-host visitor expenditure within the catchment, new contracts won by local businesses or hospitality spend by companies entertaining guests. This figure is calculated via detailed surveys / data of the expenditure of the various 'Expenditure Groups' and each measurement is unique and discreet to the region.



## **MANCHESTER**

**World Cup Final** 

**Direct Economic Impact: £8.4m** 



## CARDIFF

**Opening Ceremony** 

**Direct Economic Impact £8.5m** 

## LONDON

**Big Hit** 

**Direct Economic Impact £12.3m** 

## THE FANS

458,463 which included selling out eight venues. Almost three-quarters of spectators attended with RLWC2013 also broke a number of other attendance family (73%) with two-fifths watching with friends records.

the highest for a RLWC opening ceremony.

The stadiums at Huddersfield, Halifax and Leigh recorded their biggest crowds for any sporting event and the games at Rochdale, Limerick, Avignon, Just under a third of first time attendees had previously staged there.

The final at Old Trafford saw the biggest crowd ever for an international game of Rugby League.

The tournament achieved an average Of 76 per cent occupancy at venues and 14 per cent of ticket purchasers experienced live Rugby League for the first time. Over 2,000 overseas spectators came to the tournament with Australia and New Zealand making up the majority.

On average, individual fans attended 2.8 RLWC2013 matches across the tournament.

Rugby League World Cup 2013 confirmed Rugby League as a family orientated and sociable

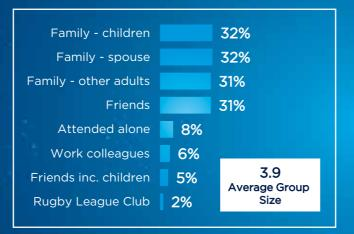
The tournament achieved a total attendance of with nearly all spectators attending as a group (92%). (39%).

The attendance at Millennium Stadium in Cardiff was The tournament followed the trend in Rugby League for attracting a female audience with a large proportion of spectators (32%) being female. Over a third of spectators attended with children (35%).

Perpignan, Neath and Bristol drew more spectators purchased their ticket more than four months before for the RLWC matches than any Rugby League game the match they attended - this indicates that the tournament engaged with new audiences from an early stage.

> A significant proportion of spectators (38%) came from outside of the north of England and the majority of RLWC2013 ticket purchasers worked in non-manual professions and fell into the ABC1 socio economic

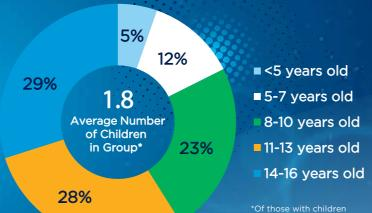
## ATTENDING GROUP



## ATTENDING WITH CHILDREN



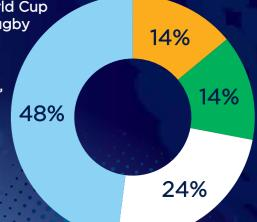
## AGE AND NUMBER OF CHILDREN ATTENDING



## PREVIOUS RUGBY LEAGUE ATTENDANCE



- I have attended Rugby League matches before, but not in the last year
- I have attended 1-5 Rugby League games in the last year
- I have attended 6+ Rugby League games in the last year





51%

29%

RUGBY LEAGUE INTEREST

I am a big Rugby League fan; I go to

I loosely follow Rugby League and get interested 12%

I have no interest in Rugby League at all 1%

matches regularly and also watch on TV

I am a Rugby League fan; I watch Rugby League

programmes on TV but I do not attend matches regularly

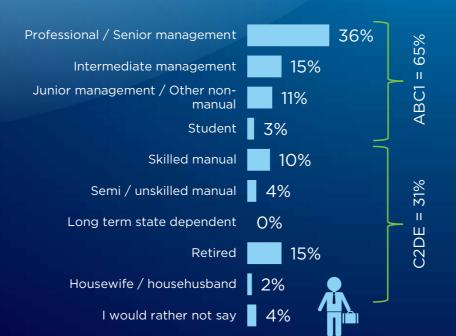
in major tournaments like the Rugby League World Cup 2013

I don't support a Rugby League team personally and I get more interested 7%

around major tournaments like the Rugby League World Cup 2013

## OCCUPATION OF TICKET PURCHASERS

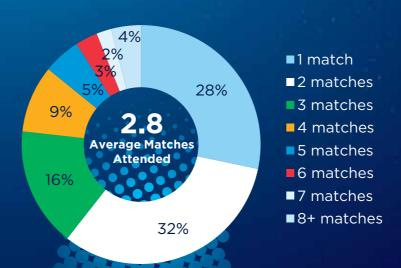
Socioeconomic group



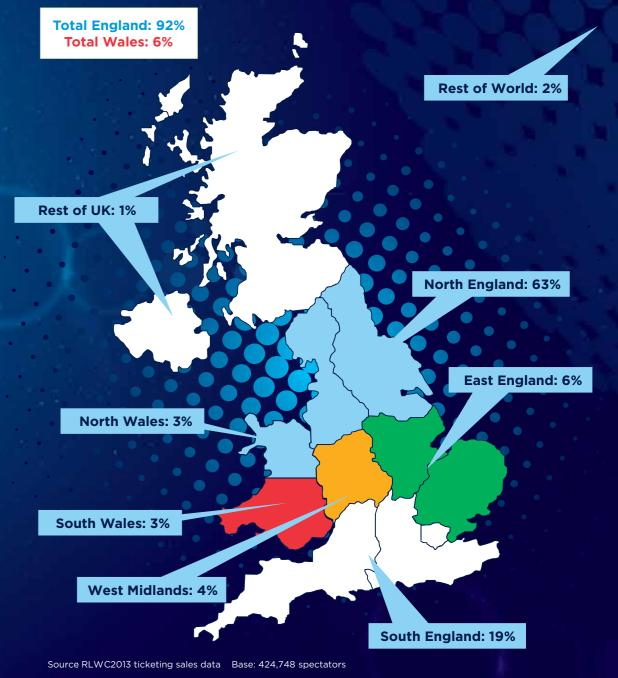
## TICKET BUYING TIMELINE

The week before the match 11% Two weeks before the match 10% Three weeks before the match 8% One month before the match 15% Two months before the match 11% Three months before the match 7% Four months before the match 4% More than four months before the match 29%

## NUMBER OF RLWC2013 **GAMES ATTENDED**



## SPECTATOR ORIGIN FOR ALL RLWC2013 MATCHES HELD IN ENGLAND AND WALES



## "entertaining"

## IMAGE, IDENTITY & PLACE

One of the key aims of the tournament was to create an event that would lead to a sense of ownership by local communities and bring social benefits to the towns and cities which hosted the games.

RLWC2013 brought national pride, enhanced community spirit and created a buzz for residents of England and Wales and those who attended matches.

Host spectators felt that the tournament showcased England and Wales as a tourist destination and, as a result of the tournament, felt that tourism would increase.

Spectators travelling from abroad believed that RLWC2013 had positively changed their perceptions of England and Wales. This led to an enhanced perception of the host nations as tourist destinations with the likelihood of recommendations to others as well as return visits.





# "well organised"

# passionate'

Both host town/city residents and non-residents The host activities around RLWC2013 matches proved thought that the tournament had enhanced their effective, with the majority of spectators feeling perceptions of the locations in which matches were the match(es) had created a real buzz locally. This played and created a positive atmosphere. Many buzz and atmosphere were the likely driving forces spectators said they would recommend visiting the behind one-in-two spectators (48%) stating that their town/city to others and wanted to go back to see more match visit had enhanced their perception of the host themselves.

community. There were positive indications for local legacy tourism, with over two fifths of non-residents wanting to go back and see more of the town or city (44%).

All spectators

### **Perception of Host Towns and Cities: Residents vs. Non-Residents**

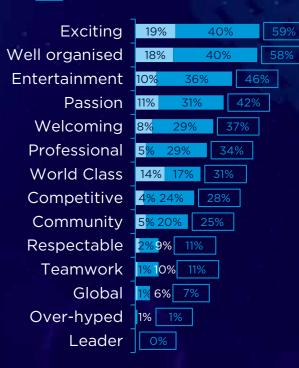


# "exciting"

### Image of RLWC2013: Spectators

RLWC2013 evoked strong imagery and emotions among spectators, with words like "exciting", "well organised" "entertaining" and "passionate" being used to describe the tournament.

- First prompted mention
- Next three prompted mentions
- x% Total prompted mentions



## PARTICIPATION AND INVOLVEMENT

One of the primary drivers for the sport in staging the tournament was to secure an engagement and participation legacy, in other words get more people playing and involved in the sport at all levels.

Research findings show that the tournament inspired over 12,600 ticket purchasers to begin playing or play more Rugby League. Half of the ticket purchasers who had children had been inspired to encourage their youngsters to play the sport.

Engagement with the sport is not solely about playing but also about attending club matches, coaching or some form of involvement in running a community club.

As a result of attending the tournament, more than 30,000 ticket purchasers say they have been inspired to involve themselves with Rugby League in some way.

Across all ticket purchasers, 41 per cent already had some kind of involvement with the sport including holding a season ticket. supporting their child playing, coaching or some involvement with running a club. Over a third of these individuals have been inspired to become more involved after attending the tournament. That is equivalent to 16,500 individuals already involved in the game wishing to do more.

Of the remaining three fifths of spectators with no current engagement with the sport, almost all were first time Rugby League match attendees at the tournament (97%). The tournament and their experience of attending it had inspired a fifth to become involved in some way with the sport - this equates to a further 13,800 people newly engaged with Rugby League and seeking to remain engaged.





Never played Inspired to play



Some current RL involvement Inspired to get involved more



No current RL involvement Inspired to get involved



Active player Inspired to play more



Of those with children Inspired to encourage them to play



for the first time

# et involved i

## **VOLUNTEERS**

One of the most memorable characteristics of Rugby League World Cup 2013 was the involvement of a team of committed, dedicated volunteers - Team 13. They supported the delivery of the tournament in a number of areas and brought a colourful and friendly face to matchdavs.

Over 700 volunteers were part of Team 13, half of whom hadn't volunteered for a live sports event before (48%). Of those who had, half felt that the Rugby League World Cup 2013 experience was better.

The volunteers rated their tournament experience positively, with just under three quarters rating it highly overall. The Team 13 programme has created a team of engaged and enthusiastic personnel keen to get involved in volunteering in the game again.





Of those who had volunteered before over half felt that the RLWC's experience was better



Rated their RLWC2013 experience positively (8+/10)



Would recommend volunteering at future England & Wales RLWC's to others (8+/10)



## THE EVENT EXPERIENCE

A key focus in the approach to the presentation of the tournament was to deliver exciting and engaging experiences for those attending RLWC2013 matches. This was particularly important when targeting new spectators and looking ahead to legacy.

The research has shown that spectators were very positive with regard to their overall tournament experience. They rated it highly, were extremely likely to recommend it to others and compared it favourably with other live sports events that they had attended.

On the overall Rugby League World Cup 2013 experience, 91 per cent of spectators rated it 8+ out of 10 while 73 per cent rated the tournament better than other live sports events they had attended.

Using Repucom's CATALYST analysis, which aggregates several spectator experience measures to establish an Event Performance Index, RLWC2013 scored 88 per cent, which greatly exceeds the event benchmark of 79 per cent from Repucom's database of events.

"Fantastic experience and great atmosphere at the match"

- SPECTATOR

"Wonderfully organised, surpassed all my pre-tournament expectations and enhanced the game's profile in a way that few could have anticipated."

- MEDIA

"The whole event was bigger than just the games, the dancers, singers and cultural programme was a huge boost to the atmosphere on the game days."

- STAKEHOLDER

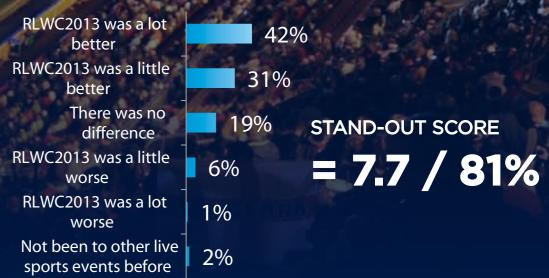
## **OVERALL OPINION OF RLWC2013**



### **RECOMMENDATION OF RLWC2013**



## RLWC2013 STAND-OUT [RLWC2013 VS. OTHER LIVE SPORT]



## **NATION'S SQUAD LISTS** Australia



CLUB **PLAYER** 

Greg Bird Gold Coast Titans Darius Boyd **Newcastle Knights** 

Daly Cherry-Evans Manly-Warringah Sea Eagles **Boyd Cordner Sydney Roosters** 

**Wests Tigers** 

Cooper Cronk Melbourne Storm Robbie Farah

Andrew Fifita Cronulla-Sutherland Sharks Paul Gallen Cronulla-Sutherland Sharks

Jarryd Hayne Parramatta Eels

Greg Inglis South Sydney Rabbitohs

Michael Jennings Sydney Roosters

Luke Lewis Cronulla-Sutherland Sharks **Brett Morris** St George Illawarra Dragons Josh Morris Canterbury-Bankstown Bulldogs

Nate Myles Gold Coast Titans Josh Papalii Canberra Raiders Corey Parker Brisbane Broncos

Matthew Scott North Queensland Cowboys

Billy Slater Melbourne Storm Cameron Smith Melbourne Storm

James Tamou North Queensland Cowboys Brent Tate North Queensland Cowboys Sam Thaiday Brisbane Broncos

North Queensland Cowbovs Johnathan Thurston

Head Coach Tim Sheens

Cook Islands

**PLAYER** 

Tinirau Arona

Sam Brunton

Daniel Fepuleai

Jonathon Ford

Domingue

Rea Pittman



**CLUB** 

Sydney Roosters Mounties Bundy North Sydney Bears Toulouse Olympique XIII

Anthony Gelling Wigan Warriors Isaac John Penrith Panthers

Canterbury-Bankstown Bulldogs Drury Low

Keith Lulia Bradford Bulls Lulia Lulia Shell Harbour

Hikule'o Malu New Zealand Warriors Sam Mataora

Canberra Raiders Joseph Matapuku North Sydney Bears

Dylan Napa Sydney Roosters

> Peyroux New Zealand Warriors Cronulla-Sutherland Sharks

Jordan Rapana Canberra Raiders

Tupou Sopoaga Cronulla-Sutherland Sharks

John Zebelon Taia Catalans Dragons Brad Takairangi Gold Coast Titans Adam Tangata **Mounties Bundy** Chris Taripo Newtown Jets

Zane Tetavano **Newcastle Knights** Tyrone Viiga Wentworthville

**David Farleigh Head Coach**  **England** 

**PLAYER** 

Carl Ablett

Tom Briscoe

George Burgess

Thomas Burgess

Joshua Charnley

Sam Burgess

Rob Burrow

Rangi Chase

Leroy Cudjoe

Liam Farrell

**Brett Ferres** 

Ryan Hall

James Graham

Zak Hardaker

Lee Mossop

James Roby

Kevin Sinfield

Sam Tomkins

Kallum Watkins

Ben Westwood

Gareth Widdop

**Steve McNamara** 

Christopher Hill

Michael McIllorum

Sean O'Loughlin

**CLUB** 

Leeds Rhinos Hull FC South Sydney Rabbitohs

> South Sydney Rabbitohs South Sydney Rabbitohs

Leeds Rhinos

Wigan Warriors

Castleford Tigers **Huddersfield Giants** 

Wigan Warriors **Huddersfield Giants** 

Canterbury-Bankstown Bulldogs

Leeds Rhinos Leeds Rhinos

Warrington Wolves

Wigan Warriors Wigan Warriors

Wigan Warriors

St Helens Leeds Rhinos

Wigan Warriors

Leeds Rhinos Warrington Wolves

Melbourne Storm

**Head Coach** 

Fiji

**PLAYER** 

Peni Botiki Jayson Bukuya

Petero Civoniceva

Kane Evans Aaron Groom

Ilisavani Jegesa

Marika Koroibete

Apisai Koroisau Daryl Millard

Rvan Millard

Kevin Naigama

Waisale Ligani Naigama

Kaliova Nauge Alipate Noilea

Tikiko Noke

Vitale Junior Rogica

Ashton Sims

Korbin Sims

Tariq Sims James Storer

Akuila Uate

Eloni Vunakece

Sisa Ledua

Semi Radradra Turagasoli

CLUB

Saru Dragons

Cronulla-Sutherland Sharks

FU

**Redcliffe Dolphins** 

Sydney Roosters

**Asquith Magpies** 

Nabua Broncos

**Wests Tigers** 

South Sydney Rabbitohs

Catalans Dragons

Burwood United

Newcastle Knights

Penrith Panthers

Fassifern Queensland

Collegians Illawarra

Lautoka Crushers

Cronulla-Sutherland Sharks North Queensland Cowboys

Newcastle Knights

North Queensland Cowboys

Collegians Illawarra Newcastle Knights

Toulouse Olympique XIII

Waga Melbourne Storm

Wagavatu Parramatta Eels

**Head Coach** 

**Rick Stone** 

## France



CLUB **PLAYER** Jean-Philippe Baile Catalans Dragons William Barthau Catalans Dragons Andrew Bentley Toulouse Olympique XIII Kane Bentley Toulouse Olympique XIII Thomas Bosc Catalans Dragons Damien Cardace Catalans Dragons Remi Casty Catalans Dragons Vincent Duport Catalans Dragons Olivier Elima Catalans Dragons Morgan Escare St Esteve XIII Catalan Theo Fages Salford Red Devils Jamal Fakir Catalans Dragons Benjamin Garcia Brisbane Broncos **Tony Gigot** Sporting Olympique Avignon XIII Clint Greenshields North Queensland Cowboys AS Carcassonne XIII

Catalans Dragons

Catalans Dragons

Catalans Dragons

Catalans Dragons

Catalans Dragons

FC Lezignan XIII

Head Coach

Catalans Dragons

St Esteve XIII Catalan

Younes Khattabi

Kevin Larroyer

Antoni Maria

**Gregory Mounis** Eloi Pelissier

Sebastian Raquin

Mickael Simon

Cyril Stacul

Frédéric Vaccari

**Richard Agar** 

### Ireland



**PLAYER** Dave Allen Luke Ambler **Bob Beswick** Damien Blanch Danny Bridge Ben Currie Liam Finn Simon Finnigan Scott Grix Matthew Hadden Kurt Haggerty James Hasson

Rory Kostjasyn Stuart Littler

Tyrone McCarthy James Mendeika Anthony Mullally Eamon O'Carroll Apirana Pewhairangi

Pat Richards Colton Roche Joshua Toole

Mark Aston

**Brett White** 

### **CLUB**

Widnes Vikings Halifax Leigh Centurions Catalans Dragons Warrington Wolves Warrington Wolves Featherstone Rovers

**Leigh Centurions Huddersfield Giants** 

Oxford Barrow Raiders

Manly-Warringah Sea Eagles

North Queensland Cowboys

Warrington Wolves

Leigh Centurions

Warrington Wolves

**Huddersfield Giants** 

Parramatta Eels

Widnes Vikings

Wigan Warriors Sheffield Eagles

St George Illawarra Canberra Raiders

**Head Coach** 

## Italy

**PLAYER** 

Christophe Calegari

Gioele Celerino

Chris Centrone

Fabrizio Ciaurro

Cameron Ciraldo

Ben Falcone

Sam Gardel

Ryan Ghietti

Aidan Guerra

Gavin Hiscox

Tim Maccan

Dean Parata

Anthony Laffranchi

Joshua Mantellato

Anthony Minichiello

Mark Minichiello

Raymond Nasso

Joel Riethmuller

James Saltonstall

Brendan Santi

Kade Snowden

James Tedesco

Ryan Tramonte

Paul Vaughan

**Carlo Napolitano** 



### **CLUB**

Lezignan Corbieres North West Roosters North Sydney Bears Brescia RL Penrith Panthers Souths Logan Mapies Souths Logan Northern Pride **Sydney Roosters** Central Capras

> St Helens Newcastle Knights

Tweed Heads Seagulls

**Sydney Roosters** Gold Coast Titans

Sporting Olympique Avignon XIII

Parramatta Eels

North Queensland Cowboys

Warrington Wolves

Wests Tigers

Newcastle Knights

Wests Tigers Windsor Wolves

Canberra Raiders

**Head Coach** 

### **New Zealand**



### **PLAYER**

Sam Kasiano

Kevin Locke

Ben Matulino

Issac Luke

Sam Moa

Thomas Leuluai

Simon Mannering

Jason Nightingale

Frank Pritchard

Elijah Taylor

Manu Vatuvei

Dean Whare

Sonny Bill Williams

Frank-Paul Nuuausala

Roger Tuivasa-Sheck

Jared Waerea-Hargreaves

Melbourne Storm Canterbury-Bankstown Bulldogs Manly-Warringah Sea Eagles **Brisbane Broncos** South Sydney Rabbitohs **Brisbane Broncos** Canterbury-Bankstown Bulldogs Shaun Johnson New Zealand Warriors

Canterbury-Bankstown Bulldogs

New Zealand Warriors South Sydney Rabbitohs New Zealand Warriors

New Zealand Warriors

**Sydney Roosters** 

Canterbury-Bankstown Bulldogs

**New Zealand Warriors** 

**Stephen Kearney** 

**CLUB** Jesse Bromwich Greg Eastwood Kieran Foran Alex Glenn Bryson Goodwin Josh Hoffman Krisnan Inu

New Zealand Warriors

St George Dragons

Sydney Roosters

Sydney Roosters

New Zealand Warriors

Sydney Roosters

Penrith Panthers

Sydney Roosters

**Head Coach** 

### Papua New Guinea



CLUB **PLAYER** Port Moresby Vipers Josiah Abavu

Paul Aiton Wakefield Trinity Wildcats Dion Aiye Rabaul Gurias

Huddersfield Giants

Wellington Albert Lae Tigers Ase Boas Rabaul Gurias Joe Bruno Rabaul Gurias

Neville Costigan Newcastle Knights Isreal Eliab Port Moresby Vipers Richard Kambo Port Moresby Vipers

Roger Laka Mendi Muruks Enoch Maki Mendi Muruks Larsen Marabe Orange CYMS Bosam McDonald **Sydney Roosters** David Mead Gold Coast Titans Mark Mexico Lae Tigers

Jessie Joe

Jason Chan

Nandye Whitehaven Sebastian Pandia Port Moresby Vipers

Francis Paniu Rabaul Gurias

Jason Tali Mount Hagen Eagles

Ray Thompson North Queensland Cowboys

Charlie Wabo Mendi Muruks Menzie Yere Sheffield Eagles

Adrian Lam **Head Coach** 

### Samoa

**PLAYER** 

Sauaso Sue



**CLUB** 

Leeson Ah Mau St George Illawarra Dragons

David Faalogo Newcastle Knights Pita Godinet New Zealand Warriors

Wigan Warriors Harrison Hansen Faleniu Iosi Letava Bulldogs

Tim Lafai Canterbury-Bankstown Bulldogs

Joseph Leilua Newcastle Knights Michael Sio New Zealand Warriors

Reni Maitua Parramatta Eels

Penani Manumalealii Cronulla-Sutherland Sharks

Mose Masoe Penrith Panthers

Suaia Matagi New Zealand Warriors

Anthony Milford Canberra Raiders **Junior Moors** Melbourne Storm

Tony Puletua Salford Red Devils

Edward Purcell New Zealand Warriors

Ben Roberts Parramatta Eels

Junior Sa'u Melbourne Storm

Iosia Soliola St Helens

Mark Taufua

Cronulla-Sutherland Sharks

Wests Tigers

Ionatana Tino Apia Baracudas

Daniel Vidot St George Illawarra Dragons

Anthony Winterstein North Queensland Cowbovs

Frank Winterstein Widnes Vikings

**Matt Parish Head Coach** 



**PLAYER** 



**CLUB** 

Danny Addy Josh Barlow **Swinton Lions** 

Sam Barlow

Danny Brough

**Brett Carter** Luke Douglas

Dale Ferguson

Ben Fisher

Ben Hellewell

Andrew Henderson

Ian Henderson

Alex Hurst Ben Kavanagh

Kane Linnett

Rhys Lovegrove

**Brett Phillips** Callum Phillips

Matthew Russell

**David Scott** 

Mitchell Stringer Alex Szostak

Adam Walker

Peter Wallace

Oliver Wilkes

**Steve McCormack** 

**Bradford Bulls** 

Halifax

**Huddersfield Giants** 

**Workington Town** Gold Coast Titans

**Huddersfield Giants** 

London Broncos

Featherstone Rovers

Sheffield Eagles Catalans Dragons

London Broncos

Widnes Vikings

North Queensland Cowboys

Hull KR

**Workington Town** 

Workington Town Gold Coast Titans

Featherstone Rovers

Sheffield Eagles

Sheffield Eagles

Hull KR

**Brisbane Broncos** 

Wakefield Trinity Wildcats

**Head Coach** 

Tonga

**PLAYER** 

Sosaia Feki

Glen Fisi'iahi

Mahe Fonua

**Daniel Foster** 

Sydney Havea

Konrad Hurrell

Samsoni Langi

Siuatonga Likiliki

Nesiasi Mataitonga

Siliva Havili

**Brent Kite** 

Willie Manu

Fuifui Moimoi

Jorge Taufua

Peni Terepo

Daniel Tupou

Jason Taumololo

CLUB

Cronulla-Sutherland Sharks

MATE MA'A
TENGA
FACU 2

New Zealand Warriors

Melbourne Storm

Penrith Panthers

Liahona Old Boys

**New Zealand Warriors** 

**New Zealand Warriors** 

Manly-Warringah Sea Eagles

Sydney Roosters

**Newcastle Knights** 

St Helens

Penrith Panthers Sika Manu

Cronulla-Sutherland Sharks

Parramatta Eels

Ben Murdoch-Masila **Wests Tigers** 

Mickey Paea

Patrick Politoni Cronulla-Sutherland Sharks

Nafe Seluini Sydney Roosters Ukuma Ta'ai

**Huddersfield Giants** Manly-Warringah Sea Eagles

Hull KR

North Queensland Cowboys

Parramatta Eels

**Sydney Roosters** 

Parramatta Eels Siosaia Vave

**Head Coach Charles Tonga** 

### USA



**PLAYER** CLUB

Dalby

Mackay Cutters

Southampton Dragons

Connecticut Wildcats

Mangere East Hawks

Wentworthville Magpies

**Tuggerong Bushrangers** 

Cabramatta Two Blues

Wests Tigers

Belrose Eagles

Salford Red Devils

Penrith Panthers

Parramatta Eels

Windsor Wolves

**Cudgen Hornets** 

Redcliffe Dolphins

South Newcastle

Hawaii Chiefs

Head Coach

Chicago Griffins

Featherstone Rovers

Southampton Dragons

Wests Tigers

Carcassonne

Pennsylvania Bulls

Mark Cantoni

Bureta Faraimo Gabriel Farley

Kristian Freed

Michael Garvey

Roman Hifo

Daniel Howard Stephen Howard

Judah Lavulo

Haveatama Luani

David Marando Ryan McGoldrick

Clint Newton

Mark Offerdahl

Joseph Paulo

Junior Paulo Matthew Petersen

Edward Pettybourne

Craig Priestly

Tuisegasega Samoa

Matthew Shipway

Les Soloai

Lelauloto Tagaloa

Taylor Welch

**Terry Matterson** 

Wales



**PLAYER** 

Neil Budworth

Ross Divorty Gil Dudson

Jacob Emmitt

Ben Evans Rhys Evans

Daniel Fleming

Ben Flower Tyson Frizell

James Gurtjens

Jordan James Danny Jones

Elliot Kear

Craig Kopczak Rhodri Lloyd

Peter Lupton

Rob Massam

Larne Patrick

Christiaan Roets

Anthony Walker

lan Webster

Lloyd White

Matt Seamark

Rhys Williams

lestyn Harris

CLUB

Unattached

Halifax

Wigan Warriors

Salford Red Devils

Bradford Bulls

Warrington Wolves

Castleford Tigers Wigan Warriors

St George Illawarra

North Devils

Salford Red Devils

Keighley Cougars Bradford Bulls

**Huddersfield Giants** 

Wigan Warriors

Workington Town

North Wales Crusaders

**Huddersfield Giants** 

North Wales Crusaders Wynnum Manly Seagulls

St Helens

Central Queensland Capras

Widnes Vikings Warrington Wolves

**Head Coach** 

MATCH OFFICIALS

**Match Officials Appointment Panel** 

S Cummings

D Anderson

D Waite (Chair)

Match review member:

R. Smith:

Referees

R Silverwood (England)

P Bentham (England)

B Thaler (England)

S Hayne (Australia)

A Klein (Australia)

B Cummins (Australia)

H Perenara (New Zealand)

T Alibert (France)

**Nominated Touch Judges** 

R Hicks (England)

G Atkins (Australia)

J Thompson (New Zealand)

J Pereira (France)

**Selected Touch Judges** (all UK):

J Child

T Roby

J Cobb

M Craven W Turley

G Stokes

C Leatherbarrow

M Thomason

T Martin

C Sharrad

Interchange Officials (all UK):

M Woodhead

A Gill

C Kendall

P Marklove

A Sweet G Jones

J Roberts

M Wilson

P Brooke P Grundill Timekeepers (all UK):

R Tennant

T Brown

A Mills L Fairbank

> Match Commissioners (all UK):

G Kershaw

D Milburn

B Lilley

K Leyland

P Taberner I MacGregor

D Campbell





